# HTML

# Living Standard — Last Updated 3 June 2024

One-Page Version	Multipage Version
html.spec.whatwg.org	/multipage
Version for Web Devs	PDF Version
/dev	/print.pdf
<u>Translations</u>	FAQ
日本語・简体中文	on GitHub
Chat	Contribute on GitHub
on Matrix	whatwg/html repository
Commits	Snapshot
on GitHub	as of this commit
Twitter Updates	Open Issues
@htmlstandard	filed on GitHub
Open an Issue	Tests
whatwg.org/newbug	web-platform-tests html/
Issues for Tests ongoing work	

# Table of contents

1 Introduction	1
2 Common infrastructure	2
3 Semantics, structure, and APIs of HTML documents	
4 The elements of HTML	
5 Microdata	
6 User interaction	
7 Loading web pages	
8 Web application APIs	
9 Communication	
10 Web workers	
11 Worklets	
12 Web storage	
13 The HTML syntax	
14 The XML syntax	
15 Rendering	
16 Obsolete features	
17 IANA considerations	
Index	
References	
Acknowledgments	
Intellectual property rights	

# Full table of contents

1 Introduction	25
1.1 Where does this specification fit?	25
1.2 Is this HTML5?	25
1.3 Background	
1.4 Audience	
1.5 Scope	



1.	6 History	
1.	7 Design notes	
	1.7.1 Serializability of script execution	
	1.7.2 Compliance with other specifications	
	1.7.3 Extensibility	
1.	8 HTML vs XML syntax	
1.	9 Structure of this specification	
	1.9.1 How to read this specification	
	1.9.2 Typographic conventions	
1.	10 A guick introduction to HTML	
-	1.10.1 Writing secure applications with HTML	
	1.10.2 Common pitfalls to avoid when using the scripting APIs	
	1.10.3 How to catch mistakes when writing HTML: validators and conformance	
1	11 Conformance requirements for authors	
<u>.</u>	1.11.1 Presentational markup	
	1.11.2 Syntax errors	
	1.11.3 Restrictions on content models and on attribute values	
1	12 Suggested reading	
1.		
2 Common infr	astructure	13
	1 Terminology	
۷.	2.1.1 Parallelism	
	2.1.2 Resources	
	2.1.3 XML compatibility	
	2.1.4 DOM trees	
	2.1.5 Scripting	
	2.1.6 Plugins	
	2.1.7 Character encodings	
	2.1.8 Conformance classes	
	2.1.9 Dependencies	
	2.1.10 Extensibility	
	2.1.11 Interactions with XPath and XSLT	
2		
	2 Policy-controlled features	
2.	3 Common microsyntaxes	
	2.3.1 Common parser idioms	
	2.3.2 Boolean attributes	
	2.3.3 Keywords and enumerated attributes	
	2.3.4 Numbers 2.3.4.1 Signed integers	
	2.3.4.2 Non-negative integers	
	2.3.4.3 Floating-point numbers	
	2.3.4.4 Percentages and lengths	
	2.3.4.5 Nonzero percentages and lengths	
	2.3.4.6 Lists of floating-point numbers	
	2.3.4.7 Lists of dimensions	
	2.3.5 Dates and times	
	2.3.5.1 Months	
	2.3.5.2 Dates 2.3.5.3 Yearless dates	
	2.3.5.4 Times	
	2.3.5.5 Local dates and times	

	2.3.5.6 Time zones	
	2.3.5.7 Global dates and times	
	2.3.5.8 Weeks	
	2.3.5.9 Durations	
	2.3.5.10 Vaguer moments in time	
	2.3.6 Colors	
	2.3.7 Space-separated tokens	
	2.3.8 Comma-separated tokens	
	2.3.9 References	<u></u>
	2.3.10 Media queries	
	2.3.11 Unique internal values	94
2.4 URLs.		
	2.4.1 Terminology	94
	2.4.2 Parsing URLs	<u>95</u>
	2.4.3 Dynamic changes to base URLs	
2.5 Fetchi	ng resources	
	2.5.1 Terminology	
	2.5.2 Determining the type of a resource	
	2.5.3 Extracting character encodings from meta elements	
	2.5.4 CORS settings attributes	
	2.5.5 Referrer policy attributes	
	2.5.6 Nonce attributes	
	2.5.7 Lazy loading attributes	
	2.5.8 Blocking attributes	
	2.5.9 Fetch priority attributes	
2.6 Comm	on DOM interfaces	
	2.6.1 Reflecting content attributes in IDL attributes	
	2.6.2 Using reflect in specifications	
	2.6.3 Collections	
	2.6.3.1.1 [[Call]] ( thisArgument, argumentsList )	
	2.6.3.2 The HTMLFormControlsCollection interface	
	2.6.3.3 The HTMLOptionsCollection interface	
	2.6.4 The DOMStringList interface	115
2.7 Safe p	assing of structured data	115
	2.7.1 Serializable objects	
	2.7.2 Transferable objects	117
	2.7.3 StructuredSerializeInternal ( value, forStorage [ , memory ] )	
	2.7.4 StructuredSerialize ( <i>value</i> )	
	2.7.5 StructuredSerializeForStorage ( value )	
	2.7.6 StructuredDeserialize ( serialized, targetRealm [ , memory ] )	
	2.7.7 StructuredSerializeWithTransfer (value, transferList)	
	2.7.8 StructuredDeserializeWithTransfer (serializeWithTransferResult, targetRealm)	
	2.7.9 Performing serialization and transferring from other specifications	
	2.7.10 Structured cloning API	
3 Semantics structure	, and APIs of HTML documents	128
	nents	
	3.1.1 The Document object	
	3.1.2 The DocumentOrShadowRoot interface	
	3.1.3 Resource metadata management	
		<u>150</u> 3

3.1.4 Reporting document loading status	. 131
3.1.5 Render-blocking mechanism	. 132
3.1.6 DOM tree accessors	. 133
3.2 Elements	136
3.2.1 Semantics	
3.2.2 Elements in the DOM	
3.2.3 HTML element constructors	
3.2.4 Element definitions	
3.2.4.1 Attributes	
3.2.5 Content models	
3.2.5.1 The "nothing" content model	
3.2.5.2 Kinds of content 3.2.5.2.1 Metadata content	
3.2.5.2.1 Metadata Content	
3.2.5.2.3 Sectioning content	
3.2.5.2.4 Heading content	
3.2.5.2.5 Phrasing content	
3.2.5.2.6 Embedded content	
3.2.5.2.7 Interactive content	
3.2.5.2.8 Palpable content	
3.2.5.2.9 Script-supporting elements	
3.2.5.3 Transparent content models	
3.2.5.4 Paragraphs	. 150
3.2.6 Global attributes	. 152
3.2.6.1 The title attribute	. 155
3.2.6.2 The lang and xml: lang attributes	<u>. 155</u>
3.2.6.3 The translate attribute	<u>. 157</u>
3.2.6.4 The dir attribute	<u>. 158</u>
3.2.6.5 The style attribute	. 161
3.2.6.6 Embedding custom non-visible data with the data - * attributes	. 162
3.2.7 The innerText and outerText properties	. 165
3.2.8 Requirements relating to the bidirectional algorithm	. 167
3.2.8.1 Authoring conformance criteria for bidirectional-algorithm formatting	
characters	. 167
3.2.8.2 User agent conformance criteria	. 167
3.2.9 Requirements related to ARIA and to platform accessibility APIs	. 168
4 The elements of HTML	<u>. 169</u>
4.1 The document element	<u>. 169</u>
4.1.1 The html element	<u>. 169</u>
4.2 Document metadata	. 170
4.2.1 The head element	
4.2.2 The title element	. 171
4.2.3 The base element	
4.2.4 The link element	
4.2.4.1 Processing the media attribute	
4.2.4.2 Processing the type attribute	
4.2.4.3 Fetching and processing a resource from a link element	
4.2.4.4 Processing Link headers	
4.2.4.5 Early hints	
4.2.4.6 Providing users with a means to follow hyperlinks created using the link	
element	. 186
4.2.5 The meta element	. 186
4.2.5.1 Standard metadata names	

	4.2.5.2 Other metadata names	
	4.2.5.3 Pragma directives	
	4.2.5.4 Specifying the document's character encoding	
	4.2.6 The style element	
	4.2.7 Interactions of styling and scripting	
4.3 Sections	5	
	4.3.1 The body element	
	4.3.2 The article element	
	4.3.3 The section element	
	4.3.4 The nav element	
	4.3.5 The aside element	
	4.3.6 The h1, h2, h3, h4, h5, and h6 elements	
	4.3.7 The hgroup element	
	4.3.8 The header element	
	4.3.9 The footer element	
	4.3.10 The address element	
	4.3.11 Headings and outlines	
	4.3.11.1 Sample outlines	
	4.3.11.2 Exposing outlines to users	
	4.3.12 Usage summary	
	4.3.12.1 Article or section?	
4.4 Groupin	g content	
	4.4.1 The p element	
	4.4.2 The hr element	
	4.4.3 The pre element	
	4.4.4 The blockquote element	
	4.4.5 The ol element	
	4.4.6 The ul element	
	4.4.7 The menu element	
	4.4.8 The li element	
	4.4.9 The dl element	
	4.4.10 The dt element	
	4.4.11 The dd element	
	4.4.12 The figure element	
	4.4.13 The figcaption element	
	4.4.14 The main element	
	4.4.15 The search element	
	4.4.16 The div element	
4.5 Text-lev	el semantics	
	4.5.1 The a element	
	4.5.2 The em element	
	4.5.3 The strong element	
	4.5.4 The small element	
	4.5.5 The s element	
	4.5.6 The cite element	
	4.5.7 The q element	
	4.5.8 The dfn element	
	4.5.9 The abbr element	
	4.5.10 The ruby element	
	4.5.11 The rt element	
		······································

	4.5.12 The rp element	
	4.5.13 The data element	
	4.5.14 The time element	
	4.5.15 The code element	
	4.5.16 The var element	
	4.5.17 The samp element	
	4.5.18 The kbd element	
	4.5.19 The sub and sup elements	
	4.5.20 The i element	
	4.5.21 The b element	
	4.5.22 The u element	
	4.5.23 The mark element	
	4.5.24 The bdi element	
	4.5.25 The bdo element	
	4.5.26 The span element	
	4.5.27 The br element	
	4.5.28 The wbr element	
	4.5.29 Usage summary	
4.6 Links	S	
	4.6.1 Introduction	
	4.6.2 Links created by a and area elements	
	4.6.3 API for a and area elements	
	4.6.4 Following hyperlinks	
	4.6.5 Downloading resources	
	4.6.6 Hyperlink auditing	
	4.6.6.1 The `Ping-From` and `Ping-To` headers	
	4.6.7 Link types	
	4.6.7.1 Link type "alternate"	
	4.6.7.2 Link type "author"	
	4.6.7.3 Link type "bookmark"	
	4.6.7.4 Link type "canonical"	
	4.6.7.5 Link type "dns-prefetch" 4.6.7.6 Link type "expect"	
	4.6.7.7 Link type "external"	
	4.6.7.8 Link type "help"	
	4.6.7.9 Link type "icon"	
	4.6.7.10 Link type "license"	
	4.6.7.11 Link type "manifest"	
	4.6.7.12 Link type "modulepreload"	
	4.6.7.13 Link type "nofollow"	
	4.6.7.14 Link type "noopener"	
	4.6.7.15 Link type "noreferrer"	
	4.6.7.16 Link type "opener"	
	4.6.7.17 Link type "pingback"	
	4.6.7.18 Link type "preconnect"	
	4.6.7.19 Link type "prefetch" 4.6.7.20 Link type "preload"	
	4.6.7.20 LINK type "pretoad"	
	4.6.7.22 Link type "search"	
	4.6.7.22 Link type "stylesheet"	
	4.6.7.24 Link type "tag"	

4.6.7.26 Sequential link types	332
4.6.7.26.1 Link type "next"	
4.6.7.26.2 Link type "prev"	
4.6.7.27 Other link types	
4.7 Edits	
4.7.1 The ins element	
4.7.2 The del element	
4.7.3 Attributes common to ins and del elements	
4.7.4 Edits and paragraphs	
4.7.5 Edits and lists	
4.7.6 Edits and tables	
4.8 Embedded content	
4.8.1 The picture element	
4.8.2 The source element	
4.8.3 The img element	
4.8.4 Images	
4.8.4.1 Introduction	
4.8.4.1.1 Adaptive images	
4.8.4.2 Attributes common to source, img, and link elements	
4.8.4.2.1 Srcset attributes	
4.8.4.2.2 Sizes attributes	
4.8.4.3 Processing model	
4.8.4.3.1 When to obtain images	
4.8.4.3.2 Reacting to DOM mutations	
4.8.4.3.4 Decoding images	
4.8.4.3.5 Updating the image data	
4.8.4.3.6 Preparing an image for presentation	
4.8.4.3.7 Selecting an image source	
4.8.4.3.8 Creating a source set from attributes	
4.8.4.3.9 Updating the source set	
4.8.4.3.10 Parsing a srcset attribute	
4.8.4.3.11 Parsing a sizes attribute	
4.8.4.3.12 Normalizing the source densities	
4.8.4.3.13 Reacting to environment changes	
4.8.4.4 Requirements for providing text to act as an alternative for image	
4.8.4.4.1 General guidelines	
4.8.4.4.2 A link or button containing nothing but the image	
4.8.4.4.3 A phrase or paragraph with an alternative graphi	
representation: charts, diagrams, graphs, maps, illustratio	
4.8.4.4.4 A short phrase or label with an alternative graphi representation: icons, logos	
4.8.4.4.5 Text that has been rendered to a graphic for type	
effect	• •
4.8.4.4.6 A graphical representation of some of the surrou	
text	-
4.8.4.4.7 Ancillary images	
4.8.4.4.8 A purely decorative image that doesn't add any	
information	
4.8.4.4.9 A group of images that form a single larger pictu	
links	
4.8.4.10 A group of images that form a single larger pict	
links	
4.8.4.4.11 A key part of the content	
4.8.4.4.12 An image not intended for the user	
4.8.4.4.13 An image in an email or private document inter	
specific person who is known to be able to view images	
4.8.4.4.14 Guidance for markup generators	
4.0.4.4.13 GUIUAILLE IOI COITIOITIAILLE CHECKEIS	

	4.8.5 The iframe element	<u>. 387</u>
	4.8.6 The embed element	. 396
	4.8.7 The object element	
	4.8.8 The video element	
	4.8.9 The audio element	
	4.8.10 The track element	
	4.8.11 Media elements	
	4.8.11.2 Location of the media resource	
	4.8.11.3 MIME types 4.8.11.4 Network states	
	4.8.11.5 Loading the media resource	
	4.8.11.6 Offsets into the media resource	
	4.8.11.7 Ready states	
	4.8.11.8 Playing the media resource	
	4.8.11.9 Seeking	
	4.8.11.10 Media resources with multiple media tracks	
	4.8.11.10.1 AudioTrackList and VideoTrackList objects	
	4.8.11.10.2 Selecting specific audio and video tracks declaratively	
	4.8.11.11 Timed text tracks	
	4.8.11.11.1 Text track model	. 446
	4.8.11.11.2 Sourcing in-band text tracks	. 449
	4.8.11.11.3 Sourcing out-of-band text tracks	
	4.8.11.11.4 Guidelines for exposing cues in various formats as text t	
	cues	
	4.8.11.11.5 Text track API 4.8.11.11.6 Event handlers for objects of the text track APIs	
	4.8.11.11.7 Best practices for metadata text tracks	
	4.8.11.12 Identifying a track kind through a URL	
	4.8.11.13 User interface	
	4.8.11.14 Time ranges	
	4.8.11.15 The TrackEvent interface	
	4.8.11.16 Events summary	
	4.8.11.17 Security and privacy considerations	
	4.8.11.18 Best practices for authors using media elements	
	4.8.11.19 Best practices for implementers of media elements	
	4.8.12 The map element	
	4.8.13 The area element	
	4.8.14 Image maps	
	4.8.14.1 Authoring	
	4.8.14.2 Processing model	
	4.8.15 MathML	. 472
	4.8.16 SVG	<u>. 473</u>
	4.8.17 Dimension attributes	. 474
4.9 Tabular	data	. 474
	4.9.1 The table element	
	4.9.1.1 Techniques for describing tables	
	4.9.1.2 Techniques for table design	
	4.9.2 The caption element	
	4.9.3 The colgroup element	
	4.9.4 The col element	
	4.9.5 The tbody element	<u>. 485</u>
	4.9.6 The thead element	<u>. 486</u>
	4.9.7 The tfoot element	487

	4.9.8 The tr element	. 488
	4.9.9 The td element	. 490
	4.9.10 The th element	. 491
	4.9.11 Attributes common to td and th elements	
	4.9.12 Processing model	
	4.9.12.1 Forming a table	
	4.9.12.2 Forming relationships between data cells and header cells	
	4.9.13 Examples	
4 10 Earma		
4.10 FUIIIS .	4.10.1 Introduction	
	4.10.1.1 Writing a form's user interface	
	4.10.1.2 Implementing the server-side processing for a form	
	4.10.1.3 Configuring a form to communicate with a server	
	4.10.1.4 Client-side form validation	
	4.10.1.5 Enabling client-side automatic filling of form controls	
	4.10.1.6 Improving the user experience on mobile devices	. 507
	4.10.1.7 The difference between the field type, the autofill field name, and the in	put
	modality	
	4.10.1.8 Date, time, and number formats	<u>. 509</u>
	4.10.2 Categories	<u>. 510</u>
	4.10.3 The form element	. 510
	4.10.4 The label element	. 514
	4.10.5 The input element	
	4.10.5.1 States of the type attribute	
	4.10.5.1.1 Hidden state (type=hidden)	
	4.10.5.1.2 Text (type=text) state and Search state (type=search)	
	4.10.5.1.3 Telephone state (type=tel)	
	4.10.5.1.4 URL state (type=url)	
	4.10.5.1.6 Password state (type=plasty)	
	4.10.5.1.7 Date state (type=date)	
	4.10.5.1.8 Month state (type=month)	
	4.10.5.1.9 Week state (type=week)	
	4.10.5.1.10 Time state (type=time)	
	4.10.5.1.11 Local Date and Time state (type=datetime-local) 4.10.5.1.12 Number state (type=number)	
	4.10.5.1.12 Number State (type=rumber) 4.10.5.1.13 Range state (type=range)	
	4.10.5.1.14 Color state (type=color)	
	4.10.5.1.15 Checkbox state (type=checkbox)	
	4.10.5.1.16 Radio Button state (type=radio)	
	4.10.5.1.17 File Upload state (type=file)	
	4.10.5.1.18 Submit Button state (type=submit) 4.10.5.1.19 Image Button state (type=image)	
	4.10.5.1.20 Reset Button state (type=reset)	
	4.10.5.1.21 Button state (type=button)	
	4.10.5.2 Implementation notes regarding localization of form controls	. 546
	4.10.5.3 Common input element attributes	
	4.10.5.3.1 The maxlength and minlength attributes	
	4.10.5.3.2 The size attribute	
	4.10.5.3.3 The readonly attribute 4.10.5.3.4 The required attribute	
	4.10.5.3.5 The multiple attribute	
	4.10.5.3.6 The pattern attribute	
	4.10.5.3.7 The min and max attributes	<u>. 551</u>
	4.10.5.3.8 The step attribute	
	4.10.5.3.9 The list attribute	
	4.10.5.3.10 The placeholder attribute	
	4.10.5.4 Common input element APIs	. 556

	4.10.5.5 Common event behaviors	<u>. 560</u>
	4.10.6 The button element	. 561
	4.10.7 The select element	
	4.10.8 The datalist element	
	4.10.9 The optgroup element	
	4.10.10 The option element	
	4.10.11 The textarea element	
	4.10.12 The output element	
	4.10.13 The progress element	
	4.10.14 The meter element	
	4.10.15 The fieldset element	
	4.10.16 The legend element	
	4.10.17 Form control infrastructure	
	4.10.17.2 Mutability	
	4.10.17.3 Association of controls and forms	
	4.10.18 Attributes common to form controls	
	4.10.18 Attributes common to form controls: the name attribute	
	4.10.18.2 Submitting element directionality: the dirname attribute	
	4.10.18.3 Limiting user input length: the maxlength attribute	
	4.10.18.4 Setting minimum input length requirements: the minlength attribute	
	4.10.18.5 Enabling and disabling form controls: the disabled attribute	
	4.10.18.6 Form submission attributes	
	4.10.18.7 Autofill	. 600
	4.10.18.7.1 Autofilling form controls: the autocomplete attribute	
	4.10.18.7.2 Processing model	
	4.10.19 APIs for the text control selections	
	4.10.20 Constraints	
	4.10.20.1 Definitions	
	4.10.20.2 Constraint validation	
	4.10.20.3 The constraint validation API 4.10.20.4 Security	
	-	
	4.10.21 Form submission 4.10.21.1 Introduction	
	4.10.21.2 Implicit submission	
	4.10.21.3 Form submission algorithm	
	4.10.21.4 Constructing the entry list	
	4.10.21.5 Selecting a form submission encoding	
	4.10.21.6 Converting an entry list to a list of name-value pairs	
	4.10.21.7 URL-encoded form data	. 630
	4.10.21.8 Multipart form data	. 630
	4.10.21.9 Plain text form data	. <u>631</u>
	4.10.21.10 The SubmitEvent interface	<u>. 631</u>
	4.10.21.11 The FormDataEvent interface	
	4.10.22 Resetting a form	<u>. 632</u>
4.11 Interact	ive elements	. 632
	4.11.1 The details element	
	4.11.2 The summary element	<u>. 639</u>
	4.11.3 Commands	
	4.11.3.1 Facets	
	4.11.3.2 Using the a element to define a command	<u>. 640</u>
	4.11.3.3 Using the button element to define a command	<u>. 640</u>
	4.11.3.4 Using the input element to define a command	<u>. 640</u>

4.11.3.5 Using the option element to define a command	641
4.11.3.6 Using the accesskey attribute on a legend element to define a	
command	641
4.11.3.7 Using the accesskey attribute to define a command on other element	nts642
4.11.4 The dialog element	642
4.12 Scripting	647
4.12.1 The script element	
4.12.1.1 Processing model	654
4.12.1.2 Scripting languages	660
4.12.1.3 Restrictions for contents of script elements	
4.12.1.4 Inline documentation for external scripts	
4.12.1.5 Interaction of script elements and XSLT	
4.12.2 The noscript element	
4.12.3 The template element	
4.12.3.1 Interaction of template elements with XSLT and XPath	
4.12.4 The slot element	
4.12.5 The canvas element	
4.12.5.1 The 2D rendering context	
4.12.5.1.1 Implementation notes	
4.12.5.1.2 The canvas state	684
4.12.5.1.3 Line styles	685
4.12.5.1.4 Text styles	689
4.12.5.1.5 Building paths	696
4.12.5.1.6 Path2D objects	
4.12.5.1.7 Transformations	
4.12.5.1.8 Image sources for 2D rendering contexts	
4.12.5.1.9 Fill and stroke styles	
4.12.5.1.10 Drawing rectangles to the bitmap	
4.12.5.1.11 Drawing text to the bitmap	
4.12.5.1.12 Drawing paths to the canvas 4.12.5.1.13 Drawing focus rings and scrolling paths into view	
4.12.5.1.13 Drawing rocus rings and scrolling paths into view 4.12.5.1.14 Drawing images	
4.12.5.1.14 Drawing images	
4.12.5.1.16 Compositing	
4.12.5.1.17 Image smoothing	
4.12.5.1.18 Shadows	
4.12.5.1.19 Filters	728
4.12.5.1.20 Working with externally-defined SVG filters	
4.12.5.1.21 Drawing model	
4.12.5.1.22 Best practices	
4.12.5.1.23 Examples	730
4.12.5.2 The ImageBitmap rendering context	
4.12.5.2.1 Introduction	734
4.12.5.2.2 The ImageBitmapRenderingContext interface	734
4.12.5.3 The OffscreenCanvas interface	736
4.12.5.3.1 The offscreen 2D rendering context	
4.12.5.4 Color spaces and color space conversion	741
4.12.5.5 Serializing bitmaps to a file	742
4.12.5.6 Security with canvas elements	
4.12.5.7 Premultiplied alpha and the 2D rendering context	743
4.13 Custom elements	744
4.13.1 Introduction	744
4.13.1.1 Creating an autonomous custom element	745
4.13.1.2 Creating a form-associated custom element	
4.13.1.3 Creating a custom element with default accessible roles, states, and	
properties	<u>746</u>
4.13.1.4 Creating a customized built-in element	
4.13.1.5 Drawbacks of autonomous custom elements	

	4.13.1.6 Upgrading elements after their creation	
	4.13.1.7 Exposing custom element states	
	4.13.2 Requirements for custom element constructors and reactions	
	4.13.3 Core concepts	754
	4.13.4 The CustomElementRegistry interface	756
	4.13.5 Upgrades	
	4.13.6 Custom element reactions	
	4.13.7 Element internals	
	4.13.7.1 The ElementInternals interface	
	4.13.7.2 Shadow root access	
	4.13.7.3 Form-associated custom elements	
	4.13.7.4 Accessibility semantics	
	4.13.7.5 Custom state pseudo-class	
	4.14 Common idioms without dedicated elements	
	4.14.1 Breadcrumb navigation	
	4.14.2 Tag clouds	
	4.14.3 Conversations	
	4.14.4 Footnotes	
	4.15 Disabled elements	
	4.16 Matching HTML elements using selectors and CSS	776
	4.16.1 Case-sensitivity of the CSS 'attr()' function	
	4.16.2 Case-sensitivity of selectors	
	4.16.3 Pseudo-classes	
5 Microd	lata	782
	5.1 Introduction	
	5.1.1 Overview	
	5.1.2 The basic syntax	
	5.1.3 Typed items	
	5.1.4 Global identifiers for items	
	5.1.5 Selecting names when defining vocabularies	
	5.2 Encoding microdata 5.2.1 The microdata model	
	5.2.2 Items	
	5.2.3 Names: the itemprop attribute	
	5.2.4 Values	
	5.2.5 Associating names with items	
	5.2.6 Microdata and other namespaces	793
	5.3 Sample microdata vocabularies	
	5.3.1 vCard	
	5.3.1.1 Conversion to vCard	
	5.3.1.2 Examples	
	5.3.2 vEvent	
	5.3.2.1 Conversion to iCalendar	
	5.3.2.2 Examples	
	5.3.3 Licensing works	
	5.4 Converting HTML to other formats	
	5.4.1 JSON	

<u>6.1 The hi</u>	dden attribute	
6.2 Page visibility		
	6.2.1 The VisibilityStateEntry interface	
<u>6.3 Inert su</u>	btrees	
	6.3.1 Modal dialogs and inert subtrees	
	6.3.2 The inert attribute	
6.4 Trackin	g user activation	
	6.4.1 Data model	
	6.4.2 Processing model	824
	6.4.3 APIs gated by user activation	825
	6.4.4 The UserActivation interface	826
	6.4.5 User agent automation	
6.5 Activat	on behavior of elements	
	6.5.1 The ToggleEvent interface	827
<u>6.6 Focus</u>		827
	6.6.1 Introduction	827
	6.6.2 Data model	
	6.6.3 The tabindex attribute	832
	6.6.4 Processing model	834
	6.6.5 Sequential focus navigation	
	6.6.6 Focus management APIs	840
	6.6.7 The autofocus attribute	842
<u>6.7 Assigni</u>	ng keyboard shortcuts	
	6.7.1 Introduction	
	6.7.2 The accesskey attribute	
	6.7.3 Processing model	
6.8 Editing		846
	6.8.1 Making document regions editable: The contenteditable content attribute	
	6.8.2 Making entire documents editable: the designMode getter and setter	
	6.8.3 Best practices for in-page editors	
	6.8.4 Editing APIs	849
	6.8.5 Spelling and grammar checking	
	6.8.6 Writing suggestions	851
	6.8.7 Autocapitalization	852
	6.8.8 Input modalities: the inputmode attribute	854
	6.8.9 Input modalities: the enterkeyhint attribute	854
6.9 Find-in-	page	854
	6.9.1 Introduction	854
	6.9.2 Interaction with details and hidden=until-found	855
	6.9.3 Interaction with selection	855
6.10 Close	requests and close watchers	
	6.10.1 Close requests	856
	6.10.2 Close watcher infrastructure	857
	6.10.3 The CloseWatcher interface	859
6.11 Drag a	and drop	
	6.11.1 Introduction	
	6.11.2 The drag data store	
	6.11.3 The DataTransfer interface	
	6.11.3.1 The DataTransferItemList interface	
	6.11.3.2 The DataTransferItem interface	

6.11.4 The DragEvent interface	
6.11.5 Processing model	872
6.11.6 Events summary	
6.11.7 The draggable attribute	
6.11.8 Security risks in the drag-and-drop model	
6.12 The popover attribute	
6.12.1 The popover target attributes	
6.12.2 Popover light dismiss	
7 Loading web pages	
7.1 Supporting concepts	
7.1.1 Origins	
7.1.1.1 Sites	
7.1.1.2 Relaxing the same-origin restriction	
7.1.2 Origin-keyed agent clusters	894
7.1.3 Cross-origin opener policies	
7.1.3.1 The headers	896
7.1.3.2 Browsing context group switches due to cross-origin opener policy.	
7.1.3.3 Reporting	
7.1.4 Cross-origin embedder policies	
7.1.4.1 The headers	
7.1.4.2 Embedder policy checks	
7.1.5 Sandboxing	
7.1.6 Policy containers	
7.2 APIs related to navigation and session history	
7.2.1 Security infrastructure for Window, WindowProxy, and Location objects	
7.2.1.1 Integration with IDL	
7.2.1.2 Shared internal slot: [[CrossOriginPropertyDescriptorMap]]	
7.2.1.3 Shared abstract operations 7.2.1.3.1 CrossOriginProperties ( <i>O</i> )	
7.2.1.3.2 CrossOriginPropertyFallback ( P )	
7.2.1.3.3 IsPlatformObjectSameOrigin ( O )	
7.2.1.3.4 CrossOriginGetOwnPropertyHelper ( O, P )	
7.2.1.3.5 CrossOriginGet ( <i>O</i> , <i>P</i> , <i>Receiver</i> )	
7.2.1.3.6 CrossOriginSet ( <i>O, P, V, Receiver</i> )	
7.2.1.3.7 CrossOriginOwnPropertyKeys ( O )	
7.2.2 The Window object 7.2.2.1 Opening and closing windows	
7.2.2.2 Indexed access on the Window object	
7.2.2.3 Named access on the Window object	
7.2.2.4 Accessing related windows	
7.2.2.5 Historical browser interface element APIs	
7.2.2.6 Script settings for Window objects	
7.2.3 The WindowProxy exotic object	
7.2.3.1 [[GetPrototypeOf]] ( )	
7.2.3.2 [[SetPrototypeOf]] ( V )	
7.2.3.3 [[IsExtensible]] ( )	
7.2.3.4 [[PreventExtensions]] ( )	
7.2.3.5 [[GetOwnProperty]] ( P )	
7.2.3.6 [[DefineOwnProperty]] ( P, Desc )	
7.2.3.7 [[Get]] ( P, Receiver )	
7.2.3.8 [[Set]] ( P, V, Receiver )	
7.2.3.9 [[Delete]] ( <i>P</i> )	
7.2.3.10 [[OwnPropertyKeys]] ( )	<u>928</u>

<u>7.2.4 The Lo</u>	ocation interface	
	7.2.4.1 [[GetPrototypeOf]] ( )	
	7.2.4.2 [[SetPrototypeOf]] ( V )	<u>935</u>
	7.2.4.3 [[IsExtensible]] ( )	
	7.2.4.4 [[PreventExtensions]] ( )	
	7.2.4.5 [[GetOwnProperty]] ( P )	
	7.2.4.6 [[DefineOwnProperty]] ( <i>P, Desc</i> )	
	7.2.4.7 [[Get]] ( P, Receiver )	<u>935</u>
	7.2.4.8 [[Set]] ( P, V, Receiver )	<u></u>
	7.2.4.9 [[Delete]] ( P )	
	7.2.4.10 [[OwnPropertyKeys]] ( )	<u>936</u>
7.2.5 The Hi	istory interface	<u>936</u>
7.2.6 The na	avigation API	<u>940</u>
	7.2.6.1 Introduction	
	7.2.6.2 The Navigation interface	
	7.2.6.3 Core infrastructure	
	7.2.6.4 Initializing and updating the entry list	
	7.2.6.5 The NavigationHistoryEntry interface	
	7.2.6.6 The history entry list	
	7.2.6.7 Initiating navigations	
	7.2.6.8 Ongoing navigation tracking	
	7.2.6.9 The NavigationActivation interface	
	7.2.6.10 The navigate event	
	7.2.6.10.1 The NavigateEvent interface	
	7.2.6.10.2 The NavigationDestination interface	
	7.2.6.10.3 Firing the event	
	7.2.6.10.4 Scroll and focus behavior	<u>970</u>
7.2.7 Event	interfaces	
	7.2.7.1 The NavigationCurrentEntryChangeEvent interface	971
	7.2.7.2 The PopStateEvent interface	
	7.2.7.3 The HashChangeEvent interface	
	7.2.7.4 The PageSwapEvent interface	<u>973</u>
	7.2.7.5 The PageRevealEvent interface	
	7.2.7.6 The PageTransitionEvent interface	
	7.2.7.7 The BeforeUnloadEvent interface	
7.2.8 The No	tRestoredReasons interface	
	uences of documents	
	ables	
<u>, ioiz italiy</u> ,	7.3.1.1 Traversable navigables	
	7.3.1.2 Top-level traversables	
	7.3.1.3 Child navigables	
	7.3.1.4 Jake diagrams	
	7.3.1.5 Related navigable collections	
	7.3.1.6 Navigable destruction	
	7.3.1.7 Navigable target names	
7.2.2 Provid	ing contexts	
7.3.2 DIOWS	7.3.2.1 Creating browsing contexts	
	7.3.2.2 Related browsing contexts	
	7.3.2.3 Groupings of browsing contexts	
7 0 0 <b>0</b> .000 -		
	ictive documents	
-	on history	
7.4.1 Sessio	n history	
	7.4.1.1 Session history entries	
	7.4.1.2 Document state	
	7.4.1.3 Centralized modifications of session history	<u>997</u>

7.4.1.4 Low-level operations on session history	
7.4.2 Navigation	
7.4.2.1 Supporting concepts	
7.4.2.2 Beginning navigation	
7.4.2.3 Ending navigation	
7.4.2.3.1 The usual cross-document navigation case	
7.4.2.3.2 The javascript: URL special case	
7.4.2.3.3 Fragment navigations 7.4.2.3.4 Non-fetch schemes and external software	
7.4.2.4 Preventing navigation	
7.4.2.5 Aborting navigation	
7.4.3 Reloading and traversing	
7.4.4 Non-fragment synchronous "navigations"	
7.4.5 Populating a session history entry	
7.4.6 Applying the history step 7.4.6.1 Updating the traversable	
7.4.6.2 Updating the document	
7.4.6.3 Revealing the document	
7.4.6.4 Scrolling to a fragment	
7.4.6.5 Persisted history entry state	
7.5 Document lifecycle	
7.5.1 Shared document creation infrastructure	
7.5.2 Loading HTML documents	
7.5.3 Loading XML documents	
7.5.4 Loading text documents	
7.5.5 Loading multipart/x-mixed-replace documents	
7.5.6 Loading media documents	
7.5.7 Loading a document for inline content that doesn't have a DOM	
7.5.8 Finishing the loading process	
7.5.9 Unloading documents	
7.5.10 Destroying documents	
7.5.11 Aborting a document load	
7.6 The `X-Frame-Options` header	
7.7 The `Refresh` header	
7.8 Browser user interface considerations	
7.8 Browser user interface considerations	1058
8 Web application APIs	
8.1 Scripting	
8.1.1 Introduction	
8.1.2 Agents and agent clusters	
8.1.2.1 Integration with the JavaScript agent formalism	
8.1.2.2 Integration with the JavaScript agent cluster formalism	
8.1.3 Realms and their counterparts	
8.1.3.1 Environments	
8.1.3.2 Environment settings objects 8.1.3.3 Realms, settings objects, and global objects	
8.1.3.3 Realms, settings objects, and global objects	
8.1.3.3.2 Incumbent	
8.1.3.3.3 Current	
8.1.3.3.4 Relevant	
8.1.3.4 Enabling and disabling scripting	
8.1.3.5 Secure contexts	
8.1.4 Script processing model	

8.1.4.1 Scripts	<u>1072</u>
8.1.4.2 Fetching scripts	1073
8.1.4.3 Creating scripts	1080
8.1.4.4 Calling scripts	1083
8.1.4.5 Killing scripts	1085
8.1.4.6 Runtime script errors	1085
8.1.4.7 Unhandled promise rejections	1087
8.1.4.8 Import map parse results	1088
8.1.5 Module specifier resolution	1088
8.1.5.1 The resolution algorithm	
8.1.5.2 Import maps	
8.1.5.3 Import map processing model	
8.1.6 JavaScript specification host hooks	
8.1.6.1 HostEnsureCanAddPrivateElement( <i>O</i> )	
8.1.6.2 HostEnsureCanCompileStrings( <i>realm</i> )	
8.1.6.3 HostPromiseRejectionTracker(promise, operation)	
8.1.6.4 Job-related host hooks	
8.1.6.4.1 HostCallJobCallback( <i>callback</i> , V, <i>argumentsList</i> )	
8.1.6.4.2	
HostEnqueueFinalizationRegistryCleanupJob(finalizationRegistry)	1098
8.1.6.4.3 HostEnqueueGenericJob( <i>job</i> , <i>realm</i> )	
8.1.6.4.4 HostEnqueuePromiseJob( <i>job, realm</i> )	
8.1.6.4.5 HostEnqueueTimeoutJob( <i>job, realm, milliseconds</i> )	
8.1.6.4.6 HostMakeJobCallback( <i>callable</i> )	
8.1.6.5 Module-related host hooks	
8.1.6.5.1 HostGetImportMetaProperties(moduleRecord)	
8.1.6.5.2 HostGetSupportedImportAttributes() 8.1.6.5.3 HostLoadImportedModule( <i>referrer, moduleRequest, loa</i> d	
payload)	
8.1.7 Event loops	
8.1.7.1 Definitions	
8.1.7.2 Queuing tasks	
8.1.7.3 Processing model	
8.1.7.4 Generic task sources	
8.1.7.5 Dealing with the event loop from other specifications	
8.1.8 Events	
8.1.8.1 Event handlers	
8.1.8.2 Event handlers on elements, Document objects, and Window objects 8.1.8.2.1 IDL definitions	
8.1.8.3 Event firing	
8.2 The WindowOrWorkerGlobalScope mixin	1129
8.3 Base64 utility methods	1130
8.4 Dynamic markup insertion	1131
8.4.1 Opening the input stream	
8.4.2 Closing the input stream	
<pre>8.4.3 document.write()</pre>	
<pre>8.4.4 document.writeln()</pre>	1135
8.5 DOM parsing and serialization APIs	1135
8.5.1 The DOMParser interface	1135
8.5.2 Unsafe HTML parsing methods	1137
8.5.3 HTML serialization methods	
8.5.4 The innerHTML property	
8.5.5 The outerHTML property	
8.5.6 The insertAdjacentHTML() method	1140

8.5.7 The createContextualFragment() method	1141
8.6 Timers	1142
8.7 Microtask queuing	1146
8.8 User prompts	
8.8.1 Simple dialogs	
8.8.2 Printing	
8.9 System state and capabilities	
8.9.1 The Navigator object.	
8.9.1.1 Client identification	
8.9.1.2 Language preferences	1153
8.9.1.3 Browser state	1154
8.9.1.4 Custom scheme handlers: the registerProtocolHandler() method	
8.9.1.4.1 Security and privacy	
8.9.1.4.2 User agent automation 8.9.1.5 Cookies	
8.9.1.6 PDF viewing support	
8.10 Images	
8.11 Animation frames	1167
9 Communication	1169
9.1 The MessageEvent interface	1169
9.2 Server-sent events	1170
9.2.1 Introduction	1170
9.2.2 The EventSource interface	1171
9.2.3 Processing model	1173
9.2.4 The `Last-Event-ID` header	1174
9.2.5 Parsing an event stream	1174
9.2.6 Interpreting an event stream	1175
9.2.7 Authoring notes	1177
9.2.8 Connectionless push and other features	1177
9.2.9 Garbage collection	1178
9.2.10 Implementation advice	1178
9.3 Cross-document messaging	
9.3.1 Introduction	
9.3.2.1 Authors	
9.3.2.2 User agents	
9.3.3 Posting messages	1180
9.4 Channel messaging	1182
9.4.1 Introduction	
9.4.1.1 Examples	1182
9.4.1.2 Ports as the basis of an object-capability model on the web	1183
9.4.1.3 Ports as the basis of abstracting out service implementations	1184
9.4.2 Message channels	1184
9.4.3 Message ports	1185
9.4.4 Ports and garbage collection	1188
9.5 Broadcasting to other browsing contexts	<u>118</u> 8
10 Web workers	1192
10.1 Introduction	

	10.1.2 Examples	<u> 1192</u>
	10.1.2.1 A background number-crunching worker	1192
	10.1.2.2 Using a JavaScript module as a worker	1193
	10.1.2.3 Shared workers introduction	1195
	10.1.2.4 Shared state using a shared worker	1197
	10.1.2.5 Delegation	1201
	10.1.2.6 Providing libraries	1203
	10.1.3 Tutorials	1206
	10.1.3.1 Creating a dedicated worker	1206
	10.1.3.2 Communicating with a dedicated worker	1207
	10.1.3.3 Shared workers	1207
	10.2 Infrastructure	1208
	10.2.1 The global scope	1208
	10.2.1.1 The WorkerGlobalScope common interface	
	10.2.1.2 Dedicated workers and the DedicatedWorkerGlobalScope interface.	1209
	10.2.1.3 Shared workers and the SharedWorkerGlobalScope interface	1210
	10.2.2 The event loop	1211
	10.2.3 The worker's lifetime	
	10.2.4 Processing model	
	10.2.5 Runtime script errors	
	10.2.6 Creating workers	
	10.2.6.1 The AbstractWorker mixin	
	10.2.6.2 Script settings for workers	
	10.2.6.3 Dedicated workers and the Worker interface	
	10.2.6.4 Shared workers and the SharedWorker interface	
	10.2.7 Concurrent hardware capabilities	
	10.3 APIs available to workers	
	10.3.1 Importing scripts and libraries	
	10.3.2 The WorkerNavigator interface	1221
	10.3.3 The WorkerLocation interface	1221
11 Workle	ts	1223
	11.1 Introduction	1223
	11.1.1 Motivations	1223
	11.1.2 Code idempotence	1223
	11.1.3 Speculative evaluation	
	11.2 Examples	
	11.2.1 Loading scripts	
	11.2.2 Registering a class and invoking its methods	
	11.3 Infrastructure	
	11.3.1 The global scope	
	11.3.1.1 Agents and event loops	
	11.3.1.2 Creation and termination	
	11.3.1.3 Script settings for worklets	
	11.3.2 The Worklet class	1229
	11.3.3 The worklet's lifetime	1231
<u>12 Web st</u>	orage	1232
	12.1 Introduction	
	12.2 The API	
	12.2 The API	
	12.2.2 The sessionStorage getter	1235

	12.2.3 The localStorage getter	1236
	12.2.4 The StorageEvent interface	1236
12 3 Privac	У	
12.3111140	12.3.1 User tracking	
	12.3.2 Sensitivity of data	
12.4.5		
12.4 Secur		
	12.4.1 DNS spoofing attacks	
	12.4.2 Cross-directory attacks	
	12.4.3 Implementation risks	1239
13 The HTML syntax		1240
13.1 Writin	g HTML documents	1240
	13.1.1 The DOCTYPE	1240
	13.1.2 Elements	1241
	13.1.2.1 Start tags	1242
	13.1.2.2 End tags	
	13.1.2.3 Attributes	1243
	13.1.2.4 Optional tags	1244
	13.1.2.5 Restrictions on content models	1250
	13.1.2.6 Restrictions on the contents of raw text and escapable raw text	
	elements	
	13.1.3 Text	
	13.1.3.1 Newlines	
	13.1.4 Character references	1250
	13.1.5 CDATA sections	1251
	13.1.6 Comments	1251
13.2 Parsin	g HTML documents	1252
	13.2.1 Overview of the parsing model	1253
	13.2.2 Parse errors	1254
	13.2.3 The input byte stream	1258
	13.2.3.1 Parsing with a known character encoding	
	13.2.3.2 Determining the character encoding	
	13.2.3.3 Character encodings	1265
	13.2.3.4 Changing the encoding while parsing	
	13.2.3.5 Preprocessing the input stream	
	13.2.4 Parse state	1266
	13.2.4.1 The insertion mode	
	13.2.4.2 The stack of open elements	
	13.2.4.3 The list of active formatting elements	
	13.2.4.4 The element pointers	1270
	13.2.4.5 Other parsing state flags	
	13.2.5 Tokenization	1271
	13.2.5.1 Data state	
	13.2.5.2 RCDATA state	1272
	13.2.5.3 RAWTEXT state	
	13.2.5.4 Script data state	
	13.2.5.5 PLAINTEXT state	
	13.2.5.6 Tag open state	
	13.2.5.7 End tag open state	
	13.2.5.8 Tag name state	
	13.2.5.9 RCDATA less-than sign state	
	13.2.5.10 RCDATA end tag open state	
	13 2 5 11 RCDATA end tag name state	1275

13.2.5.12 RAWTEXT less-than sign state	12/5
13.2.5.13 RAWTEXT end tag open state	<u> 1275</u>
13.2.5.14 RAWTEXT end tag name state	<u> 1275</u>
13.2.5.15 Script data less-than sign state	<u> 1276</u>
13.2.5.16 Script data end tag open state	<u> 1276</u>
13.2.5.17 Script data end tag name state	<u> 1276</u>
13.2.5.18 Script data escape start state	1277
13.2.5.19 Script data escape start dash state	1277
13.2.5.20 Script data escaped state	1277
13.2.5.21 Script data escaped dash state	<u> 1278</u>
13.2.5.22 Script data escaped dash dash state	<u> 1278</u>
13.2.5.23 Script data escaped less-than sign state	1278
13.2.5.24 Script data escaped end tag open state	1279
13.2.5.25 Script data escaped end tag name state	1279
13.2.5.26 Script data double escape start state	1279
13.2.5.27 Script data double escaped state	1280
13.2.5.28 Script data double escaped dash state	1280
13.2.5.29 Script data double escaped dash dash state	1281
13.2.5.30 Script data double escaped less-than sign state	
13.2.5.31 Script data double escape end state	1281
13.2.5.32 Before attribute name state	
13.2.5.33 Attribute name state	
13.2.5.34 After attribute name state	
13.2.5.35 Before attribute value state	
13.2.5.36 Attribute value (double-quoted) state	
13.2.5.37 Attribute value (single-quoted) state	
13.2.5.38 Attribute value (unquoted) state	
13.2.5.39 After attribute value (quoted) state	
13.2.5.40 Self-closing start tag state	1285
13.2.5.40 Self-closing start tag state	
13.2.5.41 Bogus comment state	. <u>. 1285</u>
13.2.5.41 Bogus comment state         13.2.5.42 Markup declaration open state	1285 1286
13.2.5.41 Bogus comment state         13.2.5.42 Markup declaration open state         13.2.5.43 Comment start state	1285 1286 1286
13.2.5.41 Bogus comment state         13.2.5.42 Markup declaration open state         13.2.5.43 Comment start state         13.2.5.44 Comment start dash state	1285 1286 1286 1286 1286
13.2.5.41 Bogus comment state         13.2.5.42 Markup declaration open state         13.2.5.43 Comment start state         13.2.5.44 Comment start dash state         13.2.5.45 Comment state	1285 1286 1286 1286 1286
13.2.5.41 Bogus comment state         13.2.5.42 Markup declaration open state         13.2.5.43 Comment start state         13.2.5.44 Comment start dash state         13.2.5.45 Comment state         13.2.5.46 Comment less-than sign state	1285 1286 1286 1286 1286 1287
13.2.5.41 Bogus comment state13.2.5.42 Markup declaration open state13.2.5.43 Comment start state13.2.5.44 Comment start dash state13.2.5.45 Comment start13.2.5.46 Comment less-than sign state13.2.5.47 Comment less-than sign bang state	1285 1286 1286 1286 1286 1287 1287 1287
<ul> <li>13.2.5.41 Bogus comment state</li> <li>13.2.5.42 Markup declaration open state</li> <li>13.2.5.43 Comment start state</li> <li>13.2.5.44 Comment start dash state</li> <li>13.2.5.45 Comment state</li> <li>13.2.5.46 Comment less-than sign state</li> <li>13.2.5.47 Comment less-than sign bang state</li> <li>13.2.5.48 Comment less-than sign bang dash state</li> </ul>	1285 1286 1286 1286 1286 1287 1287 1287
<ul> <li>13.2.5.41 Bogus comment state</li> <li>13.2.5.42 Markup declaration open state</li> <li>13.2.5.43 Comment start state</li> <li>13.2.5.44 Comment start dash state</li> <li>13.2.5.45 Comment state</li> <li>13.2.5.46 Comment less-than sign state</li> <li>13.2.5.47 Comment less-than sign bang state</li> <li>13.2.5.48 Comment less-than sign bang dash state</li> <li>13.2.5.49 Comment less-than sign bang dash state</li> </ul>	1285 1286 1286 1286 1286 1287 1287 1287 1287
13.2.5.41 Bogus comment state13.2.5.42 Markup declaration open state13.2.5.43 Comment start state13.2.5.44 Comment start dash state13.2.5.45 Comment state13.2.5.45 Comment state13.2.5.46 Comment less-than sign state13.2.5.47 Comment less-than sign bang state13.2.5.48 Comment less-than sign bang dash state13.2.5.49 Comment less-than sign bang dash state13.2.5.50 Comment end dash state	1285 1286 1286 1286 1286 1287 1287 1287 1287 1288
13.2.5.41 Bogus comment state13.2.5.42 Markup declaration open state13.2.5.43 Comment start state13.2.5.43 Comment start dash state13.2.5.44 Comment start dash state13.2.5.45 Comment start13.2.5.46 Comment less-than sign state13.2.5.47 Comment less-than sign bang state13.2.5.48 Comment less-than sign bang dash state13.2.5.49 Comment less-than sign bang dash state13.2.5.50 Comment end dash state13.2.5.51 Comment end state	1285 1286 1286 1286 1287 1287 1287 1287 1288 1288
13.2.5.41 Bogus comment state13.2.5.42 Markup declaration open state13.2.5.43 Comment start state13.2.5.44 Comment start dash state13.2.5.45 Comment start dash state13.2.5.46 Comment less-than sign state13.2.5.47 Comment less-than sign bang state13.2.5.48 Comment less-than sign bang dash state13.2.5.49 Comment less-than sign bang dash state13.2.5.50 Comment end dash state13.2.5.51 Comment end state13.2.5.52 Comment end bang state	1285 1286 1286 1286 1286 1287 1287 1287 1288 1288 1288
13.2.5.41 Bogus comment state13.2.5.42 Markup declaration open state13.2.5.43 Comment start state13.2.5.43 Comment start dash state13.2.5.44 Comment start dash state13.2.5.45 Comment state13.2.5.46 Comment less-than sign state13.2.5.47 Comment less-than sign bang state13.2.5.48 Comment less-than sign bang dash state13.2.5.49 Comment less-than sign bang dash state13.2.5.50 Comment end dash state13.2.5.51 Comment end state13.2.5.52 Comment end bang state13.2.5.53 DOCTYPE state	1285 1286 1286 1286 1286 1287 1287 1287 1288 1288 1288 1288
<ul> <li>13.2.5.41 Bogus comment state</li> <li>13.2.5.42 Markup declaration open state</li> <li>13.2.5.43 Comment start state</li> <li>13.2.5.44 Comment start dash state</li> <li>13.2.5.45 Comment state</li> <li>13.2.5.46 Comment less-than sign state</li> <li>13.2.5.47 Comment less-than sign bang state</li> <li>13.2.5.48 Comment less-than sign bang dash state</li> <li>13.2.5.49 Comment less-than sign bang dash state</li> <li>13.2.5.50 Comment end dash state</li> <li>13.2.5.51 Comment end state</li> <li>13.2.5.52 Comment end bang state</li> <li>13.2.5.54 Before DOCTYPE name state</li> </ul>	1285 1286 1286 1286 1287 1287 1287 1287 1288 1288 1288 1288 1288
<ul> <li>13.2.5.41 Bogus comment state</li> <li>13.2.5.42 Markup declaration open state</li> <li>13.2.5.43 Comment start state</li> <li>13.2.5.43 Comment start dash state</li> <li>13.2.5.44 Comment start dash state</li> <li>13.2.5.45 Comment state</li> <li>13.2.5.46 Comment less-than sign state</li> <li>13.2.5.47 Comment less-than sign bang state</li> <li>13.2.5.48 Comment less-than sign bang dash state</li> <li>13.2.5.49 Comment less-than sign bang dash state</li> <li>13.2.5.50 Comment end dash state</li> <li>13.2.5.51 Comment end state</li> <li>13.2.5.52 Comment end bang state</li> <li>13.2.5.54 Before DOCTYPE name state</li> <li>13.2.5.55 DOCTYPE name state</li> </ul>	1285 1286 1286 1286 1287 1287 1287 1287 1288 1288 1288 1288 1288 1289 1289
<ul> <li>13.2.5.41 Bogus comment state</li> <li>13.2.5.42 Markup declaration open state</li> <li>13.2.5.43 Comment start state</li> <li>13.2.5.44 Comment start dash state</li> <li>13.2.5.45 Comment state</li> <li>13.2.5.46 Comment less-than sign state</li> <li>13.2.5.47 Comment less-than sign bang state</li> <li>13.2.5.48 Comment less-than sign bang dash state</li> <li>13.2.5.49 Comment less-than sign bang dash state</li> <li>13.2.5.50 Comment end dash state</li> <li>13.2.5.51 Comment end state</li> <li>13.2.5.52 Comment end bang state</li> <li>13.2.5.54 Before DOCTYPE name state</li> <li>13.2.5.56 After DOCTYPE name state</li> </ul>	1285 1286 1286 1286 1286 1287 1287 1287 1287 1288 1288 1288 1288 1289 1289 1290
<ul> <li>13.2.5.41 Bogus comment state</li> <li>13.2.5.42 Markup declaration open state</li> <li>13.2.5.43 Comment start state</li> <li>13.2.5.44 Comment start dash state</li> <li>13.2.5.45 Comment state</li> <li>13.2.5.46 Comment less-than sign state</li> <li>13.2.5.47 Comment less-than sign bang state</li> <li>13.2.5.48 Comment less-than sign bang dash state</li> <li>13.2.5.49 Comment less-than sign bang dash state</li> <li>13.2.5.50 Comment end dash state</li> <li>13.2.5.51 Comment end state</li> <li>13.2.5.52 Comment end state</li> <li>13.2.5.54 Before DOCTYPE name state</li> <li>13.2.5.55 DOCTYPE name state</li> <li>13.2.5.57 After DOCTYPE public keyword state</li> </ul>	1285 1286 1286 1286 1287 1287 1287 1287 1288 1288 1288 1288 1288 1288 1289 1290 1290
<ul> <li>13.2.5.41 Bogus comment state</li> <li>13.2.5.42 Markup declaration open state</li> <li>13.2.5.43 Comment start state</li> <li>13.2.5.44 Comment start dash state</li> <li>13.2.5.45 Comment state</li> <li>13.2.5.46 Comment less-than sign state</li> <li>13.2.5.47 Comment less-than sign bang state</li> <li>13.2.5.48 Comment less-than sign bang dash state</li> <li>13.2.5.49 Comment less-than sign bang dash state</li> <li>13.2.5.50 Comment end dash state</li> <li>13.2.5.51 Comment end state</li> <li>13.2.5.52 Comment end bang state</li> <li>13.2.5.54 Before DOCTYPE name state</li> <li>13.2.5.55 DOCTYPE name state</li> <li>13.2.5.56 After DOCTYPE public keyword state</li> <li>13.2.5.58 Before DOCTYPE public identifier state</li> </ul>	1285 1286 1286 1286 1287 1287 1287 1287 1287 1288 1288 1288 1288 1289 1289 1290 1290 1291
<ul> <li>13.2.5.41 Bogus comment state</li> <li>13.2.5.42 Markup declaration open state</li> <li>13.2.5.43 Comment start state</li> <li>13.2.5.44 Comment start dash state</li> <li>13.2.5.45 Comment state</li> <li>13.2.5.46 Comment less-than sign state</li> <li>13.2.5.47 Comment less-than sign bang state</li> <li>13.2.5.48 Comment less-than sign bang dash state</li> <li>13.2.5.49 Comment less-than sign bang dash state</li> <li>13.2.5.50 Comment end dash state</li> <li>13.2.5.51 Comment end state</li> <li>13.2.5.52 Comment end bang state</li> <li>13.2.5.53 DOCTYPE state</li> <li>13.2.5.55 DOCTYPE name state</li> <li>13.2.5.56 After DOCTYPE name state</li> <li>13.2.5.58 Before DOCTYPE public identifier state</li> <li>13.2.5.59 DOCTYPE public identifier (double-quoted) state</li> </ul>	1285 1286 1286 1286 1286 1287 1287 1287 1287 1288 1288 1288 1288 1288 1289 1290 1291 1291
<ul> <li>13.2.5.41 Bogus comment state</li> <li>13.2.5.42 Markup declaration open state</li> <li>13.2.5.43 Comment start state</li> <li>13.2.5.44 Comment start dash state</li> <li>13.2.5.45 Comment state</li> <li>13.2.5.45 Comment less-than sign state</li> <li>13.2.5.47 Comment less-than sign bang state</li> <li>13.2.5.48 Comment less-than sign bang dash state</li> <li>13.2.5.49 Comment less-than sign bang dash state</li> <li>13.2.5.50 Comment end dash state</li> <li>13.2.5.51 Comment end state</li> <li>13.2.5.52 Comment end state</li> <li>13.2.5.53 DOCTYPE state</li> <li>13.2.5.54 Before DOCTYPE name state</li> <li>13.2.5.55 DOCTYPE name state</li> <li>13.2.5.58 Before DOCTYPE public keyword state</li> <li>13.2.5.59 DOCTYPE public identifier state</li> <li>13.2.5.59 DOCTYPE public identifier (double-quoted) state</li> <li>13.2.5.60 DOCTYPE public identifier (single-quoted) state</li> </ul>	1285 1286 1286 1286 1286 1287 1287 1287 1287 1287 1288 1288 1288 1288 1289 1290 1290 1291 1291 1291
<ul> <li>13.2.5.41 Bogus comment state</li> <li>13.2.5.42 Markup declaration open state</li> <li>13.2.5.43 Comment start state</li> <li>13.2.5.44 Comment start dash state</li> <li>13.2.5.45 Comment state</li> <li>13.2.5.45 Comment less-than sign state</li> <li>13.2.5.47 Comment less-than sign bang state</li> <li>13.2.5.48 Comment less-than sign bang dash state</li> <li>13.2.5.49 Comment less-than sign bang dash state</li> <li>13.2.5.50 Comment end dash state</li> <li>13.2.5.51 Comment end state</li> <li>13.2.5.52 Comment end bang state</li> <li>13.2.5.53 DOCTYPE state</li> <li>13.2.5.55 DOCTYPE name state</li> <li>13.2.5.56 After DOCTYPE name state</li> <li>13.2.5.58 Before DOCTYPE public keyword state</li> <li>13.2.5.59 DOCTYPE public identifier state</li> <li>13.2.5.50 DOCTYPE public identifier state</li> <li>13.2.5.51 After DOCTYPE public identifier state</li> <li>13.2.5.51 After DOCTYPE public identifier state</li> <li>13.2.5.51 After DOCTYPE public identifier state</li> </ul>	1285 1286 1286 1286 1287 1287 1287 1287 1287 1287 1288 1288 1288 1288 1288 1288 1289 1290 1290 1291 1291 1291 1292
<ul> <li>13.2.5.41 Bogus comment state</li> <li>13.2.5.42 Markup declaration open state</li> <li>13.2.5.43 Comment start state</li> <li>13.2.5.44 Comment start dash state</li> <li>13.2.5.44 Comment start dash state</li> <li>13.2.5.45 Comment state</li> <li>13.2.5.46 Comment less-than sign state</li> <li>13.2.5.47 Comment less-than sign bang state</li> <li>13.2.5.48 Comment less-than sign bang dash state</li> <li>13.2.5.49 Comment less-than sign bang dash state</li> <li>13.2.5.50 Comment end dash state</li> <li>13.2.5.51 Comment end state</li> <li>13.2.5.52 Comment end bang state</li> <li>13.2.5.53 DOCTYPE state</li> <li>13.2.5.55 DOCTYPE name state</li> <li>13.2.5.56 After DOCTYPE name state</li> <li>13.2.5.58 Before DOCTYPE public identifier state</li> <li>13.2.5.59 DOCTYPE public identifier state</li> <li>13.2.5.60 DOCTYPE public identifier (double-quoted) state</li> <li>13.2.5.61 After DOCTYPE public identifier state</li> <li>13.2.5.62 Between DOCTYPE public and system identifiers state</li> </ul>	1285 1286 1286 1286 1287 1287 1287 1287 1287 1287 1288 1288 1288 1288 1288 1289 1290 1290 1291 1291 1292 1292
<ul> <li>13.2.5.41 Bogus comment state</li> <li>13.2.5.42 Markup declaration open state</li> <li>13.2.5.43 Comment start state</li> <li>13.2.5.44 Comment start dash state</li> <li>13.2.5.45 Comment state</li> <li>13.2.5.46 Comment less-than sign state</li> <li>13.2.5.47 Comment less-than sign bang state</li> <li>13.2.5.48 Comment less-than sign bang dash state</li> <li>13.2.5.49 Comment less-than sign bang dash state</li> <li>13.2.5.50 Comment end dash state</li> <li>13.2.5.51 Comment end state</li> <li>13.2.5.52 Comment end bang state</li> <li>13.2.5.54 Before DOCTYPE name state</li> <li>13.2.5.55 DOCTYPE name state</li> <li>13.2.5.56 After DOCTYPE name state</li> <li>13.2.5.58 Before DOCTYPE public identifier state</li> <li>13.2.5.59 DOCTYPE public identifier state</li> <li>13.2.5.56 After DOCTYPE public identifier state</li> <li>13.2.5.56 After DOCTYPE public identifier state</li> <li>13.2.5.59 DOCTYPE public identifier state</li> <li>13.2.5.60 DOCTYPE public identifier state</li> <li>13.2.5.61 After DOCTYPE public identifier state</li> <li>13.2.5.63 After DOCTYPE public identifier state</li> <li>13.2.5.63 After DOCTYPE public identifier state</li> </ul>	1285 1286 1286 1286 1286 1287 1287 1287 1287 1287 1288 1288 1288 1288 1288 1289 1290 1290 1291 1291 1291 1292 1293
<ul> <li>13.2.5.41 Bogus comment state</li> <li>13.2.5.42 Markup declaration open state</li> <li>13.2.5.43 Comment start state</li> <li>13.2.5.44 Comment start dash state</li> <li>13.2.5.44 Comment start dash state</li> <li>13.2.5.45 Comment state</li> <li>13.2.5.46 Comment less-than sign state</li> <li>13.2.5.47 Comment less-than sign bang state</li> <li>13.2.5.48 Comment less-than sign bang dash state</li> <li>13.2.5.49 Comment less-than sign bang dash state</li> <li>13.2.5.50 Comment end dash state</li> <li>13.2.5.51 Comment end state</li> <li>13.2.5.52 Comment end state</li> <li>13.2.5.53 DOCTYPE state</li> <li>13.2.5.54 Before DOCTYPE name state</li> <li>13.2.5.58 Before DOCTYPE public identifier state</li> <li>13.2.5.59 DOCTYPE public identifier state</li> <li>13.2.5.60 DOCTYPE public identifier state</li> <li>13.2.5.61 After DOCTYPE public identifier state</li> <li>13.2.5.62 Between DOCTYPE public and system identifiers state</li> <li>13.2.5.64 Before DOCTYPE system identifier state</li> </ul>	1285 1286 1286 1286 1287 1287 1287 1287 1287 1287 1288 1288 1288 1288 1288 1288 1289 1290 1291 1291 1291 1292 1293 1293
<ul> <li>13.2.5.41 Bogus comment state</li> <li>13.2.5.42 Markup declaration open state</li> <li>13.2.5.43 Comment start state</li> <li>13.2.5.44 Comment start dash state</li> <li>13.2.5.45 Comment state</li> <li>13.2.5.46 Comment less-than sign state</li> <li>13.2.5.47 Comment less-than sign bang state</li> <li>13.2.5.48 Comment less-than sign bang dash state</li> <li>13.2.5.49 Comment less-than sign bang dash state</li> <li>13.2.5.50 Comment end dash state</li> <li>13.2.5.51 Comment end state</li> <li>13.2.5.52 Comment end bang state</li> <li>13.2.5.53 DOCTYPE state</li> <li>13.2.5.55 DOCTYPE name state</li> <li>13.2.5.56 After DOCTYPE name state</li> <li>13.2.5.58 Before DOCTYPE public keyword state</li> <li>13.2.5.59 DOCTYPE public identifier state</li> <li>13.2.5.56 After DOCTYPE public identifier state</li> <li>13.2.5.56 After DOCTYPE public identifier state</li> <li>13.2.5.59 DOCTYPE public identifier state</li> <li>13.2.5.59 DOCTYPE public identifier state</li> <li>13.2.5.60 DOCTYPE public identifier state</li> <li>13.2.5.61 After DOCTYPE public identifier state</li> <li>13.2.5.63 After DOCTYPE public identifier state</li> <li>13.2.5.64 Between DOCTYPE public identifier state</li> <li>13.2.5.64 Between DOCTYPE public identifier state</li> <li>13.2.5.63 After DOCTYPE public identifier state</li> </ul>	1285 1286 1286 1286 1287 1287 1287 1287 1287 1287 1288 1288 1288 1288 1288 1288 1288 1288 1289 1290 1290 1291 1291 1291 1292 1293 1293 1293 1294

13.2.5.67 After DOCTYPE system identifier state	<u>1295</u>
13.2.5.68 Bogus DOCTYPE state	1295
13.2.5.69 CDATA section state	<u>1295</u>
13.2.5.70 CDATA section bracket state	1295
13.2.5.71 CDATA section end state	1296
13.2.5.72 Character reference state	1296
13.2.5.73 Named character reference state	
13.2.5.74 Ambiguous ampersand state	
13.2.5.75 Numeric character reference state	
13.2.5.76 Hexadecimal character reference start state	
13.2.5.77 Decimal character reference start state	
13.2.5.78 Hexadecimal character reference state	
13.2.5.79 Decimal character reference state	
13.2.5.80 Numeric character reference end state	1298
13.2.6 Tree construction	1299
13.2.6.1 Creating and inserting nodes	1300
13.2.6.2 Parsing elements that contain only text	<u>1305</u>
13.2.6.3 Closing elements that have implied end tags	1306
13.2.6.4 The rules for parsing tokens in HTML content	1306
13.2.6.4.1 The "initial" insertion mode	
13.2.6.4.2 The "before html" insertion mode	1307
13.2.6.4.3 The "before head" insertion mode	
13.2.6.4.4 The "in head" insertion mode	
13.2.6.4.5 The "in head noscript" insertion mode	
13.2.6.4.6 The "after head" insertion mode	
13.2.6.4.7 The "in body" insertion mode	
13.2.6.4.8 The "text" insertion mode	
13.2.6.4.9 The "in table" insertion mode	
13.2.6.4.10 The "in table text" insertion mode	
13.2.6.4.11 The "in caption" insertion mode 13.2.6.4.12 The "in column group" insertion mode	
13.2.6.4.12 The lin column group insertion mode	
13.2.6.4.14 The "in row" insertion mode	
13.2.6.4.15 The "in cell" insertion mode	
13.2.6.4.16 The "in select" insertion mode	
13.2.6.4.17 The "in select in table" insertion mode	
13.2.6.4.18 The "in template" insertion mode	
13.2.6.4.19 The "after body" insertion mode	
13.2.6.4.20 The "in frameset" insertion mode	1335
13.2.6.4.21 The "after frameset" insertion mode	<u>1336</u>
13.2.6.4.22 The "after after body" insertion mode	
13.2.6.4.23 The "after after frameset" insertion mode	1337
13.2.6.5 The rules for parsing tokens in foreign content	1337
13.2.7 The end	<u>1339</u>
13.2.8 Speculative HTML parsing	
13.2.9 Coercing an HTML DOM into an infoset	
-	
13.2.10 An introduction to error handling and strange cases in the parser	
13.2.10.1 Misnested tags: <b><i></i></b>	
13.2.10.2 Misnested tags: <b></b>	
13.2.10.3 Unexpected markup in tables	
13.2.10.4 Scripts that modify the page as it is being parsed	1347
13.2.10.5 The execution of scripts that are moving across multiple documents.	1348
13.2.10.6 Unclosed formatting elements	1349
13.3 Serializing HTML fragments	] 349
13.4 Parsing HTML fragments	
13.5 Named character references	1355

<u>14 The</u>	XML syntax	
	14.1 Writing documents in the XML syntax	
	14.2 Parsing XML documents	
	14.3 Serializing XML fragments	
	14.4 Parsing XML fragments	
15 Rend	dering	
	15.1 Introduction	
	15.2 The CSS user agent style sheet and presentational hints	
	15.3 Non-replaced elements	
	15.3.1 Hidden elements	
	15.3.2 The page	
	15.3.3 Flow content	
	15.3.4 Phrasing content	
	15.3.5 Bidirectional text	
	15.3.6 Sections and headings	
	15.3.7 Lists	
	15.3.8 Tables	
	15.3.9 Margin collapsing quirks	
	15.3.10 Form controls	
	15.3.11 The hr element	
	15.3.12 The fieldset and legend elements	
	15.4 Replaced elements	
	15.4.1 Embedded content	
	15.4.2 Images	
	15.4.3 Attributes for embedded content and images	
	15.4.4 Image maps	
	15.5 Widgets	
	15.5.1 Native appearance	
	15.5.2 Writing mode	
	15.5.3 Button layout	
	15.5.4 The button element	
	15.5.5 The details and summary elements	
	15.5.6 The input element as a text entry widget	
	15.5.7 The input element as domain-specific widgets	
	15.5.8 The input element as a range control	
	15.5.9 The input element as a color well	
	15.5.10 The input element as a checkbox and radio button widgets	
	15.5.11 The input element as a file upload control	
	15.5.12 The input element as a button	
	15.5.13 The marquee element	
	15.5.14 The meter element	
	15.5.15 The progress element	
	15.5.16 The select element	
	15.5.17 The textarea element	
	15.6 Frames and framesets	
	15.7 Interactive media	
	15.7.1 Links, forms, and navigation	
	15.7.2 The title attribute	

	15.7.3 Editing hosts	
	15.7.4 Text rendered in native user interfaces	
	15.8 Print media	
	15.9 Unstyled XML documents	
16 Obsol	ete features	
	16.1 Obsolete but conforming features	
	16.1.1 Warnings for obsolete but conforming features	
	16.2 Non-conforming features	
	16.3 Requirements for implementations	
	16.3.1 The marquee element	
	16.3.2 Frames	
	16.3.3 Other elements, attributes and APIs	
17 IANA	considerations	
	17.1 text/html	
	17.2 multipart/x-mixed-replace	
	17.3 application/xhtml+xml	
	17.4 text/ping	
	17.5 application/microdata+json	
	17.6 text/event-stream	
	17.7 web+ scheme prefix	
Index		
	Elements	
	Element content categories	
	Attributes	
	Element interfaces	
	All interfaces	
	Events	
	HTTP headers	
	MIME types	
Referenc	es	
Acknowle	edgments	
Intellectu	ual property rights	

# **1** Introduction §<sup>p25</sup>

# 1.1 Where does this specification fit? § p25

This specification defines a big part of the web platform, in lots of detail. Its place in the web platform specification stack relative to other specifications can be best summed up as follows:

# CSS SVG MathML Service Workers



# HTTP TLS DOM Unicode WebIDL MIME URL XML JavaScript Encoding

# **1.2 Is this HTML5?** §<sup>p25</sup>

This section is non-normative.

In short: Yes.

In more length: the term "HTML5" is widely used as a buzzword to refer to modern web technologies, many of which (though by no

means all) are developed at the WHATWG. This document is one such; others are available from the WHATWG Standards overview.

# 1.3 Background §p26

#### This section is non-normative.

HTML is the World Wide Web's core markup language. Originally, HTML was primarily designed as a language for semantically describing scientific documents. Its general design, however, has enabled it to be adapted, over the subsequent years, to describe a number of other types of documents and even applications.

# 1.4 Audience §<sup>p26</sup>

#### This section is non-normative.

This specification is intended for authors of documents and scripts that use the features defined in this specification, implementers of tools that operate on pages that use the features defined in this specification, and individuals wishing to establish the correctness of documents or implementations with respect to the requirements of this specification.

This document is probably not suited to readers who do not already have at least a passing familiarity with web technologies, as in places it sacrifices clarity for precision, and brevity for completeness. More approachable tutorials and authoring guides can provide a gentler introduction to the topic.

In particular, familiarity with the basics of DOM is necessary for a complete understanding of some of the more technical parts of this specification. An understanding of Web IDL, HTTP, XML, Unicode, character encodings, JavaScript, and CSS will also be helpful in places but is not essential.

# **1.5 Scope** §<sup>p26</sup>

#### This section is non-normative.

This specification is limited to providing a semantic-level markup language and associated semantic-level scripting APIs for authoring accessible pages on the web ranging from static documents to dynamic applications.

The scope of this specification does not include providing mechanisms for media-specific customization of presentation (although default rendering rules for web browsers are included at the end of this specification, and several mechanisms for hooking into CSS are provided as part of the language).

The scope of this specification is not to describe an entire operating system. In particular, hardware configuration software, image manipulation tools, and applications that users would be expected to use with high-end workstations on a daily basis are out of scope. In terms of applications, this specification is targeted specifically at applications that would be expected to be used by users on an occasional basis, or regularly but from disparate locations, with low CPU requirements. Examples of such applications include online purchasing systems, searching systems, games (especially multiplayer online games), public telephone books or address books, communications software (email clients, instant messaging clients, discussion software), document editing software, etc.

# **1.6 History** §<sup>p26</sup>

#### This section is non-normative.

For its first five years (1990-1995), HTML went through a number of revisions and experienced a number of extensions, primarily hosted first at CERN, and then at the IETF.

With the creation of the W3C, HTML's development changed venue again. A first abortive attempt at extending HTML in 1995 known as HTML 3.0 then made way to a more pragmatic approach known as HTML 3.2, which was completed in 1997. HTML4 quickly followed

#### later that same year.

The following year, the W3C membership decided to stop evolving HTML and instead begin work on an XML-based equivalent, called XHTML. This effort started with a reformulation of HTML4 in XML, known as XHTML 1.0, which added no new features except the new serialization, and which was completed in 2000. After XHTML 1.0, the W3C's focus turned to making it easier for other working groups to extend XHTML, under the banner of XHTML Modularization. In parallel with this, the W3C also worked on a new language that was not compatible with the earlier HTML and XHTML languages, calling it XHTML2.

Around the time that HTML's evolution was stopped in 1998, parts of the API for HTML developed by browser vendors were specified and published under the name DOM Level 1 (in 1998) and DOM Level 2 Core and DOM Level 2 HTML (starting in 2000 and culminating in 2003). These efforts then petered out, with some DOM Level 3 specifications published in 2004 but the working group being closed before all the Level 3 drafts were completed.

In 2003, the publication of XForms, a technology which was positioned as the next generation of web forms, sparked a renewed interest in evolving HTML itself, rather than finding replacements for it. This interest was borne from the realization that XML's deployment as a web technology was limited to entirely new technologies (like RSS and later Atom), rather than as a replacement for existing deployed technologies (like HTML).

A proof of concept to show that it was possible to extend HTML4's forms to provide many of the features that XForms 1.0 introduced, without requiring browsers to implement rendering engines that were incompatible with existing HTML web pages, was the first result of this renewed interest. At this early stage, while the draft was already publicly available, and input was already being solicited from all sources, the specification was only under Opera Software's copyright.

The idea that HTML's evolution should be reopened was tested at a W3C workshop in 2004, where some of the principles that underlie the HTML5 work (described below), as well as the aforementioned early draft proposal covering just forms-related features, were presented to the W3C jointly by Mozilla and Opera. The proposal was rejected on the grounds that the proposal conflicted with the previously chosen direction for the web's evolution; the W3C staff and membership voted to continue developing XML-based replacements instead.

Shortly thereafter, Apple, Mozilla, and Opera jointly announced their intent to continue working on the effort under the umbrella of a new venue called the WHATWG. A public mailing list was created, and the draft was moved to the WHATWG site. The copyright was subsequently amended to be jointly owned by all three vendors, and to allow reuse of the specification.

The WHATWG was based on several core principles, in particular that technologies need to be backwards compatible, that specifications and implementations need to match even if this means changing the specification rather than the implementations, and that specifications need to be detailed enough that implementations can achieve complete interoperability without reverse-engineering each other.

The latter requirement in particular required that the scope of the HTML5 specification include what had previously been specified in three separate documents: HTML4, XHTML1, and DOM2 HTML. It also meant including significantly more detail than had previously been considered the norm.

In 2006, the W3C indicated an interest to participate in the development of HTML5 after all, and in 2007 formed a working group chartered to work with the WHATWG on the development of the HTML5 specification. Apple, Mozilla, and Opera allowed the W3C to publish the specification under the W3C copyright, while keeping a version with the less restrictive license on the WHATWG site.

For a number of years, both groups then worked together. In 2011, however, the groups came to the conclusion that they had different goals: the W3C wanted to publish a "finished" version of "HTML5", while the WHATWG wanted to continue working on a Living Standard for HTML, continuously maintaining the specification rather than freezing it in a state with known problems, and adding new features as needed to evolve the platform.

In 2019, the WHATWG and W3C signed an agreement to collaborate on a single version of HTML going forward: this document.

# 1.7 Design notes § P27

#### This section is non-normative.

It must be admitted that many aspects of HTML appear at first glance to be nonsensical and inconsistent.

HTML, its supporting DOM APIs, as well as many of its supporting technologies, have been developed over a period of several decades by a wide array of people with different priorities who, in many cases, did not know of each other's existence.

Features have thus arisen from many sources, and have not always been designed in especially consistent ways. Furthermore, because of the unique characteristics of the web, implementation bugs have often become de-facto, and now de-jure, standards, as content is often unintentionally written in ways that rely on them before they can be fixed.

Despite all this, efforts have been made to adhere to certain design goals. These are described in the next few subsections.

# 1.7.1 Serializability of script execution §<sup>p28</sup>

#### This section is non-normative.

To avoid exposing web authors to the complexities of multithreading, the HTML and DOM APIs are designed such that no script can ever detect the simultaneous execution of other scripts. Even with <u>workers<sup>p1216</sup></u>, the intent is that the behavior of implementations can be thought of as completely serializing the execution of all scripts in all globals.

The exception to this general design principle is the JavaScript <u>SharedArrayBuffer</u> class. Using <u>SharedArrayBuffer</u> objects, it can in fact be observed that scripts in other <u>agents</u> are executing simultaneously. Furthermore, due to the JavaScript memory model, there are situations which not only are un-representable via serialized *script* execution, but also un-representable via serialized *statement* execution among those scripts.

# 1.7.2 Compliance with other specifications §<sup>p28</sup>

#### This section is non-normative.

This specification interacts with and relies on a wide variety of other specifications. In certain circumstances, unfortunately, conflicting needs have led to this specification violating the requirements of these other specifications. Whenever this has occurred, the transgressions have each been noted as a "**willful violation**", and the reason for the violation has been noted.

# 1.7.3 Extensibility §<sup>p28</sup>

#### This section is non-normative.

HTML has a wide array of extensibility mechanisms that can be used for adding semantics in a safe manner:

- Authors can use the <u>class<sup>p152</sup></u> attribute to extend elements, effectively creating their own elements, while using the most applicable existing "real" HTML element, so that browsers and other tools that don't know of the extension can still support it somewhat well. This is the tack used by microformats, for example.
- Authors can include data for inline client-side scripts or server-side site-wide scripts to process using the <u>data\_\*=""pl62</u> attributes. These are guaranteed to never be touched by browsers, and allow scripts to include data on HTML elements that scripts can then look for and process.
- Authors can use the <u>smeta\_name="" content=""><sup>p186</sup></u> mechanism to include page-wide metadata.
- Authors can use the <u>rel=""p<sup>300</sup></u> mechanism to annotate links with specific meanings by registering <u>extensions to the</u> predefined set of link types<sup>p332</sup>. This is also used by microformats.
- Authors can embed raw data using the <<u>script type=""><sup>p648</sup></u> mechanism with a custom type, for further handling by inline or server-side scripts.
- Authors can extend APIs using the JavaScript prototyping mechanism. This is widely used by script libraries, for instance.
- Authors can use the microdata feature (the <u>itemscope=""propage</u> and <u>itemprop=""propage</u> attributes) to embed nested name-value pairs of data to be shared with other applications and sites.
- Authors can define, share, and use <u>custom elements<sup>p754</sup></u> to extend the vocabulary of HTML. The requirements of <u>valid custom</u> element names<sup>p755</sup> ensure forward compatibility (since no elements will be added to HTML, SVG, or MathML with hyphen-containing local names in the future).

# 1.8 HTML vs XML syntax §<sup>p29</sup>

#### This section is non-normative.

This specification defines an abstract language for describing documents and applications, and some APIs for interacting with inmemory representations of resources that use this language.

The in-memory representation is known as "DOM HTML", or "the DOM" for short.

There are various concrete syntaxes that can be used to transmit resources that use this abstract language, two of which are defined in this specification.

The first such concrete syntax is the HTML syntax. This is the format suggested for most authors. It is compatible with most legacy web browsers. If a document is transmitted with the  $\frac{text}{html}^{p1424}$  MIME type, then it will be processed as an HTML document by web browsers. This specification defines the latest HTML syntax, known simply as "HTML".

The second concrete syntax is XML. When a document is transmitted with an XML MIME type, such as application/xhtml+xml<sup>p1426</sup>, then it is treated as an XML document by web browsers, to be parsed by an XML processor. Authors are reminded that the processing for XML and HTML differs; in particular, even minor syntax errors will prevent a document labeled as XML from being rendered fully, whereas they would be ignored in the HTML syntax.

#### Note

The XML syntax for HTML was formerly referred to as "XHTML", but this specification does not use that term (among other reasons, because no such term is used for the HTML syntaxes of MathML and SVG).

The DOM, the HTML syntax, and the XML syntax cannot all represent the same content. For example, namespaces cannot be represented using the HTML syntax, but they are supported in the DOM and in the XML syntax. Similarly, documents that use the noscript<sup>p664</sup> feature can be represented using the HTML syntax, but cannot be represented with the DOM or in the XML syntax. Comments that contain the string "-->" can only be represented in the DOM, not in the HTML and XML syntaxes.

# 1.9 Structure of this specification §p29

This section is non-normative.

This specification is divided into the following major sections:

#### Introduction<sup>p25</sup>

Non-normative materials providing a context for the HTML standard.

#### Common infrastructure<sup>p43</sup>

The conformance classes, algorithms, definitions, and the common underpinnings of the rest of the specification.

#### Semantics, structure, and APIs of HTML documents<sup>p128</sup>

Documents are built from elements. These elements form a tree using the DOM. This section defines the features of this DOM, as well as introducing the features common to all elements, and the concepts used in defining elements.

#### The elements of HTML<sup>p169</sup>

Each element has a predefined meaning, which is explained in this section. Rules for authors on how to use the element, along with user agent requirements for how to handle each element, are also given. This includes large signature features of HTML such as video playback and subtitles, form controls and form submission, and a 2D graphics API known as the HTML canvas.

#### Microdata<sup>p782</sup>

This specification introduces a mechanism for adding machine-readable annotations to documents, so that tools can extract trees of name-value pairs from the document. This section describes this mechanism and some algorithms that can be used to convert HTML documents into other formats. This section also defines some sample Microdata vocabularies for contact information, calendar events, and licensing works.

#### User interaction<sup>p818</sup>

HTML documents can provide a number of mechanisms for users to interact with and modify content, which are described in this section, such as how focus works, and drag-and-drop.

#### Loading web pages<sup>p890</sup>

HTML documents do not exist in a vacuum — this section defines many of the features that affect environments that deal with multiple pages, such as web browsers.

## Web application APIs<sup>p1060</sup>

This section introduces basic features for scripting of applications in HTML.

#### Web workers<sup>p1192</sup>

This section defines an API for background threads in JavaScript.

## Worklets<sup>p1223</sup>

This section defines infrastructure for APIs that need to run JavaScript separately from the main JavaScript execution environment.

#### The communication APIs<sup>p1169</sup>

This section describes some mechanisms that applications written in HTML can use to communicate with other applications from different domains running on the same client. It also introduces a server-push event stream mechanism known as Server Sent Events or EventSource<sup>p1171</sup>, and a two-way full-duplex socket protocol for scripts known as Web Sockets.

## Web storage<sup>p1232</sup>

This section defines a client-side storage mechanism based on name-value pairs.

#### The HTML syntax<sup>p1240</sup>

#### The XML syntax<sup>p1365</sup>

All of these features would be for naught if they couldn't be represented in a serialized form and sent to other people, and so these sections define the syntaxes of HTML and XML, along with rules for how to parse content using those syntaxes.

#### Rendering<sup>p1369</sup>

This section defines the default rendering rules for web browsers.

There are also some appendices, listing obsolete features plato and IANA considerations plate, and several indices.

#### 1.9.1 How to read this specification §p30

This specification should be read like all other specifications. First, it should be read cover-to-cover, multiple times. Then, it should be read backwards at least once. Then it should be read by picking random sections from the contents list and following all the cross-references.

As described in the conformance requirements section below, this specification describes conformance criteria for a variety of conformance classes. In particular, there are conformance requirements that apply to *producers*, for example authors and the documents they create, and there are conformance requirements that apply to *consumers*, for example web browsers. They can be distinguished by what they are requiring: a requirement on a producer states what is allowed, while a requirement on a consumer states how software is to act.

#### Example

For example, "the foo attribute's value must be a <u>valid integer</u><sup>p74</sup>" is a requirement on producers, as it lays out the allowed values; in contrast, the requirement "the foo attribute's value must be parsed using the <u>rules for parsing integers</u><sup>p74</sup>" is a requirement on consumers, as it describes how to process the content.

#### Requirements on producers have no bearing whatsoever on consumers.

#### Example

Continuing the above example, a requirement stating that a particular attribute's value is constrained to being a <u>valid integer<sup>p74</sup></u> emphatically does *not* imply anything about the requirements on consumers. It might be that the consumers are in fact required to treat the attribute as an opaque string, completely unaffected by whether the value conforms to the requirements or not. It might be (as in the previous example) that the consumers are required to parse the value using specific rules that define how invalid (non-numeric in this case) values are to be processed.

# 1.9.2 Typographic conventions §<sup>p31</sup>

This is a definition, requirement, or explanation.

Note

This is a note.

#### Example

This is an example.

This is an open issue.

AWarning! This is a warning.

IDL [Exposed=Window]
interface Example {

// this is an IDL definition
};

### For web developers (non-normative)

variable = object.method<sup>p31</sup>([optionalArgument])
This is a note to authors describing the usage of an interface.

```
CSS /* this is a CSS fragment */
```

The defining instance of a term is marked up like **this**. Uses of that term are marked up like **this**<sup>p31</sup> or like **this**<sup>p31</sup>.

The defining instance of an element, attribute, or API is marked up like **this**. References to that element, attribute, or API are marked up like <u>this<sup>p31</sup></u>.

Other code fragments are marked up like this.

Variables are marked up like this.

In an algorithm, steps in synchronous sections p1113 are marked with **2**.

In some cases, requirements are given in the form of lists with conditions and corresponding requirements. In such cases, the requirements that apply to a condition are always the first set of requirements that follow the condition, even in the case of there being multiple sets of conditions for those requirements. Such cases are presented as follows:

#### ↔ This is a condition

 $\hookrightarrow$  This is another condition

This is the requirement that applies to the conditions above.

→ This is a third condition

This is the requirement that applies to the third condition.

# **1.10 A quick introduction to HTML** $S^{p31}$

This section is non-normative.

A basic HTML document looks like this:

```
<html lang="en">
<head>
<title>Sample page</title>
</head>
<body>
<h1>Sample page</h1>
This is a <a href="demo.html">simple</a> sample.
<!-- this is a comment -->
</body>
</html>
```

HTML documents consist of a tree of elements and text. Each element is denoted in the source by a start tag<sup>p1242</sup>, such as "<br/>body>", and an end tag<sup>p1243</sup>, such as "</body>". (Certain start tags and end tags can in certain cases be <u>omitted<sup>p1244</sup></u> and are implied by other tags.)

Tags have to be nested such that elements are all completely within each other, without overlapping:

```
This is <em>very <strong>wrong</em>!</strong>This <em>is <strong>correct</strong>.</em>
```

This specification defines a set of elements that can be used in HTML, along with rules about the ways in which the elements can be nested.

Elements can have attributes, which control how the elements work. In the example below, there is a hyperlink<sup>p299</sup>, formed using the  $a^{p254}$  element and its href<sup>p299</sup> attribute:

```
<a href="demo.html">simple</a>
```

<u>Attributes<sup>p1243</sup></u> are placed inside the start tag, and consist of a <u>name<sup>p1243</sup></u> and a <u>value<sup>p1243</sup></u>, separated by an "=" character. The attribute value can remain <u>unquoted<sup>p1243</sup></u> if it doesn't contain <u>ASCII whitespace</u> or any of "  $\cdot$  > = < or >. Otherwise, it has to be quoted using either single or double quotes. The value, along with the "=" character, can be omitted altogether if the value is the empty string.

```
<!-- empty attributes -->
<input name=address disabled>
<input name=address disabled="">
<!-- attributes with a value -->
<input name=address maxlength=200>
<input name=address maxlength='200'>
<input name=address maxlength='200">
```

HTML user agents (e.g., web browsers) then *parse* this markup, turning it into a DOM (Document Object Model) tree. A DOM tree is an in-memory representation of a document.

DOM trees contain several kinds of nodes, in particular a <u>DocumentType</u> node, <u>Element</u> nodes, <u>Text</u> nodes, <u>Comment</u> nodes, and in some cases <u>ProcessingInstruction</u> nodes.

The markup snippet at the top of this section<sup>p31</sup> would be turned into the following DOM tree:

```
boctyPE: html
html<sup>p169</sup> lang<sup>p155</sup>="en"
head<sup>p170</sup>
#text: #itle<sup>p171</sup>
#text: Sample page
#text: #[]
body<sup>p202</sup>
#text: #[]
h1<sup>p213</sup>
```

The <u>document element</u> of this tree is the <u>html</u><sup>p169</sup> element, which is the element always found in that position in HTML documents. It contains two elements, <u>head</u><sup>p170</sup> and <u>body</u><sup>p202</sup>, as well as a <u>Text</u> node between them.

There are many more <u>Text</u> nodes in the DOM tree than one would initially expect, because the source contains a number of spaces (represented here by "\_") and line breaks ("=") that all end up as <u>Text</u> nodes in the DOM. However, for historical reasons not all of the spaces and line breaks in the original markup appear in the DOM. In particular, all the whitespace before <u>head</u><sup>p170</sup> start tag ends up being dropped silently, and all the whitespace after the body<sup>p202</sup> end tag ends up placed at the end of the body<sup>p202</sup>.

The <u>head production</u> element contains a <u>title production</u> element, which itself contains a <u>Text</u> node with the text "Sample page". Similarly, the <u>body production</u> element contains an <u>h1 production</u> element, and a comment.

This DOM tree can be manipulated from scripts in the page. Scripts (typically in JavaScript) are small programs that can be embedded using the script<sup>p648</sup> element or using event handler content attributes<sup>p1119</sup>. For example, here is a form with a script that sets the value of the form's output<sup>p580</sup> element to say "Hello World":

```
<<u>form name=</u>"main">

Result: <<u>output name</u>="result"></output>

<<u>script</u>>

<u>document.forms</u>.main.<u>elements</u>.result.<u>value</u> = 'Hello World';

</script>

</form>
```

Each element in the DOM tree is represented by an object, and these objects have APIs so that they can be manipulated. For instance, a link (e.g. the  $a^{p254}$  element in the tree above) can have its "href<sup>p299</sup>" attribute changed in several ways:

```
var a = document.links[0]; // obtain the first link in the document
a.href = 'sample.html'; // change the destination URL of the link
a.protocol = 'https'; // change just the scheme part of the URL
a.setAttribute('href', 'https://example.com/'); // change the content attribute directly
```

Since DOM trees are used as the way to represent HTML documents when they are processed and presented by implementations (especially interactive implementations like web browsers), this specification is mostly phrased in terms of DOM trees, instead of the markup described above.

HTML documents represent a media-independent description of interactive content. HTML documents might be rendered to a screen, or through a speech synthesizer, or on a braille display. To influence exactly how such rendering takes place, authors can use a styling language such as CSS.

In the following example, the page has been made yellow-on-blue using CSS.

```
<!DOCTYPE html>
<html lang="en">
<head>
<title>Sample styled page</title>
<style>
body { background: navy; color: yellow; }
</style>
</head>
```

```
<body>
<h1>Sample styled page</h1>
This page is just a demo.
</body>
</html>
```

For more details on how to use HTML, authors are encouraged to consult tutorials and guides. Some of the examples included in this specification might also be of use, but the novice author is cautioned that this specification, by necessity, defines the language with a level of detail that might be difficult to understand at first.

### 1.10.1 Writing secure applications with HTML § P34

#### This section is non-normative.

When HTML is used to create interactive sites, care needs to be taken to avoid introducing vulnerabilities through which attackers can compromise the integrity of the site itself or of the site's users.

A comprehensive study of this matter is beyond the scope of this document, and authors are strongly encouraged to study the matter in more detail. However, this section attempts to provide a quick introduction to some common pitfalls in HTML application development.

The security model of the web is based on the concept of "origins", and correspondingly many of the potential attacks on the web involve cross-origin actions. [ORIGIN]<sup>p1460</sup>

#### Not validating user input

#### Cross-site scripting (XSS)

#### SQL injection

When accepting untrusted input, e.g. user-generated content such as text comments, values in URL parameters, messages from third-party sites, etc, it is imperative that the data be validated before use, and properly escaped when displayed. Failing to do this can allow a hostile user to perform a variety of attacks, ranging from the potentially benign, such as providing bogus user information like a negative age, to the serious, such as running scripts every time a user looks at a page that includes the information, potentially propagating the attack in the process, to the catastrophic, such as deleting all data in the server.

When writing filters to validate user input, it is imperative that filters always be safelist-based, allowing known-safe constructs and disallowing all other input. Blocklist-based filters that disallow known-bad inputs and allow everything else are not secure, as not everything that is bad is yet known (for example, because it might be invented in the future).

#### Example

For example, suppose a page looked at its URL's query string to determine what to display, and the site then redirected the user to that page to display a message, as in:

```
<a href="message.cgi?say=Hello">Say Hello</a>
<a href="message.cgi?say=Welcome">Say Welcome</a>
<a href="message.cgi?say=Kittens">Say Kittens</a>
```

If the message was just displayed to the user without escaping, a hostile attacker could then craft a URL that contained a script element:

```
https://example.com/message.cgi?say=%3Cscript%3Ealert%28%270h%20no%21%27%29%3C/script%3E
```

If the attacker then convinced a victim user to visit this page, a script of the attacker's choosing would run on the page. Such a script could do any number of hostile actions, limited only by what the site offers: if the site is an e-commerce shop, for instance, such a script could cause the user to unknowingly make arbitrarily many unwanted purchases.

This is called a cross-site scripting attack.

There are many constructs that can be used to try to trick a site into executing code. Here are some that authors are encouraged to consider when writing safelist filters:

- When allowing harmless-seeming elements like <u>img<sup>p343</sup></u>, it is important to safelist any provided attributes as well. If one allowed all attributes then an attacker could, for instance, use the <u>onload pli26</u> attribute to run arbitrary script.
- When allowing URLs to be provided (e.g. for links), the scheme of each URL also needs to be explicitly safelisted, as there
  are many schemes that can be abused. The most prominent example is "javascript:<sup>p1008</sup>", but user agents can
  implement (and indeed, have historically implemented) others.
- Allowing a base<sup>p172</sup> element to be inserted means any script<sup>p648</sup> elements in the page with relative links can be hijacked, and similarly that any form submissions can get redirected to a hostile site.

#### Cross-site request forgery (CSRF)

If a site allows a user to make form submissions with user-specific side-effects, for example posting messages on a forum under the user's name, making purchases, or applying for a passport, it is important to verify that the request was made by the user intentionally, rather than by another site tricking the user into making the request unknowingly.

This problem exists because HTML forms can be submitted to other origins.

Sites can prevent such attacks by populating forms with user-specific hidden tokens, or by checking `<u>Origin</u>` headers on all requests.

#### Clickjacking

A page that provides users with an interface to perform actions that the user might not wish to perform needs to be designed so as to avoid the possibility that users can be tricked into activating the interface.

One way that a user could be so tricked is if a hostile site places the victim site in a small <u>iframe<sup>p387</sup></u> and then convinces the user to click, for instance by having the user play a reaction game. Once the user is playing the game, the hostile site can quickly position the iframe under the mouse cursor just as the user is about to click, thus tricking the user into clicking the victim site's interface.

To avoid this, sites that do not expect to be used in frames are encouraged to only enable their interface if they detect that they are not in a frame (e.g. by comparing the window<sup>p915</sup> object to the value of the  $top^{p922}$  attribute).

#### 1.10.2 Common pitfalls to avoid when using the scripting APIs §P35

This section is non-normative.

Scripts in HTML have "run-to-completion" semantics, meaning that the browser will generally run the script uninterrupted before doing anything else, such as firing further events or continuing to parse the document.

On the other hand, parsing of HTML files happens incrementally, meaning that the parser can pause at any point to let scripts run. This is generally a good thing, but it does mean that authors need to be careful to avoid hooking event handlers after the events could have possibly fired.

There are two techniques for doing this reliably: use <u>event handler content attributes</u><sup>p1119</sup>, or create the element and add the event handlers in the same script. The latter is safe because, as mentioned earlier, scripts are run to completion before further events can fire.

#### Example

One way this could manifest itself is with  $\underline{img}^{p343}$  elements and the  $\underline{load}^{p1451}$  event. The event could fire as soon as the element has been parsed, especially if the image has already been cached (which is common).

Here, the author uses the <u>onload place</u> handler on an <u>img place</u> element to catch the <u>load place</u> event:

<img src="games.png" alt="Games" onload="gamesLogoHasLoaded(event)">

If the element is being added by script, then so long as the event handlers are added in the same script, the event will still not be missed:

```
<script>
var img = new Image();
img.src = 'games.png';
```

```
img.alt = 'Games';
img.onload = gamesLogoHasLoaded;
// img.addEventListener('load', gamesLogoHasLoaded, false); // would work also
</script>
```

However, if the author first created the  $img^{p343}$  element and then in a separate script added the event listeners, there's a chance that the load<sup>p1451</sup> event would be fired in between, leading it to be missed:

```
<!-- Do not use this style, it has a race condition! -->
<img id="games" src="games.png" alt="Games">
<!-- the 'load' event might fire here while the parser is taking a
        break, in which case you will not see it! -->
<script>
    var img = document.getElementById('games');
    img.onload = gamesLogoHasLoaded; // might never fire!
</script>
```

#### 1.10.3 How to catch mistakes when writing HTML: validators and conformance checkers §p36

This section is non-normative.

Authors are encouraged to make use of conformance checkers (also known as *validators*) to catch common mistakes. The WHATWG maintains a list of such tools at: <a href="https://whatwg.org/validator/">https://whatwg.org/validator/</a>

## 1.11 Conformance requirements for authors §<sup>p36</sup>

#### This section is non-normative.

Unlike previous versions of the HTML specification, this specification defines in some detail the required processing for invalid documents as well as valid documents.

However, even though the processing of invalid content is in most cases well-defined, conformance requirements for documents are still important: in practice, interoperability (the situation in which all implementations process particular content in a reliable and identical or equivalent way) is not the only goal of document conformance requirements. This section details some of the more common reasons for still distinguishing between a conforming document and one with errors.

#### 1.11.1 Presentational markup § p36

This section is non-normative.

The majority of presentational features from previous versions of HTML are no longer allowed. Presentational markup in general has been found to have a number of problems:

#### The use of presentational elements leads to poorer accessibility

While it is possible to use presentational markup in a way that provides users of assistive technologies (ATs) with an acceptable experience (e.g. using ARIA), doing so is significantly more difficult than doing so when using semantically-appropriate markup. Furthermore, even using such techniques doesn't help make pages accessible for non-AT non-graphical users, such as users of text-mode browsers.

Using media-independent markup, on the other hand, provides an easy way for documents to be authored in such a way that they work for more users (e.g. users of text browsers).

#### Higher cost of maintenance

It is significantly easier to maintain a site written in such a way that the markup is style-independent. For example, changing the

color of a site that uses <font color=""> throughout requires changes across the entire site, whereas a similar change to a site based on CSS can be done by changing a single file.

### Larger document sizes

Presentational markup tends to be much more redundant, and thus results in larger document sizes.

For those reasons, presentational markup has been removed from HTML in this version. This change should not come as a surprise; HTML4 deprecated presentational markup many years ago and provided a mode (HTML4 Transitional) to help authors move away from presentational markup; later, XHTML 1.1 went further and obsoleted those features altogether.

The only remaining presentational markup features in HTML are the  $style^{p161}$  attribute and the  $style^{p197}$  element. Use of the  $style^{p161}$  attribute is somewhat discouraged in production environments, but it can be useful for rapid prototyping (where its rules can be directly moved into a separate style sheet later) and for providing specific styles in unusual cases where a separate style sheet would be inconvenient. Similarly, the  $style^{p197}$  element can be useful in syndication or for page-specific styles, but in general an external style sheet is likely to be more convenient when the styles apply to multiple pages.

It is also worth noting that some elements that were previously presentational have been redefined in this specification to be mediaindependent:  $b^{p289}$ ,  $i^{p288}$ ,  $hr^{p228}$ ,  $s^{p261}$ ,  $small^{p259}$ , and  $u^{p299}$ .

### 1.11.2 Syntax errors §p37

This section is non-normative.

The syntax of HTML is constrained to avoid a wide variety of problems.

### Unintuitive error-handling behavior

Certain invalid syntax constructs, when parsed, result in DOM trees that are highly unintuitive.

### Example

For example, the following markup fragment results in a DOM with an <u>hr<sup>p228</sup></u> element that is an *earlier* sibling of the corresponding <u>table<sup>p474</sup></u> element:

<hr>...

### Errors with optional error recovery

To allow user agents to be used in controlled environments without having to implement the more bizarre and convoluted error handling rules, user agents are permitted to fail whenever encountering a <u>parse error<sup>p1254</sup></u>.

### Errors where the error-handling behavior is not compatible with streaming user agents

Some error-handling behavior, such as the behavior for the <hr>... example mentioned above, are incompatible with streaming user agents (user agents that process HTML files in one pass, without storing state). To avoid interoperability problems with such user agents, any syntax resulting in such behavior is considered invalid.

### Errors that can result in infoset coercion

When a user agent based on XML is connected to an HTML parser, it is possible that certain invariants that XML enforces, such as element or attribute names never contain multiple colons, will be violated by an HTML file. Handling this can require that the parser coerce the HTML DOM into an XML-compatible infoset. Most syntax constructs that require such handling are considered invalid. (Comments containing two consecutive hyphens, or ending with a hyphen, are exceptions that are allowed in the HTML syntax.)

### Errors that result in disproportionately poor performance

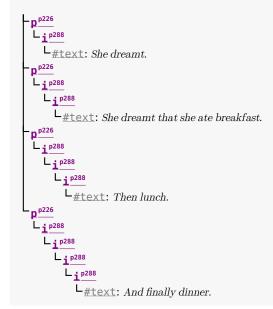
Certain syntax constructs can result in disproportionately poor performance. To discourage the use of such constructs, they are typically made non-conforming.

### Example

For example, the following markup results in poor performance, since all the unclosed 1<sup>p288</sup> elements have to be reconstructed in each paragraph, resulting in progressively more elements in each paragraph:

```
<i>She dreamt that she ate breakfast.
<i>Then lunch.
<i>And finally dinner.
```

### The resulting DOM for this fragment would be:



# Errors involving fragile syntax constructs

There are syntax constructs that, for historical reasons, are relatively fragile. To help reduce the number of users who accidentally run into such problems, they are made non-conforming.

### Example

For example, the parsing of certain named character references in attributes happens even with the closing semicolon being omitted. It is safe to include an ampersand followed by letters that do not form a named character reference, but if the letters are changed to a string that *does* form a named character reference, they will be interpreted as that character instead.

```
In this fragment, the attribute's value is "?bill&ted":
```

<a href="?bill&ted">Bill and Ted</a>

In the following fragment, however, the attribute's value is actually "?art©", *not* the intended "?art&copy", because even without the final semicolon, "&copy" is handled the same as "©" and thus gets interpreted as "©":

<a href="?art&copy">Art and Copy</a>

To avoid this problem, all named character references are required to end with a semicolon, and uses of named character references without a semicolon are flagged as errors.

Thus, the correct way to express the above cases is as follows:

```
<a href="?bill&ted">Bill and Ted</a> <!-- &ted is ok, since it's not a named character reference
-->
```

```
<a href="?art&amp;copy">Art and Copy</a> <!-- the & has to be escaped, since &copy is a named character reference -->
```

### Errors involving known interoperability problems in legacy user agents

Certain syntax constructs are known to cause especially subtle or serious problems in legacy user agents, and are therefore marked as non-conforming to help authors avoid them.

#### Example

For example, this is why the U+0060 GRAVE ACCENT character (`) is not allowed in unquoted attributes. In certain legacy user agents, it is sometimes treated as a quote character.

### Example

Another example of this is the DOCTYPE, which is required to trigger <u>no-quirks mode</u>, because the behavior of legacy user agents in <u>quirks mode</u> is often largely undocumented.

#### Errors that risk exposing authors to security attacks

Certain restrictions exist purely to avoid known security problems.

#### Example

For example, the restriction on using UTF-7 exists purely to avoid authors falling prey to a known cross-site-scripting attack using UTF-7. [UTF7]<sup>p1463</sup>

### Cases where the author's intent is unclear

Markup where the author's intent is very unclear is often made non-conforming. Correcting these errors early makes later maintenance easier.

### Example

For example, it is unclear whether the author intended the following to be an  $h1^{p213}$  heading or an  $h2^{p213}$  heading:

<h1>Contact details</h2>

#### Cases that are likely to be typos

When a user makes a simple typo, it is helpful if the error can be caught early, as this can save the author a lot of debugging time. This specification therefore usually considers it an error to use element names, attribute names, and so forth, that do not match the names defined in this specification.

#### Example

For example, if the author typed <capton> instead of <caption>, this would be flagged as an error and the author could correct the typo immediately.

### Errors that could interfere with new syntax in the future

In order to allow the language syntax to be extended in the future, certain otherwise harmless features are disallowed.

#### Example

For example, "attributes" in end tags are ignored currently, but they are invalid, in case a future change to the language makes use of that syntax feature without conflicting with already-deployed (and valid!) content.

Some authors find it helpful to be in the practice of always quoting all attributes and always including all optional tags, preferring the consistency derived from such custom over the minor benefits of terseness afforded by making use of the flexibility of the HTML syntax. To aid such authors, conformance checkers can provide modes of operation wherein such conventions are enforced.

# 1.11.3 Restrictions on content models and on attribute values §p39

### This section is non-normative.

Beyond the syntax of the language, this specification also places restrictions on how elements and attributes can be specified. These restrictions are present for similar reasons:

### Errors involving content with dubious semantics

To avoid misuse of elements with defined meanings, content models are defined that restrict how elements can be nested when such nestings would be of dubious value.

#### Example

For example, this specification disallows nesting a <u>section<sup>p206</sup></u> element inside a <u>kbd<sup>p286</sup></u> element, since it is highly unlikely for an author to indicate that an entire section should be keyed in.

### Errors that involve a conflict in expressed semantics

Similarly, to draw the author's attention to mistakes in the use of elements, clear contradictions in the semantics expressed are also considered conformance errors.

### Example

In the fragments below, for example, the semantics are nonsensical: a separator cannot simultaneously be a cell, nor can a radio button be a progress bar.

```
<hr role="cell">
```

```
<input type=radio role=progressbar>
```

### Example

Another example is the restrictions on the content models of the  $\mu l^{p236}$  element, which only allows  $li^{p238}$  element children. Lists by definition consist just of zero or more list items, so if a  $\mu l^{p236}$  element contains something other than an  $li^{p238}$  element, it's not clear what was meant.

### Cases where the default styles are likely to lead to confusion

Certain elements have default styles or behaviors that make certain combinations likely to lead to confusion. Where these have equivalent alternatives without this problem, the confusing combinations are disallowed.

# Example

For example,  $div^{p253}$  elements are rendered as <u>block boxes</u>, and <u>span^{p295}</u> elements as <u>inline boxes</u>. Putting a <u>block box</u> in an <u>inline box</u> is unnecessarily confusing; since either nesting just  $div^{p253}$  elements, or nesting just <u>span^{p295}</u> elements, or nesting <u>span^{p295}</u> elements inside  $div^{p253}$  elements all serve the same purpose as nesting a  $div^{p253}$  element in a <u>span^{p295}</u> element, but only the latter involves a <u>block box</u> in an <u>inline box</u>, the latter combination is disallowed.

#### Example

Another example would be the way <u>interactive content<sup>p148</sup></u> cannot be nested. For example, a <u>button<sup>p561</sup></u> element cannot contain a <u>textarea<sup>p575</sup></u> element. This is because the default behavior of such nesting interactive elements would be highly confusing to users. Instead of nesting these elements, they can be placed side by side.

### Errors that indicate a likely misunderstanding of the specification

Sometimes, something is disallowed because allowing it would likely cause author confusion.

#### Example

For example, setting the <u>disabled<sup>p597</sup></u> attribute to the value "false" is disallowed, because despite the appearance of meaning that the element is enabled, it in fact means that the element is *disabled* (what matters for implementations is the presence of the attribute, not its value).

### Errors involving limits that have been imposed merely to simplify the language

Some conformance errors simplify the language that authors need to learn.

### Example

For example, the <u>area<sup>p468</sup></u> element's <u>shape<sup>p469</sup></u> attribute, despite accepting both <u>circ<sup>p469</sup></u> and <u>circle<sup>p469</sup></u> values in practice as synonyms, disallows the use of the <u>circ<sup>p469</sup></u> value, so as to simplify tutorials and other learning aids. There would be no benefit to allowing both, but it would cause extra confusion when teaching the language.

### Errors that involve peculiarities of the parser

Certain elements are parsed in somewhat eccentric ways (typically for historical reasons), and their content model restrictions are intended to avoid exposing the author to these issues.

### Example

For example, a <u>form<sup>p510</sup></u> element isn't allowed inside <u>phrasing content<sup>p148</sup></u>, because when parsed as HTML, a <u>form<sup>p510</sup></u> element's start tag will imply a <u>p<sup>p226</sup></u> element's end tag. Thus, the following markup results in two <u>paragraphs<sup>p150</sup></u>, not one:

Welcome. <form><label>Name:</label> <input></form>

It is parsed exactly like the following:

Welcome. <form><label>Name:</label> <input></form>

### Errors that would likely result in scripts failing in hard-to-debug ways

Some errors are intended to help prevent script problems that would be hard to debug.

# Example

This is why, for instance, it is non-conforming to have two id<sup>p152</sup> attributes with the same value. Duplicate IDs lead to the wrong element being selected, with sometimes disastrous effects whose cause is hard to determine.

### Errors that waste authoring time

Some constructs are disallowed because historically they have been the cause of a lot of wasted authoring time, and by encouraging authors to avoid making them, authors can save time in future efforts.

### Example

For example, a script<sup>p648</sup> element's src<sup>p649</sup> attribute causes the element's contents to be ignored. However, this isn't obvious, especially if the element's contents appear to be executable script — which can lead to authors spending a lot of time trying to debug the inline script without realizing that it is not executing. To reduce this problem, this specification makes it non-conforming to have executable script in a script<sup>p648</sup> element when the src<sup>p649</sup> attribute is present. This means that authors who are validating their documents are less likely to waste time with this kind of mistake.

### Errors that involve areas that affect authors migrating between the HTML and XML syntaxes

Some authors like to write files that can be interpreted as both XML and HTML with similar results. Though this practice is discouraged in general due to the myriad of subtle complications involved (especially when involving scripting, styling, or any kind of automated serialization), this specification has a few restrictions intended to at least somewhat mitigate the difficulties. This makes it easier for authors to use this as a transitionary step when migrating between the HTML and XML syntaxes.

### Example

For example, there are somewhat complicated rules surrounding the  $lang^{p155}$  and xml:lang attributes intended to keep the two synchronized.

### Example

Another example would be the restrictions on the values of xmlns attributes in the HTML serialization, which are intended to ensure that elements in conforming documents end up in the same namespaces whether processed as HTML or XML.

### Errors that involve areas reserved for future expansion

As with the restrictions on the syntax intended to allow for new syntax in future revisions of the language, some restrictions on the content models of elements and values of attributes are intended to allow for future expansion of the HTML vocabulary.

#### Example

For example, limiting the values of the <u>target<sup>p299</sup></u> attribute that start with an U+005F LOW LINE character (\_) to only specific predefined values allows new predefined values to be introduced at a future time without conflicting with author-defined values.

### Errors that indicate a mis-use of other specifications

Certain restrictions are intended to support the restrictions made by other specifications.

### Example

For example, requiring that attributes that take media query lists use only *valid* media query lists reinforces the importance of following the conformance rules of that specification.

# 1.12 Suggested reading §<sup>p42</sup>

This section is non-normative.

The following documents might be of interest to readers of this specification.

# Character Model for the World Wide Web 1.0: Fundamentals [CHARMOD]<sup>p1455</sup>

This Architectural Specification provides authors of specifications, software developers, and content developers with a common reference for interoperable text manipulation on the World Wide Web, building on the Universal Character Set, defined jointly by the Unicode Standard and ISO/IEC 10646. Topics addressed include use of the terms 'character', 'encoding' and 'string', a reference processing model, choice and identification of character encodings, character escaping, and string indexing.

# Unicode Security Considerations [UTR36]<sup>p1463</sup>

Because Unicode contains such a large number of characters and incorporates the varied writing systems of the world, incorrect usage can expose programs or systems to possible security attacks. This is especially important as more and more products are internationalized. This document describes some of the security considerations that programmers, system analysts, standards developers, and users should take into account, and provides specific recommendations to reduce the risk of problems.

# Web Content Accessibility Guidelines (WCAG) [WCAG]<sup>p1463</sup>

Web Content Accessibility Guidelines (WCAG) covers a wide range of recommendations for making web content more accessible. Following these guidelines will make content accessible to a wider range of people with disabilities, including blindness and low vision, deafness and hearing loss, learning disabilities, cognitive limitations, limited movement, speech disabilities, photosensitivity and combinations of these. Following these guidelines will also often make your web content more usable to users in general.

# Authoring Tool Accessibility Guidelines (ATAG) 2.0 [ATAG]<sup>p1455</sup>

This specification provides guidelines for designing web content authoring tools that are more accessible for people with disabilities. An authoring tool that conforms to these guidelines will promote accessibility by providing an accessible user interface to authors with disabilities as well as by enabling, supporting, and promoting the production of accessible web content by all authors.

# User Agent Accessibility Guidelines (UAAG) 2.0 [UAAG]<sup>p1462</sup>

This document provides guidelines for designing user agents that lower barriers to web accessibility for people with disabilities. User agents include browsers and other types of software that retrieve and render web content. A user agent that conforms to these guidelines will promote accessibility through its own user interface and through other internal facilities, including its ability to communicate with other technologies (especially assistive technologies). Furthermore, all users, not just users with disabilities, should find conforming user agents to be more usable.

# 2 Common infrastructure §<sup>p43</sup>

This specification depends on Infra. [INFRA]<sup>p1458</sup>

# 2.1 Terminology §<sup>p43</sup>

This specification refers to both HTML and XML attributes and IDL attributes, often in the same context. When it is not clear which is being referred to, they are referred to as **content attributes** for HTML and XML attributes, and **IDL attributes** for those defined on IDL interfaces. Similarly, the term "properties" is used for both JavaScript object properties and CSS properties. When these are ambiguous they are qualified as **object properties** and **CSS properties** respectively.

Generally, when the specification states that a feature applies to <u>the HTML syntax<sup>p1240</sup></u> or <u>the XML syntax<sup>p1365</sup></u>, it also includes the other. When a feature specifically only applies to one of the two languages, it is called out by explicitly stating that it does not apply to the other format, as in "for HTML, ... (this does not apply to XML)".

This specification uses the term **document** to refer to any use of HTML, ranging from short static documents to long essays or reports with rich multimedia, as well as to fully-fledged interactive applications. The term is used to refer both to <u>Document<sup>p128</sup></u> objects and their descendant DOM trees, and to serialized byte streams using the <u>HTML syntax<sup>p1240</sup></u> or the <u>XML syntax<sup>p1365</sup></u>, depending on context.

In the context of the DOM structures, the terms <u>HTML document</u> and <u>XML document</u> are used as defined in *DOM*, and refer specifically to two different modes that <u>Document</u><sup>p128</sup> objects can find themselves in. [DOM]<sup>p1458</sup> (Such uses are always hyperlinked to their definition.)

In the context of byte streams, the term HTML document refers to resources labeled as  $\frac{\text{text/html}^{p1424}}{\text{text/html}}$ , and the term XML document refers to resources labeled with an XML MIME type.

For simplicity, terms such as **shown**, **displayed**, and **visible** might sometimes be used when referring to the way a document is rendered to the user. These terms are not meant to imply a visual medium; they must be considered to apply to other media in equivalent ways.

# 2.1.1 Parallelism §P43

To run steps **in parallel** means those steps are to be run, one after another, at the same time as other logic in the standard (e.g., at the same time as the <u>event loop pli04</u>). This standard does not define the precise mechanism by which this is achieved, be it time-sharing cooperative multitasking, fibers, threads, processes, using different hyperthreads, cores, CPUs, machines, etc. By contrast, an operation that is to run **immediately** must interrupt the currently running task, run itself, and then resume the previously running task.

# Note

For guidance on writing specifications that leverage parallelism, see <u>Dealing with the event loop from other specifications</u><sup>p1115</sup>.

To avoid race conditions between different in parallel<sup>p43</sup> algorithms that operate on the same data, a parallel queue<sup>p43</sup> can be used.

A **parallel queue** represents a queue of algorithm steps that must be run in series.

A parallel queue<sup>p43</sup> has an **algorithm queue** (a queue), initially empty.

To **enqueue steps** to a <u>parallel queue<sup>p43</sup></u>, <u>enqueue</u> the algorithm steps to the <u>parallel queue<sup>p43</sup></u>'s <u>algorithm queue<sup>p43</sup></u>.

To start a new parallel queue, run the following steps:

- 1. Let *parallelQueue* be a new <u>parallel queue</u><sup>p43</sup>.
- 2. Run the following steps in parallel<sup>p43</sup>:

- 1. While true:
  - 1. Let steps be the result of <u>dequeueing</u> from parallelQueue's <u>algorithm queue<sup>p43</sup></u>.
  - 2. If steps is not nothing, then run steps.
  - 3. Assert: running *steps* did not throw an exception, as steps running in parallel<sup>p43</sup> are not allowed to throw.

# Note

Implementations are not expected to implement this as a continuously running loop. Algorithms in standards are to be easy to understand and are not necessarily great for battery life or performance.

3. Return parallelQueue.

# Note

Steps running in parallel<sup>p43</sup> can themselves run other steps in in parallel<sup>p43</sup>. E.g., inside a parallel queue<sup>p43</sup> it can be useful to run a series of steps in parallel with the queue.

# Example

Imagine a standard defined *nameList* (a list), along with a method to add a *name* to *nameList*, unless *nameList* already <u>contains</u> *name*, in which case it rejects.

The following solution suffers from race conditions:

- 1. Let *p* be a new promise.
- 2. Run the following steps in parallel<sup>p43</sup>:
  - 1. If *nameList* contains *name*, reject *p* with a TypeError and abort these steps.
  - 2. Do some potentially lengthy work.
  - 3. Append name to nameList.
  - 4. Resolve *p* with undefined.
- 3. Return p.

Two invocations of the above could run simultaneously, meaning *name* isn't in *nameList* during step 2.1, but it *might be added* before step 2.3 runs, meaning *name* ends up in *nameList* twice.

Parallel queues solve this. The standard would let *nameListQueue* be the result of <u>starting a new parallel queue<sup>p43</sup></u>, then:

- 1. Let *p* be a new promise.
- 2. Enqueue the following steps<sup>p43</sup> to *nameListQueue*:
  - 1. If *nameList* <u>contains</u> *name*, reject *p* with a <u>TypeError</u> and abort these steps.
  - 2. Do some potentially lengthy work.
  - 3. Append name to nameList.
  - 4. Resolve *p* with undefined.
- 3. Return p.

The steps would now queue and the race is avoided.

# 2.1.2 Resources $S^{p44}$

The specification uses the term **supported** when referring to whether a user agent has an implementation capable of decoding the semantics of an external resource. A format or type is said to be *supported* if the implementation can process an external resource of that format or type without critical aspects of the resource being ignored. Whether a specific resource is *supported* can depend on

what features of the resource's format are in use.

### Example

For example, a PNG image would be considered to be in a supported format if its pixel data could be decoded and rendered, even if, unbeknownst to the implementation, the image also contained animation data.

# Example

An MPEG-4 video file would not be considered to be in a supported format if the compression format used was not supported, even if the implementation could determine the dimensions of the movie from the file's metadata.

What some specifications, in particular the HTTP specifications, refer to as a *representation* is referred to in this specification as a **resource**. [HTTP]<sup>p1458</sup>

A resource's **critical subresources** are those that the resource needs to have available to be correctly processed. Which resources are considered critical or not is defined by the specification that defines the resource's format.

For <u>CSS style sheets</u>, we tentatively define here that their critical subresources are other style sheets imported via @import rules, including those indirectly imported by other imported style sheets.

This definition is not fully interoperable; furthermore, some user agents seem to count resources like background images or web fonts as critical subresources. Ideally, the CSS Working Group would define this; see <u>w3c/csswg-drafts issue #1088</u> to track progress on that front.

# 2.1.3 XML compatibility §P45

To ease migration from HTML to XML, user agents conforming to this specification will place elements in HTML in the <a href="http://www.w3.org/1999/xhtml">http://www.w3.org/1999/xhtml</a> namespace, at least for the purposes of the DOM and CSS. The term "**HTML elements**" refers to any element in that namespace, even in XML documents.

Except where otherwise stated, all elements defined or mentioned in this specification are in the HTML namespace ("http://www.w3.org/1999/xhtml"), and all attributes defined or mentioned in this specification have no namespace.

The term **element type** is used to refer to the set of elements that have a given local name and namespace. For example, <u>button<sup>p561</sup></u> elements are elements with the element type <u>button<sup>p561</sup></u>, meaning they have the local name "button" and (implicitly as defined above) the <u>HTML namespace</u>.

Attribute names are said to be **XML-compatible** if they match the <u>Name</u> production defined in XML and they contain no U+003A COLON characters (:). [XML]<sup>p1464</sup>

# 2.1.4 DOM trees $S^{p45}$

When it is stated that some element or attribute is **ignored**, or treated as some other value, or handled as if it was something else, this refers only to the processing of the node after it is in the DOM. A user agent must not mutate the DOM in such situations.

A content attribute is said to **change** value only if its new value is different than its previous value; setting an attribute to a value it already has does not change it.

The term **empty**, when used for an attribute value, <u>Text</u> node, or string, means that the <u>length</u> of the text is zero (i.e., not even containing <u>controls</u> or U+0020 SPACE).

An HTML element can have specific **HTML element insertion steps** defined for the element's <u>local name</u>. Similarly, an HTML element can have specific **HTML element removing steps** defined for the element's <u>local name</u>.

The insertion steps for the HTML Standard, given insertedNode, are defined as the following:

 If *insertedNode* is an element whose <u>namespace</u> is the <u>HTML namespace</u>, and this standard defines <u>HTML element insertion</u> <u>steps<sup>p45</sup></u> for *insertedNode*'s <u>local name</u>, then run the corresponding <u>HTML element insertion steps<sup>p45</sup></u> given *insertedNode*.

- 2. If *insertedNode* is a <u>form-associated element<sup>p510</sup></u> or the ancestor of a <u>form-associated element<sup>p510</sup></u>, then:
  - 1. If the <u>form-associated element<sup>p510</sup></u>'s <u>parser inserted flag<sup>p593</sup></u> is set, then return.
  - 2. <u>Reset the form owner<sup>p594</sup></u> of the <u>form-associated element<sup>p510</sup></u>.
- 3. If *insertedNode* is an <u>Element</u> that is not on the <u>stack of open elements</u><sup>p1267</sup> of an <u>HTML parser</u><sup>p1252</sup>, then <u>process internal</u> resource links<sup>p315</sup> given *insertedNode*'s <u>node document</u>.

The <u>removing steps</u> for the HTML Standard, given *removedNode* and *oldParent*, are defined as the following:

- 1. Let *document* be *removedNode*'s <u>node document</u>.
- If document's <u>focused area<sup>p830</sup></u> is <u>removedNode</u>, then set <u>document's focused area<sup>p830</sup></u> to <u>document's viewport</u>, and set document's <u>relevant global object<sup>p1071</sup></u>'s <u>navigation API<sup>p944</sup></u>'s focus changed during ongoing <u>navigation<sup>p955</sup></u> to false.

Note

This does not perform the <u>unfocusing steps<sup>p836</sup></u>, focusing steps<sup>p836</sup>, or focus update steps<sup>p837</sup>, and thus no <u>blur<sup>p1451</sup></u> or <u>change<sup>p1451</sup></u> events are fired.

- If removedNode is an element whose <u>namespace</u> is the <u>HTML namespace</u>, and this standard defines <u>HTML element removing</u> <u>steps<sup>p45</sup></u> for removedNode's <u>local name</u>, then run the corresponding <u>HTML element removing steps<sup>p45</sup></u> given removedNode and oldParent.
- 4. If *removedNode* is a <u>form-associated element<sup>p510</sup></u> or the ancestor of a <u>form-associated element<sup>p510</sup></u>, then:
  - 1. If the <u>form-associated element<sup>p510</sup></u> has a <u>form owner<sup>p593</sup></u> and the <u>form-associated element<sup>p510</sup></u> and its <u>form owner<sup>p593</sup></u> are no longer in the same tree, then reset the form <u>owner<sup>p594</sup></u> of the <u>form-associated element<sup>p510</sup></u>.
- 5. If *removedNode*'s <u>popover</u><sup>p878</sup> attribute is not in the <u>no popover state</u><sup>p880</sup>, then run the <u>hide popover algorithm</u><sup>p882</sup> given *removedNode*, false, false, and false.

A **node is inserted into a document** when the <u>insertion steps</u> are invoked with it as the argument and it is now <u>in a document tree</u>. Analogously, a **node is removed from a document** when the <u>removing steps</u> are invoked with it as the argument and it is now no longer <u>in a document tree</u>.

A node **becomes connected** when the <u>insertion steps</u> are invoked with it as the argument and it is now <u>connected</u>. Analogously, a node **becomes disconnected** when the <u>removing steps</u> are invoked with it as the argument and it is now no longer <u>connected</u>.

A node is **browsing-context connected** when it is <u>connected</u> and its <u>shadow-including root's browsing context</u><sup>p988</sup> is non-null. A node **becomes browsing-context connected** when the <u>insertion steps</u> are invoked with it as the argument and it is now <u>browsing-context</u> connected<sup>p46</sup>. A node **becomes browsing-context disconnected** either when the <u>removing steps</u> are invoked with it as the argument and it is now no longer <u>browsing-context connected</u><sup>p46</sup>, or when its <u>shadow-including root's browsing context</u><sup>p988</sup> becomes null.

# 2.1.5 Scripting §<sup>p46</sup>

The construction "a Foo object", where Foo is actually an interface, is sometimes used instead of the more accurate "an object implementing the interface Foo".

An IDL attribute is said to be **getting** when its value is being retrieved (e.g. by author script), and is said to be **setting** when a new value is assigned to it.

If a DOM object is said to be **live**, then the attributes and methods on that object must operate on the actual underlying data, not a snapshot of the data.

# 2.1.6 Plugins §p46

The term **plugin** refers to an <u>implementation-defined</u> set of content handlers used by the user agent that can take part in the user agent's rendering of a <u>Document<sup>p128</sup></u> object, but that neither act as <u>child navigables<sup>p981</sup></u> of the <u>Document<sup>p128</sup></u> nor introduce any <u>Node</u> objects to the <u>Document<sup>p128</sup></u>'s DOM.

Typically such content handlers are provided by third parties, though a user agent can also designate built-in content handlers as plugins.

A user agent must not consider the types text/plain and application/octet-stream as having a registered plugin<sup>p46</sup>.

### Example

One example of a plugin would be a PDF viewer that is instantiated in a <u>navigable<sup>p978</sup></u> when the user navigates to a PDF file. This would count as a plugin regardless of whether the party that implemented the PDF viewer component was the same as that which implemented the user agent itself. However, a PDF viewer application that launches separate from the user agent (as opposed to using the same interface) is not a plugin by this definition.

# Note

This specification does not define a mechanism for interacting with plugins, as it is expected to be user-agent- and platformspecific. Some UAs might opt to support a plugin mechanism such as the Netscape Plugin API; others might use remote content converters or have built-in support for certain types. Indeed, this specification doesn't require user agents to support plugins at all. [NPAPI]<sup>p1460</sup>

#### <sup>▲</sup>Warning!

Browsers should take extreme care when interacting with external content intended for <u>plugins<sup>p46</sup></u>. When thirdparty software is run with the same privileges as the user agent itself, vulnerabilities in the third-party software become as dangerous as those in the user agent.

Since different users having different sets of <u>plugins<sup>p46</sup></u> provides a tracking vector that increases the chances of users being uniquely identified, user agents are encouraged to support the exact same set of <u>plugins<sup>p46</sup></u> for each user.



# 2.1.7 Character encodings §P47

A character encoding, or just encoding where that is not ambiguous, is a defined way to convert between byte streams and Unicode strings, as defined in *Encoding*. An encoding has an encoding name and one or more encoding labels, referred to as the encoding's name and labels in the Encoding standard. [ENCODING]<sup>p1458</sup>

# 2.1.8 Conformance classes § P47

This specification describes the conformance criteria for user agents (relevant to implementers) and documents (relevant to authors and authoring tool implementers).

**Conforming documents** are those that comply with all the conformance criteria for documents. For readability, some of these conformance requirements are phrased as conformance requirements on authors; such requirements are implicitly requirements on documents: by definition, all documents are assumed to have had an author. (In some cases, that author may itself be a user agent — such user agents are subject to additional rules, as explained below.)

#### Example

For example, if a requirement states that "authors must not use the foobar element", it would imply that documents are not allowed to contain elements named foobar.

# Note

There is no implied relationship between document conformance requirements and implementation conformance requirements. User agents are not free to handle non-conformant documents as they please; the processing model described in this specification applies to implementations regardless of the conformity of the input documents.

User agents fall into several (overlapping) categories with different conformance requirements.

### Web browsers and other interactive user agents

Web browsers that support the XML syntax<sup>p1365</sup> must process elements and attributes from the HTML namespace found in XML documents as described in this specification, so that users can interact with them, unless the semantics of those elements have

been overridden by other specifications.

### Example

A conforming web browser would, upon finding a <u>script<sup>p648</sup></u> element in an XML document, execute the script contained in that element. However, if the element is found within a transformation expressed in XSLT (assuming the user agent also supports XSLT), then the processor would instead treat the <u>script<sup>p648</sup></u> element as an opaque element that forms part of the transform.

Web browsers that support the HTML syntax<sup>p1240</sup> must process documents labeled with an HTML MIME type as described in this specification, so that users can interact with them.

User agents that support scripting must also be conforming implementations of the IDL fragments in this specification, as described in *Web IDL*. [WEBIDL]<sup>p1463</sup>

### Note

Unless explicitly stated, specifications that override the semantics of HTML elements do not override the requirements on DOM objects representing those elements. For example, the <u>script<sup>p648</sup></u> element in the example above would still implement the <u>HTMLScriptElement<sup>p648</sup></u> interface.

### Non-interactive presentation user agents

User agents that process HTML and XML documents purely to render non-interactive versions of them must comply to the same conformance criteria as web browsers, except that they are exempt from requirements regarding user interaction.

# Note

*Typical examples of non-interactive presentation user agents are printers (static UAs) and overhead displays (dynamic UAs). It is expected that most static non-interactive presentation user agents will also opt to lack scripting support<sup>p48</sup>.* 

#### Example

A non-interactive but dynamic presentation UA would still execute scripts, allowing forms to be dynamically submitted, and so forth. However, since the concept of "focus" is irrelevant when the user cannot interact with the document, the UA would not need to support any of the focus-related DOM APIs.

### Visual user agents that support the suggested default rendering

User agents, whether interactive or not, may be designated (possibly as a user option) as supporting the suggested default rendering defined by this specification.

This is not required. In particular, even user agents that do implement the suggested default rendering are encouraged to offer settings that override this default to improve the experience for the user, e.g. changing the color contrast, using different focus styles, or otherwise making the experience more accessible and usable to the user.

User agents that are designated as supporting the suggested default rendering must, while so designated, implement the rules the Rendering section<sup>p1369</sup> defines as the behavior that user agents are *expected* to implement.

### User agents with no scripting support

Implementations that do not support scripting (or which have their scripting features disabled entirely) are exempt from supporting the events and DOM interfaces mentioned in this specification. For the parts of this specification that are defined in terms of an events model or in terms of the DOM, such user agents must still act as if events and the DOM were supported.

### Note

Scripting can form an integral part of an application. Web browsers that do not support scripting, or that have scripting disabled, might be unable to fully convey the author's intent.

#### **Conformance checkers**

Conformance checkers must verify that a document conforms to the applicable conformance criteria described in this specification. Automated conformance checkers are exempt from detecting errors that require interpretation of the author's intent (for example, while a document is non-conforming if the content of a <u>blockquote<sup>p232</sup></u> element is not a quote, conformance checkers running without the input of human judgement do not have to check that <u>blockquote<sup>p232</sup></u> elements only contain quoted material).

Conformance checkers must check that the input document conforms when parsed without a browsing context<sup>p988</sup> (meaning that no scripts are run, and that the parser's scripting flag<sup>p1270</sup> is disabled), and should also check that the input document conforms when

parsed with a <u>browsing context<sup>p988</sup></u> in which scripts execute, and that the scripts never cause non-conforming states to occur other than transiently during script execution itself. (This is only a "SHOULD" and not a "MUST" requirement because it has been proven to be impossible. [COMPUTABLE]<sup>p1455</sup>)

The term "HTML validator" can be used to refer to a conformance checker that itself conforms to the applicable requirements of this specification.

# Note

XML DTDs cannot express all the conformance requirements of this specification. Therefore, a validating XML processor and a DTD cannot constitute a conformance checker. Also, since neither of the two authoring formats defined in this specification are applications of SGML, a validating SGML system cannot constitute a conformance checker either.

To put it another way, there are three types of conformance criteria:

- 1. Criteria that can be expressed in a DTD.
- 2. Criteria that cannot be expressed by a DTD, but can still be checked by a machine.
- 3. Criteria that can only be checked by a human.

A conformance checker must check for the first two. A simple DTD-based validator only checks for the first class of errors and is therefore not a conforming conformance checker according to this specification.

### **Data mining tools**

Applications and tools that process HTML and XML documents for reasons other than to either render the documents or check them for conformance should act in accordance with the semantics of the documents that they process.

### Example

A tool that generates <u>document outlines<sup>p221</sup></u> but increases the nesting level for each paragraph and does not increase the nesting level for <u>headings<sup>p221</sup></u> would not be conforming.

#### Authoring tools and markup generators

Authoring tools and markup generators must generate <u>conforming documents<sup>p47</sup></u>. Conformance criteria that apply to authors also apply to authoring tools, where appropriate.

Authoring tools are exempt from the strict requirements of using elements only for their specified purpose, but only to the extent that authoring tools are not yet able to determine author intent. However, authoring tools must not automatically misuse elements or encourage their users to do so.

### Example

For example, it is not conforming to use an <u>address<sup>p219</sup></u> element for arbitrary contact information; that element can only be used for marking up contact information for its nearest <u>article<sup>p203</sup></u> or <u>body<sup>p202</sup></u> element ancestor. However, since an authoring tool is likely unable to determine the difference, an authoring tool is exempt from that requirement. This does not mean, though, that authoring tools can use <u>address<sup>p219</sup></u> elements for any block of italics text (for instance); it just means that the authoring tool doesn't have to verify that when the user uses a tool for inserting contact information for an <u>article<sup>p203</sup></u> element, that the user really is doing that and not inserting something else instead.

### Note

In terms of conformance checking, an editor has to output documents that conform to the same extent that a conformance checker will verify.

When an authoring tool is used to edit a non-conforming document, it may preserve the conformance errors in sections of the document that were not edited during the editing session (i.e. an editing tool is allowed to round-trip erroneous content). However, an authoring tool must not claim that the output is conformant if errors have been so preserved.

Authoring tools are expected to come in two broad varieties: tools that work from structure or semantic data, and tools that work on a What-You-See-Is-What-You-Get media-specific editing basis (WYSIWYG).

The former is the preferred mechanism for tools that author HTML, since the structure in the source information can be used to make informed choices regarding which HTML elements and attributes are most appropriate.

However, WYSIWYG tools are legitimate. WYSIWYG tools should use elements they know are appropriate, and should not use elements that they do not know to be appropriate. This might in certain extreme cases mean limiting the use of flow elements to just a few elements, like  $\underline{div}^{p253}$ ,  $\underline{b}^{p289}$ ,  $\underline{i}^{p288}$ , and  $\underline{span}^{p295}$  and making liberal use of the  $\underline{style}^{p161}$  attribute.

All authoring tools, whether WYSIWYG or not, should make a best effort attempt at enabling users to create well-structured, semantically rich, media-independent content.

For compatibility with existing content and prior specifications, this specification describes two authoring formats: one based on  $XML^{p1365}$ , and one using a custom format<sup>p1240</sup> inspired by SGML (referred to as the HTML syntax<sup>p1240</sup>). Implementations must support at least one of these two formats, although supporting both is encouraged.

Some conformance requirements are phrased as requirements on elements, attributes, methods or objects. Such requirements fall into two categories: those describing content model restrictions, and those describing implementation behavior. Those in the former category are requirements on documents and authoring tools. Those in the second category are requirements on user agents. Similarly, some conformance requirements are phrased as requirements on authors; such requirements are to be interpreted as conformance requirements on the documents that authors produce. (In other words, this specification does not distinguish between conformance criteria on authors and conformance criteria on documents.)

# 2.1.9 Dependencies §<sup>p50</sup>

This specification relies on several other underlying specifications.

# Infra

The following terms are defined in Infra: [INFRA]<sup>p1458</sup>

- The general iteration terms while, continue, and break.
- Assert
- implementation-defined
- tracking vector
- code point and its synonym character
- surrogate
- scalar value
- tuple
- noncharacter
- · string, code unit, code unit prefix, code unit less than, starts with, ends with, length, and code point length
- The string equality operations is and identical to
- scalar value string
- convert
- ASCII string
- ASCII tab or newline
- ASCII whitespace
- control
- ASCII digit
- ASCII upper hex digit
- ASCII lower hex digit
- ASCII hex digit
- ASCII upper alpha
- ASCII lower alpha
- ASCII alpha
- ASCII alphanumeric
- isomorphic decode
- isomorphic encode
- ASCII lowercase
- ASCII uppercase
- ASCII case-insensitive
- strip newlines
- normalize newlines
- strip leading and trailing ASCII whitespace
- strip and collapse ASCII whitespace
- split a string on ASCII whitespace
- split a string on commas
- collect a sequence of code points and its associated position variable
- skip ASCII whitespace
- The ordered map data structure and the associated definitions for key, value, empty, entry, exists, getting the value of an entry, removing an entry, clear, getting the keys, getting the values, sorting in descending order, size, and iterate
- The list data structure and the associated definitions for append, extend, prepend, replace, remove, empty,
- contains, size, indices, is empty, item, iterate, and clone sort in ascending order sort in descending order
  The stack data structure and the associated definitions for push and pop
- The **queue** data structure and the associated definitions for **enqueue** and **dequeue**
- The ordered set data structure and the associated definition for append and union
- The struct specification type and the associated definition for item
- The byte sequence data structure

- The forgiving-base64 encode and forgiving-base64 decode algorithms
- exclusive range
- parse a JSON string to an Infra value
- HTML namespace
- MathML namespace
   SVG namespace
- SVG namespace
  XLink namespace
- XML namespace
- XMLNS namespace

# **Unicode and Encoding**

The Unicode character set is used to represent textual data, and *Encoding* defines requirements around <u>character encodings</u>. [UNICODE]<sup>p1462</sup>

# Note

This specification introduces terminology<sup>p47</sup> based on the terms defined in those specifications, as described earlier.

The following terms are used as defined in Encoding: [ENCODING]<sup>p1458</sup>

- Getting an encoding
- Get an output encoding
- The generic decode algorithm which takes a byte stream and an encoding and returns a character stream
- The UTF-8 decode algorithm which takes a byte stream and returns a character stream, additionally stripping one leading UTF-8 Byte Order Mark (BOM), if any
- The <u>UTF-8 decode without BOM</u> algorithm which is identical to <u>UTF-8 decode</u> except that it does not strip one leading UTF-8 Byte Order Mark (BOM)
- The encode algorithm which takes a character stream and an encoding and returns a byte stream
- The UTF-8 encode algorithm which takes a character stream and returns a byte stream
- The <u>BOM sniff</u> algorithm which takes a byte stream and returns an encoding or null.

### XML and related specifications

Implementations that support <u>the XML syntax<sup>p1365</sup></u> for HTML must support some version of XML, as well as its corresponding namespaces specification, because that syntax uses an XML serialization with namespaces. [XML]<sup>p1464</sup> [XMLNS]<sup>p1464</sup>

Data mining tools and other user agents that perform operations on content without running scripts, evaluating CSS or XPath expressions, or otherwise exposing the resulting DOM to arbitrary content, may "support namespaces" by just asserting that their DOM node analogues are in certain namespaces, without actually exposing the namespace strings.

# Note

In <u>the HTML syntax<sup>p1240</sup></u>, namespace prefixes and namespace declarations do not have the same effect as in XML. For instance, the colon has no special meaning in HTML element names.

The attribute with the name space in the XML namespace is defined by Extensible Markup Language (XML). [XML]<sup>p1464</sup>

The Name production is defined in XML. [XML]<sup>p1464</sup>

This specification also references the <<u>?xml-stylesheet</u>?> processing instruction, defined in Associating Style Sheets with XML documents. [XMLSSPI]<sup>p1464</sup>

This specification also non-normatively mentions the XSLTProcessor interface and its transformToFragment() and transformToDocument() methods. [XSLTP]<sup>p1464</sup>

### URLs

The following terms are defined in URL: [URL]<sup>p1462</sup>

- host
- public suffix
- domain
  IP address
- URL
- Origin of URLs
- Absolute URL
- Relative URL
- registrable domain
- The URL parser
- The **basic URL parser** and its **url** and **state override** arguments, as well as these parser states:
  - scheme start state
    - host state
    - hostname state

- 0 port state
- 0 path start state
- query state
- fragment state
- **URL record**, as well as its individual components:
  - scheme
  - username
  - password 0
  - host
  - 0 port 0
  - path
  - query 0
  - fragment blob URL entry
- valid URL string
- The cannot have a username/password/port concept
- ٠ The opaque path concept
- URL serializer and its exclude fragment argument
- **URL path serializer**
- The host parser .
- The host serializer
- Host equals
- URL equals and its exclude fragments argument
- serialize an integer
- Default encode set
- component percent-encode set
- UTF-8 percent-encode
- percent-decode
- set the username
- set the password
- The application/x-www-form-urlencoded format
- ٠ The application/x-www-form-urlencoded serializer
- is special

A number of schemes and protocols are referenced by this specification also:

- The <u>about</u>: scheme [ABOUT]<sup>p1455</sup>
- The **blob**: scheme [FILEAPI]<sup>p1458</sup>
- The data: scheme [RFC2397]<sup>p1461</sup>
- The <u>http:</u> scheme [HTTP]<sup>p1458</sup>
- The https: scheme [HTTP]<sup>p1458</sup>
- The mailto: scheme [MAILTO]<sup>p1459</sup> •
- The sms: scheme [SMS]<sup>p1462</sup> •
- The urn: scheme [URN]<sup>p1463</sup> ٠

Media fragment syntax is defined in Media Fragments URI. [MEDIAFRAG]<sup>p1459</sup>

### **HTTP and related specifications**

The following terms are defined in the HTTP specifications: [HTTP]<sup>p1458</sup>

- `Accept` header
- `Accept-Language` header
- Cache-Control header
- Content-Disposition` header .
- `Content-Language` header
- Content-Range header Last-Modified header
- ٠
- `Range` header
- `Referer` header

The following terms are defined in HTTP State Management Mechanism: [COOKIES]<sup>p1456</sup>

- cookie-string .
- receives a set-cookie-string
- `<u>Cookie</u>` header .

The following term is defined in Web Linking: [WEBLINK]<sup>p1463</sup>

- `Link` header
- Parsing a `Link` field value •

The following terms are defined in Structured Field Values for HTTP: [STRUCTURED-FIELDS]<sup>p1462</sup>

- structured header
- ٠ <u>boolean</u>
- . token
- parameters ٠

The following terms are defined in MIME Sniffing: [MIMESNIFF]<sup>p1460</sup>

- •
- MIME type MIME type essence ٠
- valid MIME type string
- valid MIME type string with no parameters HTML MIME type
- JavaScript MIME type and JavaScript MIME type essence match
- ISON MIME type XML MIME type
- image MIME type
- audio or video MIME type font MIME type ٠ •
- parse a MIME type is MIME type supported by the user agent?

# Fetch

The following terms are defined in Fetch: [FETCH]<sup>p1458</sup>

- ABNF
- about:blank ٠
- . An HTTP(S) scheme
- A URL which is local
- A local scheme
- A fetch scheme
- CORS protocol default `User-Agent` value
- extract a MIME type
- legacy extract an encoding fetch
- fetch controller
- process the next manual redirect
- <u>ok status</u>
- navigation request
- network error aborted network error
- `Origin` header
- `Cross-Origin-Resource-Policy` header
- getting a structured field value header list
- set
- get, decode, and split
- abort
- cross-origin resource policy check the RequestCredentials enumeration
- the **RequestDestination** enumeration
- the fetch() method
- report timing
- serialize a response URL for reporting
- safely extracting a body incrementally reading a body
- processResponseConsumeBody
- processResponseEndOfBody processResponse
- useParallelQueue
- processEarlyHintsResponse
- connection pool
- obtain a connection
- determine the network partition key
- extract full timing info
- as a body
- response body info
- resolve an origin
- response and its associated:
  - - type URL 0
  - 0 **URL list**
  - 0 status
  - header list 0
  - body
  - body info
  - internal response location URL

  - timing info
  - service worker timing info has-cross-origin-redirects
  - timing allow passed
  - extract content-range values
- request and its associated:
  - URL
    - method 0
    - 0 header list
    - 0 body
    - 0 client

- **URL list** 0
- current URL 0
- reserved client replaces client id
- initiator
- ~ destination
- potential destination
- translating a potential destination
- script-like destinations
- priority
- origin
- referrer
- synchronous flag
- mode
- credentials mode
- use-URL-credentials flag
- unsafe-request flag
- cache mode
- redirect count redirect mode
- policy container
- referrer policy
- cryptographic nonce metadata
- integrity metadata
- parser metadata
- reload-navigation flag
- history-navigation flag
- user-activation
- render-blocking
- initiator type
- add a range header
- fetch timing info and its associated:
  - start time
  - 0 end time

The following terms are defined in Referrer Policy: [REFERRERPOLICY] p1461

- referrer policy
  - The `Referrer-Policy` HTTP header
- The parse a referrer policy from a `Referrer-Policy` header algorithm .
- The "no-referrer", "no-referrer-when-downgrade", "origin-when-cross-origin", and "unsafe-url" referrer policies •
- The default referrer policy

The following terms are defined in *Mixed Content*: [MIX]<sup>p1460</sup>

### a priori authenticated URL

The following terms are defined in Subresource Integrity: [SRI]<sup>p1462</sup>

- parse integrity metadata
- the requirements of the integrity attribute
- get the strongest metadata from set

# **Paint Timing**

The following terms are defined in Paint Timing: [PAINTTIMING]<sup>p1460</sup>

# • mark paint timing

### **Navigation Timing**

The following terms are defined in Navigation Timing: [NAVIGATIONTIMING]<sup>p1460</sup>

- create the navigation timing entry
- queue the navigation timing entry NavigationTimingType and its "navigate", "reload", and "back\_forward" values.

### **Resource Timing**

The following terms are defined in Resource Timing: [RESOURCETIMING]<sup>p1461</sup>

# Mark resource timing

### Performance Timeline

The following terms are defined in *Performance Timeline*: [PERFORMANCETIMELINE]<sup>p1460</sup>

- PerformanceEntry and its name, entryType, startTime, and duration attributes.
- Queue a performance entry

# Long Animation Frames

The following terms are defined in Long Animation Frames: [LONGANIMATIONFRAMES]<sup>p1459</sup>

- record task start time
- record task end time
- ٠ record rendering time
- record classic script creation time •
- record classic script execution start time record module script execution start time
- **Record pause duration**
- record timing info for timer handler
- record timing info for microtask checkpoint

### Long Tasks

The following terms are defined in Long Tasks: [LONGTASKS]<sup>p1459</sup>

report long tasks

# Web IDL

The IDL fragments in this specification must be interpreted as required for conforming IDL fragments, as described in Web IDL. [WEBIDL]<sup>p1463</sup>

The following terms are defined in Web IDL:

- this •
- extended attribute •
- named constructor
- constructor operation
- overridden constructor steps
- internally create a new object implementing the interface
- array index property name
- supports indexed properties supported property indices
- determine the value of an indexed property
- set the value of an existing indexed property
- set the value of a new indexed property
- support named properties
- support interest and property names determine the value of a named property
- set the value of an existing named property
- set the value of a new named property
- delete an existing named property
- perform a security check
- platform object
- legacy platform object
- primary interface
- interface object
- named properties object
- include
- inherit
- interface prototype object
- implements
- [[Realm]] field of a platform object
- [[GetOwnProperty]] internal method of a named properties object
- callback context
- frozen array and creating a frozen array
- create a new object implementing the interface
- callback this value
- converting between Web IDL types and JS types
- invoking and constructing callback functions
- overload resolution algorithm
- exposed
- a promise resolved with
- a promise rejected with
- wait for all
- upon rejection upon fulfillment
- mark as handled
- [Global]
- [LegacyFactoryFunction]
- [LegacyLenientThis] [LegacyNullToEmptyString]
- [LegacyOverrideBuiltIns]
- LegacyPlatformObjectGetOwnProperty
- [LegacyTreatNonObjectAsNull]
- [LegacyUnenumerableNamedProperties]
- [LegacyUnforgeable]
- set entries

Web IDL also defines the following types that are used in Web IDL fragments in this specification:

- ArrayBuffer
- **ArrayBufferView**
- boolean
- DOMString
- double
- enumeration Function
- long
- object
- Promise
- Uint8ClampedArray
- unrestricted double
- unsigned long
   USVString
- USVString
- VoidFunction

The term **throw** in this specification is used as defined in *Web IDL*. The **DOMException** type and the following exception names are defined by Web IDL and used by this specification:

- IndexSizeError
- "HierarchyRequestError"
- "InvalidCharacterError"
- "NoModificationAllowedError"
- "NotFoundError"
- "NotSupportedError"
   "TruchidStateError"
- "InvalidStateError"
   "SuntayError"
- "SyntaxError"
- "InvalidAccessError"
- "SecurityError"
- <u>"NetworkError"</u>
- "AbortError"
  "OuotaExceededError"
- "DataCloneError"
- "EncodingError"
- "NotAllowedError"

When this specification requires a user agent to **create a Date object** representing a particular time (which could be the special value Not-a-Number), the milliseconds component of that time, if any, must be truncated to an integer, and the time value of the newly created <u>Date</u> object must represent the resulting truncated time.

### Example

For instance, given the time 23045 millionths of a second after 01:00 UTC on January 1st 2000, i.e. the time 2000-01-01T00:00:00.023045Z, then the <u>Date</u> object created representing that time would represent the same time as that created representing the time 2000-01-01T00:00:00.023Z, 45 millionths earlier. If the given time is NaN, then the result is a <u>Date</u> object that represents a time value NaN (indicating that the object does not represent a specific instant of time).

### JavaScript

Some parts of the language described by this specification only support JavaScript as the underlying scripting language. [JAVASCRIPT]<sup>p1459</sup>

# Note

The term "JavaScript" is used to refer to ECMA-262, rather than the official term ECMAScript, since the term JavaScript is more widely known.

The following terms are defined in the JavaScript specification and used in this specification:

- active function object
- agent and agent cluster
- automatic semicolon insertion
- <u>candidate execution</u>
- The current realm
- <u>early error</u>
- forward progress
- invariants of the essential internal methods
- JavaScript execution context
- JavaScript execution context stack
- realm
- JobCallback Record
- NewTarget
- running JavaScript execution context
- surrounding agent

- abstract closure
- immutable prototype exotic object
- Well-Known Symbols, including @@hasInstance, @@isConcatSpreadable, @@toPrimitive, and @@toStringTag
- Well-Known Intrinsic Objects, including %Array.prototype%, %Error.prototype%, %EvalError.prototype%,

   %Function.prototype%, %JSON.parse%, %Object.prototype%, %Object.prototype.valueOf%,

   %RangeError.prototype%, %ReferenceError.prototype%, %SyntaxError.prototype%, %TypeError.prototype%,
   and %URIError.prototype%
- The FunctionBody production
- The Module production
- The Pattern production
- The Script production
- The Type notation
- The **Completion Record** specification type
- The List and Record specification types
- The **Property Descriptor** specification type
- The Script Record specification type
- The Cyclic Module Record specification type
- The Source Text Module Record specification type and its Evaluate, Link and LoadRequestedModules methods
- The ArrayCreate abstract operation
- The **Call** abstract operation
- The **ClearKeptObjects** abstract operation The **CleanupFinalizationRegistry** abstract operation
- The **Construct** abstract operation
- The **CopyDataBlockBytes** abstract operation The **CreateBuiltinFunction** abstract operation The **CreateByteDataBlock** abstract operation

- The **CreateDataProperty** abstract operation The **DefinePropertyOrThrow** abstract operation
- The **DetachArrayBuffer** abstract operation The **EnumerableOwnProperties** abstract operation
- The **FinishLoadingImportedModule** abstract operation The **OrdinaryFunctionCreate** abstract operation
- The **Get** abstract operation
- The GetActiveScriptOrModule abstract operation The GetFunctionRealm abstract operation

- The HasOwnProperty abstract operation The HostCalljobCallback abstract operation
- The HostEnqueueFinalizationRegistryCleanupJob abstract operation
- The HostEnqueueGenericJob abstract operation
- The HostEnqueuePromiseJob abstract operation The HostEnqueueTimeoutJob abstract operation
- The HostEnsureCanAddPrivateElement abstract operation
- The HostEnsureCanCompileStrings abstract operation The HostLoadImportedModule abstract operation The HostMakeJobCallback abstract operation

- The **HostPromiseRejectionTracker** abstract operation The **InitializeHostDefinedRealm** abstract operation
- The IsAccessorDescriptor abstract operation
- The IsCallable abstract operation
- The IsConstructor abstract operation
- The IsDataDescriptor abstract operation The IsDetachedBuffer abstract operation
- The IsSharedArrayBuffer abstract operation The NewObjectEnvironment abstract operation
- The NormalCompletion abstract operation
- The OrdinaryGetPrototypeOf abstract operation

- The OrdinarySetPrototypeOf abstract operation The OrdinaryIsExtensible abstract operation The OrdinaryPreventExtensions abstract operation
- The OrdinaryGetOwnProperty abstract operation
- The OrdinaryDefineOwnProperty abstract operation The OrdinaryGet abstract operation

- The **OrdinarySet** abstract operation The **OrdinaryDelete** abstract operation
- The OrdinaryOwnPropertyKeys abstract operation
- The OrdinaryObjectCreate abstract operation
- The ParseModule abstract operation
- The ParseScript abstract operation
- The NewPromiseReactionJob abstract operation
- The **NewPromiseResolveThenableJob** abstract operation The **RegExpBuiltinExec** abstract operation
- The RegExpCreate abstract operation
- The **Runjobs** abstract operation The **SameValue** abstract operation
- The ScriptEvaluation abstract operation
- The SetImmutablePrototype abstract operation
- The **ToBoolean** abstract operation
- The **ToString** abstract operation
- The ToUint32 abstract operation
- The TypedArrayCreate abstract operation
- The IsLooselyEqual abstract operation The IsStrictlyEqual abstract operation
- The Atomics object

- The Atomics.waitAsync object
- The **Date** class
- The FinalizationRegistry class
- The **RegExp** class
- The SharedArrayBuffer class
- The SyntaxError class
- The TypeError class
- The RangeError class
- The WeakRef class
- The eval() function
- The WeakRef.prototype.deref() function
- The [[IsHTMLDDA1] internal slot
- import()
- import.meta
- The HostGetImportMetaProperties abstract operation
- The typeof operator
- The delete operator
- The TypedArray Constructors table

Users agents that support JavaScript must also implement ECMAScript Internationalization API. [JSINTL]<sup>p1459</sup>

User agents that support lavaScript must also implement the Import Attributes proposal. The following terms are defined there, and used in this specification: [JSIMPORTATTRIBUTES]<sup>p1459</sup>

- The ModuleRequest Record specification type
- The HostGetSupportedImportAttributes abstract operation

User agents that support JavaScript must also implement the JSON modules proposal. The following terms are defined there, and used in this specification: [JSJSONMODULES]<sup>p1459</sup>

- The CreateDefaultExportSyntheticModule abstract operation
- The SetSyntheticModuleExport abstract operation
- The Synthetic Module Record specification type
- The ParselSONModule abstract operation

User agents that support JavaScript must also implement the Resizable ArrayBuffer and growable SharedArrayBuffer proposal. The following terms are defined there, and used in this specification: [JSRESIZABLEBUFFERS1<sup>p1459</sup>

The IsArrayBufferViewOutOfBounds abstract operation

### WebAssembly

The following term is defined in WebAssembly JavaScript Interface: [WASMJS]<sup>p1463</sup>

WebAssembly.Module

#### DOM

The Document Object Model (DOM) is a representation — a model — of a document and its content. The DOM is not just an API; the conformance criteria of HTML implementations are defined, in this specification, in terms of operations on the DOM. [DOM]<sup>p1458</sup>

Implementations must support DOM and the events defined in UI Events, because this specification is defined in terms of the DOM, and some of the features are defined as extensions to the DOM interfaces. [DOM]<sup>p1458</sup> [UIEVENTS]<sup>p1462</sup>

In particular, the following features are defined in DOM: [DOM]<sup>p1458</sup>

- Attr interface
- **CharacterData** interface
- **Comment** interface
- **DOMImplementation** interface
- Document interface and its doctype attribute
- DocumentOrShadowRoot interface
- **DocumentFragment** interface
- DocumentType interface
- ChildNode interface
- **Element** interface
- attachShadow() method. An element's shadow root
- A shadow root's mode
- A shadow root's declarative member The attach a shadow root algorithm
- The retargeting algorithm
- Node interface
- NodeList interface
- **ProcessingInstruction** interface
- ShadowRoot interface
- Text interface
- Range interface
- node document concept

- document type concept
- host concept
- The shadow root concept, and its delegates focus, available to element internals, clonable, and serializable.
- The shadow host concept
- HTMLCollection interface, its length attribute, and its item() and namedItem() methods
- The terms collection and represented by the collection
- DOMTokenList interface, and its value attribute and supports operation
- createDocument() method
- createHTMLDocument() method
- createElement() method
- createElementNS() method
- getElementById() method
- getElementsByClassName() method
- appendChild() method
- cloneNode() method
- importNode() method
- preventDefault() method
- id attribute
- setAttribute() method
- textContent attribute
- The tree, shadow tree, and node tree concepts
- The tree order and shadow-including tree order concepts
- The element concept
- The child concept
- The **root** and **shadow-including root** concepts
- The inclusive ancestor, descendant, shadow-including ancestor, shadow-including descendant, shadowincluding inclusive descendant, and shadow-including inclusive ancestor concepts
- The first child, next sibling, previous sibling, and parent concepts
- The parent element concept
- The **document element** concept
- The in a document tree, in a document (legacy), and connected concepts
- The slot concept, and its name and assigned nodes
- The assigned slot concept
- The slot assignment concept
- The slottable concept
- The assign slottables for a tree algorithm
- The **slotchange** event
- The inclusive descendant concept
- The find flattened slottables algorithm
- The manual slot assignment concept
- The assign a slot algorithm
- The pre-insert, insert, append, replace, replace all, string replace all, remove, and adopt algorithms for nodes
- The **descendant** concept
- The insertion steps, removing steps, adopting steps, and children changed steps hooks for elements
- The change, append, remove, replace, get an attribute by namespace and local name, set value, and remove an attribute by namespace and local name algorithms for attributes
- The attribute change steps hook for attributes
- The **value** concept for attributes
- The attribute list concept
- The data of a CharacterData node and its replace data algorithm
- The child text content of a node
- The descendant text content of a node
- The name, public ID, and system ID of a doctype
- **Event** interface
- Event and derived interfaces constructor behavior
- EventTarget interface
- The activation behavior hook
- The legacy-pre-activation behavior hook
- The legacy-canceled-activation behavior hook
- The create an event algorithm
- The fire an event algorithm
- The canceled flag
- The dispatch flag
- The dispatch algorithm EventInit dictionary type
- type attribute
- An event's target
- currentTarget attribute
- **bubbles** attribute
- cancelable attribute
- composed attribute
- composed flag
- isTrusted attribute
- initEvent() method
- add an event listener
- addEventListener() method
- The remove an event listener and remove all event listeners algorithms
- **EventListener** callback interface
- The type of an event
- An event listener and its type and callback
- The encoding (herein the character encoding), mode, allow declarative shadow roots, and content type of a Document
- The distinction between XML documents and HTML documents

- The terms **quirks mode**, **limited-quirks mode**, and **no-quirks mode** The algorithm to **clone** a Node, and the concept of **cloning steps** used by that algorithm
- The concept of base URL change steps and the definition of what happens when an element is affected by a base URL change
- The concept of an element's unique identifier (ID)
- The concept of an element's classes
- The term supported tokens
- The concept of a DOM range, and the terms start node, start, end, and boundary point as applied to ranges.
- The create an element algorithm
- The element interface concept
- The concepts of custom element state, and of defined and custom elements
- An element's **namespace**, **namespace** prefix, local name, **custom** element definition, and **is value** <u>MutationObserver</u> interface and <u>mutation observers</u> in general
- AbortController and its signal
- **AbortSignal**
- aborted ٠
- signal abort
- add
- The get an attribute by name algorithm

The following features are defined in UI Events: [UIEVENTS] p1462

- The MouseEvent interface
- The MouseEvent interface's relatedTarget attribute
- MouseEventInit dictionary type
- The FocusEvent interface
- The FocusEvent interface's relatedTarget attribute
- The **UIEvent** interface
- The **UIEvent** interface's **view** attribute
- auxclick event
- beforeinput event
- click event
- contextmenu event
- dblclick event
- input event
- mousedown event
- mouseenter event
- mouseleave event
- mousemove event
- mouseout event
- mouseover event mouseup event
- wheel event
- keydown event keypress event
- keyup event

The following features are defined in Touch Events: [TOUCH]<sup>p1462</sup>

- **Touch** interface
- Touch point concept
- touchend event

The following features are defined in *Pointer Events*: [POINTEREVENTS]<sup>p1460</sup>

- The **PointerEvent** interface
- The **PointerEvent** interface's **pointerType** attribute
- fire a pointer event
- pointerdown event
- pointerup event
- pointercancel event

The following events are defined in Clipboard API and events: [CLIPBOARD-APIS]<sup>p1455</sup>

- copy event
- cut event
- paste event

This specification sometimes uses the term name to refer to the event's type; as in, "an event named click" or "if the event name is keypress". The terms "name" and "type" for events are synonymous.

The following features are defined in DOM Parsing and Serialization: [DOMPARSING]<sup>p1458</sup>

XML serialization

The following features are defined in Selection API: [SELECTION]<sup>p1462</sup>

- selection
- Selection

Note

User agents are encouraged to implement the features described in execCommand. [EXECCOMMAND]<sup>p1458</sup>

The following features are defined in Fullscreen API: [FULLSCREEN]<sup>p1458</sup>

- requestFullscreen()
- fullscreenchange
- run the fullscreen steps
- fully exit fullscreen
- fullscreen element
   fullscreen flag
- fullscreen flag

High Resolution Time provides the **current high resolution time**, the **relative high resolution time**, the **unsafe shared current time**, the **shared monotonic clock**, the **unsafe moment**, the **duration from**, the **coarsen time** algorithm, and the **DOMHighResTimeStamp** typedef. [HRT]<sup>p1458</sup>

# File API

This specification uses the following features defined in File API: [FILEAPI]<sup>p1458</sup>

- The **Blob** interface and its **type** attribute
- The File interface and its name and lastModified attributes
- The FileList interface
- The concept of a <u>Blob</u>'s snapshot state
- The concept of read errors
- Blob URL Store
- blob URL entry and its object and environment

### **Indexed Database API**

This specification uses cleanup Indexed Database transactions defined by Indexed Database API. [INDEXEDDB]<sup>p1458</sup>

### **Media Source Extensions**

The following terms are defined in Media Source Extensions: [MEDIASOURCE]<sup>p1459</sup>

- MediaSource interface
- detaching from a media element

#### Media Capture and Streams

The following terms are defined in Media Capture and Streams: [MEDIASTREAM]<sup>p1459</sup>

• MediaStream interface

### Reporting

The following terms are defined in Reporting: [REPORTING]<sup>p1459</sup>

- Queue a report
- report type
- visible to ReportingObservers

### XMLHttpRequest

The following features and terms are defined in XMLHttpRequest: [XHR]<sup>p1464</sup>

- The <u>XMLHttpRequest</u> interface, and its <u>responseXML</u> attribute
- The <u>ProgressEvent</u> interface, and its <u>lengthComputable</u>, <u>loaded</u>, and <u>total</u> attributes
- The FormData interface, and its associated entry list

# **Battery Status**

The following features are defined in Battery Status API: [BATTERY]<sup>p1455</sup>

### • getBattery() method

# **Media Queries**

Implementations must support Media Queries. The <media-condition> feature is defined therein. [MQ]<sup>p1460</sup>

# **CSS** modules

While support for CSS as a whole is not required of implementations of this specification (though it is encouraged, at least for web browsers), some features are defined in terms of specific CSS requirements.

When this specification requires that something be **parsed according to a particular CSS grammar**, the relevant algorithm in *CSS Syntax* must be followed, including error handling rules. [CSSSYNTAX]<sup>p1457</sup>

### Example

For example, user agents are required to close all open constructs upon finding the end of a style sheet unexpectedly. Thus, when parsing the string "rgb(0,0,0,0" (with a missing close-parenthesis) for a color value, the close parenthesis is implied by this error handling rule, and a value is obtained (the color 'black'). However, the similar construct "rgb(0,0," (with both a missing parenthesis and a missing "blue" value) cannot be parsed, as closing the open construct does not result in a viable value.

The following terms and features are defined in Cascading Style Sheets (CSS): [CSS]<sup>p1456</sup>

- viewport
- line box
- out-of-flow
- in-flow
- collapsing margins
- containing block
- inline box
- block box
- The 'top', 'bottom', 'left', and 'right' properties
- The 'float' property
- The <u>'clear'</u> property
- The <u>'width'</u> property The <u>'height'</u> property
- The 'min-width' property
- The 'min-height' property
- The 'max-width' property
- The 'max-height' property
- The 'line-height' property The 'vertical-align' property
- The 'content' property
- The 'inline-block' value of the 'display' property
- The 'visibility' property

The basic version of the 'display' property is defined in CSS, and the property is extended by other CSS modules. [CSS]<sup>p1456</sup> [CSSRUBY]<sup>p1457</sup> [CSSTABLE]<sup>p1457</sup>

The following terms and features are defined in CSS Box Model: [CSSBOX]<sup>p1456</sup>

- content area
- content box
- border box
- margin box
- border edge
- margin edge
- The <u>'margin-top'</u>, <u>'margin-bottom'</u>, <u>'margin-left'</u>, and <u>'margin-right'</u> properties
- The <u>'padding-top'</u>, <u>'padding-bottom'</u>, <u>'padding-left'</u>, and <u>'padding-right'</u> properties

The following features are defined in CSS Logical Properties: [CSSLOGICAL]<sup>p1457</sup>

- The 'margin-block', 'margin-block-start', 'margin-block-end', 'margin-inline', 'margin-inline-start', and 'margininline-end' properties
- The 'padding-block', 'padding-block-start', 'padding-block-end', 'padding-inline', 'padding-inline-start', and 'padding-inline-end' properties The 'border-block-width', 'border-block-start-width', 'border-block-end-width', 'border-inline-width', 'border-
- inline-start-width', 'border-inline-end-width', 'border-block-style', 'border-block-start-style', 'border-blockend-style', 'border-inline-style', 'border-inline-start-style', 'border-inline-end-style', 'border-block-start-color', 'border-block-end-color', 'border-inline-start-color', 'border-inline-end-color', 'border-start-radius', 'border-start-end-radius', 'border-end-start-radius', and 'border-end-end-radius' properties
- The 'block-size' property
- The 'inline-size' property
- The <u>'inset-block-start'</u> property
- The 'inset-block-end' property

The following terms and features are defined in CSS Color: [CSSCOLOR]<sup>p1456</sup>

- named color
- <color>
- The 'color' property
- The 'currentcolor' value
- opaque black
- transparent black

- 'srgb' color space
- 'display-p3' color space ٠
- 'relative-colorimetric' rendering intent
- parse a CSS <color> value

The following terms are defined in CSS Images: [CSSIMAGES]<sup>p1456</sup>

- default object size
- concrete object size
- natural dimensions
- natural height
- natural width •
- The 'image-orientation' property 'conic-gradient'
- The 'object-fit' property

The term paint source is used as defined in CSS Images Level 4 to define the interaction of certain HTML elements with the CSS 'element()' function. [CSSIMAGES4]<sup>p1456</sup>

The following features are defined in CSS Backgrounds and Borders: [CSSBG]<sup>p1456</sup>

- The 'background-color', 'background-image', 'background-repeat', 'background-attachment', 'backgroundposition', 'background-clip', 'background-origin', and 'background-size' properties
- The 'border-radius', 'border-top-left-radius', 'border-top-right-radius', 'border-bottom-right-radius', 'borderbottom-left-radius' properties
- The 'border-image-source', 'border-image-slice', 'border-image-width', 'border-image-outset', and 'borderimage-repeat' properties

CSS Backgrounds and Borders also defines the following border properties: [CSSBG]<sup>p1456</sup>

Border properties				
	Тор	Bottom	Left	Right
Width	'border-top-width'	'border-bottom-width'	'border-left-width'	'border-right-width'
Style	'border-top-style'	'border-bottom-style'	'border-left-style'	'border-right-style'
Color	'border-top-color'	'border-bottom-color'	'border-left-color'	'border-right-color'

The following features are defined in CSS Box Alignment: [CSSALIGN]<sup>p1456</sup>

- The 'align-content' property
- The 'align-items' property
- The 'align-self' property
- The 'justify-self' property
- The 'justify-content' property The 'justify-items' property •

The following terms and features are defined in CSS Display: [CSSDISPLAY]<sup>p1456</sup>

- outer display type
- inner display type
- block-level
- block container
- formatting context
- block formatting context
- inline formatting context
- replaced element
- CSS box

The following features are defined in CSS Flexible Box Layout: [CSSFLEXBOX]<sup>p1456</sup>

- The 'flex-direction' property
- The <u>'flex-wrap'</u> property

The following terms and features are defined in CSS Fonts: [CSSFONTS]<sup>p1456</sup>

- first available font
- The <u>'font-family'</u> property
- The 'font-weight' property The 'font-size' property
- The **'font'** property
- The **'font-kerning'** property The **'font-stretch'** property
- The 'font-variant-caps' property
- The 'small-caps' value
- The 'all-small-caps' value
- The 'petite-caps' value
- The **'all-petite-caps'** value
- The 'unicase' value

- The 'titling-caps' value
- The 'ultra-condensed' value
- The 'extra-condensed' value
- The 'condensed' value
- The 'semi-condensed' value
- The 'semi-expanded' value The 'expanded' value
- The 'extra-expanded' value
- The <u>'ultra-expanded'</u> value

The following features are defined in CSS Grid Layout: [CSSGRID]<sup>p1456</sup>

- The 'grid-auto-columns' property
- The <u>'grid-auto-flow'</u> property
- The 'grid-auto-rows' property
- The 'grid-column-gap' property
- The <u>'grid-row-gap'</u> property
- The 'grid-template-areas' property
- The 'grid-template-columns' property The <u>'grid-template-rows'</u> property

The following terms are defined in CSS Inline Layout: [CSSINLINE]<sup>p1456</sup>

- alphabetic baseline
- ascent metric
- descent metric •
- hanging baseline
- ideographic-under baseline

The following terms and features are defined in CSS Box Sizing: [CSSSIZING]<sup>p1457</sup>

- fit-content inline size
- 'aspect-ratio' property
- intrinsic size

The following features are defined in CSS Lists and Counters. [CSSLISTS]<sup>p1457</sup>

- list item
- The 'counter-reset' property
- The 'counter-set' property .
- The 'list-style-type' property

The following features are defined in CSS Overflow. [CSSOVERFLOW] p1457

- The 'overflow' property and its 'hidden' value
- The 'text-overflow' property
- The term scroll container

The following terms and features are defined in CSS Positioned Layout: [CSSPOSITION]<sup>p1457</sup>

- absolutely-positioned The 'position' property and its 'static' value
- The top layer (an ordered set)
- add an element to the top layer
- request an element to be removed from the top layer remove an element from the top layer immediately
- process top layer removals

The following features are defined in CSS Multi-column Layout. [CSSMULTICOL]<sup>p1457</sup>

- The 'column-count' property
- The **<u>'column-fill'</u>** property
- The **'column-gap'** property The **'column-rule'** property
- ٠
- The <u>'column-width'</u> property

The 'ruby-base' value of the 'display' property is defined in CSS Ruby Layout. [CSSRUBY]<sup>p1457</sup>

The following features are defined in CSS Table: [CSSTABLE] p1457

- The <u>'border-spacing'</u> property
  The <u>'border-collapse'</u> property
  The <u>'table-cell'</u>, <u>'table-row'</u>, <u>'table-caption'</u>, and <u>'table'</u> values of the <u>'display'</u> property

The following features are defined in CSS Text: [CSSTEXT]<sup>p1457</sup>

- The 'text-transform' property
- The 'white-space' property
- The 'text-align' property •

- The 'letter-spacing' property
- The 'word-spacing' property

The following features are defined in CSS Writing Modes: [CSSWM] p1457

- The <u>'direction'</u> property
- The 'unicode-bidi' property
- The 'writing-mode' property
- The block flow direction, block axis, inline axis, block size, inline size, block-start, block-end, inline-start, inline-end, line-left, and line-right concepts

The following features are defined in CSS Basic User Interface: [CSSUI]<sup>p1457</sup>

- The <u>'outline'</u> property The <u>'cursor'</u> property
- The 'appearance' property, its <compat-auto> non-terminal value type, its 'textfield' value, and its 'menulistbutton' value.
- The <u>'field-sizing'</u> property, and its <u>'content'</u> value.
- The concept widget
- The concept native appearance
- The concept primitive appearance
- The concept element with default preferred size
- The non-devolvable widget and devolvable widget classification, and the related devolved widget state.
- The 'pointer-events' property
- The 'user-select' property

The algorithm to update animations and send events is defined in Web Animations. [WEBANIMATIONS]<sup>p1463</sup>

Implementations that support scripting must support the CSS Object Model. The following features and terms are defined in the CSSOM specifications: [CSSOM]<sup>p1457</sup> [CSSOMVIEW]<sup>p1457</sup>

- Screen interface •
- LinkStyle interface ٠
- **CSSStyleDeclaration** interface
- style IDL attribute
- cssText attribute of CSSStyleDeclaration
- **StyleSheet** interface
- CSSStyleSheet interface create a CSS style sheet
- remove a CSS style sheet associated CSS style sheet
- create a constructed CSSStyleSheet
- synchronously replace the rules of a CSSStyleSheet disable a CSS style sheet
- **CSS style sheets** and their properties:
  - type location

  - parent CSS style sheet
  - owner node
  - owner CSS rule
  - media
  - title
  - alternate flag 0
  - disabled flag
  - **CSS rules**
  - origin-clean flag
- <u>CSS style sheet set</u>
- CSS style sheet set name
- preferred CSS style sheet set name change the preferred CSS style sheet set name
- Serializing a CSS value
- run the resize steps run the scroll steps
- evaluate media queries and report changes
- Scroll a target into view
- Scroll to the beginning of the document
- The resize event
- The scroll event
- The scrollend event
- set up browsing context features

The following features and terms are defined in CSS Syntax: [CSSSYNTAX]<sup>p1457</sup>

- conformant style sheet
- parse a list of component values
- parse a comma-separated list of component values
- ٠ component value
- environment encoding
- <whitespace-token>

The following terms are defined in Selectors: [SELECTORS]<sup>p1462</sup>

- type selector
- attribute selector
- pseudo-class
- :focus-visible pseudo-class
- indicate focus • pseudo-element

The following features are defined in CSS Values and Units: [CSSVALUES]<sup>p1457</sup>

- <length>
- The <u>'em'</u> unit
- The <u>'ex'</u> unit
- The <u>'vw'</u> unit The **'in'** unit
- The <u>'px'</u> unit • The 'pt' unit
- The 'attr()' function The math functions

The following features are defined in CSS View Transitions: [CSSVIEWTRANSITIONS]<sup>p1457</sup>

- perform pending transition operations
- rendering suppression for view transitions
- activate view transition .
- ViewTransition
- view transition page visibility change steps •
- resolving inbound cross-document view-transition
- setting up a cross-document view-transition
- can navigation trigger a cross-document view-transition?

The term **style attribute** is defined in CSS Style Attributes. [CSSATTR]<sup>p1456</sup>

The following terms are defined in the CSS Cascading and Inheritance: [CSSCASCADE]<sup>p1456</sup>

- cascaded value
- specified value
- computed value
- used value
- cascade origin
- **Author Origin**
- **User Origin**
- **User Agent Origin**
- **Animation Origin**
- **Transition Origin**
- initial value

The CanvasRenderingContext2D<sup>p676</sup> object's use of fonts depends on the features described in the CSS Fonts and Font Loading specifications, including in particular FontFace objects and the font source concept. [CSSFONTS]<sup>p1456</sup> [CSSFONTLOAD]<sup>p1456</sup>

The following interfaces and terms are defined in Geometry Interfaces: [GEOMETRY]<sup>p1458</sup>

- DOMMatrix interface, and associated m11 element, m12 element, m21 element, m22 element, m41 element, and m42 element
- DOMMatrix2DInit and DOMMatrixInit dictionaries
- The create a DOMMatrix from a dictionary and create a DOMMatrix from a 2D dictionary algorithms for <u>DOMMatrix2DInit</u> or <u>DOMMatrixInit</u>
- The **DOMPointInit** dictionary, and associated **x** and **y** members
- **Matrix multiplication**

The following terms are defined in the CSS Scoping: [CSSSCOPING]<sup>p1457</sup>

• flat tree

The following terms and features are defined in CSS Color Adjustment: [CSSCOLORADJUST]<sup>p1456</sup>

- 'color-scheme'
- page's supported color-schemes

The following term is defined in CSS Pseudo-Elements: [CSSPSEUDO]<sup>p1457</sup>

• '::file-selector-button'

The following terms are defined in CSS Containment: [CSSCONTAIN]<sup>p1456</sup>

- skips its contents
- relevant to the user

- proximity to the viewport
- layout containment
- 'content-visibility' property
- 'auto' value for <u>'content-visibility'</u>

### **Intersection Observer**

The following term is defined in Intersection Observer: [INTERSECTIONOBSERVER]<sup>p1459</sup>

- run the update intersection observations steps
- IntersectionObserver
- IntersectionObserverInit
- observe
- unobserve
- isIntersecting
   target
- target

# **Resize Observer**

The following terms are defined in Resize Observer: [RESIZEOBSERVER]<sup>p1459</sup>

- gather active resize observations at depth
- has active resize observations
- has skipped resize observations
- broadcast active resize observations
- deliver resize loop error

# WebGL

The following interfaces are defined in the WebGL specifications: [WEBGL]<sup>p1463</sup>

- WebGLRenderingContext interface
- WebGL2RenderingContext interface
- WebGLContextAttributes dictionary

### WebGPU

The following interfaces are defined in WebGPU: [WEBGPU]<sup>p1463</sup>

• **GPUCanvasContext** interface

### WebVTT

Implementations may support WebVTT as a text track format for subtitles, captions, metadata, etc., for media resources. [WEBVTT]<sup>p1464</sup>

The following terms, used in this specification, are defined in WebVTT:

- WebVTT file
- WebVTT file using cue text
- WebVTT file using only nested cues
- <u>WebVTT parser</u>
- The rules for updating the display of WebVTT text tracks
- The WebVTT text track cue writing direction
- VTTCue interface

### ARIA

The **role** attribute is defined in Accessible Rich Internet Applications (ARIA), as are the following roles: [ARIA]<sup>p1455</sup>

- button
- presentation

In addition, the following aria-\* content attributes are defined in ARIA: [ARIA]<sup>p1455</sup>

- aria-checked
- aria-describedby
- aria-disabled
   aria-label
- aria-label

Finally, the following terms are defined ARIA: [ARIA]<sup>p1455</sup>

- role
- accessible name
- The ARIAMixin interface, with its associated ARIAMixin getter steps and ARIAMixin setter steps hooks

### **Content Security Policy**

The following terms are defined in Content Security Policy: [CSP]<sup>p1456</sup>

- Content Security Policy
- disposition

- directive set
- **Content Security Policy directive**
- **CSP** list
- The Content Security Policy syntax
- enforce the policy
- The parse a serialized Content Security Policy algorithm
- The Run CSP initialization for a Document algorithm
- The Run CSP initialization for a global object algorithm
- The Should element's inline behavior be blocked by Content Security Policy? algorithm The Should navigation request of type be blocked by Content Security Policy? algorithm
- The Should navigation response to navigation request of type in target be blocked by Content Security Policy? algorithm
- The report-uri directive
- The EnsureCSPDoesNotBlockStringCompilation abstract operation
- The Is base allowed for Document? algorithm
- The frame-ancestors directive
- The sandbox directive
- The contains a header-delivered Content Security Policy property.
- The Parse a response's Content Security Policies algorithm.
- SecurityPolicyViolationEvent interface
- The securitypolicyviolation event

### **Service Workers**

The following terms are defined in Service Workers: [SW]<sup>p1462</sup>

- active worker
- client message queue
- control
- handle fetch
- match service worker registration
- service worker
- service worker client
- ServiceWorker interface
- ServiceWorkerContainer interface
- ServiceWorkerGlobalScope interface

### Secure Contexts

The following algorithms are defined in Secure Contexts: [SECURE-CONTEXTS]<sup>p1462</sup>

### Is url potentially trustworthy?

### **Permissions Policy**

The following terms are defined in Permissions Policy: [PERMISSIONSPOLICY]<sup>p1460</sup>

- permissions policy policy-controlled feature
- container policy
- serialized permissions policy
- default allowlist
- The creating a permissions policy algorithm
- The creating a permissions policy from a response algorithm
- The **is feature enabled by policy for origin** algorithm The **process permissions policy attributes** algorithm

# **Payment Request API**

The following feature is defined in Payment Request API: [PAYMENTREQUEST]<sup>p1460</sup>

### PaymentRequest interface

# MathML

While support for MathML as a whole is not required by this specification (though it is encouraged, at least for web browsers), certain features depend upon small parts of MathML being implemented. [MATHML]<sup>p1459</sup>

The following features are defined in Mathematical Markup Language (MathML):

- MathML annotation-xml element
- ٠ MathML math element
- MathML merror element
- MathML mi element
- MathML mn element •
- MathML mo element MathML ms element
- . MathML mtext element

# SVG

While support for SVG as a whole is not required by this specification (though it is encouraged, at least for web browsers), certain

features depend upon parts of SVG being implemented.

User agents that implement SVG must implement the SVG 2 specification, and not any earlier revisions.

The following features are defined in the SVG 2 specification: [SVG]<sup>p1462</sup>

- **SVGElement** interface
- SVGImageElement interface
- SVGScriptElement interface
- SVGSVGElement interface
- SVG a element
- SVG desc element
   SVG foreign0bject element
- SVG foreignobject element
   SVG image element
- SVG script element
- SVG svg element
- SVG title element
- SVG use element
- SVG text-rendering property

# **Filter Effects**

The following features are defined in Filter Effects: [FILTERS]<sup>p1458</sup>

<filter-value-list>

# Compositing

The following features are defined in Compositing and Blending: [COMPOSITE]<sup>p1455</sup>

- <blend-mode>
- <composite-mode>
- source-over
  conv
- <u>copy</u>

# **Cooperative Scheduling of Background Tasks**

The following features are defined in Cooperative Scheduling of Background Tasks: [REQUESTIDLECALLBACK]<sup>p1461</sup>

- requestIdleCallback()
- start an idle period algorithm

# **Screen Orientation**

The following terms are defined in Screen Orientation: [SCREENORIENTATION]<sup>p1462</sup>

• screen orientation change steps

### Storage

The following terms are defined in *Storage*: [STORAGE]<sup>p1462</sup>

- obtain a local storage bottle map
- obtain a session storage bottle map
- obtain a storage key for non-storage purposes
- storage key equal
- storage proxy map
- legacy-clone a traversable storage shed

### Web App Manifest

The following features are defined in Web App Manifest: [MANIFEST]<sup>p1459</sup>

- application manifest
- installed web application
- process the manifest

# WebCodecs

The following features are defined in WebCodecs: [WEBCODECS]<sup>p1463</sup>

- VideoFrame interface.
- [[display width]]
- [[display height]]

# WebDriver

The following terms are defined in WebDriver: [WEBDRIVER]<sup>p1463</sup>

- extension command
- remote end steps
- WebDriver error

- WebDriver error code
- invalid argument
- getting a property
- success
- WebDriver's security considerations
- current browsing context

# WebDriver BiDi

The following terms are defined in WebDriver BiDi: [WEBDRIVERBIDI]<sup>p1463</sup>

- WebDriver BiDi navigation status
- navigation status id
- navigation status status
- navigation status canceled navigation status pending
- navigation status complete
- navigation status url
- WebDriver BiDi navigation started
- WebDriver BiDi navigation aborted
- WebDriver BiDi navigation failed
- WebDriver BiDi download started
- WebDriver BiDi fragment navigated
- WebDriver BiDi DOM content loaded
- WebDriver BiDi load complete
- WebDriver BiDi user prompt closed •
- WebDriver BiDi user prompt opened

### Web Cryptography API

The following terms are defined in Web Cryptography API: [WEBCRYPTO]<sup>p1463</sup>

generating a random UUID

### WebSockets

The following terms are defined in WebSockets: [WEBSOCKETS]<sup>p1463</sup>

- WebSocket
- make disappear

# WebTransport

The following terms are defined in WebTransport: [WEBTRANSPORT]<sup>p1463</sup>

- WebTransport
- context cleanup steps

### Web Authentication: An API for accessing Public Key Credentials

The following terms are defined in Web Authentication: An API for accessing Public Key Credentials: [WEBAUTHN]<sup>p1463</sup>

public key credential

### **Credential Management**

The following terms are defined in Credential Management: [CREDMAN]<sup>p1456</sup>

- conditional mediation
- **credential**
- navigator.credentials.get()

### Console

The following terms are defined in Console: [CONSOLE]<sup>p1455</sup>

# report a warning to the console

### Web Locks API

The following terms are defined in Web Locks API: [WEBLOCKS]<sup>p1463</sup>

- locks
- lock requests

# **Trusted Types**

This specification uses the following features defined in *Trusted Types*: [TRUSTED-TYPES]<sup>p1462</sup>

- ٠ HTMLString
  - ScriptURLString • TrustedHTML
  - ٠
  - data
  - Get Trusted Type compliant string

This specification does not *require* support of any particular network protocol, style sheet language, scripting language, or any of the DOM specifications beyond those required in the list above. However, the language described by this specification is biased towards CSS as the styling language, JavaScript as the scripting language, and HTTP as the network protocol, and several features assume that those languages and protocols are in use.

A user agent that implements the HTTP protocol must implement *HTTP State Management Mechanism* (Cookies) as well. [HTTP]<sup>p1458</sup> [COOKIES]<sup>p1456</sup>

### Note

This specification might have certain additional requirements on character encodings, image formats, audio formats, and video formats in the respective sections.

# 2.1.10 Extensibility § P71

Vendor-specific proprietary user agent extensions to this specification are strongly discouraged. Documents must not use such extensions, as doing so reduces interoperability and fragments the user base, allowing only users of specific user agents to access the content in question.

All extensions must be defined so that the use of extensions neither contradicts nor causes the non-conformance of functionality defined in the specification.

# Example

For example, while strongly discouraged from doing so, an implementation could add a new IDL attribute "typeTime" to a control that returned the time it took the user to select the current value of a control (say). On the other hand, defining a new control that appears in a form's <u>elements<sup>p513</sup></u> array would be in violation of the above requirement, as it would violate the definition of <u>elements<sup>p513</sup></u> given in this specification.

When vendor-neutral extensions to this specification are needed, either this specification can be updated accordingly, or an extension specification can be written that overrides the requirements in this specification. When someone applying this specification to their activities decides that they will recognize the requirements of such an extension specification, it becomes an **applicable specification** for the purposes of conformance requirements in this specification.

### Note

Someone could write a specification that defines any arbitrary byte stream as conforming, and then claim that their random junk is conforming. However, that does not mean that their random junk actually is conforming for everyone's purposes: if someone else decides that that specification does not apply to their work, then they can quite legitimately say that the aforementioned random junk is just that, junk, and not conforming at all. As far as conformance goes, what matters in a particular community is what that community agrees is applicable.

User agents must treat elements and attributes that they do not understand as semantically neutral; leaving them in the DOM (for DOM processors), and styling them according to CSS (for CSS processors), but not inferring any meaning from them.

When support for a feature is disabled (e.g. as an emergency measure to mitigate a security problem, or to aid in development, or for performance reasons), user agents must act as if they had no support for the feature whatsoever, and as if the feature was not mentioned in this specification. For example, if a particular feature is accessed via an attribute in a Web IDL interface, the attribute itself would be omitted from the objects that implement that interface — leaving the attribute on the object but making it return null or throw an exception is insufficient.

# 2.1.11 Interactions with XPath and XSLT $\S^{\tt p71}$

Implementations of XPath 1.0 that operate on HTML documents parsed or created in the manners described in this specification (e.g. as part of the document.evaluate() API) must act as if the following edit was applied to the XPath 1.0 specification.

A <u>QName</u> in the node test is expanded into an <u>expanded-name</u> using the namespace declarations from the expression context. This is the same way expansion is done for element type names in start and end-tags except that the default namespace declared with xmlns is not used: if the <u>QName</u> does not have a prefix, then the namespace URI is null (this is the same way attribute names are expanded). It is an error if the <u>QName</u> has a prefix for which there is no namespace declaration in the expression context.

Then, insert in its place the following:

A QName in the node test is expanded into an expanded-name using the namespace declarations from the expression context. If the QName has a prefix, then there must be a namespace declaration for this prefix in the expression context, and the corresponding namespace URI is the one that is associated with this prefix. It is an error if the QName has a prefix for which there is no namespace declaration in the expression context.

If the QName has no prefix and the principal node type of the axis is element, then the default element namespace is used. Otherwise, if the QName has no prefix, the namespace URI is null. The default element namespace is a member of the context for the XPath expression. The value of the default element namespace when executing an XPath expression through the DOM3 XPath API is determined in the following way:

- 1. If the context node is from an HTML DOM, the default element namespace is "http://www.w3.org/1999/xhtml".
- 2. Otherwise, the default element namespace URI is null.

# Note

This is equivalent to adding the default element namespace feature of XPath 2.0 to XPath 1.0, and using the HTML namespace as the default element namespace for HTML documents. It is motivated by the desire to have implementations be compatible with legacy HTML content while still supporting the changes that this specification introduces to HTML regarding the namespace used for HTML elements, and by the desire to use XPath 1.0 rather than XPath 2.0.

# Note

This change is a <u>willful violation<sup>p28</sup></u> of the XPath 1.0 specification, motivated by desire to have implementations be compatible with legacy content while still supporting the changes that this specification introduces to HTML regarding which namespace is used for HTML elements. [XPATH10]<sup>p1464</sup>

XSLT 1.0 processors outputting to a DOM when the output method is "html" (either explicitly or via the defaulting rule in XSLT 1.0) are affected as follows:

If the transformation program outputs an element in no namespace, the processor must, prior to constructing the corresponding DOM element node, change the namespace of the element to the <u>HTML namespace</u>, <u>ASCII-lowercase</u> the element's local name, and <u>ASCII-lowercase</u> the names of any non-namespaced attributes on the element.

### Note

This requirement is a <u>willful violation<sup>p28</sup></u> of the XSLT 1.0 specification, required because this specification changes the namespaces and case-sensitivity rules of HTML in a manner that would otherwise be incompatible with DOM-based XSLT transformations. (Processors that serialize the output are unaffected.) [XSLT10].<sup>p1464</sup>

This specification does not specify precisely how XSLT processing interacts with the <u>HTML parser<sup>p1252</sup></u> infrastructure (for example, whether an XSLT processor acts as if it puts any elements into a <u>stack of open elements<sup>p1267</sup></u>). However, XSLT processors must <u>stop</u> <u>parsing<sup>p1339</sup></u> if they successfully complete, and must <u>update the current document readiness<sup>p132</sup></u> first to "interactive" and then to "complete" if they are aborted.

This specification does not specify how XSLT interacts with the <u>navigation<sup>p1003</sup></u> algorithm, how it fits in with the <u>event loop<sup>p1104</sup></u>, nor how error pages are to be handled (e.g. whether XSLT errors are to replace an incremental XSLT output, or are rendered inline, etc.).

# Note

There are also additional non-normative comments regarding the interaction of XSLT and HTML in the script element section<sup>p663</sup>, and of XSLT, XPath, and HTML in the template element section<sup>p669</sup>.

### 2.2 Policy-controlled features §p73

MDN

This document defines the following policy-controlled features:

- "autoplay", which has a <u>default allowlist</u> of 'self'.
- "cross-origin-isolated", which has a default allowlist of 'self'.

### 2.3 Common microsyntaxes §<sup>p73</sup>

There are various places in HTML that accept particular data types, such as dates or numbers. This section describes what the conformance criteria for content in those formats is, and how to parse them.

#### Note

Implementers are strongly urged to carefully examine any third-party libraries they might consider using to implement the parsing of syntaxes described below. For example, date libraries are likely to implement error handling behavior that differs from what is required in this specification, since error-handling behavior is often not defined in specifications that describe date syntaxes similar to those used in this specification, and thus implementations tend to vary greatly in how they handle errors.

### 2.3.1 Common parser idioms § P73

Some of the micro-parsers described below follow the pattern of having an *input* variable that holds the string being parsed, and having a *position* variable pointing at the next character to parse in *input*.

#### 2.3.2 Boolean attributes §p73

A number of attributes are **boolean attributes**. The presence of a boolean attribute on an element represents the true value, and the absence of the attribute represents the false value.

If the attribute is present, its value must either be the empty string or a value that is an <u>ASCII case-insensitive</u> match for the attribute's canonical name, with no leading or trailing whitespace.

#### Note

The values "true" and "false" are not allowed on boolean attributes. To represent a false value, the attribute has to be omitted altogether.

#### Example

Here is an example of a checkbox that is checked and disabled. The <u>checked<sup>p521</sup></u> and <u>disabled<sup>p597</sup></u> attributes are the boolean attributes.

<label><input type=checkbox checked name=cheese disabled> Cheese</label>

This could be equivalently written as this:

<label><input type=checkbox checked=checked name=cheese disabled=disabled> Cheese</label>

You can also mix styles; the following is still equivalent:

<label><input type='checkbox' checked name=cheese disabled=""> Cheese</label>

### 2.3.3 Keywords and enumerated attributes §p74

Some attributes, called **enumerated attributes**, take on a finite set of states. The state for such an attribute is derived by combining the attribute's value, a set of keyword/state mappings given in the specification of each attribute, and two possible special states that can also be given in the specification of the attribute. These special states are the **invalid value default** and the **missing value default**.

### Note

Multiple keywords can map to the same state.

### Note

The empty string can be a valid keyword. Note that the missing value default<sup>p74</sup> applies only when the attribute is missing, not when it is present with an empty string value.

To determine the state of an attribute, use the following steps:

- 1. If the attribute is not specified:
  - 1. If the attribute has a *missing value default<sup>p74</sup>* state defined, then return that *missing value default<sup>p74</sup>* state.
  - 2. Otherwise, return no state.
- 2. If the attribute's value is an ASCII case-insensitive match for one of the keywords defined for the attribute, then return the state represented by that keyword.
- 3. If the attribute has an *invalid value default<sup>p74</sup>* state defined, then return that *invalid value default<sup>p74</sup>* state.
- 4. Return no state.

For authoring conformance purposes, if an enumerated attribute is specified, the attribute's value must be an <u>ASCII case-insensitive</u> match for one of the conforming keywords for that attribute, with no leading or trailing whitespace.

For <u>reflection<sup>p102</sup></u> purposes, states which have any keywords mapping to them are said to have a **canonical keyword**. This is determined as follows:

- If there is only one keyword mapping to the given state, then it is that keyword.
- If there is only one conforming keyword mapping to the given state, then it is that conforming keyword.
- Otherwise, the canonical keyword for the state will be explicitly given in the specification for the attribute.

### 2.3.4 Numbers §p74

### 2.3.4.1 Signed integers $S^{p74}$

A string is a valid integer if it consists of one or more ASCIL digits, optionally prefixed with a U+002D HYPHEN-MINUS character (-).

A <u>valid integer</u><sup>p74</sup> without a U+002D HYPHEN-MINUS (-) prefix represents the number that is represented in base ten by that string of digits. A <u>valid integer</u><sup>p74</sup> with a U+002D HYPHEN-MINUS (-) prefix represents the number represented in base ten by the string of digits that follows the U+002D HYPHEN-MINUS, subtracted from zero.

The **rules for parsing integers** are as given in the following algorithm. When invoked, the steps must be followed in the order given, aborting at the first step that returns a value. This algorithm will return either an integer or an error.

- 1. Let *input* be the string being parsed.
- 2. Let position be a pointer into input, initially pointing at the start of the string.
- 3. Let sign have the value "positive".
- 4. <u>Skip ASCII whitespace</u> within *input* given *position*.
- 5. If *position* is past the end of *input*, return an error.

- 6. If the character indicated by position (the first character) is a U+002D HYPHEN-MINUS character (-):
  - 1. Let sign be "negative".
  - 2. Advance position to the next character.
  - 3. If position is past the end of input, return an error.

Otherwise, if the character indicated by position (the first character) is a U+002B PLUS SIGN character (+):

- 1. Advance *position* to the next character. (The "+" is ignored, but it is not conforming.)
- 2. If *position* is past the end of *input*, return an error.
- 7. If the character indicated by *position* is not an ASCII digit, then return an error.
- 8. <u>Collect a sequence of code points</u> that are <u>ASCII digits</u> from *input* given *position*, and interpret the resulting sequence as a base-ten integer. Let *value* be that integer.
- 9. If sign is "positive", return value, otherwise return the result of subtracting value from zero.

#### 2.3.4.2 Non-negative integers $\delta^{p75}$

A string is a **valid non-negative integer** if it consists of one or more <u>ASCII digits</u>.

A valid non-negative integer<sup>p75</sup> represents the number that is represented in base ten by that string of digits.

The **rules for parsing non-negative integers** are as given in the following algorithm. When invoked, the steps must be followed in the order given, aborting at the first step that returns a value. This algorithm will return either zero, a positive integer, or an error.

- 1. Let *input* be the string being parsed.
- 2. Let value be the result of parsing input using the rules for parsing integers<sup>p74</sup>.
- 3. If value is an error, return an error.
- 4. If *value* is less than zero, return an error.
- 5. Return value.

### 2.3.4.3 Floating-point numbers § P75

A string is a **valid floating-point number** if it consists of:

- 1. Optionally, a U+002D HYPHEN-MINUS character (-).
- 2. One or both of the following, in the given order:
  - 1. A series of one or more ASCII digits.
  - 2. Both of the following, in the given order:
    - 1. A single U+002E FULL STOP character (.).
    - 2. A series of one or more ASCII digits.
- 3. Optionally:
  - 1. Either a U+0065 LATIN SMALL LETTER E character (e) or a U+0045 LATIN CAPITAL LETTER E character (E).
  - 2. Optionally, a U+002D HYPHEN-MINUS character (-) or U+002B PLUS SIGN character (+).
  - 3. A series of one or more ASCII digits.

A <u>valid floating-point number</u><sup>p75</sup> represents the number obtained by multiplying the significand by ten raised to the power of the exponent, where the significand is the first number, interpreted as base ten (including the decimal point and the number after the decimal point, if any, and interpreting the significand as a negative number if the whole string starts with a U+002D HYPHEN-MINUS

character (-) and the number is not zero), and where the exponent is the number after the E, if any (interpreted as a negative number if there is a U+002D HYPHEN-MINUS character (-) between the E and the number and the number is not zero, or else ignoring a U+002B PLUS SIGN character (+) between the E and the number if there is one). If there is no E, then the exponent is treated as zero.

### Note

The Infinity and Not-a-Number (NaN) values are not valid floating-point numbers<sup>p75</sup>.

#### Note

The valid floating-point number<sup>p75</sup></sup> concept is typically only used to restrict what is allowed for authors, while the user agent requirements use the <u>rules for parsing floating-point number values<sup><math>p76</sup></u> below (e.g., the <u>max<sup><math>p583</sup></u> attribute of the <u>progress<sup><math>p582</sup></u> element). However, in some cases the user agent requirements include checking if a string is a <u>valid floating-point number<sup>p75</sup></u> (e.g., the <u>value sanitization algorithm<sup>p521</sup></u> for the <u>Number<sup>p533</sup></u> state of the <u>input<sup>p517</sup></u> element, or the <u>parse a srcset attribute<sup><math>p370</sup> algorithm</u>).</sup></u></sup></u></sup></u></sup></u></sup></u></sup></u></sup></u></sup></u></sup>

The **best representation of the number** *n* **as a floating-point number** is the string obtained from running <u>ToString</u>(*n*). The abstract operation <u>ToString</u> is not uniquely determined. When there are multiple possible strings that could be obtained from <u>ToString</u> for a particular value, the user agent must always return the same string for that value (though it may differ from the value used by other user agents).

The **rules for parsing floating-point number values** are as given in the following algorithm. This algorithm must be aborted at the first step that returns something. This algorithm will return either a number or an error.

- 1. Let *input* be the string being parsed.
- 2. Let *position* be a pointer into *input*, initially pointing at the start of the string.
- 3. Let *value* have the value 1.
- 4. Let *divisor* have the value 1.
- 5. Let *exponent* have the value 1.
- 6. Skip ASCII whitespace within input given position.
- 7. If *position* is past the end of *input*, return an error.
- 8. If the character indicated by position is a U+002D HYPHEN-MINUS character (-):
  - 1. Change value and divisor to -1.
  - 2. Advance position to the next character.
  - 3. If *position* is past the end of *input*, return an error.

Otherwise, if the character indicated by position (the first character) is a U+002B PLUS SIGN character (+):

- 1. Advance position to the next character. (The "+" is ignored, but it is not conforming.)
- 2. If position is past the end of input, return an error.
- 9. If the character indicated by *position* is a U+002E FULL STOP (.), and that is not the last character in *input*, and the character after the character indicated by *position* is an ASCII digit, then set *value* to zero and jump to the step labeled *fraction*.
- 10. If the character indicated by *position* is not an ASCII digit, then return an error.
- 11. <u>Collect a sequence of code points</u> that are <u>ASCII digits</u> from *input* given *position*, and interpret the resulting sequence as a base-ten integer. Multiply *value* by that integer.
- 12. If *position* is past the end of *input*, jump to the step labeled *conversion*.
- 13. Fraction: If the character indicated by position is a U+002E FULL STOP (.), run these substeps:
  - 1. Advance *position* to the next character.
  - 2. If *position* is past the end of *input*, or if the character indicated by *position* is not an ASCII digit, U+0065 LATIN SMALL LETTER E (e), or U+0045 LATIN CAPITAL LETTER E (E), then jump to the step labeled *conversion*.
  - 3. If the character indicated by *position* is a U+0065 LATIN SMALL LETTER E character (e) or a U+0045 LATIN CAPITAL LETTER E character (E), skip the remainder of these substeps.

- 4. Fraction loop: Multiply divisor by ten.
- 5. Add the value of the character indicated by *position*, interpreted as a base-ten digit (0..9) and divided by *divisor*, to *value*.
- 6. Advance position to the next character.
- 7. If *position* is past the end of *input*, then jump to the step labeled *conversion*.
- 8. If the character indicated by *position* is an <u>ASCII digit</u>, jump back to the step labeled *fraction loop* in these substeps.
- 14. If the character indicated by *position* is U+0065 (e) or a U+0045 (E), then:
  - 1. Advance *position* to the next character.
  - 2. If *position* is past the end of *input*, then jump to the step labeled *conversion*.
  - 3. If the character indicated by position is a U+002D HYPHEN-MINUS character (-):
    - 1. Change *exponent* to -1.
    - 2. Advance *position* to the next character.
    - 3. If *position* is past the end of *input*, then jump to the step labeled *conversion*.

Otherwise, if the character indicated by position is a U+002B PLUS SIGN character (+):

- 1. Advance *position* to the next character.
- 2. If *position* is past the end of *input*, then jump to the step labeled *conversion*.
- 4. If the character indicated by *position* is not an <u>ASCII digit</u>, then jump to the step labeled *conversion*.
- 5. <u>Collect a sequence of code points</u> that are <u>ASCII digits</u> from *input* given *position*, and interpret the resulting sequence as a base-ten integer. Multiply *exponent* by that integer.
- 6. Multiply *value* by ten raised to the *exponent*th power.
- 15. Conversion: Let S be the set of finite IEEE 754 double-precision floating-point values except -0, but with two special values added:  $2^{1024}$  and  $-2^{1024}$ .
- 16. Let *rounded-value* be the number in *S* that is closest to *value*, selecting the number with an even significand if there are two equally close values. (The two special values  $2^{1024}$  and  $-2^{1024}$  are considered to have even significands for this purpose.)
- 17. If rounded-value is  $2^{1024}$  or  $-2^{1024}$ , return an error.
- 18. Return rounded-value.

### 2.3.4.4 Percentages and lengths §P77

The **rules for parsing dimension values** are as given in the following algorithm. When invoked, the steps must be followed in the order given, aborting at the first step that returns a value. This algorithm will return either a number greater than or equal to 0.0, or failure; if a number is returned, then it is further categorized as either a percentage or a length.

- 1. Let *input* be the string being parsed.
- 2. Let *position* be a <u>position variable</u> for *input*, initially pointing at the start of *input*.
- 3. <u>Skip ASCII whitespace</u> within *input* given *position*.
- 4. If *position* is past the end of *input* or the code point at *position* within *input* is not an ASCII digit, then return failure.
- 5. <u>Collect a sequence of code points</u> that are <u>ASCII digits</u> from *input* given *position*, and interpret the resulting sequence as a base-ten integer. Let *value* be that number.
- 6. If *position* is past the end of *input*, then return *value* as a length.
- 7. If the code point at *position* within *input* is U+002E (.), then:

- 1. Advance *position* by 1.
- 2. If *position* is past the end of *input* or the code point at *position* within *input* is not an ASCII digit, then return the current dimension value<sup>p78</sup> with value, input, and position.
- 3. Let *divisor* have the value 1.
- 4. While true:
  - 1. Multiply *divisor* by ten.
  - 2. Add the value of the code point at *position* within *input*, interpreted as a base-ten digit (0..9) and divided by *divisor*, to *value*.
  - 3. Advance *position* by 1.
  - 4. If *position* is past the end of *input*, then return *value* as a length.
  - 5. If the code point at *position* within *input* is not an ASCII digit, then break.
- 8. Return the <u>current dimension value</u><sup>p78</sup> with value, input, and position.

The current dimension value, given value, input, and position, is determined as follows:

- 1. If *position* is past the end of *input*, then return *value* as a length.
- 2. If the code point at *position* within *input* is U+0025 (%), then return *value* as a percentage.
- 3. Return value as a length.

#### 2.3.4.5 Nonzero percentages and lengths §P78

The **rules for parsing nonzero dimension values** are as given in the following algorithm. When invoked, the steps must be followed in the order given, aborting at the first step that returns a value. This algorithm will return either a number greater than 0.0, or an error; if a number is returned, then it is further categorized as either a percentage or a length.

- 1. Let *input* be the string being parsed.
- 2. Let *value* be the result of parsing *input* using the <u>rules for parsing dimension values</u><sup>p77</sup>.
- 3. If *value* is an error, return an error.
- 4. If *value* is zero, return an error.
- 5. If *value* is a percentage, return *value* as a percentage.
- 6. Return *value* as a length.

#### 2.3.4.6 Lists of floating-point numbers § p78

A **valid list of floating-point numbers** is a number of <u>valid floating-point numbers</u><sup>p75</sup> separated by U+002C COMMA characters, with no other characters (e.g. no <u>ASCII whitespace</u>). In addition, there might be restrictions on the number of floating-point numbers that can be given, or on the range of values allowed.

#### The rules for parsing a list of floating-point numbers are as follows:

- 1. Let *input* be the string being parsed.
- 2. Let *position* be a pointer into *input*, initially pointing at the start of the string.
- 3. Let numbers be an initially empty list of floating-point numbers. This list will be the result of this algorithm.
- 4. <u>Collect a sequence of code points</u> that are <u>ASCII whitespace</u>, U+002C COMMA, or U+003B SEMICOLON characters from *input* given *position*. This skips past any leading delimiters.
- 5. While *position* is not past the end of *input*:

- <u>Collect a sequence of code points</u> that are not <u>ASCII whitespace</u>, U+002C COMMA, U+003B SEMICOLON, <u>ASCII</u> digits, U+002E FULL STOP, or U+002D HYPHEN-MINUS characters from *input* given *position*. This skips past leading garbage.
- 2. <u>Collect a sequence of code points</u> that are not <u>ASCII whitespace</u>, U+002C COMMA, or U+003B SEMICOLON characters from *input* given *position*, and let *unparsed number* be the result.
- 3. Let *number* be the result of parsing *unparsed number* using the <u>rules for parsing floating-point number values</u>  $p^{76}$ .
- 4. If *number* is an error, set *number* to zero.
- 5. Append *number* to *numbers*.
- 6. <u>Collect a sequence of code points</u> that are <u>ASCII whitespace</u>, U+002C COMMA, or U+003B SEMICOLON characters from *input* given *position*. This skips past the delimiter.
- 6. Return numbers.

#### 2.3.4.7 Lists of dimensions $\, \S^{\, p79}$

The **rules for parsing a list of dimensions** are as follows. These rules return a list of zero or more pairs consisting of a number and a unit, the unit being one of *percentage*, *relative*, and *absolute*.

- 1. Let raw input be the string being parsed.
- 2. If the last character in raw input is a U+002C COMMA character (,), then remove that character from raw input.
- 3. Split the string raw input on commas. Let raw tokens be the resulting list of tokens.
- 4. Let *result* be an empty list of number/unit pairs.
- 5. For each token in *raw tokens*, run the following substeps:
  - 1. Let *input* be the token.
  - 2. Let *position* be a pointer into *input*, initially pointing at the start of the string.
  - 3. Let *value* be the number 0.
  - 4. Let *unit* be *absolute*.
  - 5. If *position* is past the end of *input*, set *unit* to *relative* and jump to the last substep.
  - 6. If the character at *position* is an <u>ASCII digit</u>, <u>collect a sequence of code points</u> that are <u>ASCII digits</u> from *input* given *position*, interpret the resulting sequence as an integer in base ten, and increment *value* by that integer.
  - 7. If the character at *position* is U+002E (.), then:
    - 1. <u>Collect a sequence of code points</u> consisting of <u>ASCII whitespace</u> and <u>ASCII digits</u> from *input* given *position*. Let *s* be the resulting sequence.
    - 2. Remove all <u>ASCII whitespace</u> in *s*.
    - 3. If *s* is not the empty string, then:
      - 1. Let *length* be the number of characters in *s* (after the spaces were removed).
      - 2. Let *fraction* be the result of interpreting *s* as a base-ten integer, and then dividing that number by  $10^{length}$ .
      - 3. Increment value by fraction.
  - 8. Skip ASCII whitespace within input given position.
  - 9. If the character at position is a U+0025 PERCENT SIGN character (%), then set unit to percentage.

Otherwise, if the character at *position* is a U+002A ASTERISK character (\*), then set *unit* to *relative*.

10. Add an entry to result consisting of the number given by value and the unit given by unit.

6. Return the list result.

### 2.3.5 Dates and times $\S^{\,{}^{p80}}$

In the algorithms below, the **number of days in month month of year year** is: *31* if month is 1, 3, 5, 7, 8, 10, or 12; *30* if month is 4, 6, 9, or 11; *29* if month is 2 and year is a number divisible by 400, or if year is a number divisible by 4 but not by 100; and *28* otherwise. This takes into account leap years in the Gregorian calendar. [GREGORIAN]<sup>p1458</sup>

When ASCII digits are used in the date and time syntaxes defined in this section, they express numbers in base ten.

### Note

While the formats described here are intended to be subsets of the corresponding ISO8601 formats, this specification defines parsing rules in much more detail than ISO8601. Implementers are therefore encouraged to carefully examine any date parsing libraries before using them to implement the parsing rules described below; ISO8601 libraries might not parse dates and times in exactly the same manner. [ISO8601]<sup>p1459</sup>

Where this specification refers to the **proleptic Gregorian calendar**, it means the modern Gregorian calendar, extrapolated backwards to year 1. A date in the proleptic Gregorian calendar<sup>p80</sup>, sometimes explicitly referred to as a **proleptic-Gregorian date**, is one that is described using that calendar even if that calendar was not in use at the time (or place) in question. [GREGORIAN]<sup>p1458</sup>

#### Note

The use of the Gregorian calendar as the wire format in this specification is an arbitrary choice resulting from the cultural biases of those involved in the decision. See also the section discussing date, time, and number formats<sup>p509</sup> in forms (for authors), implementation notes regarding localization of form controls<sup>p546</sup>, and the time<sup>p276</sup> element.

#### 2.3.5.1 Months §p80

A **month** consists of a specific <u>proleptic-Gregorian date<sup>p80</sup></u> with no time-zone information and no date information beyond a year and a month. [GREGORIAN]<sup>p1458</sup>

A string is a **valid month string** representing a year *year* and month *month* if it consists of the following components in the given order:

- 1. Four or more ASCII digits, representing year, where year > 0
- 2. A U+002D HYPHEN-MINUS character (-)
- 3. Two ASCIL digits, representing the month month, in the range  $1 \le month \le 12$

The rules to **parse a month string** are as follows. This will return either a year and month, or nothing. If at any point the algorithm says that it "fails", this means that it is aborted at that point and returns nothing.

- 1. Let input be the string being parsed.
- 2. Let *position* be a pointer into *input*, initially pointing at the start of the string.
- 3. <u>Parse a month component<sup>p80</sup></u> to obtain *year* and *month*. If this returns nothing, then fail.
- 4. If position is not beyond the end of input, then fail.
- 5. Return year and month.

The rules to **parse a month component**, given an *input* string and a *position*, are as follows. This will return either a year and a month, or nothing. If at any point the algorithm says that it "fails", this means that it is aborted at that point and returns nothing.

- 1. <u>Collect a sequence of code points</u> that are <u>ASCII digits</u> from *input* given *position*. If the collected sequence is not at least four characters long, then fail. Otherwise, interpret the resulting sequence as a base-ten integer. Let that number be the *year*.
- 2. If year is not a number greater than zero, then fail.
- 3. If position is beyond the end of input or if the character at position is not a U+002D HYPHEN-MINUS character, then fail.

Otherwise, move *position* forwards one character.

- 4. <u>Collect a sequence of code points</u> that are <u>ASCII digits</u> from *input* given *position*. If the collected sequence is not exactly two characters long, then fail. Otherwise, interpret the resulting sequence as a base-ten integer. Let that number be the *month*.
- 5. If *month* is not a number in the range  $1 \le month \le 12$ , then fail.
- 6. Return year and month.

#### 2.3.5.2 Dates § P81

A **date** consists of a specific <u>proleptic-Gregorian date<sup>p80</sup></u> with no time-zone information, consisting of a year, a month, and a day. [GREGORIAN]<sup>p1458</sup>

A string is a **valid date string** representing a year *year*, month *month*, and day *day* if it consists of the following components in the given order:

- 1. A valid month string <sup>p80</sup>, representing year and month
- 2. A U+002D HYPHEN-MINUS character (-)
- 3. Two ASCII digits, representing day, in the range  $1 \le day \le maxday$  where maxday is the number of days in the month month and year year  $year^{p80}$

The rules to **parse a date string** are as follows. This will return either a date, or nothing. If at any point the algorithm says that it "fails", this means that it is aborted at that point and returns nothing.

- 1. Let *input* be the string being parsed.
- 2. Let *position* be a pointer into *input*, initially pointing at the start of the string.
- 3. <u>Parse a date component<sup>p81</sup></u> to obtain *year*, *month*, and *day*. If this returns nothing, then fail.
- 4. If *position* is *not* beyond the end of *input*, then fail.
- 5. Let *date* be the date with year *year*, month *month*, and day *day*.
- 6. Return date.

The rules to **parse a date component**, given an *input* string and a *position*, are as follows. This will return either a year, a month, and a day, or nothing. If at any point the algorithm says that it "fails", this means that it is aborted at that point and returns nothing.

- 1. Parse a month component<sup>p80</sup> to obtain year and month. If this returns nothing, then fail.
- 2. Let maxday be the number of days in month month of year year p80.
- 3. If *position* is beyond the end of *input* or if the character at *position* is not a U+002D HYPHEN-MINUS character, then fail. Otherwise, move *position* forwards one character.
- 4. <u>Collect a sequence of code points</u> that are <u>ASCII digits</u> from *input* given *position*. If the collected sequence is not exactly two characters long, then fail. Otherwise, interpret the resulting sequence as a base-ten integer. Let that number be the *day*.
- 5. If day is not a number in the range  $1 \le day \le maxday$ , then fail.
- 6. Return year, month, and day.

#### 2.3.5.3 Yearless dates $S^{p81}$

A yearless date consists of a Gregorian month and a day within that month, but with no associated year. [GREGORIAN]<sup>p1458</sup>

A string is a **valid yearless date string** representing a month *month* and a day *day* if it consists of the following components in the given order:

1. Optionally, two U+002D HYPHEN-MINUS characters (-)

- 2. Two ASCII digits, representing the month month, in the range  $1 \le month \le 12$
- 3. A U+002D HYPHEN-MINUS character (-)
- 4. Two ASCII digits, representing day, in the range  $1 \le day \le maxday$  where maxday is the number of days<sup>p80</sup> in the month month and any arbitrary leap year (e.g. 4 or 2000)

#### Note

In other words, if the month is "02", meaning February, then the day can be 29, as if the year was a leap year.

The rules to **parse a yearless date string** are as follows. This will return either a month and a day, or nothing. If at any point the algorithm says that it "fails", this means that it is aborted at that point and returns nothing.

- 1. Let *input* be the string being parsed.
- 2. Let *position* be a pointer into *input*, initially pointing at the start of the string.
- 3. <u>Parse a yearless date component<sup>p82</sup></u> to obtain *month* and *day*. If this returns nothing, then fail.
- 4. If *position* is *not* beyond the end of *input*, then fail.
- 5. Return *month* and *day*.

The rules to **parse a yearless date component**, given an *input* string and a *position*, are as follows. This will return either a month and a day, or nothing. If at any point the algorithm says that it "fails", this means that it is aborted at that point and returns nothing.

- 1. <u>Collect a sequence of code points</u> that are U+002D HYPHEN-MINUS characters (-) from *input* given *position*. If the collected sequence is not exactly zero or two characters long, then fail.
- Collect a sequence of code points that are ASCII digits from input given position. If the collected sequence is not exactly two characters long, then fail. Otherwise, interpret the resulting sequence as a base-ten integer. Let that number be the month.
- 3. If *month* is not a number in the range  $1 \le month \le 12$ , then fail.
- 4. Let maxday be the number of days<sup>p80</sup> in month month of any arbitrary leap year (e.g. 4 or 2000).
- 5. If *position* is beyond the end of *input* or if the character at *position* is not a U+002D HYPHEN-MINUS character, then fail. Otherwise, move *position* forwards one character.
- 6. <u>Collect a sequence of code points</u> that are <u>ASCII digits</u> from *input* given *position*. If the collected sequence is not exactly two characters long, then fail. Otherwise, interpret the resulting sequence as a base-ten integer. Let that number be the *day*.
- 7. If day is not a number in the range  $1 \le day \le maxday$ , then fail.
- 8. Return month and day.

#### 2.3.5.4 Times §<sup>p82</sup>

A time consists of a specific time with no time-zone information, consisting of an hour, a minute, a second, and a fraction of a second.

A string is a **valid time string** representing an hour *hour*, a minute *minute*, and a second *second* if it consists of the following components in the given order:

- 1. Two ASCII digits, representing *hour*, in the range  $0 \le hour \le 23$
- 2. A U+003A COLON character (:)
- 3. Two ASCII digits, representing *minute*, in the range  $0 \le minute \le 59$
- 4. If second is nonzero, or optionally if second is zero:
  - 1. A U+003A COLON character (:)
  - 2. Two ASCII digits, representing the integer part of second, in the range  $0 \le s \le 59$
  - 3. If *second* is not an integer, or optionally if *second* is an integer:
    - 1. A U+002E FULL STOP character (.)
      - 2. One, two, or three ASCII digits, representing the fractional part of second

The rules to **parse a time string** are as follows. This will return either a time, or nothing. If at any point the algorithm says that it "fails", this means that it is aborted at that point and returns nothing.

- 1. Let *input* be the string being parsed.
- 2. Let *position* be a pointer into *input*, initially pointing at the start of the string.
- 3. Parse a time component<sup>p83</sup> to obtain hour, minute, and second. If this returns nothing, then fail.
- 4. If *position* is *not* beyond the end of *input*, then fail.
- 5. Let time be the time with hour hour, minute minute, and second second.
- 6. Return time.

The rules to **parse a time component**, given an *input* string and a *position*, are as follows. This will return either an hour, a minute, and a second, or nothing. If at any point the algorithm says that it "fails", this means that it is aborted at that point and returns nothing.

- 1. <u>Collect a sequence of code points</u> that are <u>ASCII digits</u> from *input* given *position*. If the collected sequence is not exactly two characters long, then fail. Otherwise, interpret the resulting sequence as a base-ten integer. Let that number be the *hour*.
- 2. If *hour* is not a number in the range  $0 \le hour \le 23$ , then fail.
- 3. If *position* is beyond the end of *input* or if the character at *position* is not a U+003A COLON character, then fail. Otherwise, move *position* forwards one character.
- 4. <u>Collect a sequence of code points</u> that are <u>ASCII digits</u> from *input* given *position*. If the collected sequence is not exactly two characters long, then fail. Otherwise, interpret the resulting sequence as a base-ten integer. Let that number be the *minute*.
- 5. If *minute* is not a number in the range  $0 \le minute \le 59$ , then fail.
- 6. Let second be 0.
- 7. If position is not beyond the end of input and the character at position is U+003A (:), then:
  - 1. Advance *position* to the next character in *input*.
  - 2. If *position* is beyond the end of *input*, or at the last character in *input*, or if the next *two* characters in *input* starting at *position* are not both ASCII digits, then fail.
  - 3. Collect a sequence of code points that are either ASCII digits or U+002E FULL STOP characters from *input* given *position*. If the collected sequence is three characters long, or if it is longer than three characters long and the third character is not a U+002E FULL STOP character, or if it has more than one U+002E FULL STOP character, then fail. Otherwise, interpret the resulting sequence as a base-ten number (possibly with a fractional part). Set *second* to that number.
  - 4. If second is not a number in the range  $0 \le second < 60$ , then fail.
- 8. Return hour, minute, and second.

#### 2.3.5.5 Local dates and times $\S^{\mathsf{PB3}}$

A **local date and time** consists of a specific <u>proleptic-Gregorian date<sup>p80</sup></u>, consisting of a year, a month, and a day, and a time, consisting of an hour, a minute, a second, and a fraction of a second, but expressed without a time zone. [GREGORIAN]<sup>p1458</sup>

A string is a **valid local date and time string** representing a date and time if it consists of the following components in the given order:

- 1. A <u>valid date string  $p^{p81}$ </u> representing the date
- 2. A U+0054 LATIN CAPITAL LETTER T character (T) or a U+0020 SPACE character
- 3. A valid time string p82 representing the time

A string is a **valid normalized local date and time string** representing a date and time if it consists of the following components in the given order:

- 1. A valid date string  $p^{p81}$  representing the date
- 2. A U+0054 LATIN CAPITAL LETTER T character (T)
- 3. A <u>valid time string<sup>p82</sup></u> representing the time, expressed as the shortest possible string for the given time (e.g. omitting the seconds component entirely if the given time is zero seconds past the minute)

The rules to **parse a local date and time string** are as follows. This will return either a date and time, or nothing. If at any point the algorithm says that it "fails", this means that it is aborted at that point and returns nothing.

- 1. Let *input* be the string being parsed.
- 2. Let *position* be a pointer into *input*, initially pointing at the start of the string.
- 3. <u>Parse a date component<sup>p81</sup></u> to obtain *year*, *month*, and *day*. If this returns nothing, then fail.
- 4. If *position* is beyond the end of *input* or if the character at *position* is neither a U+0054 LATIN CAPITAL LETTER T character (T) nor a U+0020 SPACE character, then fail. Otherwise, move *position* forwards one character.
- 5. <u>Parse a time component<sup>p83</sup></u> to obtain *hour, minute,* and *second*. If this returns nothing, then fail.
- 6. If position is not beyond the end of input, then fail.
- 7. Let *date* be the date with year *year*, month *month*, and day *day*.
- 8. Let time be the time with hour hour, minute minute, and second second.
- 9. Return date and time.

#### 2.3.5.6 Time zones § P84

A **time-zone offset** consists of a signed number of hours and minutes.

A string is a valid time-zone offset string representing a time-zone offset if it consists of either:

- A U+005A LATIN CAPITAL LETTER Z character (Z), allowed only if the time zone is UTC
- Or, the following components, in the given order:
  - 1. Either a U+002B PLUS SIGN character (+) or, if the time-zone offset is not zero, a U+002D HYPHEN-MINUS character (-), representing the sign of the time-zone offset
  - 2. Two ASCII digits, representing the hours component hour of the time-zone offset, in the range  $0 \le hour \le 23$
  - 3. Optionally, a U+003A COLON character (:)
  - 4. Two ASCIL digits, representing the minutes component *minute* of the time-zone offset, in the range  $0 \le minute \le 59$

#### Note

This format allows for time-zone offsets from -23:59 to +23:59. Right now, in practice, the range of offsets of actual time zones is -12:00 to +14:00, and the minutes component of offsets of actual time zones is always either 00, 30, or 45. There is no guarantee that this will remain so forever, however, since time zones are used as political footballs and are thus subject to very whimsical policy decisions.

#### Note

See also the usage notes and examples in the <u>global date and time<sup>p85</sup></u> section below for details on using time-zone offsets with historical times that predate the formation of formal time zones.

The rules to **parse a time-zone offset string** are as follows. This will return either a time-zone offset, or nothing. If at any point the algorithm says that it "fails", this means that it is aborted at that point and returns nothing.

1. Let *input* be the string being parsed.

- 2. Let *position* be a pointer into *input*, initially pointing at the start of the string.
- 3. <u>Parse a time-zone offset component<sup>p85</sup></u> to obtain *timezonehours* and *timezoneminutes*. If this returns nothing, then fail.
- 4. If *position* is *not* beyond the end of *input*, then fail.
- 5. Return the time-zone offset that is *timezonehours* hours and *timezoneminutes* minutes from UTC.

The rules to **parse a time-zone offset component**, given an *input* string and a *position*, are as follows. This will return either time-zone hours and time-zone minutes, or nothing. If at any point the algorithm says that it "fails", this means that it is aborted at that point and returns nothing.

- 1. If the character at *position* is a U+005A LATIN CAPITAL LETTER Z character (Z), then:
  - 1. Let timezonehours be 0.
  - 2. Let timezoneminutes be 0.
  - 3. Advance *position* to the next character in *input*.

Otherwise, if the character at position is either a U+002B PLUS SIGN (+) or a U+002D HYPHEN-MINUS (-), then:

- 1. If the character at *position* is a U+002B PLUS SIGN (+), let *sign* be "positive". Otherwise, it's a U+002D HYPHEN-MINUS (-); let *sign* be "negative".
- 2. Advance *position* to the next character in *input*.
- 3. <u>Collect a sequence of code points</u> that are <u>ASCII digits</u> from *input* given *position*. Let *s* be the collected sequence.
- 4. If *s* is exactly two characters long, then:
  - 1. Interpret s as a base-ten integer. Let that number be the *timezonehours*.
  - 2. If *position* is beyond the end of *input* or if the character at *position* is not a U+003A COLON character, then fail. Otherwise, move *position* forwards one character.
  - 3. <u>Collect a sequence of code points</u> that are <u>ASCII digits</u> from *input* given *position*. If the collected sequence is not exactly two characters long, then fail. Otherwise, interpret the resulting sequence as a base-ten integer. Let that number be the *timezoneminutes*.
  - If *s* is exactly four characters long, then:
    - 1. Interpret the first two characters of s as a base-ten integer. Let that number be the timezonehours.
    - 2. Interpret the last two characters of *s* as a base-ten integer. Let that number be the *timezoneminutes*.

Otherwise, fail.

- 5. If *timezonehours* is not a number in the range  $0 \le timezonehours \le 23$ , then fail.
- 6. If sign is "negative", then negate timezonehours.
- 7. If *timezoneminutes* is not a number in the range  $0 \le timezoneminutes \le 59$ , then fail.
- 8. If *sign* is "negative", then negate *timezoneminutes*.

Otherwise, fail.

2. Return timezonehours and timezoneminutes.

### 2.3.5.7 Global dates and times $\S^{\mathsf{P}^{85}}$

A **global date and time** consists of a specific <u>proleptic-Gregorian date<sup>p80</sup></u>, consisting of a year, a month, and a day, and a time, consisting of an hour, a minute, a second, and a fraction of a second, expressed with a time-zone offset, consisting of a signed number of hours and minutes. [GREGORIAN]<sup>p1458</sup>

A string is a **valid global date and time string** representing a date, time, and a time-zone offset if it consists of the following components in the given order:

- 1. A valid date string p81 representing the date
- 2. A U+0054 LATIN CAPITAL LETTER T character (T) or a U+0020 SPACE character
- 3. A <u>valid time string  $p^{82}$ </u> representing the time
- 4. A valid time-zone offset string p84 representing the time-zone offset

Times in dates before the formation of UTC in the mid-twentieth century must be expressed and interpreted in terms of UT1 (contemporary Earth solar time at the 0° longitude), not UTC (the approximation of UT1 that ticks in SI seconds). Time before the formation of time zones must be expressed and interpreted as UT1 times with explicit time zones that approximate the contemporary difference between the appropriate local time and the time observed at the location of Greenwich, London.

#### Example

The following are some examples of dates written as valid global date and time strings pet.

#### "0037-12-13 00:00Z"

Midnight in areas using London time on the birthday of Nero (the Roman Emperor). See below for further discussion on which date this actually corresponds to.

#### "1979-10-14T12:00:00.001-04:00"

One millisecond after noon on October 14th 1979, in the time zone in use on the east coast of the USA during daylight saving time.

#### "8592-01-01T02:09+02:09"

Midnight UTC on the 1st of January, 8592. The time zone associated with that time is two hours and nine minutes ahead of UTC, which is not currently a real time zone, but is nonetheless allowed.

Several things are notable about these dates:

- Years with fewer than four digits have to be zero-padded. The date "37-12-13" would not be a valid date.
- If the "T" is replaced by a space, it must be a single space character. The string "2001-12-21 12:00Z" (with two spaces between the components) would not be parsed successfully.
- To unambiguously identify a moment in time prior to the introduction of the Gregorian calendar (insofar as moments in time before the formation of UTC can be unambiguously identified), the date has to be first converted to the Gregorian calendar from the calendar in use at the time (e.g. from the Julian calendar). The date of Nero's birth is the 15th of December 37, in the Julian Calendar, which is the 13th of December 37 in the proleptic Gregorian calendar<sup>p80</sup>.
- The time and time-zone offset components are not optional.
- Dates before the year one can't be represented as a datetime in this version of HTML.
- Times of specific events in ancient times are, at best, approximations, since time was not well coordinated or measured until relatively recent decades.
- Time-zone offsets differ based on daylight saving time.

The rules to **parse a global date and time string** are as follows. This will return either a time in UTC, with associated time-zone offset information for round-tripping or display purposes, or nothing. If at any point the algorithm says that it "fails", this means that it is aborted at that point and returns nothing.

- 1. Let *input* be the string being parsed.
- 2. Let *position* be a pointer into *input*, initially pointing at the start of the string.
- 3. <u>Parse a date component<sup>p81</sup></u> to obtain *year*, *month*, and *day*. If this returns nothing, then fail.
- 4. If *position* is beyond the end of *input* or if the character at *position* is neither a U+0054 LATIN CAPITAL LETTER T character (T) nor a U+0020 SPACE character, then fail. Otherwise, move *position* forwards one character.
- 5. <u>Parse a time component<sup>p83</sup></u> to obtain *hour, minute*, and *second*. If this returns nothing, then fail.
- 6. If *position* is beyond the end of *input*, then fail.
- 7. Parse a time-zone offset component<sup>p85</sup> to obtain timezonehours and timezoneminutes. If this returns nothing, then fail.

- 8. If position is not beyond the end of input, then fail.
- 9. Let *time* be the moment in time at year *year*, month *month*, day *day*, hours *hour*, minute *minute*, second *second*, subtracting *timezonehours* hours and *timezoneminutes* minutes. That moment in time is a moment in the UTC time zone.
- 10. Let timezone be timezonehours hours and timezoneminutes minutes from UTC.
- 11. Return time and timezone.

#### 2.3.5.8 Weeks § p87

A **week** consists of a week-year number and a week number representing a seven-day period starting on a Monday. Each week-year in this calendaring system has either 52 or 53 such seven-day periods, as defined below. The seven-day period starting on the Gregorian date Monday December 29th 1969 (1969-12-29) is defined as week number 1 in week-year 1970. Consecutive weeks are numbered sequentially. The week before the number 1 week in a week-year is the last week in the previous week-year, and vice versa. IGREGORIANI<sup>p1458</sup>

A week-year with a number year has 53 weeks if it corresponds to either a year year in the proleptic Gregorian calendar<sup>p80</sup> that has a Thursday as its first day (January 1st), or a year year in the proleptic Gregorian calendar<sup>p80</sup> that has a Wednesday as its first day (January 1st) and where year is a number divisible by 400, or a number divisible by 4 but not by 100. All other week-years have 52 weeks.

The **week number of the last day** of a week-year with 53 weeks is 53; the week number of the last day of a week-year with 52 weeks is 52.

#### Note

The week-year number of a particular day can be different than the number of the year that contains that day in the <u>proleptic</u> <u>Gregorian calendar</u><sup>p80</sup>. The first week in a week-year y is the week that contains the first Thursday of the Gregorian year y.

### Note

For modern purposes, a week<sup>p87</sup> as defined here is equivalent to ISO weeks as defined in ISO 8601. [ISO8601]<sup>p1459</sup>

A string is a **valid week string** representing a week-year *year* and week *week* if it consists of the following components in the given order:

- 1. Four or more ASCII digits, representing year, where year > 0
- 2. A U+002D HYPHEN-MINUS character (-)
- 3. A U+0057 LATIN CAPITAL LETTER W character (W)
- 4. Two ASCII digits, representing the week, in the range  $1 \le week \le maxweek$ , where maxweek is the week number of the last day<sup>p97</sup> of week-year year

The rules to **parse a week string** are as follows. This will return either a week-year number and week number, or nothing. If at any point the algorithm says that it "fails", this means that it is aborted at that point and returns nothing.

- 1. Let *input* be the string being parsed.
- 2. Let *position* be a pointer into *input*, initially pointing at the start of the string.
- 3. <u>Collect a sequence of code points</u> that are <u>ASCII digits</u> from *input* given *position*. If the collected sequence is not at least four characters long, then fail. Otherwise, interpret the resulting sequence as a base-ten integer. Let that number be the *year*.
- 4. If year is not a number greater than zero, then fail.
- 5. If *position* is beyond the end of *input* or if the character at *position* is not a U+002D HYPHEN-MINUS character, then fail. Otherwise, move *position* forwards one character.
- 6. If *position* is beyond the end of *input* or if the character at *position* is not a U+0057 LATIN CAPITAL LETTER W character (W), then fail. Otherwise, move *position* forwards one character.
- 7. <u>Collect a sequence of code points</u> that are <u>ASCII digits</u> from *input* given *position*. If the collected sequence is not exactly two characters long, then fail. Otherwise, interpret the resulting sequence as a base-ten integer. Let that number be the *week*.

- 8. Let maxweek be the week number of the last day  $p^{87}$  of year year.
- 9. If week is not a number in the range  $1 \le week \le maxweek$ , then fail.
- 10. If *position* is *not* beyond the end of *input*, then fail.
- 11. Return the week-year number *year* and the week number *week*.

#### 2.3.5.9 Durations § P88

A duration consists of a number of seconds.

### Note

Since months and seconds are not comparable (a month is not a precise number of seconds, but is instead a period whose exact length depends on the precise day from which it is measured) a <u>duration<sup>p88</sup></u> as defined in this specification cannot include months (or years, which are equivalent to twelve months). Only durations that describe a specific number of seconds can be described.

A string is a **valid duration string** representing a <u>duration<sup>p88</sup></u> *t* if it consists of either of the following:

- A literal U+0050 LATIN CAPITAL LETTER P character followed by one or more of the following subcomponents, in the order given, where the number of days, hours, minutes, and seconds corresponds to the same number of seconds as in *t*:
  - 1. One or more ASCII digits followed by a U+0044 LATIN CAPITAL LETTER D character, representing a number of days.
  - 2. A U+0054 LATIN CAPITAL LETTER T character followed by one or more of the following subcomponents, in the order given:
    - 1. One or more ASCII digits followed by a U+0048 LATIN CAPITAL LETTER H character, representing a number of hours.
    - 2. One or more <u>ASCII digits</u> followed by a U+004D LATIN CAPITAL LETTER M character, representing a number of minutes.
    - 3. The following components:
      - 1. One or more ASCII digits, representing a number of seconds.
      - 2. Optionally, a U+002E FULL STOP character (.) followed by one, two, or three <u>ASCII digits</u>, representing a fraction of a second.
      - 3. A U+0053 LATIN CAPITAL LETTER S character.

### Note

*This, as with a number of other date- and time-related microsyntaxes defined in this specification, is based on one of the formats defined in ISO 8601.* [ISO8601]<sup>p1459</sup>

One or more <u>duration time components<sup>p88</sup></u>, each with a different <u>duration time component scale<sup>p88</sup></u>, in any order; the sum of the represented seconds being equal to the number of seconds in *t*.

A duration time component is a string consisting of the following components:

- 1. Zero or more <u>ASCII whitespace</u>.
- One or more <u>ASCII digits</u>, representing a number of time units, scaled by the <u>duration time component scale<sup>p88</sup></u> specified (see below) to represent a number of seconds.
- 3. If the <u>duration time component scale<sup>p88</sup></u> specified is 1 (i.e. the units are seconds), then, optionally, a U+002E FULL STOP character (.) followed by one, two, or three <u>ASCII digits</u>, representing a fraction of a second.
- 4. Zero or more ASCII whitespace.
- One of the following characters, representing the duration time component scale of the time unit used in the numeric part of the <u>duration time component<sup>p88</sup></u>:

## **U+0057 LATIN CAPITAL LETTER W character**

U+0077 LATIN SMALL LETTER W character Weeks. The scale is 604800.

# U+0044 LATIN CAPITAL LETTER D character

U+0064 LATIN SMALL LETTER D character

Days. The scale is 86400.

U+0048 LATIN CAPITAL LETTER H character

# U+0068 LATIN SMALL LETTER H character

Hours. The scale is 3600.

### U+004D LATIN CAPITAL LETTER M character U+006D LATIN SMALL LETTER M character

Minutes. The scale is 60.

### U+0053 LATIN CAPITAL LETTER S character

### U+0073 LATIN SMALL LETTER S character

Seconds. The scale is 1.

6. Zero or more <u>ASCII whitespace</u>.

### Note

This is not based on any of the formats in ISO 8601. It is intended to be a more human-readable alternative to the ISO 8601 duration format.

The rules to **parse a duration string** are as follows. This will return either a <u>duration<sup>p88</sup></u> or nothing. If at any point the algorithm says that it "fails", this means that it is aborted at that point and returns nothing.

- 1. Let input be the string being parsed.
- 2. Let *position* be a pointer into *input*, initially pointing at the start of the string.
- 3. Let months, seconds, and component count all be zero.
- 4. Let M-disambiguator be minutes.

### Note

This flag's other value is months. It is used to disambiguate the "M" unit in ISO8601 durations, which use the same unit for months and minutes. Months are not allowed, but are parsed for future compatibility and to avoid misinterpreting ISO8601 durations that would be valid in other contexts.

- 5. Skip ASCII whitespace within input given position.
- 6. If *position* is past the end of *input*, then fail.
- 7. If the character in *input* pointed to by *position* is a U+0050 LATIN CAPITAL LETTER P character, then advance *position* to the next character, set *M*-disambiguator to months, and skip ASCII whitespace within *input* given *position*.
- 8. While true:
  - 1. Let *units* be undefined. It will be assigned one of the following values: *years*, *months*, *weeks*, *days*, *hours*, *minutes*, and *seconds*.
  - 2. Let *next character* be undefined. It is used to process characters from the *input*.
  - 3. If *position* is past the end of *input*, then break.
  - 4. If the character in *input* pointed to by *position* is a U+0054 LATIN CAPITAL LETTER T character, then advance *position* to the next character, set *M*-disambiguator to *minutes*, skip ASCII whitespace within *input* given *position*, and continue.
  - 5. Set next character to the character in input pointed to by position.
  - 6. If *next character* is a U+002E FULL STOP character (.), then let *N* equal zero. (Do not advance *position*. That is taken care of below.)

Otherwise, if *next character* is an <u>ASCII digit</u>, then <u>collect a sequence of code points</u> that are <u>ASCII digits</u> from *input* given *position*, interpret the resulting sequence as a base-ten integer, and let *N* be that number.

Otherwise next character is not part of a number; fail.

- 7. If *position* is past the end of *input*, then fail.
- Set next character to the character in input pointed to by position, and this time advance position to the next character. (If next character was a U+002E FULL STOP character (.) before, it will still be that character this time.)
- 9. If next character is U+002E (.), then:
  - 1. <u>Collect a sequence of code points</u> that are <u>ASCII digits</u> from *input* given *position*. Let *s* be the resulting sequence.
  - 2. If *s* is the empty string, then fail.
  - 3. Let *length* be the number of characters in *s*.
  - Let *fraction* be the result of interpreting *s* as a base-ten integer, and then dividing that number by 10<sup>length</sup>.
  - 5. Increment *N* by *fraction*.
  - 6. Skip ASCII whitespace within input given position.
  - 7. If position is past the end of input, then fail.
  - 8. Set *next character* to the character in *input* pointed to by *position*, and advance *position* to the next character.
  - 9. If *next character* is neither a U+0053 LATIN CAPITAL LETTER S character nor a U+0073 LATIN SMALL LETTER S character, then fail.
  - 10. Set *units* to *seconds*.

#### Otherwise:

- 1. If next character is ASCII whitespace, then skip ASCII whitespace within input given position, set next character to the character in input pointed to by position, and advance position to the next character.
- 2. If next character is a U+0059 LATIN CAPITAL LETTER Y character, or a U+0079 LATIN SMALL LETTER Y character, set *units* to *years* and set *M-disambiguator* to *months*.

If next character is a U+004D LATIN CAPITAL LETTER M character or a U+006D LATIN SMALL LETTER M character, and *M*-disambiguator is months, then set units to months.

If *next character* is a U+0057 LATIN CAPITAL LETTER W character or a U+0077 LATIN SMALL LETTER W character, set *units* to *weeks* and set *M-disambiguator* to *minutes*.

If next character is a U+0044 LATIN CAPITAL LETTER D character or a U+0064 LATIN SMALL LETTER D character, set units to days and set *M*-disambiguator to minutes.

If next character is a U+0048 LATIN CAPITAL LETTER H character or a U+0068 LATIN SMALL LETTER H character, set units to hours and set *M*-disambiguator to minutes.

If next character is a U+004D LATIN CAPITAL LETTER M character or a U+006D LATIN SMALL LETTER M character, and *M*-disambiguator is minutes, then set units to minutes.

If next character is a U+0053 LATIN CAPITAL LETTER S character or a U+0073 LATIN SMALL LETTER S character, set units to seconds and set *M*-disambiguator to minutes.

Otherwise, if *next character* is none of the above characters, then fail.

- 10. Increment component count.
- 11. Let *multiplier* be 1.
- 12. If units is years, multiply multiplier by 12 and set units to months.
- 13. If *units* is *months*, add the product of *N* and *multiplier* to *months*.

#### Otherwise:

- 1. If *units* is *weeks*, multiply *multiplier* by 7 and set *units* to *days*.
- 2. If units is days, multiply multiplier by 24 and set units to hours.
- 3. If *units* is *hours*, multiply *multiplier* by 60 and set *units* to *minutes*.
- 4. If *units* is *minutes*, multiply *multiplier* by 60 and set *units* to *seconds*.
- 5. Forcibly, *units* is now *seconds*. Add the product of *N* and *multiplier* to *seconds*.
- 14. <u>Skip ASCII whitespace</u> within *input* given *position*.
- 9. If component count is zero, fail.
- 10. If *months* is not zero, fail.
- 11. Return the <u>duration<sup>p88</sup></u> consisting of *seconds* seconds.

#### 2.3.5.10 Vaguer moments in time $\delta^{p91}$

A string is a **valid date string with optional time** if it is also one of the following:

- A valid date string<sup>p81</sup>
- A valid global date and time string p85

The rules to **parse a date or time string** are as follows. The algorithm will return either a <u>date<sup>p81</sup></u>, a <u>time<sup>p82</sup></u>, a <u>global date and</u> <u>time<sup>p85</sup></u>, or nothing. If at any point the algorithm says that it "fails", this means that it is aborted at that point and returns nothing.

- 1. Let *input* be the string being parsed.
- 2. Let *position* be a pointer into *input*, initially pointing at the start of the string.
- 3. Set *start position* to the same position as *position*.
- 4. Set the *date present* and *time present* flags to true.
- 5. <u>Parse a date component<sup>p01</sup></u> to obtain year, month, and day. If this fails, then set the date present flag to false.
- 6. If *date present* is true, and *position* is not beyond the end of *input*, and the character at *position* is either a U+0054 LATIN CAPITAL LETTER T character (T) or a U+0020 SPACE character, then advance *position* to the next character in *input*.

Otherwise, if *date present* is true, and either *position* is beyond the end of *input* or the character at *position* is neither a U+0054 LATIN CAPITAL LETTER T character (T) nor a U+0020 SPACE character, then set *time present* to false.

Otherwise, if date present is false, set position back to the same position as start position.

- If the time present flag is true, then parse a time component<sup>p83</sup> to obtain hour, minute, and second. If this returns nothing, then fail.
- 8. If the date present and time present flags are both true, but position is beyond the end of input, then fail.
- If the date present and time present flags are both true, parse a time-zone offset component<sup>p85</sup> to obtain timezone<sub>hours</sub> and timezone<sub>minutes</sub>. If this returns nothing, then fail.
- 10. If *position* is *not* beyond the end of *input*, then fail.
- 11. If the *date present* flag is true and the *time present* flag is false, then let *date* be the date with year *year*, month *month*, and day *day*, and return *date*.

Otherwise, if the *time present* flag is true and the *date present* flag is false, then let *time* be the time with hour *hour*, minute *minute*, and second *second*, and return *time*.

Otherwise, let *time* be the moment in time at year year, month *month*, day *day*, hours *hour*, minute *minute*, second *second*, subtracting *timezonehours* hours and *timezoneminutes* minutes, that moment in time being a moment in the UTC time zone; let *timezone* be *timezonehours* hours and *timezoneminutes* minutes from UTC; and return *time* and *timezone*.

### 2.3.6 Colors §<sup>p92</sup>

A **simple color** consists of three 8-bit numbers in the range 0 to 255, inclusive, representing the red, green, and blue components of the color respectively, in the 'srgb' color space.

A string is a **valid simple color** if it is exactly seven characters long, and the first character is a U+0023 NUMBER SIGN character (#), and the remaining six characters are all <u>ASCII hex digits</u>, with the first two digits representing the red component, the middle two digits representing the green component, and the last two digits representing the blue component, in hexadecimal.

A string is a **valid lowercase simple color** if it is a <u>valid simple color</u><sup>p92</sup> and doesn't use any characters in the range U+0041 LATIN CAPITAL LETTER A to U+0046 LATIN CAPITAL LETTER F.

The **rules for parsing simple color values** are as given in the following algorithm. When invoked, the steps must be followed in the order given, aborting at the first step that returns a value. This algorithm will return either a simple color<sup>p92</sup> or an error.

- 1. Let *input* be the string being parsed.
- 2. If input is not exactly seven characters long, then return an error.
- 3. If the first character in *input* is not a U+0023 NUMBER SIGN character (#), then return an error.
- 4. If the last six characters of input are not all ASCII hex digits, then return an error.
- 5. Let *result* be a simple color  $p^{p_2}$ .
- 6. Interpret the second and third characters as a hexadecimal number and let the result be the red component of result.
- 7. Interpret the fourth and fifth characters as a hexadecimal number and let the result be the green component of *result*.
- 8. Interpret the sixth and seventh characters as a hexadecimal number and let the result be the blue component of *result*.
- 9. Return result.

The **rules for serializing simple color values** given a <u>simple color <sup>p92</sup></u> are as given in the following algorithm:

- 1. Let result be a string consisting of a single U+0023 NUMBER SIGN character (#).
- 2. Convert the red, green, and blue components in turn to two-digit hexadecimal numbers using <u>ASCII lower hex digits</u>, zeropadding if necessary, and append these numbers to *result*, in the order red, green, blue.
- 3. Return *result*, which will be a <u>valid lowercase simple color<sup>p92</sup></u>.</u></sup>

Some obsolete legacy attributes parse colors in a more complicated manner, using the **rules for parsing a legacy color value**, which are given in the following algorithm. When invoked, the steps must be followed in the order given, aborting at the first step that returns a value. This algorithm will return either a simple color<sup>p92</sup> or an error.

- 1. Let *input* be the string being parsed.
- 2. If *input* is the empty string, then return an error.
- 3. Strip leading and trailing ASCII whitespace from input.
- 4. If input is an ASCII case-insensitive match for the string "transparent", then return an error.
- If input is an ASCII case-insensitive match for one of the named colors, then return the simple color<sup>p92</sup> corresponding to that keyword. [CSSCOLOR]<sup>p1456</sup>

### Note

CSS2 System Colors are not recognized.

- 6. If *input*'s <u>code point length</u> is four, and the first character in *input* is U+0023 (#), and the last three characters of *input* are all <u>ASCII hex digits</u>, then:
  - 1. Let *result* be a simple color  $p^{p_2}$ .
  - 2. Interpret the second character of *input* as a hexadecimal digit; let the red component of *result* be the resulting number multiplied by 17.

- 3. Interpret the third character of *input* as a hexadecimal digit; let the green component of *result* be the resulting number multiplied by 17.
- 4. Interpret the fourth character of *input* as a hexadecimal digit; let the blue component of *result* be the resulting number multiplied by 17.
- 5. Return result.
- 7. Replace any <u>code points</u> greater than U+FFFF in *input* (i.e., any characters that are not in the basic multilingual plane) with the two-character string "00".
- 8. If input's code point length is greater than 128, truncate input, leaving only the first 128 characters.
- 9. If the first character in input is a U+0023 NUMBER SIGN character (#), remove it.
- 10. Replace any character in input that is not an ASCII hex digit with the character U+0030 DIGIT ZERO (0).
- 11. While input's code point length is zero or not a multiple of three, append a U+0030 DIGIT ZERO (0) character to input.
- 12. Split *input* into three strings of equal <u>code point length</u>, to obtain three components. Let *length* be the <u>code point length</u> that all of those components have (one third the <u>code point length</u> of *input*).
- 13. If *length* is greater than 8, then remove the leading *length*-8 characters in each component, and let *length* be 8.
- 14. While *length* is greater than two and the first character in each component is a U+0030 DIGIT ZERO (0) character, remove that character and reduce *length* by one.
- 15. If length is still greater than two, truncate each component, leaving only the first two characters in each.
- 16. Let *result* be a simple color  $p^{p2}$ .
- 17. Interpret the first component as a hexadecimal number; let the red component of result be the resulting number.
- 18. Interpret the second component as a hexadecimal number; let the green component of result be the resulting number.
- 19. Interpret the third component as a hexadecimal number; let the blue component of result be the resulting number.
- 20. Return result.

#### Note

The <u>2D graphics context<sup>p674</sup></u> has a separate color syntax that also handles opacity.

### 2.3.7 Space-separated tokens §p93

A **set of space-separated tokens** is a string containing zero or more words (known as tokens) separated by one or more <u>ASCII</u> whitespace, where words consist of any string of one or more characters, none of which are <u>ASCII whitespace</u>.

A string containing a set of space-separated tokens<sup>p93</sup> may have leading or trailing ASCII whitespace.

An **unordered set of unique space-separated tokens** is a <u>set of space-separated tokens<sup>p93</sup></u> where none of the tokens are duplicated.

An **ordered set of unique space-separated tokens** is a <u>set of space-separated tokens<sup>p93</sup></u> where none of the tokens are duplicated but where the order of the tokens is meaningful.</u></sup>

Sets of space-separated tokens<sup>p3</sup> sometimes have a defined set of allowed values. When a set of allowed values is defined, the tokens must all be from that list of allowed values; other values are non-conforming. If no such set of allowed values is provided, then all values are conforming.

#### Note

How tokens in a <u>set of space-separated tokens<sup>p3</sup></u> are to be compared (e.g. case-sensitively or not) is defined on a per-set basis.

### 2.3.8 Comma-separated tokens § P94

A **set of comma-separated tokens** is a string containing zero or more tokens each separated from the next by a single U+002C COMMA character (,), where tokens consist of any string of zero or more characters, neither beginning nor ending with <u>ASCII</u> <u>whitespace</u>, nor containing any U+002C COMMA characters (,), and optionally surrounded by <u>ASCII whitespace</u>.

### Example

For instance, the string " a ,b,,d d " consists of four tokens: "a", "b", the empty string, and "d d". Leading and trailing whitespace around each token doesn't count as part of the token, and the empty string can be a token.

Sets of comma-separated tokens<sup>p94</sup> sometimes have further restrictions on what consists a valid token. When such restrictions are defined, the tokens must all fit within those restrictions; other values are non-conforming. If no such restrictions are specified, then all values are conforming.

### 2.3.9 References §<sup>p94</sup>

A **valid hash-name reference** to an element of type *type* is a string consisting of a U+0023 NUMBER SIGN character (#) followed by a string which exactly matches the value of the name attribute of an element with type *type* in the same <u>tree</u>.

The **rules for parsing a hash-name reference** to an element of type *type*, given a context node *scope*, are as follows:

- 1. If the string being parsed does not contain a U+0023 NUMBER SIGN character, or if the first such character in the string is the last character in the string, then return null.
- 2. Let *s* be the string from the character immediately after the first U+0023 NUMBER SIGN character in the string being parsed up to the end of that string.
- Return the first element of type type in scope's tree, in tree order, that has an id<sup>p152</sup> or name attribute whose value is s, or null if there is no such element.

### Note

Although  $id^{p152}$  attributes are accounted for when parsing, they are not used in determining whether a value is a valid <u>hash-name reference<sup>p94</sup></u>. That is, a hash-name reference that refers to an element based on  $id^{p152}$  is a conformance error (unless that element also has a name attribute with the same value).

### 2.3.10 Media queries §<sup>p94</sup>

A string is a valid media query list if it matches the <media-query-list> production of Media Queries. [MQ]<sup>p1460</sup>

A string **matches the environment** of the user if it is the empty string, a string consisting of only <u>ASCII whitespace</u>, or is a media query list that matches the user's environment according to the definitions given in *Media Queries*. [MQ]<sup>p1460</sup>

### 2.3.11 Unique internal values § <sup>p94</sup>

A unique internal value is a value that is serializable, comparable by value, and never exposed to script.

To create a **new unique internal value**, return a <u>unique internal value<sup>p94</sup></u> that has never previously been returned by this algorithm.

### 2.4 URLs §p94

### 2.4.1 Terminology §<sup>p94</sup>

A string is a valid non-empty URL if it is a valid URL string but it is not the empty string.

A string is a **valid URL potentially surrounded by spaces** if, after <u>stripping leading and trailing ASCII whitespace</u> from it, it is a <u>valid</u> <u>URL string</u>.

A string is a **valid non-empty URL potentially surrounded by spaces** if, after <u>stripping leading and trailing ASCII whitespace</u> from it, it is a <u>valid non-empty URL<sup>p94</sup></u>.

This specification defines the URL **about:legacy-compat** as a reserved, though unresolvable, <u>about:</u> URL, for use in <u>DOCTYPE<sup>p1240</sup></u>s in <u>HTML documents</u> when needed for compatibility with XML tools. [ABOUT]<sup>p1455</sup>

This specification defines the URL **about:html-kind** as a reserved, though unresolvable, <u>about:</u> URL, that is used as an identifier for kinds of media tracks. [ABOUT]<sup>p1455</sup>

This specification defines the URL about:srcdoc as a reserved, though unresolvable, about: URL, that is used as the URL of iframe srcdoc documents<sup>p388</sup>. [ABOUT]<sup>p1455</sup>

The **fallback base URL** of a <u>Document <sup>p128</sup></u> object *document* is the <u>URL record</u> obtained by running these steps:

- 1. If *document* is <u>an iframe srcdoc document<sup>p388</sup></u>, then:
  - 1. Assert: document's about base URL<sup>p129</sup> is non-null.
  - 2. Return document's about base URL<sup>p129</sup>.
- If document's URL matches about : blank<sup>p95</sup> and document's about base URL<sup>p129</sup> is non-null, then return document's about base URL<sup>p129</sup>.
- 3. Return document's URL.

The **document base URL** of a <u>Document<sup>p128</sup></u> object is the <u>URL record</u> obtained by running these steps:

- If there is no base<sup>p172</sup> element that has an href<sup>p173</sup> attribute in the Document<sup>p128</sup>, then return the Document<sup>p128</sup>'s fallback base URL<sup>p95</sup>.
- Otherwise, return the <u>frozen base URL <sup>p173</sup></u> of the first <u>base <sup>p172</sup></u> element in the <u>Document <sup>p128</sup></u> that has an <u>href <sup>p173</sup></u> attribute, in <u>tree order</u>.

A <u>URL</u> matches about:blank if its <u>scheme</u> is "about", its <u>path</u> contains a single string "blank", its <u>username</u> and <u>password</u> are the empty string, and its <u>host</u> is null.

#### Note

Such a URL's <u>query</u> and <u>fragment</u> can be non-null. For example, the <u>URL record</u> created by <u>parsing</u> "about:blank?foo#bar" <u>matches about:blank<sup>p95</sup></u>.

A <u>URL</u> matches about:srcdoc if its <u>scheme</u> is "about", its <u>path</u> contains a single string "srcdoc", its <u>query</u> is null, its <u>username</u> and <u>password</u> are the empty string, and its <u>host</u> is null.

### Note

The reason that <u>matches about:srcdoc<sup>p95</sup></u> ensures that the <u>URL's query</u> is null is because it is not possible to create <u>an iframe</u> <u>srcdoc document<sup>p388</sup></u> whose <u>URL</u> has a non-null <u>query</u>, unlike <u>Document<sup>p128</sup></u>s whose <u>URL matches about:blank<sup>p95</sup></u>. In other words, the set of all <u>URLs</u> that <u>match about:srcdoc<sup>p95</sup></u> only vary in their <u>fragment</u>.

#### 2.4.2 Parsing URLs § P95

Parsing a URL is the process of taking a string and obtaining the <u>URL record</u> that it represents. While this process is defined in *URL*, the HTML standard defines several wrappers to abstract base URLs and encodings. [URL]<sup>p1462</sup>

#### Note

Most new APIs are to use <u>parse a URL<sup>p96</sup></u>. Older APIs and HTML elements might have reason to use <u>encoding-parse a URL<sup>p96</sup></u>. When a custom base URL is needed or no base URL is desired, the <u>URL parser</u> can of course be used directly as well.

To **parse a URL**, given a string *url*, relative to a <u>Document</u><sup>p128</sup> object or <u>environment settings object</u><sup>p1064</sup> *environment*, run these steps. They return failure or a <u>URL</u>.

- Let baseURL be environment's base URL<sup>p95</sup>, if environment is a Document<sup>p128</sup> object; otherwise environment's <u>API base</u> URL<sup>p1064</sup>.
- 2. Return the result of applying the <u>URL parser</u> to *url*, with *baseURL*.

To **encoding-parse a URL**, given a string *url*, relative to a <u>Document <sup>p128</sup></u> object or <u>environment settings object <sup>p1064</sup></u> *environment*, run these steps. They return failure or a <u>URL</u>.

- 1. Let *encoding* be <u>UTF-8</u>.
- 2. If environment is a Document<sup>p128</sup> object, then set encoding to environment's character encoding.
- Otherwise, if environment's relevant global object<sup>p1071</sup> is a Window<sup>p913</sup> object, set encoding to environment's relevant global object<sup>p1071</sup>'s associated Document<sup>p915</sup>'s character encoding.
- Let baseURL be environment's base URL<sup>p95</sup>, if environment is a Document<sup>p128</sup> object; otherwise environment's <u>API base</u> URL<sup>p1064</sup>.
- 5. Return the result of applying the <u>URL parser</u> to *url*, with *baseURL* and *encoding*.

To **encoding-parse-and-serialize a URL**, given a string *url*, relative to a <u>Document <sup>p128</sup></u> object or <u>environment settings object <sup>p1064</sup></u> *environment*, run these steps. They return failure or a string.

- 1. Let *url* be the result of <u>encoding-parsing a URL<sup>p96</sup></u> given *url*, relative to *environment*.
- 2. If *url* is failure, then return failure.
- 3. Return the result of applying the <u>URL serializer</u> to *url*.

### 2.4.3 Dynamic changes to base URLs §P96

When a document's document base URL p95 changes, all elements in that document are affected by a base URL change p60.

The following are base URL change steps<sup>p60</sup>, which run when an element is affected by a base URL change<sup>p60</sup> (as defined by DOM):

#### → If the element creates a hyperlink<sup>p299</sup>

If the URL identified by the hyperlink is being shown to the user, or if any data derived from that URL is affecting the display, then the href<sup>p299</sup> attribute's value should be reparsed<sup>p96</sup>, relative to the element's node document and the UI updated appropriately.

#### Example

For example, the CSS :link<sup>p777</sup>/:visited<sup>p777</sup> pseudo-classes might have been affected.

If the hyperlink has a ping<sup>p300</sup> attribute and its <u>URL(s)</u> are being shown to the user, then the ping<sup>p300</sup> attribute's tokens should be reparsed<sup>p96</sup>, relative to the element's node document and the UI updated appropriately.

### $\Rightarrow$ If the element is a $q^{p263}$ , <u>blockquote<sup>p232</sup></u>, <u>ins<sup>p334</sup></u>, or <u>del<sup>p335</sup></u> element with a cite attribute

If the <u>URL</u> identified by the cite attribute is being shown to the user, or if any data derived from that <u>URL</u> is affecting the display, then the cite attribute's value should be reparsed<sup>p96</sup>, relative to the element's <u>node document</u> and the UI updated appropriately.

#### → Otherwise

The element is not directly affected.

#### Example

For instance, changing the base URL doesn't affect the image displayed by  $img^{p343}$  elements, although subsequent accesses of the  $src^{p347}$  IDL attribute from script will return a new <u>absolute URL</u> that might no longer correspond to the image being shown.

### 2.5 Fetching resources § **P97**

### 2.5.1 Terminology §P97

A response whose type is "basic", "cors", or "default" is CORS-same-origin. [FETCH]<sup>p1458</sup>

A response whose type is "opaque" or "opaqueredirect" is CORS-cross-origin.

A response's unsafe response is its internal response if it has one, and the response itself otherwise.

To **create a potential-CORS request**, given a *url*, *destination*, *corsAttributeState*, and an optional *same-origin fallback flag*, run these steps:

- 1. Let mode be "no-cors" if corsAttributeState is No CORS<sup>p98</sup>, and "cors" otherwise.
- 2. If same-origin fallback flag is set and mode is "no-cors", set mode to "same-origin".
- 3. Let credentialsMode be "include".
- 4. If corsAttributeState is Anonymous<sup>p98</sup>, set credentialsMode to "same-origin".
- 5. Let *request* be a new <u>request</u> whose <u>URL</u> is *url*, <u>destination</u> is *destination*, <u>mode</u> is *mode*, <u>credentials mode</u> is *credentialsMode*, and whose <u>use-URL-credentials flag</u> is set.

### 2.5.2 Determining the type of a resource §<sup>p97</sup>

The **Content-Type metadata** of a resource must be obtained and interpreted in a manner consistent with the requirements of *MIME Sniffing*. [MIMESNIFF]<sup>p1460</sup>

The **computed MIME type** of a resource must be found in a manner consistent with the requirements given in *MIME Sniffing*. [MIMESNIFF]<sup>p1460</sup>

The **rules for sniffing images specifically**, the **rules for distinguishing if a resource is text or binary**, and the **rules for sniffing audio and video specifically** are also defined in *MIME Sniffing*. These rules return a <u>MIME type</u> as their result. [MIMESNIFF]<sup>p1460</sup>

#### <sup>▲</sup>Warning!

It is imperative that the rules in MIME Sniffing be followed exactly. When a user agent uses different heuristics for content type detection than the server expects, security problems can occur. For more details, see MIME Sniffing. [MIMESNIFF]<sup>p1460</sup>

### 2.5.3 Extracting character encodings from meta<sup>p186</sup> elements §<sup>p97</sup>

The **algorithm for extracting a character encoding from a meta element**, given a string *s*, is as follows. It either returns a character encoding or nothing.

- 1. Let *position* be a pointer into *s*, initially pointing at the start of the string.
- 2. Loop: Find the first seven characters in s after position that are an ASCII case-insensitive match for the word "charset". If no such match is found, return nothing.
- 3. Skip any ASCII whitespace that immediately follow the word "charset" (there might not be any).
- 4. If the next character is not a U+003D EQUALS SIGN (=), then move *position* to point just before that next character, and jump back to the step labeled *loop*.
- 5. Skip any ASCII whitespace that immediately follow the equals sign (there might not be any).
- 6. Process the next character as follows:
  - ⇔ If it is a U+0022 QUOTATION MARK character (") and there is a later U+0022 QUOTATION MARK character

(") in *s* 

ightarrow If it is a U+0027 APOSTROPHE character (') and there is a later U+0027 APOSTROPHE character (') in s

Return the result of <u>getting an encoding</u> from the substring that is between this character and the next earliest occurrence of this character.

- ↔ If it is an unmatched U+0022 QUOTATION MARK character (")
- $\hookrightarrow$  If it is an unmatched U+0027 APOSTROPHE character (')
- $\, \hookrightarrow \,$  If there is no next character

Return nothing.

→ Otherwise

Return the result of <u>getting an encoding</u> from the substring that consists of this character up to but not including the first <u>ASCII whitespace</u> or U+003B SEMICOLON character (;), or the end of s, whichever comes first.

#### Note

This algorithm is distinct from those in the HTTP specifications (for example, HTTP doesn't allow the use of single quotes and requires supporting a backslash-escape mechanism that is not supported by this algorithm). While the algorithm is used in contexts that, historically, were related to HTTP, the syntax as supported by implementations diverged some time ago. [HTTP]<sup>p1458</sup>

### 2.5.4 CORS settings attributes § P98

```
✓ MDN
```

A **CORS settings attribute** is an <u>enumerated attribute<sup>p74</sup></u> with the following keywords and states:

Keyword	State	Brief description
anonymous	Anonymous	Requests for the element will have their mode set to "cors" and their credentials mode set to "same-origin".
(the empty string)		
use-credentials	<b>Use Credentials</b>	Requests for the element will have their mode set to "cors" and their credentials mode set to "include".

The attribute's *missing value default*<sup>p74</sup> is the **No CORS** state, and its *invalid value default*<sup>p74</sup> is the Anonymous<sup>p98</sup> state. For the purposes of reflection <sup>p102</sup>, the canonical keyword <sup>p74</sup> for the Anonymous<sup>p98</sup> state is the anonymous<sup>p98</sup> keyword.

The majority of fetches governed by CORS settings attributes<sup>p98</sup> will be done via the create a potential-CORS request<sup>p97</sup> algorithm.

For more modern features, where the request's mode is always "cors", certain <u>CORS settings attributes<sup>p98</sup></u> have been repurposed to have a slightly different meaning, wherein they only impact the <u>request's credentials mode</u>. To perform this translation, we define the **CORS settings attribute credentials mode** for a given <u>CORS settings attribute<sup>p98</sup></u> to be determined by switching on the attribute's state:

### 2.5.5 Referrer policy attributes § P98

A **referrer policy attribute** is an <u>enumerated attribute<sup>p74</sup></u>. Each <u>referrer policy</u>, including the empty string, is a keyword for this attribute, mapping to a state of the same name.

The attribute's missing value default<sup>p74</sup> and invalid value default<sup>p74</sup> are both the empty string state.

The impact of these states on the processing model of various <u>fetches</u> is defined in more detail throughout this specification, in *Fetch*, and in *Referrer Policy*. [FETCH]<sup>p1458</sup> [REFERRERPOLICY]<sup>p1461</sup>

Note

Several signals can contribute to which processing model is used for a given <u>fetch</u>; a <u>referrer policy attribute<sup>p98</sup></u> is only one of them. In general, the order in which these signals are processed are:

- 1. First, the presence of a noreferrer<sup>p322</sup> link type;
- 2. Then, the value of a <u>referrer policy attribute<sup>p98</sup>;</u>
- 3. Then, the presence of any meta<sup>p186</sup> element with name<sup>p187</sup> attribute set to referrer<sup>p189</sup>.
- 4. Finally, the `Referrer-Policy` HTTP header.

### 2.5.6 Nonce attributes § P99

A nonce content attribute represents a cryptographic nonce ("number used once") which can be used by *Content Security Policy* to the determine whether or not a given fetch will be allowed to proceed. The value is text. [CSP]<sup>p1456</sup>

Elements that have a nonce<sup>p99</sup> content attribute ensure that the cryptographic nonce is only exposed to script (and not to sidechannels like CSS attribute selectors) by taking the value from the content attribute, moving it into an internal slot named [[CryptographicNonce]], exposing it to script via the HTMLOrSVGElement<sup>p141</sup> interface mixin, and setting the content attribute to the empty string. Unless otherwise specified, the slot's value is the empty string.

### For web developers (non-normative)

#### element.<u>nonce<sup>p99</sup></u>

Returns the value set for *element*'s cryptographic nonce. If the setter was not used, this will be the value originally found in the <u>nonce<sup>p99</sup></u> content attribute.

#### $element.nonce^{p99} = value$

Updates *element*'s cryptographic nonce value.

The **nonce** IDL attribute must, on getting, return the value of this element's [[CryptographicNonce]]<sup>p99</sup>; and on setting, set this element's [[CryptographicNonce]]<sup>p99</sup> to the given value.

#### Note

Note how the setter for the <u>nonce<sup>p99</sup></u> IDL attribute does not update the corresponding content attribute. This, as well as the below setting of the <u>nonce<sup>p99</sup></u> content attribute to the empty string when an element <u>becomes browsing-context connected<sup>p46</sup></u>, is meant to prevent exfiltration of the nonce value through mechanisms that can easily read content attributes, such as selectors. Learn more in <u>issue #2369</u>, where this behavior was introduced.

The following <u>attribute change steps</u> are used for the <u>nonce<sup>p99</sup></u> content attribute:

- 1. If *element* does not <u>include HTML0rSVGElement</u><sup>p141</sup>, then return.
- 2. If *localName* is not <u>nonce<sup>p99</sup></u> or *namespace* is not null, then return.
- 3. If *value* is null, then set *element*'s [[CryptographicNonce]]<sup>p99</sup> to the empty string.
- 4. Otherwise, set *element*'s [[CryptographicNonce]]<sup>p99</sup> to *value*.

Whenever an element including HTMLOrSVGElement<sup>p141</sup> becomes browsing-context connected<sup>p46</sup>, the user agent must execute the following steps on the *element*:

- 1. Let CSP list be element's shadow-including root's policy container<sup>p129</sup>'s CSP list<sup>p909</sup>.
- If CSP list contains a header-delivered Content Security Policy, and element has a nonce<sup>p99</sup> content attribute attr whose value is not the empty string, then:
  - 1. Let nonce be element's [[CryptographicNonce]]<sup>p99</sup>.
  - 2. <u>Set an attribute value</u> for *element* using "nonce<sup>p99</sup>" and the empty string.

3. Set *element*'s [[CryptographicNonce]]<sup>p99</sup> to *nonce*.

#### Note

If element's [[CryptographicNonce]]<sup>p99</sup> were not restored it would be the empty string at this point.

The <u>cloning steps</u> for elements that <u>include HTML0rSVGElement<sup>p141</sup></u> must set the [[CryptographicNonce]]<sup>p99</sup> slot on the copy to the value of the slot on the element being cloned.

### 2.5.7 Lazy loading attributes §p10

MDN 🖌

A **lazy loading attribute** is an <u>enumerated attribute<sup>p74</sup></u> with the following keywords and states:

Keyword	State	Brief description	
lazy	Lazy	Used to defer fetching a resource until some conditions are met.	
eager	Eager	Used to fetch a resource immediately; the default state.	

The attribute directs the user agent to fetch a resource immediately or to defer fetching until some conditions associated with the element are met, according to the attribute's current state.

The attribute's missing value default<sup>p74</sup> and invalid value default<sup>p74</sup> are both the Eager<sup>p100</sup> state.

The will lazy load element steps, given an element element, are as follows:

1. If scripting is disabled  $p^{1071}$  for *element*, then return false.

#### Note

This is an anti-tracking measure, because if a user agent supported lazy loading when scripting is disabled, it would still be possible for a site to track a user's approximate scroll position throughout a session, by strategically placing images in a page's markup such that a server can track how many images are requested and when.

- 2. If *element*'s <u>lazy loading attribute<sup>p100</sup></u> is in the <u>Lazy<sup>p100</sup></u> state, then return true.
- 3. Return false.

Each img<sup>p343</sup> and iframe<sup>p387</sup> element has associated lazy load resumption steps, initially null.

### Note

For  $img^{p343}$  and  $iframe^{p387}$  elements that will lazy load<sup>p100</sup>, these steps are run from the lazy load intersection observer<sup>p100</sup>'s callback or when their lazy loading attribute<sup>p100</sup> is set to the Eager<sup>p100</sup> state. This causes the element to continue loading.

Each Document<sup>p128</sup> has a lazy load intersection observer, initially set to null but can be set to an IntersectionObserver instance.

To **start intersection-observing a lazy loading element** *element*, run these steps:

- 1. Let doc be element's node document.
- 2. If *doc*'s <u>lazy load intersection observer<sup>p100</sup></u> is null, set it to a new <u>IntersectionObserver</u> instance, initialized as follows:

The intention is to use the original value of the <u>IntersectionObserver</u> constructor. However, we're forced to use the JavaScript-exposed constructor in this specification, until *Intersection Observer* exposes low-level hooks for use in specifications. See bug <u>w3c/IntersectionObserver#464</u> which tracks this. <u>[INTERSECTIONOBSERVER]<sup>p1459</sup></u>

- The *callback* is these steps, with arguments *entries* and *observer*:
  - 1. For each *entry* in *entries* using a method of iteration which does not trigger developer-modifiable array accessors or iteration hooks :
    - 1. Let *resumptionSteps* be null.
    - 2. If entry.isIntersecting is true, then set resumptionSteps to entry.target's lazy load

resumption steps<sup>p100</sup>.

- 3. If *resumptionSteps* is null, then return.
- 4. <u>Stop intersection-observing a lazy loading element<sup>p101</sup></u> for *entry*.<u>target</u>.
- 5. Set *entry*.target's lazy load resumption steps<sup>p100</sup> to null.
- 6. Invoke resumptionSteps.

The intention is to use the original value of the <u>isIntersecting</u> and <u>target</u> getters. See <u>w3c/</u> IntersectionObserver#464. [INTERSECTIONOBSERVER]<sup>p1459</sup>

 The options is an IntersectionObserverInit dictionary with the following dictionary members: «[ "scrollMargin" → lazy load scroll margin<sup>p101</sup>]»

#### Note

This allows for fetching the image during scrolling, when it does not yet — but is about to — intersect the viewport.

The <u>lazy load scroll margin<sup>p101</sup></u> suggestions imply dynamic changes to the value, but the <u>IntersectionObserver</u> API does not support changing the scroll margin. See issue <u>w3c/</u><u>IntersectionObserver#428</u>.

3. Call *doc*'s <u>lazy load intersection observer</u><sup>p100</sup>'s <u>observe</u> method with *element* as the argument.

The intention is to use the original value of the <u>observe</u> method. See <u>w3c/IntersectionObserver#464</u>. [INTERSECTIONOBSERVER]<sup>p1459</sup>

#### To stop intersection-observing a lazy loading element *element*, run these steps:

- 1. Let *doc* be *element*'s <u>node document</u>.
- 2. Assert: *doc*'s <u>lazy load intersection observer</u><sup>p100</sup> is not null.
- 3. Call doc's lazy load intersection observer<sup>p100</sup> unobserve method with element as the argument.

The intention is to use the original value of the <u>unobserve</u> method. See <u>w3c/IntersectionObserver#464</u>. [INTERSECTIONOBSERVER]<sup>p1459</sup>

The lazy load scroll margin is an implementation-defined value, but with the following suggestions to consider:

- Set a minimum value that most often results in the resources being loaded before they intersect the viewport under normal usage patterns for the given device.
- The typical scrolling speed: increase the value for devices with faster typical scrolling speeds.
- The current scrolling speed or momentum: the UA can attempt to predict where the scrolling will likely stop, and adjust the value accordingly.
- The network quality: increase the value for slow or high-latency connections.
- User preferences can influence the value.

#### Note

It is important <u>for privacy</u> that the <u>lazy load scroll margin<sup>p101</sup></u> not leak additional information. For example, the typical scrolling speed on the current device could be imprecise so as to not introduce a new fingerprinting vector.

### 2.5.8 Blocking attributes §p10

A blocking attribute explicitly indicates that certain operations should be blocked on the fetching of an external resource. The

operations that can be blocked are represented by **possible blocking tokens**, which are strings listed by the following table:

Possible blocking token	Description	
"render"	The element is potentially render-blocking <sup>p102</sup> .	

### Note

In the future, there might be more possible blocking tokens<sup>p102</sup>.

A <u>blocking attribute<sup>p101</sup></u> must have a value that is an <u>unordered set of unique space-separated tokens<sup>p93</sup></u>, each of which are <u>possible</u> <u>blocking tokens<sup>p102</sup></u>. The <u>supported tokens</u> of a <u>blocking attribute<sup>p101</sup></u> are the <u>possible blocking tokens<sup>p102</sup></u>. Any element can have at most one <u>blocking attribute<sup>p101</sup></u>.

The **blocking tokens set** for an element *el* are the result of the following steps:

- 1. Let value be the value of el's blocking attribute<sup>p101</sup>, or the empty string if no such attribute exists.
- 2. Set value to value, converted to ASCII lowercase.
- 3. Let rawTokens be the result of splitting value on ASCII whitespace.
- 4. Return a set containing the elements of *rawTokens* that are <u>possible blocking tokens<sup>p102</sup></u>.

An element is **potentially render-blocking** if its <u>blocking tokens set<sup>p102</sup></u> contains "<u>render<sup>p102</sup></u>", or if it is **implicitly potentially render-blocking**, which will be defined at the individual elements. By default, an element is not <u>implicitly potentially render-blocking</u><sup>p102</sup>.

### 2.5.9 Fetch priority attributes §p10

A **fetch priority attribute** is an <u>enumerated attribute<sup>p74</sup></u> with the following keywords and states:

Keyword	State	Brief description
high	high	Signals a high-priority fetch relative to other resources with the same destination.
low	low	Signals a low-priority fetch relative to other resources with the same destination.
auto	auto	Signals automatic determination of <u>fetch</u> priority relative to other resources with the same <u>destination</u> .

The attribute's *missing value default<sup>p74</sup>*and*invalid value default<sup><math>p74</sup>*are both the <u>auto<sup><math>p102</sup></u> state.</sup></sup></u></sup>

### 2.6 Common DOM interfaces §p10

2.6.1 Reflecting content attributes in IDL attributes §P10

The building blocks for reflecting are as follows:

- A reflected target is an element or <u>ElementInternals<sup>p766</sup></u> object. It is typically clear from context and typically identical to the interface of the <u>reflected IDL attribute<sup>p102</sup></u>. It is always identical to that interface when it is an <u>ElementInternals<sup>p766</sup></u> object.
- A reflected IDL attribute is an attribute interface member.
- A reflected content attribute name is a string. When the reflected target<sup>p102</sup> is an element, it represents the local name of a content attribute whose namespace is null. When the reflected target<sup>p102</sup> is an ElementInternals<sup>p766</sup> object, it represents a key of the reflected target<sup>p102</sup>'s target element<sup>p766</sup>'s internal content attribute map<sup>p769</sup>.

A <u>reflected IDL attribute  $^{p102}$ </u> can be defined to **reflect** a <u>reflected content attribute name  $^{p102}$ </u> of a <u>reflected target  $^{p102}$ </u>. In general this means that the IDL attribute getter returns the current value of the content attribute, and the setter changes the value of the content attribute to the given value.

If the <u>reflected target<sup>p102</sup></u> is an element, then the <u>reflected IDL attribute<sup>p102</sup></u> can additionally declare to **support ElementInternals**. This means that the <u>ElementInternals<sup>p766</sup></u> interface also has a <u>reflected IDL attribute<sup>p102</sup></u>, with the same identifier, and that <u>reflected</u> 102

#### Example

The fooBar IDL attribute must reflect<sup>p102</sup> the foobar content attribute and support ElementInternals<sup>p102</sup>.

<u>Reflected targets<sup>p102</sup></u> have these associated algorithms:

- get the element: takes no arguments; returns an element.
- get the content attribute: takes no arguments; returns null or a string.
- set the content attribute: takes a string value; returns nothing.
- delete the content attribute: takes no arguments; returns nothing.

For a <u>reflected target<sup>p102</sup></u> that is an element *element*, these are defined as follows:

#### get the element<sup>p103</sup>

1. Return element.

#### get the content attribute<sup>p103</sup>

- Let attribute be the result of running <u>get an attribute by namespace and local name</u> given null, the <u>reflected content</u> <u>attribute name<sup>p102</sup></u>, and <u>element</u>.
- 2. If attribute is null, then return null.
- 3. Return attribute's value.

### set the content attribute<sup>p103</sup> with a string value

1. <u>Set an attribute value given element</u>, the <u>reflected content attribute name<sup>p102</sup></u>, and *value*.

#### delete the content attribute<sup>p103</sup>

1. <u>Remove an attribute by namespace and local name given null, the reflected content attribute name plo2</u>, and element.

For a <u>reflected target<sup>p102</sup></u> that is an <u>ElementInternals<sup>p766</sup></u> object *elementInternals*, they are defined as follows:

#### get the element<sup>p103</sup>

1. Return *elementInternals*'s <u>target element<sup>p766</sup></u>.

# get the content attribute<sup>p103</sup>

- If elementInternals's target element<sup>p766</sup>'s internal content attribute map<sup>p769</sup>[the reflected content attribute name<sup>p102</sup>] does not exist, then return null.
- 2. Return elementInternals's target element<sup>p766</sup>'s internal content attribute map<sup>p769</sup>[the reflected content attribute name<sup>p102</sup>].

### set the content attribute<sup>p103</sup> with a string value

Set elementInternals's target element<sup>p766</sup>'s internal content attribute map<sup>p769</sup>[the reflected content attribute name<sup>p102</sup>] to value.

#### delete the content attribute<sup>p103</sup>

Remove elementInternals's target element<sup>p766</sup>'s internal content attribute map<sup>p769</sup>[the reflected content attribute name<sup>p102</sup>].

### Note

This results in somewhat redundant data structures for <u>ElementInternals<sup>p766</sup></u> objects as their <u>target element<sup>p766</sup></u>'s <u>internal content</u> <u>attribute map<sup>p769</sup></u> cannot be directly manipulated and as such reflection is only happening in a single direction. This approach was nevertheless chosen to make it less error-prone to define IDL attributes that are shared between <u>reflected targets<sup>p102</sup></u> and benefit from common API semantics.

IDL attributes of type DOMString or DOMString? that reflect<sup>p102</sup> enumerated<sup>p74</sup> content attributes can be **limited to only known values**. Per the processing models below, those will cause the getters for such IDL attributes to only return keywords for those enumerated attributes, or the empty string or null.

- The getter steps are:
  - 1. Let *element* be the result of running this's get the element<sup>p103</sup>.
  - 2. Let *contentAttributeValue* be the result of running this's get the content attribute<sup>p103</sup>.
  - Let attributeDefinition be the attribute definition of element's content attribute whose namespace is null and local name is the reflected content attribute name<sup>p102</sup>.
  - If attributeDefinition indicates it is an <u>enumerated attribute<sup>p74</sup></u> and the <u>reflected IDL attribute<sup>p102</sup></u> is defined to be limited to only known values<sup>p103</sup>.
    - If contentAttributeValue does not correspond to any state of attributeDefinition (e.g., it is null and there is no missing value default<sup>p74</sup>), or that it is in a state of attributeDefinition with no associated keyword value, then return the empty string.
    - 2. Return the <u>canonical keyword<sup>p74</sup></u> for the state of *attributeDefinition* that *contentAttributeValue* corresponds to.
  - 5. If *contentAttributeValue* is null, then return the empty string.
  - 6. Return contentAttributeValue.
- The setter steps are to run this's set the content attribute<sup>p103</sup> with the given value.

If a <u>reflected IDL attribute p102</u> has the type <u>DOMString</u>?:

- The getter steps are:
  - 1. Let *element* be the result of running this's get the element<sup>p103</sup>.
  - 2. Let contentAttributeValue be the result of running this's get the content attribute<sup>p103</sup>.
  - Let attributeDefinition be the attribute definition of element's content attribute whose namespace is null and local name is the <u>reflected content attribute name p102</u>.
  - 4. <u>Assert</u>: *attributeDefinition* indicates it is an <u>enumerated attribute<sup>p74</sup></u>.
  - 5. Assert: the reflected IDL attribute<sup>p102</sup> is limited to only known values<sup>p103</sup>.
  - 6. <u>Assert</u>: *contentAttributeValue* corresponds to a state of *attributeDefinition*.
  - 7. If *contentAttributeValue* corresponds to a state of *attributeDefinition* with no associated keyword value, then return null.
  - 8. Return the <u>canonical keyword<sup>p74</sup></u> for the state of *attributeDefinition* that *contentAttributeValue* corresponds to.
- The setter steps are:
  - 1. If the given value is null, then run this's delete the content attribute<sup>p103</sup>.
  - 2. Otherwise, run this's set the content attribute<sup>p103</sup> with the given value.

### If a <u>reflected IDL attribute <sup>p102</sup></u> has the type <u>USVString</u>:

- The getter steps are:
  - 1. Let *element* be the result of running this's get the element<sup>p103</sup>.
  - 2. Let *contentAttributeValue* be the result of running <u>this</u>'s <u>get the content attribute<sup>p103</sup></u>.
  - Let attributeDefinition be the attribute definition of element's content attribute whose namespace is null and local name is the <u>reflected content attribute name p102</u>.
  - 4. If *attributeDefinition* indicates it contains a URL:
    - 1. If *contentAttributeValue* is null, then return the empty string.
    - 2. Let *urlString* be the result of <u>encoding-parsing-and-serializing a URL<sup>p96</sup></u> given *contentAttributeValue*,

relative to element's node document.

- 3. If *urlString* is not failure, then return *urlString*.
- 5. Return contentAttributeValue, converted to a scalar value string.
- The setter steps are to run this's set the content attribute<sup>p103</sup> with the given value.

If a <u>reflected IDL attribute<sup>p102</sup></u> has the type <u>boolean</u>:

- The getter steps are:
  - 1. Let *contentAttributeValue* be the result of running <u>this</u>'s <u>get the content attribute</u><sup>p103</sup>.
  - 2. If contentAttributeValue is null, then return false.
  - 3. Return true.
- The setter steps are:
  - 1. If the given value is false, then run this's delete the content attribute<sup>p103</sup>.
  - 2. If the given value is true, then run this's set the content attribute<sup>p103</sup> with the empty string.

#### Note

This corresponds to the rules for <u>boolean content attributes</u><sup>p73</sup>.

If a <u>reflected IDL attribute<sup>p102</sup></u> has the type <u>long</u>, optionally **limited to only non-negative numbers** and optionally with a **default value** *defaultValue*:

- The getter steps are:
  - 1. Let *contentAttributeValue* be the result of running this's get the content attribute<sup>p103</sup>.
  - 2. If contentAttributeValue is not null:
    - Let parsedValue be the result of integer parsing<sup>p74</sup> contentAttributeValue if the reflected IDL attribute<sup>p102</sup> is not limited to only non-negative numbers<sup>p105</sup>; otherwise the result of non-negative integer parsing<sup>p75</sup> contentAttributeValue.
    - 2. If *parsedValue* is not an error and is within the <u>long</u> range, then return *parsedValue*.
  - 3. If the <u>reflected IDL attribute<sup>p102</sup></u> has a <u>default value<sup>p105</sup></u>, then return *defaultValue*.
  - 4. If the reflected IDL attribute <sup>p102</sup> is limited to only non-negative numbers <sup>p105</sup>, then return -1.
  - 5. Return 0.
- The setter steps are:
  - 1. If the <u>reflected IDL attribute<sup>p102</sup></u> is <u>limited to only non-negative numbers<sup>p105</sup></u> and the given value is negative, then throw an <u>"IndexSizeError" DOMException</u>.
  - Run this's set the content attribute<sup>p103</sup> with the given value converted to the shortest possible string representing the number as a valid integer<sup>p74</sup>.

If a <u>reflected IDL attribute<sup>p102</sup></u> has the type <u>unsigned long</u>, optionally **limited to only positive numbers**, **limited to only positive numbers with fallback**, or **clamped to the range** [*clampedMin*, *clampedMax*], and optionally with a <u>default value<sup>p105</sup></u> *defaultValue*:

- The getter steps are:
  - 1. Let *contentAttributeValue* be the result of running this's get the content attribute<sup>p103</sup>.
  - 2. Let *minimum* be 0.
  - If the reflected IDL attribute<sup>p102</sup> is limited to only positive numbers<sup>p105</sup> or limited to only positive numbers with fallback<sup>p105</sup>, then set minimum to 1.
  - 4. If the reflected IDL attribute<sup>p102</sup> is clamped to the range<sup>p105</sup>, then set minimum to clampedMin.

- Let maximum be 2147483647 if the <u>reflected IDL attribute<sup>p102</sup></u> is not <u>clamped to the range<sup>p105</sup></u>; otherwise clampedMax.
- 6. If *contentAttributeValue* is not null:
  - 1. Let *parsedValue* be the result of <u>non-negative integer parsing</u><sup>p75</sup> *contentAttributeValue*.
  - 2. If *parsedValue* is not an error and is in the range *minimum* to *maximum*, inclusive, then return *parsedValue*.
  - 3. If parsedValue is not an error and the reflected IDL attribute<sup>p102</sup> is clamped to the range<sup>p105</sup>:
    - 1. If *parsedValue* is less than *minimum*, then return *minimum*.
    - 2. Return *maximum*.
- 7. If the <u>reflected IDL attribute  $^{p102}$  has a <u>default value  $^{p105}$ </u>, then return *defaultValue*.</u>
- 8. Return minimum.
- The setter steps are:
  - If the <u>reflected IDL attribute<sup>p102</sup></u> is <u>limited to only positive numbers<sup>p105</sup></u> and the given value is 0, then throw an <u>"IndexSizeError" DOMException</u>.
  - 2. Let *minimum* be 0.
  - 3. If the reflected IDL attribute<sup>p102</sup> is limited to only positive numbers<sup>p105</sup> or limited to only positive numbers with fallback<sup>p105</sup>, then set *minimum* to 1.
  - 4. Let *newValue* be *minimum*.
  - 5. If the <u>reflected IDL attribute<sup>p102</sup></u> has a <u>default value<sup>p105</sup></u>, then set *newValue* to *defaultValue*.
  - 6. If the given value is in the range *minimum* to 2147483647, inclusive, then set *newValue* to it.
  - Run this's set the content attribute<sup>p103</sup> with newValue converted to the shortest possible string representing the number as a valid non-negative integer<sup>p75</sup>.

### Note

<u>Clamped to the range<sup>p105</sup> has no effect on the setter steps.</u></u></sup>

If a reflected IDL attribute<sup>p102</sup> has the type double, optionally limited to only positive numbers<sup>p105</sup> and optionally with a default value<sup>p105</sup> defaultValue:

- The getter steps are:
  - 1. Let *contentAttributeValue* be the result of running <u>this</u>'s <u>get the content attribute<sup>p103</sup></u>.
  - 2. If *contentAttributeValue* is not null:
    - 1. Let *parsedValue* be the result of <u>floating-point number parsing</u><sup>p76</sup> *contentAttributeValue*.
    - 2. If *parsedValue* is not an error and is greater than 0, then return *parsedValue*.
    - If parsedValue is not an error and the reflected IDL attribute<sup>p102</sup> is not limited to only positive numbers<sup>p105</sup>, then return parsedValue.
  - 3. If the <u>reflected IDL attribute  $^{p102}$  has a <u>default value  $^{p105}$ </u>, then return *defaultValue*.</u>
  - 4. Return 0.
- The setter steps are:
  - If the <u>reflected IDL attribute<sup>p102</sup></u> is <u>limited to only positive numbers<sup>p105</sup></u> and the given value is not greater than 0, then return.
  - Run this's set the content attribute<sup>p103</sup> with the given value, converted to the <u>best representation of the number as</u> a floating-point number<sup>p76</sup>.

The values Infinity and Not-a-Number (NaN) values throw an exception on setting, as defined in Web IDL. [WEBIDL]<sup>p1463</sup>

If a <u>reflected IDL attribute<sup>p102</sup></u> has the type <u>DOMTokenList</u>, then its getter steps are to return a <u>DOMTokenList</u> object whose associated element is this and associated attribute's local name is the <u>reflected content attribute name<sup>p102</sup></u>. Specification authors cannot use <u>support ElementInternals<sup>p102</sup></u> for IDL attributes of this type.

If a <u>reflected IDL attribute <sup>p102</sup></u> has the type T?, where T is either <u>Element</u> or an interface that inherits from <u>Element</u>, then with *attr* being the <u>reflected content attribute name</u> <sup>p102</sup>:

- Its reflected target<sup>p102</sup> has an explicitly set attr-element, which is a weak reference to an element or null. It is initially null.
- Its reflected target<sup>p102</sup> reflectedTarget has a get the attr-associated element algorithm, that runs these steps:
  - 1. Let *element* be the result of running *reflectedTarget*'s <u>get the element<sup>p103</sup></u>.
  - Let contentAttributeValue be the result of running reflectedTarget's get the content attribute<sup>p103</sup>.
  - 3. If *reflectedTarget*'s <u>explicitly set *attr*-element<sup>p107</sup></u> is not null:
    - If reflectedTarget's <u>explicitly set attr-element<sup>p107</sup></u> is a <u>descendant</u> of any of <u>element's shadow-including</u> ancestors, then return reflectedTarget's <u>explicitly set attr-element<sup>p107</sup></u>.
    - Return null.
  - 4. Otherwise, if *contentAttributeValue* is not null, return the first element *candidate*, in <u>tree order</u>, that meets the following criteria:
    - candidate's root is the same as element's root;
    - candidate's ID is contentAttributeValue;and
    - candidate implements T.

If no such element exists, then return null.

- 5. Return null.
- The getter steps are to return the result of running this's get the attr-associated element<sup>p107</sup>.
- The setter steps are:
  - 1. If the given value is null, then:
    - 1. Set this's explicitly set attr-element<sup>p107</sup> to null.
    - 2. Run this's delete the content attribute<sup>p103</sup>.
    - 3. Return.
  - 2. Run this's set the content attribute<sup>p103</sup> with the empty string.
  - 3. Set this's explicitly set attr-element<sup>p107</sup> to a weak reference to the given value.
- For element <u>reflected targets<sup>p102</sup></u> only: the following <u>attribute change steps</u>, given <u>element</u>, <u>localName</u>, <u>oldValue</u>, <u>value</u>, and <u>namespace</u>, are used to synchronize between the content attribute and the IDL attribute:
  - 1. If *localName* is not attr or namespace is not null, then return.
  - 2. Set *element*'s <u>explicitly set *attr*-element<sup>p107</sup></u> to null.

### Note

<u>Reflected IDL attributes<sup>p102</sup></u> of this type are strongly encouraged to have their identifier end in "Element" for consistency.

If a <u>reflected IDL attribute<sup>p102</sup></u> has the type FrozenArray<7>?, where T is either <u>Element</u> or an interface that inherits from <u>Element</u>, then with *attr* being the <u>reflected content attribute name<sup>p102</sup></u>:

Its <u>reflected target<sup>p102</sup></u> has an **explicitly set** *attr*-elements, which is either a <u>list</u> of weak references to elements or null. It is initially null.

- Its <u>reflected target<sup>p102</sup></u> has a cached attr-associated elements, which is a list of elements. It is initially « ».
- Its reflected target<sup>p102</sup> has a cached attr-associated elements object, which is a FrozenArray<7>?. It is initially null.
- Its <u>reflected target plo2</u> reflectedTarget has a **get the** *attr*-associated elements algorithm, which runs these steps:
  - 1. Let *elements* be an empty list.
  - Let element be the result of running reflectedTarget's get the element<sup>p103</sup>.
  - 3. If *reflectedTarget*'s <u>explicitly set *attr*-elements<sup>p107</sup></u> is not null:
    - 1. For each attrElement in reflectedTarget's explicitly set attr-elements<sup>p107</sup>:
      - 1. If *attrElement* is not a <u>descendant</u> of any of *element*'s <u>shadow-including ancestors</u>, then <u>continue</u>.
      - 2. Append attrElement to elements.
  - 4. Otherwise:
    - 1. Let contentAttributeValue be the result of running reflectedTarget's get the content attribute<sup>p103</sup>.
    - 2. If contentAttributeValue is null, then return null.
    - 3. Let tokens be contentAttributeValue, split on ASCII whitespace.
    - 4. For each id of tokens:
      - 1. Let candidate be the first element, in tree order, that meets the following criteria:
        - candidate's root is the same as element's root;
        - candidate's ID is id; and
        - candidate implements T.

If no such element exists, then continue.

- 2. Append candidate to elements.
- 5. Return elements.
- The getter steps are:
  - 1. Let *elements* be the result of running this's get the *attr-associated elements*<sup>p108</sup>.
  - If the contents of *elements* is equal to the contents of <u>this</u>'s <u>cached attr-associated elements</u><sup>p108</sup>, then return <u>this</u>'s <u>cached attr-associated elements</u> object<sup>p108</sup>.
  - 3. Let *elementsAsFrozenArray* be *elements*, <u>converted</u> to a FrozenArray<T>?.
  - 4. Set this's cached attr-associated elements<sup>p108</sup> to elements.
  - 5. Set this's cached attr-associated elements object<sup>p108</sup> to elementsAsFrozenArray.
  - 6. Return elementsAsFrozenArray.

#### Note

This extra caching layer is necessary to preserve the invariant that element.reflectedElements === element.reflectedElements.

- The setter steps are:
  - 1. If the given value is null:
    - 1. Set this's explicitly set *attr*-elements<sup>p107</sup> to null.
    - 2. Run this's delete the content attribute<sup>p103</sup>.
    - 3. Return.

- 2. Run this's set the content attribute<sup>p103</sup> with the empty string.
- 3. Let *elements* be an empty list.
- 4. For each element in the given value:
  - 1. Append a weak reference to element to elements.
- 5. Set this's explicitly set attr-elements<sup>p107</sup> to elements.
- For element <u>reflected targets <sup>p102</sup></u> only: the following <u>attribute change steps</u>, given <u>element</u>, <u>localName</u>, <u>oldValue</u>, <u>value</u>, and <u>namespace</u>, are used to synchronize between the content attribute and the IDL attribute:
  - 1. If *localName* is not *attr* or *namespace* is not null, then return.
  - 2. Set *element*'s <u>explicitly set *attr*-elements<sup>p107</sup></u> to null.

**Reflected IDL attributes**<sup>p102</sup> of this type are strongly encouraged to have their identifier end in "Elements" for consistency.

# 2.6.2 Using reflect in specifications $\delta^{p10}$

Reflection<sup>p102</sup> is primarily about improving web developer ergonomics by giving them typed access to content attributes through reflected IDL attributes<sup>p102</sup>. The ultimate source of truth, which the web platform builds upon, is the content attributes themselves. That is, specification authors must not use the reflected IDL attribute<sup>p102</sup> getter or setter steps, but instead must use the content attribute presence and value. (Or an abstraction on top, such as the state of an <u>enumerated attribute<sup>p74</sup></u>.)

Two important exceptions to this are <u>reflected IDL attributes</u> <sup>p102</sup> whose type is one of the following:

- T?, where T is either Element or an interface that inherits from Element
- FrozenArray<7>?, where T is either Element or an interface that inherits from Element

For those, specification authors must use the reflected target<sup>p102</sup>'s get the *attr*-associated element<sup>p107</sup> and get the *attr*-associated elements<sup>p108</sup>, respectively. The content attribute presence and value must not be used as they cannot be fully synchronized with the reflected IDL attribute<sup>p102</sup>.

A reflected target<sup>p102</sup>'s explicitly set *attr*-element<sup>p107</sup>, explicitly set *attr*-elements<sup>p107</sup>, cached *attr*-associated elements<sup>p108</sup>, and cached *attr*-associated elements object<sup>p108</sup> are to be treated as internal implementation details and not to be built upon.

# 2.6.3 Collections $\delta^{p10}$

The <u>HTMLFormControlsCollection<sup>p111</sup></u> and <u>HTMLOptionsCollection<sup>p113</sup></u> interfaces are <u>collections</u> derived from the <u>HTMLCollection</u> interface. The <u>HTMLAllCollection<sup>p110</sup></u> interface is a <u>collection</u>, but is not so derived.

# 2.6.3.1 The HTMLAllCollection<sup>p110</sup> interface §<sup>p10</sup>

The <u>HTMLAllCollection<sup>p110</sup></u> interface is used for the legacy <u>document.all<sup>p1423</sup></u> attribute. It operates similarly to <u>HTMLCollection</u>; the main differences are that it allows a staggering variety of different (ab)uses of its methods to all end up returning something, and that it can be called as a function as an alternative to property access.

# Note

All HTMLAllCollection<sup>p110</sup> objects are rooted at a Document<sup>p128</sup> and have a filter that matches all elements, so the elements represented by the collection of an HTMLAllCollection<sup>p110</sup> object consist of all the descendant elements of the root Document<sup>p128</sup>.

Objects that implement the HTMLAllCollection<sup>p110</sup> interface are legacy platform objects with an additional [[Call]] internal method described in the section below<sup>p111</sup>. They also have an [[ISHTMLDDA]] internal slot.

Objects that implement the HTMLAllCollection<sup>p110</sup> interface have several unusual behaviors, due of the fact that they have an [[ISHTMLDDA]] internal slot:

- The <u>ToBoolean</u> abstract operation in JavaScript returns false when given objects implementing the <u>HTMLAllCollection<sup>p110</sup></u> interface.
- The <u>IsLooselyEqual</u> abstract operation, when given objects implementing the <u>HTMLAllCollection<sup>p110</sup></u> interface, returns true when compared to the undefined and null values. (Comparisons using the <u>IsStrictlyEqual</u> abstract operation, and IsLooselyEqual comparisons to other values such as strings or objects, are unaffected.)
- The typeof operator in JavaScript returns the string "undefined" when applied to objects implementing the
   <u>HTMLAllCollection<sup>p110</sup></u> interface.

These special behaviors are motivated by a desire for compatibility with two classes of legacy content: one that uses the presence of document.all<sup>p1423</sup> as a way to detect legacy user agents, and one that only supports those legacy user agents and uses the document.all<sup>p1423</sup> object without testing for its presence first. [JAVASCRIPT]<sup>p1459</sup>

[Exposed=Window, LegacyUnenumerableNamedProperties] interface HTMLAllCollection { readonly attribute unsigned long length; getter Element (unsigned long index); getter (HTMLCollection or Element)? namedItem(DOMString name); (HTMLCollection or Element)? item(optional DOMString nameOrIndex); // Note: HTMLAllCollection objects have a custom [[Callll internal method and

// Note: HTMLAllCollection objects have a custom [[Call]] internal method and an [[IsHTMLDDA]]
internal slot.
};

The object's supported property indices are as defined for HTMLCollection objects.

The <u>supported property names</u> consist of the non-empty values of all the  $id^{p152}$  attributes of all the elements <u>represented by the</u> <u>collection</u>, and the non-empty values of all the name attributes of all the <u>"all"-named elements<sup>p110</sup></u> represented by the <u>collection</u>, in tree <u>order</u>, ignoring later duplicates, with the  $id^{p152}$  of an element preceding its name if it contributes both, they differ from each other, and neither is the duplicate of an earlier entry.

The length getter steps are to return the number of nodes represented by the collection.

The indexed property getter must return the result of getting the "all"-indexed element<sup>p110</sup> from this given the passed index.

The namedItem(name) method steps are to return the result of getting the "all"-named element(s)<sup>p110</sup> from this given name.

The **item(**nameOrIndex) method steps are:

- 1. If nameOrIndex was not provided, return null.
- 2. Return the result of getting the "all"-indexed or named element(s)<sup>p111</sup> from this, given nameOrIndex.

The following elements are "all"-named elements:  $a^{p254}$ ,  $button^{p561}$ ,  $embed^{p396}$ ,  $form^{p510}$ ,  $frame^{p1413}$ ,  $frameset^{p1413}$ ,  $iframe^{p387}$ ,  $img^{p343}$ ,  $input^{p517}$ ,  $map^{p466}$ ,  $meta^{p186}$ ,  $object^{p398}$ ,  $select^{p564}$ , and  $textarea^{p575}$ 

To **get the "all"-indexed element** from an <u>HTMLAllCollection<sup>p110</sup></u> *collection* given an index *index*, return the *index*<sup>th</sup> element in *collection*, or null if there is no such *index*<sup>th</sup> element.

To get the "all"-named element(s) from an <u>HTMLAllCollection plue</u> collection given a name name, perform the following steps:

- 1. If *name* is the empty string, return null.
- Let subCollection be an HTMLCollection object rooted at the same Document<sup>p128</sup> as collection, whose filter matches only elements that are either:
  - <u>"all"-named elements<sup>p110</sup></u> with a name attribute equal to *name*, or,

- elements with an **D** equal to *name*.
- 3. If there is exactly one element in *subCollection*, then return that element.
- 4. Otherwise, if *subCollection* is empty, return null.
- 5. Otherwise, return *subCollection*.

To get the "all"-indexed or named element(s) from an HTMLAllCollection<sup>p110</sup> collection given nameOrIndex:

- If nameOrIndex, <u>converted</u> to a JavaScript String value, is an <u>array index property name</u>, return the result of <u>getting the "all"-indexed element<sup>p110</sup></u> from *collection* given the number represented by *nameOrIndex*.
- 2. Return the result of <u>getting the "all"-named element(s)</u> from *collection* given *nameOrIndex*.

# 2.6.3.1.1 [[Call]] ( thisArgument, argumentsList ) $\S^{p11}$

- 1. If argumentsList's size is zero, or if argumentsList[0] is undefined, return null.
- 2. Let nameOrIndex be the result of converting argumentsList[0] to a DOMString.
- Let result be the result of <u>getting the "all"-indexed or named element(s)<sup>p111</sup></u> from this <u>HTMLAllCollection<sup>p110</sup></u> given nameOrIndex.
- 4. Return the result of converting result to an ECMAScript value.

#### Note

The thisArgument is ignored, and thus code such as Function.prototype.call.call(document.all, null, "x") will still search for elements. (document.all.call does not exist, since document.all does not inherit from Function.prototype.)

# 2.6.3.2 The <u>HTMLFormControlsCollection</u><sup>p111</sup> interface §<sup>p11</sup>

The <u>HTMLFormControlsCollection<sup>p111</sup></u> interface is used for <u>collections</u> of <u>listed elements<sup>p510</sup></u> in <u>form<sup>p510</sup></u> elements.

```
[IDL [Exposed=Window]
interface HTMLFormControlsCollection : HTMLCollection {
    // inherits length and item()
    getter (RadioNodeList or Element)? namedItem(DOMString name); // shadows inherited namedItem()
  };
  [Exposed=Window]
interface RadioNodeList : NodeList {
    attribute DOMString value;
  };
```

## For web developers (non-normative)

## collection.<u>length</u>

Returns the number of elements in *collection*.

#### element = collection.item(index)

#### element = collection[index]

Returns the item at index in collection. The items are sorted in tree order.

## element = collection.namedItem<sup>p112</sup>(name)

```
radioNodeList = collection.namedItem<sup>p112</sup>(name)
```

```
element = collection[name]
```

```
radioNodeList = collection[name]
```

Returns the item with ID or <u>name<sup>p595</sup></u> name from collection.

If there are multiple matching items, then a <u>RadioNodeList<sup>p111</sup></u> object containing all those elements is returned.

# *radioNodeList*.<u>value<sup>p112</sup></u>

Returns the value of the first checked radio button represented by *radioNodeList*.

# radioNodeList.value<sup>p112</sup> = value

Checks the first first radio button represented by *radioNodeList* that has value *value*.

The object's <u>supported property indices</u> are as defined for <u>HTMLCollection</u> objects.

The supported property names consist of the non-empty values of all the  $id^{p152}$  and  $name^{p595}$  attributes of all the elements represented by the collection, in tree order, ignoring later duplicates, with the  $id^{p152}$  of an element preceding its <u>name^{p595}</u> if it contributes both, they differ from each other, and neither is the duplicate of an earlier entry.

The **namedItem(***name***)** method must act according to the following algorithm:

- 1. If *name* is the empty string, return null and stop the algorithm.
- If, at the time the method is called, there is exactly one node in the collection that has either an id<sup>p152</sup> attribute or a name<sup>p595</sup> attribute equal to name, then return that node and stop the algorithm.
- Otherwise, if there are no nodes in the collection that have either an id<sup>p152</sup> attribute or a name<sup>p595</sup> attribute equal to name, then return null and stop the algorithm.
- 4. Otherwise, create a new <u>RadioNodeList<sup>p111</sup></u> object representing a live<sup>p46</sup> view of the <u>HTMLFormControlsCollection<sup>p111</sup></u> object, further filtered so that the only nodes in the <u>RadioNodeList<sup>p111</sup></u> object are those that have either an id<sup>p152</sup> attribute or a <u>name<sup>p595</sup></u> attribute equal to *name*. The nodes in the <u>RadioNodeList<sup>p111</sup></u> object must be sorted in tree order.
- 5. Return that <u>RadioNodeList<sup>p111</sup></u> object.

Members of the <u>RadioNodeList<sup>p111</sup></u> interface inherited from the <u>NodeList</u> interface must behave as they would on a <u>NodeList</u> object.

The **value** IDL attribute on the **RadioNodeList**<sup>p111</sup> object, on getting, must return the value returned by running the following steps:

- Let *element* be the first element in tree order represented by the <u>RadioNodeList<sup>p111</sup></u> object that is an <u>input<sup>p517</sup></u> element whose <u>type<sup>p519</sup></u> attribute is in the <u>Radio Button<sup>p539</sup></u> state and whose <u>checkedness<sup>p593</sup></u> is true. Otherwise, let it be null.
- 2. If *element* is null, return the empty string.
- 3. If *element* is an element with no <u>value<sup>p521</sup></u> attribute, return the string "on".
- 4. Otherwise, return the value of *element*'s <u>value</u><sup>p521</sup> attribute.

On setting, the <u>value<sup>p112</sup></u> IDL attribute must run the following steps:

 If the new value is the string "on": let *element* be the first element in tree order represented by the <u>RadioNodeList<sup>p111</sup></u> object that is an <u>input<sup>p517</sup></u> element whose <u>type<sup>p519</sup></u> attribute is in the <u>Radio Button<sup>p539</sup></u> state and whose <u>value<sup>p521</sup></u> content attribute is either absent, or present and equal to the new value, if any. If no such element exists, then instead let *element* be null.

Otherwise: let *element* be the first element in tree order represented by the RadioNodeList<sup>p111</sup> object that is an <u>input<sup>p517</sup></u> element whose <u>type<sup>p519</sup></u> attribute is in the <u>Radio Button<sup>p539</sup></u> state and whose <u>value<sup>p521</sup></u> content attribute is present and equal to the new value, if any. If no such element exists, then instead let *element* be null.

2. If *element* is not null, then set its <u>checkedness<sup>p593</sup></u> to true.

# 2.6.3.3 The <u>HTMLOptionsCollection<sup>p113</sup></u> interface §<sup>p11</sup>

The <u>HTMLOptionsCollection<sup>p113</sup></u> interface is used for <u>collections</u> of <u>option<sup>p572</sup></u> elements. It is always rooted on a <u>select<sup>p564</sup></u> element and has attributes and methods that manipulate that element's descendants.





# interface HTMLOptionsCollection : HTMLCollection { // inherits item(), namedItem() [CEReactions] attribute unsigned long length; // shadows inherited length [CEReactions] setter undefined (unsigned long index, HTMLOptionElement? option); [CEReactions] undefined add((HTMLOptionElement or HTMLOptGroupElement) element, optional (HTMLElement or long)? before = null); [CEReactions] undefined remove(long index); attribute long selectedIndex; };

## For web developers (non-normative)

# collection.length<sup>p113</sup>

Returns the number of elements in collection.

# $collection.length^{p113} = value$

When set to a smaller number than the existing length, truncates the number of option<sup>p572</sup> elements in the container corresponding to *collection*.

When set to a greater number than the existing length, if that number is less than or equal to 100000, adds new blank option<sup>p572</sup> elements to the container corresponding to *collection*.

## element = collection.item(index)

## element = collection[index]

Returns the item at index index in collection. The items are sorted in tree order.

## collection[index] = element

When *index* is a greater number than the number of items in *collection*, adds new blank option<sup>p572</sup> elements in the corresponding container.

When set to null, removes the item at index index from collection.

When set to an option<sup>p572</sup> element, adds or replaces it at index index in collection.

## element = collection.namedItem(name)

## element = collection[name]

Returns the item with ID or <u>name  $p^{1407}$ </u> name from collection.

If there are multiple matching items, then the first is returned.

# collection.add<sup>p114</sup>(element[, before])

Inserts *element* before the node given by *before*.

The *before* argument can be a number, in which case *element* is inserted before the item with that number, or an element from *collection*, in which case *element* is inserted before that element.

If before is omitted, null, or a number out of range, then element will be added at the end of the list.

Throws a "HierarchyRequestError" DOMException if element is an ancestor of the element into which it is to be inserted.

# collection.remove<sup>p114</sup>(index)

Removes the item with index *index* from *collection*.

## collection.selectedIndex<sup>p114</sup>

Returns the index of the first selected item, if any, or -1 if there is no selected item.

## collection.selectedIndex<sup>p114</sup> = index

Changes the selection to the option<sup>p572</sup> element at index in *collection*.

The object's supported property indices are as defined for HTMLCollection objects.

The length getter steps are to return the number of nodes represented by the collection.

The <u>length<sup>p113</sup></u> setter steps are:

- 1. Let *current* be the number of nodes represented by the collection.
- 2. If the given value is greater than *current*, then:

- 1. If the given value is greater than 100,000, then return.
- 2. Let *n* be value current.
- Append n new option<sup>p572</sup> elements with no attributes and no child nodes to the select<sup>p564</sup> element on which this is rooted. Mutation events must be fired as if a <u>DocumentFragment</u> containing the new option<sup>p572</sup> elements had been inserted.
- 3. If the given value is less than *current*, then:
  - 1. Let *n* be *current value*.
  - 2. Remove the last *n* nodes in the collection from their parent nodes.

Setting length<sup>p113</sup> never removes or adds any optgroup<sup>p571</sup> elements, and never adds new children to existing optgroup<sup>p571</sup> elements (though it can remove children from them).

The supported property names consist of the non-empty values of all the  $id^{p152}$  and  $name^{p1407}$  attributes of all the elements represented by the collection, in tree order, ignoring later duplicates, with the  $id^{p152}$  of an element preceding its  $name^{p1407}$  if it contributes both, they differ from each other, and neither is the duplicate of an earlier entry.

When the user agent is to <u>set the value of a new indexed property</u> or <u>set the value of an existing indexed property</u> for a given property index *index* to a new value *value*, it must run the following algorithm:

- 1. If *value* is null, invoke the steps for the <u>remove<sup>p114</sup></u> method with *index* as the argument, and return.
- 2. Let *length* be the number of nodes represented by the collection.
- 3. Let *n* be *index* minus *length*.
- 4. If *n* is greater than zero, then <u>append</u> a <u>DocumentFragment</u> consisting of *n*-1 new <u>option<sup>p572</sup></u> elements with no attributes and no child nodes to the <u>select<sup>p564</sup></u> element on which the <u>HTMLOptionsCollection<sup>p113</sup></u> is rooted.
- 5. If *n* is greater than or equal to zero, append value to the select  $p^{564}$  element. Otherwise, replace the *index*th element in the collection by value.

The add(element, before) method must act according to the following algorithm:

- If *element* is an ancestor of the <u>select<sup>p564</sup></u> element on which the <u>HTMLOptionsCollection<sup>p113</sup></u> is rooted, then throw a <u>"HierarchyRequestError" DOMException</u>.
- If before is an element, but that element isn't a descendant of the <u>select<sup>p564</sup></u> element on which the <u>HTMLOptionsCollection<sup>p113</sup></u> is rooted, then throw a <u>"NotFoundError" DOMException</u>.
- 3. If *element* and *before* are the same element, then return.
- 4. If *before* is a node, then let *reference* be that node. Otherwise, if *before* is an integer, and there is a *before*th node in the collection, let *reference* be that node. Otherwise, let *reference* be null.
- If reference is not null, let parent be the parent node of reference. Otherwise, let parent be the select<sup>p564</sup> element on which the <u>HTMLOptionsCollection<sup>p113</sup></u> is rooted.
- 6. <u>Pre-insert</u> *element* into *parent* node before *reference*.

The **remove(index)** method must act according to the following algorithm:

- 1. If the number of nodes represented by the collection is zero, return.
- 2. If *index* is not a number greater than or equal to 0 and less than the number of nodes represented by the collection, return.
- 3. Let *element* be the *index*th element in the collection.
- 4. Remove *element* from its parent node.

The **selectedIndex** IDL attribute must act like the identically named attribute on the <u>select<sup>p564</sup></u> element on which the <u>HTMLOptionsCollection<sup>p113</sup></u> is rooted

# 2.6.4 The DOMStringList<sup>p115</sup> interface §<sup>p11</sup>

The DOMStringList<sup>p115</sup> interface is a non-fashionable retro way of representing a list of strings.

```
[Exposed=(Window,Worker)]
interface DOMStringList {
    readonly attribute unsigned long length;
    getter DOMString? item(unsigned long index);
    boolean contains(DOMString string);
};
```

## <sup>▲</sup>Warning!

New APIs must use sequence<DOMString> or equivalent rather than DOMStringList<sup>p115</sup>.

## For web developers (non-normative)

# strings.length<sup>p115</sup>

Returns the number of strings in strings.

# strings[index]

## strings.item<sup>p115</sup>(index)

Returns the string with index index from strings.

# strings.contains<sup>p115</sup>(string)

Returns true if *strings* contains *string*, and false otherwise.

Each <u>DOMStringList<sup>p115</sup></u> object has an associated <u>list</u>.

The <u>DOMStringList<sup>p115</sup></u> interface <u>supports indexed properties</u>. The <u>supported property indices</u> are the <u>indices</u> of <u>this</u>'s associated list.

The **length** getter steps are to return this's associated list's size.

The **item**(*index*) method steps are to return the *index*th item in this's associated list, or null if *index* plus one is greater than this's associated list's size.

The contains (string) method steps are to return true if this's associated list contains string, and false otherwise.

# 2.7 Safe passing of structured data Spil

To support passing JavaScript objects, including <u>platform objects</u>, across <u>realm</u> boundaries, this specification defines the following infrastructure for serializing and deserializing objects, including in some cases transferring the underlying data instead of copying it. Collectively this serialization/deserialization process is known as "structured cloning", although most APIs perform separate serialization and deserialization steps. (With the notable exception being the <u>structuredClone()</u><sup>p127</sup> method.)

This section uses the terminology and typographic conventions from the JavaScript specification. [JAVASCRIPT]<sup>p1459</sup>

# 2.7.1 Serializable objects §p11

Serializable objects<sup>p115</sup> support being serialized, and later deserialized, in a way that is independent of any given <u>realm</u>. This allows them to be stored on disk and later restored, or cloned across <u>agent</u> and even <u>agent cluster</u> boundaries.

Not all objects are <u>serializable objects<sup>p115</sup></u>, and not all aspects of objects that are <u>serializable objects<sup>p115</sup></u> are necessarily preserved when they are serialized.

<u>Platform objects</u> can be <u>serializable objects</u><sup>p115</sup> if their <u>primary interface</u> is decorated with the [Serializable] IDL extended attribute. Such interfaces must also define the following algorithms:

#### / MDN

MDN

## serialization steps, taking a platform object value, a Record serialized, and a boolean forStorage

A set of steps that serializes the data in *value* into fields of *serialized*. The resulting data serialized into *serialized* must be independent of any <u>realm</u>.

These steps may throw an exception if serialization is not possible.

These steps may perform a <u>sub-serialization<sup>p120</sup></u> to serialize nested data structures. They should not call <u>StructuredSerialize<sup>p121</sup></u> directly, as doing so will omit the important *memory* argument.

The introduction of these steps should omit mention of the *forStorage* argument if it is not relevant to the algorithm.

## deserialization steps, taking a Record serialized, a platform object value, and a realm targetRealm

A set of steps that deserializes the data in *serialized*, using it to set up *value* as appropriate. *value* will be a newly-created instance of the <u>platform object</u> type in question, with none of its internal data set up; setting that up is the job of these steps.

These steps may throw an exception if deserialization is not possible.

These steps may perform a <u>sub-deserialization<sup>p124</sup></u> to deserialize nested data structures. They should not call <u>StructuredDeserialize<sup>p121</sup></u> directly, as doing so will omit the important *targetRealm* and *memory* arguments.

It is up to the definition of individual platform objects to determine what data is serialized and deserialized by these steps. Typically the steps are very symmetric.

The [Serializable]<sup>p115</sup> extended attribute must take no arguments, and must only appear on an interface. It must not appear more than once on an interface.

For a given <u>platform object</u>, only the object's <u>primary interface</u> is considered during the (de)serialization process. Thus, if inheritance is involved in defining the interface, each <u>[Serializable]<sup>p115</sup></u>-annotated interface in the inheritance chain needs to define standalone <u>serialization steps<sup>p116</sup></u> and <u>deserialization steps<sup>p116</sup></u>, including taking into account any important data that might come from inherited interfaces.

## Example

Let's say we were defining a platform object Person, which had associated with it two pieces of associated data:

- a name value, which is a string; and
- a best friend value, which is either another Person instance or null.

We could then define Person instances to be <u>serializable objects<sup>p115</sup></u> by annotating the Person interface with the [Serializable]<sup>p115</sup> extended attribute, and defining the following accompanying algorithms:

## serialization steps<sup>p116</sup>

- 1. Set *serialized*.[[Name]] to *value*'s associated name value.
- 2. Let *serializedBestFriend* be the <u>sub-serialization pl20</u> of *value*'s associated best friend value.
- 3. Set serialized.[[BestFriend]] to serializedBestFriend.

## deserialization steps<sup>p116</sup>

- 1. Set value's associated name value to serialized.[[Name]].
- 2. Let *deserializedBestFriend* be the <u>sub-deserialization<sup>p124</sup></u> of *serialized*.[[BestFriend]].
- 3. Set value's associated best friend value to deserializedBestFriend.

Objects defined in the JavaScript specification are handled by the <u>StructuredSerialize<sup>p121</sup></u> abstract operation directly.

# Note

*Originally, this specification defined the concept of "cloneable objects", which could be cloned from one <u>realm</u> to another. However, to better specify the behavior of certain more complex situations, the model was updated to make the serialization and deserialization explicit.* 

# 2.7.2 Transferable objects §p11

<u>Transferable objects<sup>p117</sup></u> support being transferred across <u>agents</u>. Transferring is effectively recreating the object while sharing a reference to the underlying data and then detaching the object being transferred. This is useful to transfer ownership of expensive resources. Not all objects are <u>transferable objects<sup>p117</sup></u> and not all aspects of objects that are <u>transferable objects<sup>p117</sup></u> are necessarily preserved when transferred.

# Note

Transferring is an irreversible and non-idempotent operation. Once an object has been transferred, it cannot be transferred, or indeed used, again.

<u>Platform objects</u> can be <u>transferable objects</u><sup>p117</sup> if their <u>primary interface</u> is decorated with the **[Transferable]** IDL <u>extended attribute</u>. Such interfaces must also define the following algorithms:

## transfer steps, taking a platform object value and a Record dataHolder

A set of steps that transfers the data in *value* into fields of *dataHolder*. The resulting data held in *dataHolder* must be independent of any <u>realm</u>.

These steps may throw an exception if transferral is not possible.

## transfer-receiving steps, taking a Record dataHolder and a platform object value

A set of steps that receives the data in *dataHolder*, using it to set up *value* as appropriate. *value* will be a newly-created instance of the <u>platform object</u> type in question, with none of its internal data set up; setting that up is the job of these steps.

These steps may throw an exception if it is not possible to receive the transfer.

It is up to the definition of individual platform objects to determine what data is transferred by these steps. Typically the steps are very symmetric.

The <u>[Transferable]<sup>p117</sup></u> extended attribute must take no arguments, and must only appear on an interface. It must not appear more than once on an interface.

For a given <u>platform object</u>, only the object's <u>primary interface</u> is considered during the transferring process. Thus, if inheritance is involved in defining the interface, each <u>[Transferable]<sup>p117</sup></u>-annotated interface in the inheritance chain needs to define standalone transfer steps<sup>p117</sup> and transfer-receiving steps<sup>p117</sup>, including taking into account any important data that might come from inherited interfaces.

<u>Platform objects</u> that are <u>transferable objects<sup>p117</sup></u> have a **[[Detached]]** internal slot. This is used to ensure that once a platform object has been transferred, it cannot be transferred again.

Objects defined in the JavaScript specification are handled by the <u>StructuredSerializeWithTransfer<sup>p124</sup></u> abstract operation directly.

# 2.7.3 StructuredSerializeInternal ( value, forStorage [ , memory ] ) §P11

The <u>StructuredSerializeInternal<sup>p117</sup></u> abstract operation takes as input a JavaScript value *value* and serializes it to a <u>realm</u>-independent form, represented here as a <u>Record</u>. This serialized form has all the information necessary to later deserialize into a new JavaScript value in a different realm.

This process can throw an exception, for example when trying to serialize un-serializable objects.

1. If *memory* was not supplied, let *memory* be an empty map.



The purpose of the memory map is to avoid serializing objects twice. This ends up preserving cycles and the identity of duplicate objects in graphs.

- 2. If memory[value] exists, then return memory[value].
- 3. Let deep be false.
- 4. If Type(value) is Undefined, Null, Boolean, Number, BigInt, or String, then return { [[Type]]: "primitive", [[Value]]: value }.

- 5. If Type(value) is Symbol, then throw a <u>"DataCloneError" DOMException</u>.
- 6. Let *serialized* be an uninitialized value.
- If value has a [[BooleanData]] internal slot, then set serialized to { [[Type]]: "Boolean", [[BooleanData]]: value.[[BooleanData]] }.
- 8. Otherwise, if *value* has a [[NumberData]] internal slot, then set *serialized* to { [[Type]]: "Number", [[NumberData]]: *value*.[[NumberData]] }.
- 9. Otherwise, if *value* has a [[BigIntData]] internal slot, then set *serialized* to { [[Type]]: "BigInt", [[BigIntData]]: *value*.[[BigIntData]] }.
- 10. Otherwise, if *value* has a [[StringData]] internal slot, then set *serialized* to { [[Type]]: "String", [[StringData]]: *value*.[[StringData]] }.
- 11. Otherwise, if *value* has a [[DateValue]] internal slot, then set *serialized* to { [[Type]]: "Date", [[DateValue]]: *value*.[[DateValue]] }.
- 12. Otherwise, if *value* has a [[RegExpMatcher]] internal slot, then set *serialized* to { [[Type]]: "RegExp", [[RegExpMatcher]]: value.[[RegExpMatcher]]; value.[[OriginalSource]]: value.[[OriginalFlags]]: value.[[OriginalFlags]] }.
- 13. Otherwise, if *value* has an [[ArrayBufferData]] internal slot, then:
  - 1. If <u>IsSharedArrayBuffer</u>(value) is true, then:
    - If the <u>current settings object<sup>p1070</sup></u>'s <u>cross-origin isolated capability<sup>p1064</sup></u> is false, then throw a <u>"DataCloneError" DOMException</u>.

This check is only needed when serializing (and not when deserializing) as the <u>cross-origin isolated</u> <u>capability<sup>p1064</sup></u> cannot change over time and a <u>SharedArrayBuffer</u> cannot leave an <u>agent cluster</u>.

- 2. If *forStorage* is true, then throw a <u>"DataCloneError" DOMException</u>.
- If value has an [[ArrayBufferMaxByteLength]] internal slot, then set serialized to { [[Type]]:
   "GrowableSharedArrayBuffer", [[ArrayBufferData]]: value.[[ArrayBufferData]],
   [[ArrayBufferByteLengthData]]: value.[[ArrayBufferByteLengthData]], [[ArrayBufferMaxByteLength]]:
   value.[[ArrayBufferMaxByteLength]], [[AgentCluster]]: the surrounding agent's agent cluster }.
- Otherwise, set *serialized* to { [[Type]]: "SharedArrayBuffer", [[ArrayBufferData]]: value.[[ArrayBufferData]], [[ArrayBufferByteLength]]: value.[[ArrayBufferByteLength]], [[AgentCluster]]: the <u>surrounding agent's agent cluster</u> }.

# 2. Otherwise:

- 1. If <u>IsDetachedBuffer</u>(*value*) is true, then throw a <u>"DataCloneError" DOMException</u>.
- 2. Let *size* be *value*.[[ArrayBufferByteLength]].
- 3. Let *dataCopy* be ? <u>CreateByteDataBlock(size)</u>.

# Note

This can throw a **RangeError** exception upon allocation failure.

- 4. Perform CopyDataBlockBytes(dataCopy, 0, value.[[ArrayBufferData]], 0, size).
- If value has an [[ArrayBufferMaxByteLength]] internal slot, then set *serialized* to { [[Type]]: "ResizableArrayBuffer", [[ArrayBufferData]]: *dataCopy*, [[ArrayBufferByteLength]]: *size*, [[ArrayBufferMaxByteLength]]: *value*.[[ArrayBufferMaxByteLength]] }.
- Otherwise, set *serialized* to { [[Type]]: "ArrayBuffer", [[ArrayBufferData]]: dataCopy, [[ArrayBufferByteLength]]: size }.
- 14. Otherwise, if *value* has a [[ViewedArrayBuffer]] internal slot, then:
  - 1. If <u>IsArrayBufferViewOutOfBounds</u>(*value*) is true, then throw a <u>"DataCloneError"</u> <u>DOMException</u>.
  - 2. Let *buffer* be the value of *value*'s [[ViewedArrayBuffer]] internal slot.

- 3. Let bufferSerialized be ? <u>StructuredSerializeInternal<sup>p117</sup></u>(buffer, forStorage, memory).
- 4. <u>Assert</u>: *bufferSerialized*.[[Type]] is "ArrayBuffer", "ResizableArrayBuffer", "SharedArrayBuffer", or "GrowableSharedArrayBuffer".
- If value has a [[DataView]] internal slot, then set serialized to { [[Type]]: "ArrayBufferView", [[Constructor]]: "DataView", [[ArrayBufferSerialized]]: bufferSerialized, [[ByteLength]]: value.[[ByteLength]], [[ByteOffset]]: value.[[ByteOffset]] }.
- 6. Otherwise:
  - 1. Assert: value has a [[TypedArrayName]] internal slot.
  - Set serialized to { [[Type]]: "ArrayBufferView", [[Constructor]]: value.[[TypedArrayName]], [[ArrayBufferSerialized]]: bufferSerialized, [[ByteLength]]: value.[[ByteLength]], [[ByteOffset]]: value.[[ByteOffset]], [[ArrayLength]]: value.[[ArrayLength]] }.
- 15. Otherwise, if *value* has [[MapData]] internal slot, then:
  - 1. Set *serialized* to { [[Type]]: "Map", [[MapData]]: a new empty List }.
  - 2. Set deep to true.
- 16. Otherwise, if *value* has [[SetData]] internal slot, then:
  - 1. Set *serialized* to { [[Type]]: "Set", [[SetData]]: a new empty List }.
  - 2. Set *deep* to true.
- 17. Otherwise, if value has an [[ErrorData]] internal slot and value is not a platform object, then:
  - 1. Let name be ? Get(value, "name").
  - If name is not one of "Error", "EvalError", "RangeError", "ReferenceError", "SyntaxError", "TypeError", or "URIError", then set name to "Error".
  - 3. Let valueMessageDesc be ? value.[[GetOwnProperty]]("message").
  - Let message be undefined if <u>IsDataDescriptor(valueMessageDesc)</u> is false, and ? <u>ToString(valueMessageDesc.[[Value]]</u>) otherwise.
  - 5. Set serialized to { [[Type]]: "Error", [[Name]]: name, [[Message]]: message }.
  - 6. User agents should attach a serialized representation of any interesting accompanying data which are not yet specified, notably the stack property, to *serialized*.

See the Error Stacks proposal for in-progress work on specifying this data. [JSERRORSTACKS]<sup>p1459</sup>

- 18. Otherwise, if *value* is an Array exotic object, then:
  - 1. Let valueLenDescriptor be ? OrdinaryGetOwnProperty(value, "length").
  - 2. Let valueLen be valueLenDescriptor.[[Value]].
  - 3. Set serialized to { [[Type]]: "Array", [[Length]]: valueLen, [[Properties]]: a new empty List }.
  - 4. Set *deep* to true.
- 19. Otherwise, if *value* is a <u>platform object</u> that is a <u>serializable object<sup>p115</sup></u>:
  - 1. If *value* has a [[Detached]]<sup>p117</sup> internal slot whose value is true, then throw a <u>"DataCloneError" DOMException</u>.
  - 2. Let *typeString* be the identifier of the <u>primary interface</u> of *value*.
  - 3. Set serialized to { [[Type]]: typeString }.
  - 4. Set deep to true.
- 20. Otherwise, if value is a platform object, then throw a "DataCloneError" DOMException.
- 21. Otherwise, if IsCallable(value) is true, then throw a "DataCloneError" DOMException.

Note

22. Otherwise, if *value* has any internal slot other than [[Prototype]] or [[Extensible]], then throw a <u>"DataCloneError"</u> <u>DOMException</u>.

## Example

For instance, a [[PromiseState]] or [[WeakMapData]] internal slot.

 Otherwise, if value is an exotic object and value is not the <u>%Object.prototype%</u> intrinsic object associated with any <u>realm</u>, then throw a <u>"DataCloneError" DOMException</u>.

## Example

For instance, a proxy object.

- 24. Otherwise:
  - 1. Set *serialized* to { [[Type]]: "Object", [[Properties]]: a new empty List }.
  - 2. Set deep to true.

# Note

<u>%Object.prototype%</u> will end up being handled via this step and subsequent steps. The end result is that its exoticness is ignored, and after deserialization the result will be an empty object (not an <u>immutable prototype exotic object</u>).

- 25. <u>Set</u> memory[value] to serialized.
- 26. If deep is true, then:
  - 1. If value has a [[MapData]] internal slot, then:
    - 1. Let *copiedList* be a new empty List.
    - 2. For each Record { [[Key]], [[Value]] } entry of value.[[MapData]]:
      - 1. Let *copiedEntry* be a new Record { [[Key]]: *entry*.[[Key]], [[Value]]: *entry*.[[Value]] }.
      - 2. If copiedEntry.[[Key]] is not the special value empty, append copiedEntry to copiedList.
    - 3. For each Record { [[Key]], [[Value]] } entry of copiedList:
      - 1. Let *serializedKey* be ? <u>StructuredSerializeInternal<sup>p117</sup></u>(*entry*.[[Key]], *forStorage*, *memory*).
      - 2. Let serializedValue be ? StructuredSerializeInternal<sup>p117</sup>(entry.[[Value]], forStorage, memory).
      - 3. Append { [[Key]]: serializedKey, [[Value]]: serializedValue } to serialized.[[MapData]].
  - 2. Otherwise, if value has a [[SetData]] internal slot, then:
    - 1. Let *copiedList* be a new empty List.
    - 2. For each entry of value.[[SetData]]:
      - 1. If entry is not the special value empty, append entry to copiedList.
    - 3. For each entry of copiedList:
      - 1. Let *serializedEntry* be ? <u>StructuredSerializeInternal<sup>p117</sup></u>(*entry*, *forStorage*, *memory*).
      - 2. Append serializedEntry to serialized.[[SetData]].
  - 3. Otherwise, if *value* is a <u>platform object</u> that is a <u>serializable object</u><sup>p115</sup>, then perform the <u>serialization steps</u><sup>p116</sup> for *value*'s <u>primary interface</u>, given *value*, *serialized*, and *forStorage*.

The <u>serialization steps<sup>p116</sup></u> may need to perform a **sub-serialization**. This is an operation which takes as input a value *subValue*, and returns <u>StructuredSerializeInternal<sup>p117</sup></u>(*subValue*, *forStorage*, *memory*). (In other words, a <u>sub-serialization<sup>p120</sup></u> is a specialization of <u>StructuredSerializeInternal<sup>p117</sup></u> to be consistent within this invocation.)

- 4. Otherwise, for each key in ! EnumerableOwnProperties(value, key):
  - 1. If ! <u>HasOwnProperty</u>(*value*, *key*) is true, then:
    - 1. Let inputValue be ? value.[[Get]](key, value).

- 2. Let *outputValue* be ? <u>StructuredSerializeInternal<sup>p117</sup></u>(*inputValue*, *forStorage*, *memory*).
- 3. <u>Append</u> { [[Key]]: key, [[Value]]: outputValue } to serialized.[[Properties]].
- 27. Return serialized.

## Example

It's important to realize that the <u>Records</u> produced by <u>StructuredSerializeInternal<sup>p117</sup></u> might contain "pointers" to other records that create circular references. For example, when we pass the following JavaScript object into <u>StructuredSerializeInternal<sup>p117</sup></u>:

```
const o = {};
o.myself = o;
```

it produces the following result:

```
{
  [[Type]]: "Object",
  [[Properties]]: «
   {
      [[Key]]: "myself",
      [[Value]]: <a pointer to this whole structure>
    }
     »
}
```

# 2.7.4 StructuredSerialize (value) §p12

1. Return ? <u>StructuredSerializeInternal<sup>p117</sup></u>(*value*, false).

# 2.7.5 StructuredSerializeForStorage ( value ) $S^{p12}$

1. Return ? <u>StructuredSerializeInternal<sup>p117</sup></u>(*value*, true).

# 2.7.6 StructuredDeserialize ( serialized, targetRealm [ , memory ] ) §p12

The <u>StructuredDeserialize<sup>p121</sup></u> abstract operation takes as input a <u>Record serialized</u>, which was previously produced by <u>StructuredSerialize<sup>p121</sup></u> or <u>StructuredSerializeForStorage<sup>p121</sup></u>, and deserializes it into a new JavaScript value, created in *targetRealm*.

This process can throw an exception, for example when trying to allocate memory for the new objects (especially ArrayBuffer objects).

1. If memory was not supplied, let memory be an empty map.

## Note

The purpose of the memory map is to avoid deserializing objects twice. This ends up preserving cycles and the identity of duplicate objects in graphs.

- 2. If memory[serialized] exists, then return memory[serialized].
- 3. Let deep be false.
- 4. Let value be an uninitialized value.
- 5. If serialized.[[Type]] is "primitive", then set value to serialized.[[Value]].
- 6. Otherwise, if *serialized*.[[Type]] is "Boolean", then set *value* to a new Boolean object in *targetRealm* whose [[BooleanData]] internal slot value is *serialized*.[[BooleanData]].

- 7. Otherwise, if *serialized*.[[Type]] is "Number", then set *value* to a new Number object in *targetRealm* whose [[NumberData]] internal slot value is *serialized*.[[NumberData]].
- 8. Otherwise, if *serialized*.[[Type]] is "BigInt", then set *value* to a new BigInt object in *targetRealm* whose [[BigIntData]] internal slot value is *serialized*.[[BigIntData]].
- 9. Otherwise, if *serialized*.[[Type]] is "String", then set *value* to a new String object in *targetRealm* whose [[StringData]] internal slot value is *serialized*.[[StringData]].
- 10. Otherwise, if *serialized*.[[Type]] is "Date", then set *value* to a new Date object in *targetRealm* whose [[DateValue]] internal slot value is *serialized*.[[DateValue]].
- 11. Otherwise, if *serialized*.[[Type]] is "RegExp", then set *value* to a new RegExp object in *targetRealm* whose [[RegExpMatcher]] internal slot value is *serialized*.[[RegExpMatcher]], whose [[OriginalSource]] internal slot value is *serialized*.[[OriginalSource]], and whose [[OriginalFlags]] internal slot value is *serialized*.[[OriginalFlags]].
- 12. Otherwise, if *serialized*.[[Type]] is "SharedArrayBuffer", then:
  - 1. If *targetRealm*'s corresponding <u>agent cluster</u> is not *serialized*.[[AgentCluster]], then then throw a <u>"DataCloneError" DOMException</u>.
  - 2. Otherwise, set *value* to a new SharedArrayBuffer object in *targetRealm* whose [[ArrayBufferData]] internal slot value is *serialized*.[[ArrayBufferData]] and whose [[ArrayBufferByteLength]] internal slot value is *serialized*.[[ArrayBufferByteLength]].
- 13. Otherwise, if *serialized*.[[Type]] is "GrowableSharedArrayBuffer", then:
  - 1. If *targetRealm*'s corresponding <u>agent cluster</u> is not *serialized*.[[AgentCluster]], then then throw a <u>"DataCloneError" DOMException</u>.
  - Otherwise, set value to a new SharedArrayBuffer object in targetRealm whose [[ArrayBufferData]] internal slot value is serialized.[[ArrayBufferData]], whose [[ArrayBufferByteLengthData]] internal slot value is serialized.[[ArrayBufferByteLengthData]], and whose [[ArrayBufferMaxByteLength]] internal slot value is serialized.[[ArrayBufferMaxByteLength]].
- 14. Otherwise, if *serialized*.[[Type]] is "ArrayBuffer", then set *value* to a new ArrayBuffer object in *targetRealm* whose [[ArrayBufferData]] internal slot value is *serialized*.[[ArrayBufferData]], and whose [[ArrayBufferByteLength]] internal slot value is *serialized*.[[ArrayBufferByteLength]].

If this throws an exception, catch it, and then throw a "DataCloneError" DOMException.

# Note

This step might throw an exception if there is not enough memory available to create such an ArrayBuffer object.

15. Otherwise, if *serialized*.[[Type]] is "ResizableArrayBuffer", then set *value* to a new ArrayBuffer object in *targetRealm* whose [[ArrayBufferData]] internal slot value is *serialized*.[[ArrayBufferData]], whose [[ArrayBufferByteLength]] internal slot value is *serialized*.[[ArrayBufferByteLength]], and whose [[ArrayBufferMaxByteLength]] internal slot value is a *serialized*.[[ArrayBufferMaxByteLength]].

If this throws an exception, catch it, and then throw a "DataCloneError" DOMException.

# Note

This step might throw an exception if there is not enough memory available to create such an ArrayBuffer object.

- 16. Otherwise, if *serialized*.[[Type]] is "ArrayBufferView", then:
  - Let deserializedArrayBuffer be ? <u>StructuredDeserialize<sup>p121</sup></u>(serialized.[[ArrayBufferSerialized]], targetRealm, memory).
  - If serialized.[[Constructor]] is "DataView", then set value to a new DataView object in targetRealm whose [[ViewedArrayBuffer]] internal slot value is deserializedArrayBuffer, whose [[ByteLength]] internal slot value is serialized.[[ByteLength]], and whose [[ByteOffset]] internal slot value is serialized.[[ByteOffset]].
  - Otherwise, set value to a new typed array object in targetRealm, using the constructor given by serialized.[[Constructor]], whose [[ViewedArrayBuffer]] internal slot value is deserializedArrayBuffer, whose [[TypedArrayName]] internal slot value is serialized.[[Constructor]], whose [[ByteLength]] internal slot value is serialized.[[ByteLength]], whose [[ByteOffset]] internal slot value is serialized.[[ByteOffset]], and whose [[ArrayLength]] internal slot value is serialized.[[ArrayLength]].

- 17. Otherwise, if *serialized*.[[Type]] is "Map", then:
  - 1. Set value to a new Map object in targetRealm whose [[MapData]] internal slot value is a new empty List.
  - 2. Set *deep* to true.
- 18. Otherwise, if *serialized*.[[Type]] is "Set", then:
  - 1. Set value to a new Set object in targetRealm whose [[SetData]] internal slot value is a new empty List.
  - 2. Set deep to true.
- 19. Otherwise, if *serialized*.[[Type]] is "Array", then:
  - 1. Let *outputProto* be *targetRealm*.[[Intrinsics]].[[%Array.prototype%]].
  - 2. Set value to ! ArrayCreate(serialized.[[Length]], outputProto).
  - 3. Set deep to true.
- 20. Otherwise, if serialized.[[Type]] is "Object", then:
  - 1. Set *value* to a new Object in *targetRealm*.
  - 2. Set deep to true.
- 21. Otherwise, if *serialized*.[[Type]] is "Error", then:
  - 1. Let *prototype* be <u>%Error.prototype%</u>.
  - 2. If serialized.[[Name]] is "EvalError", then set prototype to %EvalError.prototype%<sup>p57</sup>.
  - 3. If serialized.[[Name]] is "RangeError", then set prototype to <u>%RangeError.prototype</u>%<sup>p57</sup>.
  - 4. If serialized.[[Name]] is "ReferenceError", then set prototype to <u>%ReferenceError.prototype</u>%<sup>p57</sup>.
  - 5. If serialized.[[Name]] is "SyntaxError", then set prototype to <u>%SyntaxError.prototype</u>%<sup>p57</sup>.
  - If serialized.[[Name]] is "TypeError", then set prototype to <u>%TypeError.prototype%<sup>p57</sup></u>.
  - 7. If serialized.[[Name]] is "URIError", then set prototype to <u>%URIError.prototype%</u><sup>p57</sup>.
  - 8. Let message be serialized.[[Message]].
  - 9. Set value to OrdinaryObjectCreate(prototype, « [[ErrorData]] »).
  - Let messageDesc be PropertyDescriptor{ [[Value]]: message, [[Writable]]: true, [[Enumerable]]: false, [[Configurable]]: true }.
  - 11. If message is not undefined, then perform ! OrdinaryDefineOwnProperty(value, "message", messageDesc).
  - 12. Any interesting accompanying data attached to serialized should be deserialized and attached to value.
- 22. Otherwise:
  - 1. Let interfaceName be serialized.[[Type]].
  - If the interface identified by interfaceName is not <u>exposed</u> in targetRealm, then throw a <u>"DataCloneError"</u> <u>DOMException</u>.
  - 3. Set value to a new instance of the interface identified by interfaceName, created in targetRealm.
  - 4. Set *deep* to true.
- 23. <u>Set memory[serialized]</u> to value.
- 24. If deep is true, then:
  - 1. If serialized.[[Type]] is "Map", then:
    - 1. For each Record { [[Key]], [[Value]] } entry of serialized.[[MapData]]:
      - 1. Let deserializedKey be ? <u>StructuredDeserialize<sup>p121</sup>(entry.[[Key]]</u>, targetRealm, memory).

- 2. Let deserializedValue be ? <u>StructuredDeserialize<sup>p121</sup>(entry.[[Value]]</u>, targetRealm, memory).
- 3. <u>Append</u> { [[Key]]: *deserializedKey*, [[Value]]: *deserializedValue* } to *value*.[[MapData]].
- 2. Otherwise, if *serialized*.[[Type]] is "Set", then:
  - 1. For each entry of serialized.[[SetData]]:
    - 1. Let *deserializedEntry* be ? <u>StructuredDeserialize<sup>p121</sup>(entry</u>, *targetRealm*, *memory*).
    - 2. <u>Append</u> *deserializedEntry* to *value*.[[SetData]].
- 3. Otherwise, if *serialized*.[[Type]] is "Array" or "Object", then:
  - 1. For each Record { [[Key]], [[Value]] } entry of serialized.[[Properties]]:
    - 1. Let deserializedValue be ? <u>StructuredDeserialize<sup>p121</sup>(entry.[[Value]]</u>, targetRealm, memory).
    - 2. Let result be ! CreateDataProperty(value, entry.[[Key]], deserializedValue).
    - 3. Assert: result is true.
- 4. Otherwise:
  - 1. Perform the appropriate <u>deserialization steps<sup>p116</sup></u> for the interface identified by *serialized*.[[Type]], given *serialized*, *value*, and *targetRealm*.

The <u>deserialization steps<sup>p116</sup></u> may need to perform a **sub-deserialization**. This is an operation which takes as input a previously-serialized <u>Record</u> *subSerialized*, and returns <u>StructuredDeserialize<sup>p121</sup></u>(*subSerialized*, *targetRealm*, *memory*). (In other words, a <u>sub-deserialization<sup>p124</sup></u> is a specialization of <u>StructuredDeserialize<sup>p121</sup></u> to be consistent within this invocation.)

25. Return value.

# 2.7.7 StructuredSerializeWithTransfer ( value, transferList ) $S^{p12}$

1. Let *memory* be an empty map.

# Note

In addition to how it is used normally by <u>StructuredSerializeInternal<sup>p117</sup></u>, in this algorithm memory is also used to ensure that <u>StructuredSerializeInternal<sup>p117</sup></u> ignores items in transferList, and let us do our own handling instead.

- 2. For each transferable of transferList:
  - If transferable has neither an [[ArrayBufferData]] internal slot nor a [[Detached]]<sup>p117</sup> internal slot, then throw a <u>"DataCloneError" DOMException</u>.
  - 2. If *transferable* has an [[ArrayBufferData]] internal slot and <u>IsSharedArrayBuffer(transferable</u>) is true, then throw a <u>"DataCloneError" DOMException</u>.
  - 3. If *memory*[*transferable*] <u>exists</u>, then throw a <u>"DataCloneError" DOMException</u>.
  - 4. <u>Set</u> memory[transferable] to { [[Type]]: an uninitialized value }.

# Note

transferable is not transferred yet as transferring has side effects and <u>StructuredSerializeInternal<sup>p117</sup></u> needs to be able to throw first.

- 3. Let *serialized* be ? <u>StructuredSerializeInternal<sup>p117</sup></u>(*value*, false, *memory*).
- 4. Let *transferDataHolders* be a new empty List.
- 5. For each transferable of transferList:
  - 1. If *transferable* has an [[ArrayBufferData]] internal slot and <u>IsDetachedBuffer</u>(*transferable*) is true, then throw a <u>"DataCloneError" DOMException</u>.

- If transferable has a [[Detached]]<sup>p117</sup> internal slot and transferable.[[Detached]]<sup>p117</sup> is true, then throw a "DataCloneError" DOMException.
- 3. Let dataHolder be memory[transferable].
- 4. If transferable has an [[ArrayBufferData]] internal slot, then:
  - 1. If *transferable* has an [[ArrayBufferMaxByteLength]] internal slot, then:
    - 1. Set dataHolder.[[Type]] to "ResizableArrayBuffer".
    - 2. Set *dataHolder*.[[ArrayBufferData]] to *transferable*.[[ArrayBufferData]].
    - 3. Set dataHolder.[[ArrayBufferByteLength]] to transferable.[[ArrayBufferByteLength]].
    - 4. Set dataHolder.[[ArrayBufferMaxByteLength]] to transferable.[[ArrayBufferMaxByteLength]].
  - 2. Otherwise:
    - 1. Set dataHolder.[[Type]] to "ArrayBuffer".
    - 2. Set dataHolder.[[ArrayBufferData]] to transferable.[[ArrayBufferData]].
    - 3. Set dataHolder.[[ArrayBufferByteLength]] to transferable.[[ArrayBufferByteLength]].
  - 3. Perform ? <u>DetachArrayBuffer(transferable)</u>.

*Specifications can use the [[ArrayBufferDetachKey]] internal slot to prevent* ArrayBuffers from *being detached. This is used in* WebAssembly JavaScript Interface, for example. [WASMJS]<sup>p1463</sup>

- 5. Otherwise:
  - 1. Assert: transferable is a platform object that is a transferable object<sup>p117</sup>.
  - 2. Let *interfaceName* be the identifier of the primary interface of *transferable*.
  - 3. Set dataHolder.[[Type]] to interfaceName.
  - Perform the appropriate <u>transfer steps<sup>p117</sup></u> for the interface identified by *interfaceName*, given *transferable* and *dataHolder*.
  - 5. Set *transferable*.[[Detached]]<sup>p117</sup> to true.
- 6. Append dataHolder to transferDataHolders.
- 6. Return { [[Serialized]]: serialized, [[TransferDataHolders]]: transferDataHolders }.

# 2.7.8 StructuredDeserializeWithTransfer ( serializeWithTransferResult, targetRealm ) §p12

1. Let *memory* be an empty map.

# Note

Analogous to <u>StructuredSerializeWithTransfer<sup>p124</sup></u>, in addition to how it is used normally by <u>StructuredDeserialize<sup>p121</sup></u>, in this algorithm memory is also used to ensure that <u>StructuredDeserialize<sup>p121</sup></u> ignores items in serializeWithTransferResult.[[TransferDataHolders]], and let us do our own handling instead.

- 2. Let *transferredValues* be a new empty List.
- 3. For each transferDataHolder of serializeWithTransferResult.[[TransferDataHolders]]:
  - 1. Let *value* be an uninitialized value.
  - If transferDataHolder.[[Type]] is "ArrayBuffer", then set value to a new ArrayBuffer object in targetRealm whose [[ArrayBufferData]] internal slot value is transferDataHolder.[[ArrayBufferData]], and whose [[ArrayBufferByteLength]] internal slot value is transferDataHolder.[[ArrayBufferByteLength]].

In cases where the original memory occupied by [[ArrayBufferData]] is accessible during the deserialization, this step is unlikely to throw an exception, as no new memory needs to be allocated: the memory occupied by [[ArrayBufferData]] is instead just getting transferred into the new ArrayBuffer. This could be true, for example, when both the source and target realms are in the same process.

 Otherwise, if transferDataHolder.[[Type]] is "ResizableArrayBuffer", then set value to a new ArrayBuffer object in targetRealm whose [[ArrayBufferData]] internal slot value is transferDataHolder.[[ArrayBufferData]], whose [[ArrayBufferByteLength]] internal slot value is transferDataHolder.[[ArrayBufferByteLength]], and whose [[ArrayBufferMaxByteLength]] internal slot value is transferDataHolder.[[ArrayBufferMaxByteLength]].

# Note

For the same reason as the previous step, this step is also unlikely to throw an exception.

- 4. Otherwise:
  - 1. Let interfaceName be transferDataHolder.[[Type]].
  - If the interface identified by interfaceName is not exposed in targetRealm, then throw a "DataCloneError" DOMException.
  - 3. Set value to a new instance of the interface identified by interfaceName, created in targetRealm.
  - 4. Perform the appropriate <u>transfer-receiving steps<sup>p117</sup></u> for the interface identified by *interfaceName* given *transferDataHolder* and *value*.
- 5. <u>Set</u> memory[transferDataHolder] to value.
- 6. Append value to transferredValues.
- 4. Let deserialized be ? <u>StructuredDeserialize<sup>p121</sup></u>(serializeWithTransferResult.[[Serialized]], targetRealm, memory).
- 5. Return { [[Deserialized]]: deserialized, [[TransferredValues]]: transferredValues }.

# 2.7.9 Performing serialization and transferring from other specifications §p12

Other specifications may use the abstract operations defined here. The following provides some guidance on when each abstract operation is typically useful, with examples.

## StructuredSerializeWithTransfer<sup>p124</sup>

## StructuredDeserializeWithTransfer<sup>p125</sup>

Cloning a value to another <u>realm</u>, with a transfer list, but where the target realm is not known ahead of time. In this case the serialization step can be performed immediately, with the deserialization step delayed until the target realm becomes known.

#### Example

messagePort.postMessage()<sup>p1187</sup> uses this pair of abstract operations, as the destination realm is not known until the MessagePort<sup>p1185</sup> has been shipped<sup>p1185</sup>.

## StructuredSerialize<sup>p121</sup>

## StructuredSerializeForStorage<sup>p121</sup>

## **StructuredDeserialize**<sup>p121</sup>

Creating a <u>realm</u>-independent snapshot of a given value which can be saved for an indefinite amount of time, and then reified back into a JavaScript value later, possibly multiple times.

StructuredSerializeForStorage<sup>p121</sup> can be used for situations where the serialization is anticipated to be stored in a persistent manner, instead of passed between realms. It throws when attempting to serialize <u>SharedArrayBuffer</u> objects, since storing shared memory does not make sense. Similarly, it can throw or possibly have different behavior when given a <u>platform object</u> with custom <u>serialization steps</u><sup>p116</sup> when the *forStorage* argument is true.

## Example

history.pushState()<sup>p938</sup> and history.replaceState()<sup>p938</sup> use <u>StructuredSerializeForStorage<sup>p121</sup></u> on author-supplied state objects, storing them as <u>serialized state<sup>p994</sup></u> in the appropriate <u>session history entry<sup>p994</sup></u>. Then, <u>StructuredDeserialize<sup>p121</sup></u> is used so that the <u>history.state<sup>p337</sup></u> property can return a clone of the originally-supplied state object.

## Example

broadcastChannel.postMessage().<sup>p1189</sup> uses StructuredSerialize<sup>p121</sup> on its input, then uses StructuredDeserialize<sup>p121</sup> multiple times on the result to produce a fresh clone for each destination being broadcast to. Note that transferring does not make sense in multi-destination situations.

## Example

Any API for persisting JavaScript values to the filesystem would also use <u>StructuredSerializeForStorage<sup>p121</sup></u> on its input and <u>StructuredDeserialize<sup><math>p121</sup></sub> on its output.</u></sup></u></sup>

In general, call sites may pass in Web IDL values instead of JavaScript values; this is to be understood to perform an implicit <u>conversion</u> to the JavaScript value before invoking these algorithms.

Call sites that are not invoked as a result of author code synchronously calling into a user agent method must take care to properly prepare to run script<sup>p1084</sup> and prepare to run a callback<sup>p1068</sup> before invoking StructuredSerialize<sup>p121</sup>, StructuredSerializeForStorage<sup>p121</sup>, or StructuredSerializeWithTransfer<sup>p124</sup> abstract operations, if they are being performed on arbitrary objects. This is necessary because the serialization process can invoke author-defined accessors as part of its final deep-serialization steps, and these accessors could call into operations that rely on the entry.<sup>p1065</sup> and incumbent.<sup>p1065</sup> concepts being properly set up.

# Example

window.postMessage()<sup>p1181</sup> performs <u>StructuredSerializeWithTransfer<sup>p124</sup></u> on its arguments, but is careful to do so immediately, inside the synchronous portion of its algorithm. Thus it is able to use the algorithms without needing to <u>prepare to run script<sup>p1084</sup></u> and <u>prepare to run a callback<sup>p1068</sup></u>.

## Example

In contrast, a hypothetical API that used <u>StructuredSerialize<sup>p121</sup></u> to serialize some author-supplied object periodically, directly from a  $task^{p105}$  on the <u>event loop<sup>p1104</sup></u>, would need to ensure it performs the appropriate preparations beforehand. As of this time, we know of no such APIs on the platform; usually it is simpler to perform the serialization ahead of time, as a synchronous consequence of author code.

# 2.7.10 Structured cloning API § P12

## For web developers (non-normative)

# result = self.structuredClone<sup>p127</sup>(value[, { transfer<sup>p1185</sup> }])

Takes the input value and returns a deep copy by performing the structured clone algorithm. <u>Transferable objects pli7</u> listed in the <u>transfer pli85</u> array are transferred, not just cloned, meaning that they are no longer usable in the input value.

Throws a <u>"DataCloneError" DOMException</u> if any part of the input value is not <u>serializable<sup>p115</sup></u>.

## The **structuredClone**(*value*, *options*) method steps are:

✓ MDN

- 1. Let serialized be ? <u>StructuredSerializeWithTransfer<sup>p124</sup></u>(value, options["<u>transfer<sup>p1185</sup></u>"]).
- 2. Let deserializeRecord be ? StructuredDeserializeWithTransfer<sup>p125</sup> (serialized, this's relevant realm<sup>p1071</sup>).
- 3. Return deserializeRecord.[[Deserialized]].

# 3 Semantics, structure, and APIs of HTML documents §p12

# 3.1 Documents §<sup>p12</sup>

Every XML and HTML document in an HTML UA is represented by a Document<sup>p128</sup> object. [DOM]<sup>p1458</sup>

The <u>Document<sup>p128</sup></u> object's **URL** is defined in *DOM*. It is initially set when the <u>Document<sup>p128</sup></u> object is created, but can change during the lifetime of the <u>Document<sup>p128</sup></u> object; for example, it changes when the user <u>navigates<sup>p1003</sup></u> to a <u>fragment<sup>p1010</sup></u> on the page and when the <u>pushState()</u><sup>p938</sup> method is called with a new <u>URL</u>. [DOM]<sup>p1458</sup>

## <sup>▲</sup>Warning!

Interactive user agents typically expose the <u>Document<sup>p128</sup></u> object's <u>URL</u> in their user interface. This is the primary mechanism by which a user can tell if a site is attempting to impersonate another.

The <u>Document<sup>p128</sup></u> object's **origin** is defined in *DOM*. It is initially set when the <u>Document<sup>p128</sup></u> object is created, and can change during the lifetime of the <u>Document<sup>p128</sup></u> only upon setting <u>document, domain<sup>p893</sup></u>. A <u>Document<sup>p128</sup></u>'s <u>origin</u> can differ from the <u>origin</u> of its <u>URL</u>; for example when a <u>child navigable<sup>p981</sup></u> is <u>created<sup>p981</sup></u>, its <u>active document<sup>p978</sup></u>'s <u>origin</u> is inherited from its <u>parent<sup>p978</sup></u>'s <u>active</u> <u>document<sup>p978</sup>'s origin</u>, even though its <u>active document<sup>p978</sup>'s URL</u> is <u>about:blank<sup>p53</sup></u>. [DOM]<sup>p1458</sup>

When a <u>Document<sup>p128</sup></u> is created by a <u>script<sup>p1072</sup></u> using the <u>createDocument()</u> or <u>createHTMLDocument()</u> methods, the <u>Document<sup>p128</sup></u> is <u>ready for post-load tasks<sup>p1340</sup></u> immediately.

**The document's referrer** is a string (representing a <u>URL</u>) that can be set when the <u>Document<sup>p128</sup></u> is created. If it is not explicitly set, then its value is the empty string.

# 3.1.1 The Document<sup>p128</sup> object §<sup>p12</sup>

DOM defines a **Document** interface, which this specification extends significantly.

```
IDL
          enum DocumentReadyState { "loading", "interactive", "complete" };
          enum DocumentVisibilityState { "visible", "hidden" };
          typedef (HTMLScriptElement or SVGScriptElement) HTMLOrSVGScriptElement;
          [LegacyOverrideBuiltIns]
          partial interface Document {
              static Document parseHTMLUnsafe(HTMLString html);
              // resource metadata management
              [PutForwards=href, LegacyUnforgeable] readonly attribute Location? location;
              attribute USVString domain;
              readonly attribute USVString referrer;
              attribute USVString cookie:
              readonly attribute DOMString lastModified;
              readonly attribute DocumentReadyState readyState;
              // DOM tree accessors
              getter object (DOMString name);
               [CEReactions] attribute DOMString title;
               [CEReactions] attribute DOMString dir;
               [CEReactions] attribute HTMLElement? body;
               readonly attribute HTMLHeadElement? head;
               [SameObject] readonly attribute HTMLCollection images;
               [SameObject] readonly attribute HTMLCollection embeds;
               [SameObject] readonly attribute HTMLCollection plugins;
               [SameObject] readonly attribute HTMLCollection links;
               [SameObject] readonly attribute <a href="https://www.https://www.https://www.https://www.https://www.https://www.https://www.https://www.https://www.https://www.https://www.https://www.https://www.https://www.https://www.https://www.https://www.https://www.https://www.https://www.https://www.https://www.https://www.https://www.https://www.https://www.https://www.https://www.https://www.https://www.https://www.https://www.https://www.https://www.https://www.https://www.https://www.https://www.https://www.https://www.https://www.https://www.https://www.https://www.https://www.https://www.https://www.https://www.https://www.https://www.https://www.https://www.https://www.https://www.https://www.https://www.https://www.https://www.https://www.https://www.https://www.https://www.https://www.https://www.https://www.https://www.https://www.https://www.https://www.https://www.https://www.https://www.https://www.https://www.https://www.https://www.https://www.https://www.https://www.https://www.https://www.https://www.https://www.https://www.https://www.https://www.https://www.https://www.https://www.https://www.https://www.https://www.https://www.https://www.https://www.https://www.https://www.https://www.https://www.https://www.https://www.https://www.https://www.https://www.https://www.https://www.https://www.https://www.https://www.https://www.https://www.https://www
```

```
[SameObject] readonly attribute HTMLCollection scripts;
 NodeList getElementsByName(DOMString elementName);
  readonly attribute HTMLOrSVGScriptElement? currentScript; // classic scripts in a document tree only
  // dynamic markup insertion
  [CEReactions] Document open(optional DOMString unused1, optional DOMString unused2); // both arguments
are ignored
 WindowProxy? open(USVString url, DOMString name, DOMString features);
  [CEReactions] undefined close();
  [<u>CEReactions</u>] undefined <u>write((TrustedHTML</u> or DOMString)... text);
  [<u>CEReactions</u>] undefined <u>writeln((TrustedHTML</u> or DOMString)... text);
 // user interaction
  readonly attribute WindowProxy? defaultView;
 boolean hasFocus();
  [CEReactions] attribute DOMString designMode;
  [CEReactions] boolean execCommand(DOMString commandId, optional boolean showUI = false, optional
DOMString value = "");
 boolean queryCommandEnabled(DOMString commandId);
 boolean queryCommandIndeterm(DOMString commandId);
  boolean queryCommandState(DOMString commandId);
 boolean queryCommandSupported(DOMString commandId);
 DOMString queryCommandValue(DOMString commandId);
  readonly attribute boolean hidden;
  readonly attribute DocumentVisibilityState visibilityState;
 // special event handler IDL attributes that only apply to Document objects
  [LegacyLenientThis] attribute EventHandler onreadystatechange;
 attribute EventHandler onvisibilitychange;
 // also has obsolete members
};
Document includes GlobalEventHandlers;
```

Each <u>Document<sup>p128</sup></u> has a **policy container** (a <u>policy container<sup>p909</sup></u>), initially a new policy container, which contains policies which apply to the <u>Document<sup>p128</sup></u>.

Each Document<sup>p128</sup> has a **permissions policy**, which is a permissions policy, which is initially empty.

Each <u>Document<sup>p128</sup></u> has a **module map**, which is a <u>module map<sup>p1101</sup></u>, initially empty.

Each <u>Document<sup>p128</sup></u> has a **cross-origin opener policy**, which is a <u>cross-origin opener policy</u><sup>p895</sup>, initially a new cross-origin opener policy.

Each <u>Document<sup>p128</sup></u> has an **is initial about:blank**, which is a boolean, initially false.

Each Document<sup>p128</sup> has a during-loading navigation ID for WebDriver BiDi, which is a navigation ID<sup>p1002</sup> or null, initially null.

#### Note

As the name indicates, this is used for interfacing with the WebDriver BiDi specification, which needs to be informed about certain occurrences during the early parts of the <u>Document<sup>p128</sup></u>'s lifecycle, in a way that ties them to the original <u>navigation ID<sup>p1002</sup></u> used when the navigation that created this <u>Document<sup>p128</sup></u> was the ongoing <u>navigation<sup>p1016</sup></u>. This eventually gets set back to null, after WebDriver BiDi considers the loading process to be finished. [BIDI]<sup>p1455</sup>

Each <u>Document<sup>p128</sup></u> has an **about base URL**, which is a <u>URL</u> or null, initially null.

# Note

This is only populated for "about: "-schemed Document<sup>p128</sup>s.

Each <u>Document<sup>p128</sup></u> has a **fire mutation events flag**, which is a boolean, initially true.

This is intended to suppress firing of DOM Mutation Events in cases when they would normally fire. The specification describing mutation events is not actively maintained so it does not look at this flag, but implementations are expected to act as though it did. <u>[UIEVENTS]<sup>p1462</sup></u>

Each Document<sup>p128</sup> has a **bfcache blocking details**, which is a <u>set</u> of <u>not restored reason details<sup>p376</sup></u>, initially empty.

# 3.1.2 The DocumentOrShadowRoot<sup>p130</sup> interface §<sup>p13</sup>

DOM defines the <u>DocumentOrShadowRoot</u> mixin, which this specification extends.

```
IDL partial interface mixin DocumentOrShadowRoot {
    readonly attribute Element? activeElement;
};
```

document, in which case it returns the empty string.

## 3.1.3 Resource metadata management Sp13

For web developers (non-normative)

document.referrer<sup>p130</sup>

document, in which cube it returns the empty string.
The noreferrer <sup>p322</sup> link type can be used to block the referrer.
The <b>referrer</b> attribute must return <u>the document's referrer p128</u> .
<pre>For web developers (non-normative) document.cookie<sup>p130</sup> [ = value ]</pre>
Returns the HTTP cookies that apply to the <u>Document<sup>p128</sup></u> . If there are no cookies or cookies can't be applied to this resource, the empty string will be returned.
Can be set, to add a new cookie to the element's set of HTTP cookies.
If the contents are <u>sandboxed into an opaque origin<sup>p906</sup></u> (e.g., in an <u>iframe<sup>p387</sup></u> with the <u>sandbox<sup>p392</sup></u> attribute), a <u>"SecurityError" DOMException</u> will be thrown on getting and setting.

Returns the URL of the Document<sup>p128</sup> from which the user navigated to this one, unless it was blocked or there was no such

The cookie attribute represents the cookies of the resource identified by the document's URL.

A <u>Document</u><sup>p128</sup> object that falls into one of the following conditions is a **cookie-averse Document object**:

- A <u>Document<sup>p128</sup></u> object whose <u>browsing context<sup>p988</sup></u> is null.
- A <u>Document<sup>p128</sup></u> whose <u>URL's scheme</u> is not an <u>HTTP(S) scheme</u>.

On getting, if the document is a <u>cookie-averse Document object<sup>p130</sup></u>, then the user agent must return the empty string. Otherwise, if the <u>Document<sup>p128</sup></u>'s <u>origin</u> is an <u>opaque origin<sup>p890</sup></u>, the user agent must throw a <u>"SecurityError" DOMException</u>. Otherwise, the user agent must return the <u>cookie-string</u> for the document's <u>URL</u> for a "non-HTTP" API, decoded using <u>UTF-8</u> <u>decode without BOM</u>. [COOKIES]<sup>p1456</sup>



On setting, if the document is a <u>cookie-averse Document object<sup>p130</sup></u>, then the user agent must do nothing. Otherwise, if the <u>Document<sup>p128</sup>'s origin</u> is an <u>opaque origin<sup>p890</sup></u>, the user agent must throw a <u>"SecurityError" DOMException</u>. Otherwise, the user agent must act as it would when <u>receiving a set-cookie-string</u> for the document's <u>URL</u> via a "non-HTTP" API, consisting of the new value encoded as UTF-8. [COOKIES]<sup>p1456</sup> [ENCODING]<sup>p1458</sup>

## Note

Since the cookie<sup>p130</sup> attribute is accessible across frames, the path restrictions on cookies are only a tool to help manage which

cookies are sent to which parts of the site, and are not in any way a security feature.

#### <sup>▲</sup>Warning!

The cookie<sup>p130</sup> attribute's getter and setter synchronously access shared state. Since there is no locking mechanism, other browsing contexts in a multiprocess user agent can modify cookies while scripts are running. A site could, for instance, try to read a cookie, increment its value, then write it back out, using the new value of the cookie as a unique identifier for the session; if the site does this twice in two different browser windows at the same time, it might end up using the same "unique" identifier for both sessions, with potentially disastrous effects.

# For web developers (non-normative)

# document.lastModified<sup>p131</sup>

Returns the date of the last modification to the document, as reported by the server, in the form "MM/DD/YYYY hh:mm:ss", in the user's local time zone.

If the last modification date is not known, the current time is returned instead.

The **lastModified** attribute, on getting, must return the date and time of the <u>Document<sup>p128</sup></u>'s source file's last modification, in the user's local time zone, in the following format:

- 1. The month component of the date.
- 2. A U+002F SOLIDUS character (/).
- 3. The day component of the date.
- 4. A U+002F SOLIDUS character (/).
- 5. The year component of the date.
- 6. A U+0020 SPACE character.
- 7. The hours component of the time.
- 8. A U+003A COLON character (:).
- 9. The minutes component of the time.
- 10. A U+003A COLON character (:).
- 11. The seconds component of the time.

All the numeric components above, other than the year, must be given as two <u>ASCII digits</u> representing the number in base ten, zeropadded if necessary. The year must be given as the shortest possible string of four or more <u>ASCII digits</u> representing the number in base ten, zero-padded if necessary.

The <u>Document<sup>p128</sup></u>'s source file's last modification date and time must be derived from relevant features of the networking protocols used, e.g. from the value of the HTTP `Last-Modified` header of the document, or from metadata in the file system for local files. If the last modification date and time are not known, the attribute must return the current date and time in the above format.

# 3.1.4 Reporting document loading status §p13

## For web developers (non-normative)

## *document*.<u>readyState</u><sup>p132</sup>

Returns "loading" while the <u>Document<sup>p128</sup></u> is loading, "interactive" once it is finished parsing but still loading subresources, and "complete" once it has loaded.

The <u>readystatechange<sup>p1452</sup></u> event fires on the <u>Document<sup>p128</sup></u> object when this value changes.

The <u>DOMContentLoaded <sup>p1450</sup></u> event fires after the transition to "interactive" but before the transition to "complete", at the point where all subresources apart from <u>async<sup>p649</sup></u> <u>script<sup>p648</sup></u> elements have loaded.

Each <u>Document<sup>p128</sup></u> has a **current document readiness**, a string, initially "complete".

## Note

For Document<sup>p128</sup> objects created via the create and initialize a Document object<sup>p1044</sup> algorithm, this will be immediately reset to "loading" before any script can observe the value of document.readyState<sup>p132</sup>. This default applies to other cases such as initial about:blank<sup>p129</sup> Document<sup>p128</sup>s or Document<sup>p128</sup>s without a browsing context<sup>9988</sup>.

The readyState getter steps are to return this's current document readiness<sup>p132</sup>.

To **update the current document readiness** for **Document**<sup>p128</sup> document to readinessValue:

- 1. If *document*'s <u>current document readiness</u><sup>p132</sup> equals *readinessValue*, then return.
- 2. Set *document*'s <u>current document readiness</u><sup>p132</sup> to *readinessValue*.
- 3. If *document* is associated with an <u>HTML parser<sup>p1252</sup></u>, then:
  - 1. Let now be the current high resolution time given document's relevant global object<sup>p1071</sup>.
  - If readinessValue is "complete", and document's load timing info<sup>p132</sup>'s DOM complete time<sup>p132</sup> is 0, then set document's load timing info<sup>p132</sup>'s DOM complete time<sup>p132</sup> to now.
  - Otherwise, if readinessValue is "interactive", and document's load timing info<sup>p132</sup>'s DOM interactive time<sup>p132</sup> is 0, then set document's load timing info<sup>p132</sup>'s DOM interactive time<sup>p132</sup> to now.
- 4. <u>Fire an event named readystatechange<sup>p1452</sup></u> at *document*.

A <u>Document</u><sup>p128</sup> is said to have an **active parser** if it is associated with an <u>HTML parser</u><sup>p1252</sup> or an <u>XML parser</u><sup>p1365</sup> that has not yet been stopped <sup>p1339</sup> or <u>aborted</u><sup>p1340</sup>.

A Document<sup>p128</sup> has a document load timing info<sup>p132</sup> load timing info.

A <u>Document p128</u> has a <u>document unload timing info p132</u> previous document unload timing.

A <u>Document <sup>p128</sup></u> has a boolean was created via cross-origin redirects, initially false.

The **document load timing info** struct has the following items:

#### navigation start time (default 0)

A number

DOM interactive time (default 0) DOM content loaded event start time (default 0) DOM content loaded event end time (default 0) DOM complete time (default 0) load event start time (default 0) load event end time (default 0) DOMHighResTimeStamp values

The document unload timing info struct has the following items:

unload event start time (default 0) unload event end time (default 0) DOMHighResTimeStamp values

## 3.1.5 Render-blocking mechanism §p13

Each <u>Document<sup>p128</sup></u> has a **render-blocking element set**, a <u>set</u> of elements, initially the empty set.

A <u>Document</u><sup>p128</sup> document **allows adding render-blocking elements** if document's <u>content type</u> is "<u>text/html</u><sup>p1424</sup>" and <u>the body</u> <u>element</u><sup>p134</sup> of document is null.

A <u>Document</u><sup>p128</sup> document is **render-blocked** if both of the following are true:

- document's render-blocking\_element set<sup>p132</sup> is non-empty, or document allows adding render-blocking\_elements<sup>p133</sup>.
- The <u>current high resolution time</u> given *document*'s <u>relevant global object<sup>p1071</sup></u> has not exceeded an <u>implementation-defined</u> timeout value.

An element *el* is **render-blocking** if *el*'s <u>node document</u> document is <u>render-blocked</u><sup>p133</sup>, and *el* is in *document*'s <u>render-blocking</u> element set<sup>p132</sup>.

## To **block rendering** on an element *el*:

- 1. Let *document* be *el*'s <u>node document</u>.
- 2. If document allows adding render-blocking elements<sup>p133</sup>, then append el to document's render-blocking element set<sup>p132</sup>.

## To **unblock rendering** on an element *el*:

- 1. Let *document* be *el*'s <u>node document</u>.
- 2. <u>Remove el from document's render-blocking element set<sup>p132</sup></u>.

Whenever a <u>render-blocking<sup>p133</sup></u> element *el* <u>becomes browsing-context disconnected<sup>p46</sup></u>, or *el*'s <u>blocking attribute<sup>p101</sup></u>'s value is changed so that *el* is no longer <u>potentially render-blocking<sup>p102</sup></u>, then <u>unblock rendering<sup>p133</sup></u> on *el*.

# 3.1.6 DOM tree accessors $\S^{p13}$

The html element of a document is its <u>document element</u>, if it's an <u>html<sup>p169</sup></u> element, and null otherwise.

## For web developers (non-normative)

document.<u>head<sup>p133</sup></u>

Returns the head element<sup>p133</sup>.

The head element of a document is the first head<sup>p170</sup> element that is a child of the html element<sup>p133</sup>, if there is one, or null otherwise.

The **head** attribute, on getting, must return <u>the head element<sup>p133</sup></u> of the document (a <u>head<sup>p170</sup></u> element or null).

## For web developers (non-normative)

## document.title<sup>p133</sup> [ = value ]

Returns the document's title, as given by the title element<sup>p133</sup> for HTML and as given by the SVG title element for SVG. Can be set, to update the document's title. If there is no appropriate element to update, the new value is ignored.

The title element of a document is the first title<sup>p171</sup> element in the document (in tree order), if there is one, or null otherwise.

The **title** attribute must, on getting, run the following algorithm:

- 1. If the <u>document element</u> is an <u>SVG svg</u> element, then let *value* be the <u>child text content</u> of the first <u>SVG title</u> element that is a child of the <u>document element</u>.
- 2. Otherwise, let *value* be the <u>child text content</u> of <u>the title element<sup>p133</sup></u>, or the empty string if <u>the title element<sup>p133</sup></u> is null.
- 3. Strip and collapse ASCII whitespace in value.
- 4. Return value.

On setting, the steps corresponding to the first matching condition in the following list must be run:

#### → If the <u>document element</u> is an <u>SVG svg</u> element

- 1. If there is an SVG title element that is a child of the document element, let element be the first such element.
- 2. Otherwise:
  - 1. Let *element* be the result of <u>creating an element</u> given the <u>document element</u>'s <u>node document</u>, <u>title</u>, and the <u>SVG namespace</u>.
  - 2. Insert *element* as the <u>first child</u> of the <u>document element</u>.
- 3. String replace all with the given value within element.

## → If the <u>document element</u> is in the <u>HTML namespace</u>

- 1. If <u>the title element<sup>p133</sup></u> is null and <u>the head element<sup>p133</sup></u> is null, then return.
- 2. If <u>the title element<sup>p133</sup></u> is non-null, let *element* be <u>the title element<sup>p133</sup></u>.
- 3. Otherwise:
  - Let *element* be the result of <u>creating an element</u> given the <u>document element</u>'s <u>node document</u>, <u>title<sup>p171</sup></u>, and the <u>HTML namespace</u>.
  - 2. Append element to the head element<sup>p133</sup>.
- 4. String replace all with the given value within element.

## → Otherwise

Do nothing.

## For web developers (non-normative)

document.body<sup>p134</sup> [ = value ]

Returns <u>the body element<sup>p134</sup></u>.

Can be set, to replace the body element<sup>p134</sup>.

If the new value is not a <u>body<sup>p202</sup></u> or <u>frameset<sup>p1413</sup></u> element, this will throw a <u>"HierarchyRequestError" DOMException</u>.

**The body element** of a document is the first of <u>the html element<sup>p133</sup></u>'s children that is either a <u>body<sup>p202</sup></u> element or a <u>frameset<sup>p1413</sup></u> element, or null if there is no such element.

The **body** attribute, on getting, must return the body element<sup>p134</sup> of the document (either a body<sup>p202</sup> element, a frameset<sup>p1413</sup> element, or null). On setting, the following algorithm must be run:

- 1. If the new value is not a body p202 or frameset p1413 element, then throw a "HierarchyRequestError" DOMException.
- 2. Otherwise, if the new value is the same as the body element<sup>p134</sup>, return.
- Otherwise, if the body element<sup>p134</sup> is not null, then replace the body element<sup>p134</sup> with the new value within the body element<sup>p134</sup>'s parent and return.
- 4. Otherwise, if there is no document element, throw a "HierarchyRequestError" DOMException.
- 5. Otherwise, the body element<sup>p134</sup> is null, but there's a <u>document element</u>. Append the new value to the <u>document element</u>.

# Note

The value returned by the  $body^{p134}$  getter is not always the one passed to the setter.

# Example

In this example, the setter successfully inserts a <u>body <sup>p202</sup></u> element (though this is non-conforming since SVG does not allow a <u>body <sup>p202</sup></u> as child of <u>SVG svg</u>). However the getter will return null because the document element is not <u>html <sup>p169</sup></u>.

```
<svg xmlns="http://www.w3.org/2000/svg">
<script>
```

```
document.body = document.createElementNS("http://www.w3.org/1999/xhtml", "body");
console.assert(document.body === null);
</script>
</svg>
```

## For web developers (non-normative)

# document.images<sup>p135</sup>

Returns an HTMLCollection of the  $img^{p343}$  elements in the Document<sup>p128</sup>.

# document.embeds<sup>p135</sup>

## document.plugins<sup>p135</sup>

Returns an <u>HTMLCollection</u> of the <u>embed <sup>p396</sup></u> elements in the <u>Document <sup>p128</sup></u>.

# document.links<sup>p135</sup>

Returns an <u>HTMLCollection</u> of the  $a^{p254}$  and  $area^{p468}$  elements in the <u>Document<sup>p128</sup></u> that have <u>href<sup>p299</sup></u> attributes.

## document.forms<sup>p135</sup>

Returns an <u>HTMLCollection</u> of the <u>form<sup>p510</sup></u> elements in the <u>Document<sup>p128</sup></u>.

## document.scripts<sup>p135</sup>

Returns an HTMLCollection of the script  $p^{648}$  elements in the Document  $p^{128}$ .

The **images** attribute must return an <u>HTMLCollection</u> rooted at the <u>Document<sup>p128</sup></u> node, whose filter matches only <u>img<sup>p343</sup></u> elements.

The **embeds** attribute must return an <u>HTMLCollection</u> rooted at the <u>Document<sup>p128</sup></u> node, whose filter matches only <u>embed<sup>p396</sup></u> elements.

The **plugins** attribute must return the same object as that returned by the <u>embeds</u><sup>p135</sup> attribute.

The **links** attribute must return an <u>HTMLCollection</u> rooted at the <u>Document<sup>p128</sup></u> node, whose filter matches only  $a^{p254}$  elements with <u>href<sup>p299</sup></u> attributes and <u>area<sup>p468</sup></u> elements with <u>href<sup>p299</sup></u> attributes.

The **forms** attribute must return an <u>HTMLCollection</u> rooted at the <u>Document <sup>p128</sup></u> node, whose filter matches only <u>form<sup>p510</sup></u> elements.

The **scripts** attribute must return an <u>HTMLCollection</u> rooted at the <u>Document<sup>p128</sup></u> node, whose filter matches only <u>script<sup>p648</sup></u> elements.

# For web developers (non-normative)

## collection = document.getElementsByName<sup>p135</sup>(name)

Returns a NodeList of elements in the Document<sup>p128</sup> that have a name attribute with the value name.

The **getElementsByName**(*elementName*) method steps are to return a <u>live<sup>p46</sup> NodeList</u> containing all the <u>HTML elements<sup>p45</sup></u> in that document that have a name attribute whose value is <u>identical to</u> the *elementName* argument, in <u>tree order</u>. When the method is invoked on a <u>Document<sup>p128</sup></u> object again with the same argument, the user agent may return the same as the object returned by the earlier call. In other cases, a new <u>NodeList</u> object must be returned.

## For web developers (non-normative)

# document.currentScript<sup>p135</sup>

Returns the script<sup>p648</sup> element, or the SVG script element, that is currently executing, as long as the element represents a classic script<sup>p1072</sup>. In the case of reentrant script execution, returns the one that most recently started executing amongst those that have not yet finished executing.

Returns null if the <u>Document<sup>p128</sup></u> is not currently executing a <u>script<sup>p648</sup></u> or <u>SVG script</u> element (e.g., because the running script is an event handler, or a timeout), or if the currently executing <u>script<sup>p648</sup></u> or <u>SVG script</u> element represents a <u>module</u> script<sup>p1072</sup>.

The **currentScript** attribute, on getting, must return the value to which it was most recently set. When the <u>Document<sup>p128</sup></u> is created, the <u>currentScript<sup>p135</sup></u> must be initialized to null.

This API has fallen out of favor in the implementer and standards community, as it globally exposes script<sup>p648</sup> or SVG script elements. As such, it is not available in newer contexts, such as when running module scripts<sup>p1072</sup> or when running scripts in a shadow tree. We are looking into creating a new solution for identifying the running script in such contexts, which does not make it globally available: see issue #1013.

The <u>Document<sup>p128</sup></u> interface supports named properties. The supported property names of a <u>Document<sup>p128</sup></u> object *document* at any moment consist of the following, in tree order according to the element that contributed them, ignoring later duplicates, and with values from  $id^{p152}$  attributes coming before values from name attributes when the same element contributes both:

- the value of the name content attribute for all exposed<sup>p136</sup> embed<sup>p396</sup>, form<sup>p510</sup>, iframe<sup>p387</sup>, img<sup>p343</sup>, and exposed<sup>p136</sup> object<sup>p398</sup>
   elements that have a non-empty name content attribute and are in a document tree with document as their root;
- the value of the <u>id<sup>p152</sup></u> content attribute for all <u>exposed<sup>p136</sup></u> <u>object<sup>p398</sup></u> elements that have a non-empty <u>id<sup>p152</sup></u> content attribute and are <u>in a document tree</u> with *document* as their <u>root</u>; and
- the value of the id<sup>p152</sup> content attribute for all img<sup>p343</sup> elements that have both a non-empty id<sup>p152</sup> content attribute and a non-empty name content attribute, and are in a document tree with document as their root.

To <u>determine the value of a named property</u> name for a <u>Document</u><sup>p128</sup>, the user agent must return the value obtained using the following steps:

Let *elements* be the list of <u>named elements<sup>p136</sup></u> with the name *name* that are <u>in a document tree</u> with the <u>Document<sup>p128</sup></u> as their <u>root</u>.

## Note

There will be at least one such element, since the algorithm would otherwise not have been invoked by Web IDL.

- If elements has only one element, and that element is an <u>iframe<sup>p387</sup></u> element, and that <u>iframe<sup>p387</sup></u> element's <u>content</u> navigable<sup>p981</sup> is not null, then return the <u>active WindowProxy<sup>p978</sup></u> of the element's <u>content navigable<sup>p981</sup></u>.
- 3. Otherwise, if *elements* has only one element, return that element.
- Otherwise return an <u>HTMLCollection</u> rooted at the <u>Document<sup>p128</sup></u> node, whose filter matches only <u>named elements<sup>p136</sup></u> with the name name.

Named elements with the name name, for the purposes of the above algorithm, are those that are either:

- Exposed<sup>p136</sup> embed<sup>p396</sup>, form<sup>p510</sup>, iframe<sup>p387</sup>, img<sup>p343</sup>, or exposed<sup>p136</sup> object<sup>p398</sup> elements that have a name content attribute whose value is name, or
- Exposed<sup>p136</sup> object<sup>p398</sup> elements that have an id<sup>p152</sup> content attribute whose value is name, or
- img<sup>p343</sup> elements that have an id<sup>p152</sup> content attribute whose value is name, and that have a non-empty name content attribute present also.

An <u>embed page</u> or <u>object page</u> element is said to be **exposed** if it has no <u>exposed plag</u> object <u>page</u> ancestor, and, for <u>object page</u> elements, is additionally either not showing its <u>fallback content plag</u> or has no <u>object page</u> or <u>embed page</u> descendants.

## Note

The dir<sup>p160</sup> attribute on the Document<sup>p128</sup> interface is defined along with the dir<sup>p158</sup> content attribute.

## 3.2 Elements §P13

## 3.2.1 Semantics §p13

Elements, attributes, and attribute values in HTML are defined (by this specification) to have certain meanings (semantics). For example, the  $ol^{p235}$  element represents an ordered list, and the  $lang^{p155}$  attribute represents the language of the content.

These definitions allow HTML processors, such as web browsers or search engines, to present and use documents and applications in a 136

wide variety of contexts that the author might not have considered.

#### Example

As a simple example, consider a web page written by an author who only considered desktop computer web browsers:

```
<!DOCTYPE HTML>
<html lang="en">
<head>
<title>My Page</title>
</head>
<body>
<h1>Welcome to my page</h1>
I like cars and lorries and have a big Jeep!
<h2>Where I live</h2>
I live in a small hut on a mountain!
</body>
</html>
```

Because HTML conveys *meaning*, rather than presentation, the same page can also be used by a small browser on a mobile phone, without any change to the page. Instead of headings being in large letters as on the desktop, for example, the browser on the mobile phone might use the same size text for the whole page, but with the headings in bold.

But it goes further than just differences in screen size: the same page could equally be used by a blind user using a browser based around speech synthesis, which instead of displaying the page on a screen, reads the page to the user, e.g. using headphones. Instead of large text for the headings, the speech browser might use a different volume or a slower voice.

That's not all, either. Since the browsers know which parts of the page are the headings, they can create a document outline that the user can use to quickly navigate around the document, using keys for "jump to next heading" or "jump to previous heading". Such features are especially common with speech browsers, where users would otherwise find quickly navigating a page quite difficult.

Even beyond browsers, software can make use of this information. Search engines can use the headings to more effectively index a page, or to provide quick links to subsections of the page from their results. Tools can use the headings to create a table of contents (that is in fact how this very specification's table of contents is generated).

This example has focused on headings, but the same principle applies to all of the semantics in HTML.

Authors must not use elements, attributes, or attribute values for purposes other than their appropriate intended semantic purpose, as doing so prevents software from correctly processing the page.

## Example

For example, the following snippet, intended to represent the heading of a corporate site, is non-conforming because the second line is not intended to be a heading of a subsection, but merely a subheading or subtitle (a subordinate heading for the same section).

```
<body>
<h1>ACME Corporation</h1>
<h2>The leaders in arbitrary fast delivery since 1920</h2>
...
```

The hgroup<sup>p215</sup> element can be used for these kinds of situations:

```
<body>
<hgroup>
<hl>ACME Corporation</hl>
The leaders in arbitrary fast delivery since 1920
</hgroup>
....
```

The document in this next example is similarly non-conforming, despite being syntactically correct, because the data placed in the cells is clearly not tabular data, and the <u>cite<sup>p262</sup></u> element mis-used:

```
<!DOCTYPE HTML>
<html lang="en-GB">
<head> <title> Demonstration </title> </head>
<body>
  My favourite animal is the cat.  
  (tr>  My favourite animal is the cat.  
  (tr>  (tr>  

</body>
</html>
```

This would make software that relies on these semantics fail: for example, a speech browser that allowed a blind user to navigate tables in the document would report the quote above as a table, confusing the user; similarly, a tool that extracted titles of works from pages would extract "Ernest" as the title of a work, even though it's actually a person's name, not a title.

A corrected version of this document might be:

Authors must not use elements, attributes, or attribute values that are not permitted by this specification or <u>other applicable</u> specifications<sup>p71</sup>, as doing so makes it significantly harder for the language to be extended in the future.

#### Example

In the next example, there is a non-conforming attribute value ("carpet") and a non-conforming attribute ("texture"), which is not permitted by this specification:

<label>Carpet: <input type="carpet" name="c" texture="deep pile"></label>

Here would be an alternative and correct way to mark this up:

<label>Carpet: <input type="text" class="carpet" name="c" data-texture="deep pile"></label></label>

DOM nodes whose <u>node document's browsing context<sup>p988</sup></u> is null are exempt from all document conformance requirements other than the <u>HTML syntax<sup>p1240</sup></u> requirements and <u>XML syntax<sup>p1365</sup></u> requirements.

#### Example

In particular, the template<sup>p666</sup> element's template contents<sup>p667</sup>'s node document's browsing context<sup>p988</sup> is null. For example, the

<u>content model<sup>p144</sup></u> requirements and attribute value microsyntax requirements do not apply to a <u>template<sup>p666</sup></u> element's <u>template</u> <u>contents<sup>p667</sup></u>. In this example an <u>img<sup>p343</sup></u> element has attribute values that are placeholders that would be invalid outside a <u>template<sup>p666</sup></u> element.

```
<template>
<article>
<img src="{{src}}" alt="{{alt}}">
<h1></h1>
</article>
</template>
```

However, if the above markup were to omit the </h1> end tag, that would be a violation of the <u>HTML syntax<sup>p1240</sup></u>, and would thus be flagged as an error by conformance checkers.

Through scripting and using other mechanisms, the values of attributes, text, and indeed the entire structure of the document may change dynamically while a user agent is processing it. The semantics of a document at an instant in time are those represented by the state of the document at that instant in time, and the semantics of a document can therefore change over time. User agents must update their presentation of the document as this occurs.

## Example

HTML has a progress<sup>p582</sup> element that describes a progress bar. If its "value" attribute is dynamically updated by a script, the UA would update the rendering to show the progress changing.

# 3.2.2 Elements in the DOM $S^{p13}$

The nodes representing <u>HTML elements<sup>p45</sup></u> in the DOM must implement, and expose to scripts, the interfaces listed for them in the relevant sections of this specification. This includes <u>HTML elements<sup>p45</sup></u> in <u>XML documents</u>, even when those documents are in another context (e.g. inside an XSLT transform).

Elements in the DOM **represent** things; that is, they have intrinsic *meaning*, also known as semantics.

# Example

For example, an ol<sup>p235</sup> element represents an ordered list.

Elements can be **referenced** (referred to) in some way, either explicitly or implicitly. One way that an element in the DOM can be explicitly referenced is by giving an  $id^{p152}$  attribute to the element, and then creating a <u>hyperlink p299</u> with that  $id^{p152}$  attribute's value as the <u>fragment p1010</u> for the <u>hyperlink p299</u>'s <u>href p299</u> attribute value. Hyperlinks are not necessary for a reference, however; any manner of referring to the element in question will suffice.

## Example

Consider the following <u>figure  $p^{246}$ </u> element, which is given an <u>id  $p^{152}$ </u> attribute:

```
<figure id="module-script-graph">
<img src="module-script-graph.svg"
alt="Module A depends on module B, which depends
on modules C and D.">
<figcaption>Figure 27: a simple module graph</figcaption>
</figure>
```

A <u>hyperlink  $^{p299}$ </u>-based <u>reference  $^{p139}$ </u> could be created using the <u>a  $^{p254}$ </u> element, like so:

As we can see in <a href="#module-script-graph">figure 27</a>, ...

However, there are many other ways of referencing  $p^{139}$  the figure  $p^{246}$  element, such as:

- "As depicted in the figure of modules A, B, C, and D..."
- "In Figure 27..." (without a hyperlink)
- "From the contents of the 'simple module graph' figure..."
- "In the figure below..." (but <u>this is discouraged <sup>p246</sup></u>)

The basic interface, from which all the HTML elements<sup>p45</sup> interfaces inherit, and which must be used by elements that have no additional requirements, is the HTMLElement<sup>p140</sup> interface.

```
IDL
    [Exposed=Window]
    interface HTMLElement : Element {
      [HTMLConstructor] constructor();
      // metadata attributes
      [CEReactions] attribute DOMString title;
      [CEReactions] attribute DOMString lang;
      [CEReactions] attribute boolean translate;
      [CEReactions] attribute DOMString dir;
      // user interaction
      [CEReactions] attribute (boolean or unrestricted double or DOMString)? hidden;
      [CEReactions] attribute boolean inert;
      undefined click();
      [CEReactions] attribute DOMString accessKey;
      readonly attribute DOMString accessKeyLabel;
      [CEReactions] attribute boolean draggable;
      [CEReactions] attribute boolean spellcheck;
      [CEReactions] attribute DOMString writingSuggestions;
      [CEReactions] attribute DOMString autocapitalize;
      [CEReactions] attribute [LegacyNullToEmptyString] DOMString innerText;
      [CEReactions] attribute [LegacyNullToEmptyString] DOMString outerText;
      ElementInternals attachInternals();
      // The popover API
      undefined showPopover();
      undefined hidePopover();
      boolean togglePopover(optional boolean force);
      [CEReactions] attribute DOMString? popover;
    };
    HTMLElement includes GlobalEventHandlers;
    HTMLElement includes ElementContentEditable;
    HTMLElement includes HTMLOrSVGElement;
    [Exposed=Window]
    interface HTMLUnknownElement : HTMLElement {
      // Note: intentionally no [HTMLConstructor]
    };
```

The <u>HTMLElement<sup>p140</sup></u> interface holds methods and attributes related to a number of disparate features, and the members of this interface are therefore described in various different sections of this specification.

The <u>element interface</u> for an element with name name in the <u>HTML namespace</u> is determined as follows:

1. If name is applet<sup>p1406</sup>, bgsound<sup>p1406</sup>, blink<sup>p1407</sup>, isindex<sup>p1406</sup>, keygen<sup>p1406</sup>, multicol<sup>p1407</sup>, nextid<sup>p1406</sup>, or spacer<sup>p1407</sup>, then

return HTMLUnknownElement<sup>p140</sup>.

- If name is acronym<sup>p1406</sup>, basefont<sup>p1407</sup>, big<sup>p1407</sup>, center<sup>p1407</sup>, nobr<sup>p1407</sup>, noembed<sup>p1406</sup>, noframes<sup>p1406</sup>, plaintext<sup>p1406</sup>, rb<sup>p1407</sup>, rtc<sup>p1407</sup>, strike<sup>p1407</sup>, or tt<sup>p1407</sup>, then return HTMLElement<sup>p140</sup>.
- 3. If name is <u>listing<sup>p1406</sup></u> or  $xmp^{p1407}$ , then return <u>HTMLPreElement<sup>p230</sup></u>.
- 4. Otherwise, if this specification defines an interface appropriate for the <u>element type<sup>p45</sup></u> corresponding to the local name *name*, then return that interface.
- 5. If <u>other applicable specifications<sup>p71</sup></u> define an appropriate interface for *name*, then return the interface they define.
- 6. If name is a valid custom element name<sup>p755</sup>, then return HTMLElement<sup>p140</sup>.
- 7. Return <u>HTMLUnknownElement <sup>p140</sup></u>.

## Note

The use of HTMLElement<sup>p140</sup> instead of HTMLUnknownElement<sup>p140</sup> in the case of <u>valid custom element names<sup>p755</sup></u> is done to ensure that any potential future <u>upgrades<sup>p760</sup></u> only cause a linear transition of the element's prototype chain, from HTMLElement<sup>p140</sup> to a subclass, instead of a lateral one, from HTMLUnknownElement<sup>p140</sup> to an unrelated subclass.

Features shared between HTML and SVG elements use the <u>HTMLOrSVGELement<sup>p141</sup></u> interface mixin: [SVG]<sup>p1462</sup>

```
IDL interface mixin HTMLOrSVGELement {
    [SameObject] readonly attribute DOMStringMap dataset;
    attribute DOMString nonce; // intentionally no [CEReactions]
    [CEReactions] attribute boolean autofocus;
    [CEReactions] attribute long tabIndex;
    undefined focus(optional FocusOptions options = {});
    undefined blur();
};
```

## Example

An example of an element that is neither an HTML nor SVG element is one created as follows:

```
const el = document.createElementNS("some namespace", "example");
console.assert(el.constructor === Element);
```

# 3.2.3 HTML element constructors §p14

To support the <u>custom elements<sup>p744</sup></u> feature, all HTML elements have special constructor behavior. This is indicated via the [HTMLConstructor] IDL <u>extended attribute</u>. It indicates that the interface object for the given interface will have a specific behavior when called, as defined in detail below.

The [HTMLConstructor]<sup>p141</sup> extended attribute must take no arguments, and must only appear on constructor operations. It must appear only once on a constructor operation, and the interface must contain only the single, annotated constructor operation, and no others. The annotated constructor operation must be declared to take no arguments.

Interfaces declared with constructor operations that are annotated with the [HTMLConstructor]<sup>p141</sup> extended attribute have the following overridden constructor steps:

- 1. Let *registry* be the <u>current global object<sup>p1070</sup></u>'s <u>CustomElementRegistry<sup>p757</sup></u> object.
- 2. If <u>NewTarget</u> is equal to the <u>active function object</u>, then throw a <u>TypeError</u>.

#### Example

This can occur when a custom element is defined using an <u>element interface</u> as its constructor:

```
customElements.define("bad-1", HTMLButtonElement);
new HTMLButtonElement(); // (1)
document.createElement("bad-1"); // (2)
```

In this case, during the execution of HTMLButtonElement<sup>p562</sup> (either explicitly, as in (1), or implicitly, as in (2)), both the active function object and NewTarget are HTMLButtonElement<sup>p562</sup>. If this check was not present, it would be possible to create an instance of HTMLButtonElement<sup>p562</sup> whose local name was bad-1.

Let *definition* be the entry in *registry* with <u>constructor<sup>p756</sup></u> equal to <u>NewTarget</u>. If there is no such definition, then throw a <u>TypeError</u>.

## Note

Since there can be no entry in registry with a <u>constructor<sup>p756</sup></u> of undefined, this step also prevents HTML element constructors from being called as functions (since in that case <u>NewTarget</u> will be undefined).

- 4. Let *is value* be null.
- 5. If *definition*'s local name<sup>p756</sup> is equal to *definition*'s name<sup>p756</sup> (i.e., *definition* is for an autonomous custom element<sup>p754</sup>), then:
  - 1. If the <u>active function object</u> is not <u>HTMLElement<sup>p140</sup></u>, then throw a <u>TypeError</u>.

## Example

This can occur when a custom element is defined to not extend any local names, but inherits from a non-HTMLElement<sup>p140</sup> class:

customElements.define("bad-2", class Bad2 extends HTMLParagraphElement {});

In this case, during the (implicit) super() call that occurs when constructing an instance of Bad2, the <u>active</u> function object is <u>HTMLParagraphElement</u><sup>p226</sup>, not <u>HTMLElement</u><sup>p140</sup>.

- 6. Otherwise (i.e., if *definition* is for a <u>customized built-in element<sup>p754</sup></u>):
  - Let valid local names be the list of local names for elements defined in this specification or in <u>other applicable</u> specifications<sup>p71</sup> that use the <u>active function object</u> as their <u>element interface</u>.
  - 2. If valid local names does not contain definition's local name<sup>p756</sup>, then throw a TypeError.

#### Example

This can occur when a custom element is defined to extend a given local name but inherits from the wrong class:

```
customElements.define("bad-3", class Bad3 extends HTMLQuoteElement {}, { extends:
"p" });
```

In this case, during the (implicit) super() call that occurs when constructing an instance of Bad3, valid local names is the list containing  $q^{p263}$  and blockquote<sup>p232</sup>, but definition's local name<sup>p756</sup> is  $p^{p226}$ , which is not in that list.

- 3. Set *is value* to *definition*'s <u>name<sup>p756</sup></u>.
- 7. If *definition*'s <u>construction stack<sup>p756</sup></u> is empty, then:
  - 1. Let *element* be the result of internally creating a new object implementing the interface to which the active function object corresponds, given the current realm and NewTarget.
  - 2. Set *element*'s <u>node document</u> to the <u>current global object<sup>p1070</sup>'s associated Document</u><sup>p915</sup>.
  - 3. Set *element*'s <u>namespace</u> to the <u>HTML namespace</u>.
  - 4. Set *element*'s <u>namespace prefix</u> to null.
  - 5. Set element's local name to definition's local name<sup>p756</sup>.

- 6. Set element's custom element state to "custom".
- 7. Set *element*'s <u>custom element definition</u> to *definition*.
- 8. Set *element*'s <u>is value</u> to *is value*.
- 9. Return element.

This occurs when author script constructs a new custom element directly, e.g. via new MyCustomElement().

- 8. Let *prototype* be ? <u>Get(NewTarget</u>, "prototype").
- 9. If Type(prototype) is not Object, then:
  - 1. Let realm be ? <u>GetFunctionRealm(NewTarget</u>).
  - Set prototype to the interface prototype object of realm whose interface is the same as the interface of the active function object.

## Note

The realm of the <u>active function object</u> might not be realm, so we are using the more general concept of "the same interface" across realms; we are not looking for equality of <u>interface objects</u>. This fallback behavior, including using the realm of <u>NewTarget</u> and looking up the appropriate prototype there, is designed to match analogous behavior for the JavaScript built-ins and Web IDL's <u>internally create a new object implementing the interface</u> algorithm.

- 10. Let *element* be the last entry in *definition*'s <u>construction stack</u><sup>p756</sup>.
- 11. If element is an <u>already constructed marker<sup>p756</sup></u>, then throw an <u>"InvalidStateError" DOMException</u>.

## Example

This can occur when the author code inside the <u>custom element constructor  $p^{754}$  non-conformantly  $p^{753}$  creates another instance of the class being constructed, before calling super():</u>

```
let doSillyThing = true;
class DontDoThis extends HTMLElement {
  constructor() {
    if (doSillyThing) {
        doSillyThing = false;
        new DontDoThis();
        // Now the construction stack will contain an already constructed marker.
    }
    // This will then fail with an "InvalidStateError" DOMException:
    super();
    }
}
```

#### Example

This can also occur when author code inside the <u>custom element constructor<sup>p754</sup> non-conformantly<sup>p753</sup></u> calls super() twice, since per the JavaScript specification, this actually executes the superclass constructor (i.e. this algorithm) twice, before throwing an error:

```
class DontDoThisEither extends HTMLElement {
  constructor() {
    super();
    // This will throw, but not until it has already called into the HTMLElement
  constructor
    super();
  }
}
```

- 12. Perform ? element.[[SetPrototypeOf]](prototype).
- 13. Replace the last entry in *definition*'s construction stack<sup>p756</sup> with an *already constructed* marker<sup>p756</sup>.
- 14. Return element.

This step is normally reached when <u>upgrading<sup>p760</sup></u> a custom element; the existing element is returned, so that the super() call inside the <u>custom element constructor<sup>p754</sup></u> assigns that existing element to **this**.

In addition to the constructor behavior implied by [HTMLConstructor]<sup>p141</sup>, some elements also have <u>named constructors</u> (which are really factory functions with a modified prototype property).

## Example

Named constructors for HTML elements can also be used in an extends clause when defining a custom element constructor<sup>p754</sup>:

```
class AutoEmbiggenedImage extends Image {
   constructor(width, height) {
      super(width * 10, height * 10);
   }
}
customElements.define("auto-embiggened", AutoEmbiggenedImage, { extends: "img" });
const image = new AutoEmbiggenedImage(15, 20);
console.assert(image.width === 150);
console.assert(image.height === 200);
```

# 3.2.4 Element definitions Sp14

Each element in this specification has a definition that includes the following information:

## Categories

A list of categories<sup>p146</sup> to which the element belongs. These are used when defining the content models<sup>p145</sup> for each element.

## Contexts in which this element can be used

A *non-normative* description of where the element can be used. This information is redundant with the content models of elements that allow this one as a child, and is provided only as a convenience.

## Note

For simplicity, only the most specific expectations are listed.

For example, all <u>phrasing content<sup>p148</sup></u> is flow content<sup>p147</sup>. Thus, elements that are <u>phrasing content<sup>p148</sup></u> will only be listed as "where <u>phrasing content<sup>p148</sup></u> is expected", since this is the more-specific expectation. Anywhere that expects <u>flow content<sup>p147</sup></u> also expects <u>phrasing content<sup>p148</sup></u>, and thus also meets this expectation.

## Content model

A normative description of what content must be included as children and descendants of the element.

## Tag omission in text/html

A non-normative description of whether, in the  $text/html^{p1424}$  syntax, the  $start^{p1242}$  and  $end^{p1243}$  tags can be omitted. This information is redundant with the normative requirements given in the optional tags<sup>p1244</sup> section, and is provided in the element definitions only as a convenience.

## **Content attributes**

A normative list of attributes that may be specified on the element (except where otherwise disallowed), along with non-normative descriptions of those attributes. (The content to the left of the dash is normative, the content to the right of the dash is not.)

#### Accessibility considerations

For authors: Conformance requirements for use of ARIA <u>role<sup>p67</sup></u> and <u>aria-\*<sup>p67</sup></u> attributes are defined in ARIA in HTML. [ARIA]<sup>p1455</sup> [ARIAHTML]<sup>p1455</sup>

For implementers: User agent requirements for implementing accessibility API semantics are defined in *HTML Accessibility API Mappings*. [HTMLAAM]<sup>p1458</sup>

## DOM interface

A normative definition of a DOM interface that such elements must implement.

This is then followed by a description of what the element <u>represents<sup>p139</sup></u>, along with any additional normative conformance criteria that may apply to authors and implementations. Examples are sometimes also included.

## 3.2.4.1 Attributes $S^{p14}$

An attribute value is a string. Except where otherwise specified, attribute values on <u>HTML elements<sup>p45</sup></u> may be any string value, including the empty string, and there is no restriction on what text can be specified in such attribute values.

## 3.2.5 Content models §p14

Each element defined in this specification has a content model: a description of the element's expected <u>contents</u><sup>p145</sup>. An <u>HTML</u> element<sup>p45</sup> must have contents that match the requirements described in the element's content model. The **contents** of an element are its children in the DOM.

ASCII whitespace is always allowed between elements. User agents represent these characters between elements in the source markup as <u>Text</u> nodes in the DOM. Empty <u>Text</u> nodes and <u>Text</u> nodes consisting of just sequences of those characters are considered **inter-element whitespace**.

Inter-element whitespace<sup>p145</sup>, comment nodes, and processing instruction nodes must be ignored when establishing whether an element's contents match the element's content model or not, and must be ignored when following algorithms that define document and element semantics.

### Note

Thus, an element A is said to be preceded or followed by a second element B if A and B have the same parent node and there are no other element nodes or Text nodes (other than inter-element whitespace<sup>p145</sup>) between them. Similarly, a node is the only child of an element if that element contains no other nodes other than inter-element whitespace<sup>p145</sup>, comment nodes, and processing instruction nodes.

Authors must not use <u>HTML elements<sup>P45</sup></u> anywhere except where they are explicitly allowed, as defined for each element, or as explicitly required by other specifications. For XML compound documents, these contexts could be inside elements from other namespaces, if those elements are defined as providing the relevant contexts.

#### Example

The Atom Syndication Format defines a content element. When its type attribute has the value xhtml, The Atom Syndication Format requires that it contain a single HTML  $div^{p253}$  element. Thus, a  $div^{p253}$  element is allowed in that context, even though this is not explicitly normatively stated by this specification. [ATOM]<sup>p1455</sup>

In addition, <u>HTML elements<sup>p45</sup></u> may be orphan nodes (i.e. without a parent node).

#### Example

For example, creating a  $td^{p490}$  element and storing it in a global variable in a script is conforming, even though  $td^{p490}$  elements are otherwise only supposed to be used inside  $tr^{p480}$  elements.

```
var data = {
   name: "Banana",
   cell: document.createElement('td'),
```

### 3.2.5.1 The "nothing" content model Sp14

When an element's content model is **nothing**, the element must contain no <u>Text</u> nodes (other than <u>inter-element whitespace <sup>p145</sup></u>) and no element nodes.

### Note

Most HTML elements whose content model is "nothing" are also, for convenience, <u>void elements<sup>p1241</sup></u> (elements that have no <u>end</u>  $tag^{p1243}$  in the <u>HTML syntax<sup>p1240</sup></u>). However, these are entirely separate concepts.

#### 3.2.5.2 Kinds of content $S^{p14}$

Each element in HTML falls into zero or more **categories** that group elements with similar characteristics together. The following broad categories are used in this specification:

- Metadata content<sup>p147</sup>
- Flow content<sup>p147</sup>
- Sectioning content<sup>p147</sup>
- Heading content<sup>p147</sup>
- Phrasing content<sup>p148</sup>
- Embedded content<sup>p148</sup>
- Interactive content
   <sup>p148</sup>

## Note

Some elements also fall into other categories, which are defined in other parts of this specification.

These categories are related as follows:

Sectioning content, heading content, phrasing content, embedded content, and interactive content are all types of flow content. Metadata is sometimes flow content. Metadata and interactive content are sometimes phrasing content. Embedded content is also a type of phrasing content, and sometimes is interactive content.

Other categories are also used for specific purposes, e.g. form controls are specified using a number of categories to define common requirements. Some elements have unique requirements and do not fit into any particular category.

3.2.5.2.1 Metadata content §p14

**Metadata content** is content that sets up the presentation or behavior of the rest of the content, or that sets up the relationship of the document with other documents, or that conveys other "out of band" information.

 $\Rightarrow$  base<sup>p172</sup>, link<sup>p174</sup>, meta<sup>p186</sup>, noscript<sup>p664</sup>, script<sup>p648</sup>, style<sup>p197</sup>, template<sup>p666</sup>, title<sup>p171</sup>

Elements from other namespaces whose semantics are primarily metadata-related (e.g. RDF) are also metadata content<sup>p147</sup>.

## Example

```
</head>
<body>
<h1>My home page</h1>
I like playing with string, I guess. Sister says squirrels are fun
too so sometimes I follow her to play with them.
</body>
</html>
```

This isn't possible in the HTML serialization, however.

## 3.2.5.2.2 Flow content §<sup>p14</sup>

Most elements that are used in the body of documents and applications are categorized as flow content.

 $\Rightarrow a^{p254}, abbr^{p266}, address^{p219}, area^{p468} (if it is a descendant of a map^{p466} element), article^{p203}, aside^{p211}, audio^{p407}, b^{p289}, bdi^{p293}, bdo^{p294}, blockquote^{p232}, br^{p296}, button^{p561}, canvas^{p671}, cite^{p262}, code^{p283}, data^{p275}, datalist^{p570}, del^{p335}, details^{p632}, dfn^{p265}, dialog^{p642}, div^{p253}, dl^{p241}, em^{p257}, embed^{p396}, fieldset^{p589}, figure^{p246}, footer^{p217}, form^{p510}, hl^{p213}, h2^{p213}, h3^{p213}, h4^{p213}, h5^{p213}, h6^{p213}, header^{p215}, hgroup^{p215}, hr^{p228}, i^{p288}, iframe^{p387}, img^{p343}, input^{p517}, ins^{p34}, kbd^{p266}, label^{p514}, link^{p174} (if it is allowed in the body^{p176}), main^{p250} (if it is a hierarchically correct main element^{p250}), map^{p466}, mark^{p291}, MathML math, menu^{p237}, meta^{p186} (if the itemprop^{p789} attribute is present), meter^{p584}, nav^{p208}, noscript^{p644}, object^{p398}, ol^{p235}, output^{p580}, p^{p226}, picture^{p339}, pre^{p230}, progress^{p582}, q^{p263}, ruby^{p267}, s^{p261}, samp^{p285}, script^{p648}, search^{p251}, section^{p206}, select^{p564}, slot^{p669}, small^{p259}, strong^{p258}, sub^{p287}, sup^{p287}, SVG svg, table^{p474}, template^{p666}, textarea^{p575}, time^{p276}, u^{p290}, ul^{p236}, var^{p284}, video^{p403}, wbr^{p297}, autonomous custom elements^{p754}, text^{p148}$ 

#### 3.2.5.2.3 Sectioning content §p14

Sectioning content is content that defines the scope of header<sup>p215</sup> and footer<sup>p217</sup> elements.

⇒ article<sup>p203</sup>, aside<sup>p211</sup>, nav<sup>p208</sup>, section<sup>p206</sup>

### 3.2.5.2.4 Heading content §p14

**Heading content** defines the heading of a section (whether explicitly marked up using <u>sectioning content<sup>p147</sup></u> elements, or implied by the heading content itself).

## 3.2.5.2.5 Phrasing content §<sup>p14</sup>

**Phrasing content** is the text of the document, as well as elements that mark up that text at the intra-paragraph level. Runs of phrasing content<sup>p148</sup> form paragraphs<sup>p150</sup>.

 $\Rightarrow a^{p254}, abbr^{p266}, area^{p468} (if it is a descendant of a map^{p466} element), audio^{p407}, b^{p289}, bdi^{p293}, bdo^{p294}, br^{p296}, button^{p561}, canvas^{p671}, cite^{p262}, code^{p283}, data^{p275}, datalist^{p570}, del^{p335}, dfn^{p265}, em^{p257}, embed^{p396}, i^{p288}, iframe^{p387}, img^{p343}, input^{p517}, ins^{p334}, kbd^{p266}, label^{p514}, link^{p174} (if it is allowed in the body^{p176}), map^{p466}, mark^{p291}, MathML math, meta^{p186} (if the itemprop^{p789} attribute is present), meter^{p584}, noscript^{p664}, object^{p398}, output^{p580}, picture^{p339}, progress^{p582}, q^{p263}, ruby^{p267}, s^{p261}, samp^{p285}, script^{p648}, select^{p564}, slot^{p669}, small^{p259}, span^{p295}, strong^{p258}, sub^{p287}, sup^{p287}, SVG svg, template^{p666}, textarea^{p575}, time^{p276}, u^{p290}, var^{p284}, video^{p403}, wbr^{p297}, autonomous custom elements^{p754}, text^{p148}$ 

#### Note

Most elements that are categorized as phrasing content can only contain elements that are themselves categorized as phrasing content, not any flow content.

**Text**, in the context of content models, means either nothing, or <u>Text</u> nodes.  $\underline{\text{Text}}^{p148}$  is sometimes used as a content model on its own, but is also <u>phrasing content</u><sup>p148</sup>, and can be <u>inter-element whitespace</u><sup>p145</sup> (if the <u>Text</u> nodes are empty or contain just <u>ASCII</u> whitespace).

Text nodes and attribute values must consist of scalar values, excluding noncharacters, and controls other than ASCII whitespace. This specification includes extra constraints on the exact value of Text nodes and attribute values depending on their precise context.

### 3.2.5.2.6 Embedded content §p14

**Embedded content** is content that imports another resource into the document, or content from another vocabulary that is inserted into the document.

⇒ audio<sup>p407</sup>, canvas<sup>p671</sup>, embed<sup>p396</sup>, iframe<sup>p387</sup>, img<sup>p343</sup>, MathML math, object<sup>p398</sup>, picture<sup>p339</sup>, SVG svg, video<sup>p403</sup>

Elements that are from namespaces other than the <u>HTML namespace</u> and that convey content but not metadata, are <u>embedded</u> <u>content</u><sup>p148</sup> for the purposes of the content models defined in this specification. (For example, MathML or SVG.)

Some embedded content elements can have **fallback content**: content that is to be used when the external resource cannot be used (e.g. because it is of an unsupported format). The element definitions state what the fallback is, if any.

## 3.2.5.2.7 Interactive content §p14

Interactive content is content that is specifically intended for user interaction.

 $\Rightarrow a^{p254} \text{ (if the href}^{p299} \text{ attribute is present), audio}^{p407} \text{ (if the controls}^{p460} \text{ attribute is present), button}^{p561}, details}^{p632}, embed}^{p396}, iframe}^{p396}, iframe}^{p387}, img}^{p343} \text{ (if the usemap}^{p470} \text{ attribute is present), input}^{p517} \text{ (if the type}^{p519} \text{ attribute is not in the} Hidden}^{p523} \text{ state), label}^{p514}, select}^{p564}, textarea}^{p575}, yideo}^{p403} \text{ (if the controls}^{p460} \text{ attribute is present)}$ 

### 3.2.5.2.8 Palpable content §p14

As a general rule, elements whose content model allows any flow content  $p^{147}$  or phrasing content  $p^{148}$  should have at least one node in its contents  $p^{145}$  that is **palpable content** and that does not have the hidden  $p^{818}$  attribute specified.

#### Note

<u>Palpable content<sup>p148</sup></u> makes an element non-empty by providing either some descendant non-empty  $text^{p148}$ , or else something users can hear (audio<sup>p407</sup> elements) or view (video<sup>p403</sup>, img<sup>p343</sup>, or canvas<sup>p671</sup> elements) or otherwise interact with (for example, interactive form controls).

This requirement is not a hard requirement, however, as there are many cases where an element can be empty legitimately, for example when it is used as a placeholder which will later be filled in by a script, or when the element is part of a template and would on most pages be filled in but on some pages is not relevant.

Conformance checkers are encouraged to provide a mechanism for authors to find elements that fail to fulfill this requirement, as an authoring aid.

The following elements are palpable content:

 $\Rightarrow a^{p254}, abbr^{p266}, address^{p219}, article^{p203}, aside^{p211}, audio^{p407} (if the controls^{p460} attribute is present), b^{p289}, bdi^{p293}, bdo^{p294}, blockquote^{p232}, button^{p561}, canvas^{p671}, cite^{p262}, code^{p283}, data^{p275}, del^{p335}, details^{p632}, dfn^{p265}, div^{p253}, dl^{p241} (if the element's children include at least one name-value group), em^{p257}, embed^{p396}, fieldset^{p589}, figure^{p246}, footer^{p217}, form^{p510}, h1^{p213}, h2^{p213}, h4^{p213}, h5^{p213}, h6^{p213}, header^{p215}, hgroup^{p215}, i^{p288}, iframe^{p387}, img^{p343}, input^{p517} (if the type^{p519} attribute is$ *not* $in the Hidden^{p523} state), ins^{p334}, kbd^{p266}, label^{p514}, main^{p256}, map^{466}, mark^{p291}, MathML.math, menu^{p237} (if the element's children include at least one li^{p238} element), meter^{p584}, nav^{p208}, object^{p398}, ol^{p235} (if the element's children include at least one li^{p238}, progress^{p582}, q^{p263}, ruby^{p267}, s^{p261}, samp^{p285}, search^{p251}, section^{p206}, select^{p564}, small^{p259}, strong^{p258}, sub^{p287}, sup^{p287}, SVG svg, table^{p474}, textarea^{p575}, time^{p276}, u^{p290}, ul^{p236} (if the element's children include at least one li^{p238} element), var^{p284}, video^{p403}, autonomous custom elements^{p754}, text^{p148}$  that is not inter-element whitespace^{p145}

## 3.2.5.2.9 Script-supporting elements §<sup>p14</sup>

**Script-supporting elements** are those that do not <u>represent<sup>p139</sup></u> anything themselves (i.e. they are not rendered), but are used to support scripts, e.g. to provide functionality for the user.

The following elements are script-supporting elements:

 $\Rightarrow$  script<sup>p648</sup>, template<sup>p666</sup>

## 3.2.5.3 Transparent content models $\delta^{p14}$

Some elements are described as **transparent**; they have "transparent" in the description of their content model. The content model of a <u>transparent</u><sup>p149</sup> element is derived from the content model of its parent element: the elements required in the part of the content model that is "transparent" are the same elements as required in the part of the content model of the transparent element in which the transparent element finds itself.

#### Example

For instance, an  $ins^{p334}$  element inside a <u>ruby</u><sup>p267</sup> element cannot contain an <u>rt<sup>p273</sup></u> element, because the part of the <u>ruby</u><sup>p267</sup> element's content model that allows <u>ins</u><sup>p334</sup> elements is the part that allows <u>phrasing content</u><sup>p148</sup>, and the <u>rt<sup>p273</sup></u> element is not <u>phrasing content</u><sup>p148</sup>.

### Note

In some cases, where transparent elements are nested in each other, the process has to be applied iteratively.

#### Example

Consider the following markup fragment:

```
<object><param><ins><map><a href="/">Apples</a></map></ins></object>
```

To check whether "Apples" is allowed inside the  $a^{p254}$  element, the content models are examined. The  $a^{p254}$  element's content model is transparent, as is the map<sup>p466</sup> element's, as is the ins<sup>p334</sup> element's, as is the part of the <u>object<sup>p398</sup></u> element's in which the ins<sup>p334</sup> element is found. The <u>object<sup>p398</sup></u> element is found in the  $p^{p226}$  element, whose content model is phrasing content<sup>p148</sup>. Thus, "Apples" is allowed, as text is phrasing content.

When a transparent element has no parent, then the part of its content model that is "transparent" must instead be treated as accepting any flow content p147.

## 3.2.5.4 Paragraphs § p15

#### Note

The term  $paragraph^{p150}$  as defined in this section is used for more than just the definition of the  $p^{p226}$  element. The  $paragraph^{p150}$  concept defined here is used to describe how to interpret documents. The  $p^{p226}$  element is merely one of several ways of marking up a  $paragraph^{p150}$ .

A **paragraph** is typically a run of <u>phrasing content<sup>p148</sup></u> that forms a block of text with one or more sentences that discuss a particular topic, as in typography, but can also be used for more general thematic grouping. For instance, an address is also a paragraph, as is a part of a form, a byline, or a stanza in a poem.

#### Example

In the following example, there are two paragraphs in a section. There is also a heading, which contains phrasing content that is not a paragraph. Note how the comments and inter-element whitespace<sup>p145</sup> do not form paragraphs.

Paragraphs in flow content<sup>p147</sup> are defined relative to what the document looks like without the  $a^{p254}$ ,  $ins^{p334}$ ,  $del^{p335}$ , and  $map^{p466}$  elements complicating matters, since those elements, with their hybrid content models, can straddle paragraph boundaries, as shown in the first two examples below.

## Note

Generally, having elements straddle paragraph boundaries is best avoided. Maintaining such markup can be difficult.

## Example

The following example takes the markup from the earlier example and puts  $ins^{p334}$  and  $del^{p335}$  elements around some of the markup to show that the text was changed (though in this case, the changes admittedly don't make much sense). Notice how this example has exactly the same paragraphs as the previous one, despite the  $ins^{p334}$  and  $del^{p335}$  elements — the  $ins^{p334}$  element straddles the heading and the first paragraph, and the  $del^{p335}$  element straddles the boundary between the two paragraphs.

Let view be a view of the DOM that replaces all  $a^{p254}$ ,  $ins^{p334}$ ,  $del^{p335}$ , and  $map^{p466}$  elements in the document with their contents<sup>p145</sup>. Then, in view, for each run of sibling phrasing content<sup>p148</sup> nodes uninterrupted by other types of content, in an element that accepts content other than phrasing content<sup>p148</sup> as well as phrasing content<sup>p148</sup>, let *first* be the first node of the run, and let *last* be the last node of the run. For each such run that consists of at least one node that is neither <u>embedded content<sup>p148</sup></u> nor <u>inter-element</u> whitespace<sup>p145</sup>, a paragraph exists in the original DOM from immediately before *first* to immediately after *last*. (Paragraphs can thus span across  $a^{p254}$ ,  $ins^{p334}$ ,  $del^{p335}$ , and  $map^{p466}$  elements.)

Conformance checkers may warn authors of cases where they have paragraphs that overlap each other (this can happen with <u>object<sup>p398</sup></u>, <u>video<sup>p403</sup></u>, <u>audio<sup>p407</sup></u>, and <u>canvas<sup>p671</sup></u> elements, and indirectly through elements in other namespaces that allow HTML to be further embedded therein, like <u>SVG svg</u> or <u>MathML math</u>).

A <u>paragraph</u><sup>p150</sup> is also formed explicitly by  $p^{p226}$  elements.

#### Note

The  $p^{p^{226}}$  element can be used to wrap individual paragraphs when there would otherwise not be any content other than phrasing content to separate the paragraphs from each other.

## Example

In the following example, the link spans half of the first paragraph, all of the heading separating the two paragraphs, and half of the second paragraph. It straddles the paragraphs and the heading.

```
<header>
Welcome!
<a href="about.html">
 This is home of...
 <h1>The Falcons!</h1>
 The Lockheed Martin multirole jet fighter aircraft!
</a>
This page discusses the F-16 Fighting Falcon's innermost secrets.
</header>
```

Here is another way of marking this up, this time showing the paragraphs explicitly, and splitting the one link element into three:

```
<header>
Welcome! <a href="about.html">This is home of...</a>
<h1><a href="about.html">The Falcons!</a></h1>
<a href="about.html">The Lockheed Martin multirole jet
fighter aircraft!</a> This page discusses the F-16 Fighting
Falcon's innermost secrets.
</header>
```

## Example

It is possible for paragraphs to overlap when using certain elements that define fallback content. For example, in the following section:

```
<section>
```

```
<h2>My Cats</h2>
You can play with my cat simulator.
<object data="cats.sim">
 To see the cat simulator, use one of the following links:
 <a href="cats.sim">Download simulator file</a>
  <a href="https://sims.example.com/watch?v=LYds5xY4INU">Use online simulator</a>
 Alternatively, upgrade to the Mellblom Browser.
</object>
I'm quite proud of it.
</section>
```

There are five paragraphs:

- 1. The paragraph that says "You can play with my cat simulator. object I'm quite proud of it.", where object is the object p398 element.
- The paragraph that says "To see the cat simulator, use one of the following links:".
   The paragraph that says "Download simulator file".
- The paragraph that says "Use online simulator".
- 5. The paragraph that says "Alternatively, upgrade to the Mellblom Browser.".

The first paragraph is overlapped by the other four. A user agent that supports the "cats.sim" resource will only show the first one, but a user agent that shows the fallback will confusingly show the first sentence of the first paragraph as if it was in the same paragraph as the second one, and will show the last paragraph as if it was at the start of the second sentence of the first paragraph.

To avoid this confusion, explicit  $p^{\frac{p}{226}}$  elements can be used. For example:

```
<section>
<h2>My Cats</h2>
You can play with my cat simulator.
<object data="cats.sim">
```

```
To see the cat simulator, use one of the following links:

<a href="cats.sim">Download simulator file</a>
<a href="https://sims.example.com/watch?v=LYds5xY4INU">Use online simulator</a>

Alternatively, upgrade to the Mellblom Browser.
</object>
I'm quite proud of it.
</section>
```

## 3.2.6 Global attributes §P15

MDN

The following attributes are common to and may be specified on all <u>HTML elements<sup>p45</sup></u> (even those not defined in this specification):

- accesskey<sup>p844</sup>
- autocapitalize<sup>p852</sup>
- autofocus<sup>p842</sup>
- <u>contenteditable<sup>p846</sup></u>
- <u>dir<sup>p158</sup></u>
- draggable<sup>p877</sup>
- enterkeyhint<sup>p854</sup>
- hidden<sup>p818</sup>
- inert<sup>p822</sup>
- inputmode<sup>p854</sup>
- is<sup>p754</sup>
- itemid<sup>p788</sup>
- itemprop<sup>p789</sup>
- itemref<sup>p788</sup>
- itemscope<sup>p787</sup>
- itemtype<sup>p787</sup>
- <u>lang</u><sup>p15</sup>
- nonce<sup>p99</sup>
   popover<sup>p878</sup>
- spellcheck<sup>p849</sup>
- style<sup>p161</sup>
- tabindex<sup>p832</sup>
- title<sup>p155</sup>
- translate<sup>p157</sup>
- writingsuggestions<sup>p851</sup>

These attributes are only defined by this specification as attributes for <u>HTML elements<sup>p45</sup></u>. When this specification refers to elements having these attributes, elements from namespaces that are not defined as having these attributes must not be considered as being elements with these attributes.

### Example

For example, in the following XML fragment, the "bogus" element does not have a  $dir^{p158}$  attribute as defined in this specification, despite having an attribute with the literal name "dir". Thus, the directionality<sup>p158</sup> of the inner-most span<sup>p295</sup> element is 'rtl<sup>p158</sup>', inherited from the  $div^{p253}$  element indirectly through the "bogus" element.

```
<div xmlns="http://www.w3.org/1999/xhtml" dir="rtl">
  <bogus xmlns="https://example.net/ns" dir="ltr">
  <span xmlns="http://www.w3.org/1999/xhtml">
  </span>
  </bogus>
</div>
```

DOM defines the user agent requirements for the class, id, and slot attributes for any element in any namespace. [DOM]<sup>p1458</sup>

The <u>class<sup>p152</sup></u>, id<sup>p152</sup>, and <u>slot<sup>p152</sup></u> attributes may be specified on all <u>HTML elements<sup>p45</sup></u>.

When specified on <u>HTML elements<sup>p45</sup></u>, the <u>class<sup><math>p152</sup></u> attribute must have a value that is a <u>set of space-separated tokens<sup><math>p93</sup></u> representing <sup>152</sup></u></sup></u></sup></u></sup>

the various classes that the element belongs to.

#### Note

Assigning classes to an element affects class matching in selectors in CSS, the getElementsByClassName() method in the DOM, and other such features.

There are no additional restrictions on the tokens authors can use in the class<sup>152</sup> attribute, but authors are encouraged to use values that describe the nature of the content, rather than values that describe the desired presentation of the content.

When specified on HTML elements<sup>p45</sup>, the id<sup>p152</sup> attribute value must be unique amongst all the IDs in the element's tree and must contain at least one character. The value must not contain any ASCII whitespace.

### Note

The  $id^{p152}$  attribute specifies its element's <u>unique identifier (ID)</u>.

There are no other restrictions on what form an ID can take; in particular, IDs can consist of just digits, start with a digit, start with an underscore, consist of just punctuation, etc.

An element's unique identifier can be used for a variety of purposes, most notably as a way to link to specific parts of a document using fragments, as a way to target an element when scripting, and as a way to style a specific element from CSS.

Identifiers are opaque strings. Particular meanings should not be derived from the value of the id<sup>1152</sup> attribute.

There are no conformance requirements for the slot<sup>p152</sup> attribute specific to HTML elements<sup>p45</sup>.

## Note

The slot<sup>p152</sup> attribute is used to assign a slot to an element: an element with a slot<sup>p152</sup> attribute is assigned to the slot created by the slot<sup>p669</sup> element whose <u>name<sup>p670</sup></u> attribute's value matches that slot<sup>p152</sup> attribute's value — but only if that slot<sup>p669</sup> element finds itself in the shadow tree whose root's host has the corresponding slot<sup>p152</sup> attribute value.

To enable assistive technology products to expose a more fine-grained interface than is otherwise possible with HTML elements and attributes, a set of <u>annotations for assistive technology products<sup>p168</sup></u> can be specified (the ARIA <u>role<sup>p67</sup></u> and <u>aria-\*<sup>p67</sup></u> attributes). [ARIA]<sup>p1455</sup>

The following event handler content attributes<sup>p1119</sup> may be specified on any HTML element<sup>p45</sup>:

- onauxclick<sup>p1125</sup>
- onbeforeinput<sup>p1125</sup>
- onbeforematch<sup>p1125</sup>
- onbeforetoggle<sup>p1125</sup>
- onblur<sup>p1126</sup>\*
- oncancel<sup>p1125</sup>
- oncanplay<sup>p1125</sup>
- oncanplaythrough<sup>p1125</sup>
- onchange<sup>p1125</sup> •
- onclick<sup>p1125</sup>
- onclose<sup>p1125</sup>
- <u>oncontextlost</u><sup>p1125</sup>
- <u>oncontextmenu</u><sup>p1125</sup>
- oncontextrestored<sup>p1125</sup>
- oncopy<sup>p1125</sup> ٠
- oncuechange<sup>p1125</sup> ٠
- oncut<sup>p1125</sup>
- ondblclick<sup>p1125</sup>
- ondrag<sup>p1125</sup>
- ondragend<sup>p1125</sup>
- ondragenter<sup>p1125</sup> •
- ondragleave<sup>p1125</sup>
- ondragover<sup>p1125</sup>
- ondragstart<sup>p1125</sup> •
- ond rop<sup>p112</sup> •
- ondurationchange<sup>p1125</sup>
- onemptied<sup>p1125</sup> ٠
- onended p1125

- <u>onerror<sup>p1126</sup>\*</u>
- onfocus<sup>p1126</sup>\*
- onformdata<sup>p1125</sup>
- oninput<sup>p1125</sup>
- oninvalid<sup>p1125</sup>
- onkeydown<sup>p1125</sup>
- onkeypress<sup>p1125</sup>
- onkevup<sup>p1125</sup>
- onload <sup>p1126</sup>\*
- onloadeddata<sup>p1125</sup>
- onloadedmetadata<sup>p1125</sup>
- onloadstart<sup>p1125</sup>
- onmousedown<sup>p1125</sup>
- <u>onmouseenter</u><sup>p1125</sup>
- onmouseleave<sup>p1125</sup>
- onmousemove<sup>p1125</sup>
- onmouseout p1125
- onmouseover<sup>p1125</sup>
- onmouseup<sup>p1125</sup>
   onpaste<sup>p1125</sup>
- onpause p1125
- onplay<sup>p1125</sup>
- onplaying p1125
- onprogress p1125
- onratechange<sup>p1125</sup>
- <u>onreset</u><sup>p112</sup>
- onresize<sup>p1126</sup>\*
- onscroll<sup>p1126</sup>\*
- onscrollend<sup>p1126</sup>\*
- onsecuritypolicyviolation<sup>p1126</sup>
- onseeked<sup>p1</sup>
- onseeking<sup>p1126</sup>
- onselect p1126
- onslotchange<sup>p1126</sup>
- onstalled<sup>p1126</sup>
- onsubmit<sup>p1126</sup>
- onsuspend<sup>p1126</sup>
- ontimeupdate<sup>p1126</sup>
- ontoggle<sup>p1126</sup> • onvolumechange<sup>p1126</sup>
- onwaiting<sup>p112</sup>
- onwheel<sup>p1126</sup>

### Note

The attributes marked with an asterisk have a different meaning when specified on body<sup>p202</sup> elements as those elements expose event handlers<sup>p1117</sup> of the Window<sup>p913</sup> object with the same names.

#### Note

While these attributes apply to all elements, they are not useful on all elements. For example, only media elements<sup>p411</sup> will ever receive a volumechange<sup>p465</sup> event fired by the user agent.

Custom data attributes <sup>p162</sup> (e.g. data-foldername or data-msgid) can be specified on any HTML element<sup>p45</sup>, to store custom data, state, annotations, and similar, specific to the page.

In HTML documents, elements in the HTML namespace may have an xmlns attribute specified, if, and only if, it has the exact value "http://www.w3.org/1999/xhtml". This does not apply to XML documents.

## Note

In HTML, the xmlns attribute has absolutely no effect. It is basically a talisman. It is allowed merely to make migration to and from XML mildly easier. When parsed by an HTML parser<sup>p1252</sup>, the attribute ends up in no namespace, not the "http://www.w3.org/ 2000/xmlns/" namespace like namespace declaration attributes in XML do.

## Note

In XML, an xmlns attribute is part of the namespace declaration mechanism, and an element cannot actually have an xmlns attribute in no namespace specified.

*XML* also allows the use of the <u>xml:space</u> attribute in the <u>XML namespace</u> on any element in an <u>XML document</u>. This attribute has no effect on <u>HTML elements<sup>p45</sup></u>, as the default behavior in HTML is to preserve whitespace. [XML]<sup>p1464</sup>

## Note

There is no way to serialize the <u>xml:space</u> attribute on <u>HTML elements<sup>p45</sup></u> in the <u>text/html<sup>p1424</sup></u> syntax.

## 3.2.6.1 The title<sup>p155</sup> attribute §<sup>p15</sup>

The **title** attribute <u>represents<sup>p139</sup></u> advisory information for the element, such as would be appropriate for a tooltip. On a link, this could be the title or a description of the target resource; on an image, it could be the image credit or a description of the image; on a paragraph, it could be a footnote or commentary on the text; on a citation, it could be further information about the source; on interactive content<sup>p148</sup>, it could be a label for, or instructions for, use of the element; and so forth. The value is text.

#### Note

Relying on the <u>title<sup>p155</sup></u> attribute is currently discouraged as many user agents do not expose the attribute in an accessible manner as required by this specification (e.g., requiring a pointing device such as a mouse to cause a tooltip to appear, which excludes keyboard-only users and touch-only users, such as anyone with a modern phone or tablet).

If this attribute is omitted from an element, then it implies that the <u>title<sup>p155</sup></u> attribute of the nearest ancestor <u>HTML element<sup>p45</sup></u> with a <u>title<sup>p155</sup></u> attribute set is also relevant to this element. Setting the attribute overrides this, explicitly stating that the advisory information of any ancestors is not relevant to this element. Setting the attribute to the empty string indicates that the element has no advisory information.

If the <u>title<sup>p155</sup></u> attribute's value contains U+000A LINE FEED (LF) characters, the content is split into multiple lines. Each U+000A LINE FEED (LF) character represents a line break.

#### Example

Caution is advised with respect to the use of newlines in <u>title<sup>p155</sup></u> attributes.

For instance, the following snippet actually defines an abbreviation's expansion with a line break in it:

```
My logs show that there was some interest in <abbr title="Hypertext Transport Protocol">HTTP</abbr> today.
```

Some elements, such as  $link^{p174}$ ,  $abbr^{p266}$ , and  $input^{p517}$ , define additional semantics for the  $title^{p155}$  attribute beyond the semantics described above.

The **advisory information** of an element is the value that the following algorithm returns, with the algorithm being aborted once a value is returned. When the algorithm returns the empty string, then there is no advisory information.

- 1. If the element has a **title**<sup>p155</sup> attribute, then return the result of running <u>normalize newlines</u> on its value.
- 2. If the element has a parent element, then return the parent element's advisory information<sup>p155</sup>.
- 3. Return the empty string.

User agents should inform the user when elements have advisory information<sup>p155</sup>, otherwise the information would not be discoverable.

The **title** IDL attribute must <u>reflect<sup>p102</sup></u> the <u>title<sup>p155</sup></u> content attribute.

## 3.2.6.2 The lang<sup>p155</sup> and xml:lang attributes §<sup>p15</sup>

The lang attribute (in no namespace) specifies the primary language for the element's contents and for any of the element's attributes that contain text. Its value must be a valid BCP 47 language tag, or the empty string. Setting the attribute to the empty string indicates that the primary language is unknown. [BCP47]<sup>p1455</sup>

The lang attribute in the XML namespace is defined in XML. [XML]<sup>p1464</sup>

If these attributes are omitted from an element, then the language of this element is the same as the language of its parent element, if any (except for <u>slot</u><sup>p669</sup> elements in a <u>shadow tree</u>).

The lang<sup>p155</sup> attribute in no namespace may be used on any HTML element<sup>p45</sup>.

The <u>lang attribute in the XML namespace</u> may be used on <u>HTML elements<sup>p45</sup></u> in <u>XML documents</u>, as well as elements in other namespaces if the relevant specifications allow it (in particular, MathML and SVG allow <u>lang attributes in the XML namespace</u> to be specified on their elements). If both the <u>lang<sup>p155</sup></u> attribute in no namespace and the <u>lang attribute in the XML namespace</u> are specified on the same element, they must have exactly the same value when compared in an <u>ASCII case-insensitive</u> manner.

Authors must not use the lang attribute in the XML namespace on HTML elements<sup>p45</sup></sup> in HTML documents. To ease migration to and from XML, authors may specify an attribute in no namespace with no prefix and with the literal localname "xml:lang" on HTML elements<sup>p45</sup> in HTML documents, but such attributes must only be specified if a lang<sup>p155</sup> attribute in no namespace is also specified, and both attributes must have the same value when compared in an ASCIL case-insensitive manner.

## Note

The attribute in no namespace with no prefix and with the literal localname "xml:lang" has no effect on language processing.

To determine the **language** of a node, user agents must use the first appropriate step in the following list:

→ If the node is an element that has a lang attribute in the XML namespace set

Use the value of that attribute.

→ If the node is an <u>HTML element<sup>p45</sup></u> or an element in the <u>SVG namespace</u>, and it has a <u>lang<sup>p155</sup></u> in no namespace attribute set

Use the value of that attribute.

→ If the node's parent is a <u>shadow root</u>

Use the language<sup>p156</sup> of that shadow root's host.

Use the language<sup>p156</sup> of that parent element.

### → Otherwise

If there is a <u>pragma-set default language<sup>p193</sup></u> set, then that is the language of the node. If there is no <u>pragma-set default</u> language<sup>p193</sup> set, then language information from a higher-level protocol (such as HTTP), if any, must be used as the final fallback language instead. In the absence of any such language information, and in cases where the higher-level protocol reports multiple languages, the language of the node is unknown, and the corresponding language tag is the empty string.

If the resulting value is not a recognized language tag, then it must be treated as an unknown language having the given language tag, distinct from all other languages. For the purposes of round-tripping or communicating with other services that expect language tags, user agents should pass unknown language tags through unmodified, and tagged as being BCP 47 language tags, so that subsequent services do not interpret the data as another type of language description. [BCP47]<sup>p1455</sup>

#### Example

Thus, for instance, an element with lang="xyzzy" would be matched by the selector :lang(xyzzy) (e.g. in CSS), but it would not be matched by :lang(abcde), even though both are equally invalid. Similarly, if a web browser and screen reader working in unison communicated about the language of the element, the browser would tell the screen reader that the language was "xyzzy", even if it knew it was invalid, just in case the screen reader actually supported a language with that tag after all. Even if the screen reader supported both BCP 47 and another syntax for encoding language names, and in that other syntax the string "xyzzy" was a way to denote the Belarusian language, it would be *incorrect* for the screen reader to then start treating text as Belarusian, because "xyzzy" is not how Belarusian is described in BCP 47 codes (BCP 47 uses the code "be" for Belarusian).

If the resulting value is the empty string, then it must be interpreted as meaning that the language of the node is explicitly unknown.

User agents may use the element's language to determine proper processing or rendering (e.g. in the selection of appropriate fonts or pronunciations, for dictionary selection, or for the user interfaces of form controls such as date pickers).

## 3.2.6.3 The translate<sup>p157</sup> attribute §<sup>p15</sup>

The translate attribute is used to specify whether an element's attribute values and the values of its Text node children are to be more translated when the page is localized, or whether to leave them unchanged. It is an attribute is an enumerated attribute<sup>p74</sup> with the following keywords and states:

Keyword	State	Brief description
yes	yes	Sets translation mode <sup>p157</sup> to translate-enabled <sup>p157</sup> .
(the empty string)		
no	no	Sets translation mode <sup>p157</sup> to no-translate <sup>p157</sup> .

The attribute's *missing value default<sup>p74</sup>* and *invalid value default<sup>p74</sup>* are both the **inherit** state.

Each element (even non-HTML elements) has a translation mode, which is in either the translate-enabled<sup>p157</sup> state or the notranslate<sup>p157</sup> state. If an HTML element<sup>p45</sup>'s translate<sup>p157</sup> attribute is in the yes<sup>p157</sup> state, then the element's translation mode<sup>p157</sup> is in the translate-enabled<sup>p157</sup> state; otherwise, if the element's translate<sup>p157</sup> attribute is in the no<sup>p157</sup> state, then the element's translation  $mode^{p157}$  is in the <u>no-translate<sup>p157</sup></u> state. Otherwise, either the element's <u>translate<sup>p157</sup></u> attribute is in the <u>inherit<sup>p157</sup></u> state, or the element is not an HTML element<sup>p45</sup> and thus does not have a translate<sup>p157</sup> attribute; in either case, the element's translation mode<sup>p157</sup> is in the same state as its parent element's, if any, or in the translate-enabled<sup>p157</sup> state, if the element's parent element is null.

When an element is in the translate-enabled state, the element's translatable attributes<sup>p157</sup> and the values of its Text node children are to be translated when the page is localized.

When an element is in the no-translate state, the element's attribute values and the values of its Text node children are to be left asis when the page is localized, e.g. because the element contains a person's name or a name of a computer program.

#### The following attributes are translatable attributes:

- <u>abbr<sup>p492</sup></u> on <u>th<sup>p491</sup></u> elements
   alt on <u>area<sup>p469</sup></u>, <u>img<sup>p344</sup></u>, and <u>input<sup>p543</sup></u> elements
   <u>content<sup>p187</sup></u> on <u>meta<sup>p186</sup></u> elements, if the <u>name<sup>p187</sup></u> attribute specifies a metadata name whose value is known to be translatable
- <u>download</u><sup>p299</sup> on <u>a<sup>p254</sup></u> and <u>area<sup>p468</sup></u> elements
- label on <u>optgroup<sup>p572</sup></u>, <u>option<sup>p573</sup></u>, and <u>track<sup>p409</sup></u> elements
- lang<sup>p155</sup> on HTML elements<sup>p45</sup>; must be "translated" to match the language used in the translation

- lang<sup>235</sup> on HIML elements'; must be translated to match the language used in the the language
- title<sup>p155</sup> on all <u>HTML elements<sup>p45</sup></u>
- value<sup>p521</sup> on input<sup>p517</sup> elements with a type<sup>p519</sup> attribute in the Button<sup>p545</sup> state or the Reset Button<sup>p545</sup> state

Other specifications may define other attributes that are also translatable attributes<sup>p157</sup>. For example, ARIA would define the arialabel attribute as translatable.

The translate IDL attribute must, on getting, return true if the element's translation mode<sup>p157</sup> is translate-enabled<sup>p157</sup>, and false otherwise. On setting, it must set the content attribute's value to "yes" if the new value is true, and set the content attribute's value to "no" otherwise.

#### Example

In this example, everything in the document is to be translated when the page is localized, except the sample keyboard input and sample program output:

```
<!DOCTYPE HTML>
<html lang=en> <!-- default on the document element is translate=yes -->
 <title>The Bee Game</title> <!-- implied translate=yes inherited from ancestors -->
</head>
<bodv>
```

```
The Bee Game is a text adventure game in English.
When the game launches, the first thing you should do is type
<kbd translate=no>eat honey</kbd>. The game will respond with:
<samp translate=no>Yum yum! That was some good honey!</samp>
</body>
</html>
```

## 3.2.6.4 The dir<sup>p158</sup> attribute §<sup>p15</sup>

The **dir** attribute is an <u>enumerated attribute<sup>p74</sup></u> with the following keywords and states:

Keyword	State	Brief description
ltr	ltr	The contents of the element are explicitly directionally isolated left-to-right text.
rtl	rtl	The contents of the element are explicitly directionally isolated right-to-left text.
auto		The contents of the element are explicitly directionally isolated text, but the direction is to be determined programmatically using the contents of the element (as described below).

#### Note

The heuristic used by the <u>auto<sup>p158</sup></u> state is very crude (it just looks at the first character with a strong directionality, in a manner analogous to the Paragraph Level determination in the bidirectional algorithm). Authors are urged to only use this value as a last resort when the direction of the text is truly unknown and no better server-side heuristic can be applied. [BIDI]<sup>p1455</sup>

For <u>textarea<sup>p575</sup></u> and <u>pre<sup>p230</sup></u> elements, the heuristic is applied on a per-paragraph level.

The attribute's *missing value default<sup>p74</sup>*and*invalid value default<sup><math>p74</sup>*are both the**undefined**state.</sup></sup>

The **directionality** of an element (any element, not just an <u>HTML element<sup>p45</sup></u>) is either '**ltr**' or '**rtl**'. To compute the <u>directionality<sup>p158</sup></u> given an element *element*, switch on *element*'s <u>dir<sup>p158</sup></u> attribute state:

#### ⇔ **ltr**<sup>p158</sup>

Return '<u>ltr<sup>p158</sup>'</u>.

# ⇔ **rtl**<sup>p158</sup>

Return 'rtl<sup>p158</sup>'.

## → auto<sup>p158</sup>

- 1. Let *result* be the <u>auto directionality</u><sup>p159</sup> of *element*.
- 2. If *result* is null, then return '<u>ltr<sup>p158</sup></u>'.
- 3. Return result.

## undefined<sup>p158</sup>

- - 1. Let result be the auto directionality <sup>p159</sup> of element.
  - 2. If *result* is null, then return 'ltr<sup>p158</sup>'.
  - 3. Return result.
- → If element is an input<sup>p517</sup> element whose type<sup>p519</sup> attribute is in the <u>Telephone<sup>p524</sup></u> state Return 'ltr<sup>p158</sup>'.

#### → Otherwise

Return the parent directionality<sup>p160</sup> of element.

## Note

Since the dir<sup>p158</sup> attribute is only defined for <u>HTML elements<sup>p45</sup></u>, it cannot be present on elements from other namespaces. Thus, elements from other namespaces always end up using the <u>parent directionality<sup>p160</sup></u>.

### The auto-directionality form-associated elements are:

- input<sup>p517</sup> elements whose type<sup>p519</sup> attribute is in the Hidden<sup>p523</sup>, Text<sup>p524</sup>, Search<sup>p524</sup>, Telephone<sup>p524</sup>, URL<sup>p525</sup>, Email<sup>p526</sup>, Password<sup>p528</sup>, Submit Button<sup>p545</sup>, Reset Button<sup>p545</sup>, or Button<sup>p545</sup> state, and
- <u>textarea<sup>p575</sup></u> elements.

To compute the **auto directionality** given an element *element*:

- 1. If *element* is an <u>auto-directionality form-associated element<sup>p159</sup></u>:
  - If element's <u>value<sup>p593</sup></u> contains a character of bidirectional character type AL or R, and there is no character of bidirectional character type L anywhere before it in the element's <u>value<sup>p593</sup></u>, then return '<u>rtl<sup>p158</sup></u>'. [BIDI]<sup>p1455</sup>
  - 2. If *element*'s <u>value  $p^{593}$ </u> is not the empty string, then return '<u>ltr<sup>p158</sup></u>'.
  - 3. Return null.
- 2. If element is a slot<sup>p669</sup> element whose root is a shadow root and element's assigned nodes are not empty:
  - 1. For each node child of element's assigned nodes:
    - 1. Let *childDirection* be null.
    - 2. If *child* is a <u>Text</u> node, then set *childDirection* to the <u>text node directionality</u><sup>p159</sup> of *child*.
    - 3. Otherwise:
      - 1. Assert: child is an Element node.
      - 2. Set *childDirection* to the <u>auto directionality</u><sup>p159</sup> of *child*.
    - 4. If *childDirection* is not null, then return *childDirection*.
  - 2. Return null.
- 3. For each node descendant of element's descendants, in tree order:
  - 1. If descendant, or any of its ancestor elements that are descendants of element, is one of
    - a bdi<sup>p293</sup> element
    - a <u>script<sup>p648</sup></u> element
    - a style<sup>p197</sup> element
    - a <u>textarea</u><sup>p575</sup> element
    - an element whose dir<sup>p158</sup> attribute is not in the <u>undefined <sup>p158</sup></u> state

then continue.

- If *descendant* is a <u>slot</u><sup>p669</sup> element whose <u>root</u> is a <u>shadow root</u>, then return the <u>directionality</u><sup>p158</sup> of that <u>shadow</u> root's host.
- 3. If descendant is not a Text node, then continue.
- 4. Let *result* be the <u>text node directionality</u><sup>p159</sup> of *descendant*.
- 5. If *result* is not null, then return *result*.
- 4. Return null.

To compute the **text node directionality** given a **Text** node *text*:

- 1. If text's data does not contain a code point whose bidirectional character type is L, AL, or R, then return null. [BIDI]<sup>p1455</sup>
- 2. Let *codePoint* be the first code point in *text*'s <u>data</u> whose bidirectional character type is L, AL, or R.
- 3. If *codePoint* is of bidirectional character type AL or R, then return 'rtl<sup>p158</sup>'.

4. If *codePoint* is of bidirectional character type L, then return '<u>ltr<sup>p158</sup></u>'.

To compute the **parent directionality** given an element *element*:

- 1. Let *parentNode* be *element*'s parent node.
- 2. If parentNode is a shadow root, then return the directionality<sup>p158</sup> of parentNode's host.
- 3. If *parentNode* is an element, then return the <u>directionality</u><sup>p158</sup></sup> of*parentNode*.</sup>
- 4. Return '<u>ltr<sup>p158</sup>'</u>.

## Note

This attribute has rendering requirements involving the bidirectional algorithm<sup>p167</sup>.

The **directionality of an attribute** of an <u>HTML element<sup>p45</sup></u>, which is used when the text of that attribute is to be included in the rendering in some manner, is determined as per the first appropriate set of steps from the following list:

↔ If the attribute is a <u>directionality-capable attribute<sup>p160</sup></u> and the element's <u>dir<sup>p158</sup></u> attribute is in the <u>auto<sup>p158</sup></u> state Find the first character (in logical order) of the attribute's value that is of bidirectional character type L, AL, or R. [BIDI]<sup>p1455</sup>

If such a character is found and it is of bidirectional character type AL or R, the directionality of the attribute<sup>p160</sup> is 'rtl<sup>p159</sup>'.

Otherwise, the directionality of the attribute<sup>p160</sup> is 'ltr<sup>p158</sup>'.

#### → Otherwise

The directionality of the attribute<sup>p160</sup> is the same as the element's directionality<sup>p158</sup>.

### The following attributes are directionality-capable attributes:

- <u>abbr<sup>p492</sup></u> on <u>th<sup>p491</sup></u> elements
   alt on <u>area<sup>p469</sup></u>, <u>img<sup>p344</sup></u>, and <u>input<sup>p543</sup></u> elements
   <u>content<sup>p187</sup></u> on <u>meta<sup>p186</sup></u> elements, if the <u>name<sup>p187</sup></u> attribute specifies a metadata name whose value is primarily intended to be human-readable rather than machine-readable
- label on <u>optgroup<sup>p572</sup></u>, <u>option<sup>p573</sup></u>, and <u>track<sup>p409</sup></u> elements
- placeholder on <u>input<sup>p555</sup></u> and <u>textarea<sup>p578</sup></u> elements
- title<sup>p155</sup> on all <u>HTML elements<sup>p</sup></u>

#### For web developers (non-normative)

 $document.dir^{p160}$  [ = value ]

Returns the html element<sup>p133</sup>'s dir<sup>p158</sup> attribute's value, if any.

Can be set, to either "ltr", "rtl", or "auto" to replace the html element<sup>p133</sup>'s dir<sup>p158</sup> attribute's value.

If there is no <u>html element<sup>p133</sup></u>, returns the empty string and ignores new values.

The **dir** IDL attribute on an element must reflect<sup>p102</sup> the dir<sup>p158</sup> content attribute of that element, limited to only known values<sup>p103</sup>.

The **dir** IDL attribute on <u>Document<sup>p128</sup></u> objects must <u>reflect<sup>p102</sup></u> the <u>dir<sup>p158</sup></u> content attribute of <u>the html element<sup>p133</sup></u>, if any, <u>limited to</u> only known values<sup>p103</sup>. If there is no such element, then the attribute must return the empty string and do nothing on setting.

#### Note

Authors are strongly encouraged to use the dir<sup>p158</sup> attribute to indicate text direction rather than using CSS, since that way their documents will continue to render correctly even in the absence of CSS (e.g. as interpreted by search engines).

### Example

This markup fragment is of an IM conversation.

```
<b><bdi>Student</bdi>:</b> How do you write "What's your name?" in
Arabic?
<b><bdi>Teacher</bdi>:</b>
```

```
<b><bdi>Student</bdi>:</b> Thanks.
<b><bdi>Teacher</bdi>:</b> That's written "\(..., /p>)
<b><bdi>Teacher</bdi>:</b> Do you know how to write "Please"?
<b><bdi>Student</bdi>:</b> "\(..., right?)
<b><bdi>Student</bdi>:</b>
```

Given a suitable style sheet and the default alignment styles for the  $p^{p226}$  element, namely to align the text to the *start edge* of the paragraph, the resulting rendering could be as follows:

```
Student: How do you write "What's your name?" in
Arabic?
Student: ما اسمك؟
Student: Thanks.
Teacher: That's written "شكراً" .
Teacher: Do you know how to write "Please"?
?right "من فضلك", student
```

As noted earlier, the <u>auto<sup>p158</sup></u> value is not a panacea. The final paragraph in this example is misinterpreted as being right-to-left text, since it begins with an Arabic character, which causes the "right?" to be to the left of the Arabic text.

## 3.2.6.5 The style<sup>p161</sup> attribute §<sup>p16</sup>

All <u>HTML elements<sup>p45</sup></u> may have the**style**content attribute set. This is a <u>style attribute</u> as defined by*CSS Style Attributes*.[CSSATTR]<sup><math>p1456</sup></u></sup></sup>

In user agents that support CSS, the attribute's value must be parsed when the attribute is added or has its value changed, according to the rules given for style attributes. [CSSATTR]<sup>p1456</sup>

However, if the <u>Should element's inline behavior be blocked by Content Security Policy?</u> algorithm returns "Blocked" when executed upon the attribute's <u>element</u>, "style attribute", and the attribute's value, then the style rules defined in the attribute's value must not be applied to the <u>element</u>. [CSP]<sup>p1456</sup>

Documents that use <u>style<sup>p161</sup></u> attributes on any of their elements must still be comprehensible and usable if those attributes were removed.

## Note

In particular, using the style<sup>p161</sup> attribute to hide and show content, or to convey meaning that is otherwise not included in the document, is non-conforming. (To hide and show content, use the hidden<sup>p818</sup> attribute.)

## For web developers (non-normative)

## element.<u>style</u>

Returns a <u>CSSStyleDeclaration</u> object for the element's <u>style<sup>p161</sup></u> attribute.

The style IDL attribute is defined in CSS Object Model. [CSSOM]<sup>p1457</sup>

#### Example

In the following example, the words that refer to colors are marked up using the <u>span<sup>p295</sup></u> element and the <u>style<sup>p161</sup></u> attribute to make those words show up in the relevant colors in visual media.

```
My sweat suit is <span style="color: green; background:
transparent">green</span> and my eyes are <span style="color: blue;
background: transparent">blue</span>.
```

## 3.2.6.6 Embedding custom non-visible data with the $\frac{data-*^{p162}}{2}$ attributes §<sup>p16</sup>

A **custom data attribute** is an attribute in no namespace whose name starts with the string "**data-**", has at least one character after the hyphen, is <u>XML-compatible<sup>p45</sup></u>, and contains no <u>ASCII upper alphas</u>.

## Note

All attribute names on <u>HTML elements<sup>p45</sup></u> in <u>HTML documents</u> get ASCII-lowercased automatically, so the restriction on ASCII uppercase letters doesn't affect such documents.

<u>Custom data attributes <sup>p162</sup></u> are intended to store custom data, state, annotations, and similar, private to the page or application, for which there are no more appropriate attributes or elements.

These attributes are not intended for use by software that is not known to the administrators of the site that uses the attributes. For generic extensions that are to be used by multiple independent tools, either this specification should be extended to provide the feature explicitly, or a technology like microdata<sup>p782</sup> should be used (with a standardized vocabulary).

#### Example

For instance, a site about music could annotate list items representing tracks in an album with custom data attributes containing the length of each track. This information could then be used by the site itself to allow the user to sort the list by track length, or to filter the list for tracks of certain lengths.

```
    Beyond The Sea
    ...
```

It would be inappropriate, however, for the user to use generic software not associated with that music site to search for tracks of a certain length by looking at this data.

This is because these attributes are intended for use by the site's own scripts, and are not a generic extension mechanism for publicly-usable metadata.

#### Example

Similarly, a page author could write markup that provides information for a translation tool that they are intending to use:

```
The third <span data-mytrans-de="Anspruch">claim</span> covers the case of <span translate="no">HTML</span> markup.
```

In this example, the "data-mytrans-de" attribute gives specific text for the MyTrans product to use when translating the phrase "claim" to German. However, the standard <u>translate<sup>p157</sup></u> attribute is used to tell it that in all languages, "HTML" is to remain unchanged. When a standard attribute is available, there is no need for a <u>custom data attribute<sup>p162</sup></u> to be used.

#### Example

In this example, custom data attributes are used to store the result of a feature detection for <u>PaymentRequest</u>, which could be used in CSS to style a checkout page differently.

```
<script>

if ('PaymentRequest' in window) {

    document.documentElement.dataset.hasPaymentRequest = '';

}

</script>
```

Here, the data-has-payment-request attribute is effectively being used as a <u>boolean attribute<sup>p73</sup></u>; it is enough to check the presence of the attribute. However, if the author so wishes, it could later be populated with some value, maybe to indicate limited functionality of the feature.

Every <u>HTML element<sup>p45</sup></u> may have any number of <u>custom data attributes<sup>p162</sup></u> specified, with any value.

Authors should carefully design such extensions so that when the attributes are ignored and any associated CSS dropped, the page is

still usable.

User agents must not derive any implementation behavior from these attributes or values. Specifications intended for user agents must not define these attributes to have any meaningful values.

JavaScript libraries may use the <u>custom data attributes<sup>p162</sup></u>, as they are considered to be part of the page on which they are used. Authors of libraries that are reused by many authors are encouraged to include their name in the attribute names, to reduce the risk of clashes. Where it makes sense, library authors are also encouraged to make the exact name used in the attribute names customizable, so that libraries whose authors unknowingly picked the same name can be used on the same page, and so that multiple versions of a particular library can be used on the same page even when those versions are not mutually compatible.

### Example

For example, a library called "DoQuery" could use attribute names like data-doquery-range, and a library called "jJo" could use attributes names like data-jjo-range. The jJo library could also provide an API to set which prefix to use (e.g. J.setDataPrefix('j2'), making the attributes have names like data-j2-range).

#### For web developers (non-normative)

## element.<u>dataset<sup>p163</sup></u>

Returns a <u>DOMStringMap<sup>p163</sup></u> object for the element's <u>data-\*<sup>p162</sup></u> attributes.

Hyphenated names become camel-cased. For example, data-foo-bar="" becomes element.dataset.fooBar.

The **dataset** IDL attribute provides convenient accessors for all the  $\frac{data - *^{p162}}{data - *^{p162}}$  attributes on an element. On getting, the  $\frac{dataset^{p163}}{dataset}$  IDL attribute must return a DOMStringMap<sup>p163</sup> whose associated element is this element.

The <u>DOMStringMap<sup>p163</sup></u> interface is used for the <u>dataset<sup>p163</sup></u> attribute. Each <u>DOMStringMap<sup>p163</sup></u> has an **associated element**.

```
IDL [Exposed=Window,
LegacyOverrideBuiltIns]
interface DOMStringMap {
  getter DOMString (DOMString name);
  [CEReactions] setter undefined (DOMString name, DOMString value);
  [CEReactions] deleter undefined (DOMString name);
};
```

To get a DOMStringMap's name-value pairs, run the following algorithm:

- 1. Let list be an empty list of name-value pairs.
- 2. For each content attribute on the DOMStringMap<sup>p163</sup>'s associated element<sup>p163</sup> whose first five characters are the string "data-" and whose remaining characters (if any) do not include any ASCII upper alphas, in the order that those attributes are listed in the element's attribute list, add a name-value pair to *list* whose name is the attribute's name with the first five characters removed and whose value is the attribute's value.
- For each name in *list*, for each U+002D HYPHEN-MINUS character (-) in the name that is followed by an ASCII lower alpha, remove the U+002D HYPHEN-MINUS character (-) and replace the character that followed it by the same character <u>converted</u> to ASCII uppercase.
- 4. Return list.

The <u>supported property names</u> on a <u>DOMStringMap<sup>p163</sup></u> object at any instant are the names of each pair returned from <u>getting the</u> <u>DOMStringMap's name-value pairs<sup>p163</sup></u> at that instant, in the order returned.

To <u>determine the value of a named property</u> name for a <u>DOMStringMap</u><sup>p163</sup>, return the value component of the name-value pair whose name component is *name* in the list returned from <u>getting the DOMStringMap's name-value pairs</u><sup>p163</sup>.

To <u>set the value of a new named property</u> or <u>set the value of an existing named property</u> for a <u>DOMStringMap<sup>p163</sup></u>, given a property name *name* and a new value *value*, run the following steps:

- If name contains a U+002D HYPHEN-MINUS character (-) followed by an ASCII lower alpha, then throw a "SyntaxError" DOMException.
- 2. For each ASCII upper alpha in name, insert a U+002D HYPHEN-MINUS character (-) before the character and replace the

character with the same character converted to ASCII lowercase.

- 3. Insert the string data- at the front of name.
- 4. If name does not match the XML Name production, throw an "InvalidCharacterError" DOMException.
- 5. <u>Set an attribute value</u> for the <u>DOMStringMap</u><sup>p163</sup>'s <u>associated element</u><sup>p163</sup> using *name* and *value*.

To <u>delete an existing named property</u> name for a <u>DOMStringMap<sup>p163</sup></u>, run the following steps:

- 1. For each ASCII upper alpha in name, insert a U+002D HYPHEN-MINUS character (-) before the character and replace the character with the same character <u>converted to ASCII lowercase</u>.
- 2. Insert the string data- at the front of name.
- 3. <u>Remove an attribute by name given name and the DOMStringMap<sup>2163</sup>'s associated element<sup>p163</sup></u>.

## Note

This algorithm will only get invoked by Web IDL for names that are given by the earlier algorithm for <u>getting the DOMStringMap's</u> <u>name-value pairs<sup>p163</sup></u>. [WEBIDL]<sup>p1463</sup>

#### Example

If a web page wanted an element to represent a space ship, e.g. as part of a game, it would have to use the  $class^{p152}$  attribute along with  $data - *^{p162}$  attributes:

Notice how the hyphenated attribute name becomes camel-cased in the API.

## Example

Given the following fragment and elements with similar constructions:

```
<img class="tower" id="tower5" data-x="12" data-y="5"
data-ai="robotarget" data-hp="46" data-ability="flames"
src="towers/rocket.png" alt="Rocket Tower">
```

...one could imagine a function splashDamage() that takes some arguments, the first of which is the element to process:

```
function splashDamage(node, x, y, damage) {
  if (node.classList.contains('tower') && // checking the 'class' attribute
    node.dataset.x == x && // reading the 'data-x' attribute
    node.dataset.y == y) { // reading the 'data-y' attribute
    var hp = parseInt(node.dataset.hp); // reading the 'data-hp' attribute
    hp = hp - damage;
    if (hp < 0) {
        hp = 0;
        node.dataset.ai = 'dead'; // setting the 'data-ai' attribute
        delete node.dataset.ability; // removing the 'data-ability' attribute
    }
    node.dataset.hp = hp; // setting the 'data-hp' attribute
}</pre>
```



### element.innerText<sup>p165</sup> [ = value ]

Returns the element's text content "as rendered".

Can be set, to replace the element's children with the given value, but with line breaks converted to br<sup>p296</sup> elements.

element.outerText<sup>p165</sup> [ = value ]

Returns the element's text content "as rendered".

Can be set, to replace the element with the given value, but with line breaks converted to br<sup>p296</sup> elements.

The **get the text steps**, given an <u>HTMLElement<sup>p140</sup></u> *element*, are:

1. If *element* is not <u>being rendered<sup>p1369</sup></u> or if the user agent is a non-CSS user agent, then return *element*'s <u>descendant text</u> <u>content</u>.

#### Note

This step can produce surprising results, as when the <u>innerText<sup>p165</sup></u> getter is invoked on an element not <u>being</u> <u>rendered<sup>p1369</sup></u>, its text contents are returned, but when accessed on an element that is <u>being rendered<sup>p1369</sup></u>, all of its children that are not <u>being rendered<sup>p1369</sup></u> have their text contents ignored.

- 2. Let *results* be a new empty list.
- 3. For each child node node of element:
  - Let *current* be the <u>list</u> resulting in running the <u>rendered text collection steps<sup>p165</sup></u> with *node*. Each item in *results* will either be a <u>string</u> or a positive integer (a *required line break count*).

### Note

Intuitively, a required line break count item means that a certain number of line breaks appear at that point, but they can be collapsed with the line breaks induced by adjacent required line break count items, reminiscent to CSS margin-collapsing.

- 2. For each item *item* in *current*, append *item* to *results*.
- 4. <u>Remove</u> any items from *results* that are the empty string.
- 5. <u>Remove</u> any runs of consecutive required line break count items at the start or end of results.
- 6. Replace each remaining run of consecutive required line break count items with a string consisting of as many U+000A LF code points as the maximum of the values in the required line break count items.
- 7. Return the concatenation of the string items in *results*.

The **innerText** and **outerText** getter steps are to return the result of running get the text steps<sup>p165</sup> with this.

The **rendered text collection steps**, given a <u>node</u> node, are as follows:

- Let *items* be the result of running the <u>rendered text collection steps<sup>p165</sup></u> with each child node of <u>node</u> in <u>tree order</u>, and then concatenating the results to a single <u>list</u>.
- 2. If node's computed value of 'visibility' is not 'visible', then return items.
- 3. If *node* is not <u>being rendered<sup>p1369</sup></u>, then return *items*. For the purpose of this step, the following elements must act as described if the <u>computed value</u> of the <u>'display'</u> property is not 'none':
  - <u>select<sup>p564</sup></u> elements have an associated non-replaced inline <u>CSS box</u> whose child boxes include only those of <u>optgroup<sup>p571</sup></u> and <u>option<sup>p572</sup></u> element child nodes;
  - optgroup<sup>p571</sup> elements have an associated non-replaced block-level <u>CSS box</u> whose child boxes include only those of <u>option<sup>p572</sup></u> element child nodes; and
  - option<sup>p572</sup> element have an associated non-replaced block-level <u>CSS box</u> whose child boxes are as normal for non-replaced block-level <u>CSS boxes</u>.

Note

items can be non-empty due to 'display:contents'.

- 4. If node is a Text node, then for each CSS text box produced by node, in content order, compute the text of the box after application of the CSS 'white-space' processing rules and 'text-transform' rules, set items to the list of the resulting strings, and return items. The CSS 'white-space' processing rules are slightly modified: collapsible spaces at the end of lines are always collapsed, but they are only removed if the line is the last line of the block, or it ends with a br<sup>229</sup> element. Soft hyphens should be preserved. [CSSTEXT]<sup>21457</sup>
- 5. If node is a  $br^{p296}$  element, then append a string containing a single U+000A LF code point to *items*.
- 6. If *node*'s <u>computed value</u> of <u>'display'</u> is <u>'table-cell'</u>, and *node*'s <u>CSS box</u> is not the last <u>'table-cell'</u> box of its enclosing <u>'table-row'</u> box, then <u>append</u> a string containing a single U+0009 TAB code point to *items*.
- If node's <u>computed value</u> of <u>'display'</u> is <u>'table-row'</u>, and <u>node</u>'s <u>CSS box</u> is not the last <u>'table-row'</u> box of the nearest ancestor <u>'table'</u> box, then <u>append</u> a string containing a single U+000A LF code point to <u>items</u>.
- 8. If node is a  $p^{p226}$  element, then append 2 (a required line break count) at the beginning and end of items.
- If node's used value of 'display' is block-level or 'table-caption', then append 1 (a required line break count) at the beginning and end of items. [CSSDISPLAY]<sup>p1456</sup>

#### Note

Floats and absolutely-positioned elements fall into this category.

10. Return *items*.

## Note

Note that descendant nodes of most replaced elements (e.g.,  $textarea^{p575}$ ,  $input^{p517}$ , and  $video^{p403}$  — but not  $button^{p561}$ ) are not rendered by CSS, strictly speaking, and therefore have no <u>CSS boxes</u> for the purposes of this algorithm.

This algorithm is amenable to being generalized to work on <u>ranges</u>. Then we can use it as the basis for <u>Selection</u>'s stringifier and maybe expose it directly on <u>ranges</u>. See <u>Bugzilla bug 10583</u>.

The **set the inner text steps**, given an <u>HTMLElement<sup>p140</sup></u> *element*, and a string *value* are:

- 1. Let *fragment* be the <u>rendered text fragment<sup>p166</sup></u> for value given element's <u>node document</u>.
- 2. <u>Replace all</u> with *fragment* within *element*.

The innerText<sup>p165</sup> setter steps are to run set the inner text steps<sup>p166</sup>.

The outerText<sup>p165</sup> setter steps are:

- 1. If this's parent is null, then throw a "NoModificationAllowedError" DOMException.
- 2. Let *next* be <u>this</u>'s <u>next sibling</u>.
- 3. Let previous be this's previous sibling.
- 4. Let *fragment* be the <u>rendered text fragment</u><sup>p166</sup> for the given value given <u>this</u>'s <u>node document</u>.
- 5. If *fragment* has no children, then append a new Text node whose data is the empty string and node document is this's node document to *fragment*.
- 6. Replace this with *fragment* within this's parent.
- If next is non-null and next's previous sibling is a Text node, then merge with the next text node<sup>p167</sup> given next's previous sibling.
- 8. If *previous* is a <u>Text</u> node, then <u>merge with the next text node<sup>p167</sup></u> given *previous*.

The **rendered text fragment** for a string *input* given a <u>Document</u><sup>p128</sup> *document* is the result of running the following steps:

- 1. Let fragment be a new **DocumentFragment** whose node document is document.
- 2. Let *position* be a <u>position variable</u> for *input*, initially pointing at the start of *input*.
- 3. Let *text* be the empty string.
- 4. While *position* is not past the end of *input*:
  - 1. <u>Collect a sequence of code points</u> that are not U+000A LF or U+000D CR from *input* given *position*, and set *text* to the result.
  - 2. If text is not the empty string, then append a new Text node whose data is text and node document is document to fragment.
  - 3. While position is not past the end of input, and the code point at position is either U+000A LF or U+000D CR:
    - 1. If the code point at *position* is U+000D CR and the next code point is U+000A LF, then advance *position* to the next code point in *input*.
    - 2. Advance *position* to the next code point in *input*.
    - 3. Append the result of creating an element given document, br<sup>226</sup>, and the HTML namespace to fragment.
- 5. Return fragment.

#### To merge with the next text node given a <u>Text</u> node *node*:

- 1. Let *next* be *node*'s <u>next sibling</u>.
- 2. If *next* is not a <u>Text</u> node, then return.
- 3. <u>Replace data</u> with node, node's <u>data's length</u>, 0, and next's <u>data</u>.
- 4. If next's parent is non-null, then remove next.

### Note

The parent check is necessary as the previous step might have triggered mutation events.

### 3.2.8 Requirements relating to the bidirectional algorithm §p16

## 3.2.8.1 Authoring conformance criteria for bidirectional-algorithm formatting characters §P16

<u>Text content<sup>p148</sup></u> in <u>HTML elements<sup>p45</sup></u> with <u>Text</u> nodes in their <u>contents<sup>p145</sup></u>, and text in attributes of <u>HTML elements<sup>p45</sup></u> that allow freeform text, may contain characters in the ranges U+202A to U+202E and U+2066 to U+2069 (the bidirectional-algorithm formatting characters). [BIDI]<sup>p1455</sup>

#### Note

Authors are encouraged to use the dir<sup>p158</sup> attribute, the bdo<sup>p294</sup> element, and the bdi<sup>p293</sup> element, rather than maintaining the bidirectional-algorithm formatting characters interact poorly with CSS.

## 3.2.8.2 User agent conformance criteria §p16

User agents must implement the Unicode bidirectional algorithm to determine the proper ordering of characters when rendering documents and parts of documents. [BIDI]<sup>p1455</sup>

The mapping of HTML to the Unicode bidirectional algorithm must be done in one of three ways. Either the user agent must implement CSS, including in particular the CSS <u>'unicode-bidi'</u>, <u>'direction'</u>, and <u>'content'</u> properties, and must have, in its user agent style sheet, the rules using those properties given in this specification's <u>rendering<sup>p1369</sup></u> section, or, alternatively, the user agent must act as if it implemented just the aforementioned properties and had a user agent style sheet that included all the aforementioned rules, but without letting style sheets specified in documents override them, or, alternatively, the user agent must implement another styling language with equivalent semantics. [CSSGC]<sup>p1456</sup>

The following elements and attributes have requirements defined by the rendering place section that, due to the requirements in this

section, are requirements on all user agents (not just those that support the suggested default rendering<sup>p48</sup>):

- dir<sup>p158</sup> attribute
- $bdi \frac{p293}{p296}$  element  $br \frac{p296}{p296}$  element
- pre<sup>p230</sup> element
- textarea<sup>p575</sup> element
- wbr<sup>p297</sup> element

## 3.2.9 Requirements related to ARIA and to platform accessibility APIs §P16

User agent requirements for implementing Accessibility API semantics on HTML elements<sup>P45</sup> are defined in HTML Accessibility API Mappings. In addition to the rules there, for a <u>custom element<sup>p754</sup></u> element, the default ARIA role semantics are determined as follows: [HTMLAAM]<sup>p1458</sup>

- 1. Let map be element's internal content attribute map<sup>p769</sup>.
- 2. If *map*["role"] <u>exists</u>, then return it.
- 3. Return no role.

Similarly, for a custom element<sup>p754</sup> element, the default ARIA state and property semantics, for a state or property named stateOrProperty, are determined as follows:

- 1. If *element*'s <u>attached internals</u><sup>p765</sup> is non-null:
  - 1. If element's attached internals<sup>p765</sup>'s get the stateOrProperty-associated element<sup>p107</sup> exists, then return the result of running it.
  - 2. If element's attached internals<sup>p765</sup>'s get the stateOrProperty-associated elements<sup>p108</sup> exists, then return return the result of running it.
- 2. If element's internal content attribute map<sup>p769</sup>[stateOrProperty] exists, then return it.
- 3. Return the default value for *stateOrProperty*.

## Note

The "default semantics" referred to here are sometimes also called "native", "implicit", or "host language" semantics in ARIA. [ARIA]<sup>p1455</sup>

## Note

One implication of these definitions is that the default semantics can change over time. This allows custom elements the same expressivity as built-in elements; e.g., compare to how the default ARIA role semantics of an  $a^{p254}$  element change as the href<sup>p299</sup> attribute is added or removed.

For an example of this in action, see the custom elements section<sup>p746</sup>.

Conformance checker requirements for checking use of ARIA role<sup>p67</sup> and aria-\*<sup>p67</sup> attributes on HTML elements<sup>p45</sup> are defined in ARIA in HTML. [ARIAHTML]<sup>p1455</sup>

# 4 The elements of HTML §p16

4.1 The document element § <sup>p16</sup>	
4.1.1 The html element Spla	
Categories <sup>p144</sup> :	
None.	
Contexts in which this element can be used <sup>p144</sup> :	
As document's <u>document element</u> .	
Wherever a subdocument fragment is allowed in a compound document.	
Content model <sup>p144</sup> :	
A head <sup>p170</sup> element followed by a body <sup>p202</sup> element.	
Tag omission in text/html <sup>p144</sup> :	
An <pre>html<sup>p169</sup> element's start tag<sup>p1242</sup> can be omitted if the first thing inside the <pre>html<sup>p169</sup> element is not a comment<sup>p1251</sup>.</pre> An <pre>html<sup>p169</sup> element's end tag<sup>p1243</sup> can be omitted if the <pre>html<sup>p169</sup> element is not immediately followed by a comment<sup>p1251</sup>.</pre></pre></pre>	
Content attributes <sup>p144</sup> :	
Global attributes <sup>p152</sup>	
Accessibility considerations <sup>p145</sup> :	
For authors.	
For implementers.	
DOM interface <sup>p145</sup> :	
<pre>[IDL [Exposed=Window]</pre>	
<pre>interface HTMLHtmlElement : HTMLElement {</pre>	
[HTMLConstructor] constructor();	
// also has obsolete members	
<pre>// also has obsolete members };</pre>	

The <u>html<sup>p169</sup></u> element <u>represents<sup>p139</sup></u> the root of an HTML document.

Authors are encouraged to specify a lang<sup>p155</sup> attribute on the root html<sup>p169</sup> element, giving the document's language. This aids speech synthesis tools to determine what pronunciations to use, translation tools to determine what rules to use, and so forth.

## Example

The <u>html <sup>p169</sup></u> element in the following example declares that the document's language is English.

```
<!DOCTYPE html>
<html lang="en">
<head>
<title>Swapping Songs</title>
</head>
<body>
<h1>Swapping Songs</h1>
Tonight I swapped some of the songs I wrote with some friends, who
gave me some of the songs they wrote. I love sharing my music.
</body>
</html>
```

## 4.2 Document metadata §p17

## 4.2.1 The head element §p17

## Categories<sup>p144</sup>:

None.

## Contexts in which this element can be used<sup>p144</sup>:

As the first element in an html<sup>p169</sup> element.

#### Content model<sup>p144</sup>:

If the document is an iframe srcdoc document<sup>p388</sup> or if title information is available from a higher-level protocol: Zero or more elements of metadata content<sup>p147</sup>, of which no more than one is a <u>title<sup>p171</sup></u> element and no more than one is a <u>base<sup>p172</sup></u> element.

Otherwise: One or more elements of metadata content<sup>p147</sup>, of which exactly one is a <u>title<sup>p171</sup></u> element and no more than one is a <u>base<sup><math>p172</sup></u> element.</u></sup></u></sup>

## Tag omission in text/html<sup>p144</sup>:

A <u>head<sup>p170</sup></u> element's <u>start tag<sup>p1242</sup></u> can be omitted if the element is empty, or if the first thing inside the <u>head<sup>p170</sup></u> element is an element.

A <u>head<sup>p170</sup></u> element's <u>end tag<sup>p1243</sup></u> can be omitted if the <u>head<sup>p170</sup></u> element is not immediately followed by <u>ASCII whitespace</u> or a <u>comment<sup>p1251</sup></u>.

## Content attributes<sup>p144</sup>:

Global attributes<sup>p152</sup>

#### Accessibility considerations<sup>p145</sup>:

For authors. For implementers.

## DOM interface<sup>p145</sup>:

```
(IDL [Exposed=Window]
interface HTMLHeadElement : HTMLElement {
   [HTMLConstructor] constructor();
  };
```

The <u>head  $p_{170}$  element represents  $p_{139}$  a collection of metadata for the <u>Document  $p_{128}$ </u>.</u>

## Example

The collection of metadata in a head<sup>p170</sup> element can be large or small. Here is an example of a very short one:

Here is an example of a longer one:



...

## Note

The <u>title<sup>p171</sup></u> element is a required child in most situations, but when a higher-level protocol provides title information, e.g., in the subject line of an email when HTML is used as an email authoring format, the <u>title<sup>p171</sup></u> element can be omitted.

4.2.2 The title element Sp17	
Categories <sup>p144</sup> :	
Metadata content <sup>p147</sup> .	
Contexts in which this element can be used <sup>p144</sup> :	
In a head $p^{170}$ element containing no other <u>title <math>p^{171}</math></u> elements.	
Content model <sup>p144</sup> :	
Text <sup>p148</sup> that is not inter-element whitespace <sup>p145</sup> .	
Tag omission in text/html <sup>p144</sup> :	
Neither tag is omissible.	
Content attributes <sup>p144</sup> :	
Global attributes <sup>p152</sup>	
Accessibility considerations <sup>p145</sup> :	
For authors.	
For implementers.	
DOM interface <sup>p145</sup> :	
[IDL [Exposed=Window]	
<pre>interface HTMLTitleElement : HTMLElement {</pre>	
[HTMLConstructor] constructor();	
[ <u>CEReactions</u> ] attribute DOMString text;	
};	

The <u>title<sup>p171</sup></u> element <u>represents<sup>p139</sup></u> the document's title or name. Authors should use titles that identify their documents even when they are used out of context, for example in a user's history or bookmarks, or in search results. The document's title is often different from its first heading, since the first heading does not have to stand alone when taken out of context.

There must be no more than one <u>title<sup>p171</sup></u> element per document.

## Note

If it's reasonable for the **Document**<sup>p128</sup> to have no title, then the **title**<sup>p171</sup> element is probably not required. See the head <sup>p170</sup> element's content model for a description of when the element is required.

For web developers (non-normative)

title.text<sup>p171</sup> [ = value ]

Returns the <u>child text content</u> of the element.

Can be set, to replace the element's children with the given value.

The **text** attribute's getter must return this <u>title<sup>p171</sup></u> element's <u>child text content</u>.

The text<sup>p171</sup> attribute's setter must string replace all with the given value within this title<sup>p171</sup> element.

### Example

Here are some examples of appropriate titles, contrasted with the top-level headings that might be used on those same pages.

```
<title>Introduction to The Mating Rituals of Bees</title>
...
<hl>Introduction</hl>
This companion guide to the highly successful
<cite>Introduction to Medieval Bee-Keeping</cite> book is...
```

The next page might be a part of the same site. Note how the title describes the subject matter unambiguously, while the first heading assumes the reader knows what the context is and therefore won't wonder if the dances are Salsa or Waltz:

```
<title>Dances used during bee mating rituals</title>
...
<hl>The Dances</hl>
```

The string to use as the document's title is given by the <u>document.title<sup>p133</sup></u> IDL attribute.

User agents should use the document's title when referring to the document in their user interface. When the contents of a <u>title<sup>p171</sup></u> element are used in this way, <u>the directionality<sup>p158</sup></u> of that <u>title<sup>p171</sup></u> element should be used to set the directionality of the document's title in the user interface.

2	
Categories <sup>p144</sup> :	
Metadata content <sup>p147</sup> .	
Contexts in which this element can be used <sup>p144</sup> :	
In a <u>head<sup>p170</sup></u> element containing no other <u>base<sup>p172</sup></u> elements.	
Content model <sup>p144</sup> :	
Nothing <sup>p146</sup> .	
Tag omission in text/html <sup>p144</sup> :	
No end tag $p^{1243}$ .	
Content attributes <sup>p144</sup> :	
Global attributes <sup>p152</sup>	
href <sup>p173</sup> – Document base URL <sup>p95</sup>	
$target^{p173}$ — Default navigable <sup>p978</sup> for hyperlink <sup>p299</sup> navigation <sup>p1003</sup> and form submission <sup>p623</sup>	
Accessibility considerations <sup>p145</sup> :	
For authors.	
For implementers.	
DOM interface <sup>p145</sup> :	
<pre>IDL [Exposed=Window]</pre>	
<pre>interface HTMLBaseElement : HTMLElement {</pre>	
[HTMLConstructor] constructor();	
[ <u>CEReactions</u> ] attribute USVString <u>href;</u>	
[ <u>CEReactions</u> ] attribute DOMString <u>target</u> ;	
};	

The <u>base<sup>p172</sup></u> element allows authors to specify the <u>document base URL<sup>p95</sup></u> for the purposes of parsing <u>URLs</u>, and the name of the default <u>navigable<sup>p978</sup></u> for the purposes of <u>following hyperlinks<sup>p306</sup></u>. The element does not <u>represent<sup>p139</sup></u> any content beyond this information.

There must be no more than one <u>base<sup>p172</sup></u> element per document.

A <u>base<sup>p172</sup></u> element must have either an <u>href<sup>p173</sup></u> attribute, a <u>target<sup>p173</sup></u> attribute, or both.

The href content attribute, if specified, must contain a valid URL potentially surrounded by spaces <sup>p95</sup>.

A <u>base<sup>p172</sup></u> element, if it has an <u>href<sup>p173</sup></u> attribute, must come before any other elements in the tree that have attributes defined as taking <u>URLs</u>, except the <u>html<sup>p169</sup></u> element (its <u>manifest<sup>p1408</sup></u> attribute isn't affected by <u>base<sup>p172</sup></u> elements).

### Note

If there are multiple  $base^{p172}$  elements with  $href^{p173}$  attributes, all but the first are ignored.

The **target** attribute, if specified, must contain a <u>valid navigable target name or keyword press</u>, which specifies which <u>navigable press</u> is to be used as the default when <u>hyperlinks press</u> and <u>forms press</u> in the <u>Document press</u> cause <u>navigation press</u>.

A <u>base<sup>p172</sup></u> element, if it has a <u>target<sup>p173</sup></u> attribute, must come before any elements in the tree that represent <u>hyperlinks<sup>p299</sup></u>.

## Note

If there are multiple  $base^{p172}$  elements with  $target^{p173}$  attributes, all but the first are ignored.

To **get an element's target**, given an a<sup>p254</sup>, area<sup>p468</sup>, or form<sup>p510</sup> element element, and an optional string-or-null target (default null), run these steps:

- 1. If *target* is null, then:
  - 1. If element has a target attribute, then set target to that attribute's value.
  - Otherwise, if *element*'s <u>node document</u> contains a <u>base<sup>p172</sup></u> element with a <u>target<sup>p173</sup></u> attribute, set *target* to the value of the <u>target<sup>p173</sup></u> attribute of the first such <u>base<sup>p172</sup></u> element.
- 2. If *target* is not null, and contains an ASCII tab or newline and a U+003C (<), then set *target* to "\_blank".
- 3. Return *target*.

A <u>base<sup>p172</sup></u> element that is the first <u>base<sup>p172</sup></u> element with an <u>href<sup>p173</sup></u> content attribute <u>in a document tree</u> has a **frozen base URL**. The <u>frozen base URL<sup>p173</sup></u> must be <u>immediately<sup>p43</sup> set<sup>p173</sup></u> for an element whenever any of the following situations occur:

- The base<sup>p172</sup> element becomes the first base<sup>p172</sup> element in tree order with an href<sup>p173</sup> content attribute in its Document<sup>p128</sup>.
- The <u>base<sup>p172</sup></u> element is the first <u>base<sup>p172</sup></u> element in <u>tree order</u> with an <u>href<sup>p173</sup></u> content attribute in its <u>Document<sup>p128</sup></u>, and its <u>href<sup>p173</sup></u> content attribute is changed.

To set the frozen base URL for an element element:

- 1. Let document be element's node document.
- Let urlRecord be the result of parsing the value of element's href<sup>p173</sup> content attribute with document's fallback base URL<sup>p95</sup>, and document's character encoding. (Thus, the base<sup>p172</sup> element isn't affected by itself.)
- 3. If any of the following are true:
  - *urlRecord* is failure;
  - urlRecord's scheme is "data" or "javascript"; or
  - running Is base allowed for Document? on urlRecord and document returns "Blocked",

then set *element*'s <u>frozen base URL<sup>p173</sup></u> to *document*'s <u>fallback base URL<sup>p95</sup></u> and return.

4. Set *element*'s <u>frozen base URL<sup>p173</sup></u> to *urlRecord*.

The **href** IDL attribute, on getting, must return the result of running the following algorithm:

- 1. Let *document* be *element*'s <u>node document</u>.
- 2. Let *url* be the value of the href<sup>p173</sup> attribute of this element, if it has one, and the empty string otherwise.

- Let urlRecord be the result of parsing url with document's fallback base URL<sup>p95</sup>, and document's character encoding. (Thus, the base<sup>p172</sup> element isn't affected by other base<sup>p172</sup> elements or itself.)
- 4. If *urlRecord* is failure, return *url*.
- 5. Return the <u>serialization</u> of *urlRecord*.

The  $href^{p173}$  IDL attribute, on setting, must set the  $href^{p173}$  content attribute to the given new value.

The **target** IDL attribute must  $reflect^{p102}$  the content attribute of the same name.

### Example

In this example, a base<sup>p172</sup> element is used to set the document base URL<sup>p95</sup>:

The link in the above example would be a link to "https://www.example.com/news/archives.html".

4.2.4 The link element § <sup>p17</sup>	
Categories <sup>p144</sup> :	
Metadata content <sup>p147</sup> .	
If the element is <u>allowed in the body<sup>p176</sup></u> : <u>flow content<sup>p147</sup></u> .	
If the element is <u>allowed in the body<sup>p176</sup></u> : <u>phrasing content<sup>p148</sup></u> .	
Contexts in which this element can be used <sup>p144</sup> :	
Where metadata content <sup>p147</sup> is expected.	
In a noscript p664 element that is a child of a head p170 element.	
If the element is <u>allowed in the body<sup>p176</sup></u> : where <u>phrasing content<sup>p148</sup></u> is expected.	
Content model <sup>p144</sup> :	
Nothing <sup>p146</sup> .	
Tag omission in text/html <sup>p144</sup> :	
No <u>end tag<sup>p1243</sup>.</u>	
Content attributes <sup>p144</sup> :	
Global attributes <sup>p152</sup>	
href <sup>p175</sup> — Address of the hyperlink <sup>p299</sup>	
<u>crossorigin<sup>p176</sup></u> — How the element handles crossorigin requests	
<u>rel<sup>p175</sup></u> — Relationship between the document containing the hyperlink <sup>p299</sup> and the destination resource	
<u>media<sup>p176</sup></u> — Applicable media	
integrity <sup>p176</sup> — Integrity metadata used in Subresource Integrity checks [SRI] <sup>p1462</sup>	
hreflang <sup>p176</sup> — Language of the linked resource	
<u>type<sup>p176</sup></u> — Hint for the type of the referenced resource	
referrerpolicy <sup>p176</sup> — Referrer policy for fetches initiated by the element	
sizes $p^{177}$ — Sizes of the icons (for rel <sup>p175</sup> ="icon <sup>p316</sup> ")	
imagesrcset <sup>p177</sup> — Images to use in different situations, e.g., high-resolution displays, small monitors, etc. (for rel <sup>p175</sup> ="preload <sup>p324</sup> ")	
<u>imagesizes <math>p^{177}</math></u> — Image sizes for different page layouts (for <u>rel <math>p^{175}</math> = "preload <math>p^{324}</math>")</u>	
$as^{p178}$ — Potential destination for a preload request (for rel <sup>p175</sup> ="preload <sup>p324</sup> " and rel <sup>p175</sup> ="modulepreload <sup>p319</sup> ")	
blocking <sup>p178</sup> — Whether the element is potentially render-blocking <sup>p102</sup>	
74	

color<sup>p178</sup> — Color to use when customizing a site's icon (for rel<sup>p175</sup>="mask-icon")
disabled<sup>p178</sup> — Whether the link is disabled
fetchpriority<sup>p178</sup> — Sets the priority for fetches initiated by the element
Also, the title<sup>p176</sup> attribute has special semantics<sup>p176</sup> on this element: Title of the link; CSS style sheet set name

## Accessibility considerations<sup>p145</sup>:

For authors. For implementers.

#### DOM interface<sup>p145</sup>:

[Exposed=Window]
<pre>interface HTMLLinkElement : HTMLElement {</pre>
[HTMLConstructor] constructor();
[CEReactions] attribute USVString href;
<pre>[CEReactions] attribute DOMString? crossOrigin;</pre>
[CEReactions] attribute DOMString rel;
[CEReactions] attribute DOMString as;
<pre>[SameObject, PutForwards=value] readonly attribute DOMTokenList relList;</pre>
[CEReactions] attribute DOMString media;
[CEReactions] attribute DOMString integrity;
<pre>[CEReactions] attribute DOMString hreflang;</pre>
[ <u>CEReactions</u> ] attribute DOMString <u>type</u> ;
<pre>[SameObject, PutForwards=value] readonly attribute DOMTokenList sizes;</pre>
<pre>[CEReactions] attribute USVString imageSrcset;</pre>
<pre>[CEReactions] attribute DOMString imageSizes;</pre>
<pre>[CEReactions] attribute DOMString referrerPolicy;</pre>
<pre>[SameObject, PutForwards=value] readonly attribute DOMTokenList blocking;</pre>
<pre>[CEReactions] attribute boolean disabled;</pre>
<pre>[CEReactions] attribute DOMString fetchPriority;</pre>
// also has obsolete members
};
<pre>HTMLLinkElement includes LinkStyle;</pre>

The <u>link<sup>p174</sup></u> element allows authors to link their document to other resources.

The address of the link(s) is given by the **href** attribute. If the <u>href</u><sup>p175</sup> attribute is present, then its value must be a <u>valid non-empty</u> <u>URL potentially surrounded by spaces</u><sup>p95</sup>. One or both of the <u>href</u><sup>p175</sup> or <u>imagesrcset</u><sup>p177</sup> attributes must be present.

If both the <u>href<sup>p175</sup></u> and <u>imagesrcset<sup>p177</sup></u> attributes are absent, then the element does not define a link.

The types of link indicated (the relationships) are given by the value of the **rel** attribute, which, if present, must have a value that is a unordered set of unique space-separated tokens<sup>p93</sup>. The allowed keywords and their meanings<sup>p310</sup> are defined in a later section. If the rel<sup>p175</sup> attribute is absent, has no keywords, or if none of the keywords used are allowed according to the definitions in this specification, then the element does not create any links.

rel<sup>p175</sup>'s supported tokens are the keywords defined in HTML link types<sup>p310</sup> which are allowed on link<sup>p174</sup> elements, impact the processing model, and are supported by the user agent. The possible supported tokens are alternate<sup>p312</sup>, dns-prefetch<sup>p314</sup>, expect<sup>p315</sup>, icon<sup>p316</sup>, manifest<sup>p318</sup>, modulepreload<sup>p319</sup>, next<sup>p332</sup>, pingback<sup>p323</sup>, preconnect<sup>p323</sup>, prefetch<sup>p324</sup>, preload<sup>p324</sup>, search<sup>p328</sup>, and stylesheet<sup>p328</sup>. rel<sup>p175</sup>'s supported tokens must only include the tokens from this list that the user agent implements the processing model for.

## Note

Theoretically a user agent could support the processing model for the canonical<sup>p314</sup> keyword — if it were a search engine that executed JavaScript. But in practice that's quite unlikely. So in most cases, canonical<sup>p314</sup> ought not be included in rel<sup>p175</sup>'s supported tokens.

A <u>link<sup>p174</sup></u> element must have either a <u>rel<sup>p175</sup></u> attribute or an <u>itemprop<sup>p789</sup></u> attribute, but not both.

If a <u>link<sup>p174</sup></u> element has an <u>itemprop<sup>p789</sup></u> attribute, or has a <u>rel<sup>p175</sup></u> attribute that contains only keywords that are <u>body-ok<sup>p310</sup></u>, then the

element is said to be **allowed in the body**. This means that the element can be used where phrasing content<sup>p148</sup> is expected.

### Note

If the rel<sup>p175</sup> attribute is used, the element can only sometimes be used in the  $body^{p202}$  of the page. When used with the itemprop<sup>p789</sup> attribute, the element can be used both in the  $bedy^{p170}$  element and in the  $body^{p202}$  of the page, subject to the constraints of the microdata model.

Two categories of links can be created using the  $link^{p174}$  element: links to external resources <sup>p299</sup> and hyperlinks <sup>p299</sup>. The link types section <sup>p310</sup> defines whether a particular link type is an external resource or a hyperlink. One  $link^{p174}$  element can create multiple links (of which some might be external resource links <sup>p299</sup> and some might be hyperlinks <sup>p299</sup>); exactly which and how many links are created depends on the keywords given in the <u>rel <sup>p175</sup></u> attribute. User agents must process the links on a per-link basis, not a per-element basis.

## Note

Each link created for a link<sup>p174</sup> element is handled separately. For instance, if there are two link<sup>p174</sup> elements with rel="stylesheet", they each count as a separate external resource, and each is affected by its own attributes independently. Similarly, if a single link<sup>p174</sup> element has a rel<sup>p175</sup> attribute with the value next stylesheet, it creates both a hyperlink<sup>p299</sup> (for the next<sup>p332</sup> keyword) and an external resource link<sup>p299</sup> (for the stylesheet<sup>p328</sup> keyword), and they are affected by other attributes (such as media<sup>p176</sup> or title<sup>p176</sup>) differently.

#### Example

For example, the following <u>link<sup>p174</sup></u> element creates two <u>hyperlinks<sup>p299</sup></u> (to the same page):

<link rel="author license" href="/about">

The two links created by this element are one whose semantic is that the target page has information about the current page's author, and one whose semantic is that the target page has information regarding the license under which the current page is provided.

Hyperlinks<sup>p299</sup> created with the link<sup>p174</sup> element and its  $rel^{p175}$  attribute apply to the whole document. This contrasts with the  $rel^{p300}$  attribute of  $a^{p254}$  and  $area^{p468}$  elements, which indicates the type of a link whose context is given by the link's location within the document.

Unlike those created by  $a^{p254}$  and  $area^{p468}$  elements, hyperlinks<sup>p299</sup> created by  $link^{p174}$  elements are not displayed as part of the document by default, in user agents that support the suggested default rendering<sup>p48</sup>. And even if they are force-displayed using CSS, they have no <u>activation behavior</u>. Instead, they primarily provide semantic information which might be used by the page or by other software that consumes the page's contents. Additionally, the user agent can provide its own UI for following such hyperlinks<sup>p186</sup>.

The exact behavior for links to external resources<sup>p299</sup> depends on the exact relationship, as defined for the relevant link type<sup>p310</sup>.

The crossorigin attribute is a <u>CORS settings attribute<sup>p98</sup></u>. It is intended for use with <u>external resource links<sup>p299</sup></u>.

The media attribute says which media the resource applies to. The value must be a valid media query list<sup>p94</sup>.

The **integrity** attribute represents the <u>integrity metadata</u> for requests which this element is responsible for. The value is text. The attribute must only be specified on  $link^{p174}$  elements that have a <u>rel<sup>p175</sup></u> attribute that contains the <u>stylesheet<sup>p328</sup></u>, <u>preload<sup>p324</sup></u>, or <u>modulepreload<sup>p319</sup></u> keyword. [SRI]<sup>p1462</sup>

The **hreflang** attribute on the **link**<sup>p174</sup> element has the same semantics as the **hreflang** attribute on the a element<sup>p300</sup>.</sup>

The **type** attribute gives the <u>MIME type</u> of the linked resource. It is purely advisory. The value must be a <u>valid MIME type string</u>.

For external resource links  $p^{299}$ , the type  $p^{176}$  attribute is used as a hint to user agents so that they can avoid fetching resources they do not support.

The **referrerpolicy** attribute is a <u>referrer policy attribute<sup>p98</sup></u>. It is intended for use with <u>external resource links<sup>p299</sup></u>, where it helps set the <u>referrer policy</u> used when <u>fetching and processing the linked resource<sup>p180</sup></u>. [REFERRERPOLICY]<sup>p1461</sup>

The **title** attribute gives the title of the link. With one exception, it is purely advisory. The value is text. The exception is for style sheet links that are <u>in a document tree</u>, for which the <u>title<sup>p176</sup></u> attribute defines <u>CSS style sheet sets</u>.

The title<sup>p176</sup> attribute on link<sup>p174</sup> elements differs from the global title<sup>p155</sup> attribute of most other elements in that a link without a title does not inherit the title of the parent element: it merely has no title.

The **imagesrcset** attribute may be present, and is a <u>srcset attribute p359</u>.

The imagesrcset<sup>p177</sup> and href<sup>p175</sup> attributes (if width descriptors<sup>p359</sup> are not used) together contribute the image sources<sup>p361</sup> to the source set<sup>p361</sup>.

If the <u>imagesrcset<sup>p177</sup></u> attribute is present and has any <u>image candidate strings<sup>p359</sup></u> using a <u>width descriptor<sup>p359</sup></u>, the <u>imagesizes</u> attribute must also be present, and is a <u>sizes attribute<sup>p359</sup></u>. The <u>imagesizes<sup>p177</sup></u> attribute contributes the <u>source size<sup>p361</sup></u> to the <u>source</u> set<sup>p361</sup>.

The imagesrcset<sup>p177</sup> and imagesizes<sup>p177</sup> attributes must only be specified on  $link^{p174}$  elements that have both a <u>rel<sup>p175</sup></u> attribute that specifies the <u>preload <sup>p324</sup></u> keyword, as well as an <u>as <sup>p178</sup></u> attribute in the "image" state.

### Example

These attributes allow preloading the appropriate resource that is later used by an  $img^{p343}$  element that has the corresponding values for its srcset<sup>p344</sup> and sizes<sup>p344</sup> attributes:

```
<link rel="preload" as="image"
    imagesrcset="wolf_400px.jpg 400w, wolf_800px.jpg 800w, wolf_1600px.jpg 1600w"
    imagesizes="50vw">
<!-- ... later, or perhaps inserted dynamically ... -->
<img src="wolf.jpg" alt="A rad wolf"
    srcset="wolf_400px.jpg 400w, wolf_800px.jpg 800w, wolf_1600px.jpg 1600w"
    sizes="50vw">
```

Note how we omit the <u>href<sup>p175</sup></u> attribute, as it would only be relevant for browsers that do not support <u>imagesrcset<sup>p177</sup></u>, and in those cases it would likely cause the incorrect image to be preloaded.

## Example

The <u>imagesrcset<sup>p177</sup></u> attribute can be combined with the <u>media<sup>p176</sup></u> attribute to preload the appropriate resource selected from a <u>picture<sup>p339</sup></u> element's sources, for <u>art direction<sup>p354</sup></u>:

```
<link rel="preload" as="image"
imagesrcset="dog-cropped-lx.jpg, dog-cropped-2x.jpg 2x"
media="(max-width: 800px)">
<link rel="preload" as="image"
imagesrcset="dog-wide-lx.jpg, dog-wide-2x.jpg 2x"
media="(min-width: 801px)">
<!-- ... later, or perhaps inserted dynamically ... -->
<picture>
<source srcset="dog-cropped-lx.jpg, dog-cropped-2x.jpg 2x"
media="(max-width: 800px)">
<img src="dog-wide-lx.jpg" srcset="dog-wide-2x.jpg 2x"
alt="An awesome dog">
</picture>
```

The **sizes** attribute gives the sizes of icons for visual media. Its value, if present, is merely advisory. User agents may use the value to decide which icon(s) to use if multiple icons are available. If specified, the attribute must have a value that is an <u>unordered set of</u> unique space-separated tokens<sup>p93</sup> which are ASCII case-insensitive. Each value must be either an ASCII case-insensitive match for the string "any<sup>9317</sup>", or a value that consists of two valid non-negative integers<sup>p75</sup> that do not have a leading U+0030 DIGIT ZERO (0) character and that are separated by a single U+0078 LATIN SMALL LETTER X or U+0058 LATIN CAPITAL LETTER X character. The attribute must only be specified on <u>link<sup>p174</sup></u> elements that have a <u>rel<sup>p175</sup></u> attribute that specifies the <u>icon<sup>p316</sup></u> keyword or the apple-touch-icon keyword.

## Note

The apple-touch-icon keyword is a registered extension to the predefined set of link types<sup>p332</sup>, but user agents are not required to support it in any way.

The as attribute specifies the potential destination for a preload request for the resource given by the href<sup>p175</sup> attribute. It is an enumerated attribute<sup>p74</sup>. Each potential destination is a keyword for this attribute, mapping to a state of the same name. The attribute must be specified on link<sup>p174</sup> elements that have a rel<sup>p175</sup> attribute that contains the preload<sup>p324</sup> keyword. It may be specified on link<sup>p174</sup> elements that have a rel<sup>p175</sup> attribute that contains the preload<sup>p319</sup> keyword; in such cases it must have a value which is a script-like destination. For other link<sup>p174</sup> elements, it must not be specified.

The processing model for how the  $as^{p178}$  attribute is used is given in an individual link type's fetch and process the linked resource<sup>p180</sup> algorithm.

### Note

The attribute does not have a missing value default<sup>p74</sup> or invalid value default<sup>p74</sup>, meaning that invalid or missing values for the attribute map to no state. This is accounted for in the processing model. For preload<sup>p324</sup> links, both conditions are an error; for modulepreload<sup>p319</sup> links, a missing value will be treated as "script".

The **blocking** attribute is a <u>blocking attribute<sup>p101</sup></u>. It is used by link types <u>stylesheet<sup>p328</sup></u> and <u>expect<sup>p315</sup></u>, and it must only be specified on link elements that have a <u>rel<sup>p175</sup></u> attribute containing those keywords.

The **color** attribute is used with the mask-icon link type. The attribute must only be specified on  $link^{p174}$  elements that have a <u>rel<sup>p175</sup></u> attribute that contains the mask-icon keyword. The value must be a string that matches the CSS <u><color></u> production, defining a suggested color that user agents can use to customize the display of the icon that the user sees when they pin your site.

## Note

This specification does not have any user agent requirements for the **color**<sup>p178</sup> attribute.

## Note

The mask-icon keyword is a registered extension to the predefined set of link types<sup>p332</sup>, but user agents are not required to support it in any way.

link<sup>p174</sup> elements have an associated **explicitly enabled** boolean. It is initially false.

The **disabled** attribute is a <u>boolean attribute<sup>p73</sup></u> that is used with the <u>stylesheet<sup>p328</sup></u> link type. The attribute must only be specified on <u>link<sup>p174</sup></u> elements that have a <u>rel<sup>p175</sup></u> attribute that contains the <u>stylesheet<sup>p328</sup></u> keyword.

Whenever the disabled  $p^{178}$  attribute is removed, set the link  $p^{174}$  element's explicitly enabled  $p^{178}$  attribute to true.

## Example

Removing the <u>disabled<sup>p178</sup></u> attribute dynamically, e.g., using document.querySelector("link").removeAttribute("disabled"), will fetch and apply the style sheet:

<link disabled rel="alternate stylesheet" href="css/pooh">

The **fetchpriority** attribute is a fetch priority attribute<sup>p102</sup> that is intended for use with <u>external resource links<sup>p299</sup></u>, where it is used to set the priority used when <u>fetching and processing the linked resource<sup>p180</sup></u>.

The IDL attributes **href**, **hreflang**, **integrity**, **media**, **rel**, **sizes**, **type**, **blocking**, and **disabled** each must <u>reflect<sup>p102</sup></u> the respective content attributes of the same name.

#### Note

There is no reflecting IDL attribute for the color<sup>p178</sup></sup> attribute, but this might be added later.</sup>

The as IDL attribute must reflect<sup>p102</sup> the as <sup>p178</sup> content attribute, limited to only known values <sup>p103</sup>.

The **cross0rigin** IDL attribute must reflect<sup>p102</sup> the crossorigin<sup>p176</sup> content attribute, limited to only known values<sup>p103</sup>.

The **referrerPolicy** IDL attribute must <u>reflect<sup>p102</sup></u> the <u>referrerpolicy<sup>p176</sup></u> content attribute, <u>limited to only known values<sup>p103</sup></u>.

The **fetchPriority** IDL attribute must <u>reflect<sup>p102</sup></u> the <u>fetchpriority<sup>p178</sup></u> content attribute, <u>limited to only known values<sup>p103</sup></u>.

The **imageSrcset** IDL attribute must reflect<sup>p102</sup> the **imagesrcset**<sup>p177</sup> content attribute.

The **imageSizes** IDL attribute must reflect<sup>p102</sup> the <u>imagesizes</u><sup>p177</sup> content attribute.

The **rellist** IDL attribute must  $reflect^{p102}$  the  $rel^{p175}$  content attribute.

#### Note

The relList<sup>p179</sup> attribute can be used for feature detection, by calling its supports() method to check which types of links<sup>p310</sup> are supported.

# 4.2.4.1 Processing the media<sup>p176</sup> attribute §<sup>p17</sup>

If the link is a <u>hyperlink<sup>p299</sup></u> then the <u>media<sup>p176</sup></u> attribute is purely advisory, and describes for which media the document in question was designed.

However, if the link is an <u>external resource link<sup>p299</sup></u>, then the <u>media<sup>p176</sup></u> attribute is prescriptive. The user agent must apply the external resource when the <u>media<sup>p176</sup></u> attribute's value <u>matches the environment<sup>p94</sup></u> and the other relevant conditions apply, and must not apply it otherwise.

The default, if the media<sup>p176</sup> attribute is omitted, is "all", meaning that by default links apply to all media.

#### Note

The external resource might have further restrictions defined within that limit its applicability. For example, a CSS style sheet might have some @media blocks. This specification does not override such further restrictions or requirements.

## 4.2.4.2 Processing the type<sup>p176</sup> attribute §<sup>p17</sup>

If the <u>type</u><sup>p176</sup> attribute is present, then the user agent must assume that the resource is of the given type (even if that is not a <u>valid</u> <u>MIME type string</u>, e.g. the empty string). If the attribute is omitted, but the <u>external resource link</u><sup>p299</sup> type has a default type defined, then the user agent must assume that the resource is of that type. If the UA does not support the given <u>MIME type</u> for the given link relationship, then the UA should not fetch and process the linked resource<sup>p180</sup>; if the UA does support the given <u>MIME type</u> for the given link relationship, then the UA should fetch and process the linked resource<sup>p180</sup> at the appropriate time as specified for the <u>external</u> resource link<sup>p299</sup>'s particular type. If the attribute is omitted, and the <u>external resource link<sup>p299</sup></u> type does not have a default type defined, but the user agent would fetch and process the linked resource<sup>p180</sup> if the type was known and supported, then the user agent should fetch and process the linked resource<sup>p180</sup> if the type was known and supported, then the user agent should fetch and process the linked resource<sup>p180</sup>.

User agents must not consider the  $\underline{type^{p176}}$  attribute authoritative — upon fetching the resource, user agents must not use the  $\underline{type^{p176}}$  attribute to determine its actual type. Only the actual type (as defined in the next paragraph) is used to determine whether to *apply* the resource, not the aforementioned assumed type.

If the <u>external resource link<sup>p299</sup></u> type defines rules for processing the resource's <u>Content-Type metadata<sup>p97</sup></u>, then those rules apply. Otherwise, if the resource is expected to be an image, user agents may apply the <u>image sniffing rules</u>, with the *official type* being the type determined from the resource's <u>Content-Type metadata<sup>p37</sup></u>, and use the resulting <u>computed type of the resource</u> as if it was the actual type. Otherwise, if neither of these conditions apply or if the user agent opts not to apply the image sniffing rules, then the user agent must use the resource's <u>Content-Type metadata<sup>p97</sup></u> to determine the type of the resource. If there is no type metadata, but the <u>external resource link<sup>p299</sup></u> type has a default type defined, then the user agent must assume that the resource is of that type.

### Note

The stylesheet  $p^{328}$  link type defines rules for processing the resource's <u>Content-Type metadata  $p^{97}$ </u>.

Once the user agent has established the type of the resource, the user agent must apply the resource if it is of a supported type and the other relevant conditions apply, and must ignore the resource otherwise.

#### Example

If a document contains style sheet links labeled as follows:

```
<link rel="stylesheet" href="A" type="text/plain">
<link rel="stylesheet" href="B" type="text/css">
<link rel="stylesheet" href="C">
```

...then a compliant UA that supported only CSS style sheets would fetch the B and C files, and skip the A file (since <u>text/plain</u> is not the <u>MIME type</u> for CSS style sheets).

For files B and C, it would then check the actual types returned by the server. For those that are sent as  $\frac{\text{text}/\text{css}^{p1454}}{\text{text}/\text{plain}}$ , it would apply the styles, but for those labeled as  $\frac{\text{text}/\text{plain}}{\text{text}/\text{plain}}$ , or any other type, it would not.

If one of the two files was returned without a <u>Content-Type<sup>997</sup></u> metadata, or with a syntactically incorrect type like Content-Type: "null", then the default type for <u>stylesheet<sup>p328</sup></u> links would kick in. Since that default type is <u>text/css<sup>p1454</sup></u>, the style sheet *would* nonetheless be applied.

## 4.2.4.3 Fetching and processing a resource from a Link<sup>p174</sup> element §<sup>p18</sup>

All external resource links<sup>p299</sup> have a **fetch and process the linked resource** algorithm, which takes a <u>link<sup>p174</sup></u> element *el*. They also have **linked resource fetch setup steps** which take a <u>link<sup>p174</sup></u> element *el* and <u>request</u>. Individual link types may provide their own fetch and process the linked resource<sup>p180</sup> algorithm, but unless explicitly stated, they use the <u>default fetch and process the</u> linked resource<sup>p180</sup> algorithm. Similarly, individual link types may provide their own linked resource fetch setup steps<sup>p180</sup>, but unless explicitly stated, these steps just return true.

The **default fetch and process the linked resource**, given a <u>link<sup>p174</sup></u> element *el*, is as follows:

- 1. Let *options* be the result of <u>creating link options</u>  $p^{182}$  from *el*.
- 2. Let *request* be the result of <u>creating a link request<sup>p181</sup></u> given *options*.
- 3. If *request* is null, then return.
- 4. Set request's synchronous flag.
- 5. Run the linked resource fetch setup steps<sup>p180</sup>, given *el* and *request*. If the result is false, then return.
- 6. Set request's initiator type to "css" if e/'s rel<sup>p175</sup> attribute contains the keyword stylesheet<sup>p328</sup>; "link" otherwise.
- 7. <u>Fetch request with processResponseConsumeBody</u> set to the following steps given <u>response</u> and null, failure, or a <u>byte sequence</u> bodyBytes:
  - 1. Let *success* be true.
  - 2. If any of the following are true:
    - bodyBytes is null or failure; or
    - response's status is not an ok status,

then set success to false.

## Note

Note that content-specific errors, e.g., CSS parse errors or PNG decoding errors, do not affect success.

3. Otherwise, wait for the link resource<sup>p299</sup>'s critical subresources<sup>p45</sup> to finish loading.

The specification that defines a link type's <u>critical subresources<sup>p45</sup></u> (e.g., CSS) is expected to describe how these subresources are fetched and processed. However, since this is not currently explicit, this specification describes waiting for a <u>link resource<sup>p299</sup></u>'s <u>critical subresources<sup>p45</sup></u> to be fetched and processed, with the

expectation that this will be done correctly.

4. <u>Process the linked resource<sup>p181</sup></u> given *el*, *success*, *response*, and *bodyBytes*.

To **create a link request** given a link processing options<sup>p181</sup> options:

- 1. Assert: options's  $href^{p182}$  is not the empty string.
- 2. If *options*'s <u>destination</u><sup>p182</sup> is null, then return null.
- 3. Let *url* be the result of <u>encoding-parsing a URL<sup>p96</sup></u> given *options*'s <u>href<sup>p182</sup></u>, relative to *options*'s <u>base URL<sup>p182</sup></u>.

Passing the base URL instead of a document or environment is tracked by issue #9715.

- 4. If *url* is failure, then return null.
- Let request be the result of <u>creating a potential-CORS request<sup>p97</sup></u> given *url*, *options*'s <u>destination<sup>p182</sup></u>, and *options*'s <u>crossorigin<sup>p182</sup></u>.
- 6. Set request's policy container to options's policy container<sup>p182</sup>.
- 7. Set request's integrity metadata to options's integrity<sup>p182</sup>.
- 8. Set request's cryptographic nonce metadata to options's cryptographic nonce metadata<sup>p182</sup>.
- 9. Set request's referrer policy to options's referrer policy<sup>p182</sup>.
- 10. Set request's client to options's environment<sup>p182</sup>.
- 11. Set request's priority to options's fetch priority<sup>p182</sup>.
- 12. Return request.

User agents may opt to only try to fetch and process<sup>p180</sup> such resources when they are needed, instead of pro-actively fetching all the external resources <sup>p299</sup> that are not applied.

Similar to the <u>fetch and process the linked resource<sup>p180</sup></u> algorithm, all <u>external resource links<sup>p299</sup></u> have a **process the linked resource** algorithm which takes a <u>link<sup>p174</sup></u> element *el*, boolean *success*, a <u>response</u> *response*, and a <u>byte sequence</u> *bodyBytes*. Individual link types may provide their own <u>process the linked resource<sup>p181</sup></u> algorithm, but unless explicitly stated, that algorithm does nothing.

Unless otherwise specified for a given  $rel^{p175}$  keyword, the element must <u>delay the load event p1340</u> of the element's <u>node document</u> until all the attempts to <u>fetch and process the linked resource<sup>p180</sup></u> and its <u>critical subresources<sup>p45</sup></u> are complete. (Resources that the user agent has not yet attempted to fetch and process, e.g., because it is waiting for the resource to be needed, do not <u>delay the load</u> event<sup>p1340</sup>.)

## 4.2.4.4 Processing `Link` headers §<sup>p18</sup>

All link types that can be <u>external resource links<sup>p299</sup></u> define a **process a link header** algorithm, which takes a <u>link processing</u> <u>options<sup>p181</sup></u>. This algorithm defines whether and how they react to appearing in an HTTP `Link` response header.

## Note

For most link types, this algorithm does nothing. The summary table  $p^{311}$  is a good reference to quickly know whether a link type has defined process a link header p^{181} steps.

A link processing options is a struct. It has the following items:

## href (default the empty string)

destination (default the empty string)

initiator (default "link")

integrity (default the empty string)

type (default the empty string)

## cryptographic nonce metadata (default the empty string)

A string

#### crossorigin (default No CORS<sup>p98</sup>)

A CORS settings attribute<sup>p98</sup> state

## referrer policy (default the empty string)

A referrer policy

## source set (default null)

Null or a <u>source set<sup>p361</sup></u>

#### base URL

A <u>URL</u>

#### origin

An <u>origin<sup>p890</sup></u>

#### environment

An <u>environment<sup>p1063</sup></u>

#### policy container

A policy container<sup>p909</sup>

### document (default null)

Null or a Document<sup>p128</sup>

### on document ready (default null)

Null or an algorithm accepting a Document p128

## fetch priority (default auto<sup>p102</sup>)

A fetch priority attribute<sup>p102</sup> state

## Note

A link processing options<sup>p181</sup> has a base URL<sup>p182</sup> and an href<sup>p182</sup> rather than a parsed URL because the URL could be a result of the options's source set<sup>p182</sup>.

## To **create link options from element** given a <u>link<sup>p174</sup></u> element *el*:

- 1. Let document be el's node document.
- 2. Let options be a new link processing options<sup>p181</sup> with

```
destination<sup>p182</sup>
    the result of translating <sup>p326</sup> the state of el's as <sup>p178</sup> attribute.
crossorigin<sup>p182</sup>
    the state of el's <u>crossorigin<sup>p176</sup></u> content attribute
referrer policy<sup>p182</sup>
    the state of el's referrerpolicy<sup>p176</sup> content attribute
source set<sup>p182</sup>
    el's source set<sup>p361</sup>
base URL<sup>p182</sup>
    document's document base URL p95
origin<sup>p182</sup>
    document's origin
environment<sup>p182</sup>
    document's relevant settings object p1071
policy container<sup>p182</sup>
    document's policy container<sup>p129</sup>
```

document<sup>p182</sup> document cryptographic nonce metadata<sup>p182</sup> The current value of *el*'s [[CryptographicNonce]]<sup>p99</sup> internal slot fetch priority<sup>p182</sup>

the state of *el*'s <u>fetchpriority</u><sup>p178</sup> content attribute

- 3. If *el* has an href<sup>p175</sup> attribute, then set *options*'s href<sup>p182</sup> to the value of *el*'s href<sup>p175</sup> attribute.
- 4. If *el* has an <u>integrity<sup>p176</sup></u> attribute, then set *options*'s <u>integrity<sup>p182</sup></u> to the value of *el*'s <u>integrity<sup>p176</sup></u> content attribute.
- 5. If *el* has a <u>type<sup>p176</sup></u> attribute, then set *options*'s <u>type<sup>p182</sup></u> to the value of *el*'s <u>type<sup>p176</sup></u> attribute.
- 6. Assert: options's href<sup>p182</sup> is not the empty string, or options's source set<sup>p182</sup> is not null.

A  $link^{p174}$  element with neither an href<sup>p175</sup> or an imagesrcset<sup>p177</sup> does not represent a link.

7. Return options.

#### To extract links from headers given a header list headers:

- 1. Let *links* be a new list.
- 2. Let rawLinkHeaders be the result of getting, decoding, and splitting `Link<sup>p174</sup>` from response's header list.
- 3. For each linkHeader of rawLinkHeaders:
  - 1. Let *linkObject* be the result of parsing *linkHeader*. [WEBLINK]<sup>p1463</sup>
  - 2. If *linkObject*["target\_uri"] does not exist, then continue.
  - 3. Append linkObject to links.
- 4. Return links.

To process link headers given a Document<sup>p128</sup> doc, a response response, and a "pre-media" or "media" phase:

- 1. Let *links* be the result of <u>extracting links<sup>p183</sup></u> from *response*'s <u>header list</u>.
- 2. For each linkObject in links:
  - 1. Let rel be linkObject["relation\_type"].
  - 2. Let attribs be linkObject["target\_attributes"].
  - Let expectedPhase be "media" if either "srcset<sup>p344</sup>", "imagesrcset<sup>p177</sup>", or "media<sup>p176</sup>" exist in attribs; otherwise "pre-media".
  - 4. If *expectedPhase* is not *phase*, then <u>continue</u>.
  - 5. If *attribs*["media<sup>p176</sup>"] exists and *attribs*["media<sup>p176</sup>"] does not match the environment<sup>p94</sup>, then continue.
  - 6. Let options be a new link processing options<sup>p181</sup> with

```
href<sup>p182</sup>
linkObject["target_uri"]
base URL<sup>p182</sup>
doc's document base URL<sup>p95</sup>
origin<sup>p182</sup>
doc's origin
environment<sup>p182</sup>
doc's relevant settings object<sup>p1071</sup>
policy container<sup>p182</sup>
doc's policy container<sup>p129</sup>
document<sup>p182</sup>
doc
```

- 7. Apply link options from parsed header attributes<sup>p184</sup> to options given attribs.
- 8. If *attribs*["<u>imagesrcset</u><sup>p177</sup>"] <u>exists</u> and *attribs*["<u>imagesizes</u><sup>p177</sup>"] <u>exists</u>, then set *options*'s <u>source set<sup>p182</sup></u> to the

result of <u>creating a source set<sup>p368</sup></u> given *linkObject*["target\_uri"], *attribs*["<u>imagesrcset<sup>p177</sup></u>"], *attribs*["<u>imagesizes<sup>p177</sup></u>"], and null.

9. Run the process a link header<sup>p181</sup> steps for *rel* given *options*.

## To apply link options from parsed header attributes to a link processing options<sup>p181</sup> options given attribs:

- 1. If attribs["as<sup>p178</sup>"] exists, then set options's destination<sup>p182</sup> to the result of translating<sup>p326</sup> attribs["as<sup>p178</sup>"].
- If attribs["crossorigin<sup>p176</sup>"] exists and is an ASCII case-insensitive match for one of the CORS settings attribute<sup>p98</sup> keywords<sup>p74</sup>, then set options's crossorigin<sup>p182</sup> to the CORS settings attribute<sup>p98</sup> state corresponding to that keyword.
- 3. If attribs["integrity<sup>p176</sup>"] exists, then set options's integrity<sup>p182</sup> to attribs["integrity<sup>p176</sup>"].
- If attribs["referrerpolicy<sup>p176</sup>"] exists and is an ASCII case-insensitive match for some referrer policy, then set options's referrer policy<sup>p182</sup> to that referrer policy.
- 5. If *attribs*["<u>nonce<sup>p99</sup></u>"] <u>exists</u>, then set *options*'s <u>nonce<sup>p182</sup></u> to *attribs*["<u>nonce<sup>p99</sup></u>"].
- 6. If attribs["type<sup>p176</sup>"] exists, then set options's type<sup>p182</sup> to attribs["type<sup>p176</sup>"].
- If attribs["fetchpriority<sup>p178</sup>"] exists and is an ASCII case-insensitive match for a fetch priority attribute<sup>p102</sup> keyword, then set options's fetch priority<sup>p182</sup> to that fetch priority attribute<sup>p102</sup> keyword.

## 4.2.4.5 Early hints § P18

**Early hints** allow user-agents to perform some operations, such as to speculatively load resources that are likely to be used by the document, before the navigation request is fully handled by the server and a response code is served. Servers can indicate early hints by serving a <u>response</u> with a 103 status code before serving the final <u>response.[RFC8297]<sup>p1462</sup></u>

### Note

For compatibility reasons <u>early hints are typically delivered over HTTP/2 or above</u>, but for readability we use HTTP/1.1-style notation below.

#### Example

For example, given the following sequence of responses:

```
103 Early Hint
Link: </image.png>; rel=preload; as=image
200 OK
Content-Type: text/html
```

```
<!DOCTYPE html>
....
<img src="/image.png">
```

the image will start loading before the HTML content arrives.

## Note

Only the first early hint response served during the navigation is handled, and it is discarded if it is succeeded by a cross-origin redirect.

In addition to the `Link` headers, it is possible that the 103 response contains a <u>Content Security Policy</u> header, which is enforced when processing the early hint.

#### Example

For example, given the following sequence of responses:

```
103 Early Hint
Content-Security-Policy: style-src: self;
```

Link: </style.css>; rel=preload; as=style
103 Early Hint
Link: </image.png>; rel=preload; as=image
302 Redirect
Location: /alternate.html
200 OK
Content-Security-Policy: style-src: none;
Link: </font.ttf>; rel=preload; as=font

The font and style would be loaded, and the image will be discarded, as only the first early hint response in the final redirect chain is respected. The late <u>Content Security Policy</u> header comes after the request to fetch the style has already been performed, but the style will not be accessible to the document.

To **process early hint headers** given a response response and an environment<sup>p1063</sup> reservedEnvironment:

## Note

Early-hint `Link` headers are always processed before `Link` headers from the final response, followed by  $link^{p174}$  elements. This is equivalent to prepending the contents of the early and final `Link` headers to the Document^{p128}'s head^{p170} element, in respective order.

1. Let *earlyPolicyContainer* be the result of <u>creating a policy container from a fetch response properties</u> given *response* and *reservedEnvironment*.

#### Note

This allows the early hint <u>response</u> to include a <u>Content Security Policy</u> which would be <u>enforced</u> when fetching the early hint <u>request</u>.

- 2. Let *links* be the result of <u>extracting links<sup>p183</sup></u> from *response*'s <u>header list</u>.
- 3. Let *earlyHints* be an empty list.
- 4. For each linkObject in links:

#### Note

The moment we receive the early hint link header, we begin <u>fetching</u> earlyRequest. If it comes back before the <u>Document<sup>p128</sup></u> is created, we set earlyResponse to the <u>response</u> of that <u>fetch</u> and once the <u>Document<sup>p128</sup></u> is created we commit it (by making it available in the <u>map of preloaded resources<sup>p325</sup></u> as if it was a <u>link<sup>p174</sup></u> element). If the <u>Document<sup>p128</sup></u> is created first, the <u>response</u> is committed as soon as it becomes available.

- 1. Let rel be linkObject["relation\_type"].
- 2. Let options be a new link processing options<sup>p181</sup> with

```
href<sup>p182</sup>
linkObject["target_uri"]
initiator<sup>p182</sup>
"early-hint"
base URL <sup>p182</sup>
response's URL
origin<sup>p182</sup>
response's URL's origin
environment<sup>p182</sup>
reservedEnvironment
policy container<sup>p182</sup>
earlyPolicyContainer
```

3. Let attribs be linkObject["target\_attributes"].

Note Only the <u>as<sup>p178</sup></u>, <u>crossorigin<sup>p176</sup></u>, <u>integrity<sup>p176</sup></u>, and <u>type<sup>p176</sup></u> attributes are handled as part of early hint

processing. The other ones, in particular  $\frac{blocking^{p178}}{blocking^{p178}}$ ,  $\frac{imagesrcset^{p177}}{imagesizes^{p177}}$ , and  $\frac{media^{p176}}{media^{p176}}$  are only applicable once a  $\frac{blocument^{p128}}{blocking^{p128}}$  is created.

- 4. Apply link options from parsed header attributes<sup>p184</sup> to options given attribs.
- 5. Run the process a link header<sup>p181</sup> steps for *rel* given *options*.
- 6. <u>Append</u> options to earlyHints.
- 5. Return the following substeps given <u>Document <sup>p128</sup></u> doc: <u>for each</u> options in earlyHints:
  - 1. If options's <u>on document ready<sup>p182</sup></u> is null, then set options's <u>document<sup>p182</sup></u> to docs.
  - 2. Otherwise, call *options*'s <u>on document ready</u><sup>p182</sup> with *doc*.

## 4.2.4.6 Providing users with a means to follow hyperlinks created using the link plat element Splat

Interactive user agents may provide users with a means to <u>follow the hyperlinks<sup>p306</sup></u> created using the <u>link<sup>p174</sup></u> element, somewhere within their user interface. Such invocations of the <u>follow the hyperlink<sup>p306</sup></u> algorithm must set the <u>userInvolvement<sup>p306</sup></u> argument to "<u>browser\_UI<sup>p1003</sup></u>". The exact interface is not defined by this specification, but it could include the following information (obtained from the element's attributes, again as defined below), in some form or another (possibly simplified), for each <u>hyperlink<sup>p299</sup></u> created with each <u>link<sup>p174</sup></u> element in the document:

- The relationship between this document and the resource (given by the <u>rel<sup>p175</sup></u> attribute)
- The title of the resource (given by the <u>title<sup>p176</sup></u> attribute).
- The address of the resource (given by the <u>href p175</u> attribute).
- The language of the resource (given by the <u>hreflang<sup>p176</sup></u> attribute).
- The optimum media for the resource (given by the media<sup>p176</sup> attribute).

User agents could also include other information, such as the type of the resource (as given by the  $type^{p176}$  attribute).

# 4.2.5 The meta element §p18 Categories<sup>p144</sup>: Metadata content<sup>p147</sup>. If the itemprop<sup>p789</sup> attribute is present: flow content<sup>p147</sup>. If the <u>itemprop<sup>p789</sup></u> attribute is present: <u>phrasing content<sup>p148</sup></u>. Contexts in which this element can be used<sup>p144</sup>: If the charset<sup>p187</sup> attribute is present, or if the element's http-equiv<sup>p192</sup> attribute is in the Encoding declaration state<sup>p193</sup>: in a head<sup>p170</sup> element. If the http-equiv<sup>p192</sup> attribute is present but not in the Encoding declaration state<sup>p193</sup>: in a head<sup>p170</sup> element. If the http-equiv<sup>p192</sup> attribute is present but not in the Encoding declaration state<sup>p193</sup>: in a noscript<sup>p664</sup> element that is a child of a head<sup>p170</sup> element. If the <u>name $p^{187}$ </u> attribute is present: where <u>metadata content $p^{147}$ </u> is expected. If the <u>itemprop</u><sup>p789</sup> attribute is present: where <u>metadata content</u><sup>p147</sup> is expected. If the <u>itemprop<sup>p789</sup></u> attribute is present: where <u>phrasing content<sup>p148</sup></u> is expected. Content model<sup>p144</sup>: Nothing<sup>p146</sup>. Tag omission in text/html<sup>p144</sup>: No end tag<sup>p1243</sup>. Content attributes p144: Global attributes<sup>p152</sup> name<sup>p187</sup> — Metadata name

#### Accessibility considerations<sup>p145</sup>:

For authors. For implementers.

#### DOM interface<sup>p145</sup>:

```
(IDL [Exposed=Window]
interface HTMLMetaElement : HTMLElement {
   [HTMLConstructor] constructor();
   [CEReactions] attribute DOMString name;
   [CEReactions] attribute DOMString httpEquiv;
   [CEReactions] attribute DOMString content;
   [CEReactions] attribute DOMString media;
   // also has obsolete members
};
```

The meta<sup>p186</sup> element represents<sup>p139</sup> various kinds of metadata that cannot be expressed using the title<sup>p171</sup>, base<sup>p172</sup>, link<sup>p174</sup>, style<sup>p197</sup>, and script<sup>p648</sup> elements.

The meta<sup>p186</sup> element can represent document-level metadata with the name<sup>p187</sup> attribute, pragma directives with the http-equiv<sup>p192</sup> attribute, and the file's character encoding declaration<sup>p196</sup> when an HTML document is serialized to string form (e.g. for transmission over the network or for disk storage) with the charset<sup>p187</sup> attribute.

Exactly one of the <u>name<sup>p187</sup></u>, <u>http-equiv<sup>p192</sup></u>, <u>charset<sup>p187</sup></u>, and <u>itemprop<sup>p789</sup></u> attributes must be specified.

If either <u>name<sup>p187</sup></u>, <u>http-equiv<sup>p192</sup></u>, or <u>itemprop<sup>p789</sup></u> is specified, then the <u>content<sup>p187</sup></u> attribute must also be specified. Otherwise, it must be omitted.

The **charset** attribute specifies the <u>character encoding</u> used by the document. This is a <u>character encoding declaration</u><sup>p196</sup>. If the attribute is present, its value must be an <u>ASCII case-insensitive</u> match for the string "utf-8".

## Note

The <u>charset<sup>p187</sup></u> attribute on the <u>meta<sup>p186</sup></u> element has no effect in XML documents, but is allowed in XML documents in order to facilitate migration to and from XML.

There must not be more than one meta<sup>p186</sup> element with a charset<sup>p187</sup> attribute per document.

The **content** attribute gives the value of the document metadata or pragma directive when the element is used for those purposes. The allowed values depend on the exact context, as described in subsequent sections of this specification.

If a meta<sup>p186</sup> element has a name attribute, it sets document metadata. Document metadata is expressed in terms of name-value pairs, the name<sup>p187</sup> attribute on the meta<sup>p186</sup> element giving the name, and the <u>content<sup>p187</sup></u> attribute on the same element giving the value. The name specifies what aspect of metadata is being set; valid names and the meaning of their values are described in the following sections. If a meta<sup>p186</sup> element has no <u>content<sup>p187</sup></u> attribute, then the value part of the metadata name-value pair is the empty string.

The **media** attribute says which media the metadata applies to. The value must be a <u>valid media query list<sup>p94</sup></u>. Unless the <u>name<sup>p187</sup></u> is <u>theme-color<sup>p190</sup></u>, the <u>media<sup>p187</sup></u> attribute has no effect on the processing model and must not be used by authors.

The name, content, and media IDL attributes must reflect<sup>p102</sup> the respective content attributes of the same name. The IDL attribute httpEquiv must reflect<sup>p102</sup> the content attribute  $http-equiv^{p192}$ .

## 4.2.5.1 Standard metadata names §P18

This specification defines a few names for the <u>name<sup>p187</sup></u> attribute of the <u>meta<sup>p186</sup></u> element.

Names are case-insensitive, and must be compared in an ASCII case-insensitive manner.

#### application-name

The value must be a short free-form string giving the name of the web application that the page represents. If the page is not a web application, the <u>application-name<sup>p188</sup></u> metadata name must not be used. Translations of the web application's name may be given, using the <u>lang<sup>p155</sup></u> attribute to specify the language of each name.

There must not be more than one  $meta^{p186}$  element with a given  $language^{p156}$  and where the name p187 attribute value is an ASCII case-insensitive match for application-name p188 per document.

User agents may use the application name in UI in preference to the page's  $title^{p171}$ , since the title might include status messages and the like relevant to the status of the page at a particular moment in time instead of just being the name of the application.

To find the application name to use given an ordered list of languages (e.g. British English, American English, and English), user agents must run the following steps:

- 1. Let *languages* be the list of languages.
- Let default language be the language<sup>p156</sup> of the Document<sup>p128</sup>'s document element, if any, and if that language is not unknown.
- 3. If there is a *default language*, and if it is not the same language as any of the languages in *languages*, append it to *languages*.
- 4. Let winning language be the first language in languages for which there is a <u>meta<sup>p186</sup></u> element in the <u>Document<sup>p128</sup></u> where the <u>name<sup>p187</sup></u> attribute value is an <u>ASCII case-insensitive</u> match for <u>application-name<sup>p188</sup></u> and whose <u>language<sup>p156</sup></u> is the language in question.

If none of the languages have such a meta<sup>p186</sup> element, then return; there's no given application name.

 Return the value of the <u>content<sup>p187</sup></u> attribute of the first <u>meta<sup>p186</sup></u> element in the <u>Document<sup>p128</sup></u> in <u>tree order</u> where the <u>name<sup>p187</sup></u> attribute value is an <u>ASCII case-insensitive</u> match for <u>application-name<sup>p188</sup></u> and whose <u>language<sup>p156</sup></u> is winning language.

### Note

This algorithm would be used by a browser when it needs a name for the page, for instance, to label a bookmark. The languages it would provide to the algorithm would be the user's preferred languages.

#### author

The value must be a free-form string giving the name of one of the page's authors.

### description

The value must be a free-form string that describes the page. The value must be appropriate for use in a directory of pages, e.g. in a search engine. There must not be more than one  $meta^{p186}$  element where the name<sup>p187</sup> attribute value is an ASCII case-insensitive match for description<sup>p188</sup> per document.

#### generator

The value must be a free-form string that identifies one of the software packages used to generate the document. This value must not be used on pages whose markup is not generated by software, e.g. pages whose markup was written by a user in a text editor.

#### Example

Here is what a tool called "Frontweaver" could include in its output, in the page's  $head^{p170}$  element, to identify itself as the tool used to generate the page:

<meta name=generator content="Frontweaver 8.2">

#### keywords

The value must be a set of comma-separated tokens<sup>p94</sup>, each of which is a keyword relevant to the page.

#### Example

This page about typefaces on British motorways uses a <u>meta<sup>p186</sup></u> element to specify some keywords that users might use to look for the page:

```
<!DOCTYPE HTML>
<html lang="en-GB">
<head>
<title>Typefaces on UK motorways</title>
<meta name="keywords" content="british,type face,font,fonts,highway,highways">
</head>
<body>
...
```

## Note

Many search engines do not consider such keywords, because this feature has historically been used unreliably and even misleadingly as a way to spam search engine results in a way that is not helpful for users.

To obtain the list of keywords that the author has specified as applicable to the page, the user agent must run the following steps:

- 1. Let keywords be an empty list.
- For each <u>meta<sup>p186</sup></u> element with a <u>name<sup>p187</sup></u> attribute and a <u>content<sup>p187</sup></u> attribute and where the <u>name<sup>p187</sup></u> attribute value is an <u>ASCII case-insensitive</u> match for <u>keywords<sup>p188</sup></u>:
  - 1. Split the value of the element's content attribute on commas.
  - 2. Add the resulting tokens, if any, to keywords.
- 3. Remove any duplicates from keywords.
- 4. Return keywords. This is the list of keywords that the author has specified as applicable to the page.

User agents should not use this information when there is insufficient confidence in the reliability of the value.

#### Example

For instance, it would be reasonable for a content management system to use the keyword information of pages within the system to populate the index of a site-specific search engine, but a large-scale content aggregator that used this information would likely find that certain users would try to game its ranking mechanism through the use of inappropriate keywords.

#### referrer

The value must be a referrer policy, which defines the default referrer policy for the Document<sup>9128</sup>. [REFERRERPOLICY]<sup>p1461</sup>

If any meta<sup>p186</sup> element *element* is inserted into the document<sup>p46</sup>, or has its name<sup>p187</sup> or content<sup>p187</sup> attributes changed, user agents must run the following algorithm:

- 1. If *element* is not in a document tree, then return.
- If *element* does not have a <u>name<sup>p187</sup></u> attribute whose value is an <u>ASCII case-insensitive</u> match for "<u>referrer<sup>p189</sup></u>", then return.
- 3. If element does not have a content plan attribute, or that attribute's value is the empty string, then return.
- 4. Let value be the value of element's content<sup>p187</sup> attribute, converted to ASCII lowercase.
- 5. If *value* is one of the values given in the first column of the following table, then set *value* to the value given in the second column:

Legacy value	Referrer policy	
never	<u>no-referrer</u>	
default	the default referrer policy	
always	<u>unsafe-url</u>	
origin-when-crossorigin	<u>origin-when-cross-origin</u>	

6. If value is a referrer policy, then set element's node document's policy container<sup>p129</sup>'s referrer policy.

### Note

For historical reasons, unlike other standard metadata names, the processing model for <u>referrer<sup>p189</sup></u> is not responsive to element removals, and does not use <u>tree order</u>. Only the most-recently-inserted or most-recently-modified <u>meta<sup>p186</sup></u> element in this state has an effect.

#### theme-color

The value must be a string that matches the CSS <<u>color></u> production, defining a suggested color that user agents should use to customize the display of the page or of the surrounding user interface. For example, a browser might color the page's title bar with the specified value, or use it as a color highlight in a tab bar or task switcher.

Within an HTML document, the media<sup>p187</sup> attribute value must be unique amongst all the meta<sup>p186</sup> elements with their name<sup>p187</sup> attribute value set to an ASCII case-insensitive match for theme-color<sup>p190</sup>.

#### Example

This standard itself uses "WHATWG green" as its theme color:

```
<!DOCTYPE HTML>
<title>HTML Standard</title>
<meta name="theme-color" content="#3c790a">
...
```

The media<sup>p187</sup> attribute may be used to describe the context in which the provided color should be used.

#### Example

If we only wanted to use "WHATWG green" as this standard's theme color in dark mode, we could use the prefers-color-scheme media feature:

```
<!DOCTYPE HTML>
<title>HTML Standard</title>
<meta name="theme-color" content="#3c790a" media="(prefers-color-scheme: dark)">
...
```

To obtain a page's theme color, user agents must run the following steps:

- 1. Let *candidate elements* be the list of all <u>meta<sup>p186</sup></u> elements that meet the following criteria, in <u>tree order</u>:
  - the element is in a document tree;
  - the element has a name <sup>p187</sup> attribute, whose value is an ASCII case-insensitive match for theme-color <sup>p199</sup>; and
  - the element has a <u>content p187</u> attribute.
- 2. For each *element* in *candidate elements*:
  - If *element* has a media<sup>p176</sup> attribute and the value of *element*'s media<sup>p187</sup> attribute does not match the environment<sup>p94</sup>, then continue.
  - Let value be the result of <u>stripping leading and trailing ASCII whitespace</u> from the value of <u>element</u>'s <u>content</u><sup>p187</sup> attribute.
  - 3. Let *color* be the result of parsing value.
  - 4. If *color* is not failure, then return *color*.
- 3. Return nothing (the page has no theme color).

If any meta<sup>p186</sup> elements are inserted into the document<sup>p46</sup> or removed from the document<sup>p46</sup>, or existing meta<sup>p186</sup> elements have their name<sup>p187</sup>, content<sup>p187</sup>, or media<sup>p176</sup> attributes changed, or if the environment changes such that any meta<sup>p186</sup> element's media<sup>p176</sup> attribute's value may now or may no longer match the environment<sup>p94</sup>, user agents must re-run the above algorithm and apply the result to any affected UI.

When using the theme color in UI, user agents may adjust it in implementation-specific ways to make it more suitable for the UI in question. For example, if a user agent intends to use the theme color as a background and display white text over it, it might use a darker variant of the theme color in that part of the UI, to ensure adequate contrast.

#### color-scheme

To aid user agents in rendering the page background with the desired color scheme immediately (rather than waiting for all CSS in the page to load), a 'color-scheme' value can be provided in a meta<sup>p186</sup> element.

The value must be a string that matches the syntax for the CSS <u>'color-scheme'</u> property value. It determines the <u>page's supported</u> <u>color-schemes</u>.

There must not be more than one meta<sup>p186</sup> element with its name<sup>p187</sup> attribute value set to an ASCII case-insensitive match for color-scheme<sup>p191</sup> per document.

#### Example

The following declaration indicates that the page is aware of and can handle a color scheme with dark background colors and light foreground colors:

<meta name="color-scheme" content="dark">

To obtain a page's supported color-schemes, user agents must run the following steps:

- 1. Let candidate elements be the list of all meta<sup>p186</sup> elements that meet the following criteria, in tree order:
  - the element is in a document tree;
  - the element has a name<sup>p187</sup> attribute, whose value is an ASCII case-insensitive match for color-scheme<sup>p191</sup>; and
  - the element has a <u>content<sup>p187</sup></u> attribute.
- 2. For each *element* in *candidate elements*:
  - 1. Let *parsed* be the result of <u>parsing a list of component values</u> given the value of *element*'s <u>content</u><sup>p187</sup> attribute.
  - 2. If parsed is a valid CSS 'color-scheme' property value, then return parsed.
- 3. Return null.

If any  $meta^{p186}$  elements are inserted into the document<sup>p46</sup> or removed from the document<sup>p46</sup>, or existing  $meta^{p186}$  elements have their name<sup>p187</sup> or content<sup>p187</sup> attributes changed, user agents must re-run the above algorithm.

### Note

Because these rules check successive elements until they find a match, an author can provide multiple such values to handle fallback for legacy user agents. Opposite to how CSS fallback works for properties, the multiple meta elements needs to be arranged with the legacy values after the newer values.

#### 4.2.5.2 Other metadata names $S^{p19}$

Anyone can create and use their own **extensions to the predefined set of metadata names**. There is no requirement to register such extensions.

However, a new metadata name should not be created in any of the following cases:

- If either the name is a <u>URL</u>, or the value of its accompanying <u>content<sup>p187</sup></u> attribute is a <u>URL</u>; in those cases, registering it as an <u>extension to the predefined set of link types<sup>p332</sup></u> is encouraged (rather than creating a new metadata name).
- If the name is for something expected to have processing requirements in user agents; in that case it ought to be standardized.

Also, before creating and using a new metadata name, consulting the <u>WHATWG Wiki MetaExtensions page</u> is encouraged — to avoid choosing a metadata name that's already in use, and to avoid duplicating the purpose of any metadata names that are already in use, and to avoid new standardized names clashing with your chosen name. [<u>WHATWGWIKI</u><sup>p1464</sup>]

Anyone is free to edit the WHATWG Wiki MetaExtensions page at any time to add a metadata name. New metadata names can be specified with the following information:

## Keyword

The actual name being defined. The name should not be confusingly similar to any other defined name (e.g. differing only in case).

### **Brief description**

A short non-normative description of what the metadata name's meaning is, including the format the value is required to be in.

## Specification

A link to a more detailed description of the metadata name's semantics and requirements. It could be another page on the wiki, or a link to an external page.

## Synonyms

A list of other names that have exactly the same processing requirements. Authors should not use the names defined to be synonyms (they are only intended to allow user agents to support legacy content). Anyone may remove synonyms that are not used in practice; only names that need to be processed as synonyms for compatibility with legacy content are to be registered in this way.

### Status

One of the following:

### Proposed

The name has not received wide peer review and approval. Someone has proposed it and is, or soon will be, using it.

### Ratified

The name has received wide peer review and approval. It has a specification that unambiguously defines how to handle pages that use the name, including when they use it in incorrect ways.

#### Discontinued

The metadata name has received wide peer review and it has been found wanting. Existing pages are using this metadata name, but new pages should avoid it. The "brief description" and "specification" entries will give details of what authors should use instead, if anything.

If a metadata name is found to be redundant with existing values, it should be removed and listed as a synonym for the existing value.

If a metadata name is added in the "proposed" state for a period of a month or more without being used or specified, then it may be removed from the WHATWG Wiki MetaExtensions page.

If a metadata name is added with the "proposed" status and found to be redundant with existing values, it should be removed and listed as a synonym for the existing value. If a metadata name is added with the "proposed" status and found to be harmful, then it should be changed to "discontinued" status.

Anyone can change the status at any time, but should only do so in accordance with the definitions above.

## 4.2.5.3 Pragma directives § P19

When the http-equiv attribute is specified on a meta<sup>p186</sup> element, the element is a pragma directive.

The <u>http-equiv<sup>p192</sup></u> attribute is an <u>enumerated attribute<sup>p74</sup></u> with the following keywords and states:

Keyword	Conforming	State	Brief description
content-language	No	Content language <sup>p193</sup>	Sets the <u>pragma-set default language <sup>p193</sup></u> .
content-type		Encoding declaration p193	An alternative form of setting the <u>charset <sup>p187</sup></u> .
default-style		Default style <sup>p193</sup>	Sets the <u>name</u> of the default <u>CSS style sheet set</u> .
refresh		Refresh <sup>p193</sup>	Acts as a timed redirect.
set-cookie	No	Set-Cookie <sup>p195</sup>	Has no effect.
x-ua-compatible		X-UA-Compatible <sup>p195</sup>	In practice, encourages Internet Explorer to more closely follow the specifications.
content-security-policy		Content security policy <sup>p196</sup>	Enforces a <u>Content Security Policy</u> on a <u>Document <sup>p128</sup></u> .

When a meta<sup>p186</sup> element is inserted into the document<sup>p46</sup>, if its http-equiv<sup>p192</sup> attribute is present and represents one of the above states, then the user agent must run the algorithm appropriate for that state, as described in the following list: 92

## Note

This feature is non-conforming. Authors are encouraged to use the lang<sup>p155</sup> attribute instead.

This pragma sets the **pragma-set default language**. Until such a pragma is successfully processed, there is no <u>pragma-set</u> default language<sup>p193</sup>.

- 1. If the <u>meta<sup>p186</sup></u> element has no <u>content<sup>p187</sup></u> attribute, then return.
- 2. If the element's <u>content<sup>p187</sup></u> attribute contains a U+002C COMMA character (,) then return.
- 3. Let *input* be the value of the element's <u>content<sup>p187</sup></u> attribute.
- 4. Let *position* point at the first character of *input*.
- 5. Skip ASCII whitespace within input given position.
- 6. <u>Collect a sequence of code points</u> that are not <u>ASCII whitespace</u> from *input* given *position*.
- 7. Let *candidate* be the string that resulted from the previous step.
- 8. If *candidate* is the empty string, return.
- 9. Set the pragma-set default language<sup>p193</sup> to candidate.

## Note

If the value consists of multiple space-separated tokens, tokens after the first are ignored.

#### Note

This pragma is almost, but not quite, entirely unlike the HTTP `Content-Language` header of the same name. [HTTP]<sup>p1458</sup>

## Encoding declaration state (http-equiv="content-type<sup>p192</sup>")

The <u>Encoding declaration state<sup>p193</sup></u> is just an alternative form of setting the <u>charset<sup>p187</sup></u> attribute: it is a <u>character encoding</u> <u>declaration<sup>p196</sup></u>. This state's user agent requirements are all handled by the parsing section of the specification.

For  $meta^{p186}$  elements with an  $http-equiv^{p192}$  attribute in the Encoding declaration state<sup>p193</sup>, the content<sup>p187</sup> attribute must have a value that is an ASCII case-insensitive match for a string that consists of: "text/html;", optionally followed by any number of ASCII whitespace, followed by "charset=utf-8".

A document must not contain both a meta<sup>p186</sup> element with an <u>http-equiv<sup>p192</sup></u> attribute in the <u>Encoding declaration state<sup>p193</sup></u> and a meta<sup>p186</sup> element with the <u>charset<sup>p187</sup></u> attribute present.

The Encoding declaration state<sup>p193</sup> may be used in <u>HTML documents</u>, but elements with an <u>http-equiv<sup>p192</sup></u> attribute in that state must not be used in <u>XML documents</u>.</u></sup>

## Default style state (http-equiv="default-style<sup>p192</sup>")

This pragma sets the <u>name</u> of the default <u>CSS style sheet set</u>.

- 1. If the meta<sup>p186</sup> element has no content<sup>p187</sup> attribute, or if that attribute's value is the empty string, then return.
- Change the preferred CSS style sheet set name with the name being the value of the element's <u>content<sup>p187</sup></u> attribute. ICSSOMI<sup>p1457</sup>

#### Refresh state (http-equiv="refresh<sup>p192</sup>")

This pragma acts as a timed redirect.

## A <u>Document<sup>p128</sup></u> object has an associated **will declaratively refresh** (a boolean). It is initially false.

- 1. If the meta<sup>p186</sup> element has no content<sup>p187</sup> attribute, or if that attribute's value is the empty string, then return.
- 2. Let *input* be the value of the element's <u>content<sup>p187</sup></u> attribute.
- 3. Run the shared declarative refresh steps<sup>p194</sup> with the meta<sup>p186</sup> element's node document, input, and the meta<sup>p186</sup> element.



The **shared declarative refresh steps**, given a <u>Document</u><sup>p128</sup> object *document*, string *input*, and optionally a <u>meta</u><sup>p186</sup> element *meta*, are as follows:

- 1. If *document*'s <u>will declaratively refresh</u><sup>p193</sup> is true, then return.
- 2. Let *position* point at the first <u>code point</u> of *input*.
- 3. Skip ASCII whitespace within input given position.
- 4. Let *time* be 0.
- 5. Collect a sequence of code points that are ASCII digits from input given position, and let the result be timeString.
- 6. If *timeString* is the empty string, then:
  - 1. If the <u>code point</u> in *input* pointed to by *position* is not U+002E (.), then return.
- 7. Otherwise, set time to the result of parsing timeString using the rules for parsing non-negative integers<sup>p75</sup>.
- 8. <u>Collect a sequence of code points</u> that are <u>ASCII digits</u> and U+002E FULL STOP characters (.) from *input* given *position*. Ignore any collected characters.
- 9. Let *urlRecord* be *document*'s URL.
- 10. If *position* is not past the end of *input*, then:
  - 1. If the code point in input pointed to by position is not U+003B (;), U+002C (,), or ASCII whitespace, then return.
  - 2. <u>Skip ASCII whitespace</u> within *input* given *position*.
  - 3. If the <u>code point</u> in *input* pointed to by *position* is U+003B (;) or U+002C (,), then advance *position* to the next <u>code point</u>.
  - 4. <u>Skip ASCII whitespace</u> within *input* given *position*.
- 11. If *position* is not past the end of *input*, then:
  - 1. Let *urlString* be the substring of *input* from the <u>code point</u> at *position* to the end of the string.
  - 2. If the <u>code point</u> in *input* pointed to by *position* is U+0055 (U) or U+0075 (u), then advance *position* to the next <u>code point</u>. Otherwise, jump to the step labeled *skip quotes*.
  - 3. If the <u>code point</u> in *input* pointed to by *position* is U+0052 (R) or U+0072 (r), then advance *position* to the next <u>code point</u>. Otherwise, jump to the step labeled *parse*.
  - 4. If the <u>code point</u> in *input* pointed to by *position* is U+004C (L) or U+006C (I), then advance *position* to the next <u>code point</u>. Otherwise, jump to the step labeled *parse*.
  - 5. <u>Skip ASCII whitespace</u> within *input* given *position*.
  - 6. If the <u>code point</u> in *input* pointed to by *position* is U+003D (=), then advance *position* to the next <u>code point</u>. Otherwise, jump to the step labeled *parse*.
  - 7. Skip ASCII whitespace within input given position.
  - 8. *Skip quotes*: If the <u>code point</u> in *input* pointed to by *position* is U+0027 (') or U+0022 ("), then let *quote* be that <u>code point</u>, and advance *position* to the next <u>code point</u>. Otherwise, let *quote* be the empty string.
  - 9. Set *urlString* to the substring of *input* from the <u>code point</u> at *position* to the end of the string.
  - 10. If *quote* is not the empty string, and there is a <u>code point</u> in *urlString* equal to *quote*, then truncate *urlString* at that <u>code point</u>, so that it and all subsequent <u>code points</u> are removed.
  - 11. Parse: Set urlRecord to the result of encoding-parsing a URL<sup>p96</sup> given urlString, relative to document.
  - 12. If *urlRecord* is failure, then return.
- 12. Set *document*'s <u>will declaratively refresh</u><sup>p193</sup> to true.
- 13. Perform one or more of the following steps:
  - After the refresh has come due (as defined below), if the user has not canceled the redirect and, if meta is

given, *document*'s <u>active sandboxing flag set<sup>p908</sup></u> does not have the <u>sandboxed automatic features browsing</u> <u>context flag p906</u> set, then <u>navigate p1003</u> *document*'s <u>node navigable p979</u> to *urlRecord* using *document*, with <u>historyHandling p1003</u> set to "<u>replace p1003</u>".

For the purposes of the previous paragraph, a refresh is said to have come due as soon as the *later* of the following two conditions occurs:

- At least time seconds have elapsed since document's completely loaded time <sup>p1052</sup>, adjusted to take into account user or user agent preferences.
- If meta is given, at least time seconds have elapsed since meta was inserted into the document<sup>p46</sup> document, adjusted to take into account user or user agent preferences.

#### Note

It is important to use document here, and not meta's <u>node document</u>, as that might have changed between the initial set of steps and the refresh coming due and meta is not always given (in case of the HTTP `<u>Refresh<sup>p1058</sup></u>` header).

- Provide the user with an interface that, when selected, <u>navigates<sup>p1003</sup></u> document's <u>node navigable<sup>p979</sup></u> to urlRecord using document.
- Do nothing.

In addition, the user agent may, as with anything, inform the user of any and all aspects of its operation, including the state of any timers, the destinations of any timed redirects, and so forth.

For  $\underline{\text{meta}}^{p186}$  elements with an  $\underline{\text{http-equiv}}^{p192}$  attribute in the <u>Refresh state p193</u>, the <u>content p187</u> attribute must have a value consisting either of:

- just a valid non-negative integer<sup>p75</sup>, or
- a valid non-negative integer<sup>p75</sup>, followed by a U+003B SEMICOLON character (;), followed by one or more ASCII whitespace, followed by a substring that is an ASCII case-insensitive match for the string "URL", followed by a U+003D EQUALS SIGN character (=), followed by a valid URL string that does not start with a literal U+0027 APOSTROPHE (') or U+0022 QUOTATION MARK (") character.

In the former case, the integer represents a number of seconds before the page is to be reloaded; in the latter case the integer represents a number of seconds before the page is to be replaced by the page at the given <u>URL</u>.

#### Example

A news organization's front page could include the following markup in the page's <u>head<sup>p170</sup></u> element, to ensure that the page automatically reloads from the server every five minutes:

<meta http-equiv="Refresh" content="300">

#### Example

A sequence of pages could be used as an automated slide show by making each page refresh to the next page in the sequence, using markup such as the following:

<meta http-equiv="Refresh" content="20; URL=page4.html">

#### Set-Cookie state (http-equiv="set-cookie<sup>p192</sup>")

This pragma is non-conforming and has no effect.

User agents are required to ignore this pragma.

## X-UA-Compatible state (http-equiv="x-ua-compatible<sup>p192</sup>")

In practice, this pragma encourages Internet Explorer to more closely follow the specifications.

For meta<sup>p186</sup> elements with an <u>http-equiv<sup>p192</sup></u> attribute in the <u>X-UA-Compatible state<sup>p195</sup></u>, the <u>content<sup>p187</sup></u> attribute must have a value that is an <u>ASCII case-insensitive</u> match for the string "IE=edge".

User agents are required to ignore this pragma.

#### Content security policy state (http-equiv="content-security-policy<sup>p192</sup>")

This pragma enforces a Content Security Policy on a Document<sup>p128</sup>. [CSP]<sup>p1456</sup>

- 1. If the  $meta^{p186}$  element is not a child of a  $head^{p170}$  element, return.
- 2. If the meta<sup>p186</sup> element has no content<sup>p187</sup> attribute, or if that attribute's value is the empty string, then return.
- Let *policy* be the result of executing Content Security Policy's <u>parse a serialized Content Security Policy</u> algorithm on the meta<sup>p186</sup> element's <u>content<sup>p187</sup></u> attribute's value, with a source of "meta", and a disposition of "enforce".
- 4. Remove all occurrences of the report-uri, frame-ancestors, and sandbox directives from policy.
- 5. Enforce the policy policy.

For meta<sup>p186</sup> elements with an http-equiv<sup>p192</sup> attribute in the <u>Content security policy state<sup>p196</sup></u>, the <u>content<sup>p187</sup></u> attribute must have a value consisting of a <u>valid Content Security Policy</u>, but must not contain any <u>report-uri</u>, <u>frame-ancestors</u>, or <u>sandbox</u> directives. The <u>Content Security Policy</u> given in the <u>content<sup>p187</sup></u> attribute will be <u>enforced</u> upon the current document. [<u>CSP]<sup>p1456</sup></u>

## Note

At the time of inserting the  $meta^{p186}$  element to the document, it is possible that some resources have already been fetched. For example, images might be stored in the list of available images^{p362} prior to dynamically inserting a  $meta^{p186}$  element with an  $http-equiv^{p192}$  attribute in the Content security policy state<sup>p196</sup>. Resources that have already been fetched are not guaranteed to be blocked by a Content Security Policy that's enforced late.

#### Example

A page might choose to mitigate the risk of cross-site scripting attacks by preventing the execution of inline JavaScript, as well as blocking all plugin content, using a policy such as the following:

<meta http-equiv="Content-Security-Policy" content="script-src 'self'; object-src 'none'">

There must not be more than one meta<sup>p186</sup> element with any particular state in the document at a time.

### 4.2.5.4 Specifying the document's character encoding §p19

A **character encoding declaration** is a mechanism by which the <u>character encoding</u> used to store or transmit a document is specified.

The Encoding standard requires use of the <u>UTF-8</u> character encoding and requires use of the "utf-8" encoding label to identify it. Those requirements necessitate that the document's character encoding declaration<sup>p196</sup>, if it exists, specifies an <u>encoding label</u> using an <u>ASCII case-insensitive</u> match for "utf-8". Regardless of whether a <u>character encoding declaration<sup>p196</sup></u> is present or not, the actual character encoding used to encode the document must be <u>UTF-8</u>. [ENCODING]<sup>p1458</sup>

To enforce the above rules, authoring tools must default to using UTF-8 for newly-created documents.

The following restrictions also apply:

- The character encoding declaration must be serialized without the use of <u>character references<sup>p1250</sup></u> or character escapes of any kind.
- The element containing the character encoding declaration must be serialized completely within the first 1024 bytes of the document.

In addition, due to a number of restrictions on meta<sup>p186</sup> elements, there can only be one meta<sup>p186</sup>-based character encoding declaration per document.

If an <u>HTML document</u> does not start with a BOM, and its <u>encoding</u> is not explicitly given by <u>Content-Type metadata<sup>p97</sup></u>, and the document is not <u>an iframe srcdoc document<sup>p388</sup></u>, then the encoding must be specified using a <u>meta<sup>p186</sup></u> element with a <u>charset<sup>p187</sup></u> attribute or a <u>meta<sup>p186</sup></u> element with an <u>http-equiv<sup>p192</sup></u> attribute in the <u>Encoding declaration state<sup>p193</sup></u>.

Note

A character encoding declaration is required (either in the <u>Content-Type metadata<sup>p97</sup></u> or explicitly in the file) even when all characters are in the ASCII range, because a character encoding is needed to process non-ASCII characters entered by the user in forms, in URLs generated by scripts, and so forth.

Using non-UTF-8 encodings can have unexpected results on form submission and URL encodings, which use the <u>document's</u> <u>character encoding</u> by default.

If the document is an iframe srcdoc document<sup>p388</sup>, the document must not have a character encoding declaration<sup>p196</sup>. (In this case, the source is already decoded, since it is part of the document that contained the iframe<sup>p387</sup>.)

In XML, the XML declaration should be used for inline character encoding information, if necessary.

#### Example

In HTML, to declare that the character encoding is <u>UTF-8</u>, the author could include the following markup near the top of the document (in the head  $p^{170}$  element):

<meta charset="utf-8">

In XML, the XML declaration would be used instead, at the very top of the markup:

```
<?xml version="1.0" encoding="utf-8"?>
```

## 4.2.6 The style element $S^{p19}$

Categories<sup>p144</sup>: Metadata content<sup>p147</sup>. Contexts in which this element can be used<sup>p144</sup>: Where metadata content<sup>p147</sup> is expected. In a noscript<sup>p664</sup> element that is a child of a head<sup>p179</sup> element. Content model<sup>p144</sup>: Text<sup>p148</sup> that gives a conformant style sheet. Tag omission in text/html<sup>p144</sup>: Neither tag is omissible. Content attributes<sup>p144</sup>: Global attributes<sup>p152</sup> media<sup>p199</sup> — Applicable media blocking<sup>p199</sup> — Whether the element is potentially render-blocking<sup>p102</sup> Also, the title<sup>p199</sup> attribute has special semantics<sup>p199</sup> on this element: CSS style sheet set name Accessibility considerations<sup>p145</sup>:

For authors. For implementers.

## DOM interface<sup>p145</sup>:

```
IDL [Exposed=Window]
interface HTMLStyleElement : HTMLElement {
   [HTMLConstructor] constructor();
   attribute boolean disabled;
   [CEReactions] attribute DOMString media;
   [SameObject, PutForwards=value] readonly attribute DOMTokenList blocking;
   // also has obsolete members
};
```

The  $style^{p197}$  element allows authors to embed CSS style sheets in their documents. The  $style^{p197}$  element is one of several inputs to the styling processing model. The element does not represent p139 content for the user.

The **disabled** getter steps are:

- 1. If this does not have an associated CSS style sheet, return false.
- 2. If this's associated CSS style sheet's disabled flag is set, return true.
- 3. Return false.

The <u>disabled</u><sup>p198</sup> setter steps are:

- 1. If this does not have an associated CSS style sheet, return.
- 2. If the given value is true, set this's associated CSS style sheet's disabled flag. Otherwise, unset this's associated CSS style sheet's disabled flag.

## Example

Importantly, disabled<sup>p198</sup> attribute assignments only take effect when the style<sup>p197</sup> element has an associated CSS style sheet:

```
const style = document.createElement('style');
style.disabled = true;
style.textContent = 'body { background-color: red; }';
document.body.append(style);
console.log(style.disabled); // false
```

The **media** attribute says which media the styles apply to. The value must be a <u>valid media query list<sup>p94</sup></u>. The user agent must apply the styles when the <u>media<sup>p198</sup></u> attribute's value <u>matches the environment<sup>p94</sup></u> and the other relevant conditions apply, and must not apply them otherwise.

## Note

The styles might be further limited in scope, e.g. in CSS with the use of @media blocks. This specification does not override such further restrictions or requirements.

The default, if the media<sup>p198</sup> attribute is omitted, is "all", meaning that by default styles apply to all media.

The **blocking** attribute is a <u>blocking attribute</u><sup>p101</sup>.

The **title** attribute on  $style^{p197}$  elements defines <u>CSS</u> style sheet sets. If the  $style^{p197}$  element has no title, then it has no title; the <u>title<sup>p155</sup></u> attribute of ancestors does not apply to the  $style^{p197}$  element. If the  $style^{p197}$  element is not in a document tree, then the title<sup>p198</sup> attribute is ignored. [CSSOM]<sup>p1457</sup>

## Note

The title<sup>p198</sup> attribute on style<sup>p197</sup> elements, like the title<sup>p176</sup> attribute on link<sup>p174</sup> elements, differs from the global title<sup>p155</sup> attribute in that a style<sup>p197</sup> block without a title does not inherit the title of the parent element: it merely has no title.

The <u>child text content</u> of a <u>style<sup>p197</sup></u> element must be that of a <u>conformant style sheet</u>.

A <u>style<sup>p197</sup></u> element is <u>implicitly potentially render-blocking<sup>p102</sup></u> if the element was created by its <u>node document</u>'s parser.

The user agent must run the update a style block<sup>p199</sup> algorithm whenever any of the following conditions occur:

- The element is popped off the stack of open elements<sup>p1267</sup> of an HTML parser<sup>p1252</sup> or XML parser<sup>p1365</sup>.
- The element is not on the stack of open elements<sup>p1267</sup> of an HTML parser<sup>p1252</sup> or XML parser<sup>p1365</sup>, and it becomes connected<sup>p46</sup> or disconnected<sup>p46</sup>.

• The element's children changed steps run.

The **update a style block** algorithm is as follows:

- 1. Let *element* be the <u>style<sup>p197</sup></u> element.
- 2. If element has an associated CSS style sheet, remove the CSS style sheet in question.
- 3. If *element* is not <u>connected</u>, then return.
- If element's type<sup>p1409</sup> attribute is present and its value is neither the empty string nor an <u>ASCII case-insensitive</u> match for "text/css<sup>p1454</sup>", then return.

## Note

In particular, a <u>type<sup>p1409</sup></u> value with parameters, such as "text/css; charset=utf-8", will cause this algorithm to return early.

- If the <u>Should element's inline behavior be blocked by Content Security Policy?</u> algorithm returns "Blocked" when executed upon the <u>style<sup>p197</sup></u> element, "style", and the <u>style<sup>p197</sup></u> element's <u>child text content</u>, then return. [CSP]<sup>p1456</sup>
- 6. Create a CSS style sheet with the following properties:

#### type

text/css<sup>p1454</sup>

#### owner node

element

## **media**

The media<sup>p198</sup> attribute of *element*.

## Note

This is a reference to the (possibly absent at this time) attribute, rather than a copy of the attribute's current value. CSSOM defines what happens when the attribute is dynamically set, changed, or removed.

## title

The <u>title<sup>p198</sup></u> attribute of *element*, if *element* is <u>in a document tree</u>, or the empty string otherwise.

## Note

Again, this is a reference to the attribute.

alternate flag

Unset.

origin-clean flag

Set.

location parent CSS style sheet

#### owner CSS rule

null

disabled flag Left at its default value.

### CSS rules

Left uninitialized.

This doesn't seem right. Presumably we should be using the element's child text content? Tracked as issue #2997.

set<sup>p201</sup>.

If element's media<sup>p198</sup> attribute's value matches the environment<sup>p94</sup> and element is potentially render-blocking<sup>p102</sup>, then block rendering<sup>p133</sup> on element.

Once the attempts to obtain the style sheet's <u>critical subresources<sup>p45</sup></u>, if any, are complete, or, if the style sheet has no <u>critical</u> <u>subresources<sup>p45</sup></u>, once the style sheet has been parsed and processed, the user agent must run these steps:

Fetching the <u>critical subresources<sup>p45</sup></u> is not well-defined; probably <u>issue #968</u> is the best resolution for that. In the meantime, any <u>critical subresource<sup>p45</sup></u> request should have its <u>render-blocking</u> set to whether or not the <u>style<sup>p197</sup></u> element is currently <u>render-blocking<sup>p133</sup></u>.

- 1. Let *element* be the  $style^{p197}$  element associated with the style sheet in question.
- 2. Let *success* be true.
- If the attempts to obtain any of the style sheet's <u>critical subresources<sup>p45</sup></u> failed for any reason (e.g., DNS error, HTTP 404 response, a connection being prematurely closed, unsupported Content-Type), set *success* to false.



Note that content-specific errors, e.g., CSS parse errors or PNG decoding errors, do not affect success.

- 4. <u>Queue an element task plino</u> on the <u>networking task source plins</u> given *element* and the following steps:
  - 1. If *success* is true, <u>fire an event</u> named <u>load</u><sup>p1451</sup> at *element*.
  - 2. Otherwise, <u>fire an event</u> named <u>error<sup>p1451</sup></u> at *element*.
  - 3. If element contributes a script-blocking style sheet<sup>p201</sup>:
    - 1. Assert: element's node document's script-blocking style sheet set<sup>p201</sup> contains element.
    - 2. <u>Remove element from its node document's script-blocking style sheet set<sup>p201</sup></u>.
  - 4. <u>Unblock rendering p133</u> on *element*.

The element must <u>delay the load event<sup>p1340</sup></u> of the element's <u>node document</u> until all the attempts to obtain the style sheet's <u>critical</u> <u>subresources<sup>p45</sup></u>, if any, are complete.

## Note

This specification does not specify a style system, but CSS is expected to be supported by most web browsers. [CSS]<sup>p1456</sup>

The media and blocking IDL attributes must each reflect<sup>p102</sup> the respective content attributes of the same name.

The LinkStyle interface is also implemented by this element. [CSSOM]<sup>p1457</sup>

## Example

The following document has its stress emphasis styled as bright red text rather than italics text, while leaving titles of works and Latin words in their default italics. It shows how using appropriate elements enables easier restyling of documents.

```
about the <i lang="la">Felis catus</i> in modern human society.
</body>
</html>
```

# 4.2.7 Interactions of styling and scripting $S^{p^{20}}$

If the style sheet referenced no other resources (e.g., it was an internal style sheet given by a <u>style<sup>p197</sup></u> element with no @import rules), then the style rules must be <u>immediately<sup>p43</sup></u> made available to script; otherwise, the style rules must only be made available to script once the <u>event loop<sup>p1104</sup></u> reaches its <u>update the rendering<sup>p1109</sup></u> step.

An element *el* in the context of a <u>Document<sup>p128</sup></u> of an <u>HTML parser<sup>p1252</sup></u> or <u>XML parser<sup>p1365</sup></u> contributes a script-blocking style sheet if all of the following are true:

- el was created by that <u>Document p128</u>'s parser.
- el is either a style<sup>p197</sup> element or a link<sup>p174</sup> element that was an external resource link that contributes to the styling processing model<sup>p328</sup> when the el was created by the parser.
- *el*'s media attribute's value <u>matches the environment<sup>p94</sup></u>.
- el's style sheet was enabled when the element was created by the parser.
- The last time the <u>event loop pline</u> reached <u>step 1 pline</u>, el's <u>root</u> was that <u>Document plane</u>.
- The user agent hasn't given up on loading that particular style sheet yet. A user agent may give up on loading a style sheet at any time.

## Note

Giving up on a style sheet before the style sheet loads, if the style sheet eventually does still load, means that the script might end up operating with incorrect information. For example, if a style sheet sets the color of an element to green, but a script that inspects the resulting style is executed before the sheet is loaded, the script will find that the element is black (or whatever the default color is), and might thus make poor choices (e.g., deciding to use black as the color elsewhere on the page, instead of green). Implementers have to balance the likelihood of a script using incorrect information with the performance impact of doing nothing while waiting for a slow network request to finish.

It is expected that counterparts to the above rules also apply to <?xml-stylesheet?> Pls. However, this has not yet been thoroughly investigated.

A Document p128 has a script-blocking style sheet set, which is an ordered set, initially empty.

A <u>Document <sup>p128</sup></u> document has a style sheet that is blocking scripts if the following steps return true:

- 1. If *document*'s <u>script-blocking style sheet set<sup>p201</sup></u> is not <u>empty</u>, then return true.
- 2. If *document*'s <u>node navigable<sup>p979</sup></u> is null, then return false.
- 3. Let containerDocument be document's node navigable<sup>p979</sup>'s container document<sup>p981</sup>.
- 4. If containerDocument is non-null and containerDocument's script-blocking style sheet set<sup>p201</sup> is not empty, then return true.
- 5. Return false.

A <u>Document<sup>p128</sup></u> has no style sheet that is blocking scripts if it does not have a style sheet that is blocking scripts<sup>p201</sup>.

## 4.3.1 The body element §p20

## Categories<sup>p144</sup>:

None.

## Contexts in which this element can be used<sup>p144</sup>:

As the second element in an html<sup>p169</sup> element.

## **Content model**<sup>p144</sup>:

Flow content<sup>p147</sup>.

## Tag omission in text/html<sup>p144</sup>:

A <u>body</u><sup>p202</sup> element's <u>start tag</u><sup>p1242</sup> can be omitted if the element is empty, or if the first thing inside the <u>body</u><sup>p202</sup> element is not <u>ASCII whitespace</u> or a <u>comment</u><sup>p1251</sup>, except if the first thing inside the <u>body</u><sup>p202</sup> element is a <u>meta</u><sup>p186</sup>, <u>noscript</u><sup>p644</sup>, <u>link</u><sup>p174</sup>, <u>script</u><sup>p648</sup>, <u>style</u><sup>p197</sup>, or <u>template</u><sup>p666</sup> element.

A <u>body <sup>p202</sup></u> element's <u>end tag <sup>p1243</sup></u> can be omitted if the <u>body <sup>p202</sup></u> element is not immediately followed by a <u>comment <sup>p1251</sup></u>.

### Content attributes<sup>p144</sup>:

Global attributes p152 onafterprint<sup>p1126</sup> onbeforeprint<sup>p1126</sup> onbeforeunload<sup>p1126</sup> onhashchange<sup>p1126</sup> onlanguagechange<sup>p1126</sup> onmessage<sup>p1126</sup> onmessageerror<sup>p1126</sup> onoffline<sup>p1126</sup> ononline<sup>p1126</sup> onpageswap<sup>p1126</sup> onpagehide<sup>p1127</sup> onpagereveal<sup>p1127</sup> onpageshow<sup>p1127</sup> onpopstate<sup>p1127</sup> onrejectionhandled<sup>p1127</sup> onstorage<sup>p1127</sup> onunhandledrejection<sup>p1127</sup> onunload p1127

## Accessibility considerations<sup>p145</sup>:

For authors. For implementers.

## DOM interface<sup>p145</sup>:

```
(IDL [Exposed=Window]
interface HTMLBodyElement : HTMLElement {
  [HTMLConstructor] constructor();
  // also_has_obsolete_members
};
HTMLBodyElement includes WindowEventHandlers;
```

The <u>body  $p^{202}$ </u> element <u>represents  $p^{139}$ </u> the contents of the document.

In conforming documents, there is only one <u>body<sup>p202</sup></u> element. The <u>document.body<sup>p134</sup></u> IDL attribute provides scripts with easy access to a document's <u>body<sup>p202</sup></u> element.



## Note

Some DOM operations (for example, parts of the <u>drag and drop</u><sup>p862</sup> model) are defined in terms of "<u>the body element</u><sup>p134</sup>". This refers to a particular element in the DOM, as per the definition of the term, and not any arbitrary <u>body</u><sup>p202</sup> element.

The <u>body prove</u> element exposes as <u>event handler content attributes prints</u> a number of the <u>event handlers prints</u> of the <u>Window print</u> object. It also mirrors their <u>event handler IDL attributes prints</u>.

The <u>event handlers  $p^{1117}$ </u> of the <u>Window  $p^{913}$ </u> object named by the <u>Window-reflecting body element event handler set  $p^{1126}$ , exposed on the <u>body  $p^{202}$ </u> element, replace the generic <u>event handlers  $p^{1117}$ </u> with the same names normally supported by <u>HTML elements  $p^{45}$ </u>.</u>

#### Example

Thus, for example, a bubbling <u>error<sup>p1451</sup></u> event dispatched on a child of <u>the body element<sup>p134</sup></u> of a <u>Document<sup>p128</sup></u> would first trigger the <u>onerror<sup>p1126</sup></u> event handler content attributes<sup>p1119</sup> of that element, then that of the root <u>html<sup>p169</sup></u> element, and only *then* would it trigger the <u>onerror<sup>p1126</sup></u> event handler content attribute<sup>p1119</sup> on the <u>body<sup>p202</sup></u> element. This is because the event would bubble from the target, to the <u>body<sup>p202</sup></u>, to the <u>html<sup>p169</sup></u>, to the <u>Document<sup>p128</sup></u>, to the <u>Window<sup>p913</sup></u>, and the <u>event handler<sup>p1117</sup></u> on the <u>body<sup>p202</sup></u> is watching the <u>Window<sup>p913</sup></u> not the <u>body<sup>p202</sup></u>. A regular event listener attached to the <u>body<sup>p202</sup></u> using addEventListener(), however, would be run when the event bubbled through the <u>body<sup>p202</sup></u> and not when it reaches the <u>Window<sup>p913</sup></u> object.

#### Example

This page updates an indicator to show whether or not the user is online:

```
<!DOCTYPE HTML>
<html lang="en">
<head>
 <title>Online or offline?</title>
 <script>
  function update(online) {
    document.getElementById('status').textContent =
      online ? 'Online' : 'Offline';
  }
 </script>
</head>
<body ononline="update(true)"
      onoffline="update(false)"
      onload="update(navigator.onLine)">
 You are: <span id="status">(Unknown)</span>
</body>
</html>
```

## 4.3.2 The article element §p20

### Categories<sup>p144</sup>:

 $\frac{\text{Flow content}^{\text{p147}}}{\text{Sectioning content}^{\text{p147}}}.$ 

### Contexts in which this element can be used<sup>p144</sup>:

Where <u>sectioning content</u><sup>p147</sup> is expected.

## Content model<sup>p144</sup>:

Flow content<sup>p147</sup>.

### Tag omission in text/html<sup>p144</sup>:

Neither tag is omissible.

## Content attributes<sup>p144</sup>:

Global attributes<sup>p152</sup>

#### Accessibility considerations<sup>p145</sup>:

For authors. For implementers.

## DOM interface<sup>p145</sup>:

Uses <u>HTMLElement<sup>p140</sup></u>.

The article<sup>p203</sup> element represents<sup>p139</sup> a complete, or self-contained, composition in a document, page, application, or site and that is, in principle, independently distributable or reusable, e.g. in syndication. This could be a forum post, a magazine or newspaper article, a blog entry, a user-submitted comment, an interactive widget or gadget, or any other independent item of content.

When  $article^{p203}$  elements are nested, the inner  $article^{p203}$  elements represent articles that are in principle related to the contents of the outer article. For instance, a blog entry on a site that accepts user-submitted comments could represent the comments as  $article^{p203}$  elements nested within the  $article^{p203}$  element for the blog entry.

Author information associated with an  $\frac{\text{article}^{p203}}{\text{article}^{p203}}$  element (q.v. the  $\frac{\text{address}^{p219}}{\text{element}}$  element) does not apply to nested  $\frac{\text{article}^{p203}}{\text{elements}}$ .

#### Note

When used specifically with content to be redistributed in syndication, the  $\frac{\text{article}^{p203}}{\text{element is similar in purpose to the entry element in Atom. [ATOM]^{p1455}}$ 

## Note

The schema.org microdata vocabulary can be used to provide the publication date for an <u>article<sup>p203</sup></u> element, using one of the CreativeWork subtypes.

When the main content of the page (i.e. excluding footers, headers, navigation blocks, and sidebars) is all one single self-contained composition, that content may be marked with an <u>article<sup>p203</sup></u>, but it is technically redundant in that case (since it's self-evident that the page is a single composition, as it is a single document).

#### Example

This example shows a blog post using the article<sup>2203</sup> element, with some schema.org annotations:

```
<article itemscope itemtype="http://schema.org/BlogPosting">
<header>
<h2 itemprop="headline">The Very First Rule of Life</h2>
<time itemprop="datePublished" datetime="2009-10-09">3 days ago</time>
<link itemprop="url" href="?comments=0">
</header>
If there's a microphone anywhere near you, assume it's hot and
sending whatever you're saying to the world. Seriously.
...
<footer>
<a itemprop="discussionUrl" href="?comments=1">Show comments...</a>
</footer>
</article>
```

Here is that same blog post, but showing some of the comments:

```
<article itemscope itemtype="http://schema.org/BlogPosting">
  <header>
  <h2 itemprop="headline">The Very First Rule of Life</h2>
  <time itemprop="datePublished" datetime="2009-10-09">3 days ago</time>
  </header>
  If there's a microphone anywhere near you, assume it's hot and
  sending whatever you're saying to the world. Seriously.
  ...
  <section>
```

```
<h1>Comments</h1>
 <article itemprop="comment" itemscope itemtype="http://schema.org/Comment" id="c1">
  k itemprop="url" href="#c1">
  <footer>
   Posted by: <span itemprop="creator" itemscope itemtype="http://schema.org/Person">
    <span itemprop="name">George Washington</span>
   </span>
   <time itemprop="dateCreated" datetime="2009-10-10">15 minutes ago</time>
  </footer>
  Yeah! Especially when talking about your lobbyist friends!
 </article>
 <article itemprop="comment" itemscope itemtype="http://schema.org/Comment" id="c2">
  k itemprop="url" href="#c2">
  <footer>
   Posted by: <span itemprop="creator" itemscope itemtype="http://schema.org/Person">
   <span itemprop="name">George Hammond</span>
   </span>
   <time itemprop="dateCreated" datetime="2009-10-10">5 minutes ago</time>
  </footer>
  Hey, you have the same first name as me.
 </article>
</section>
</article>
```

Notice the use of <u>footer<sup>p217</sup></u> to give the information for each comment (such as who wrote it and when): the <u>footer<sup>p217</sup></u> element *can* appear at the start of its section when appropriate, such as in this case. (Using <u>header<sup>p215</sup></u> in this case wouldn't be wrong either; it's mostly a matter of authoring preference.)

### Example

In this example, article<sup>p203</sup> elements are used to host widgets on a portal page. The widgets are implemented as <u>customized</u> built-in elements<sup>p754</sup> in order to get specific styling and scripted behavior.

```
<!DOCTYPE HTML>
<html lang=en>
<title>eHome Portal</title>
<script <pre>src="/scripts/widgets.js"></script>
k rel=stylesheet href="/styles/main.css">
<article is="stock-widget">
 <h2>Stocks</h2>
  <thead>   Stock  Value  Delta
    <template>      </template>
  <input type=button value="Refresh" onclick="this.parentElement.refresh()">>
</article>
<article is="news-widget">
  <h2>News</h2>
  <111>
   <template>
     <
       <img> <strong></strong></strong></strong></strong></strong></strong></strong></strong></strong></strong></strong></strong></strong></strong></strong></strong></strong></strong></strong></strong></strong></strong></strong></strong></strong></strong></strong></strong></strong></strong></strong></strong></strong></strong></strong></strong></strong></strong></strong></strong></strong></strong></strong></strong></strong></strong></strong></strong></strong></strong></strong></strong></strong></strong></strong></strong></strong></strong></strong></strong></strong></strong></strong></strong></strong></strong></strong></strong></strong></strong></strong></strong>
       <p>
   </template>
  <input type=button value="Refresh" onclick="this.parentElement.refresh()">>
</article>
```

## 4.3.3 The section element §p20

## Categories<sup>p144</sup>:

Elow content<sup>p147</sup>. Sectioning content<sup>p147</sup>. Palpable content<sup>p148</sup>.

#### Contexts in which this element can be used<sup>p144</sup>:

Where sectioning content  $p^{147}$  is expected.

#### Content model<sup>p144</sup>:

Flow content<sup>p147</sup>.

#### Tag omission in text/html<sup>p144</sup>:

Neither tag is omissible.

#### Content attributes<sup>p144</sup>:

Global attributes<sup>p152</sup>

### Accessibility considerations<sup>p145</sup>:

For authors. For implementers.

#### DOM interface<sup>p145</sup>:

Uses <u>HTMLElement<sup>p140</sup></u>.

The <u>section<sup>p206</sup></u> element <u>represents<sup>p139</sup></u> a generic section of a document or application. A section, in this context, is a thematic grouping of content, typically with a heading.

#### Example

Examples of sections would be chapters, the various tabbed pages in a tabbed dialog box, or the numbered sections of a thesis. A web site's home page could be split into sections for an introduction, news items, and contact information.

#### Note

Authors are encouraged to use the  $\frac{\text{article}^{p203}}{\text{element}}$  element instead of the  $\frac{\text{section}^{p206}}{\text{element}}$  element when it would make sense to syndicate the contents of the element.

## Note

The section<sup>p206</sup> element is not a generic container element. When an element is needed only for styling purposes or as a convenience for scripting, authors are encouraged to use the  $div^{p253}$  element instead. A general rule is that the section<sup>p206</sup> element is appropriate only if the element's contents would be listed explicitly in the document's outline<sup>p221</sup>.

### Example

In the following example, we see an article (part of a larger web page) about apples, containing two short sections.

```
<article>
<hgroup>
 <h2>Apples</h2>
 Tasty, delicious fruit!
</haroup>
The apple is the pomaceous fruit of the apple tree.
<section>
 <h3>Red Delicious</h3>
 These bright red apples are the most common found in many
 supermarkets.
</section>
<section>
 <h3>Granny Smith</h3>
 These juicy, green apples make a great filling for
 apple pies.
</section>
```

#### Example

Here is a graduation programme with two sections, one for the list of people graduating, and one for the description of the ceremony. (The markup in this example features an uncommon style sometimes used to minimize the amount of inter-element whitespace  $p^{145}$ .)

```
<!DOCTYPE Html>
<Html Lang=En
><Head
   ><Title
     >Graduation Ceremony Summer 2022</Title</pre>
   ></Head
 ><Body
   ><H1
     >Graduation</H1
   ><Section</pre>
     ><H2
       >Ceremony</H2
     ><P
       >Opening Procession</P
     ><P
       >Speech by Valedictorian</P
     ><P
       >Speech by Class President</P
     ><P
       >Presentation of Diplomas</P
     ><P
       >Closing Speech by Headmaster</P
   ></Section</pre>
   ><Section</pre>
     ><H2
       >Graduates</H2
     ><U1
       ><Li
         >Molly Carpenter</Li
       ><Li
         >Anastasia Luccio</Li
       ><l i
         >Ebenezar McCoy</Li
       ><Li
         >Karrin Murphy</Li
       ><Li
         >Thomas Raith</Li
       ><Li
         >Susan Rodriguez</Li</pre>
     ></Ul
   </Section
></Body
></Html>
```

#### Example

In this example, a book author has marked up some sections as chapters and some as appendices, and uses CSS to style the headers in these two classes of section differently.

```
<style>
section { border: double medium; margin: 2em; }
section.chapter h2 { font: 2em Roboto, Helvetica Neue, sans-serif; }
```

```
section.appendix h2 { font: small-caps 2em Roboto, Helvetica Neue, sans-serif; }
</style>
<header>
<hgroup>
 <h1>My Book</h1>
 A sample with not much content
</hgroup>
<small>Published by Dummy Publicorp Ltd.</small>
</header>
<section class="chapter">
<h2>My First Chapter</h2>
This is the first of my chapters. It doesn't say much.
But it has two paragraphs!
</section>
<section class="chapter">
<h2>It Continues: The Second Chapter</h2>
Bla dee bla, dee bla dee bla. Boom.
</section>
<section class="chapter">
<h2>Chapter Three: A Further Example</h2>
It's not like a battle between brightness and earthtones would go
unnoticed.
But it might ruin my story.
</section>
<section class="appendix">
<h2>Appendix A: Overview of Examples</h2>
These are demonstrations.
</section>
<section class="appendix">
<h2>Appendix B: Some Closing Remarks</h2>
Hopefully this long example shows that you <em>can</em> style
sections, so long as they are used to indicate actual sections.
</section>
```

## 4.3.4 The nav element $S^{p20}$

### Categories<sup>p144</sup>:

 $\frac{Flow \ content^{p147}}{Sectioning \ content^{p147}}.$ 

## Contexts in which this element can be used<sup>p144</sup>:

Where <u>sectioning content</u><sup>p147</sup> is expected.

## Content model<sup>p144</sup>:

Flow content<sup>p147</sup>.

## Tag omission in text/html<sup>p144</sup>:

Neither tag is omissible.

## Content attributes p144:

Global attributes<sup>p152</sup>

#### Accessibility considerations<sup>p145</sup>:

For authors. For implementers.

## DOM interface<sup>p145</sup>:

Uses <u>HTMLElement<sup>p140</sup></u>.

MDN MDN

The  $nav^{p208}$  element represents <sup>p139</sup> a section of a page that links to other pages or to parts within the page: a section with navigation links.

#### Note

Not all groups of links on a page need to be in a  $nav^{p200}$  element — the element is primarily intended for sections that consist of major navigation blocks. In particular, it is common for footers to have a short list of links to various pages of a site, such as the terms of service, the home page, and a copyright page. The footer<sup>p217</sup> element alone is sufficient for such cases; while a  $nav^{p200}$  element can be used in such cases, it is usually unnecessary.

## Note

User agents (such as screen readers) that are targeted at users who can benefit from navigation information being omitted in the initial rendering, or who can benefit from navigation information being immediately available, can use this element as a way to determine what content on the page to initially skip or provide on request (or both).

## Example

In the following example, there are two  $nav^{p208}$  elements, one for primary navigation around the site, and one for secondary navigation around the page itself.

```
<body>
<h1>The Wiki Center Of Exampland</h1>
<nav>
 <a href="/">Home</a>
  <a href="/events">Current Events</a>
  ...more...
 </nav>
<article>
 <header>
  <h2>Demos in Exampland</h2>
  Written by A. N. Other.
 </header>
 <nav>
  <a href="#public">Public demonstrations</a>
   <a href="#destroy">Demolitions</a>
   ...more...
  </nav>
 <div>
  <section id="public">
   <h2>Public demonstrations</h2>
   ...more...
  </section>
  <section id="destroy">
   <h2>Demolitions</h2>
   >...more...
  </section>
  ...more...
 </div>
 <footer>
  <a href="?edit">Edit</a> | <a href="?delete">Delete</a> | <a href="?Rename">Rename</a>
 </footer>
</article>
<footer>
 <small>© copyright 1998 Exampland Emperor</small>
</footer>
</body>
```

#### Example

In the following example, the page has several places where links are present, but only one of those places is considered a navigation section.

```
<body itemscope itemtype="http://schema.org/Blog">
<header>
 <h1>Wake up sheeple!</h1>
 <a href="news.html">News</a> -
    <a href="blog.html">Blog</a> -
    <a href="forums.html">Forums</a>
 Last Modified: <span itemprop="dateModified">2009-04-01</span>
 <nav>
  <h2>Navigation</h2>
  <11>
   <a href="articles.html">Index of all articles</a>
   <a href="today.html">Things sheeple need to wake up for today</a>
   <a href="successes.html">Sheeple we have managed to wake</a>
  </nav>
</header>
 <main>
 <article itemprop="blogPosts" itemscope itemtype="http://schema.org/BlogPosting">
  <header>
   <h2 itemprop="headline">My Day at the Beach</h2>
  </header>
  <div itemprop="articleBody">
   Today I went to the beach and had a lot of fun.
   ...more content...
  </div>
  <footer>
   Posted <time itemprop="datePublished" datetime="2009-10-10">Thursday</time>.
  </footer>
 </article>
  ...more blog posts...
 </main>
 <footer>
 Copyright ©
  <span itemprop="copyrightYear">2010</span>
  <span itemprop="copyrightHolder">The Example Company</span>
 <a href="about.html">About</a> -
    <a href="policy.html">Privacy Policy</a> -
    <a href="contact.html">Contact Us</a>
</footer>
</body>
```

You can also see microdata annotations in the above example that use the schema.org vocabulary to provide the publication date and other metadata about the blog post.

## Example

A  $nav^{p208}$  element doesn't have to contain a list, it can contain other kinds of content as well. In this navigation block, links are provided in prose:

```
<nav>
<hl>Navigation</hl>
You are on my home page. To the north lies <a href="/blog">my
blog</a>, from whence the sounds of battle can be heard. To the east
you can see a large mountain, upon which many <a
href="/school">school papers</a> are littered. Far up thus mountain
you can spy a little figure who appears to be me, desperately
scribbling a <a href="/school/thesis">thesis</a>.
```

```
To the west are several exits. One fun-looking exit is labeled <a href="https://games.example.com/">"games"</a>. Another more boring-looking exit is labeled <a href="https://isp.example.net/">ISP™</a>.  To the south lies a dark and dank <a href="/about">contacts page</a>. Cobwebs cover its disused entrance, and at one point you see a rat run quickly out of the page.
```

## Example

In this example, <u>nav<sup>p208</sup></u> is used in an email application, to let the user switch folders:

```
<input type=button value="Compose" onclick="compose()">
<nav>
<h1>Folders</h1>
<a href="/inbox" onclick="return openFolder(this.href)">Inbox</a> <span class=count></span>
<a href="/sent" onclick="return openFolder(this.href)">Sent</a>
<a href="/drafts" onclick="return openFolder(this.href)">Drafts</a>
<a href="/trash" onclick="return openFolder(this.href)">Trash</a>
<a href="/trash" onclick="return openFolder(this.href)">Trash</a>
<a href="/trash" onclick="return openFolder(this.href)">Customers</a>
<a href="/customers" onclick="return openFolder(this.href)">Customers</a>
</u>
```

## 4.3.5 The aside element §P21

## Categories<sup>p144</sup>:

Elow content<sup>p147</sup>. Sectioning content<sup>p147</sup>. Palpable content<sup>p148</sup>.

#### Contexts in which this element can be used<sup>p144</sup>:

Where sectioning content<sup>p147</sup> is expected.

#### Content model<sup>p144</sup>:

Flow content<sup>p147</sup>.

#### Tag omission in text/html<sup>p144</sup>:

Neither tag is omissible.

#### Content attributes<sup>p144</sup>:

Global attributes<sup>p152</sup>

Accessibility considerations<sup>p145</sup>:

For authors. For implementers.

## DOM interface<sup>p145</sup>:

Uses <u>HTMLElement</u><sup>p140</sup>.

The <u>aside<sup>p211</sup></u> element <u>represents<sup>p139</sup></u> a section of a page that consists of content that is tangentially related to the content around the <u>aside<sup>p211</sup></u> element, and which could be considered separate from that content. Such sections are often represented as sidebars in printed typography.

The element can be used for typographical effects like pull quotes or sidebars, for advertising, for groups of  $nav^{\frac{p200}{2}}$  elements, and for other content that is considered separate from the main content of the page.

It's not appropriate to use the aside pell element just for parentheticals, since those are part of the main flow of the document.

## Example

The following example shows how an aside is used to mark up background material on Switzerland in a much longer news story on Europe.

```
<aside>
<h2>Switzerland</h2>
Switzerland, a land-locked country in the middle of geographic
Europe, has not joined the geopolitical European Union, though it is
a signatory to a number of European treaties.
</aside>
```

## Example

The following example shows how an aside is used to mark up a pull quote in a longer article.

```
isn't his only passion. He also enjoys other pleasures.
```

```
• • •
```

## Example

The following extract shows how aside p211 can be used for blogrolls and other side content on a blog:

```
<body>
<header>
 <h1>My wonderful blog</h1>
 My tagline
 </header>
 <aside>
 <!-- this aside contains two sections that are tangentially related
 to the page, namely, links to other blogs, and links to blog posts
 from this blog -->
 <nav>
  <h2>My blogroll</h2>
  <a href="https://blog.example.com/">Example Blog</a>
  </nav>
 <nav>
  <h2>Archives</h2>
  reversed>
   <a href="/last-post">My last post</a>
   <a href="/first-post">My first post</a>
```

```
</nav>
</aside>
<aside>
 <!-- this aside is tangentially related to the page also, it
 contains twitter messages from the blog author -->
 <h1>Twitter Feed</h1>
 <blockquote cite="https://twitter.example.net/t31351234">
  I'm on vacation, writing my blog.
 </blockguote>
 <blockquote cite="https://twitter.example.net/t31219752">
  I'm going to go on vacation soon.
 </blockquote>
</aside>
<article>
 <!-- this is a blog post -->
 <h2>My last post</h2>
 This is my last post.
 <footer>
  <a href="/last-post" rel=bookmark>Permalink</a>
 </footer>
</article>
<article>
 <!-- this is also a blog post -->
 <h2>My first post</h2>
 This is my first post.
 <aside>
  <!-- this aside is about the blog post, since it's inside the
  <article> element; it would be wrong, for instance, to put the
  blogroll here, since the blogroll isn't really related to this post
  specifically, only to the page as a whole -->
  <h2>Posting</h2>
  While I'm thinking about it, I wanted to say something about
  posting. Posting is fun!
 </aside>
 <footer>
  <a href="/first-post" rel=bookmark>Permalink</a>
 </footer>
</article>
<footer>
 <a href="/archives">Archives</a> -
  <a href="/about">About me</a> -
  <a href="/copyright">Copyright</a>
</footer>
</body>
```

## 4.3.6 The h1, h2, h3, h4, h5, and h6 elements $\delta^{p21}$

#### Categories<sup>p144</sup>:

Elow content<sup>p147</sup>. Heading content<sup>p147</sup>. Palpable content<sup>p148</sup>.

## Contexts in which this element can be used<sup>p144</sup>:

As a child of an  $hgroup^{p215}$  element. Where <u>heading content^{p147}</u> is expected. ✓ MDN

## Content model<sup>p144</sup>:

Phrasing content<sup>p148</sup>

#### Tag omission in text/html<sup>p144</sup>:

Neither tag is omissible.

# Content attributes<sup>p144</sup>:

Global attributes<sup>p152</sup>

### Accessibility considerations<sup>p145</sup>:

For authors. For implementers.

## DOM interface<sup>p145</sup>:

```
(DL [Exposed=Window]
interface HTMLHeadingElement : HTMLElement {
  [HTMLConstructor] constructor();
  // also has obsolete members
};
```

These elements represent<sup>p139</sup> headings for their sections.

The semantics and meaning of these elements are defined in the section on headings and outlines<sup>p220</sup>.

These elements have a <u>heading level<sup>p220</sup></u> given by the number in their name. The <u>heading level<sup>p220</sup></u> corresponds to the levels of nested sections. The <u>h1<sup>p213</sup></u> element is for a top-level section, <u>h2<sup>p213</sup></u> for a subsection, <u>h3<sup>p213</sup></u> for a sub-subsection, and so on.

## Example

As far as their respective document outlines (their heading and section structures) are concerned, these two snippets are semantically equivalent:

```
<body>
<h1>Let's call it a draw(ing surface)</h1>
<h2>Diving in</h2>
<h2>Simple shapes</h2>
<h2>Canvas coordinates</h2>
<h3>Canvas coordinates diagram</h3>
<h2>Paths</h2>
</body>
<body>
<h1>Let's call it a draw(ing surface)</h1>
<section>
 <h2>Diving in</h2>
</section>
<section>
 <h2>Simple shapes</h2>
</section>
<section>
 <h2>Canvas coordinates</h2>
 <section>
  <h3>Canvas coordinates diagram</h3>
 </section>
</section>
<section>
 <h2>Paths</h2>
</section>
</body>
```

Authors might prefer the former style for its terseness, or the latter style for its additional styling hooks. Which is best is purely an

## 4.3.7 The hgroup element § p21

#### Categories<sup>p144</sup>:

Elow content<sup>p147</sup>. Heading content<sup>p147</sup>. Palpable content<sup>p148</sup>.

#### Contexts in which this element can be used<sup>p144</sup>:

Where <u>heading content  $p^{147}$  is expected</u>.

## Content model<sup>p144</sup>:

Zero or more  $p^{p226}$  elements, followed by one  $h1^{p213}$ ,  $h2^{p213}$ ,  $h3^{p213}$ ,  $h4^{p213}$ ,  $h5^{p213}$ , or  $h6^{p213}$  element, followed by zero or more  $p^{p226}$  elements, optionally intermixed with script-supporting elements  $p^{149}$ .

## Tag omission in text/html<sup>p144</sup>:

Neither tag is omissible.

### **Content attributes**<sup>p144</sup>:

Global attributes<sup>p152</sup>

## Accessibility considerations<sup>p145</sup>:

For authors. For implementers.

## DOM interface<sup>p145</sup>:

Uses <u>HTMLElement<sup>p140</sup></u>.

The <u>hgroup<sup>215</sup></u> element <u>represents<sup>p139</sup></u> a heading and related content. The element may be used to group an  $h1^{p213}-h6^{p213}$  element with one or more <u>p<sup>226</sup></u> elements containing content representing a subheading, alternative title, or tagline.

#### Example

Here are some examples of valid headings contained within an hgroup<sup>p215</sup> element.

```
<hgroup>
<h1>The reality dysfunction</h1>
Space is not the only void
</hgroup>
```

```
<hgroup>
<hl>Dr. Strangelove</hl>
Or: How I Learned to Stop Worrying and Love the Bomb
</hgroup>
```

## 4.3.8 The header element § p21

## Categories<sup>p144</sup>:

Flow content<sup>p147</sup>. Palpable content<sup>p148</sup>.

## Contexts in which this element can be used<sup>p144</sup>:

Where <u>flow content  $p^{147}$ </u> is expected.

## Content model<sup>p144</sup>:

<u>Flow content<sup>p147</sup></u>, but with no <u>header<sup>p215</sup></u> or <u>footer<sup>p217</sup></u> element descendants.

MDN

## Tag omission in text/html<sup>p144</sup>:

Neither tag is omissible.

## Content attributes<sup>p144</sup>:

Global attributes<sup>p152</sup>

#### Accessibility considerations<sup>p145</sup>:

If there is an ancestor <u>sectioning content <sup>p147</sup></u> element: <u>for authors</u>; <u>for implementers</u>. Otherwise: <u>for authors</u>; <u>for implementers</u>.

## DOM interface<sup>p145</sup>:

Uses <u>HTMLElement</u><sup>p140</sup>.

The <u>header  $p^{215}$ </u> element <u>represents  $p^{139}$ </u> a group of introductory or navigational aids.

### Note

A header  $p^{215}$  element is intended to usually contain a heading (an  $h1^{p213}-h6^{p213}$  element or an hgroup  $p^{215}$  element), but this is not required. The header  $p^{215}$  element can also be used to wrap a section's table of contents, a search form, or any relevant logos.

#### Example

Here are some sample headers. This first one is for a game:

```
<header>
Welcome to...
<h1>Voidwars!</h1>
</header>
```

The following snippet shows how the element can be used to mark up a specification's header:

#### Note

The header  $p^{215}$  element is not sectioning content  $p^{147}$ ; it doesn't introduce a new section.

## Example

In this example, the page has a page heading given by the  $h1^{p213}$  element, and two subsections whose headings are given by  $h2^{p213}$  elements. The content after the header  $p^{p215}$  element is still part of the last subsection started in the header  $p^{p215}$  element, because the header  $p^{p215}$  element doesn't take part in the outline  $p^{p221}$  algorithm.

```
<body>
<header>
<h1>Little Green Guys With Guns</h1>
<nav>

<a href="/games">Games</a>
<a href="/forum">Forum</a>
<a href="/download">Download</a>
```

```
</nav>
</nav>
<h2>Important News</h2> <!-- this starts a second subsection -->
<!-- this is part of the subsection entitled "Important News" -->
To play today's games you will need to update your client.
<h2>Games</h2> <!-- this starts a third subsection -->
</header>
You have three active games:
<!-- this is still part of the subsection entitled "Games" -->
...
```

# 4.3.9 The footer element § P21

### Categories<sup>p144</sup>:

Flow content<sup>p147</sup>. Palpable content<sup>p148</sup>.

### Contexts in which this element can be used<sup>p144</sup>:

Where <u>flow content<sup>p147</sup></u> is expected.

### Content model<sup>p144</sup>:

Flow content<sup>p147</sup>, but with no header<sup>p215</sup> or footer<sup>p217</sup> element descendants.

### Tag omission in text/html<sup>p144</sup>:

Neither tag is omissible.

#### Content attributes<sup>p144</sup>:

Global attributes<sup>p152</sup>

# Accessibility considerations<sup>p145</sup>:

If there is an ancestor <u>sectioning content<sup>p147</sup></u> element: <u>for authors</u>; <u>for implementers</u>. Otherwise: <u>for authors</u>; <u>for implementers</u>.

### DOM interface<sup>p145</sup>:

Uses HTMLElement<sup>p140</sup>.

The <u>footer<sup>p217</sup></u> element <u>represents<sup>p139</sup></u> a footer for its nearest ancestor <u>sectioning content<sup>p147</sup></u> element, or for <u>the body element<sup>p134</sup></u> if there is no such ancestor. A footer typically contains information about its section such as who wrote it, links to related documents, copyright data, and the like.

When the <u>footer<sup>p217</sup></u> element contains entire sections, they <u>represent<sup>p139</sup></u> appendices, indices, long colophons, verbose license agreements, and other such content.

### Note

Contact information for the author or editor of a section belongs in an <u>address<sup>p219</sup></u> element, possibly itself inside a <u>footer<sup>p217</sup></u>. Bylines and other information that could be suitable for both a <u>header<sup>p215</sup></u> or a <u>footer<sup>p217</sup></u> can be placed in either (or neither). The primary purpose of these elements is merely to help the author write self-explanatory markup that is easy to maintain and style; they are not intended to impose specific structures on authors.

Footers don't necessarily have to appear at the end of a section, though they usually do.

When there is no ancestor sectioning content<sup>p147</sup> element, then it applies to the whole page.

### Note

The footer  $p^{217}$  element is not itself sectioning content  $p^{147}$ ; it doesn't introduce a new section.

Example

Here is a page with two footers, one at the top and one at the bottom, with the same content:

```
<body>
<footer><a href="../">Back to index...</a></footer>
<hgroup>
<hl>Lorem ipsum</hl>
The ipsum of all lorems
</hgroup>
A dolor sit amet, consectetur adipisicing elit, sed do eiusmod
tempor incididunt ut labore et dolore magna aliqua. Ut enim ad minim
veniam, quis nostrud exercitation ullamco laboris nisi ut aliquip ex
ea commodo consequat. Duis aute irure dolor in reprehenderit in
voluptate velit esse cillum dolore eu fugiat nulla
pariatur. Excepteur sint occaecat cupidatat non proident, sunt in
culpa qui officia deserunt mollit anim id est laborum.
<footer><a href="../">href="../">Back to index...</a></footer></body>
```

### Example

Here is an example which shows the <u>footer<sup>p217</sup></u> element being used both for a site-wide footer and for a section footer.

```
<!DOCTYPE HTML>
<HTML LANG="en"><HEAD>
<TITLE>The Ramblings of a Scientist</TITLE>
<B0DY>
<H1>The Ramblings of a Scientist</H1>
<ARTICLE>
<H1>Episode 15</H1>
<VIDEO SRC="/fm/015.ogv" CONTROLS PRELOAD>
 <P><A HREF="/fm/015.ogv">Download video</A>.</P>
</VTDF0>
<FOOTER> <!-- footer for article -->
 Published <TIME DATETIME="2009-10-21T18:26-07:00">on 2009/10/21 at 6:26pm</TIME></P>
</F00TER>
</ARTICLE>
<ARTICLE>
<H1>My Favorite Trains</H1>
<P>I love my trains. My favorite train of all time is a Köf.</P>
<P>It is fun to see them pull some coal cars because they look so
dwarfed in comparison.</P>
<FOOTER> <!-- footer for article -->
 <P>Published <TIME DATETIME="2009-09-15T14:54-07:00">on 2009/09/15 at 2:54pm</TIME></P>
</F00TER>
</ARTICLE>
<FOOTER> <!-- site wide footer -->
<NAV>
 <P><A HREF="/credits.html">Credits</A> -
    <A HREF="/tos.html">Terms of Service</A> -
    <A HREF="/index.html">Blog Index</A></P>
</NAV>
<P>Copyright © 2009 Gordon Freeman</P>
</F00TER>
</BODY>
</HTML>
```

#### Example

Some site designs have what is sometimes referred to as "fat footers" — footers that contain a lot of material, including images, links to other articles, links to pages for sending feedback, special offers... in some ways, a whole "front page" in the footer.

This fragment shows the bottom of a page on a site with a "fat footer":

```
<footer>
 <nav>
  <section>
   <h1>Articles</h1>
   <img src="images/somersaults.jpeg" alt=""> Go to the gym with
   our somersaults class! Our teacher Jim takes you through the paces
   in this two-part article. <a href="articles/somersaults/1">Part
   1</a> · <a href="articles/somersaults/2">Part 2</a>
   <img src="images/kindplus.jpeg"> Tired of walking on the edge of
   a clif<!-- sic -->? Our guest writer Lara shows you how to bumble
   your way through the bars. <a href="articles/kindplus/1">Read
   more...
   <img src="images/crisps.jpeg"> The chips are down, now all
   that's left is a potato. What can you do with it? <a
   href="articles/crisps/1">Read more...
  </section>
  <a href="/about">About us...</a>
   <a href="/feedback">Send feedback!</a>
   <a href="/sitemap">Sitemap</a>
  </nav>
 <small>Copyright © 2015 The Snacker -
 <a href="/tos">Terms of Service</a></small>
</footer>
</body>
```

# 4.3.10 The address element §p21

# Categories<sup>p144</sup>:

Flow content<sup>p147</sup>. Palpable content<sup>p148</sup>.

#### Contexts in which this element can be used<sup>p144</sup>:

Where <u>flow content</u><sup>p147</sup> is expected.

### Content model<sup>p144</sup>:

<u>Flow content<sup>p147</sup></u>, but with no <u>heading content<sup>p147</sup></u> descendants, no <u>sectioning content<sup>p147</sup></u> descendants, and no <u>header<sup>p215</sup></u>, <u>footer<sup>p217</sup></u>, or <u>address<sup>p219</sup></u> element descendants.

### Tag omission in text/html<sup>p144</sup>:

Neither tag is omissible.

### Content attributes<sup>p144</sup>:

Global attributes<sup>p152</sup>

#### Accessibility considerations<sup>p145</sup>:

For authors. For implementers.

### DOM interface<sup>p145</sup>:

Uses <u>HTMLElement<sup>p140</sup></u>.

The <u>address<sup>p219</sup></u> element <u>represents<sup>p139</sup></u> the contact information for its nearest <u>article<sup>p203</sup></u> or <u>body<sup>p202</sup></u> element ancestor. If that is <u>the</u> <u>body element<sup>p134</sup></u>, then the contact information applies to the document as a whole.

MDN

#### Example

For example, a page at the W3C web site related to HTML might include the following contact information:

```
<ADDRESS>
<A href="../People/Raggett/">Dave Raggett</A>,
<A href="../People/Arnaud/">Arnaud Le Hors</A>,
contact persons for the <A href="Activity">W3C HTML Activity</A>
</ADDRESS>
```

The <u>address<sup>p219</sup></u> element must not be used to represent arbitrary addresses (e.g. postal addresses), unless those addresses are in fact the relevant contact information. (The  $p^{p226}$  element is the appropriate element for marking up postal addresses in general.)

The <u>address<sup>p219</sup></u> element must not contain information other than contact information.

#### Example

For example, the following is non-conforming use of the <u>address<sup>p219</sup></u> element:

```
<ADDRESS>Last Modified: 1999/12/24 23:37:50</ADDRESS>
```

Typically, the address<sup>p219</sup> element would be included along with other information in a <u>footer<sup>p217</sup></u> element.

The contact information for a node *node* is a collection of <u>address<sup>p219</sup></u> elements defined by the first applicable entry from the following list:

### ↔ If *node* is an <u>article<sup>p203</sup></u> element

 $\hookrightarrow$  If *node* is a **body**<sup>p202</sup> element

The contact information consists of all the <u>address<sup>p219</sup></u> elements that have *node* as an ancestor and do not have another <u>body<sup>p202</sup></u> or <u>article<sup>p203</sup></u> element ancestor that is a descendant of *node*.

### $\hookrightarrow$ If node has an ancestor element that is an <u>article<sup>p203</sup></u> element

### $\hookrightarrow$ If node has an ancestor element that is a <u>body</u><sup>p202</sup> element

The contact information of *node* is the same as the contact information of the nearest <u>article<sup>p203</sup></u> or <u>body<sup>p202</sup></u> element ancestor, whichever is nearest.

#### → If node's node document has a body element<sup>p134</sup>

The contact information of *node* is the same as the contact information of <u>the body element<sup>p134</sup></u> of the <u>Document<sup>p128</sup></u>.

### → Otherwise

There is no contact information for node.

User agents may expose the contact information of a node to the user, or use it for other purposes, such as indexing sections based on the sections' contact information.

#### Example

In this example the footer contains contact information and a copyright notice.

```
<footer>
<address>
For more details, contact
<a href="mailto:js@example.com">John Smith</a>.
</address>
<small>© copyright 2038 Example Corp.</small>
</footer>
```

### 4.3.11 Headings and outlines Sp22

 $h1^{p213}-h6^{p213}$  elements have a **heading level**, which is given by the number in the element's name.

These elements  $represent^{p139}$  **headings**. The lower a <u>heading <sup>p221</sup></u>'s <u>heading level <sup>p220</sup></u> is, the fewer ancestor sections the <u>heading <sup>p221</sup></u> has.

The **outline** is all <u>headings<sup>p221</sup></u> in a document, in <u>tree order</u>.

The <u>outline  $p^{221}$ </u> should be used for generating document outlines, for example when generating tables of contents. When creating an interactive table of contents, entries should jump the user to the relevant <u>heading  $p^{221}$ </u>.

If a document has one or more headings<sup>p221</sup>, at least a single heading<sup>p221</sup> within the outline<sup>p221</sup> should have a heading level<sup>p220</sup> of 1.

Each heading  $p^{221}$  following another heading  $p^{221}$  lead in the outline  $p^{221}$  must have a heading level  $p^{220}$  that is less than, equal to, or 1 greater than lead's heading level  $p^{220}$ .

### Example

The following example is non-conforming:

```
<body>
<hl>Apples</hl>
Apples are fruit.
<section>
<h3>Taste</h3>
They taste lovely.
</section>
</body>
```

It could be written as follows and then it would be conforming:

```
<body>
<hl>Apples</hl>
Apples are fruit.
<section>
<h2>Taste</h2>
They taste lovely.
</section>
</body>
```

### 4.3.11.1 Sample outlines $S^{p22}$

### Example

The following markup fragment:

```
<body>
<hgroup id="document-title">
<hl>HTML: Living Standard</hl>
Last Updated 12 August 2016
</hgroup>
Some intro to the document.
<h2>Table of contents</h2>
...
<h2>First section</h2>
Some intro to the first section.
</body>
```

#### ...results in 3 document headings:

<h1>HTML: Living Standard</h1>
 <h2>Table of contents</h2>.

```
3. <h2>First section</h2>.
```

A rendered view of the outline p221 might look like:

HTML: Living Standard

- Table of contents

-First section

### Example

First, here is a document, which is a book with very short chapters and subsections:

```
<!DOCTYPE HTML>
<html lang=en>
<title>The Tax Book (all in one page)</title>
<h1>The Tax Book</h1>
<h2>Earning money</h2>
Earning money is good.
<h3>Getting a job</h3>
To earn money you typically need a job.
<h2>Spending money</h2>
Spending is what money is mainly used for.
<h3>Cheap things</h3>
Buying cheap things often not cost-effective.
<h3>Expensive things</h3>
The most expensive thing is often not the most cost-effective either.
<h2>Investing money</h2>
You can lend your money to other people.
<h2>Losing money</h2>
If you spend money or invest money, sooner or later you will lose money.
<h3>Poor judgement</h3>
Usually if you lose money it's because you made a mistake.
```

### Its outline<sup>p221</sup> could be presented as follows:

```
1. The Tax Book
```

```
1. Earning money
```

```
1. Getting a job
2. Spending money
```

```
    Cheap things
    Expensive things
```

- 3. Investing money
- 4. Losing money
  - 1. Poor judgement

Notice that the <u>title<sup>p171</sup></u> element is not a <u>heading<sup><math>p221</sup></u>.</u></sup></u></sup>

### Example

A document can contain multiple top-level headings:

```
<!DOCTYPE HTML>
<html lang=en>
<title>Alphabetic Fruit</title>
<h1>Apples</h1>
Pomaceous.
<h1>Bananas</h1>
Edible.
<h1>Carambola</h1>
```

```
Star.
```

The document's outline<sup>p221</sup> could be presented as follows:

- 1. Apples
- 2. Bananas
- 3. Carambola

# Example

<u>header</u><sup>p215</sup></sup> elements do not influence the <u>outline</u><sup><math>p221</sup> of a document:</sup></sup>

```
<!DOCTYPE HTML>
<html lang="en">
<title>We're adopting a child! - Ray's blog</title>
<h1>Ray's blog</h1>
<article>
<header>
 <nav>
  <a href="?t=-1d">Yesterday</a>;
  <a href="?t=-7d">Last week</a>;
  <a href="?t=-1m">Last month</a>
 </nav>
 <h2>We're adopting a child!</h2>
</header>
As of today, Janine and I have signed the papers to become
the proud parents of baby Diane! We've been looking forward to
this day for weeks.
</article>
</html>
```

The document's <u>outline<sup>p221</sup></u> could be presented as follows:

Ray's blog

 We're adopting a child!

## Example

The following example is conforming, but not encouraged as it has no heading <sup>p221</sup> whose heading level <sup>p220</sup> is 1:

```
<!DOCTYPE HTML>
<html lang=en>
<title>Alphabetic Fruit</title>
<section>
<h2>Apples</h2>
Pomaceous.
</section>
<section>
<h2>Bananas</h2>
Edible.
</section>
<section>
<h2>Carambola</h2>
Star.
</section>
```

The document's <u>outline<sup>p221</sup></u> could be presented as follows:

```
    Apples
    Bananas
    Carambola
```

1.

### Example

The following example is conforming, but not encouraged as the first heading <sup>p221</sup>'s heading level<sup>p220</sup> is not 1:

```
<!DOCTYPE HTML>
<html lang=en>
<title>Feathers on The Site of Encyclopedic Knowledge</title>
<h2>A plea from our caretakers</h2>
Please, we beg of you, send help! We're stuck in the server room!
<h1>Feathers</h1>
Epidermal growths.
```

The document's outline<sup>p221</sup> could be presented as follows:

```
1. 1.
2. Feathers
          1. A plea from our caretakers
```

### 4.3.11.2 Exposing outlines to users §<sup>p22</sup>

User agents are encouraged to expose page outlines<sup>p221</sup> to users to aid in navigation. This is especially true for non-visual media, e.g. screen readers.

#### Example

For instance, a user agent could map the arrow keys as follows:

### Shift + ← Left

Go to previous heading

### Shift + → Right

Go to next heading

### Shift + ↑ Up

Go to next heading whose level<sup>p220</sup> is one less than the current heading's level

#### Shift + ↓ Down

Go to next heading whose <u>level<sup>p220</sup></u> is the same as the current heading's level

# 4.3.12 Usage summary §<sup>p22</sup>

This section is non-normative.

Element	Purpose
	Example
body <sup>p202</sup>	The contents of the document.
	<pre><!DOCTYPE HTML>     <html lang="en"> <head> <title>Steve Hill's Home Page</title> </head> <body> Hard Trance is My Life. </body> </html></pre>
article <sup>p203</sup>	A complete, or self-contained, composition in a document, page, application, or site and that is, in principle, independently distributable or reusable, e.g. in syndication. This could be a forum post, a magazine or newspaper article, a blog entry, a user-submitted comment, an interactive widget or gadget, or any other independent item of content.
	<pre><article> <img alt="Yellow smiley face with the caption 'masif'" src="/tumblr_masqy2s5ynlrzfqbpol_500.jpg"/> My fave Masif tee so far! <footer>Posted 2 days ago</footer> </article> <article> <img alt="" src="/tumblr_m9tf6wSr6W1rzfqbpol_500.jpg"/> Happy 2nd birthday Masif Saturdays!!!</article></pre>

Element	Purpose Example
	<footer>Posted 3 weeks ago</footer>
<pre>section<sup>p206</sup></pre>	A generic section of a document or application. A section, in this context, is a thematic grouping of content, typically with a heading.
	<hl>Biography</hl> <pre><section> <hl>The facts</hl> 1500+ shows, 14+ countries </section> <section> <hl>2010/2011 figures per year</hl> 100+ shows, 8+ countries </section></pre>
nav <sup>p208</sup>	A section of a page that links to other pages or to parts within the page: a section with navigation links.
	<nav> <a href="/">Home</a> <a href="/biog.html">Bio</a> <a href="/discog.html">Discog</a> </nav>
aside <sup>p211</sup>	A section of a page that consists of content that is tangentially related to the content around the <u>aside<sup>p211</sup></u> element, and which could be considered separate from that content. Such sections are often represented as sidebars in printed typography.
	<hl>Music</hl> As any burner can tell you, the event has a lot of trance. <aside>You can buy the music we played at our <a href="buy.html">playlist page</a>.</aside> This year we played a kind of trance that originated in Belgium, Germany, and the Netherlands in the mid-90s.
h1 <sup>p213</sup> -h6 <sup>p213</sup>	A heading
	<hl>The Guide To Music On The Playa</hl> <hl>The Guide To Music On The Playa</hl> <hl>The Main Stage</hl> <hl>The Main Stage</hl> <hl>The Main Stage</hl> <hl>The Main Stage</hl> <hl>The Music</hl> <hl>Th</hl>
hgroup <sup>p215</sup>	A heading and related content. The element may be used to group an $h1^{p213}-h6^{p213}$ element with one or more $p^{p226}$ elements containing content representing a subheading, alternative title, or tagline.
	<hproup> <hl>Burning Music</hl> The Guide To Music On The Playa </hproup> <section> <hproup> <hl>Main Stage</hl> The Fiction Of A Music Festival </hproup> The Fiction Of A Music Festival  If you want to play on a stage, you should bring one. </section> <section> <hproup> <hl>Loudness!</hl> Questions About Amplified Music </hproup>   </section>
header <sup>p215</sup>	A group of introductory or navigational aids.
	<article> <header> <hl>Hard Trance is My Life</hl> By DJ Steve Hill and Technikal </header> The album with the amusing punctuation has red artwork. </article>
footer <sup>p217</sup>	A footer for its nearest ancestor sectioning content <sup>p147</sup> element, or for the body element <sup>p134</sup> if there is no such ancestor. A footer typically contains information about its section such as who wrote it, links to related documents, copyright data, and the like.
	<article> <hl>Hard Trance is My Life</hl> The album with the amusing punctuation has red artwork.</article>

Element
---------

Purpose Example

footer>					
Artists:	DJ	Steve	Hill	and	Technikal
/footer>					
article>					

### 4.3.12.1 Article or section? § P22

This section is non-normative.

A <u>section<sup>p206</sup></u> forms part of something else. An <u>article<sup>p203</sup></u> is its own thing. But how does one know which is which? Mostly the real answer is "it depends on author intent".

For example, one could imagine a book with a "Granny Smith" chapter that just said "These juicy, green apples make a great filling for apple pies."; that would be a <u>section<sup>p206</sup></u> because there'd be lots of other chapters on (maybe) other kinds of apples.

On the other hand, one could imagine a tweet or reddit comment or tumblr post or newspaper classified ad that just said "Granny Smith. These juicy, green apples make a great filling for apple pies."; it would then be article<sup>p203</sup>s because that was the whole thing.

A comment on an article is not part of the article<sup>p203</sup> on which it is commenting, therefore it is its own article<sup>p203</sup>.

# 4.4 Grouping content §<sup>p22</sup> 4.4.1 The p element §p22 Categories<sup>p144</sup>: Flow content<sup>p147</sup>. Palpable content<sup>p148</sup>. Contexts in which this element can be used<sup>p144</sup>: Where <u>flow content</u><sup>p147</sup> is expected. Content model<sup>p144</sup>: Phrasing content<sup>p148</sup>. Tag omission in text/html<sup>p144</sup>: A $p^{p^{226}}$ element's end tag<sup>p1243</sup> can be omitted if the $p^{p^{226}}$ element is immediately followed by an address<sup>p219</sup>, article<sup>p203</sup>, $\frac{\text{aside}^{p211}, \text{blockquote}^{p222}, \text{details}^{p632}, \text{div}^{p253}, \text{dl}^{p241}, \text{fieldset}^{p589}, \text{figcaption}^{p249}, \text{figure}^{p246}, \text{footer}^{p217}, \text{form}^{p510}, \text{hl}^{p213}, \text{h}^{2}^{p213}, \text{h}^{3}^{p213}, \text{h}^{5}^{p213}, \text{h}^{5}^{p213}, \text{h}^{6}^{p213}, \text{header}^{p215}, \text{hgroup}^{p215}, \text{hr}^{p228}, \text{main}^{p250}, \text{menu}^{p237}, \text{nav}^{p208}, \text{ol}^{p235}, \text{p}^{p226}, \text{pre}^{p230}, \text{search}^{p251}, \text{hr}^{p213}, \text{h}^{p213}, \text{h}^$ section<sup>p206</sup>, table<sup>p474</sup>, or ul<sup>p236</sup> element, or if there is no more content in the parent element and the parent element is an HTML element<sup>p45</sup> that is not an a<sup>p254</sup>, audio<sup>p407</sup>, del<sup>p335</sup>, ins<sup>p334</sup>, map<sup>p466</sup>, noscript<sup>p664</sup>, or video<sup>p403</sup> element, or an autonomous custom element<sup>p754</sup>. Content attributes<sup>p144</sup>: Global attributes<sup>p152</sup> Accessibility considerations<sup>p145</sup>: For authors. For implementers. DOM interface<sup>p145</sup>: ( IDL [Exposed=Window] interface HTMLParagraphElement : HTMLElement { [HTMLConstructor] constructor(); // also has obsolete members };

```
The p^{p226} element represents p139 a paragraph p150.
```

### Note

While paragraphs are usually represented in visual media by blocks of text that are physically separated from adjacent blocks through blank lines, a style sheet or user agent would be equally justified in presenting paragraph breaks in a different manner, for instance using inline pilcrows (¶).

#### Example

The following examples are conforming HTML fragments:

```
The little kitten gently seated herself on a piece of
carpet. Later in her life, this would be referred to as the time the
cat sat on the mat.

<fieldset>
<legend>Personal information</legend>

<label>Name: <input name="n"></label>
<label><input name="n"></label>

<label><input name="anon" type="checkbox"> Hide from other users</label>

<label>Address: <textarea name="a"></textarea></label>
</fieldset>

There was once an example from Femley,<br>
Whose markup was of dubious quality.<br>
The validator complained,<br>
```

The  $p_{p_{1}}^{p_{2}}$  element should not be used when a more specific element is more appropriate.

To move the error from the markup to the rhyming.

#### Example

The following example is technically correct:

So the author was pained, <br>

```
<section>
<!-- ... -->
Last modified: 2001-04-23
Author: fred@example.com
</section>
```

However, it would be better marked-up as:

```
<section>
<!-- ... -->
<footer>Last modified: 2001-04-23</footer>
<address>Author: fred@example.com</address>
</section>
```

Or:

```
<section>
<!-- ... -->
<footer>
Last modified: 2001-04-23
<address>Author: fred@example.com</address>
</footer>
</section>
```

### Note

List elements (in particular, ol<sup>p235</sup> and ul<sup>p236</sup> elements) cannot be children of p<sup>p226</sup> elements. When a sentence contains a bulleted list, therefore, one might wonder how it should be marked up.

#### Example

For instance, this fantastic sentence has bullets relating to

- wizards,
- faster-than-light travel, and
- telepathy,

and is further discussed below.

The solution is to realize that a paragraph<sup>p150</sup>, in HTML terms, is not a logical concept, but a structural one. In the fantastic example above, there are actually five paragraphs<sup>p150</sup> as defined by this specification: one before the list, one for each bullet, and one after the list.

### Example

The markup for the above example could therefore be:

```
For instance, this fantastic sentence has bullets relating towizards,faster-than-light travel, andtelepathy,
```

Authors wishing to conveniently style such "logical" paragraphs consisting of multiple "structural" paragraphs can use the  $div^{p253}$  element instead of the  $p^{p226}$  element.

#### Example

Thus for instance the above example could become the following:

```
<div>For instance, this fantastic sentence has bullets relating to

    >wizards,
    faster-than-light travel, and
    telepathy,

    and is further discussed below.</div>
```

This example still has five structural paragraphs, but now the author can style just the  $div^{p253}$  instead of having to consider each part of the example separately.

4.4.2 The hr element § <sup>p22</sup> <sup>8</sup>	
Categories <sup>p144</sup> :	
Flow content <sup>p147</sup> .	
Contexts in which this element can be used <sup>p144</sup> :	
Where <u>flow content<sup>p147</sup></u> is expected.	
As a child of a <u>select<sup>p564</sup></u> element.	
Content model <sup>p144</sup> :	
Nothing <sup>p146</sup> .	

### Tag omission in text/html<sup>p144</sup>:

No end tag<sup>p1243</sup>

### Content attributes<sup>p144</sup>:

Global attributes<sup>p152</sup>

### Accessibility considerations<sup>p145</sup>:

For authors.

For implementers.

# DOM interface<sup>p145</sup>:

```
IDL [Exposed=Window]
interface HTMLHRElement : HTMLElement {
   [HTMLConstructor] constructor();
   // also has obsolete members
};
```

The  $hr^{p228}$  element represents p139 a paragraph p150-level thematic break, e.g., a scene change in a story, or a transition to another topic within a section of a reference book; alternatively, it represents a separator between a set of options of a select p564 element.

### Example

The following fictional extract from a project manual shows two sections that use the <u>hr<sup>p228</sup></u> element to separate topics within the section.

```
<section>
<h1>Communication</h1>
There are various methods of communication. This section
covers a few of the important ones used by the project.
<hr>>
Communication stones seem to come in pairs and have mysterious
properties:
< 11 >
 They can transfer thoughts in two directions once activated
 if used alone.
 If used with another device, they can transfer one's
 consciousness to another body.
 If both stones are used with another device, the
 consciousnesses switch bodies.
<hr>>
Radios use the electromagnetic spectrum in the meter range and
longer.
<hr>
Signal flares use the electromagnetic spectrum in the
nanometer range.
</section>
<section>
<h1>Food</h1>
All food at the project is rationed:
<d1>
 <dt>Potatoes</dt>
 <dd>Two per day</dd>
 <dt>Soup</dt>
 <dd>One bowl per day</dd>
</dl>
<hr>
Cooking is done by the chefs on a set rotation.
</section>
```

There is no need for an  $hr^{p228}$  element between the sections themselves, since the section<sup>p206</sup> elements and the  $h1^{p213}$  elements

imply thematic changes themselves.

#### Example

The following extract from *Pandora's Star* by Peter F. Hamilton shows two paragraphs that precede a scene change and the paragraph that follows it. The scene change, represented in the printed book by a gap containing a solitary centered star between the second and third paragraphs, is here represented using the  $hr^{p228}$  element.

Dudley was ninety-two, in his second life, and fast approaching time for another rejuvenation. Despite his body having the physical age of a standard fifty-year-old, the prospect of a long degrading campaign within academia was one he regarded with dread. For a supposedly advanced civilization, the Intersolar Commonwealth could be appallingly backward at times, not to mention cruel. <i>Maybe it won't be that bad</i>, he told himself. The lie was comforting enough to get him through the rest of the night's shift.

The Carlton AllLander drove Dudley home just after dawn. Like the astronomer, the vehicle was old and worn, but perfectly capable of doing its job. It had a cheap diesel engine, common enough on a semi-frontier world like Gralmond, although its drive array was a thoroughly modern photoneural processor. With its high suspension and deep-tread tyres it could plough along the dirt track to the observatory in all weather and seasons, including the metre-deep snow of Gralmond's winters.

### Note

The  $hr^{p228}$  element does not affect the document's <u>outline^{p221}</u>.

4.4.3 The pre element § <sup>p23</sup>	
Categories <sup>p144</sup> :	
Flow content <sup>p147</sup> .	
Palpable content <sup>p148</sup> .	
Contexts in which this element can be used <sup>p144</sup> :	
Where <u>flow content<sup>p147</sup></u> is expected.	
Content model <sup>p144</sup> :	
Phrasing content <sup>p148</sup> .	
Tag omission in text/html <sup>p144</sup> :	
Neither tag is omissible.	
Content attributes <sup>p144</sup> :	
Global attributes <sup>p152</sup>	
Accessibility considerations <sup>p145</sup> :	
For authors.	
For implementers.	
DOM interface <sup>p145</sup> :	
(IDL [Exposed=Window]	
interface HTMLPreElement : HTMLElement {	
[HTMLConstructor] constructor();	

The pre<sup>p230</sup> element <u>represents<sup>p139</sup></u> a block of preformatted text, in which structure is represented by typographic conventions rather than by elements.

# Note

In the HTML syntax<sup>p1240</sup>, a leading newline character immediately following the pre<sup><math>p230</sup> element start tag is stripped.</sup></sup>

Some examples of cases where the  $pre^{p230}$  element could be used:

- Including an email, with paragraphs indicated by blank lines, lists indicated by lines prefixed with a bullet, and so on.
- Including fragments of computer code, with structure indicated according to the conventions of that language.
- · Displaying ASCII art.

### Note

Authors are encouraged to consider how preformatted text will be experienced when the formatting is lost, as will be the case for users of speech synthesizers, braille displays, and the like. For cases like ASCII art, it is likely that an alternative presentation, such as a textual description, would be more universally accessible to the readers of the document.

To represent a block of computer code, the  $pre^{p230}$  element can be used with a  $code^{p283}$  element; to represent a block of computer output the  $pre^{p230}$  element can be used with a  $samp^{p285}$  element. Similarly, the  $kbd^{p286}$  element can be used within a  $pre^{p230}$  element to indicate text that the user is to enter.

# Note

This element has rendering requirements involving the bidirectional algorithm<sup>p167</sup>.

#### Example

In the following snippet, a sample of computer code is presented.

```
This is the <code>Panel</code> constructor:
<code>function Panel(element, canClose, closeHandler) {
   this.element = element;
   this.canClose = canClose;
   this.closeHandler = function () { if (closeHandler) closeHandler() };
}</code>
```

### Example

In the following snippet, samp<sup>285</sup> and kbd<sup>286</sup> elements are mixed in the contents of a pre<sup>p230</sup> element to show a session of Zork I.

```
<samp>You are in an open field west of a big white house with a boarded
front door.
There is a small mailbox here.
></samp> <kbd>open mailbox</kbd>
<samp>Opening the mailbox reveals:
A leaflet.
></samp>
```

#### Example

The following shows a contemporary poem that uses the  $pre^{p230}$  element to preserve its unusual formatting, which forms an intrinsic part of the poem itself.

<pre></pre>	maxling
it is with a heavy	heart
that i admit loss of so	a feline loved
a friend lost to the unknown	
	(night)
~cdr lldec07	

### 4.4.4 The blockquote element §p23

MDN

Categories <sup>p144</sup> :					
Flow content <sup>p147</sup> .					
Palpable content <sup>p148</sup> .					

# Contexts in which this element can be used<sup>p144</sup>:

Where <u>flow content</u><sup>p147</sup> is expected.

# Content model<sup>p144</sup>:

Flow content<sup>p147</sup>.

# Tag omission in text/html<sup>p144</sup>:

Neither tag is omissible.

#### **Content attributes**<sup>p144</sup>:

Global attributes<sup>p152</sup>

cite<sup>p232</sup> — Link to the source of the quotation or more information about the edit

# Accessibility considerations<sup>p145</sup>:

For authors. For implementers.

# DOM interface<sup>p145</sup>:

```
(IDL [Exposed=Window]
interface HTMLQuoteElement : HTMLElement {
   [HTMLConstructor] constructor();
   [CEReactions] attribute USVString cite;
 };
```

### Note

The  $HTMLQuoteElement^{p232}$  interface is also used by the  $q^{p263}$  element.

The <u>blockquote<sup>p232</sup></u> element <u>represents<sup>p139</sup></u> a section that is quoted from another source.

Content inside a <u>blockquote<sup>p232</sup></u> must be quoted from another source, whose address, if it has one, may be cited in the **cite** attribute.

If the <u>cite<sup>p232</sup></u> attribute is present, it must be a <u>valid URL potentially surrounded by spaces<sup>p95</sup></u>. To obtain the corresponding citation link, the value of the attribute must be <u>parsed<sup>p96</sup></u> relative to the element's <u>node document</u>. User agents may allow users to follow such citation links, but they are primarily intended for private use (e.g., by server-side scripts collecting statistics about a site's use of quotations), not for readers.

The content of a <u>blockquote<sup>p232</sup></u> may be abbreviated or may have context added in the conventional manner for the text's language.

#### Example

For example, in English this is traditionally done using square brackets. Consider a page with the sentence "Jane ate the cracker. She then said she liked apples and fish."; it could be quoted as follows:

```
<blockquote>
[Jane] then said she liked [...] fish.
</blockquote>
```

Attribution for the quotation, if any, must be placed outside the <u>blockquote<sup>p232</sup></u> element.

#### Example

For example, here the attribution is given in a paragraph after the quote:

```
<blockquote>
I contend that we are both atheists. I just believe in one fewer
god than you do. When you understand why you dismiss all the other
possible gods, you will understand why I dismiss yours.
</blockquote>
>— Stephen Roberts
```

The other examples below show other ways of showing attribution.

The **cite** IDL attribute must <u>reflect<sup>p102</sup></u> the element's cite content attribute.

#### Example

Here a <u>blockquote<sup>p232</sup></u> element is used in conjunction with a <u>figure<sup>p246</sup></u> element and its <u>figcaption<sup>p249</sup></u> to clearly relate a quote to its attribution (which is not part of the quote and therefore doesn't belong inside the <u>blockquote<sup>p232</sup></u> itself):

```
<figure>
<blockquote>
The truth may be puzzling. It may take some work to grapple with.
It may be counterintuitive. It may contradict deeply held
prejudices. It may not be consonant with what we desperately want to
be true. But our preferences do not determine what's true. We have a
method, and that method helps us to reach not absolute truth, only
asymptotic approaches to the truth – never there, just closer
and closer, always finding vast new oceans of undiscovered
possibilities. Cleverly designed experiments are the key.
</blockquote>
<figcaption>Carl Sagan, in "<cite>Wonder and Skepticism</cite>", from
the <cite>Skeptical Inquirer</cite> Volume 19, Issue 1 (January-February
1995)</figcaption>
</figure>
```

#### Example

This next example shows the use of <u>cite<sup>p262</sup></u> alongside <u>blockquote<sup>p232</sup></u>:

```
His next piece was the aptly named <cite>Sonnet 130</cite>:My mistress' eyes are nothing like the sun, <br>Coral is far more red, than her lips red, <br>
```

Example

This example shows how a forum post could use  $\frac{blockquote^{p232}}{blockquote^{p232}}$  to show what post a user is replying to. The article<sup>p203</sup> element is used for each post, to mark up the threading.

```
<article>
<hl><a href="https://bacon.example.com/?blog=109431">Bacon on a crowbar</a></hl>
<article>
 <header><strong>t3yw</strong> 12 points 1 hour ago</header>
 I bet a narwhal would love that.
 <footer><a href="?pid=29578">permalink</a></footer>
 <article>
  <header><strong>greg</strong> 8 points 1 hour ago</header>
  <blockquote>I bet a narwhal would love that.</blockquote>
  Dude narwhals don't eat bacon.
  <footer><a href="?pid=29579">permalink</a></footer>
  <article>
   <header><strong>t3yw</strong> 15 points 1 hour ago</header>
   <blockquote>
    <blockquote>I bet a narwhal would love that.</blockquote>
    Dude narwhals don't eat bacon.
   </blockquote>
   Next thing you'll be saying they don't get capes and wizard
   hats either!
   <footer><a href="?pid=29580">permalink</a></footer>
   <article>
    <article>
     <header><strong>boing</strong> -5 points 1 hour ago</header>
     narwhals are worse than ceiling cat
     <footer><a href="?pid=29581">permalink</a></footer>
    </article>
   </article>
  </article>
 </article>
 <article>
  <header><strong>fred</strong> 1 points 23 minutes ago</header>
  <blockquote>I bet a narwhal would love that.</blockquote>
  I bet they'd love to peel a banana too.
  <footer><a href="?pid=29582">permalink</a></footer>
 </article>
</article>
</article>
```

### Example

This example shows the use of a <u>blockquote<sup>p232</sup></u> for short snippets, demonstrating that one does not have to use  $p^{\frac{p226}{2}}$  elements inside <u>blockquote<sup>p232</sup></u> elements:

```
He began his list of "lessons" with the following:
<blockquote>One should never assume that his side of
the issue will be recognized, let alone that it will
be conceded to have merits.</blockquote>
He continued with a number of similar points, ending with:
<blockquote>Finally, one should be prepared for the threat
of breakdown in negotiations at any given moment and not
be cowed by the possibility.</blockquote>
We shall now discuss these points...
```

# Note

*Examples of how to represent a conversation*<sup>p771</sup></sup> are shown in a later section; it is not appropriate to use the <u>cite</u><sup><math>p262</sup></sup> and <u>blockquote</u><sup><math>p232</sup> elements for this purpose.</sup></sup></sup>

# 4.4.5 The ol element §p23 Categories<sup>p144</sup>: Flow content<sup>p147</sup>. If the element's children include at least one <u>li<sup>p238</sup></u> element: <u>Palpable content<sup>p148</sup></u>. Contexts in which this element can be used<sup>p144</sup>: Where <u>flow content</u><sup>p147</sup> is expected. Content model<sup>p144</sup>: Zero or more <u>li<sup>p238</sup></u> and <u>script-supporting<sup>p149</sup></u> elements. Tag omission in text/html<sup>p144</sup>: Neither tag is omissible. Content attributes<sup>p144</sup>: Global attributes<sup>p152</sup> reversed<sup>p235</sup> — Number the list backwards $start^{p235}$ — Starting value<sup>p235</sup> of the list $type^{p235}$ — Kind of list marker Accessibility considerations<sup>p145</sup>: For authors. For implementers. DOM interface<sup>p145</sup>: ( IDL [Exposed=Window] interface HTMLOListElement : HTMLElement { [HTMLConstructor] constructor(); [CEReactions] attribute boolean reversed; [CEReactions] attribute long start; [CEReactions] attribute DOMString type; // also has obsolete members };

The <u>ol</u><sup>p235</sup> element <u>represents</u><sup>p139</sup> a list of items, where the items have been intentionally ordered, such that changing the order would change the meaning of the document.

The items of the list are the  $li^{p238}$  element child nodes of the  $ol^{p235}$  element, in tree order.

The **reversed** attribute is a <u>boolean attribute<sup>p73</sup></u>. If present, it indicates that the list is a descending list (..., 3, 2, 1). If the attribute is omitted, the list is an ascending list (1, 2, 3, ...).</u></sup>

The **start** attribute, if present, must be a valid integer<sup>p74</sup>. It is used to determine the starting value<sup>p235</sup> of the list.

An  $ol^{p235}$  element has a **starting value**, which is an integer determined as follows:

- 1. If the  $ol^{p235}$  element has a start p235 attribute, then:
  - 1. Let *parsed* be the result of <u>parsing the value of the attribute as an integer</u><sup>p74</sup>.
  - 2. If *parsed* is not an error, then return *parsed*.
- 2. If the  $ol^{p235}$  element has a <u>reversed p235</u> attribute, then return the number of <u>owned li elements p239</u>.
- 3. Return 1.

The **type** attribute can be used to specify the kind of marker to use in the list, in the cases where that matters (e.g. because items are to be referenced<sup>p139</sup> by their number/letter). The attribute, if specified, must have a value that is <u>identical to</u> one of the characters given in the first cell of one of the rows of the following table. The type<sup>p235</sup> attribute represents the state given in the cell in the second column of the row whose first cell matches the attribute's value; if none of the cells match, or if the attribute is omitted, then the attribute represents the <u>decimal<sup>p236</sup></u> state.

Keyword	State	Description	Examples for values 1-3 and 3999-4001							
<mark>1</mark> (U+0031)	decimal	Decimal numbers	1.	2.	3.		3999.	4000.	4001.	
a (U+0061)	lower-alpha	Lowercase latin alphabet	a.	b.	с.		ewu.	ewv.	eww.	
A (U+0041)	upper-alpha	Uppercase latin alphabet	Α.	В.	С.		EWU.	EWV.	EWW.	
<b>i</b> (U+0069)	lower-roman	Lowercase roman numerals	i.	ii.	iii.		mmmcmxcix.	ī⊽.	īvi.	
<b>I</b> (U+0049)	upper-roman	Uppercase roman numerals	I.	II.	III.		MMMCMXCIX.	ĪV.	ĪVĪ.	

User agents should render the items of the list in a manner consistent with the state of the <u>type<sup>p235</sup></u> attribute of the <u>ol<sup>p235</sup></u> element. Numbers less than or equal to zero should always use the decimal system regardless of the <u>type<sup>p235</sup></u> attribute.

#### Note

For CSS user agents, a mapping for this attribute to the <u>'list-style-type'</u> CSS property is given in the Rendering section<sup>p1377</sup> (the mapping is straightforward: the states above have the same names as their corresponding CSS values).

### Note

It is possible to redefine the default CSS list styles used to implement this attribute in CSS user agents; doing so will affect how list items are rendered.

The **reversed** and **type** IDL attributes must <u>reflect<sup>p102</sup></u> the respective content attributes of the same name.

The **start** IDL attribute must reflect<sup>p102</sup> the content attribute of the same name, with a default value<sup>p105</sup> of 1.

### Note

This means that the start<sup>p236</sup> IDL attribute does not necessarily match the list's starting value<sup>p235</sup>, in cases where the start<sup>p235</sup> content attribute is omitted and the reversed<sup>p235</sup> content attribute is specified.

### Example

The following markup shows a list where the order matters, and where the  $ol^{p235}$  element is therefore appropriate. Compare this list to the equivalent list in the  $ul^{p236}$  section to see an example of the same items using the  $ul^{p236}$  element.

```
I have lived in the following countries (given in the order of when
I first lived there):
Switzerland
United Kingdom
United States
Norway
```

Note how changing the order of the list changes the meaning of the document. In the following example, changing the relative order of the first two items has changed the birthplace of the author:

```
I have lived in the following countries (given in the order of when
I first lived there):
United Kingdom
Switzerland
United States
Norway
```

# 4.4.6 The ul element $\, \S^{p23}$

Categories<sup>p144</sup>:

Flow content<sup>p147</sup>.

If the element's children include at least one Li<sup>p238</sup> element: Palpable content<sup>p148</sup>.

### Contexts in which this element can be used<sup>p144</sup>:

Where <u>flow content</u><sup>p147</sup> is expected.

# Content model<sup>p144</sup>:

Zero or more <u>li<sup>p238</sup></u> and <u>script-supporting<sup>p149</sup></u> elements.

#### Tag omission in text/html<sup>p144</sup>:

Neither tag is omissible.

#### Content attributes<sup>p144</sup>:

Global attributes<sup>p152</sup>

Accessibility considerations<sup>p145</sup>:

For authors. For implementers.

### DOM interface<sup>p145</sup>:

```
(IDL [Exposed=Window]
interface HTMLUListElement : HTMLElement {
  [HTMLConstructor] constructor();
  // also has obsolete members
};
```

The  $\mu l^{p236}$  element represents<sup>p139</sup> a list of items, where the order of the items is not important — that is, where changing the order would not materially change the meaning of the document.

The items of the list are the  $li^{p238}$  element child nodes of the  $ul^{p236}$  element.

#### Example

The following markup shows a list where the order does not matter, and where the  $ul^{p236}$  element is therefore appropriate. Compare this list to the equivalent list in the  $ol^{p235}$  section to see an example of the same items using the  $ol^{p235}$  element.

```
I have lived in the following countries:
Norway
Switzerland
United Kingdom
United States
```

Note that changing the order of the list does not change the meaning of the document. The items in the snippet above are given in alphabetical order, but in the snippet below they are given in order of the size of their current account balance in 2007, without changing the meaning of the document whatsoever:

```
I have lived in the following countries:
Switzerland
Norway
United Kingdom
United States
```

# 4.4.7 The menu element $S^{p23}$

Categories<sup>p144</sup>: <u>Flow content<sup>p147</sup></u>. If the element's children include at least one <u>li<sup>p238</sup></u> element: <u>Palpable content<sup>p148</sup></u>.

# Contexts in which this element can be used<sup>p144</sup>:

Where <u>flow content</u><sup>p147</sup> is expected.

### Content model<sup>p144</sup>:

Zero or more <u>li<sup>p238</sup></u> and <u>script-supporting<sup>p149</sup></u> elements.

#### Tag omission in text/html<sup>p144</sup>:

Neither tag is omissible.

#### **Content attributes**<sup>p144</sup>:

Global attributes<sup>p152</sup>

Accessibility considerations<sup>p145</sup>:

For authors. For implementers.

### DOM interface<sup>p145</sup>:

```
(IDL [Exposed=Window]
interface HTMLMenuElement : HTMLElement {
  [HTMLConstructor] constructor();
  // also has obsolete members
};
```

The menu<sup>p237</sup> element represents<sup>p139</sup> a toolbar consisting of its contents, in the form of an unordered list of items (represented by  $li^{p238}$  elements), each of which represents a command that the user can perform or activate.

### Note

The menu<sup>p237</sup> element is simply a semantic alternative to ul<sup>p236</sup> to express an unordered list of commands (a "toolbar").

#### Example

In this example, a text-editing application uses a menu<sup>p237</sup> element to provide a series of editing commands:

```
<menu>
  <button onclick="copy()"><img src="copy.svg" alt="Copy"></button>
  <button onclick="cut()"><img src="cut.svg" alt="Cut"></button>
  <button onclick="paste()"><img src="paste.svg" alt="Paste"></button>
  </menu>
```

Note that the styling to make this look like a conventional toolbar menu is up to the application.

4.4.8 The li element § <sup>p23</sup>	
Categories <sup>p144</sup> :	
None.	
Contexts in which this element can be used <sup>p144</sup> :	
Inside ol <sup>p235</sup> elements.	
Inside <u>ul<sup>p236</sup></u> elements.	
Inside <u>menu<sup>p237</sup></u> elements.	
Content model <sup>p144</sup> :	
Flow content <sup>p147</sup> .	
Tag omission in text/html <sup>p144</sup> :	
An li <sup>p238</sup> element's end tag <sup>p1243</sup> can be omitted if the li <sup>p238</sup> element is immediately followed by another li <sup>p238</sup> element or if	
there is no more content in the parent element.	

#### Content attributes<sup>p144</sup>:

Global attributes<sup>p152</sup>

If the element is not a child of an  $ul^{p236}$  or menu<sup>p237</sup> element: value<sup>p239</sup> — Ordinal value<sup>p239</sup> of the list item

### Accessibility considerations<sup>p145</sup>:

For authors. For implementers.

### DOM interface<sup>p145</sup>:

```
(IDL [Exposed=Window]
interface HTMLLIElement : HTMLElement {
  [HTMLConstructor] constructor();
  [CEReactions] attribute long value;
  // also_has_obsolete_members
 };
```

The  $li^{p238}$  element represents <sup>p139</sup> a list item. If its parent element is an  $ol^{p235}$ ,  $ul^{p236}$ , or menu<sup>p237</sup> element, then the element is an item of the parent element's list, as defined for those elements. Otherwise, the list item has no defined list-related relationship to any other  $li^{p238}$  element.

The **value** attribute, if present, must be a <u>valid integer<sup>p74</sup></u>. It is used to determine the <u>ordinal value<sup>p239</sup></u> of the list item, when the <u>li<sup>p238</sup></u>'s <u>list owner<sup>p239</sup></u> is an <u>ol<sup>p235</sup></u> element.

Any element whose computed value of 'display' is 'list-item' has a list owner, which is determined as follows:

- 1. If the element is not being rendered<sup>p1369</sup>, return null; the element has no list owner<sup>p239</sup>.
- 2. Let *ancestor* be the element's parent.
- 3. If the element has an  $01^{p235}$ ,  $u1^{p236}$ , or menu<sup>p237</sup> ancestor, set *ancestor* to the closest such ancestor element.
- 4. Return the closest inclusive ancestor of *ancestor* that produces a <u>CSS box</u>.

Such an element will always exist, as at the very least the document element will always produce a CSS box.

To determine the **ordinal value** of each element owned by a given <u>list owner</u>, perform the following steps:

- 1. Let *i* be 1.
- 2. If owner is an <u>ol<sup>p235</sup></u> element, let numbering be owner's <u>starting value<sup>p235</sup></u>. Otherwise, let numbering be 1.
- 3. Loop: If *i* is greater than the number of list items that owner owns<sup>p239</sup>, then return; all of owner's owned list items<sup>p239</sup> have been assigned ordinal values<sup>p239</sup>.
- 4. Let *item* be the *i*th of *owner*'s <u>owned list items</u><sup>p239</sup>, in <u>tree order</u>.
- 5. If *item* is an  $li^{p238}$  element that has a <u>value p239</u> attribute, then:
  - 1. Let parsed be the result of parsing the value of the attribute as an integer<sup>p74</sup>.
  - 2. If parsed is not an error, then set numbering to parsed.
- 6. The <u>ordinal value<sup>p239</sup></u> of *item* is *numbering*.
- If owner is an ol<sup>p235</sup> element, and owner has a reversed<sup>p235</sup> attribute, decrement numbering by 1; otherwise, increment numbering by 1.
- 8. Increment *i* by 1.
- 9. Go to the step labeled loop.

Note

The **value** IDL attribute must <u>reflect<sup>p102</sup></u> the value of the <u>value<sup>p239</sup></u> content attribute.

#### Example

The element's <u>value<sup>p240</sup></u> IDL attribute does not directly correspond to its <u>ordinal value<sup>p239</sup></u>; it simply <u>reflects<sup>p102</sup></u> the content attribute. For example, given this list:

```
Item 1
Item 3
Item 4
```

The <u>ordinal values<sup>p239</sup></u> are 1, 3, and 4, whereas the <u>value<sup>p240</sup></u> IDL attributes return 0, 3, 0 on getting.

# Example

The following example, the top ten movies are listed (in reverse order). Note the way the list is given a title by using a <u>figure presence</u> element and its <u>figcaption presence</u> element.

```
<figure>
<figcaption>The top 10 movies of all time</figcaption>
<cite>Josie and the Pussycats</cite>, 2001
<cite lang="sh">Црна мачка, бели мачор</cite>, 1998
<cite>A Bug's Life</cite>, 1998
<cite>A Bug's Life</cite>, 1998
<cite>Toy Story</cite>, 1995
<cite>Toy Story</cite>, 1995
<cite>Monsters, Inc</cite>, 2001
<cite>Cars</cite>, 2006
<cite>Toy Story 2</cite>, 1999
<cite>Finding Nemo</cite>, 2003
<cite>Finding Nemo</cite>, 2004
<cite>Ratatouille</cite>, 2007
```

The markup could also be written as follows, using the reversed<sup>p235</sup> attribute on the ol<sup>p235</sup> element:

```
<figure>
<figcaption>The top 10 movies of all time</figcaption>
<cite>Josie and the Pussycats</cite>, 2001
<cite lang="sh">Црна мачка, бели мачор</cite>, 1998
<cite>A Bug's Life</cite>, 1998
<cite>Toy Story</cite>, 1995
<cite>Monsters, Inc</cite>, 2001
<cite>Cars</cite>, 2006
<cite>Finding Nemo</cite>, 2003
<cite>The Incredibles</cite>, 2004
<cite>Ratatouille</cite>, 2007
```

### Note

While it is conforming to include heading elements (e.g.  $h1^{p213}$ ) inside  $li^{p238}$  elements, it likely does not convey the semantics that the author intended. A heading starts a new section, so a heading in a list implicitly splits the list into spanning multiple sections.

# 4.4.9 The dl element §p24 Categories<sup>p144</sup>: Flow content<sup>p147</sup>. If the element's children include at least one name-value group: Palpable content<sup>p148</sup>. Contexts in which this element can be used<sup>p144</sup>: Where <u>flow content</u><sup>p147</sup> is expected. Content model<sup>p144</sup>: Either: Zero or more groups each consisting of one or more $dt^{p244}$ elements followed by one or more $dd^{p245}$ elements, optionally intermixed with script-supporting elements<sup>p149</sup>. Or: One or more div<sup>p253</sup> elements, optionally intermixed with script-supporting elements<sup>p149</sup>. Tag omission in text/html<sup>p144</sup>: Neither tag is omissible. Content attributes<sup>p144</sup>: Global attributes<sup>p152</sup> Accessibility considerations p145: For authors. For implementers. DOM interface<sup>p145</sup>: (IDL [Exposed=Window] interface HTMLDListElement : HTMLElement { [HTMLConstructor] constructor();

// also has obsolete members

};

The  $dl^{p241}$  element represents<sup>p139</sup> an association list consisting of zero or more name-value groups (a description list). A name-value group consists of one or more names ( $dt^{p244}$  elements, possibly as children of a  $dix^{p253}$  element child) followed by one or more values ( $dd^{p245}$  elements, possibly as children of a  $dix^{p253}$  element child), ignoring any nodes other than  $dt^{p244}$  and  $dd^{p245}$  element children, and  $dt^{p244}$  and  $dd^{p245}$  elements that are children of  $dix^{p253}$  element children. Within a single  $dl^{p241}$  element, there should not be more than one  $dt^{p244}$  element for each name.

Name-value groups may be terms and definitions, metadata topics and values, questions and answers, or any other groups of namevalue data.

The values within a group are alternatives; multiple paragraphs forming part of the same value must all be given within the same  $dd^{p245}$  element.

The order of the list of groups, and of the names and values within each group, may be significant.

In order to annotate groups with microdata<sup>p782</sup> attributes, or other global attributes<sup>p152</sup> that apply to whole groups, or just for styling purposes, each group in a  $dl^{p241}$  element can be wrapped in a  $div^{p253}$  element. This does not change the semantics of the  $dl^{p241}$  element.

The name-value groups of a  $dl^{p241}$  element *dl* are determined using the following algorithm. A name-value group has a name (a list of  $dd^{p242}$  elements, initially empty) and a value (a list of  $dd^{p245}$  elements, initially empty).

- 1. Let groups be an empty list of name-value groups.
- 2. Let *current* be a new name-value group.
- 3. Let *seenDd* be false.
- 4. Let *child* be *dl*'s <u>first child</u>.
- 5. Let grandchild be null.
- 6. While *child* is not null:
  - 1. If *child* is a  $div^{p253}$  element, then:

- 1. Let grandchild be child's first child.
- 2. While grandchild is not null:
  - 1. Process dt or dd<sup>p242</sup> for grandchild.
  - 2. Set grandchild to grandchild's next sibling.
- 2. Otherwise, process dt or dd<sup>p242</sup> for child.
- 3. Set *child* to *child*'s <u>next sibling</u>.
- 7. If *current* is not empty, then append *current* to *groups*.
- 8. Return groups.

To **process dt or dd** for a node *node* means to follow these steps:

- 1. Let groups, current, and seenDd be the same variables as those of the same name in the algorithm that invoked these steps.
- 2. If *node* is a  $dt^{p244}$  element, then:
  - 1. If seenDd is true, then append current to groups, set current to a new name-value group, and set seenDd to false.
  - 2. Append node to current's name.
- 3. Otherwise, if *node* is a  $dd^{p245}$  element, then append *node* to *current*'s value and set *seenDd* to true.

### Note

When a name-value group has an empty list as name or value, it is often due to accidentally using  $dd^{p245}$  elements in the place of  $dt^{p244}$  elements and vice versa. Conformance checkers can spot such mistakes and might be able to advise authors how to correctly use the markup.

#### Example

In the following example, one entry ("Authors") is linked to two values ("John" and "Luke").

```
<dl>
<dt> Authors
<dd> John
<dd> Luke
<dt> Editor
<dd> Frank
</dl>
```

### Example

In the following example, one definition is linked to two terms.

```
<dl>
<dt lang="en-US"> <dfn>color</dfn> </dt>
<dt lang="en-GB"> <dfn>colour</dfn> </dt>
<dd> A sensation which (in humans) derives from the ability of
the fine structure of the eye to distinguish three differently
filtered analyses of a view. </dd>
</dl>
```

#### Example

The following example illustrates the use of the  $dl^{p241}$  element to mark up metadata of sorts. At the end of the example, one group has two metadata labels ("Authors" and "Editors") and two values ("Robert Rothman" and "Daniel Jackson"). This example also uses the  $dlv^{p253}$  element around the groups of  $dt^{p244}$  and  $dd^{p245}$  element, to aid with styling.

<dl> <div>

```
<dt> Last modified time </dt>
<dt> 2004-12-23T23:33Z </dd>
</div>
<div>
<div>
<dt> Recommended update interval </dt>
<dd> 60s </dd>
</dt>
</d>
```

#### Example

The following example shows the  $dl^{p241}$  element used to give a set of instructions. The order of the instructions here is important (in the other examples, the order of the blocks was not important).

```
Determine the victory points as follows (use the
first matching case):
<dl>
<dt> If you have exactly five gold coins </dt>
<dd> You get five victory points </dd>
<dt> If you have one or more gold coins, and you have one or more silver coins </dt>
<dd> You get two victory points </dd>
<dt> If you have one or more silver coins </dt>
<dd> You get one victory point </dd>
<dt> Otherwise </dt>
<dd> You get no victory points </dd>
</dl>
```

### Example

The following snippet shows a <u>dl<sup>p241</sup></u> element being used as a glossary. Note the use of <u>dfn<sup>p265</sup></u> to indicate the word being defined.

#### Example

This example uses microdata<sup>p782</sup> attributes in a <u>dl<sup>p241</sup></u> element, together with the <u>div<sup>p253</sup></u> element, to annotate the ice cream desserts at a French restaurant.

Without the  $\underline{div}^{p253}$  element the markup would need to use the  $\underline{itemref}^{p788}$  attribute to link the data in the  $\underline{dd}^{p245}$  elements with the item, as follows.

```
<dl>
<dt itemscope itemtype="http://schema.org/Product" itemref="1-offer 1-description">
 <span itemprop="name">Café ou Chocolat Liégeois</span>
<dd id="1-offer" itemprop="offers" itemscope itemtype="http://schema.org/Offer">
 <span itemprop="price">3.50</span>
 <data itemprop="priceCurrency" value="EUR">€</data>
<dd id="1-description" itemprop="description">
 2 boules Café ou Chocolat, 1 boule Vanille, sauce café ou chocolat, chantilly
<dt itemscope itemtype="http://schema.org/Product" itemref="2-offer 2-description">
 <span itemprop="name">Américaine</span>
<dd id="2-offer" itemprop="offers" itemscope itemtype="http://schema.org/Offer">
 <span itemprop="price">3.50</span>
 <data itemprop="priceCurrency" value="EUR">€</data>
<dd id="2-description" itemprop="description">
 1 boule Crème brûlée, 1 boule Vanille, 1 boule Caramel, chantilly
</dl>
```

### Note

The <u>dl<sup>p241</sup></u> element is inappropriate for marking up dialogue. See some <u>examples of how to mark up dialogue</u><sup>p771</sup>.

### 4.4.10 The dt element § P24

MDN

### None.

Categories<sup>p144</sup>:

#### Contexts in which this element can be used<sup>p144</sup>:

Before  $dd^{p245}$  or  $dt^{p244}$  elements inside  $dl^{p241}$  elements. Before  $dd^{p245}$  or  $dt^{p244}$  elements inside  $div^{p253}$  elements that are children of a  $dl^{p241}$  element.

# Content model<sup>p144</sup>:

<u>Flow content<sup>p147</sup></u>, but with no <u>header<sup>p215</sup></u>, <u>footer<sup>p217</sup></u>, <u>sectioning content<sup>p147</sup></u>, or <u>heading content<sup>p147</sup></u> descendants.

### Tag omission in text/html<sup>p144</sup>:

A  $dt^{p244}$  element's end tag<sup>p1243</sup> can be omitted if the  $dt^{p244}$  element is immediately followed by another  $dt^{p244}$  element or a  $dd^{p245}$  element.

# Content attributes<sup>p144</sup>:

Global attributes<sup>p152</sup>

### Accessibility considerations<sup>p145</sup>:

For authors.

#### DOM interface<sup>p145</sup>:

Uses <u>HTMLElement<sup>p140</sup></u>.

The dt<sup>p244</sup> element represents<sup>p139</sup> the term, or name, part of a term-description group in a description list (dl<sup>p241</sup> element).

# Note

The  $dt^{p244}$  element itself, when used in a  $dl^{p241}$  element, does not indicate that its contents are a term being defined, but this can be indicated using the  $dfn^{p265}$  element.

#### Example

This example shows a list of frequently asked questions (a FAQ) marked up using the  $dt^{p244}$  element for questions and the  $dd^{p245}$  element for answers.

```
<article>
<h1>FAQ</h1>
<dl>
<dt>What do we want?</dt>
<dd>Our data.</dd>
<dt>When do we want it?</dt>
<dd>Now.</dd>
<dt>Where is it?</dt>
<dd>Where is it?</dt>
<dd>Where is it?</dt>
</dd>
</dl>
```

4.4.11 The dd element §p24

# Categories<sup>p144</sup>:

None.

#### Contexts in which this element can be used<sup>p144</sup>:

After  $dt^{p244}$  or  $dd^{p245}$  elements inside  $dl^{p241}$  elements.

After  $dt^{p244}$  or  $dd^{p245}$  elements inside  $div^{p253}$  elements that are children of a  $dl^{p241}$  element.

#### Content model<sup>p144</sup>:

Flow content<sup>p147</sup>.

### Tag omission in text/html<sup>p144</sup>:

A  $dd^{p245}$  element's end tag<sup>p1243</sup> can be omitted if the  $dd^{p245}$  element is immediately followed by another  $dd^{p245}$  element or a  $dt^{p244}$  element, or if there is no more content in the parent element.

#### Content attributes<sup>p144</sup>:

Global attributes<sup>p152</sup>

#### Accessibility considerations<sup>p145</sup>:

For authors. For implementers.

#### **DOM interface**<sup>p145</sup>:

Uses <u>HTMLElement<sup>p140</sup></u>.

The  $dd^{p^{245}}$  element <u>represents p^{139}</u> the description, definition, or value, part of a term-description group in a description list ( $dl^{p^{241}}$  element).

#### Example

A  $dl^{p^{241}}$  can be used to define a vocabulary list, like in a dictionary. In the following example, each entry, given by a  $dt^{p^{244}}$  with a  $dfn^{p^{265}}$ , has several  $dd^{p^{245}}$ s, showing the various parts of the definition.

MDN

```
<dl>
<dl>
<dl>
<dt><dt><dfn>happiness</dfn></dt>
</dd>
</dt>
</dd>
```

# 4.4.12 The figure element §p24

### Categories<sup>p144</sup>:

Flow content<sup>p147</sup>. Palpable content<sup>p148</sup>.

### Contexts in which this element can be used<sup>p144</sup>:

Where <u>flow content<sup>p147</sup></u> is expected.

#### Content model<sup>p144</sup>:

Either: one <u>figcaption<sup>p249</sup></u> element followed by <u>flow content<sup>p147</sup></u>. Or: <u>flow content<sup>p147</sup></u> followed by one <u>figcaption<sup>p249</sup></u> element. Or: <u>flow content<sup>p147</sup></u>.

# Tag omission in text/html<sup>p144</sup>:

Neither tag is omissible.

#### Content attributes<sup>p144</sup>:

Global attributes<sup>p152</sup>

#### Accessibility considerations<sup>p145</sup>:

For authors. For implementers.

### DOM interface<sup>p145</sup>:

Uses <u>HTMLElement<sup>p140</sup></u>.

The <u>figure<sup>p246</sup></u> element <u>represents<sup>p139</sup></u> some flow <u>content<sup>p147</sup></u>, optionally with a caption, that is self-contained (like a complete sentence) and is typically <u>referenced<sup>p139</sup></u> as a single unit from the main flow of the document.

#### Note

"Self-contained" in this context does not necessarily mean independent. For example, each sentence in a paragraph is selfcontained; an image that is part of a sentence would be inappropriate for <u>figure<sup>p246</sup></u>, but an entire sentence made of images would be fitting.

The element can thus be used to annotate illustrations, diagrams, photos, code listings, etc.

#### Note

When a **figure**<sup>p246</sup> is referred to from the main content of the document by identifying it by its caption (e.g., by figure number), it enables such content to be easily moved away from that primary content, e.g., to the side of the page, to dedicated pages, or to an appendix, without affecting the flow of the document.

If a <u>figure<sup>p246</sup></u> element is <u>referenced<sup>p139</sup></u> by its relative position, e.g., "in the photograph above" or "as the next figure shows", then moving the figure would disrupt the page's meaning. Authors are encouraged to consider using labels to refer to figures, rather than using such relative references, so that the page can easily be restyled without affecting the page's meaning.

✓ MDN

The first <u>figcaption<sup>p249</sup></u> element child of the element, if any, represents the caption of the <u>figure<sup>p246</sup></u> element's contents. If there is no child <u>figcaption<sup>p249</sup></u> element, then there is no caption.

A <u>figure<sup>p246</sup></u> element's contents are part of the surrounding flow. If the purpose of the page is to display the figure, for example a photograph on an image sharing site, the <u>figure<sup>p246</sup></u> and <u>figcaption<sup>p249</sup></u> elements can be used to explicitly provide a caption for that figure. For content that is only tangentially related, or that serves a separate purpose than the surrounding flow, the <u>aside<sup>p211</sup></u> element should be used (and can itself wrap a <u>figure<sup>p246</sup></u>). For example, a pull quote that repeats content from an <u>article<sup>p203</sup></u> would be more appropriate in an <u>aside<sup>p211</sup></u> than in a <u>figure<sup>p246</sup></u>, because it isn't part of the content, it's a repetition of the content for the purposes of enticing readers or highlighting key topics.

#### Example

This example shows the <u>figure <sup>p246</sup></u> element to mark up a code listing.

```
In <a href="#l4">listing 4</a> we see the primary core interface
API declaration.
<figure id="l4">
<figcaption>Listing 4. The primary core interface API declaration.</figcaption>
<code>interface PrimaryCore {
    boolean verifyDataLine();
    undefined sendData(sequence&lt;byte> data);
    undefined initSelfDestruct();
}</code>
</figure>
The API is designed to use UTF-8.
```

#### Example

Here we see a figure<sup>p246</sup> element to mark up a photo that is the main content of the page (as in a gallery).

```
<!DOCTYPE HTML>
<html lang="en">
<title>Bubbles at work - My Gallery"</title>
<figure>
<img src="bubbles-work.jpeg"
    alt="Bubbles, sitting in his office chair, works on his
        latest project intently.">
<figcaption>Bubbles at work</figcaption>
<//figure>
</nav><a href="19414.html">Prev</a> - <a href="19416.html">Next</a></nav>
```

### Example

In this example, we see an image that is *not* a figure, as well as an image and a video that are. The first image is literally part of the example's second sentence, so it's not a self-contained unit, and thus <u>figure<sup>p246</sup></u> would be inappropriate.

```
<h2>Malinko's comics</h2>
This case centered on some sort of "intellectual property"
infringement related to a comic (see Exhibit A). The suit started
after a trailer ending with these words:
<blockquote>
<img src="promblem-packed-action.png" alt="ROUGH COPY! Promblem-Packed Action!">
</blockquote>
</blockquote>
...was aired. A lawyer, armed with a Bigger Notebook, launched a
preemptive strike using snowballs. A complete copy of the trailer is
included with Exhibit B.
```

<img src="ex-a.png" alt="Two squiggles on a dirty piece of paper.">

```
247
```

```
<figcaption>Exhibit A. The alleged <cite>rough copy</cite> comic.</figcaption>
</figure>
<figure>
<video src="ex-b.mov"></video>
<figcaption>Exhibit B. The <cite>Rough Copy</cite> trailer.</figcaption>
</figure>
The case was resolved out of court.
```

### Example

Here, a part of a poem is marked up using <u>figure<sup>p246</sup></u>.

```
<figure>
'Twas brillig, and the slithy toves<br>
Did gyre and gimble in the wabe;<br>
All mimsy were the borogoves,<br>
And the mome raths outgrabe.
<figcaption><cite>Jabberwocky</cite> (first verse). Lewis Carroll, 1832-98</figcaption>
</figure>
```

#### Example

In this example, which could be part of a much larger work discussing a castle, nested <u>figure<sup>p246</sup></u> elements are used to provide both a group caption and individual captions for each figure in the group:

#### <figure>

```
<figcaption>The castle through the ages: 1423, 1858, and 1999 respectively.</figcaption>
<figure>
<figcaption>Etching. Anonymous, ca. 1423.</figcaption>
<img src="castle1423.jpeg" alt="The castle has one tower, and a tall wall around it.">
</figure>
</figure>
<figcaption>Oil-based paint on canvas. Maria Towle, 1858.</figcaption>
<img src="castle1858.jpeg" alt="The castle now has two towers and two walls.">
</figure>
</figcaption>Film photograph. Peter Jankle, 1999.</figcaption>
<img src="castle1999.jpeg" alt="The castle lies in ruins, the original tower all that remains in
one piece.">
</figure>
</f
```

#### Example

The previous example could also be more succinctly written as follows (using <u>title<sup>p155</sup></u> attributes in place of the nested <u>figure<sup>p246</sup>/figcaption<sup>p249</sup></u> pairs):

```
<figure>
<img src="castle1423.jpeg" title="Etching. Anonymous, ca. 1423."
    alt="The castle has one tower, and a tall wall around it.">
    <img src="castle1858.jpeg" title="Oil-based paint on canvas. Maria Towle, 1858."
    alt="The castle now has two towers and two walls.">
    <img src="castle1999.jpeg" title="Film photograph. Peter Jankle, 1999."
        alt="The castle lies in ruins, the original tower all that remains in one piece.">
    </figcaption>The castle through the ages: 1423, 1858, and 1999 respectively.</figcaption>
<//figure>
```

### Example

The figure is sometimes referenced<sup>p139</sup> only implicitly from the content:

```
<article>
<hl>Fiscal negotiations stumble in Congress as deadline nears</hl>
<figure>
<img src="obama-reid.jpeg" alt="Obama and Reid sit together smiling in the Oval Office.">
<figcaption>Barack Obama and Harry Reid. White House press photograph.</figcaption>
</figure>
Negotiations in Congress to end the fiscal impasse sputtered on Tuesday, leaving both chambers
grasping for a way to reopen the government and raise the country's borrowing authority with a
Thursday deadline drawing near.
...
</article>
```

### 4.4.13 The figcaption element § p24

# Categories<sup>p144</sup>:

None.

# Contexts in which this element can be used<sup>p144</sup>:

As the first or last child of a **figure**<sup>p246</sup> element.

### Content model<sup>p144</sup>:

Flow content<sup>p147</sup>.

#### Tag omission in text/html<sup>p144</sup>:

Neither tag is omissible.

### Content attributes<sup>p144</sup>:

Global attributes<sup>p152</sup>

### Accessibility considerations<sup>p145</sup>:

For authors. For implementers.

### DOM interface<sup>p145</sup>:

Uses <u>HTMLElement<sup>p140</sup></u>.

The <u>figcaption  $p^{249}$ </u> element <u>represents  $p^{139}$ </u> a caption or legend for the rest of the contents of the <u>figcaption  $p^{249}$ </u> element's parent <u>figure  $p^{246}$ </u> element, if any.

### Example

The element can contain additional information about the source:

```
<figcaption>
A duck.
small>Photograph courtesy of ½ News.</small>
</figcaption>
<figcaption>
Average rent for 3-room apartments, excluding non-profit apartments
Zürich's Statistics Office - <time datetime=2017-11-14>14 November 2017</time>
</figcaption>
```

### Categories<sup>p144</sup>:

Flow content<sup>p147</sup>. Palpable content<sup>p148</sup>.

### Contexts in which this element can be used<sup>p144</sup>:

Where <u>flow content<sup>p147</sup></u> is expected, but only if it is a <u>hierarchically correct main element<sup>p250</sup></u>.

### Content model<sup>p144</sup>:

Flow content<sup>p147</sup>.

### Tag omission in text/html<sup>p144</sup>:

Neither tag is omissible.

# Content attributes<sup>p144</sup>:

Global attributes<sup>p152</sup>

# Accessibility considerations p145:

For authors. For implementers.

#### DOM interface<sup>p145</sup>:

Uses <u>HTMLElement <sup>p140</sup></u>.

The main<sup>p250</sup> element represents<sup>p139</sup> the dominant contents of the document.

A document must not have more than one main<sup>p250</sup> element that does not have the hidden<sup>p818</sup> attribute specified.

A **hierarchically correct main element** is one whose ancestor elements are limited to  $html^{p169}$ ,  $body^{p202}$ ,  $div^{p253}$ ,  $form^{p510}$  without an accessible name, and autonomous custom elements<sup>p754</sup>. Each main<sup>p250</sup> element must be a hierarchically correct main element<sup>p250</sup>.

#### Example

In this example, the author has used a presentation where each component of the page is rendered in a box. To wrap the main content of the page (as opposed to the header, the footer, the navigation bar, and a sidebar), the  $main^{250}$  element is used.

```
<!DOCTYPE html>
<html lang="en">
<title>RPG System 17</title>
<style>
header, nav, aside, main, footer {
  margin: 0.5em; border: thin solid; padding: 0.5em;
  background: #EFF; color: black; box-shadow: 0 0 0.25em #033;
 }
h1, h2, p { margin: 0; }
nav, main { float: left; }
aside { float: right; }
footer { clear: both; }
</style>
<header>
<h1>System Eighteen</h1>
</header>
<nav>
<a href="../16/">← System 17</a>
<a href="../18/">RPXIX →</a>
</nav>
<aside>
This system has no HP mechanic, so there's no healing.
</aside>
<main>
<h2>Character creation</h2>
Attributes (magic, strength, agility) are purchased at the cost of one point per level.
 <h2>Rolls</h2>
```

```
Each encounter, roll the dice for all your skills. If you roll more than the opponent, you
win.
</main>
<footer>
Copyright © 2013
</footer>
</html>
```

In the following example, multiple main<sup>p250</sup> elements are used and script is used to make navigation work without a server roundtrip and to set the hidden<sup>p818</sup> attribute on those that are not current:

```
<!doctype html>
<html lang=en-CA>
<meta charset=utf-8>
<title> ... </title>
k rel=stylesheet href=spa.css>
<script src=spa.js async></script>
<nav>
<a href=/>Home</a>
<a href=/about>About</a>
<a href=/contact>Contact</a>
</nav>
<main>
<h1>Home</h1>
....
</main>
<main hidden>
<h1>About</h1>
....
</main>
<main hidden>
<h1>Contact</h1>
....
</main>
<footer>Made with • by <a href=https://example.com/>Example @</a>.</footer>
```

### 4.4.15 The search element §<sup>p25</sup>

### Categories<sup>p144</sup>:

Flow content<sup>p147</sup>. Palpable content<sup>p148</sup>.

## Contexts in which this element can be used<sup>p144</sup>:

Where <u>flow content  $p^{147}$ </u> is expected.

### Content model<sup>p144</sup>:

Flow content<sup>p147</sup>.

### Tag omission in text/html<sup>p144</sup>:

Neither tag is omissible.

#### Content attributes<sup>p144</sup>:

Global attributes<sup>p152</sup>

### Accessibility considerations<sup>p145</sup>:

For authors. For implementers.

### DOM interface<sup>p145</sup>:

Uses HTMLElement<sup>p140</sup>.

The <u>search<sup>p251</sup></u> element <u>represents<sup>p139</sup></u> a part of a document or application that contains a set of form controls or other content related to performing a search or filtering operation. This could be a search of the web site or application; a way of searching or filtering search results on the current web page; or a global or Internet-wide search function.

#### Note

It's not appropriate to use the <u>search<sup>p251</sup></u> element just for presenting search results, though suggestions and links as part of "quick search" results can be included as part of a search feature. Rather, a returned web page of search results would instead be expected to be presented as part of the main content of that web page.

#### Example

In the following example, the author is including a search form within the header<sup>p215</sup> of the web page:

```
<header>
<hl><a href="/">My fancy blog</a></hl>
</search>
<form action="search.php">
<label for="query">Find an article</label>
<input id="query" name="q" type="search">
<button type="submit">Go!</button>
</form>
</search>
</header>
```

# Example

In this example, the author has implemented their web application's search functionality entirely with JavaScript. There is no use of the <u>form<sup>p510</sup></u> element to perform server-side submission, but the containing <u>search<sup>p251</sup></u> element semantically identifies the purpose of the descendant content as representing search capabilities.

```
<search>
 <label>
   Find and filter your query
   <input type="search" id="query">
 </label>
 <label>
   <input type="checkbox" id="exact-only">
   Exact matches only
 </label>
 <section>
   <h3>Results found:</h3>
   <1i>
       <a href="services/consulting">Consulting services</a>
       <q>
         Find out how can we help you improve your business with our integrated consultants, Bob
and Bob.
       . . .
   <! - -
     when a query returns or filters out all results
     render the no results message here
   - ->
   <output id="no-results"></output>
```

```
</section>
</search>
```

# Example

In the following example, the page has two search features. The first is located in the web page's <u>header<sup>p215</sup></u> and serves as a global mechanism to search the web site's content. Its purpose is indicated by its specified <u>title<sup>p171</sup></u> attribute. The second is included as part of the main content of the page, as it represents a mechanism to search and filter the content of the current page. It contains a heading to indicate its purpose.

```
<body>
 <header>
   . . .
   <search title="Website">
      . . .
   </search>
 </header>
 <main>
   <h1>Hotels near your location</h1>
    <search>
       <h2>Filter results</h2>
      . . .
    </search>
    <article>
     <!-- search result content -->
   </article>
 </main>
</body>
```

# 4.4.16 The div element $S^{p25}$

# Categories<sup>p144</sup>:

Flow content<sup>p147</sup>. Palpable content<sup>p148</sup>.

# Contexts in which this element can be used<sup>p144</sup>:

Where flow content<sup>p147</sup> is expected. As a child of a dl<sup>p241</sup> element.

# Content model<sup>p144</sup>:

If the element is a child of a  $dl^{p241}$  element: one or more  $dt^{p244}$  elements followed by one or more  $dd^{p245}$  elements, optionally intermixed with <u>script-supporting elements</u><sup>p149</sup>.

If the element is not a child of a  $dl^{p241}$  element: flow content p147.

#### Tag omission in text/html<sup>p144</sup>:

Neither tag is omissible.

# Content attributes p144:

Global attributes<sup>p152</sup>

# Accessibility considerations<sup>p145</sup>:

For authors. For implementers.

# DOM interface<sup>p145</sup>:

(IDL

[Exposed=Window] interface HTMLDivElement : HTMLElement { [HTMLConstructor] constructor(); The  $\underline{div}^{p253}$  element has no special meaning at all. It  $\underline{represents}^{p139}$  its children. It can be used with the  $\underline{class}^{p152}$ ,  $\underline{lang}^{p155}$ , and  $\underline{title}^{p155}$  attributes to mark up semantics common to a group of consecutive elements. It can also be used in a  $\underline{dl}^{p241}$  element, wrapping groups of  $\underline{dt}^{p244}$  and  $\underline{dd}^{p245}$  elements.

#### Note

};

Authors are strongly encouraged to view the  $\underline{div}^{p253}$  element as an element of last resort, for when no other element is suitable. Use of more appropriate elements instead of the  $\underline{div}^{p253}$  element leads to better accessibility for readers and easier maintainability for authors.

#### Example

For example, a blog post would be marked up using  $\frac{\text{article}^{p203}}{\text{nav}^{p208}}$ , a chapter using  $\frac{\text{section}^{p206}}{\text{section}}$ , a page's navigation aids using  $\frac{\text{nav}^{p208}}{\text{nav}^{p208}}$ , and a group of form controls using  $\frac{\text{fieldset}^{p509}}{\text{section}^{p509}}$ .

On the other hand,  $\underline{\text{div}}^{p253}$  elements can be useful for stylistic purposes or to wrap multiple paragraphs within a section that are all to be annotated in a similar way. In the following example, we see  $\underline{\text{div}}^{p253}$  elements used as a way to set the language of two paragraphs at once, instead of setting the language on the two paragraph elements separately:

```
<article lang="en-US">
<h1>My use of language and my cats</h1>
My cat's behavior hasn't changed much since her absence, except
that she plays her new physique to the neighbors regularly, in an
attempt to get pets.
<div lang="en-GB">
 My other cat, coloured black and white, is a sweetie. He followed
 us to the pool today, walking down the pavement with us. Yesterday
 he apparently visited our neighbours. I wonder if he recognises that
 their flat is a mirror image of ours.
 Hm, I just noticed that in the last paragraph I used British
 English. But I'm supposed to write in American English. So I
 shouldn't say "pavement" or "flat" or "colour"...
</div>
I should say "sidewalk" and "apartment" and "color"!
</article>
```

# 4.5 Text-level semantics §P25

4.5.1 The a element § <sup>p25</sup>	
Categories <sup>p144</sup> :	
Flow content <sup>p147</sup> .	
Phrasing content <sup>p148</sup> .	
If the element has an href <sup>p299</sup> attribute: Interactive content <sup>p148</sup> .	
Palpable content <sup>p148</sup> .	
Contexts in which this element can be used <sup>p144</sup> :	
Where <u>phrasing content<sup>p148</sup></u> is expected.	
Content model <sup>p144</sup> :	
Transparent <sup>p149</sup> , but there must be no interactive content <sup>p148</sup> descendant, a <sup>p254</sup> element descendant, or descendant with the	3
tabindex <sup>p832</sup> attribute specified.	
Tag omission in text/html <sup>p144</sup> :	
Neither tag is omissible.	

#### Content attributes<sup>p144</sup>:

Global attributes<sup>p152</sup> href<sup>p299</sup> — Address of the hyperlink<sup>p299</sup> target<sup>p299</sup> — Navigable<sup>p978</sup> for hyperlink<sup>p299</sup> navigation<sup>p1003</sup> download<sup>p299</sup> — Whether to download the resource instead of navigating to it, and its filename if so ping<sup>p300</sup> — URLs to ping rel<sup>p300</sup> — Relationship between the location in the document containing the hyperlink<sup>p299</sup> and the destination resource hreflang<sup>p300</sup> — Language of the linked resource type<sup>p300</sup> — Hint for the type of the referenced resource referrerpolicy<sup>p300</sup> — Referrer policy for fetches initiated by the element

# Accessibility considerations p145:

If the element has an <u>href<sup>p299</sup></u> attribute: <u>for authors</u>; <u>for implementers</u>. Otherwise: <u>for authors</u>; <u>for implementers</u>.

# DOM interface<sup>p145</sup>:

```
[Exposed=Window]
    interface HTMLAnchorElement : HTMLElement {
       [HTMLConstructor] constructor();
       [CEReactions] attribute DOMString target;
       [CEReactions] attribute DOMString download;
       [CEReactions] attribute USVString ping;
       [CEReactions] attribute DOMString rel;
       [SameObject, PutForwards=value] readonly attribute DOMTokenList relList;
       [CEReactions] attribute DOMString hreflang;
       [CEReactions] attribute DOMString type;
       [CEReactions] attribute DOMString text;
       [CEReactions] attribute DOMString referrerPolicy;
      // also has obsolete members
    };
    HTMLAnchorElement includes HTMLHyperlinkElementUtils;
```

If the  $a^{p254}$  element has an href<sup>p299</sup> attribute, then it represents<sup>p139</sup> a hyperlink<sup>p299</sup> (a hypertext anchor) labeled by its contents.

If the  $a^{p254}$  element has no href<sup>p299</sup> attribute, then the element represents<sup>p139</sup> a placeholder for where a link might otherwise have been placed, if it had been relevant, consisting of just the element's contents.

The target <sup>p299</sup>, download <sup>p299</sup>, ping <sup>p300</sup>, rel<sup>p300</sup>, hreflang <sup>p300</sup>, type <sup>p300</sup>, and referrerpolicy <sup>p300</sup> attributes must be omitted if the href <sup>p299</sup> attribute is not present.

If the <u>itemprop<sup>p789</sup></u> attribute is specified on an  $a^{p254}$  element, then the <u>href<sup>p299</sup></u> attribute must also be specified.

#### Example

If a site uses a consistent navigation toolbar on every page, then the link that would normally link to the page itself could be marked up using an  $a^{p254}$  element:

```
<nav>
<a href="/">Home</a> 
<a href="/news">News</a> 
<a>Examples</a> 
<a href="/legal">Legal</a> 
</nav>
```

The href<sup>p299</sup>, target<sup>p299</sup>, download<sup>p299</sup>, ping<sup>p300</sup>, and referrerpolicy<sup>p300</sup> attributes affect what happens when users follow

<u>hyperlinks  $p^{306}$ </u> or <u>download hyperlinks  $p^{307}$ </u> created using the <u>a  $p^{254}$ </u> element. The <u>rel  $p^{300}$ </u>, <u>hreflang  $p^{300}$ </u>, and <u>type  $p^{300}$ </u> attributes may be used to indicate to the user the likely nature of the target resource before the user follows the link.

For web developers (non-normative)

# a.<u>text<sup>p256</sup></u>

Same as <u>textContent</u>.

The IDL attributes download, ping, target, rel, hreflang, and type, must reflect<sup>p102</sup> the respective content attributes of the same name.

The IDL attribute **relList** must <u>reflect<sup>p102</sup></u> the <u>rel<sup>p300</sup></u> content attribute.

The IDL attribute **referrerPolicy** must <u>reflect<sup>p102</sup></u> the <u>referrerpolicy</u><sup>p300</sup> content attribute, <u>limited to only known values</u><sup>p103</sup>.

The text attribute's getter must return this element's descendant text content.

The text<sup>p256</sup> attribute's setter must string replace all with the given value within this element.

#### Example

The a<sup>p254</sup> element can be wrapped around entire paragraphs, lists, tables, and so forth, even entire sections, so long as there is no interactive content within (e.g., buttons or other links). This example shows how this can be used to make an entire advertising block into a link:

```
<aside class="advertising">
<h1>Advertising</h1>
<a href="https://ad.example.com/?adid=1929&amp;pubid=1422">
 <section>
  <h1>Mellblomatic 9000!</h1>
  Turn all your widgets into mellbloms!
  Only $9.99 plus shipping and handling.
 </section>
</a>
<a href="https://ad.example.com/?adid=375&amp;pubid=1422">
 <section>
  <h1>The Mellblom Browser</h1>
  Web browsing at the speed of light.
  No other browser goes faster!
 </section>
</a>
</aside>
```

#### Example

The following example shows how a bit of script can be used to effectively make an entire row in a job listing table a hyperlink:

```
Position
 Team
 Location
<tr>
 <a href="/jobs/manager">Manager</a>
 Remotees
 Remote
<a href="/jobs/director">Director</a>
 Remotees
 Remote
<a href="/jobs/astronaut">Astronaut</a>
 Architecture
```

```
Remote
<script>
document.querySelector("table").onclick = ({ target }) => {
if (target.parentElement.localName === "tr") {
const link = target.parentElement.querySelector("a");
if (link) {
link.click();
}
}
}
</script>
```

# 4.5.2 The em element §<sup>p25</sup>

# Categories<sup>p144</sup>:

Flow content<sup>p147</sup>. Phrasing content<sup>p148</sup>. Palpable content<sup>p148</sup>.

# Contexts in which this element can be used<sup>p144</sup>:

Where phrasing content  $p^{148}$  is expected.

# Content model<sup>p144</sup>:

Phrasing content<sup>p148</sup>.

# Tag omission in text/html<sup>p144</sup>:

Neither tag is omissible.

# Content attributes p144:

Global attributes<sup>p152</sup>

# Accessibility considerations<sup>p145</sup>:

For authors. For implementers.

# DOM interface<sup>p145</sup>:

Uses HTMLElement<sup>p140</sup>.

The <u>em<sup>p257</sup></u> element <u>represents<sup>p139</sup></u> stress emphasis of its contents.

The level of stress that a particular piece of content has is given by its number of ancestor em<sup>p257</sup> elements.

The placement of stress emphasis changes the meaning of the sentence. The element thus forms an integral part of the content. The precise way in which stress is used in this way depends on the language.

# Example

These examples show how changing the stress emphasis changes the meaning. First, a general statement of fact, with no stress:

Cats are cute animals.

By emphasizing the first word, the statement implies that the kind of animal under discussion is in question (maybe someone is asserting that dogs are cute):

<em>Cats</em> are cute animals.

Moving the stress to the verb, one highlights that the truth of the entire sentence is in question (maybe someone is saying cats are not cute):

MDN

Cats <em>are</em> cute animals.

By moving it to the adjective, the exact nature of the cats is reasserted (maybe someone suggested cats were mean animals):

Cats are <em>cute</em> animals.

Similarly, if someone asserted that cats were vegetables, someone correcting this might emphasize the last word:

Cats are cute <em>animals</em>.

By emphasizing the entire sentence, it becomes clear that the speaker is fighting hard to get the point across. This kind of stress emphasis also typically affects the punctuation, hence the exclamation mark here.

<em>Cats are cute animals!</em>

Anger mixed with emphasizing the cuteness could lead to markup such as:

<em>Cats are <em>cute</em> animals!</em>

#### Note

The  $em^{p257}$  element isn't a generic "italics" element. Sometimes, text is intended to stand out from the rest of the paragraph, as if it was in a different mood or voice. For this, the  $i^{p288}$  element is more appropriate.

The em<sup>p257</sup> element also isn't intended to convey importance; for that purpose, the strong<sup>p258</sup> element is more appropriate.

# 4.5.3 The strong element § p25

#### Categories<sup>p144</sup>:

Elow content<sup>p147</sup>. Phrasing content<sup>p148</sup>. Palpable content<sup>p148</sup>.

#### Contexts in which this element can be used<sup>p144</sup>:

Where phrasing content<sup>p148</sup> is expected.

# Content model<sup>p144</sup>:

Phrasing content<sup>p148</sup>.

# Tag omission in text/html<sup>p144</sup>:

Neither tag is omissible.

# Content attributes<sup>p144</sup>:

Global attributes<sup>p152</sup>

# Accessibility considerations<sup>p145</sup>:

For authors. For implementers.

#### DOM interface<sup>p145</sup>:

Uses HTMLElement<sup>p140</sup>.

The strong<sup>p258</sup> element represents<sup>p139</sup> strong importance, seriousness, or urgency for its contents.

**Importance**: the strong<sup>p258</sup> element can be used in a heading, caption, or paragraph to distinguish the part that really matters from other parts that might be more detailed, more jovial, or merely boilerplate. (This is distinct from marking up subheadings, for which the hgroup<sup>p215</sup> element is appropriate.)

#### Example

For example, the first word of the previous paragraph is marked up with <u>strong<sup>p258</sup></u> to distinguish it from the more detailed text in the rest of the paragraph.

Seriousness: the strong<sup>p258</sup> element can be used to mark up a warning or caution notice.

Urgency: the strong<sup>p258</sup> element can be used to denote contents that the user needs to see sooner than other parts of the document.

The relative level of importance of a piece of content is given by its number of ancestor <u>strong<sup>p258</sup></u> elements; each <u>strong<sup>p258</sup></u> element increases the importance of its contents.

Changing the importance of a piece of text with the strong<sup>258</sup> element does not change the meaning of the sentence.

#### Example

Here, the word "chapter" and the actual chapter number are mere boilerplate, and the actual name of the chapter is marked up with strong<sup>p258</sup>:

```
<h1>Chapter 1: <strong>The Praxis</strong></h1>
```

In the following example, the name of the diagram in the caption is marked up with <u>strong<sup>p258</sup></u>, to distinguish it from boilerplate text (before) and the description (after):

```
<figcaption>Figure 1. <strong>Ant colony dynamics</strong>. The ants in this colony are
affected by the heat source (upper left) and the food source (lower right).</figcaption>
```

In this example, the heading is really "Flowers, Bees, and Honey", but the author has added a light-hearted addition to the heading. The <u>strong <sup>p258</sup></u> element is thus used to mark up the first part to distinguish it from the latter part.

<hl><strong>Flowers, Bees, and Honey</strong> and other things I don't understand</hl>

#### Example

Here is an example of a warning notice in a game, with the various parts marked up according to how important they are:

```
<strong>Warning.</strong> This dungeon is dangerous.<strong>Avoid the ducks.</strong> Take any gold you find.<strong><strong>Do not take any of the diamonds</strong>, they are explosive and <strong>will destroy anything within ten meters.
```

#### Example

In this example, the strong<sup>228</sup> element is used to denote the part of the text that the user is intended to read first.

```
Welcome to Remy, the reminder system.
Your tasks for today:
Strong>Turn off the oven.</strong>
Put out the trash.
Do the laundry.
```

# 4.5.4 The small element $S^{p25}$

Categories<sup>p144</sup>: <u>Flow content<sup>p147</sup></u>. <u>Phrasing content<sup>p148</sup></u>.

# Palpable content<sup>p148</sup>.

#### Contexts in which this element can be used<sup>p144</sup>:

Where phrasing content<sup>p148</sup> is expected.

# Content model<sup>p144</sup>:

Phrasing content<sup>p148</sup>.

#### Tag omission in text/html<sup>p144</sup>:

Neither tag is omissible.

# Content attributes<sup>p144</sup>:

Global attributes<sup>p152</sup>

#### Accessibility considerations<sup>p145</sup>:

For authors. For implementers.

#### DOM interface<sup>p145</sup>:

Uses <u>HTMLElement <sup>p140</sup></u>.

The small<sup>p259</sup> element represents<sup>p139</sup> side comments such as small print.

# Note

Small print typically features disclaimers, caveats, legal restrictions, or copyrights. Small print is also sometimes used for attribution, or for satisfying licensing requirements.

#### Note

The small<sup>p259</sup> element does not "de-emphasize" or lower the importance of text emphasized by the  $em^{p257}$  element or marked as important with the strong<sup>p258</sup> element. To mark text as not emphasized or important, simply do not mark it up with the  $em^{p257}$  or strong<sup>p258</sup> elements respectively.

The small<sup>p259</sup> element should not be used for extended spans of text, such as multiple paragraphs, lists, or sections of text. It is only intended for short runs of text. The text of a page listing terms of use, for instance, would not be a suitable candidate for the small<sup>p259</sup> element: in such a case, the text is not a side comment, it is the main content of the page.

The small<sup>p259</sup> element must not be used for subheadings; for that purpose, use the hgroup<sup>p215</sup> element.

#### Example

In this example, the small<sup>p259</sup> element is used to indicate that value-added tax is not included in a price of a hotel room:

#### Example

```
<dl>
<dd>
<dd>
<dt>Single room
<dd>199 € <small>breakfast included, VAT not included</small>
<dt>Double room
<dd>239 € <small>breakfast included, VAT not included</small>
</dl>
</dl>
```

#### Example

In this second example, the small<sup>p259</sup> element is used for a side comment in an article.

```
Example Corp today announced record profits for the
second quarter <small>(Full Disclosure: Foo News is a subsidiary of
Example Corp)</small>, leading to speculation about a third quarter
merger with Demo Group.
```

This is distinct from a sidebar, which might be multiple paragraphs long and is removed from the main flow of text. In the following example, we see a sidebar from the same article. This sidebar also has small print, indicating the source of the information in the

sidebar.

```
<aside>
<hl>Example Corp</hl>
This company mostly creates small software and Web
sites.
The Example Corp company mission is "To provide entertainment
and news on a sample basis".
<small>Information obtained from <a
href="https://example.com/about.html">https://example.com/about.html">https://example.com/about.html">https://example.com/about.html">https://example.com/about.html">https://example.com/about.html">https://example.com/about.html">https://example.com/about.html">https://example.com/about.html">https://example.com/about.html">
```

#### Example

In this last example, the small<sup>p259</sup> element is marked as being *important* small print.

<strong><small>Continued use of this service will result in a kiss.</strong>

# 4.5.5 The s element $S^{p26}$

# Categories<sup>p144</sup>:

Elow content<sup>p147</sup>. Phrasing content<sup>p148</sup>. Palpable content<sup>p148</sup>.

#### Contexts in which this element can be used<sup>p144</sup>:

Where phrasing content<sup>p148</sup> is expected.

# Content model<sup>p144</sup>:

Phrasing content<sup>p148</sup>.

#### Tag omission in text/html<sup>p144</sup>:

Neither tag is omissible.

#### **Content attributes**<sup>p144</sup>:

Global attributes<sup>p152</sup>

#### Accessibility considerations<sup>p145</sup>:

For authors. For implementers.

# DOM interface<sup>p145</sup>:

Uses <u>HTMLElement<sup>p140</sup></u>.

The s<sup>p261</sup> element represents<sup>p139</sup> contents that are no longer accurate or no longer relevant.

# Note

The  $s^{p261}$  element is not appropriate when indicating document edits; to mark a span of text as having been removed from a document, use the del<sup>p335</sup> element.

#### Example

In this example a recommended retail price has been marked as no longer relevant as the product in question has a new sale price.

Buy our Iced Tea and Lemonade! <s>Recommended retail price: \$3.99 per bottle</s>

#### 4.5.6 The cite element § P26

#### Categories<sup>p144</sup>:

Flow content<sup>p147</sup>. Phrasing content<sup>p148</sup>. Palpable content<sup>p148</sup>.

#### Contexts in which this element can be used<sup>p144</sup>:

Where phrasing content<sup>p148</sup> is expected.

#### Content model<sup>p144</sup>:

Phrasing content<sup>p148</sup>.

# Tag omission in text/html<sup>p144</sup>:

Neither tag is omissible.

#### Content attributes<sup>p144</sup>:

Global attributes<sup>p152</sup>

#### Accessibility considerations<sup>p145</sup>:

For authors. For implementers.

# DOM interface<sup>p145</sup>:

Uses <u>HTMLElement <sup>p140</sup></u>.

The <u>cite<sup>p262</sup></u> element <u>represents<sup>p139</sup></u> the title of a work (e.g. a book, a paper, an essay, a poem, a score, a song, a script, a film, a TV show, a game, a sculpture, a painting, a theatre production, a play, an opera, a musical, an exhibition, a legal case report, a computer program, etc.). This can be a work that is being quoted or <u>referenced<sup>p139</sup></u> in detail (i.e., a citation), or it can just be a work that is mentioned in passing.

A person's name is not the title of a work — even if people call that person a piece of work — and the element must therefore not be used to mark up people's names. (In some cases, the  $b^{p289}$  element might be appropriate for names; e.g. in a gossip article where the names of famous people are keywords rendered with a different style to draw attention to them. In other cases, if an element is *really* needed, the span<sup>p295</sup> element can be used.)

#### Example

This next example shows a typical use of the <u>cite<sup>p262</sup></u> element:

```
My favorite book is <cite>The Reality Dysfunction</cite> by
Peter F. Hamilton. My favorite comic is <cite>Pearls Before
Swine</cite> by Stephan Pastis. My favorite track is <cite>Jive
Samba</cite> by the Cannonball Adderley Sextet.
```

#### Example

This is correct usage:

According to the Wikipedia article <cite>HTML</cite>, as it stood in mid-February 2008, leaving attribute values unquoted is unsafe. This is obviously an over-simplification.

The following, however, is incorrect usage, as the cite<sup>p262</sup> element here is containing far more than the title of the work:

<!-- do not copy this example, it is an example of bad usage! -->
According to <cite>the Wikipedia article on HTML</cite>, as it

MDN 🖌

stood in mid-February 2008, leaving attribute values unquoted is unsafe. This is obviously an over-simplification.

# Example

The <u>cite<sup>p262</sup></u> element is a key part of any citation in a bibliography, but it is only used to mark the title:

```
<cite>Universal Declaration of Human Rights</cite>, United Nations,
December 1948. Adopted by General Assembly resolution 217 A (III).
```

# Note

A citation is not a quote (for which the  $q^{p263}$  element is appropriate).

#### Example

This is incorrect usage, because <u>cite<sup>p262</sup></u> is not for quotes:

<cite>This is wrong!</cite>, said Ian.

This is also incorrect usage, because a person is not a work:

<q>This is still wrong!</q>, said <cite>Ian</cite>.

The correct usage does not use a <u>cite<sup>p262</sup></u> element:

<q>This is correct</q>, said Ian.

As mentioned above, the <u>b<sup>2289</sup></u> element might be relevant for marking names as being keywords in certain kinds of documents:

And then <b>Ian</b> said <q>this might be right, in a gossip column, maybe!</q>.

# 4.5.7 The q element $S^{p^{26}}$

# Categories<sup>p144</sup>:

Elow content<sup>p147</sup>. Phrasing content<sup>p148</sup>. Palpable content<sup>p148</sup>.

#### Contexts in which this element can be used<sup>p144</sup>:

Where phrasing content<sup>p148</sup> is expected.

#### Content model<sup>p144</sup>:

Phrasing content<sup>p148</sup>.

#### Tag omission in text/html<sup>p144</sup>:

Neither tag is omissible.

#### Content attributes<sup>p144</sup>:

 $\frac{Global attributes^{p152}}{cite^{p264}} - Link to the source of the quotation or more information about the edit$ 

#### Accessibility considerations<sup>p145</sup>:

For authors. For implementers.

# DOM interface<sup>p145</sup>:

Uses HTMLOuoteElement<sup>p232</sup>.

The  $q^{p263}$  element <u>represents p139</u> some <u>phrasing content p148</u> quoted from another source.

Quotation punctuation (such as quotation marks) that is quoting the contents of the element must not appear immediately before, after, or inside  $q^{\frac{p263}}$  elements; they will be inserted into the rendering by the user agent.

Content inside a q<sup>p263</sup> element must be quoted from another source, whose address, if it has one, may be cited in the **cite** attribute. The source may be fictional, as when quoting characters in a novel or screenplay.

If the cite<sup>p264</sup> attribute is present, it must be a valid URL potentially surrounded by spaces<sup>p95</sup>. To obtain the corresponding citation link, the value of the attribute must be parsed<sup>p96</sup> relative to the element's node document. User agents may allow users to follow such citation links, but they are primarily intended for private use (e.g., by server-side scripts collecting statistics about a site's use of quotations), not for readers.

The  $q^{p263}$  element must not be used in place of quotation marks that do not represent quotes; for example, it is inappropriate to use the  $q^{p263}$  element for marking up sarcastic statements.

The use of  $q^{\frac{p^{263}}{2}}$  elements to mark up quotations is entirely optional; using explicit quotation punctuation without  $q^{\frac{p^{263}}{2}}$  elements is just as correct.

#### Example

Here is a simple example of the use of the  $q^{p263}$  element:

```
The man said <q>Things that are impossible just take longer</q>. I disagreed with him.
```

#### Example

Here is an example with both an explicit citation link in the q<sup>p263</sup> element, and an explicit citation outside:

```
The W3C page <cite>About W3C</cite> says the W3C's
mission is <q cite="https://www.w3.org/Consortium/">To lead the
World Wide Web to its full potential by developing protocols and
guidelines that ensure long-term growth for the Web</q>. I
disagree with this mission.
```

#### Example

In the following example, the quotation itself contains a quotation:

```
In <cite>Example One</cite>, he writes <q>The man
said <q>Things that are impossible just take longer</q>. I
disagreed with him</q>. Well, I disagree even more!
```

#### Example

In the following example, quotation marks are used instead of the  $q^{p263}$  element:

```
His best argument was "I disagree", which I thought was laughable.
```

#### Example

In the following example, there is no quote — the quotation marks are used to name a word. Use of the  $q^{\frac{p263}{p263}}$  element in this case would be inappropriate.

The word "ineffable" could have been used to describe the disaster resulting from the campaign's mismanagement.

# 4.5.8 The dfn element §P26

#### Categories<sup>p144</sup>:

Elow content<sup>p147</sup>. Phrasing content<sup>p148</sup>. Palpable content<sup>p148</sup>.

#### Contexts in which this element can be used<sup>p144</sup>:

Where phrasing content<sup>p148</sup> is expected.

#### Content model<sup>p144</sup>:

<u>Phrasing content  $p^{148}$ </u>, but there must be no <u>dfn  $p^{265}$ </u> element descendants.

#### Tag omission in text/html<sup>p144</sup>:

Neither tag is omissible.

#### Content attributes<sup>p144</sup>:

```
Global attributes<sup>p152</sup>
```

Also, the title<sup>p265</sup> attribute has special semantics<sup>p265</sup> on this element: Full term or expansion of abbreviation

# Accessibility considerations p145:

For authors.

For implementers.

# DOM interface<sup>p145</sup>:

Uses <u>HTMLElement<sup>p140</sup></u>.

The  $dfn^{p265}$  element represents<sup>p139</sup> the defining instance of a term. The paragraph<sup>p150</sup>, description list group<sup>p241</sup>, or section<sup>p147</sup> that is the nearest ancestor of the  $dfn^{p265}$  element must also contain the definition(s) for the term<sup>p265</sup> given by the  $dfn^{p265}$  element.

**Defining term**: if the  $dfn^{p265}$  element has a **title** attribute, then the exact value of that attribute is the term being defined. Otherwise, if it contains exactly one element child node and no child <u>Text</u> nodes, and that child element is an <u>abbr<sup>p266</sup></u> element with a <u>title<sup>p266</sup></u> attribute, then the exact value of *that* attribute is the term being defined. Otherwise, it is the <u>descendant text content</u> of the <u>dfn<sup>p265</sup></u> element that gives the term being defined.

If the title<sup>p265</sup> attribute of the dfn<sup>p265</sup> element is present, then it must contain only the term being defined.

# Note

The  $title^{p155}$  attribute of ancestor elements does not affect  $dfn^{p265}$  elements.

An  $a^{p254}$  element that links to a  $dfn^{p265}$  element represents an instance of the term defined by the  $dfn^{p265}$  element.

#### Example

In the following fragment, the term "Garage Door Opener" is first defined in the first paragraph, then used in the second. In both cases, its abbreviation is what is actually displayed.

```
The <dfn><abbr title="Garage Door Opener">GDO</abbr></dfn>
is a device that allows off-world teams to open the iris.
<!-- ... later in the document: -->
Teal'c activated his <abbr title="Garage Door Opener">GDO</abbr>
and so Hammond ordered the iris to be opened.
```

With the addition of an  $a^{p254}$  element, the reference <sup>p139</sup> can be made explicit:

```
The <dfn id=gdo><abbr title="Garage Door Opener">GDO</abbr></dfn>
is a device that allows off-world teams to open the iris.
<!-- ... later in the document: -->
Teal'c activated his <a href=#gdo><abbr title="Garage Door Opener">GDO</abbr></a>
and so Hammond ordered the iris to be opened.
```

# 4.5.9 The abbr element § P26

#### Categories<sup>p144</sup>:

Elow content<sup>p147</sup>. Phrasing content<sup>p148</sup>. Palpable content<sup>p148</sup>.

#### Contexts in which this element can be used<sup>p144</sup>:

Where phrasing content<sup>p148</sup> is expected.

#### Content model<sup>p144</sup>:

Phrasing content<sup>p148</sup>.

#### Tag omission in text/html<sup>p144</sup>:

Neither tag is omissible.

#### Content attributes<sup>p144</sup>:

```
Global attributes<sup>p152</sup>
```

Also, the title<sup>p266</sup> attribute has special semantics<sup>p266</sup> on this element: Full term or expansion of abbreviation

# Accessibility considerations p145:

For authors.

For implementers.

# DOM interface<sup>p145</sup>:

Uses <u>HTMLElement<sup>p140</sup></u>.

The <u>abbr<sup>p266</sup></u> element <u>represents<sup>p139</sup></u> an abbreviation or acronym, optionally with its expansion. The **title** attribute may be used to provide an expansion of the abbreviation. The attribute, if specified, must contain an expansion of the abbreviation, and nothing else.

#### Example

The paragraph below contains an abbreviation marked up with the <u>abbr<sup>p266</sup></u> element. This paragraph <u>defines the term<sup>p265</sup></u> "Web Hypertext Application Technology Working Group".

```
The <dfn id=whatwg><abbr
title="Web Hypertext Application Technology Working Group">WHATWG</abbr></dfn>
is a loose unofficial collaboration of web browser manufacturers and
interested parties who wish to develop new technologies designed to
allow authors to write and deploy Applications over the World Wide
Web.
```

An alternative way to write this would be:

```
The <dfn id=whatwg>Web Hypertext Application Technology
Working Group</dfn> (<abbr
title="Web Hypertext Application Technology Working Group">WHATWG</abbr>)
is a loose unofficial collaboration of web browser manufacturers and
interested parties who wish to develop new technologies designed to
allow authors to write and deploy Applications over the World Wide
Web.
```

#### Example

This paragraph has two abbreviations. Notice how only one is defined; the other, with no expansion associated with it, does not use the <u>abbr<sup>p266</sup></u> element.

```
The
<abbr title="Web Hypertext Application Technology Working Group">WHATWG</abbr>
started working on HTML5 in 2004.
```

#### Example

This paragraph links an abbreviation to its definition.

```
The <a href="#whatwg"><abbr
title="Web Hypertext Application Technology Working Group">WHATWG</abbr></a>
community does not have much representation from Asia.
```

#### Example

This paragraph marks up an abbreviation without giving an expansion, possibly as a hook to apply styles for abbreviations (e.g. smallcaps).

```
Philip` and Dashiva both denied that they were going to
get the issue counts from past revisions of the specification to
backfill the <abbr>WHATWG</abbr> issue graph.
```

If an abbreviation is pluralized, the expansion's grammatical number (plural vs singular) must match the grammatical number of the contents of the element.

#### Example

Here the plural is outside the element, so the expansion is in the singular:

```
Two <abbr title="Working Group">WG</abbr>s worked on
this specification: the <abbr>WHATWG</abbr> and the
<abbr>HTMLWG</abbr>.
```

Here the plural is inside the element, so the expansion is in the plural:

```
Two <abbr title="Working Groups">WGs</abbr> worked on
this specification: the <abbr>WHATWG</abbr> and the
<abbr>HTMLWG</abbr>.
```

Abbreviations do not have to be marked up using this element. It is expected to be useful in the following cases:

- Abbreviations for which the author wants to give expansions, where using the <u>abbr<sup>p266</sup></u> element with a <u>title<sup>p155</sup></u> attribute is an alternative to including the expansion inline (e.g. in parentheses).
- Abbreviations that are likely to be unfamiliar to the document's readers, for which authors are encouraged to either mark up the abbreviation using an <u>abbr<sup>p266</sup></u> element with a <u>title<sup>p155</sup></u> attribute or include the expansion inline in the text the first time the abbreviation is used.
- Abbreviations whose presence needs to be semantically annotated, e.g. so that they can be identified from a style sheet and given specific styles, for which the <u>abbr<sup>p266</sup></u> element can be used without a <u>title<sup>p155</sup></u> attribute.

Providing an expansion in a <u>title<sup>p155</sup></u> attribute once will not necessarily cause other <u>abbr<sup>p266</sup></u> elements in the same document with the same contents but without a <u>title<sup>p155</sup></u> attribute to behave as if they had the same expansion. Every <u>abbr<sup>p266</sup></u> element is independent.

# 4.5.10 The ruby element §p26

#### Categories<sup>p144</sup>:

Elow content<sup>p147</sup>. Phrasing content<sup>p148</sup>. Palpable content<sup>p148</sup>.

#### Contexts in which this element can be used<sup>p144</sup>:

Where phrasing content<sup>p148</sup> is expected.

# Content model<sup>p144</sup>:

See prose.

# Tag omission in text/html<sup>p144</sup>:

Neither tag is omissible.

# Content attributes<sup>p144</sup>:

Global attributes<sup>p152</sup>

#### Accessibility considerations<sup>p145</sup>:

For authors. For implementers.

#### DOM interface<sup>p145</sup>:

Uses <u>HTMLElement<sup>p140</sup></u>.

The <u>ruby</u><sup>p267</sup> element allows one or more spans of phrasing content to be marked with ruby annotations. Ruby annotations are short runs of text presented alongside base text, primarily used in East Asian typography as a guide for pronunciation or to include other annotations. In Japanese, this form of typography is also known as *furigana*.

The content model of <u>ruby</u><sup>p267</sup> elements consists of one or more of the following sequences:

- 1. One or the other of the following:
  - <u>Phrasing content<sup>p148</sup></u>, but with no <u>ruby<sup>p267</sup></u> elements and with no <u>ruby<sup>p267</sup></u> element descendants
  - A single <u>ruby p267</u> element that itself has no <u>ruby p267</u> element descendants
- 2. One or the other of the following:
  - One or more <u>rt<sup>p273</sup></u> elements
  - An rp<sup>p274</sup> element followed by one or more rt<sup>p273</sup> elements, each of which is itself followed by an rp<sup>p274</sup> element

The <u>ruby<sup>p267</sup></u> and <u>rt<sup>p273</sup></u> elements can be used for a variety of kinds of annotations, including in particular (though by no means limited to) those described below. For more details on Japanese Ruby in particular, and how to render Ruby for Japanese, see *Requirements for Japanese Text Layout*. [JLREQ]<sup>p1459</sup>

# Note

At the time of writing, CSS does not yet provide a way to fully control the rendering of the HTML  $ruby^{p267}$  element. It is hoped that CSS will be extended to support the styles described below in due course.

# Mono-ruby for individual base characters in Japanese

One or more hiragana or katakana characters (the ruby annotation) are placed with each ideographic character (the base text). This is used to provide readings of kanji characters.

# Example

<ruby>B<rt>annotation</ruby>

# Example

In this example, notice how each annotation corresponds to a single base character.

```
- <ruby>君<rt>くん</ruby><ruby>子<rt>し</ruby>は<ruby>和<rt>わ</ruby>して<ruby>同<rt>どう</ruby>ぜず。
```

君くん子しは和わして同どうぜず。

This example can also be written as follows, using one <u>ruby</u><sup>p267</sup> element with two segments of base text and two annotations (one for each) rather than two back-to-back <u>ruby</u><sup>p267</sup> elements each with one base text segment and annotation (as in the markup above):

<ruby>君<rt>くん</rt>子<rt>し</ruby>は<ruby>和<rt>わ</ruby>して<ruby>同<rt>どう</ruby>ぜず。

# Mono-ruby for compound words (jukugo)

This is similar to the previous case: each ideographic character in the compound word (the base text) has its reading given in

hiragana or katakana characters (the ruby annotation). The difference is that the base text segments form a compound word rather than being separate from each other.

#### Example

<ruby>B<rt>annotation</rt>B<rt>annotation</ruby>

#### Example

In this example, notice again how each annotation corresponds to a single base character. In this example, each compound word (jukugo) corresponds to a single <u>ruby<sup>267</sup></u> element.

The rendering here is expected to be that each annotation be placed over (or next to, in vertical text) the corresponding base character, with the annotations not overhanging any of the adjacent characters.

```
<ruby>鬼<rt>き</rt>門<rt>もん</rt></ruby>の<ruby>方<rt>ほう</rt>角<rt>がく</rt></ruby>を<ruby>凝<rt>ぎょう</rt>視<rt>し</rt></ruby>する
```

鬼き門もんの方ほう角がくを凝ぎょう視しする

#### Jukugo-ruby

This is semantically identical to the previous case (each individual ideographic character in the base compound word has its reading given in an annotation in hiragana or katakana characters), but the rendering is the more complicated Jukugo Ruby rendering.

#### Example

This is the same example as above for mono-ruby for compound words. The different rendering is expected to be achieved using different styling (e.g. in CSS), and is not shown here.

```
<ruby>鬼<rt>き</rt>門<rt>もん</rt>/ruby>の<ruby>方<rt>ほう</rt>角<rt>がく</rt>/ruby>を<ruby>凝<rt>ぎ
ょう</rt>視<rt>し</rt></ruby>する
```

#### Note

For more details on Jukugo Ruby rendering, see Appendix F in the Requirements for Japanese Text Layout. [JLREQ]<sup>p1459</sup>

#### Group ruby for describing meanings

The annotation describes the meaning of the base text, rather than (or in addition to) the pronunciation. As such, both the base text and the annotation can be multiple characters long.

#### Example

<ruby>BASE<rt>annotation</ruby>

#### Example

Here a compound ideographic word has its corresponding katakana given as an annotation.

<ruby>境界面<rt>インターフェース</ruby>

境界面インターフェース

#### Example

Here a compound ideographic word has its translation in English provided as an annotation.

```
<ruby lang="ja">編集者<rt lang="en">editor</ruby>
```

編集者editor

#### Group ruby for Jukuji readings

A phonetic reading that corresponds to multiple base characters, because a one-to-one mapping would be difficult. (In English, the

words "Colonel" and "Lieutenant" are examples of words where a direct mapping of pronunciation to individual letters is, in some dialects, rather unclear.)

#### Example

In this example, the name of a species of flowers has a phonetic reading provided using group ruby:

```
<ruby>紫陽花<rt>あじさい</ruby>
```

紫陽花あじさい

#### Text with both phonetic and semantic annotations (double-sided ruby)

Sometimes, ruby styles described above are combined.

If this results in two annotations covering the same single base segment, then the annotations can just be placed back to back.

#### Example

<ruby>BASE<rt>annotation 1<rt>annotation 2</ruby>

#### Example

<ruby>B<rt>a<rt>a</ruby>Cruby>A<rt>a<rt>a</ruby>Cruby>Cruby>S<rt>a<rt>a</ruby>C

#### Example

In this contrived example, some symbols are given names in English and French.

```
<ruby>
</ruby>
</ruby>
</ruby>
</ruby>
</ruby>
Cœur </ruby>
</ruby>
</ruby>
```

In more complicated situations such as the following examples, a nested  $ruby^{p267}$  element is used to give the inner annotations, and then that whole  $ruby^{p267}$  is then given an annotation at the "outer" level.

#### Example

<ruby><ruby>B<rt>a</rt>A<rt>n</rt>S<rt>t</rt>E<rt>n</rt></ruby><rt>annotation</ruby>

# Example

Here both a phonetic reading and the meaning are given in ruby annotations. The annotation on the nested  $ruby^{p267}$  element gives a mono-ruby phonetic annotation for each base character, while the annotation in the  $rt^{p273}$  element that is a child of the outer  $ruby^{p267}$  element gives the meaning using hiragana.

<ruby><ruby>東<rt>とう</rt>南<rt>なん</rt></ruby><rt>たつみ</rt></ruby>の方角

東とう南なんたつみの方角

#### Example

This is the same example, but the meaning is given in English instead of Japanese:

<ruby><ruby>東<rt>とう</rt>南<rt>なん</rt></ruby><rt lang=en>Southeast</rt></ruby>の方角

東とう南なんSoutheastの方角

Within a  $ruby^{p267}$  element that does not have a  $ruby^{p267}$  element ancestor, content is segmented and segments are placed into three categories: base text segments, annotation segments, and ignored segments. Ignored segments do not form part of the document's

semantics (they consist of some inter-element whitespace<sup>p145</sup> and rp<sup>p274</sup> elements, the latter of which are used for legacy user agents that do not support ruby at all). Base text segments can overlap (with a limit of two segments overlapping any one position in the DOM, and with any segment having an earlier start point than an overlapping segment also having an equal or later end point, and any segment have a later end point than an overlapping segment also having an equal or earlier start point). Annotation segments correspond to rt<sup>p273</sup> elements. Each annotation segment can be associated with a base text segment, and each base text segment can have annotation segment, and each annotation segment is associated with one base text segment.) A ruby<sup>p267</sup> element represents<sup>p139</sup> the union of the segments of base text it contains, along with the mapping from those base text segments to annotation segments. Segments are described in terms of DOM ranges; annotation segment ranges always consist of exactly one element. [DOM]<sup>p1458</sup>

At any particular time, the segmentation and categorization of content of a  $ruby^{p267}$  element is the result that would be obtained from running the following algorithm:

- 1. Let base text segments be an empty list of base text segments, each potentially with a list of base text subsegments.
- 2. Let *annotation segments* be an empty list of annotation segments, each potentially being associated with a base text segment or subsegment.
- 3. Let *root* be the  $ruby^{p267}$  element for which the algorithm is being run.
- 4. If root has a <u>ruby provide</u> element ancestor, then jump to the step labeled end.
- 5. Let current parent be root.
- 6. Let *index* be 0.
- 7. Let *start index* be null.
- 8. Let parent start index be null.
- 9. Let *current base text* be null.
- 10. Start mode: If index is greater than or equal to the number of child nodes in *current parent*, then jump to the step labeled end mode.
- 11. If the *index*th node in *current parent* is an  $rt^{p273}$  or  $rp^{p274}$  element, jump to the step labeled *annotation mode*.
- 12. Set *start index* to the value of *index*.
- Base mode: If the indexth node in current parent is a <u>ruby<sup>p267</sup></u> element, and if current parent is the same element as root, then <u>push a ruby level<sup>p272</sup></u> and then jump to the step labeled start mode.
- 14. If the *index*th node in *current parent* is an rt<sup>p273</sup> or rp<sup>p274</sup> element, then set the current base text<sup>p272</sup> and then jump to the step labeled *annotation mode*.
- 15. Increment *index* by one.
- 16. Base mode post-increment: If index is greater than or equal to the number of child nodes in *current parent*, then jump to the step labeled *end mode*.
- 17. Jump back to the step labeled base mode.
- Annotation mode: If the indexth node in current parent is an <u>rt<sup>p273</sup></u> element, then <u>push a ruby annotation<sup>p272</sup></u> and jump to the step labeled annotation mode increment.
- 19. If the *indexth* node in *current parent* is an  $rp^{p274}$  element, jump to the step labeled *annotation mode increment*.
- If the *index*th node in *current parent* is not a <u>Text</u> node, or is a <u>Text</u> node that is not <u>inter-element whitespace<sup>p145</sup></u>, then jump to the step labeled *base mode*.
- 21. Annotation mode increment: Let lookahead index be index plus one.
- 22. Annotation mode white-space skipper: If lookahead index is equal to the number of child nodes in *current parent* then jump to the step labeled *end mode*.
- 23. If the lookahead indexth node in current parent is an <u>rt<sup>p273</sup></u> element or an <u>rp<sup>p274</sup></u> element, then set index to lookahead index and jump to the step labeled annotation mode.
- 24. If the *lookahead index*th node in *current parent* is not a <u>Text</u> node, or is a <u>Text</u> node that is not <u>inter-element whitespace<sup>p145</sup></u>, then jump to the step labeled *base mode* (without further incrementing *index*, so the <u>inter-element whitespace<sup>p145</sup></u> seen so

far becomes part of the next base text segment).

- 25. Increment *lookahead index* by one.
- 26. Jump to the step labeled annotation mode white-space skipper.
- 27. *End mode*: If *current parent* is not the same element as *root*, then <u>pop a ruby level<sup>p272</sup></u> and jump to the step labeled *base mode post-increment*.
- End: Return base text segments and annotation segments. Any content of the <u>ruby<sup>p267</sup></u> element not described by segments in either of those lists is implicitly in an ignored segment.

When the steps above say to **set the current base text**, it means to run the following steps at that point in the algorithm:

- Let text range be a DOM range whose start is the boundary point (current parent, start index) and whose end is the boundary point (current parent, index).
- 2. Let new text segment be a base text segment described by the range annotation range.
- 3. Add new text segment to base text segments.
- 4. Let current base text be new text segment.
- 5. Let *start index* be null.

When the steps above say to **push a ruby level**, it means to run the following steps at that point in the algorithm:

- 1. Let *current parent* be the *index*th node in *current parent*.
- 2. Let index be 0.
- 3. Set saved start index to the value of start index.
- 4. Let *start index* be null.

When the steps above say to **pop a ruby level**, it means to run the following steps at that point in the algorithm:

- 1. Let *index* be the position of *current parent* in *root*.
- 2. Let current parent be root.
- 3. Increment *index* by one.
- 4. Set *start index* to the value of *saved start index*.
- 5. Let saved start index be null.

When the steps above say to **push a ruby annotation**, it means to run the following steps at that point in the algorithm:

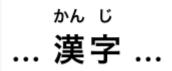
- 1. Let *rt* be the  $rt^{p273}$  element that is the *index*th node of *current parent*.
- 2. Let *annotation range* be a DOM range whose start is the <u>boundary point</u> (*current parent, index*) and whose <u>end</u> is the <u>boundary point</u> (*current parent, index* plus one) (i.e. that contains only *rt*).
- 3. Let new annotation segment be an annotation segment described by the range annotation range.
- 4. If current base text is not null, associate new annotation segment with current base text.
- 5. Add new annotation segment to annotation segments.

#### Example

In this example, each ideograph in the Japanese text 漢字 is annotated with its reading in hiragana.

```
....
<ruby>漢<rt>かん</rt>字<rt>じ</rt></ruby>
...
```

This might be rendered as:



# Example

In this example, each ideograph in the traditional Chinese text 漢字 is annotated with its bopomofo reading.

<ruby>漢<rt>厂马`</rt>字<rt>卫`</rt>>/ruby>

This might be rendered as:



#### Example

In this example, each ideograph in the simplified Chinese text 汉字 is annotated with its pinyin reading.

```
...<ruby>汉<rt>hàn</rt>字<rt>zì</rt></ruby>...
```

This might be rendered as:



#### Example

In this more contrived example, the acronym "HTML" has four annotations: one for the whole acronym, briefly describing what it is, one for the letters "HT" expanding them to "Hypertext", one for the letter "M" expanding it to "Markup", and one for the letter "L" expanding it to "Language".

#### <ruby>

<ruby>HT<rt>Hypertext</rt>M<rt>Markup</rt>L<rt>Language</rt></ruby></rt>An abstract language for describing documents and applications</ruby>

# 4.5.11 The rt element §p27

MDN

# Categories<sup>p144</sup>:

None.

# Contexts in which this element can be used<sup>p144</sup>:

As a child of a <u>ruby<sup>p267</sup></u> element.

# Content model<sup>p144</sup>:

Phrasing content<sup>p148</sup>

#### Tag omission in text/html<sup>p144</sup>:

An <u>rt<sup>p273</sup></u> element's <u>end tag<sup>p1243</sup></u> can be omitted if the <u>rt<sup>p273</sup></u> element is immediately followed by an <u>rt<sup>p273</sup></u> or <u>rp<sup>p274</sup></u> element, or if there is no more content in the parent element.

#### Content attributes<sup>p144</sup>:

Global attributes<sup>p152</sup>

# Accessibility considerations<sup>p145</sup>:

For authors. For implementers.

#### DOM interface<sup>p145</sup>:

Uses <u>HTMLElement <sup>p140</sup></u>.

The  $rt^{p273}$  element marks the ruby text component of a ruby annotation. When it is the child of a  $ruby^{p267}$  element, it doesn't represent p139 anything itself, but the  $ruby^{p267}$  element uses it as part of determining what *it* represents p139.

An  $rt^{p273}$  element that is not a child of a  $ruby^{p267}$  element  $represents^{p139}$  the same thing as its children.

# 4.5.12 The rp element §p27

# Categories<sup>p144</sup>:

None.

#### Contexts in which this element can be used<sup>p144</sup>:

As a child of a <u>ruby<sup>p267</sup></u> element, either immediately before or immediately after an <u>rt<sup>p273</sup></u> element.

# Content model<sup>p144</sup>:

Text<sup>p148</sup>.

# Tag omission in text/html<sup>p144</sup>:

An  $rp^{p274}$  element's end tag<sup>p1243</sup> can be omitted if the  $rp^{p274}$  element is immediately followed by an  $rt^{p273}$  or  $rp^{p274}$  element, or if there is no more content in the parent element.

#### Content attributes<sup>p144</sup>:

Global attributes<sup>p152</sup>

#### Accessibility considerations<sup>p145</sup>:

For authors. For implementers.

#### DOM interface<sup>p145</sup>:

Uses <u>HTMLElement<sup>p140</sup></u>.

The  $rp^{p^{274}}$  element can be used to provide parentheses or other content around a ruby text component of a ruby annotation, to be shown by user agents that don't support ruby annotations.

An  $rp^{p274}$  element that is a child of a <u>ruby<sup>p267</sup></u> element <u>represents<sup>p139</sup></u> nothing. An  $rp^{p274}$  element whose parent element is not a <u>ruby<sup>p267</sup></u> element <u>represents<sup>p139</sup></u> its children.

#### Example

The example above, in which each ideograph in the text  $\underline{x}$  is annotated with its phonetic reading, could be expanded to use  $rp^{p274}$  so that in legacy user agents the readings are in parentheses:

<ruby>漢<rp>(</rp><rt>かん</rt><rp>)</rp>字<rp>(</rp><rt>じ</rt><rp>)、/rp>字<rp>(</rp>

In conforming user agents the rendering would be as above, but in user agents that do not support ruby, the rendering would be:

.... 漢(かん)字(じ)...

# Example

When there are multiple annotations for a segment, <u>rp<sup>p274</sup></u> elements can also be placed between the annotations. Here is another copy of an earlier contrived example showing some symbols with names given in English and French, but this time with <u>rp<sup>p274</sup></u> elements as well:

```
<ruby>

V<rp>: </rp><rt>Heart</rt><rp>, </rp><rt lang=fr>Cœur</rt><rp>.</rp>

*<rp>: </rp><rt>Shamrock</rt><rp>, </rp><rt lang=fr>Trèfle</rt><rp>.</rp>

*<rp>: </rp><rt>Star</rt><rp>, </rp><rt lang=fr>Étoile</rt><rp>.</rp>

</ruby>
```

This would make the example render as follows in non-ruby-capable user agents:

♥: Heart, Cœur. \*: Shamrock, Trèfle. \*: Star, Étoile.

#### 4.5.13 The data element §<sup>p27</sup>

5	
Categories <sup>p144</sup> :	
Flow content <sup>p147</sup> .	
Phrasing content <sup>p148</sup> .	
Palpable content <sup>p148</sup> .	
Contexts in which this element can be used <sup>p144</sup> :	
Where phrasing content <sup>p148</sup> is expected.	
Content model <sup>p144</sup> :	
Phrasing content <sup>p148</sup> .	
Tag omission in text/html <sup>p144</sup> :	
Neither tag is omissible.	
Content attributes <sup>p144</sup> :	
Global attributes <sup>p152</sup>	
value <sup>p275</sup> — Machine-readable value	
Accessibility considerations <sup>p145</sup> :	
For authors.	
For implementers.	
DOM interface <sup>p145</sup> :	
<pre>(IDL [Exposed=Window]</pre>	
<pre>interface HTMLDataElement : HTMLElement {</pre>	
[HTMLConstructor] constructor();	
[ <u>CEReactions</u> ] attribute DOMString value;	

The data<sup>p275</sup> element represents<sup>p139</sup> its contents, along with a machine-readable form of those contents in the value<sup>p275</sup> attribute.

The value attribute must be present. Its value must be a representation of the element's contents in a machine-readable format.

# Note

};

When the value is date- or time-related, the more specific  $time^{p276}$  element can be used instead.

The element can be used for several purposes.

When combined with microformats or the microdata attributes<sup>p782</sup> defined in this specification, the element serves to provide both a machine-readable value for the purposes of data processors, and a human-readable value for the purposes of rendering in a web browser. In this case, the format to be used in the value<sup>p275</sup> attribute is determined by the microformats or microdata vocabulary in

use.

The element can also, however, be used in conjunction with scripts in the page, for when a script has a literal value to store alongside a human-readable value. In such cases, the format to be used depends only on the needs of the script. (The  $data - *^{p162}$  attributes can also be useful in such situations.)

The **value** IDL attribute must <u>reflect<sup>p102</sup></u> the content attribute of the same name.

#### Example

Here, a short table has its numeric values encoded using the <u>data<sup>p275</sup></u> element so that the table sorting JavaScript library can provide a sorting mechanism on each column despite the numbers being presented in textual form in one column and in a decomposed form in another.

```
<script src="sortable.js"></script>
</script>

<thead>  Game Corporations Map Size

 l830 <data value="8">Eight</data> <data value="93">19+74 hexes (93
total)</data>
 <data value="11">Eleven</data> <data value="99">12+87 hexes (99
total)</data>
 l856 <data value="11">Eleven</data> <data value="99">12+87 hexes (149
total)</data>
 <data value="10">Ten</data> <data value="149">4+145 hexes (149
total)</data>
```

4.5.14	The time	element	§ <sup>p27</sup>
--------	----------	---------	------------------

# Categories<sup>p144</sup>:

Elow content<sup>p147</sup>. Phrasing content<sup>p148</sup>. Palpable content<sup>p148</sup>.

#### Contexts in which this element can be used<sup>p144</sup>:

Where phrasing content<sup>p148</sup> is expected.

#### Content model<sup>p144</sup>:

If the element has a <u>datetime<sup>p277</sup></u> attribute: <u>Phrasing content<sup>p148</sup></u>. Otherwise: <u>Text<sup>p148</sup></u>, but must match requirements described in prose below.

#### Tag omission in text/html<sup>p144</sup>:

Neither tag is omissible.

#### Content attributes<sup>p144</sup>:

<u>Global attributes<sup>p152</sup></u> <u>datetime<sup>p277</sup></u> — Machine-readable value

#### Accessibility considerations<sup>p145</sup>:

For authors. For implementers.

# DOM interface<sup>p145</sup>:

```
(IDL [Exposed=Window]
interface HTMLTimeElement : HTMLElement {
   [HTMLConstructor] constructor();
   [CEReactions] attribute DOMString dateTime;
};
```

The <u>time<sup>p276</sup></u> element <u>represents<sup>p139</sup></u> its contents, along with a machine-readable form of those contents in the <u>datetime<sup>p277</sup></u> attribute. The kind of content is limited to various kinds of dates, times, time-zone offsets, and durations, as described below. The **datetime** attribute may be present. If present, its value must be a representation of the element's contents in a machine-readable format.

A time<sup>p276</sup> element that does not have a <u>datetime<sup>p277</sup></u> content attribute must not have any element descendants.

The **datetime value** of a <u>time<sup>p276</sup></u> element is the value of the element's <u>datetime<sup>p277</sup></u> content attribute, if it has one, otherwise the <u>child text content</u> of the <u>time<sup>p276</sup></u> element.

The <u>datetime value  $p^{277}$ </u> of a <u>time  $p^{276}$ </u> element must match one of the following syntaxes.

#### A valid month string<sup>p80</sup>

#### Example

<time>2011-11</time>

# A valid date string<sup>p81</sup>

# Example <time>2011-11-18</time>

#### A valid yearless date string<sup>p81</sup>

#### Example

<time>11-18</time>

#### A valid time string<sup>p82</sup>

#### Example

<time>14:54</time>

## Example

<time>14:54:39</time>

#### Example

<time>14:54:39.929</time>

#### A valid local date and time string p83

#### Example

<time>2011-11-18T14:54</time>

#### Example

<time>2011-11-18T14:54:39</time>

# Example

<time>2011-11-18T14:54:39.929</time>

#### Example

<time>2011-11-18 14:54</time>

<time>2011-11-18 14:54:39</time>

#### Example

<time>2011-11-18 14:54:39.929</time>

# Note

Times with dates but without a time zone offset are useful for specifying events that are observed at the same specific time in each time zone, throughout a day. For example, the 2020 new year is celebrated at 2020-01-01 00:00 in each time zone, not at the same precise moment across all time zones. For events that occur at the same time across all time zones, for example a videoconference meeting, a valid global date and time string<sup>P85</sup> is likely more useful.

#### A valid time-zone offset string<sup>p84</sup>

Example		
<time>Z</time>		
_		
<pre>Example     <time>+0000</time></pre>		
Example		
<time>+00:00</time>		
Example		
<time>-0800</time>		
Example		
<time>-08:00</time>		

# Note

For times without dates (or times referring to events that recur on multiple dates), specifying the geographic location that controls the time is usually more useful than specifying a time zone offset, because geographic locations change time zone offsets with daylight saving time. In some cases, geographic locations even change time zone, e.g. when the boundaries of those time zones are redrawn, as happened with Samoa at the end of 2011. There exists a time zone database that describes the boundaries of time zones and what rules apply within each such zone, known as the time zone database. [TZDATABASE]<sup>p1462</sup>

#### A valid global date and time string<sup>p85</sup>

#### Example

<time>2011-11-18T14:54Z</time>

# Example

<time>2011-11-18T14:54:39Z</time>

#### Example

<time>2011-11-18T14:54:39.929Z</time>

<time>2011-11-18T14:54+0000</time>

## Example

<time>2011-11-18T14:54:39+0000</time>

# Example

<time>2011-11-18T14:54:39.929+0000</time>

#### Example

<time>2011-11-18T14:54+00:00</time>

#### Example

<time>2011-11-18T14:54:39+00:00</time>

# Example

<time>2011-11-18T14:54:39.929+00:00</time>

# Example

<time>2011-11-18T06:54-0800</time>

# Example

<time>2011-11-18T06:54:39-0800</time>

#### Example

<time>2011-11-18T06:54:39.929-0800</time>

#### Example

<time>2011-11-18T06:54-08:00</time>

#### Example

<time>2011-11-18T06:54:39-08:00</time>

# Example

<time>2011-11-18T06:54:39.929-08:00</time>

#### Example

<time>2011-11-18 14:54Z</time>

# Example

<time>2011-11-18 14:54:39Z</time>

<time>2011-11-18 14:54:39.929Z</time>

#### Example

<time>2011-11-18 14:54+0000</time>

#### Example

<time>2011-11-18 14:54:39+0000</time>

#### Example

<time>2011-11-18 14:54:39.929+0000</time>

#### Example

<time>2011-11-18 14:54+00:00</time>

#### Example

<time>2011-11-18 14:54:39+00:00</time>

#### Example

<time>2011-11-18 14:54:39.929+00:00</time>

#### Example

<time>2011-11-18 06:54-0800</time>

#### Example

<time>2011-11-18 06:54:39-0800</time>

#### Example

<time>2011-11-18 06:54:39.929-0800</time>

#### Example

<time>2011-11-18 06:54-08:00</time>

# Example

<time>2011-11-18 06:54:39-08:00</time>

#### Example

<time>2011-11-18 06:54:39.929-08:00</time>

# Note

Times with dates and a time zone offset are useful for specifying specific events, or recurring virtual events where the time is not anchored to a specific geographic location. For example, the precise time of an asteroid impact, or a particular meeting in a series of meetings held at 1400 UTC every day, regardless of whether any particular part of the world is observing daylight saving time or not. For events where the precise time varies by the local time zone offset of a specific geographic location, a valid local date and time string<sup>p83</sup> combined with that geographic location is likely more useful.

# A valid week string P87

#### Example

<time>2011-W47</time>

# Four or more ASCII digits, at least one of which is not U+0030 DIGIT ZERO (0)

Example		
<time>2011</time>		
Example		
<time>0001</time>		
A valid duration string <sup>p88</sup>		

# Example

<time>PT4H18M3S</time>

#### Example

<time>4h 18m 3s</time>

The **machine-readable equivalent of the element's contents** must be obtained from the element's <u>datetime value<sup>p277</sup></u> by using the following algorithm:

- 1. If <u>parsing a month string<sup>p80</sup></u> from the element's <u>datetime value<sup>p277</sup></u> returns a <u>month<sup>p80</sup></u>, that is the machine-readable equivalent; return.
- If parsing a date string <sup>p81</sup> from the element's <u>datetime value <sup>p277</sup></u> returns a <u>date <sup>p81</sup></u>, that is the machine-readable equivalent; return.
- 3. If <u>parsing a yearless date string<sup>p82</sup></u> from the element's <u>datetime value<sup>p277</sup></u> returns a <u>yearless date<sup>p81</sup></u>, that is the machinereadable equivalent; return.
- If <u>parsing a time string<sup>p83</sup></u> from the element's <u>datetime value<sup>p277</sup></u> returns a <u>time<sup>p82</sup></u>, that is the machine-readable equivalent; return.
- 5. If <u>parsing a local date and time string<sup>p84</sup></u> from the element's <u>datetime value<sup>p277</sup></u> returns a <u>local date and time<sup>p83</sup></u>, that is the machine-readable equivalent; return.
- 6. If <u>parsing a time-zone offset string<sup>p84</sup></u> from the element's <u>datetime value<sup>p277</sup></u> returns a <u>time-zone offset<sup>p84</sup></u>, that is the machine-readable equivalent; return.
- If parsing a global date and time string <sup>p86</sup> from the element's <u>datetime value <sup>p277</sup></u> returns a <u>global date and time <sup>p85</sup></u>, that is the machine-readable equivalent; return.
- If parsing a week string<sup>p87</sup> from the element's <u>datetime value<sup>p277</sup></u> returns a <u>week<sup>p87</sup></u>, that is the machine-readable equivalent; return.
- If the element's <u>datetime value<sup>p277</sup></u> consists of only <u>ASCII digits</u>, at least one of which is not U+0030 DIGIT ZERO (0), then the machine-readable equivalent is the base-ten interpretation of those digits, representing a year; return.
- 10. If <u>parsing a duration string<sup>p89</sup></u> from the element's <u>datetime value<sup>p277</sup></u> returns a <u>duration<sup>p88</sup></u>, that is the machine-readable equivalent; return.
- 11. There is no machine-readable equivalent.

# Note

The algorithms referenced above are intended to be designed such that for any arbitrary string s, only one of the algorithms returns a value. A more efficient approach might be to create a single algorithm that parses all these data types in one pass; developing such an algorithm is left as an exercise to the reader.

# MDN

The **dateTime** IDL attribute must reflect<sup>p102</sup> the element's <u>datetime<sup>p277</sup></u> content attribute.

#### Example

The <u>time  $p^{276}$ </u> element can be used to encode dates, for example in microformats. The following shows a hypothetical way of encoding an event using a variant on hCalendar that uses the <u>time  $p^{276}$ </u> element:

```
<div class="vevent">
  <a class="url" href="http://www.web2con.com/">http://www.web2con.com/</a>
  <span class="summary">Web 2.0 Conference</span>:
  <time class="dtstart" datetime="2005-10-05">0ctober 5</time> -
  <time class="dtstart" datetime="2005-10-07">7</time>,
  at the <span class="location">Argent Hotel, San Francisco, CA</span>
  </div>
```

#### Example

Here, a fictional microdata vocabulary based on the Atom vocabulary is used with the <u>time  $p^{276}$ </u> element to mark up a blog post's publication date.

#### Example

In this example, another article's publication date is marked up using <u>time<sup>p276</sup></u>, this time using the schema.org microdata vocabulary:

#### Example

In the following snippet, the time<sup>p276</sup> element is used to encode a date in the ISO8601 format, for later processing by a script:

Our first date was <time datetime="2006-09-23">a Saturday</time>.

In this second snippet, the value includes a time:

We stopped talking at <time datetime="2006-09-24T05:00-07:00">5am the next morning</time>.

A script loaded by the page (and thus privy to the page's internal convention of marking up dates and times using the <u>time<sup>p276</sup></u> element) could scan through the page and look at all the <u>time<sup>p276</sup></u> elements therein to create an index of dates and times.

#### Example

For example, this element conveys the string "Friday" with the additional semantic that the 18th of November 2011 is the meaning that corresponds to "Friday":

Today is <time datetime="2011-11-18">Friday</time>.

#### Example

In this example, a specific time in the Pacific Standard Time timezone is specified:

Your next meeting is at <time datetime="2011-11-18T15:00-08:00">3pm</time>.

# 4.5.15 The code element §p28

# Categories<sup>p144</sup>:

Elow content<sup>p147</sup>. Phrasing content<sup>p148</sup>. Palpable content<sup>p148</sup>.

#### Contexts in which this element can be used<sup>p144</sup>:

Where phrasing content<sup>p148</sup> is expected.

# Content model<sup>p144</sup>:

Phrasing content<sup>p148</sup>.

# Tag omission in text/html<sup>p144</sup>:

Neither tag is omissible.

#### **Content attributes**<sup>p144</sup>:

Global attributes<sup>p152</sup>

# Accessibility considerations<sup>p145</sup>:

For authors. For implementers.

# DOM interface<sup>p145</sup>:

Uses HTMLElement<sup>p140</sup>.

The <u>code<sup>p283</sup></u> element <u>represents<sup>p139</sup></u> a fragment of computer code. This could be an XML element name, a filename, a computer program, or any other string that a computer would recognize.

There is no formal way to indicate the language of computer code being marked up. Authors who wish to mark  $code^{p283}$  elements with the language used, e.g. so that syntax highlighting scripts can use the right rules, can use the  $class^{p152}$  attribute, e.g. by adding a class prefixed with "language-" to the element.

#### Example

The following example shows how the element can be used in a paragraph to mark up element names and computer code, including punctuation.

```
The <code>code</code> element represents a fragment of computer
code.
When you call the <code>activate()</code> method on the
<code>robotSnowman</code> object, the eyes glow.
The example below uses the <code>begin</code> keyword to indicate
the start of a statement block. It is paired with an <code>end</code>
```

```
the start of a statement block. It is paired with an <code>end</code>
keyword, which is followed by the <code>.</code> punctuation character
(full stop) to indicate the end of the program.
```

The following example shows how a block of code could be marked up using the preprint and code example shows how a block of code could be marked up using the preprint and code example shows how a block of code could be marked up using the preprint block of code could be marked up using the preprint block of code examples and code examples are completed as the preprint block of code could be marked up using the preprint block of code examples are completed as the preprint block of code examples are completed as the preprint block of code examples are completed as the preprint block of code examples are completed as the preprint block of code examples are code examples ar

```
<code class="language-pascal">var i: Integer;
begin
    i := 1;
end.</code>
```

A class is used in that example to indicate the language used.

# Note

See the  $pre^{p230}$  element for more details.

# 4.5.16 The var element $S^{p^{28}}$

# Categories<sup>p144</sup>:

<u>Flow content<sup>p147</sup></u>. Phrasing content<sup>p148</sup>. Palpable content<sup>p148</sup>.

#### Contexts in which this element can be used<sup>p144</sup>:

Where phrasing content<sup>p148</sup> is expected.

# Content model<sup>p144</sup>:

Phrasing content<sup>p148</sup>.

#### Tag omission in text/html<sup>p144</sup>:

Neither tag is omissible.

#### Content attributes<sup>p144</sup>:

Global attributes<sup>p152</sup>

#### Accessibility considerations<sup>p145</sup>:

For authors. For implementers.

# DOM interface<sup>p145</sup>:

Uses <u>HTMLElement p140</u>.

The <u>var<sup>p284</sup></u> element <u>represents<sup>p139</sup></u> a variable. This could be an actual variable in a mathematical expression or programming context, an identifier representing a constant, a symbol identifying a physical quantity, a function parameter, or just be a term used as a placeholder in prose.

#### Example

In the paragraph below, the letter "n" is being used as a variable in prose:

```
If there are <var>n</var> pipes leading to the ice
cream factory then I expect at <em>least</em> <var>n</var>
flavors of ice cream to be available for purchase!
```

For mathematics, in particular for anything beyond the simplest of expressions, MathML is more appropriate. However, the <u>var</u><sup>p284</sup> element can still be used to refer to specific variables that are then mentioned in MathML expressions.

#### Example

In this example, an equation is shown, with a legend that references the variables in the equation. The expression itself is marked up with MathML, but the variables are mentioned in the figure's legend using  $var^{p284}$ .

<figure>

MDN

```
<math>
<mi>a</mi>
<mo>=</mo>
<msqrt>
<msup><mi>b</mi><mn>2</mn></msup>
<mi>+</mi>
<msup><mi>c</mi><mn>2</mn></msup>
</msqrt>
</math>
<figcaption>
Using Pythagoras' theorem to solve for the hypotenuse <var>a</var> of
a triangle with sides <var>b</var> and <var>c</var>
</figcaption>
</figcaption>
```

#### Example

Here, the equation describing mass-energy equivalence is used in a sentence, and the  $var^{p284}$  element is used to mark the variables and constants in that equation:

```
Then she turned to the blackboard and picked up the chalk. After a few moment's thought, she wrote <var>E</var> = <var>m</var> <var>c</var><sup>2</sup>. The teacher looked pleased.
```

#### 4.5.17 The samp element §p28

# Categories<sup>p144</sup>:

Elow content<sup>p147</sup>. Phrasing content<sup>p148</sup>. Palpable content<sup>p148</sup>.

# Contexts in which this element can be used<sup>p144</sup>:

Where phrasing content  $p^{148}$  is expected.

# Content model<sup>p144</sup>:

Phrasing content<sup>p148</sup>.

# Tag omission in text/html<sup>p144</sup>:

Neither tag is omissible.

#### Content attributes<sup>p144</sup>:

Global attributes<sup>p152</sup>

## Accessibility considerations<sup>p145</sup>:

For authors. For implementers.

# DOM interface<sup>p145</sup>:

Uses <u>HTMLElement p140</u>.

The samp<sup>p285</sup> element represents<sup>p139</sup> sample or quoted output from another program or computing system.

#### Note

See the pre<sup>p230</sup> and kbd<sup>p286</sup> elements for more details.

# Note

This element can be contrasted with the output<sup>p580</sup> element, which can be used to provide immediate output in a web application.

#### Example

This example shows the  $samp^{p285}$  element being used inline:

```
The computer said <samp>Too much cheese in tray
two</samp> but I didn't know what that meant.
```

#### Example

This second example shows a block of sample output from a console program. Nested  $samp^{p285}$  and  $kbd^{p286}$  elements allow for the styling of specific elements of the sample output using a style sheet. There's also a few parts of the  $samp^{p285}$  that are annotated with even more detailed markup, to enable very precise styling. To achieve this,  $span^{p295}$  elements are used.

```
<samp><span class="prompt">jdoe@mowmow:~$</span> <kbd>ssh demo.example.com</kbd>
Last login: Tue Apr 12 09:10:17 2005 from mowmow.example.com on pts/1
Linux demo 2.6.10-grsec+gg3+e+fhs6b+nfs+gr0501+++p3+c4a+gr2b-reslog-v6.189 #1 SMP Tue Feb 1
11:22:36 PST 2005 i686 unknown
```

```
<span class="prompt">jdoe@demo:~$</span> <span class="cursor">_</span>
```

#### Example

This third example shows a block of input and its respective output. The example uses both <u>code<sup>p283</sup></u> and <u>samp<sup>285</sup></u> elements.

```
 <code class="language-javascript">console.log(2.3 + 2.4)</code> <samp>4.6999999999999999</samp>
```

# 4.5.18 The kbd element § p28

#### Categories<sup>p144</sup>:

Elow content<sup>p147</sup>. Phrasing content<sup>p148</sup>. Palpable content<sup>p148</sup>.

#### Contexts in which this element can be used<sup>p144</sup>:

Where phrasing content p148 is expected.

#### Content model<sup>p144</sup>:

Phrasing content<sup>p148</sup>.

# Tag omission in text/html<sup>p144</sup>:

Neither tag is omissible.

#### Content attributes<sup>p144</sup>:

Global attributes<sup>p152</sup>

# Accessibility considerations<sup>p145</sup>:

For authors. For implementers.

#### DOM interface<sup>p145</sup>:

Uses HTMLElement<sup>p140</sup>.

The kbd<sup>p286</sup> element represents<sup>p139</sup> user input (typically keyboard input, although it may also be used to represent other input, such as voice commands).

When the  $kbd^{p286}$  element is nested inside a samp<sup>p285</sup> element, it represents the input as it was echoed by the system.

When the kbd<sup>p286</sup> element contains a samp<sup>p285</sup> element, it represents input based on system output, for example invoking a menu item.

When the  $kbd^{p286}$  element is nested inside another  $kbd^{p286}$  element, it represents an actual key or other single unit of input as appropriate for the input mechanism.

#### Example

Here the <u>kbd<sup>p286</sup></u> element is used to indicate keys to press:

```
To make George eat an apple, press <kbd><kbd>Shift</kbd> + <kbd>F3</kbd>
```

In this second example, the user is told to pick a particular menu item. The outer  $kbd^{p286}$  element marks up a block of input, with the inner  $kbd^{p286}$  elements representing each individual step of the input, and the samp<sup>p285</sup> elements inside them indicating that the steps are input based on something being displayed by the system, in this case menu labels:

```
To make George eat an apple, select
<kbd><kbd><samp>File</samp></kbd>|<kbd><samp>Eat Apple...</samp></kbd></kbd>
```

Such precision isn't necessary; the following is equally fine:

To make George eat an apple, select <kbd>File | Eat Apple...</kbd>

# 4.5.19 The sub and sup elements § p28

# Categories<sup>p144</sup>:

Elow content<sup>p147</sup>. Phrasing content<sup>p148</sup>. Palpable content<sup>p148</sup>.

#### Contexts in which this element can be used<sup>p144</sup>:

Where phrasing content<sup>p148</sup> is expected.

#### **Content model**<sup>p144</sup>:

Phrasing content<sup>p148</sup>.

#### Tag omission in text/html<sup>p144</sup>:

Neither tag is omissible.

# Content attributes <sup>p144</sup>:

Global attributes<sup>p152</sup>

# Accessibility considerations p145:

The sub  $p^{287}$  element: for authors; for implementers. The sup  $p^{287}$  element: for authors; for implementers.

#### DOM interface<sup>p145</sup>:

Use <u>HTMLElement<sup>p140</sup></u>.

The sup<sup>p287</sup> element represents<sup>p139</sup> a superscript and the sub<sup>p287</sup> element represents<sup>p139</sup> a subscript.

These elements must be used only to mark up typographical conventions with specific meanings, not for typographical presentation for presentation's sake. For example, it would be inappropriate for the <u>sub<sup>p287</sup></u> and <u>sup<sup>p287</sup></u> elements to be used in the name of the LaTeX document preparation system. In general, authors should use these elements only if the *absence* of those elements would change the meaning of the content.

In certain languages, superscripts are part of the typographical conventions for some abbreviations.

# Example Their names are <span lang="fr"><abbr>M<sup>lle</sup></abbr> Gwendoline</span> and <span lang="fr"><abbr>M<sup>me</sup></abbr> Denise</span>.

The sub<sup>p287</sup> element can be used inside a var<sup>p284</sup> element, for variables that have subscripts.

#### Example

Here, the sub<sup>p287</sup> element is used to represent the subscript that identifies the variable in a family of variables:

```
The coordinate of the <var>i</var>th point is
(<var>x<sub><var>i</var></sub></var>, <var>y<sub><var>i</var></sub></var>).
For example, the 10th point has coordinate
(<var>x<sub>10</sub></var>, <var>y<sub>10</sub></var>).
```

Mathematical expressions often use subscripts and superscripts. Authors are encouraged to use MathML for marking up mathematics, but authors may opt to use sub<sup>p287</sup> and sup<sup>p287</sup> if detailed mathematical markup is not desired. [MATHML]<sup>p1459</sup>

#### Example

<var>E</var>=<var>m</var><var>c</var><sup>2</sup>

f(<var>x</var>, <var>n</var>) = log<sub>4</sub><var>x</var><sup><var>n</var></sup>

# 4.5.20 The i element §P28

#### Categories<sup>p144</sup>:

Elow content<sup>p147</sup>. Phrasing content<sup>p148</sup>. Palpable content<sup>p148</sup>.

Contexts in which this element can be used<sup>p144</sup>:

Where phrasing content<sup>p148</sup> is expected.

#### Content model<sup>p144</sup>:

Phrasing content<sup>p148</sup>.

# Tag omission in text/html<sup>p144</sup>:

Neither tag is omissible.

# Content attributes P144:

Global attributes<sup>p152</sup>

#### Accessibility considerations P145:

For authors. For implementers.

# DOM interface<sup>p145</sup>:

Uses HTMLElement<sup>p140</sup>.

The <u>i<sup>p288</sup></u> element <u>represents<sup>p139</sup></u> a span of text in an alternate voice or mood, or otherwise offset from the normal prose in a manner indicating a different quality of text, such as a taxonomic designation, a technical term, an idiomatic phrase from another language, transliteration, a thought, or a ship name in Western texts.

Terms in languages different from the main text should be annotated with <u>lang<sup>p155</sup></u> attributes (or, in XML, <u>lang attributes in the XML</u> <u>namespace</u>).

#### Example

The examples below show uses of the i<sup>p288</sup> element:

```
The <i class="taxonomy">Felis silvestris catus</i> is cute.The term <i>prose content</i> is defined above.There is a certain <i lang="fr">je ne sais quoi</i> in the air.
```

## In the following example, a dream sequence is marked up using i<sup>p288</sup> elements.

Raymond tried to sleep. <i>The ship sailed away on Thursday</i>, he dreamt. <i>The ship had many people aboard, including a beautiful princess called Carey. He watched her, day-in, day-out, hoping she would notice him, but she never did.</i> <i>Finally one night he picked up the courage to speak with her-</i> Raymond woke with a start as the fire alarm rang out.

Authors can use the <u>class<sup>p152</sup></u> attribute on the <u>i<sup>p288</sup></u> element to identify why the element is being used, so that if the style of a particular use (e.g. dream sequences as opposed to taxonomic terms) is to be changed at a later date, the author doesn't have to go through the entire document (or series of related documents) annotating each use.

Authors are encouraged to consider whether other elements might be more applicable than the  $1^{\frac{p288}{2}}$  element, for instance the  $em^{\frac{p257}{2}}$  element for marking up stress emphasis, or the  $dfn^{\frac{p265}{2}}$  element to mark up the defining instance of a term.

## Note

Style sheets can be used to format 1<sup>p288</sup> elements, just like any other element can be restyled. Thus, it is not the case that content in 1<sup>p288</sup> elements will necessarily be italicized.

## 4.5.21 The b element §P28

## Categories<sup>p144</sup>:

<u>Flow content<sup>p147</sup></u>. <u>Phrasing content<sup>p148</sup></u>. <u>Palpable content<sup>p148</sup></u>.

## Contexts in which this element can be used<sup>p144</sup>:

Where phrasing content<sup>p148</sup> is expected.

## Content model<sup>p144</sup>:

Phrasing content<sup>p148</sup>.

### Tag omission in text/html<sup>p144</sup>:

Neither tag is omissible.

## Content attributes p144:

Global attributes<sup>p152</sup>

### Accessibility considerations<sup>p145</sup>:

For authors.

# For implementers.

DOM interface<sup>p145</sup>:

Uses HTMLElement<sup>p140</sup>.

The <u>b<sup>p289</sup></u> element <u>represents<sup>p139</sup></u> a span of text to which attention is being drawn for utilitarian purposes without conveying any extra importance and with no implication of an alternate voice or mood, such as key words in a document abstract, product names in a review, actionable words in interactive text-driven software, or an article lede.

#### Example

The following example shows a use of the **b**<sup>p289</sup> element to highlight key words without marking them up as important:

```
The <b>frobonitor</b> and <b>barbinator</b> components are fried.
```

#### Example

In the following example, objects in a text adventure are highlighted as being special by use of the  $b^{p289}$  element.

```
You enter a small room. Your <b>sword</b> glows
brighter. A <b>rat</b> scurries past the corner wall.
```

## Example

Another case where the  $b^{p289}$  element is appropriate is in marking up the lede (or lead) sentence or paragraph. The following example shows how a <u>BBC article about kittens adopting a rabbit as their own</u> could be marked up:

```
<article>
    <h2>Kittens 'adopted' by pet rabbit</h2>
    <b class="lede">Six abandoned kittens have found an
    unexpected new mother figure - a pet rabbit.</b>
    Veterinary nurse Melanie Humble took the three-week-old
    kittens to her Aberdeen home.
[...]
```

As with the  $i^{p288}$  element, authors can use the <u>class<sup>p152</sup></u> attribute on the  $b^{p289}$  element to identify why the element is being used, so that if the style of a particular use is to be changed at a later date, the author doesn't have to go through annotating each use.

The  $b^{p289}$  element should be used as a last resort when no other element is more appropriate. In particular, headings should use the  $h1^{p213}$  to  $h6^{p213}$  elements, stress emphasis should use the  $em^{p257}$  element, importance should be denoted with the  $strong^{p258}$  element, and text marked or highlighted should use the  $mark^{p291}$  element.

### Example

The following would be *incorrect* usage:

```
<b>WARNING!</b> Do not frob the barbinator!
```

In the previous example, the correct element to use would have been  $\frac{\text{strong}^{p258}}{\text{strong}^{p258}}$ , not  $\frac{b^{p289}}{b^{p289}}$ .

## Note

Style sheets can be used to format  $b^{p^{289}}$  elements, just like any other element can be restyled. Thus, it is not the case that content in  $b^{p^{289}}$  elements will necessarily be boldened.

## 4.5.22 The u element §P29

## Categories<sup>p144</sup>:

Elow content<sup>p147</sup>. Phrasing content<sup>p148</sup>. Palpable content<sup>p148</sup>.

## Contexts in which this element can be used<sup>p144</sup>:

Where phrasing content<sup>p148</sup> is expected.

## Content model<sup>p144</sup>:

Phrasing content<sup>p148</sup>.

### Tag omission in text/html<sup>p144</sup>:

Neither tag is omissible.

## Content attributes p144:

Global attributes<sup>p152</sup>

Accessibility considerations<sup>p145</sup>: For authors. Uses <u>HTMLElement<sup>p140</sup></u>.

The  $\mu^{p290}$  element represents p139 a span of text with an unarticulated, though explicitly rendered, non-textual annotation, such as labeling the text as being a proper name in Chinese text (a Chinese proper name mark), or labeling the text as being misspelt.

In most cases, another element is likely to be more appropriate: for marking stress emphasis, the  $em^{p257}$  element should be used; for marking key words or phrases either the  $b^{p289}$  element or the mark<sup>p291</sup> element should be used, depending on the context; for marking book titles, the cite<sup>p262</sup> element should be used; for labeling text with explicit textual annotations, the ruby<sup>p267</sup> element should be used; for technical terms, taxonomic designation, transliteration, a thought, or for labeling ship names in Western texts, the  $i^{p288}$  element should be used.

## Note

The default rendering of the  $\mu^{p290}$  element in visual presentations clashes with the conventional rendering of hyperlinks (underlining). Authors are encouraged to avoid using the  $\mu^{p290}$  element where it could be confused for a hyperlink.

#### Example

In this example, a  $\underline{u}^{p290}$  element is used to mark a word as misspelt:

The <u>see</u> is full of fish.

### 4.5.23 The mark element §p29

### Categories<sup>p144</sup>:

Flow content<sup>p147</sup>. Phrasing content<sup>p148</sup>. Palpable content<sup>p148</sup>.

### Contexts in which this element can be used<sup>p144</sup>:

Where phrasing content<sup>p148</sup> is expected.

## Content model<sup>p144</sup>:

Phrasing content<sup>p148</sup>.

## Tag omission in text/html<sup>p144</sup>:

Neither tag is omissible.

### Content attributes<sup>p144</sup>:

Global attributes<sup>p152</sup>

### Accessibility considerations<sup>p145</sup>:

For authors. For implementers.

### DOM interface<sup>p145</sup>:

Uses <u>HTMLElement<sup>p140</sup></u>.

The mark<sup>p291</sup> element represents<sup>p139</sup> a run of text in one document marked or highlighted for reference<sup>p139</sup> purposes, due to its relevance in another context. When used in a quotation or other block of text referred to from the prose, it indicates a highlight that was not originally present but which has been added to bring the reader's attention to a part of the text that might not have been considered important by the original author when the block was originally written, but which is now under previously unexpected scrutiny. When used in the main prose of a document, it indicates a part of the document that has been highlighted due to its likely relevance to the user's current activity.

#### Example

This example shows how the mark<sup>p291</sup> element can be used to bring attention to a particular part of a quotation:</sup>

```
Consider the following quote:
<blockquote lang="en-GB">
    Look around and you will find, no-one's really
    <mark>colour</mark> blind.
</blockquote>
As we can tell from the <em>spelling</em> of the word,
the person writing this quote is clearly not American.
```

(If the goal was to mark the element as misspelt, however, the up290 element, possibly with a class, would be more appropriate.)

### Example

Another example of the mark<sup>p291</sup> element is highlighting parts of a document that are matching some search string. If someone looked at a document, and the server knew that the user was searching for the word "kitten", then the server might return the document with one paragraph modified as follows:

```
I also have some <mark>kitten</mark>s who are visiting me
these days. They're really cute. I think they like my garden! Maybe I
should adopt a <mark>kitten</mark>.
```

### Example

In the following snippet, a paragraph of text refers to a specific part of a code fragment.

```
The highlighted part below is where the error lies:
<code>var i: Integer;
begin
    i := <mark>1.1</mark>;
end.</code>
```

This is separate from syntax highlighting, for which span<sup>225</sup> is more appropriate. Combining both, one would get:

#### Example

This is another example showing the use of  $mark^{p291}$  to highlight a part of quoted text that was originally not emphasized. In this example, common typographic conventions have led the author to explicitly style  $mark^{p291}$  elements in quotes to render in italics.

```
<style>

blockquote mark, q mark {

   font: inherit; font-style: italic;

   text-decoration: none;

   background: transparent; color: inherit;

}

.bubble em {

   font: inherit; font-size: larger;

   text-decoration: underline;

}

</style>

<article>

<hl>She knew</hl>

color: inherit; font-size: larger;

   text-decoration: underline;

}

</style>

<article>

<hl>She knew</hl>

color: inherit; font-size: larger;

   text-decoration: underline;

}

</style>

<article>

<hl>She knew</hl>

clockquote>
```

```
I didn't <em>want</em> to believe. <mark>Of course
on some level I realized it was a known-plaintext attack.</mark> But I
couldn't admit it until I saw for myself.
</blockquote>
(Emphasis mine.) I thought that was great. It's so pedantic, yet it
explains everything neatly.
</article>
```

Note, incidentally, the distinction between the  $em^{p257}$  element in this example, which is part of the original text being quoted, and the mark<sup>p291</sup> element, which is highlighting a part for comment.

### Example

The following example shows the difference between denoting the *importance* of a span of text (strong<sup>p258</sup>) as opposed to denoting the *relevance* of a span of text (mark<sup>p291</sup>). It is an extract from a textbook, where the extract has had the parts relevant to the exam highlighted. The safety warnings, important though they may be, are apparently not relevant to the exam.

```
<h3>Wormhole Physics Introduction</h3>
<mark>A wormhole in normal conditions can be held open for a
maximum of just under 39 minutes.</mark> Conditions that can increase
the time include a powerful energy source coupled to one or both of
the gates connecting the wormhole, and a large gravity well (such as a
black hole).
<mark>Momentum is preserved across the wormhole. Electromagnetic
radiation can travel in both directions through a wormhole,
but matter cannot.</mark>
When a wormhole is created, a vortex normally forms.
<strong>Warning: The vortex caused by the wormhole opening will
annihilate anything in its path.</strong> Vortexes can be avoided when
using sufficiently advanced dialing technology.
```

```
<mark>An obstruction in a gate will prevent it from accepting a wormhole connection.
```

## 4.5.24 The bdi element § P29

#### Categories<sup>p144</sup>:

Elow content<sup>p147</sup>. Phrasing content<sup>p148</sup>. Palpable content<sup>p148</sup>.

#### Contexts in which this element can be used<sup>p144</sup>:

Where phrasing content  $p^{148}$  is expected.

### Content model<sup>p144</sup>:

Phrasing content<sup>p148</sup>.

### Tag omission in text/html<sup>p144</sup>:

Neither tag is omissible.

## Content attributes<sup>p144</sup>:

Global attributes<sup>p152</sup> Also, the dir<sup>p158</sup> global attribute has special semantics on this element.

## Accessibility considerations P145:

For authors.

### **DOM interface**<sup>p145</sup>:

Uses <u>HTMLElement <sup>p140</sup></u>.

The  $bdi^{p293}$  element represents <sup>p139</sup> a span of text that is to be isolated from its surroundings for the purposes of bidirectional text formatting. [BIDI]<sup>p1455</sup>

### Note

The dir<sup>p158</sup> global attribute defaults to auto<sup>p158</sup> on this element (it never inherits from the parent element like with other elements).

## Note

This element has rendering requirements involving the bidirectional algorithm<sup>p167</sup>.

## Example

This element is especially useful when embedding user-generated content with an unknown directionality.

In this example, usernames are shown along with the number of posts that the user has submitted. If the <u>bdi<sup>p293</sup></u> element were not used, the username of the Arabic user would end up confusing the text (the bidirectional algorithm would put the colon and the number "3" next to the word "User" rather than next to the word "posts").

```
ul>
li>User <bdi>jcranmer</bdi>: 12 posts.
li>User <bdi>hober</bdi>: 5 posts.
li>User <bdi>! ______
li>User <bdi>
/______
```

- User jcranmer: 12 posts.
- User hober: 5 posts.
- User إيان: 3 posts.

When using the bdi<sup>p293</sup> element, the username acts as expected.

- User jcranmer: 12 posts.
- User hober: 5 posts.
- User 3 إيان: posts.

If the  $bdi^{p293}$  element were to be replaced by a  $b^{p289}$  element, the username would confuse the bidirectional algorithm and the third bullet would end up saying "User 3 :", followed by the Arabic name (right-to-left), followed by "posts" and a period.

## 4.5.25 The bdo element § P29

## Categories<sup>p144</sup>:

Elow content<sup>p147</sup>. Phrasing content<sup>p148</sup>. Palpable content<sup>p148</sup>.

### Contexts in which this element can be used<sup>p144</sup>:

Where phrasing content<sup>p148</sup> is expected.

### Content model<sup>p144</sup>:

Phrasing content<sup>p148</sup>.

### Tag omission in text/html<sup>p144</sup>:

Neither tag is omissible.

### Content attributes<sup>p144</sup>:

<u>Global attributes<sup>p152</sup></u> Also, the <u>dir<sup>p158</sup></u> global attribute has special semantics on this element.

## Accessibility considerations<sup>p145</sup>:

For authors. For implementers.

#### DOM interface<sup>p145</sup>:

Uses HTMLElement<sup>p140</sup>.

The <u>bdo<sup>p294</sup></u> element <u>represents<sup>p139</sup></u> explicit text directionality formatting control for its children. It allows authors to override the Unicode bidirectional algorithm by explicitly specifying a direction override. [BIDI]<sup>p1455</sup>

Authors must specify the  $dir^{p158}$  attribute on this element, with the value  $ltr^{p158}$  to specify a left-to-right override and with the value  $rtl^{p158}$  to specify a right-to-left override. The <u>auto<sup>p158</sup></u> value must not be specified.

## Note

This element has rendering requirements involving the bidirectional algorithm<sup>p167</sup>.

4.5.26 The span element § <sup>p29</sup>	
Categories <sup>p144</sup> :	
Flow content <sup>p147</sup> . Phrasing content <sup>p148</sup> . Palpable content <sup>p148</sup> .	
Contexts in which this element can be used <sup>p144</sup> :	
Where phrasing content <sup>p148</sup> is expected.	
Content model <sup>p144</sup> :	
Phrasing content <sup>p148</sup> .	
Tag omission in text/html <sup>p144</sup> :	
Neither tag is omissible.	
Content attributes <sup>p144</sup> :	
Global attributes <sup>p152</sup>	
Accessibility considerations <sup>p145</sup> :	
For authors.	
For implementers.	
DOM interface <sup>p145</sup> :	
(IDL [Exposed=Window]	
<pre>interface HTMLSpanElement : HTMLElement {</pre>	
[ <u>HTMLConstructor</u> ] constructor();	

};

The span<sup>p295</sup> element doesn't mean anything on its own, but can be useful when used together with the <u>global attributes<sup>p152</sup></u>, e.g. class<sup>p152</sup>, lang<sup>p155</sup>, or <u>dir<sup>p158</sup></u>. It represents<sup>p139</sup> its children.

## Example

In this example, a code fragment is marked up using span<sup>p295</sup> elements and class<sup>p152</sup> attributes so that its keywords and identifiers can be color-coded from CSS:

```
<code class="lang-c"><span class="keyword">for</span> (<span class="ident">j</span> = 0;
<span class="ident">j</span> &lt; 256; <span class="ident">j</span>++) {
  <span class="ident">i t3</span> = (<span class="ident">i t3</span> & 0x1fff) | (<span)</pre>
```

```
class="ident">j</span> &lt;&lt; 17);
   <span class="ident">i_t6</span> = (((((((<span class="ident">i_t3</span> >> 3) ^ <span
class="ident">i_t3</span>) >> 1) ^ <span class="ident">i_t3</span>) >> 8) ^ <span
class="ident">i_t3</span>) >> 5) & 0xff;
   <span class="keyword">if</span> (<span class="ident">i_t6</span> == <span
class="ident">i_t1</span>)
   <span class="keyword">break</span>;
}</code>
```

4.5.27 The br element $\S^{p29}_{6}$	
Categories <sup>p144</sup> :	
Flow content <sup>p147</sup> .	
Phrasing content <sup>p148</sup> .	
Contexts in which this element can be used <sup>p144</sup> :	
Where <u>phrasing content</u> <sup>p148</sup> is expected.	
Content model <sup>p144</sup> :	
Nothing <sup>p146</sup> .	
Tag omission in text/html <sup>p144</sup> :	
No end tag $p^{1243}$ .	
Content attributes <sup>p144</sup> :	
Global attributes <sup>p152</sup>	
Accessibility considerations <sup>p145</sup> :	
For authors.	
For implementers.	
DOM interface <sup>p145</sup> :	
(IDL [Exposed=Window]	
interface HTMLBRElement : HTMLElement {	
[HTMLConstructor] constructor();	
<pre>// also has obsolete members };</pre>	
37	

The <u>br<sup>p296</sup></u> element <u>represents<sup>p139</sup></u> a line break.

### Note

While line breaks are usually represented in visual media by physically moving subsequent text to a new line, a style sheet or user agent would be equally justified in causing line breaks to be rendered in a different manner, for instance as green dots, or as extra spacing.

br<sup>p296</sup> elements must be used only for line breaks that are actually part of the content, as in poems or addresses.

### Example

The following example is correct usage of the  $br^{p296}$  element:

```
P. Sherman<br>
42 Wallaby Way<br>
Sydney
```

br<sup>p296</sup> elements must not be used for separating thematic groups in a paragraph.

### Example

The following examples are non-conforming, as they abuse the  $br^{p296}$  element:

```
<a ...>34 comments.</a><br><a ...>Add a comment.</a><label>Name: <input name="name"></label><br><label>Address: <input name="address"></label>
```

Here are alternatives to the above, which are correct:

```
<a ...>34 comments.
<a ...>Add a comment.
<label>Name: <input name="name"></label>
<label>Address: <input name="address"></label>
```

If a paragraph  $p^{150}$  consists of nothing but a single  $br^{p296}$  element, it represents a placeholder blank line (e.g. as in a template). Such blank lines must not be used for presentation purposes.

Any content inside  $br^{p296}$  elements must not be considered part of the surrounding text.

Note	
This element has rendering requirements involving the bidirectional algorithm <sup>p167</sup> .	

## 4.5.28 The wbr element § P29

## Categories<sup>p144</sup>:

<u>Flow content<sup>p147</sup></u>. <u>Phrasing content<sup>p148</sup></u>.

### Contexts in which this element can be used<sup>p144</sup>:

Where phrasing content<sup>p148</sup> is expected.

## Content model<sup>p144</sup>:

Nothing<sup>p146</sup>.

### Tag omission in text/html<sup>p144</sup>:

No end tag<sup>p1243</sup>.

## Content attributes<sup>p144</sup>:

Global attributes<sup>p152</sup>

## Accessibility considerations<sup>p145</sup>:

For authors. For implementers.

## DOM interface<sup>p145</sup>:

Uses <u>HTMLElement<sup>p140</sup></u>.

The wbr<sup>p297</sup> element represents<sup>p139</sup> a line break opportunity.

#### Example

In the following example, someone is quoted as saying something which, for effect, is written as one long word. However, to ensure that the text can be wrapped in a readable fashion, the individual words in the quote are separated using a <u>wbr<sup>p297</sup></u> element.

So then she pointed at the tiger and screamed "there<wbr>is<wbr>no<wbr>way<wbr>you<wbr>are<wbr>ever<wbr>going<wbr>to<wbr>catch<wbr>me"! Any content inside wbr<sup>p297</sup> elements must not be considered part of the surrounding text.

## Example

```
var wbr = document.createElement("wbr");
wbr.textContent = "This is wrong";
document.body.appendChild(wbr);
```

Note

*This element has rendering requirements involving the bidirectional algorithm*<sup>*p167</sup>.*</sup>

## 4.5.29 Usage summary $\delta^{p^{29}}$

This section is non-normative.

Element	Purpose	Example		
a <sup>p254</sup>	Hyperlinks	Visit my <a href="drinks.html">drinks</a> page.		
em <sup>p257</sup>	Stress emphasis	I must say I <em>adore</em> lemonade.		
strong <sup>p258</sup>	Importance	This tea is <strong>very hot</strong> .		
small <sup>p259</sup>	Side comments	These grapes are made into wine. <small>Alcohol is addictive.</small>		
<u>S</u> <sup>p261</sup>	Inaccurate text	Price: <s>f4.50</s> f2.00!		
cite <sup>p262</sup>	Titles of works	The case <cite>Hugo v. Danielle</cite> is relevant here.		
q <u>p263</u>	Quotations	The judge said $<\!\!q\!\!>\!\!You$ can drink water from the fish tank <math display="inline" \!q\!\!> but advised against it.		
dfn <sup>p265</sup>	Defining instance	The term <dfn>organic food</dfn> refers to food produced without synthetic chemicals.		
abbr <sup>p266</sup>	Abbreviations	Organic food in Ireland is certified by the <abbr title="Irish Organic Farmers and Growers Association">IOFGA</abbr> .		
<u>ruby<sup>p267</sup></u> , rt <sup>p273</sup> , rp <sup>p274</sup>	Ruby annotations	<ruby> 0J <rp>(<rt>0range Juice<rp>)</rp></rt></rp></ruby>		
data <sup>p275</sup>	Machine-readable equivalent	Available starting today! <data value="UPC:022014640201">North Coast Organic Apple Cider</data>		
time <sup>p276</sup>	Machine-readable equivalent of date- or time-related data	Available starting on <time datetime="2011-11-18">November 18th</time> !		
code <sup>p283</sup>	Computer code	The <code>fruitdb</code> program can be used for tracking fruit production.		
var <sup>p284</sup>	Variables	If there are <var>n</var> fruit in the bowl, at least <var>n</var> ÷2 will be ripe.		
samp <sup>p285</sup>	Computer output	The computer said <samp>Unknown error -3</samp> .		
<u>kbd</u> <sup>p286</sup>	User input	Hit <kbd>F1</kbd> to continue.		
<u>sub<sup>p287</sup></u>	Subscripts	Water is H <sub>2</sub> 0.		
sup <sup>p287</sup>	Superscripts	The Hydrogen in heavy water is usually <sup>2</sup> H.		
i <sup>p288</sup>	Alternative voice	Lemonade consists primarily of <i>Citrus limon</i> .		
b <sup>_p289</sup>	Keywords	Take a <b>lemon</b> and squeeze it with a <b>juicer</b> .		
<u>ц<sup>р290</sup></u>	Annotations	The mixture of apple juice and <u class="spelling">eldeflower</u> juice is very pleasant.		
mark <sup>p291</sup>	Highlight	Elderflower cordial, with one <mark>part</mark> cordial to ten <mark>part</mark> s water, stands a <mark>part</mark> from the rest.		
bdi <sup>p293</sup>	Text directionality isolation	The recommended restaurant is <bdi lang="">My Juice Café (At The Beach)</bdi> .		

Element	Purpose	Example	
bdo <sup>p294</sup>	Text directionality formatting	The proposal is to write English, but in reverse order. "Juice" would become " <bdo </bdo  dir=rtl>Juice">	
span <sup>p295</sup>	Other	In French we call it < <mark>span lang="fr"&gt;sirop de sureau</mark> .	
<u>br<sup>p296</sup></u>	Line break	Simply Orange Juice Company Apopka, FL 32703 U.S.A.	
<u>wbr<sup>p297</sup></u>	Line breaking opportunity	www.simply <wbr/> orange <wbr/> juice.com	

## 4.6 Links §<sup>p29</sup>

## 4.6.1 Introduction §<sup>p29</sup>

Links are a conceptual construct, created by  $a^{p254}$ ,  $area^{p468}$ ,  $form^{p510}$ , and  $link^{p174}$  elements, that  $represent^{p139}$  a connection between two resources, one of which is the current Document<sup>p128</sup>. There are three kinds of links in HTML:

## Links to external resources

These are links to resources that are to be used to augment the current document, generally automatically processed by the user agent. All <u>external resource links<sup>p299</sup></u> have a <u>fetch and process the linked resource<sup>p180</sup></u> algorithm which describes how the resource is obtained.

## Hyperlinks

These are links to other resources that are generally exposed to the user by the user agent so that the user can cause the user agent to <u>navigate<sup>p1003</sup></u> to those resources, e.g. to visit them in a browser or download them.

### Internal resource links

These are links to resources within the current document, used to give those resources special meaning or behavior.

For  $link^{p174}$  elements with an <u>href<sup>p175</sup></u> attribute and a <u>rel<sup>p175</sup></u> attribute, links must be created for the keywords of the <u>rel<sup>p175</sup></u> attribute, as defined for those keywords in the <u>link types<sup>p310</sup></u> section.

Similarly, for  $a^{p254}$  and  $area^{p468}$  elements with an  $href^{p299}$  attribute and a  $rel^{p300}$  attribute, links must be created for the keywords of the  $rel^{p300}$  attribute as defined for those keywords in the link types<sup>p310</sup> section. Unlike link<sup>p174</sup> elements, however,  $a^{p254}$  and  $area^{p468}$  elements with an  $href^{p299}$  attribute that either do not have a  $rel^{p300}$  attribute, or whose  $rel^{p300}$  attribute has no keywords that are defined as specifying hyperlinks<sup>p299</sup>, must also create a hyperlink<sup>p299</sup>. This implied hyperlink has no special meaning (it has no link type<sup>p310</sup>) beyond linking the element's node document to the resource given by the element's  $href^{p299}$  attribute.

Similarly, for <u>form<sup>p510</sup></u> elements with a <u>rel<sup>p512</sup></u> attribute, links must be created for the keywords of the <u>rel<sup>p512</sup></u> attribute as defined for those keywords in the <u>link types<sup>p310</sup></u> section. <u>form<sup>p510</sup></u> elements that do not have a <u>rel<sup>p512</sup></u> attribute, or whose <u>rel<sup>p512</sup></u> attribute has no keywords that are defined as specifying <u>hyperlinks<sup>p299</sup></u>, must also create a <u>hyperlink<sup>p299</sup></u>.

A hyperlink<sup>p299</sup> can have one or more hyperlink annotations that modify the processing semantics of that hyperlink.

## 4.6.2 Links created by $a^{p254}$ and $area^{p468}$ elements $S^{p29}$

The **href** attribute on a<sup>p254</sup> and area<sup>p468</sup> elements must have a value that is a valid URL potentially surrounded by spaces<sup>p95</sup>.

## Note

The <u>href</u><sup>p299</sup> attribute on  $a^{p254}$  and <u>area<sup>p468</sup></u> elements is not required; when those elements do not have <u>href</u><sup>p299</sup> attributes they do not create hyperlinks.

The **target** attribute, if present, must be a <u>valid navigable target name or keyword <sup>p985</sup></u>. It gives the name of the <u>navigable <sup>p978</sup></u> that will be used. User agents use this name when <u>following hyperlinks <sup>p306</sup></u>.

The **download** attribute, if present, indicates that the author intends the hyperlink to be used for <u>downloading a resource<sup>p307</sup></u>. The attribute may have a value; the value, if any, specifies the default filename that the author recommends for use in labeling the resource in a local file system. There are no restrictions on allowed values, but authors are cautioned that most file systems have

limitations with regard to what punctuation is supported in filenames, and user agents are likely to adjust filenames accordingly.

The **ping** attribute, if present, gives the URLs of the resources that are interested in being notified if the user follows the hyperlink. The value must be a <u>set of space-separated tokens<sup>p93</sup></u>, each of which must be a <u>valid non-empty URL<sup>p94</sup></u> whose <u>scheme</u> is an <u>HTTP(S)</u> <u>scheme</u>. The value is used by the user agent for <u>hyperlink auditing<sup>p309</sup></u>.

The **rel** attribute on  $a^{p254}$  and  $area^{p468}$  elements controls what kinds of links the elements create. The attribute's value must be an <u>unordered set of unique space-separated tokens<sup>p93</sup></u>. The <u>allowed keywords and their meanings<sup>p310</sup></u> are defined below.

rel<sup>p300</sup>'s supported tokens are the keywords defined in HTML link types<sup>p310</sup> which are allowed on  $a^{p254}$  and  $area^{p468}$  elements, impact the processing model, and are supported by the user agent. The possible supported tokens are noreferrer<sup>p322</sup>, noopener<sup>p321</sup>, and opener<sup>p322</sup>. rel<sup>p300</sup>'s supported tokens must only include the tokens from this list that the user agent implements the processing model for.

The <u>rel<sup>p300</sup></u> attribute has no default value. If the attribute is omitted or if none of the values in the attribute are recognized by the user agent, then the document has no particular relationship with the destination resource other than there being a hyperlink between the two.

The **hreflang** attribute on a<sup>p254</sup> elements that create hyperlinks<sup>p299</sup>, if present, gives the language of the linked resource. It is purely advisory. The value must be a valid BCP 47 language tag. [BCP47]<sup>p1455</sup> User agents must not consider this attribute authoritative — upon fetching the resource, user agents must use only language information associated with the resource to determine its language, not metadata included in the link to the resource.

The **type** attribute, if present, gives the <u>MIME type</u> of the linked resource. It is purely advisory. The value must be a <u>valid MIME type</u> string. User agents must not consider the <u>type<sup>300</sup></u> attribute authoritative — upon fetching the resource, user agents must not use metadata included in the link to the resource to determine its type.

The **referrerpolicy** attribute is a <u>referrer policy attribute</u><sup>p98</sup>. Its purpose is to set the <u>referrer policy</u> used when <u>following</u> <u>hyperlinks</u><sup>p306</sup>. [REFERRERPOLICY]<sup>p1461</sup>

When an  $a^{p254}$  or  $area^{p468}$  element's activation behavior is invoked, the user agent may allow the user to indicate a preference regarding whether the hyperlink is to be used for <u>navigation<sup>p1003</sup></u> or whether the resource it specifies is to be downloaded.

In the absence of a user preference, the default should be navigation if the element has no <u>download <sup>p299</sup></u> attribute, and should be to download the specified resource if it does.

The <u>activation behavior</u> of an  $a^{p254}$  or <u>area<sup>p468</sup></u> element *element* given an event *event* is:

- 1. If *element* has no <u>href</u><sup>p299</sup> attribute, then return.
- 2. Let *hyperlinkSuffix* be null.
- 3. If element is an  $a^{p254}$  element, and event's target is an  $img^{p343}$  with an  $ismap^{p347}$  attribute specified, then:
  - 1. Let x and y be 0.
  - 2. If *event*'s *isTrusted* attribute is initialized to true, then set *x* to the distance in <u>CSS pixels</u> from the left edge of the image to the location of the click, and set *y* to the distance in <u>CSS pixels</u> from the top edge of the image to the location of the click.
  - 3. If x is negative, set x to 0.
  - 4. If y is negative, set y to 0.
  - Set hyperlinkSuffix to the concatenation of U+003F (?), the value of x expressed as a base-ten integer using <u>ASCII digits</u>, U+002C (,), and the value of y expressed as a base-ten integer using <u>ASCII digits</u>.
- 4. Let userInvolvement be event's user navigation involvement<sup>p1003</sup>.
- 5. If the user has expressed a preference to download the hyperlink, then set userInvolvement to "browser UI<sup>p1003</sup>".

### Note

That is, if the user has expressed a specific preference for downloading, this no longer counts as merely "activation<sup>p1003</sup>".

- If element has a download<sup>p299</sup> attribute, or if the user has expressed a preference to download the hyperlink, then download the hyperlink<sup>p307</sup> created by element with hyperlinkSuffix<sup>p307</sup> set to hyperlinkSuffix and userInvolvement<sup>p307</sup> set to userInvolvement.
- Otherwise, <u>follow the hyperlink p306</u> created by element with <u>hyperlinkSuffix p306</u> set to hyperlinkSuffix and <u>userInvolvement p306</u> set to userInvolvement.

## 4.6.3 API for a<sup>p254</sup> and area<sup>p468</sup> elements §<sup>p30</sup>

```
IDL interface mixin HTMLHyperlinkElementUtils {
    [CEReactions] stringifier attribute USVString href;
    readonly attribute USVString origin;
    [CEReactions] attribute USVString protocol;
    [CEReactions] attribute USVString password;
    [CEReactions] attribute USVString host;
    [CEReactions] attribute USVString host;
    [CEReactions] attribute USVString port;
    [CEReactions] attribute USVString port;
    [CEReactions] attribute USVString pathname;
    [CEReactions] attribute USVString search;
    [CEReactions] attribute USVString host;
    [CEReactions] attribute USVString host;
    [CEReactions] attribute USVString port;
    [CEReactions] attribute USVString host;
    [CEReactions] attribute USVStr
```

#### For web developers (non-normative)

### hyperlink.toString()

#### hyperlink.href<sup>p302</sup>

Returns the hyperlink's URL.

Can be set, to change the URL.

## hyperlink.origin<sup>p302</sup>

Returns the hyperlink's URL's origin.

#### hyperlink.protocol<sup>p302</sup>

Returns the hyperlink's URL's scheme.

Can be set, to change the URL's scheme.

### hyperlink.username<sup>p303</sup>

Returns the hyperlink's URL's username.

Can be set, to change the URL's username.

## hyperlink.password<sup>p303</sup>

Returns the hyperlink's URL's password.

Can be set, to change the URL's password.

## hyperlink.host<sup>p303</sup>

Returns the hyperlink's URL's host and port (if different from the default port for the scheme).

Can be set, to change the URL's host and port.

## hyperlink.hostname<sup>p304</sup>

Returns the hyperlink's URL's host.

Can be set, to change the URL's host.

### hyperlink.port<sup>p304</sup>

Returns the hyperlink's URL's port.

Can be set, to change the URL's port.

## hyperlink.pathname<sup>p304</sup>

Returns the hyperlink's URL's path.

Can be set, to change the URL's path.

### hyperlink.search<sup>p305</sup>

Returns the hyperlink's URL's query (includes leading "?" if non-empty).

Can be set, to change the URL's query (ignores leading "?").

## hyperlink.hash<sup>p305</sup>

Returns the hyperlink's URL's fragment (includes leading "#" if non-empty).

Can be set, to change the URL's fragment (ignores leading "#").

An element implementing the HTMLHyperlinkElementUtils<sup>p301</sup> mixin has an associated **url** (null or a URL). It is initially null.

An element implementing the <u>HTMLHyperlinkElementUtils<sup>p301</sup></u> mixin has an associated **set the url** algorithm, which runs these steps:

- 1. Set this element's  $url^{p302}$  to null.
- 2. If this element's  $href^{p299}$  content attribute is absent, then return.
- Let *url* be the result of <u>encoding-parsing a URL<sup>p96</sup></u> given this element's <u>href<sup>p299</sup></u> content attribute's value, relative to this element's <u>node document</u>.
- 4. If *url* is not failure, then set this element's  $url^{p302}$  to *url*.

When elements implementing the HTMLHyperlinkElementUtils<sup>p301</sup> mixin are created, and whenever those elements have their <u>href<sup>p299</sup></u> content attribute set, changed, or removed, the user agent must <u>set the url<sup>p302</sup></u>.</u></sup></u></sup>

### Note

This is only observable for **blob**: URLs as parsing them involves a **Blob URL Store** lookup.

An element implementing the <u>HTMLHyperlinkElementUtils<sup>p301</sup></u> mixin has an associated **reinitialize url** algorithm, which runs these steps:

- 1. If element's url<sup>p302</sup> is non-null, its scheme is "blob", and it has an opaque path, then terminate these steps.
- 2. <u>Set the url<sup>p302</sup></u>.

To **update href**, set the element's <u>href<sup>p299</sup></u> content attribute's value to the element's <u>url<sup>p302</sup></u>, <u>serialized</u>.

The **href** getter steps are:

- 1. <u>Reinitialize url<sup>p302</sup></u>.
- 2. Let url be this's  $url^{p302}$ .
- 3. If *url* is null and <u>this</u> has no <u>href<sup>p299</sup></u> content attribute, return the empty string.
- 4. Otherwise, if *url* is null, return this's href<sup>p299</sup> content attribute's value.
- 5. Return *url*, serialized.

The <u>href  $p^{302}$ </u> setter steps are to set <u>this</u>'s <u>href  $p^{299}$ </u> content attribute's value to the given value.

The origin getter steps are:

- 1. Reinitialize url<sup>p302</sup>.
- 2. If this's url<sup>p302</sup> is null, return the empty string.
- 3. Return the <u>serialization<sup>p890</sup></u> of <u>this</u>'s <u>url<sup>p302</sup></u>'s <u>origin</u>.

The **protocol** getter steps are:

- 1. Reinitialize url<sup>p302</sup>.
- 2. If this's url<sup>p302</sup> is null, return ":".
- 3. Return this's url<sup>p302</sup>'s scheme, followed by ":".

## The protocol<sup>p302</sup> setter steps are:

- 1. Reinitialize url<sup>p302</sup>.
- 2. If this's  $url^{p302}$  is null, then return.
- 3. <u>Basic URL parse</u> the given value, followed by ":", with <u>this</u>'s <u>url</u><sup>p302</sup> as <u>url</u> and <u>scheme start state</u> as <u>state override</u>.

### Note

Because the URL parser ignores multiple consecutive colons, providing a value of "https:" (or even "https::::) is the same as providing a value of "https".

4. Update href<sup>p302</sup>.

### The **username** getter steps are:

- 1. Reinitialize url<sup>p302</sup>.
- 2. If this's url<sup>p302</sup> is null, return the empty string.
- 3. Return this's url<sup>p302</sup>'s username.

## The <u>username<sup>p303</sup></u> setter steps are:

- 1. <u>Reinitialize url<sup>p302</sup></u>.
- 2. Let url be this's  $url^{p302}$ .
- 3. If url is null or url cannot have a username/password/port, then return.
- 4. <u>Set the username</u>, given *url* and the given value.
- 5. Update href<sup>p302</sup>.

### The **password** getter steps are:

- 1. Reinitialize url<sup>p302</sup>.
- 2. Let url be this's  $url^{p302}$ .
- 3. If *url* is null, then return the empty string.
- 4. Return *url*'s <u>password</u>.

## The password<sup>p303</sup> setter steps are:

- 1. <u>Reinitialize url<sup>p302</sup></u>.
- 2. Let *url* be this's  $url^{p302}$ .
- 3. If *url* is null or *url* <u>cannot have a username/password/port</u>, then return.
- 4. <u>Set the password</u>, given *url* and the given value.
- 5. Update href<sup>p302</sup>.

## The **host** getter steps are:

- 1. Reinitialize url<sup>p302</sup>.
- 2. Let url be this's  $url^{p302}$ .
- 3. If *url* or *url*'s host is null, return the empty string.

- 4. If *url*'s port is null, return *url*'s host, serialized.
- 5. Return *url*'s host, serialized, followed by ":" and *url*'s port, serialized.

The  $host^{p303}$  setter steps are:

- 1. <u>Reinitialize url<sup>p302</sup></u>.
- 2. Let url be this's  $url^{p302}$ .
- 3. If *url* is null or *url* has an <u>opaque path</u>, then return.
- 4. <u>Basic URL parse</u> the given value, with *url* as *url* and <u>host state</u> as <u>state override</u>.
- 5. Update href<sup>p302</sup>.

The **hostname** getter steps are:

- 1. <u>Reinitialize url<sup>p302</sup></u>.
- 2. Let url be this's  $url^{p302}$ .
- 3. If *url* or *url*'s host is null, return the empty string.
- 4. Return *url*'s host, serialized.

The <u>hostname<sup>p304</sup></u> setter steps are:

- 1. Reinitialize url<sup>p302</sup>.
- 2. Let url be this's  $url^{p302}$ .
- 3. If *url* is null or *url* has an <u>opaque path</u>, then return.
- 4. Basic URL parse the given value, with url as url and hostname state as state override.
- 5. Update href<sup>p302</sup>.

### The **port** getter steps are:

- 1. <u>Reinitialize url<sup>p302</sup></u>.
- 2. Let url be this's  $url^{p302}$ .
- 3. If *url* or *url*'s <u>port</u> is null, return the empty string.
- 4. Return *url*'s port, serialized.

The **port**<sup>p304</sup> setter steps are:

- 1. <u>Reinitialize url<sup>p302</sup></u>.
- 2. Let url be this's  $url^{p302}$ .
- 3. If *url* is null or *url* <u>cannot have a username/password/port</u>, then return.
- 4. If the given value is the empty string, then set *url*'s port to null.
- 5. Otherwise, basic URL parse the given value, with url as url and port state as state override.
- 6. Update href<sup>p302</sup>.

The **pathname** getter steps are:

- 1. <u>Reinitialize url<sup>p302</sup></u>.
- 2. Let url be this's  $url^{p302}$ .
- 3. If *url* is null, then return the empty string.
- 4. Return the result of URL path serializing url.

## The pathname<sup>p304</sup> setter steps are:

- 1. Reinitialize url<sup>p302</sup>.
- 2. Let url be this's  $url^{p302}$ .
- 3. If *url* is null or *url* has an <u>opaque path</u>, then return.
- 4. Set *url*'s <u>path</u> to the empty list.
- 5. Basic URL parse the given value, with url as <u>url</u> and <u>path start state</u> as <u>state override</u>.
- 6. Update href<sup>p302</sup>.

### The **search** getter steps are:

- 1. <u>Reinitialize url<sup>p302</sup></u>.
- 2. Let url be this's  $url^{p302}$ .
- 3. If url is null, or url's query is either null or the empty string, return the empty string.
- 4. Return "?", followed by *url*'s <u>query</u>.

## The <u>search<sup>p305</sup></u> setter steps are:

- 1. Reinitialize url<sup>p302</sup>.
- 2. Let url be this's  $url^{p302}$ .
- 3. If *url* is null, terminate these steps.
- 4. If the given value is the empty string, set *url*'s <u>query</u> to null.
- 5. Otherwise:
  - 1. Let *input* be the given value with a single leading "?" removed, if any.
  - 2. Set *url*'s <u>query</u> to the empty string.
  - 3. <u>Basic URL parse</u> input, with *url* as *url* and <u>query state</u> as *state override*.
- 6. Update href<sup>p302</sup>.

## The hash getter steps are:

- 1. Reinitialize url<sup>p302</sup>.
- 2. Let url be this's  $url^{p302}$ .
- 3. If *url* is null, or *url*'s fragment is either null or the empty string, return the empty string.
- 4. Return "#", followed by *url*'s <u>fragment</u>.

## The <u>hash $p^{305}$ </u> setter steps are:

- 1. Reinitialize url<sup>p302</sup>.
- 2. Let url be this's  $url^{p302}$ .
- 3. If *url* is null, then return.
- 4. If the given value is the empty string, set *url*'s <u>fragment</u> to null.
- 5. Otherwise:
  - 1. Let *input* be the given value with a single leading "#" removed, if any.
  - 2. Set *url*'s <u>fragment</u> to the empty string.
  - 3. Basic URL parse input, with url as <u>url</u> and <u>fragment state</u> as <u>state override</u>.

6. Update href<sup>p302</sup>.

## 4.6.4 Following hyperlinks §p30

An element *element* **cannot navigate** if any of the following are true:

- element's node document is not <u>fully active <sup>p992</sup></u>; or
- element is not an <u>a<sup>p254</sup></u> element and is not <u>connected</u>.

### Note

This is also used by form submission<sup>p624</sup> for the form<sup>p510</sup> element. The exception for  $a^{p254}$  elements is for compatibility with web content.

To get an element's noopener, given an a<sup>p254</sup>, area<sup>p468</sup>, or form<sup>p510</sup> element element and a string target:

- 1. If *element*'s link types  $p^{310}$  include the <u>noopener</u> or <u>noreferrer</u> keyword, then return true.
- If element's link types<sup>p310</sup> do not include the <u>opener<sup>p322</sup></u> keyword and target is an <u>ASCII case-insensitive</u> match for "\_blank", then return true.
- 3. Return false.

To **follow the hyperlink** created by an element *subject*, given an optional *hyperlinkSuffix* (default null) and an optional *userInvolvement* (default "none<sup>p1003</sup>"):

- 1. If *subject* <u>cannot</u> <u>navigate</u><sup>p306</sup>, then return.
- 2. Let *replace* be false.
- 3. Let *targetAttributeValue* be the empty string.
- If subject is an a<sup>p254</sup> or area<sup>p468</sup> element, then set targetAttributeValue to the result of getting an element's target<sup>p173</sup> given subject.
- 5. Let *noopener* be the result of <u>getting an element's noopener</u> with *subject* and *targetAttributeValue*.
- Let targetNavigable be the first return value of applying the rules for choosing a navigable <sup>p986</sup> given targetAttributeValue, subject's node navigable <sup>p979</sup>, and noopener.
- 7. If *targetNavigable* is null, then return.
- Let urlString be the result of <u>encoding-parsing-and-serializing a URL<sup>p96</sup></u> given subject's <u>href<sup>p299</sup></u> attribute value, relative to subject's <u>node document</u>.
- 9. If *urlString* is failure, then return.
- 10. If *hyperlinkSuffix* is non-null, then append it to *urlString*.
- 11. Let *referrerPolicy* be the current state of *subject*'s referrerpolicy content attribute.
- 12. If *subject*'s link types<sup>p310</sup> includes the noreferrer<sup>p322</sup> keyword, then set *referrerPolicy* to "no-referrer".
- Navigate <sup>p1003</sup> targetNavigable to urlString using subject's node document, with <u>referrerPolicy</u> <sup>p1003</sup> set to referrerPolicy and <u>userInvolvement</u> <sup>p1003</sup> set to userInvolvement.

### Note

Unlike many other types of navigations, following hyperlinks does not have special "replace<sup>p1003</sup>" behavior for when documents are not <u>completely loaded<sup>p1052</sup></u>. This is true for both user-initiated instances of following hyperlinks, as well as script-triggered ones via, e.g., aElement.click().

## 4.6.5 Downloading resources §p30

In some cases, resources are intended for later use rather than immediate viewing. To indicate that a resource is intended to be downloaded for use later, rather than immediately used, the <u>download<sup>p299</sup></u> attribute can be specified on the <u>a<sup>p254</sup></u> or <u>area<sup>p468</sup></u> element that creates the <u>hyperlink<sup>p299</sup></u> to that resource.

The attribute can furthermore be given a value, to specify the filename that user agents are to use when storing the resource in a file system. This value can be overridden by the `Content-Disposition` HTTP header's filename parameters. [RFC6266]<sup>p1461</sup>

In cross-origin situations, the <u>download</u><sup>p299</sup> attribute has to be combined with the <u>`Content-Disposition</u>` HTTP header, specifically with the attachment disposition type, to avoid the user being warned of possibly nefarious activity. (This is to protect users from being made to download sensitive personal or confidential information without their full understanding.)

To **download the hyperlink** created by an element *subject*, given an optional *hyperlinkSuffix* (default null) and an optional *userInvolvement* (default "none<sup>p1003</sup>"):

- 1. If *subject* <u>cannot</u> <u>navigate</u><sup>p306</sup>, then return.
- If subject's node document's active sandboxing flag set<sup>p908</sup> has the sandboxed downloads browsing context flag<sup>p907</sup> set, then return.
- Let urlString be the result of <u>encoding-parsing-and-serializing a URL<sup>p96</sup></u> given subject's <u>href<sup>p299</sup></u> attribute value, relative to subject's <u>node document</u>.
- 4. If *urlString* is failure, then return.
- 5. If *hyperlinkSuffix* is non-null, then append it to *urlString*.
- 6. If *userInvolvement* is not "browser UI<sup>p1003</sup>", then:
  - 1. Assert: *subject* has a <u>download</u><sup>p299</sup> attribute.
  - 2. Let navigation be subject's relevant global object<sup>p1071</sup>'s navigation API<sup>p944</sup>.
  - 3. Let *filename* be the value of *subject*'s <u>download</u><sup>p299</sup> attribute.
  - Let continue be the result of firing a download request navigate event<sup>p966</sup> at navigation with <u>destinationURL<sup>p966</sup></u> set to urlString, <u>userInvolvement<sup>p966</sup></u> set to userInvolvement, and <u>filename<sup>p966</sup></u> set to filename.
  - 5. If *continue* is false, then return.
- 7. Run these steps in parallel<sup>p43</sup>:
  - 1. Optionally, the user agent may abort these steps, if it believes doing so would safeguard the user from a potentially hostile download.
  - Let request be a new request whose URL is urlString, client is entry settings object<sup>p1067</sup>, initiator is "download", destination is the empty string, and whose synchronous flag and use-URL-credentials flag are set.
  - 3. Handle the result of <u>fetching</u> request as a download<sup>p307</sup>.

When a user agent is to handle a resource obtained from a fetch **as a download**, it should provide the user with a way to save the resource for later use, if a resource is successfully obtained. Otherwise, it should report any problems downloading the file to the user.

If the user agent needs a filename for a resource being handled as a download <sup>p307</sup>, it should select one using the following algorithm.

### **∆Warning**!

This algorithm is intended to mitigate security dangers involved in downloading files from untrusted sites, and user agents are strongly urged to follow it.

- 1. Let *filename* be the undefined value.
- If the resource has a <u>Content-Disposition</u> header, that header specifies the attachment disposition type, and the header includes filename information, then let *filename* have the value specified by the header, and jump to the step labeled sanitize below. [RFC6266]<sup>p1461</sup>

- Let interface origin be the origin of the Document<sup>p128</sup> in which the download<sup>p307</sup> or navigate<sup>p1003</sup> action resulting in the download was initiated, if any.
- 4. Let *resource origin* be the <u>origin<sup>p890</sup></u> of the URL of the resource being downloaded, unless that URL's <u>scheme</u> component is data, in which case let *resource origin* be the same as the *interface origin*, if any.
- 5. If there is no *interface origin*, then let *trusted operation* be true. Otherwise, let *trusted operation* be true if *resource origin* is the <u>same origin</u><sup>p891</sup> as *interface origin*, and false otherwise.
- If trusted operation is true and the resource has a <u>Content-Disposition</u> header and that header includes filename information, then let *filename* have the value specified by the header, and jump to the step labeled *sanitize* below.
   [RFC6266]<sup>p1461</sup>
- 7. If the download was not initiated from a hyperlink<sup>p299</sup> created by an a<sup>p254</sup> or area<sup>p468</sup> element, or if the element of the hyperlink<sup>p299</sup> from which it was initiated did not have a download<sup>p299</sup> attribute when the download was initiated, or if there was such an attribute but its value when the download was initiated was the empty string, then jump to the step labeled *no proposed filename*.
- Let proposed filename have the value of the <u>download <sup>p299</sup></u> attribute of the element of the <u>hyperlink <sup>p299</sup></u> that initiated the download at the time the download was initiated.
- 9. If trusted operation is true, let filename have the value of proposed filename, and jump to the step labeled sanitize below.
- If the resource has a <u>Content-Disposition</u> header and that header specifies the attachment disposition type, let *filename* have the value of *proposed filename*, and jump to the step labeled *sanitize* below. [RFC6266]<sup>p1461</sup>
- 11. *No proposed filename*: If *trusted operation* is true, or if the user indicated a preference for having the resource in question downloaded, let *filename* have a value derived from the URL of the resource in an <u>implementation-defined</u> manner, and jump to the step labeled *sanitize* below.
- 12. Let *filename* be set to the user's preferred filename or to a filename selected by the user agent, and jump to the step labeled *sanitize* below.

### <sup>▲</sup>Warning!

If the algorithm reaches this step, then a download was begun from a different origin than the resource being downloaded, and the origin did not mark the file as suitable for downloading, and the download was not initiated by the user. This could be because a download<sup>p299</sup> attribute was used to trigger the download, or because the resource in question is not of a type that the user agent supports.

This could be dangerous, because, for instance, a hostile server could be trying to get a user to unknowingly download private information and then re-upload it to the hostile server, by tricking the user into thinking the data is from the hostile server.

Thus, it is in the user's interests that the user be somehow notified that the resource in question comes from quite a different source, and to prevent confusion, any suggested filename from the potentially hostile interface origin should be ignored.

- 13. *Sanitize*: Optionally, allow the user to influence *filename*. For example, a user agent could prompt the user for a filename, potentially providing the value of *filename* as determined above as a default value.
- 14. Adjust *filename* to be suitable for the local file system.

## Example

For example, this could involve removing characters that are not legal in filenames, or trimming leading and trailing whitespace.

- 15. If the platform conventions do not in any way use <u>extensions<sup>p309</sup></u> to determine the types of file on the file system, then return *filename* as the filename.
- 16. Let claimed type be the type given by the resource's <u>Content-Type metadata<sup>p97</sup></u>, if any is known. Let named type be the type given by filename's <u>extension<sup>p309</sup></u>, if any is known. For the purposes of this step, a type is a mapping of a <u>MIME type</u> to an <u>extension<sup>p309</sup></u>.
- 17. If *named type* is consistent with the user's preferences (e.g., because the value of *filename* was determined by prompting the user), then return *filename* as the filename.
- 18. If *claimed type* and *named type* are the same type (i.e., the type given by the resource's <u>Content-Type metadata<sup>p97</sup></u> is

consistent with the type given by *filename*'s extension<sup>p309</sup>), then return *filename* as the filename.

19. If the *claimed type* is known, then alter *filename* to add an extension  $p^{309}$  corresponding to *claimed type*.

Otherwise, if *named type* is known to be potentially dangerous (e.g. it will be treated by the platform conventions as a native executable, shell script, HTML application, or executable-macro-capable document) then optionally alter *filename* to add a known-safe extension<sup>p309</sup> (e.g. ".txt").

## Note

This last step would make it impossible to download executables, which might not be desirable. As always, implementers are forced to balance security and usability in this matter.

20. Return *filename* as the filename.

For the purposes of this algorithm, a file **extension** consists of any part of the filename that platform conventions dictate will be used for identifying the type of the file. For example, many operating systems use the part of the filename following the last dot (".") in the filename to determine the type of the file, and from that the manner in which the file is to be opened or executed.

User agents should ignore any directory or path information provided by the resource itself, its <u>URL</u>, and any <u>download</u><sup>p299</sup> attribute, in deciding where to store the resulting file in the user's file system.

## 4.6.6 Hyperlink auditing $S^{p30}$

If a hyperlink<sup>p299</sup> created by an  $a^{p254}$  or area<sup>p468</sup> element has a ping<sup>p300</sup> attribute, and the user follows the hyperlink, and the value of the element's href<sup>p299</sup> attribute can be parsed<sup>p96</sup>, relative to the element's node document, without failure, then the user agent must take the ping<sup>p300</sup> attribute's value, split that string on ASCII whitespace, parse<sup>p96</sup> each resulting token, relative to the element's node document, and then run these steps for each resulting URL ping URL, ignoring when parsing returns failure:

- 1. If *ping URL*'s <u>scheme</u> is not an <u>HTTP(S) scheme</u>, then return.
- 2. Optionally, return. (For example, the user agent might wish to ignore any or all ping URLs in accordance with the user's expressed preferences.)
- 3. Let *settingsObject* be the element's <u>node document</u>'s <u>relevant settings object</u><sup>p1071</sup>.
- 4. Let request be a new request whose URL is ping URL, method is `POST`, header list is « (`Content-Type<sup>p97</sup>`, `text/ping<sup>p1427</sup>`) », body is `PING`, client is settingsObject, destination is the empty string, credentials mode is "include", referrer is "no-referrer", and whose use-URL-credentials flag is set, and whose initiator type is "ping".
- 5. Let *target URL* be the result of <u>encoding-parsing-and-serializing a URL<sup>p96</sup></u> given the element's <u>href<sup>p299</sup></u> attribute's value, relative to the element's <u>node document</u>, and then:
  - → If the URL of the Document<sup>p128</sup> object containing the hyperlink being audited and ping URL have the same origin<sup>p891</sup>
  - → If the origins are different, but the <u>scheme</u> of the <u>URL</u> of the <u>Document<sup>p128</sup></u> containing the hyperlink being audited is not "https"

*request* must include a  $Ping-From^{p310}$  header with, as its value, the <u>URL</u> of the document containing the hyperlink, and a  $Ping-To^{p310}$  HTTP header with, as its value, the *target URL*.

### → Otherwise

request must include a <u>Ping-To<sup>p310</sup></u> HTTP header with, as its value, *target URL*. Note request *does not include a* <u>Ping-From<sup>p310</sup></u> *header*.

6. Fetch request.

This may be done in parallel<sup>p43</sup> with the primary fetch, and is independent of the result of that fetch.

User agents should allow the user to adjust this behavior, for example in conjunction with a setting that disables the sending of HTTP `Referer` (sic) headers. Based on the user's preferences, UAs may either ignore  $P^{45}$  the ping  $P^{300}$  attribute altogether, or selectively ignore URLs in the list (e.g. ignoring any third-party URLs); this is explicitly accounted for in the steps above.

User agents must ignore any entity bodies returned in the responses. User agents may close the connection prematurely once they start receiving a response body.

When the ping<sup>p300</sup> attribute is present, user agents should clearly indicate to the user that following the hyperlink will also cause secondary requests to be sent in the background, possibly including listing the actual target URLs.

#### Example

For example, a visual user agent could include the hostnames of the target ping URLs along with the hyperlink's actual URL in a status bar or tooltip.

### Note

The ping<sup>p300</sup> attribute is redundant with pre-existing technologies like HTTP redirects and JavaScript in allowing web pages to track which off-site links are most popular or allowing advertisers to track click-through rates.

However, the ping<sup>p300</sup> attribute provides these advantages to the user over those alternatives:

- It allows the user to see the final target URL unobscured.
- It allows the UA to inform the user about the out-of-band notifications.
- It allows the user to disable the notifications without losing the underlying link functionality.
- It allows the UA to optimize the use of available network bandwidth so that the target page loads faster.

Thus, while it is possible to track users without this feature, authors are encouraged to use the ping<sup>p300</sup> attribute so that the user agent can make the user experience more transparent.

## 4.6.6.1 The `Ping-From<sup>p310</sup>` and `Ping-To<sup>p310</sup>` headers §<sup>p31</sup>

The `Ping-From` and `Ping-To` HTTP request headers are included in hyperlink auditing <sup>p309</sup> requests. Their value is a URL, serialized.

## 4.6.7 Link types §p31

The following table summarizes the link types that are defined by this specification, by their corresponding keywords. This table is nonnormative; the actual definitions for the link types are given in the next few sections.

In this section, the term *referenced document* refers to the resource identified by the element representing the link, and the term *current document* refers to the resource within which the element representing the link finds itself.

To determine which link types apply to a  $link^{p174}$ ,  $a^{p254}$ ,  $area^{p468}$ , or  $form^{p510}$  element, the element's rel attribute must be <u>split on</u> <u>ASCII whitespace</u>. The resulting tokens are the keywords for the link types that apply to that element.

Except where otherwise specified, a keyword must not be specified more than once per rel<sup>p300</sup> attribute.

Some of the sections that follow the table below list synonyms for certain keywords. The indicated synonyms are to be handled as specified by user agents, but must not be used in documents (for example, the keyword "copyright").

Keywords are always ASCII case-insensitive, and must be compared as such.

### Example

Thus, rel="next" is the same as rel="NEXT".

Keywords that are **body-ok** affect whether link<sup>p174</sup> elements are allowed in the body<sup>p176</sup>. The body-ok<sup>p310</sup> keywords are dnsprefetch<sup>p314</sup>, modulepreload<sup>p319</sup>, pingback<sup>p323</sup>, preconnect<sup>p323</sup>, prefetch<sup>p324</sup>, preload<sup>p324</sup>, and stylesheet<sup>p328</sup>.

New link types that are to be implemented by web browsers are to be added to this standard. The remainder can be registered as extensions  $p^{332}$ .

Link type	Effect on		body- Has`Li	Has` <u>Link</u> `	Brief description	
THE CAPE	link <sup>p174</sup>	a <sup>p254</sup> and area <sup>p468</sup>	form <sup>p510</sup>	-	processing	
alternate <sup>p312</sup>	Hyperlink <sup>p299</sup>		not allowed			Gives alternate representations of the current document.
canonical <sup>p314</sup>	Hyperlink <sup>p299</sup>	not allowed		•		Gives the preferred URL for the current document.
author <sup>p313</sup>	Hyperlink <sup>p299</sup>		not allowed			Gives a link to the author of the current document or article.
bookmark <sup>p313</sup>	not allowed	Hyperlink <sup>p299</sup>	not allowed			Gives the permalink for the nearest ancestor section.
dns-prefetch <sup>p314</sup>	External Resource <sup>p299</sup>	not allowed		Yes		Specifies that the user agent should preemptively perform DNS resolution for the target resource's origin <sup>p890</sup> .
expect <sup>p315</sup>	Internal Resource <sup>p299</sup>	not allowed				Expect an element with the target ID to appear in the current document.
external <sup>p316</sup>	not allowed	Annotation <sup>p29</sup>	9			Indicates that the referenced document is not part of the same site as the current document.
help <sup>p316</sup>	Hyperlink <sup>p299</sup>					Provides a link to context-sensitive help.
icon <sup>p316</sup>	External Resource <sup>p299</sup>	not allowed				Imports an icon to represent the current document.
<pre>manifest<sup>p318</sup></pre>	External Resource <sup>p299</sup>	not allowed				Imports or links to an application manifest. [MANIFEST] <sup>p1459</sup>
modulepreload <sup>p319</sup>	External Resource <sup>p299</sup>	not allowed		Yes		Specifies that the user agent must preemptively fetch the module script <sup>p1079</sup> and store it in the document's module map <sup>p129</sup> for later evaluation. Optionally, the module's dependencies can be fetched as well.
license <sup>p318</sup>	Hyperlink <sup>p299</sup>	•				Indicates that the main content of the current document is covered by the copyright license described by the referenced document.
next <sup>p332</sup>	Hyperlink <sup>p299</sup>				Indicates that the current document is a part of a series, and that the next document in the series is the referenced document.	
nofollow <sup>p321</sup>	not allowed	Annotation <sup>p299</sup>				Indicates that the current document's original author or publisher does not endorse the referenced document.
noopener <sup>p321</sup>	not allowed	Annotation <sup>p29</sup>	9			Creates a <u>top-level traversable<sup>p979</sup></u> with a non- <u>auxiliary browsing context<sup>p987</sup></u> if the hyperlink would otherwise create one that was auxiliary (i.e., has an appropriate <u>target<sup>p299</sup></u> attribute value).
noreferrer <sup>p322</sup>	not allowed	Annotation <sup>p29</sup>	9			No `Referer` (sic) header will be included. Additionally, has the same effect as noopener <sup><math>p321</math>.</sup>
opener <sup>p322</sup>	not allowed	Annotation <sup>p29</sup>	9			Creates an <u>auxiliary browsing context<sup>p987</sup></u> if the hyperlink would otherwise create a top-level traversable <sup>p979</sup> with a non-auxiliary browsing context <sup>p987</sup> (i.e., has "_blank" as <u>target<sup>p299</sup></u> attribute value).
pingback <sup>p323</sup>	External Resource <sup>p299</sup>	not allowed		Yes		Gives the address of the pingback server that handles pingbacks to the current document.
preconnect <sup>p323</sup>	External Resource <sup>p299</sup>	not allowed		Yes	Yes	Specifies that the user agent should preemptively connect to the target resource's origin <sup>p890</sup> .
prefetch <sup>p324</sup>	External Resource <sup>p299</sup>	not allowed		Yes		Specifies that the user agent should preemptively <u>fetch</u> and cache the target resource as it is likely to be required for a followup <u>navigation<sup>p1003</sup></u> .
preload <sup>p324</sup>	External Resource <sup>p299</sup>	not allowed		Yes	Yes	Specifies that the user agent must preemptively <u>fetch</u> and cache the target resource for current <u>navigation<sup>p1003</sup></u> according to the <u>potential destination</u> given by the <u>as<sup>p178</sup></u> attribute (and the <u>priority</u> associated with the <u>corresponding</u> <u>destination</u> ).
prev <sup>p332</sup>	Hyperlink <sup>p299</sup>				Indicates that the current document is a part of a series, and that the previous document in the series is the referenced document.	
<u>privacy-</u> policy <sup>p328</sup>	Hyperlink <sup>p299</sup>	lyperlink <sup>p299</sup> not allowed				Gives a link to information about the data collection and usage practices that apply to the current document.
search <sup>p328</sup>	Hyperlink <sup>p299</sup>					Gives a link to a resource that can be used to search through the current document and its related pages.
stylesheet <sup>p328</sup>	External Resource <sup>p299</sup>	not allowed		Yes		Imports a style sheet.
<u>tag</u> <sup>p330</sup>	not allowed	Hyperlink <sup>p299</sup>	not allowed			Gives a tag (identified by the given address) that applies to the current document.
terms-of- service <sup>p331</sup>	Hyperlink <sup>p299</sup>	•	not allowed			Gives a link to information about the agreements between the current document's provider and users who wish to use the current document.

## 4.6.7.1 Link type "alternate" § p31

The <u>alternate<sup>p312</sup></u> keyword may be used with <u>link<sup>p174</sup></u>,  $a^{p254}$ , and <u>area<sup>p468</sup></u> elements.

The meaning of this keyword depends on the values of the other attributes.

## $\Rightarrow$ If the element is a <u>link<sup>p174</sup></u> element and the <u>rel<sup>p175</sup></u> attribute also contains the keyword <u>stylesheet<sup>p328</sup></u>

The <u>alternate<sup>p312</sup></u> keyword modifies the meaning of the <u>stylesheet<sup>p328</sup></u> keyword in the way described for that keyword. The <u>alternate<sup>p312</sup></u> keyword does not create a link of its own.

### Example

Here, a set of <u>link<sup>p174</sup></u> elements provide some style sheets:

```
<!-- a persistent style sheet -->
<link rel="stylesheet" href="default.css">
<!-- the preferred alternate style sheet -->
<link rel="stylesheet" href="green.css" title="Green styles">
<!-- some alternate style sheets -->
<link rel="alternate stylesheet" href="contrast.css" title="High contrast">
<link rel="alternate stylesheet" href="big.css" title="High contrast">
<link rel="alternate stylesheet" href="big.css" title="High contrast">
<link rel="alternate stylesheet" href="wide.css" title="High contrast">
<link rel="alternate stylesheet" href="wide.css" title="High contrast">
<link rel="alternate stylesheet" href="wide.css" title="High contrast">
```

→ If the <u>alternate<sup>p312</sup></u> keyword is used with the <u>type<sup>p300</sup></u> attribute set to the value application/rss+xml or the value application/atom+xml

The keyword creates a hyperlink<sup>p299</sup> referencing a syndication feed (though not necessarily syndicating exactly the same content as the current page).

For the purposes of feed autodiscovery, user agents should consider all <u>link<sup>p174</sup></u> elements in the document with the <u>alternate<sup>p312</sup></u> keyword used and with their <u>type<sup>p300</sup></u> attribute set to the value application/rss+xml or the value application/ atom+xml. If the user agent has the concept of a default syndication feed, the first such element (in <u>tree order</u>) should be used as the default.

#### Example

The following <u>link<sup>p174</sup></u> elements give syndication feeds for a blog:

```
k rel="alternate" type="application/atom+xml" href="posts.xml" title="Cool Stuff Blog">
k rel="alternate" type="application/atom+xml" href="posts.xml?category=robots" title="Cool
Stuff Blog: robots category">
k rel="alternate" type="application/atom+xml" href="comments.xml" title="Cool Stuff Blog:
Comments">
```

Such <u>link<sup>p174</sup></u> elements would be used by user agents engaged in feed autodiscovery, with the first being the default (where applicable).

The following example offers various different syndication feeds to the user, using a p254 elements:

```
You can access the planets database using Atom feeds:

<a href="recently-visited-planets.xml" rel="alternate" type="application/
atom+xml">Recently Visited Planets</a>
<a href="known-bad-planets.xml" rel="alternate" type="application/atom+xml">Known Bad
Planets</a>
<a href="unexplored-planets.xml" rel="alternate" type="application/atom+xml">Unexplored
Planets</a>
<a href="unexplored-planets.xml" rel="alternate" type="application/atom+xml">Unexplored
Planets</a>
```

These links would not be used in feed autodiscovery.

#### → Otherwise

The keyword creates a hyperlink<sup>p299</sup> referencing an alternate representation of the current document.

The nature of the referenced document is given by the hreflang<sup>p300</sup>, and type<sup>p300</sup> attributes.

If the <u>alternate<sup>p312</sup></u> keyword is used with the <u>hreflang<sup>p300</sup></u> attribute, and that attribute's value differs from the <u>document</u> element's <u>language<sup>p156</sup></u>, it indicates that the referenced document is a translation.

If the <u>alternate<sup>p312</sup></u> keyword is used with the <u>type<sup>p300</sup></u> attribute, it indicates that the referenced document is a reformulation of the current document in the specified format.

The hreflang<sup>p300</sup> and type<sup>p300</sup> attributes can be combined when specified with the alternate<sup>p312</sup> keyword.

## Example

The following example shows how you can specify versions of the page that use alternative formats, are aimed at other languages, and that are intended for other media:

```
k rel=alternate href="/en/html" hreflang=en type=text/html title="English HTML">
k rel=alternate href="/fr/html" hreflang=fr type=text/html title="French HTML">
k rel=alternate href="/en/html/print" hreflang=en type=text/html media=print
title="English HTML (for printing)">
k rel=alternate href="/fr/html/print" hreflang=fr type=text/html media=print title="French
HTML (for printing)">
k rel=alternate href="/en/pdf" hreflang=en type=application/pdf title="English PDF">
k rel=alternate href="/en/pdf" hreflang=fr type=application/pdf title="English PDF">
k rel=alternate href="/fr/pdf" hreflang=fr type=application/pdf title="French PDF">
```

This relationship is transitive — that is, if a document links to two other documents with the link type "alternate<sup>p312</sup>", then, in addition to implying that those documents are alternative representations of the first document, it is also implying that those two documents are alternative representations of each other.

## 4.6.7.2 Link type "author" §p31

The author<sup>p313</sup> keyword may be used with link<sup>p174</sup>, a<sup>p254</sup>, and area<sup>p468</sup> elements. This keyword creates a hyperlink<sup>p299</sup>.

For <u>a<sup>p254</sup></u> and <u>area<sup>p468</sup></u> elements, the <u>author<sup>p313</sup></u> keyword indicates that the referenced document provides further information about the author of the nearest <u>article<sup>p203</sup></u> element ancestor of the element defining the hyperlink, if there is one, or of the page as a whole, otherwise.

For  $link^{p174}$  elements, the author  $p^{313}$  keyword indicates that the referenced document provides further information about the author for the page as a whole.

## Note

The "referenced document" can be, and often is, a mailto: URL giving the email address of the author. [MAILTO]<sup>p1459</sup>

**Synonyms**: For historical reasons, user agents must also treat  $link^{p174}$ ,  $a^{p254}$ , and  $area^{p468}$  elements that have a rev attribute with the value "made" as having the author p313 keyword specified as a link relationship.

## 4.6.7.3 Link type "bookmark" §<sup>p31</sup>

The <u>bookmark<sup>p313</sup></u> keyword may be used with  $a^{p254}$  and <u>area<sup>p468</sup></u> elements. This keyword creates a <u>hyperlink<sup>p299</sup></u>.

The <u>bookmark<sup>p313</sup></u> keyword gives a permalink for the nearest ancestor <u>article<sup>p203</sup></u> element of the linking element in question, or of <u>the</u> <u>section the linking element is most closely associated with<sup>p0</sup></u>, if there are no ancestor <u>article<sup>p203</sup></u> elements.

#### Example

The following snippet has three permalinks. A user agent could determine which permalink applies to which part of the spec by

looking at where the permalinks are given.

```
. . .
<body>
<h1>Example of permalinks</h1>
<div id="a">
 <h2>First example</h2>
 <a href="a.html" rel="bookmark">This permalink applies to
 only the content from the first H2 to the second H2</a>. The DIV isn't
 exactly that section, but it roughly corresponds to it.
</div>
<h2>Second example</h2>
<article id="b">
 <a href="b.html" rel="bookmark">This permalink applies to
 the outer ARTICLE element</a> (which could be, e.g., a blog post).
 <article id="c">
  <a href="c.html" rel="bookmark">This permalink applies to
  the inner ARTICLE element</a> (which could be, e.g., a blog comment).
 </article>
</article>
</body>
. . .
```

## 4.6.7.4 Link type "canonical" § P31

The canonical<sup>p314</sup> keyword may be used with <u>link<sup>p174</sup></u> element. This keyword creates a <u>hyperlink<sup>p299</sup></u>.

The <u>canonical<sup>p314</sup></u> keyword indicates that URL given by the <u>href<sup>p175</sup></u> attribute is the preferred URL for the current document. That helps search engines reduce duplicate content, as described in more detail in *The Canonical Link Relation*. [RFC6596]<sup>p1461</sup>

## 4.6.7.5 Link type "dns-prefetch" §p31

The <u>dns-prefetch<sup>p314</sup></u> keyword may be used with <u>link<sup>p174</sup></u> elements. This keyword creates an <u>external resource link<sup>p299</sup></u>. This keyword is <u>body-ok<sup>p310</sup></u>.

The <u>dns-prefetch<sup>p314</sup></u> keyword indicates that preemptively performing DNS resolution for the <u>origin<sup>p890</sup></u> of the specified resource is likely to be beneficial, as it is highly likely that the user will require resources located at that <u>origin<sup>p890</sup></u>, and the user experience would be improved by preempting the latency costs associated with DNS resolution.

There is no default type for resources given by the  $dns-prefetch^{p314}$  keyword.

The appropriate times to fetch and process<sup>p180</sup> this type of link are:

- When the external resource link<sup>p299</sup> is created on a <u>link<sup>p174</sup></u> element that is already browsing-context connected<sup>p46</sup>.
- When the external resource link<sup>p299</sup>'s <u>link<sup>p174</sup></u> element becomes browsing-context connected<sup>p46</sup>.
- When the <u>href<sup>p175</sup></u> attribute of the <u>link<sup>p174</sup></u> element of an <u>external resource link<sup>p299</sup></u> that is already <u>browsing-context</u> <u>connected<sup>p46</sup></u> is changed.

The <u>fetch and process the linked resource<sup>p180</sup></u> steps for this type of linked resource, given a <u>link<sup>p174</sup></u> element *el*, are:

- 1. Let url be the result of encoding-parsing a URL<sup>p96</sup> given el's href<sup>p175</sup> attribute's value, relative to el's node document.
- 2. If *url* is failure, then return.
- Let partitionKey be the result of <u>determining the network partition key</u> given el's <u>node document</u>'s <u>relevant settings</u> <u>object<sup>p1071</sup></u>.
- 4. The user agent should <u>resolve an origin</u> given *partitionKey* and *url*'s <u>origin</u>.
- 314

## 4.6.7.6 Link type "expect" $S^{p31}$

The expect p315 keyword may be used with Link p174 elements. This keyword creates an internal resource link p299.

An internal resource link  $p^{299}$  created by the expect  $p^{315}$  keyword can be used to block rendering  $p^{133}$  until the element that it indicates  $p^{1043}$  is connected to the document and fully parsed.

There is no default type for resources given by the  $expect^{p315}$  keyword.

Whenever any of the following conditions occur for a  $link^{p174}$  element *el*:

- the expect p315 internal resource link p299 is created on el that is already browsing-context connected p46;
- an <u>expect<sup>p315</sup></u> internal resource link<sup>p299</sup> has been created on *el* and *el* becomes <u>browsing-context connected<sup>p46</sup></u>;
- an <u>expect<sup>p315</sup> internal resource link<sup>p299</sup></u> has been created on *el*, *el* is already <u>browsing-context connected<sup>p46</sup></u>, and *el*'s <u>href<sup>p175</sup></u> attribute is set, changed, or removed; or
- an <u>expect<sup>p315</sup> internal resource link<sup>p299</sup></u> has been created on *el*, *el* is already <u>browsing-context connected<sup>p46</sup></u>, and *el*'s <u>media<sup>p176</sup></u> attribute is set, changed, or removed,

## then process $p^{315}$ el.

To **process internal resource link** given a  $link^{p174}$  element *el*, run these steps:

- 1. Let *doc* be *el*'s <u>node document</u>.
- 2. Let *url* be the result of <u>encoding-parsing a URL<sup>p96</sup></u> given *el*'s <u>href</u><sup>p175</sup> attribute's value, relative to *doc*.
- 3. If this fails, or if *url* does not equal doc's URL with exclude fragments set to false, then unblock rendering<sup>p133</sup> on *el* and return.
- 4. Let *indicatedElement* be the result of <u>selecting the indicated part<sup>p1043</sup></u> given *doc* and *url*.
- 5. If all of the following are true:
  - doc's <u>current document readiness<sup>p132</sup></u> is "loading";
  - *el* creates an <u>internal resource link<sup>p299</sup>;</u>
  - *el* is <u>browsing-context connected</u><sup>p46</sup>;
  - *el*'s <u>rel<sup>p175</sup></u> attribute contains <u>expect<sup>p315</sup></u>;
  - *el* is potentially render-blocking<sup>p102</sup>;
  - *el*'s <u>media</u><sup>p176</sup> attribute <u>matches the environment</u><sup>p94</sup>; and
  - indicatedElement is not an element, or is on a <u>stack of open elements<sup>p1267</sup></u> of an <u>HTML parser<sup>p1252</sup></u> whose associated <u>Document<sup>p128</sup></u> is doc,

then block rendering  $p^{133}$  on *el*.

6. Otherwise, <u>unblock rendering <sup>p133</sup></u> on *el*.

To process internal resource links given a <u>Document<sup>p128</sup></u> doc:

1. For each expect<sup>p315</sup> link<sup>p174</sup> element link in doc's render-blocking element set<sup>p132</sup>, process<sup>p315</sup> link.

The following <u>attribute change steps</u>, given *element*, *localName*, *value*, and *namespace*, are used to ensure <u>expect<sup>p315</sup> link<sup>p174</sup></u> elements respond to dynamic  $id^{p152}$  and <u>name<sup>p1407</sup></u> changes:

- 1. If *namespace* is not null, then return.
- 2. If *element* is in a <u>stack of open elements<sup>p1267</sup></u> of an <u>HTML parser<sup>p1252</sup></u>, then return.

- 3. If any of the following is true:
  - localName is <u>id<sup>p152</sup></u>; or
  - localName is <u>name<sup>p1407</sup></u> and element is an <u>a<sup>p254</sup></u> element,

then process internal resource links<sup>p315</sup> given *element*'s node document.

## 4.6.7.7 Link type "external" §p31

The <u>external</u><sup>p316</sup> keyword may be used with  $a^{p254}$ , <u>area</u><sup>p468</sup>, and <u>form</u><sup>p510</sup> elements. This keyword does not create a <u>hyperlink</u><sup>p299</sup>, but <u>annotates</u><sup>p299</sup> any other hyperlinks created by the element (the implied hyperlink, if no other keywords create one).

The <u>external<sup>p316</sup></u> keyword indicates that the link is leading to a document that is not part of the site that the current document forms a part of.

### 4.6.7.8 Link type "help" § p31

The help<sup>p316</sup> keyword may be used with  $link^{p174}$ ,  $a^{p254}$ ,  $area^{p468}$ , and  $form^{p510}$  elements. This keyword creates a hyperlink<sup>p299</sup>.

For  $a^{p254}$ ,  $area^{p468}$ , and  $form^{p510}$  elements, the <u>help^{p316</u> keyword indicates that the referenced document provides further help information for the parent of the element defining the hyperlink, and its children.

#### Example

In the following example, the form control has associated context-sensitive help. The user agent could use this information, for example, displaying the referenced document if the user presses the "Help" or "F1" key.

<label> Topic: <input name=topic> <a href="help/topic.html" rel="help">(Help)</a></label>

For <u>link<sup>p174</sup></u> elements, the <u>help<sup>p316</sup></u> keyword indicates that the referenced document provides help for the page as a whole.

For  $a^{p254}$  and  $area^{p468}$  elements, on some browsers, the <u>help^{p316}</u> keyword causes the link to use a different cursor.

## 4.6.7.9 Link type "icon" § p31

The icon<sup>p316</sup> keyword may be used with Link<sup>p174</sup> elements. This keyword creates an external resource link<sup>p299</sup>.

The specified resource is an icon representing the page or site, and should be used by the user agent when representing the page in the user interface.

Icons could be auditory icons, visual icons, or other kinds of icons. If multiple icons are provided, the user agent must select the most appropriate icon according to the <u>type<sup>p176</sup></u>, <u>media<sup>p176</sup></u>, and <u>sizes<sup>p177</sup></u> attributes. If there are multiple equally appropriate icons, user agents must use the last one declared in <u>tree order</u> at the time that the user agent collected the list of icons. If the user agent tries to use an icon but that icon is determined, upon closer examination, to in fact be inappropriate (e.g. because it uses an unsupported format), then the user agent must try the next-most-appropriate icon as determined by the attributes.

### Note

User agents are not required to update icons when the list of icons changes, but are encouraged to do so.

There is no default type for resources given by the  $icon^{p316}$  keyword. However, for the purposes of <u>determining the type of the</u> resource<sup>p179</sup>, user agents must expect the resource to be an image.

The <u>sizes pirra</u> keywords represent icon sizes in raw pixels (as opposed to <u>CSS pixels</u>).

### Note

An icon that is 50 CSS pixels wide intended for displays with a device pixel density of two device pixels per CSS pixel (2x, 192dpi)

would have a width of 100 raw pixels. This feature does not support indicating that a different resource is to be used for small high-resolution icons vs large low-resolution icons (e.g.  $50 \times 50 \ 2x \ vs \ 100 \times 100 \ 1x$ ).

To parse and process the attribute's value, the user agent must first <u>split the attribute's value on ASCII whitespace</u>, and must then parse each resulting keyword to determine what it represents.

The any keyword represents that the resource contains a scalable icon, e.g. as provided by an SVG image.

Other keywords must be further parsed as follows to determine what they represent:

- If the keyword doesn't contain exactly one U+0078 LATIN SMALL LETTER X or U+0058 LATIN CAPITAL LETTER X character, then this keyword doesn't represent anything. Return for that keyword.
- Let width string be the string before the "x" or "X".
- Let *height string* be the string after the "x" or "X".
- If either width string or height string start with a U+0030 DIGIT ZERO (0) character or contain any characters other than ASCII digits, then this keyword doesn't represent anything. Return for that keyword.
- Apply the <u>rules for parsing non-negative integers product</u> to width string to obtain width.
- Apply the <u>rules for parsing non-negative integers<sup>p75</sup></u> to *height string* to obtain *height*.
- The keyword represents that the resource contains a bitmap icon with a width of *width* device pixels and a height of *height* device pixels.

The keywords specified on the sizes<sup>p177</sup> attribute must not represent icon sizes that are not actually available in the linked resource.

The linked resource fetch setup steps<sup>p180</sup> for this type of linked resource, given a <u>link<sup>p174</sup></u> element *el* and <u>request</u>, are:

- 1. Set request's destination to "image".
- 2. Return true.

The process a link header<sup>p181</sup> steps for this type of linked resource are to do nothing.

In the absence of a  $link^{p174}$  with the  $icon^{p316}$  keyword, for <u>Document^{p128}</u> objects whose <u>URL's scheme</u> is an <u>HTTP(S) scheme</u>, user agents may instead run these steps in parallel<sup>p43</sup>:

- Let request be a new request whose URL is the URL record obtained by resolving the URL "/favicon.ico" against the <u>Document<sup>p128</sup></u> object's URL, client is the <u>Document<sup>p128</sup></u> object's relevant settings object<sup>p1071</sup>, destination is "image", synchronous flag is set, credentials mode is "include", and whose use-URL-credentials flag is set.
- 2. Let *response* be the result of <u>fetching</u> *request*.
- 3. Use *response*'s <u>unsafe response<sup>p97</sup></u> as an icon as if it had been declared using the  $icon^{p316}$  keyword.

#### Example

The following snippet shows the top part of an application with several icons.

```
<!DOCTYPE HTML>
<html lang="en">
<head>
<title>lsForums - Inbox</title>
<link rel=icon href=favicon.png sizes="16x16" type="image/png">
<link rel=icon href=favicon.png sizes="16x16" type="image/png">
<link rel=icon href=favicon.png sizes="32x32 48x48" type="image/vnd.microsoft.icon">
<link rel=icon href=windows.ico sizes="32x32 48x48" type="image/vnd.microsoft.icon">
<link rel=icon href=windows.ico sizes="32x32 48x48" type="image/vnd.microsoft.icon">
<link rel=icon href=mac.icns sizes="128x128 512x512 8192x8192 32768x32768">
<link rel=icon href=mac.icns sizes="128x128 512x512 8192x8192 32768x32768">
<link rel=icon href=iphone.png sizes="57x57" type="image/png">
<link rel=icon href=iphone.png sizes="57x57" type="image/png">
<link rel=icon href=iphone.png sizes="57x57" type="image/png">
<link rel=icon href=spome.svg sizes="any" type="image/svg+xml">
<link rel=icon href=spome.svg sizes="any" type="image/svg+xml">
<link rel=icon href=spome.svg sizes="any" type="image/svg+xml">
```

<body>

For historical reasons, the  $icon^{p316}$  keyword may be preceded by the keyword "shortcut". If the "shortcut" keyword is present, the rel<sup>p300</sup> attribute's entire value must be an <u>ASCII case-insensitive</u> match for the string "shortcut icon" (with a single U+0020 SPACE character between the tokens and no other <u>ASCII whitespace</u>).

## 4.6.7.10 Link type "license" § p31

The license<sup>p318</sup> keyword may be used with link<sup>p174</sup>, a<sup>p254</sup>, area<sup>p468</sup>, and form<sup>p510</sup> elements. This keyword creates a hyperlink<sup>p299</sup>.

The <u>license<sup>p318</sup></u> keyword indicates that the referenced document provides the copyright license terms under which the main content of the current document is provided.

This specification does not specify how to distinguish between the main content of a document and content that is not deemed to be part of that main content. The distinction should be made clear to the user.

## Example

Consider a photo sharing site. A page on that site might describe and show a photograph, and the page might be marked up as follows:

```
<!DOCTYPE HTML>
<html lang="en">
<head>
 <title>Exampl Pictures: Kissat</title>
 <link rel="stylesheet" href="/style/default">
</head>
 <body>
 <h1>Kissat</h1>
 <nav>
  <a href="../">Return to photo index</a>
 </nav>
 <figure>
  <img src="/pix/39627052 fd8dcd98b5.jpg">
  <figcaption>Kissat</figcaption>
 </figure>
 One of them has six toes!
 <small><a rel="license" href="http://www.opensource.org/licenses/mit-license.php">MIT
Licensed</a></small>
 <footer>
  <a href="/">Home</a> | <a href="../">Photo index</a>
  <small>© copyright 2009 Exampl Pictures. All Rights Reserved.</small>
 </footer>
</body>
</html>
```

In this case the <u>license<sup>p318</sup></u> applies to just the photo (the main content of the document), not the whole document. In particular not the design of the page itself, which is covered by the copyright given at the bottom of the document. This could be made clearer in the styling (e.g. making the license link prominently positioned near the photograph, while having the page copyright in light small text at the foot of the page).

Synonyms: For historical reasons, user agents must also treat the keyword "copyright" like the license<sup>p18</sup> keyword.

### 4.6.7.11 Link type "manifest" § p31

The manifest<sup>p318</sup> keyword may be used with  $link^{p174}$  elements. This keyword creates an external resource link<sup>p299</sup>.

The manifest<sup>p318</sup> keyword indicates the manifest file that provides metadata associated with the current document.

There is no default type for resources given by the manifest<sup>p318</sup> keyword.

When a web application is not installed, the appropriate time to fetch and process the linked resource<sup>p180</sup> for this link type is when the user agent deems it necessary. For example, when the user chooses to install the web application.

For an installed web application, the appropriate times to fetch and process the linked resource<sup>p180</sup> for this link type are:

- When the external resource link<sup>p299</sup> is created on a link<sup>p174</sup> element that is already browsing-context connected<sup>p46</sup>.
- When the external resource link<sup>p299</sup>'s link<sup>p174</sup> element becomes browsing-context connected <sup>p46</sup>.
- When the href<sup>p175</sup> attribute of the link<sup>p174</sup> element of an external resource link<sup>p299</sup> that is already browsing-context connected<sup>p46</sup> is changed.

In any case, only the first <u>link<sup>p174</sup></u> element in tree order whose <u>rel<sup>p175</sup></u> attribute contains the token <u>manifest<sup>p318</sup></u> may be used.

A user agent must not <u>delay the load event<sup>p1340</sup></u> for this link type.

The linked resource fetch setup steps <sup>p180</sup> for this type of linked resource, given a <u>link<sup>p174</sup></u> element *el* and <u>request</u>, are:

- 1. Let *navigable* be *el*'s <u>node document</u>'s <u>node navigable</u><sup>p979</sup>.
- 2. If *navigable* is null, then return false.
- 3. If *navigable* is not a <u>top-level traversable<sup>p979</sup></u>, then return false.
- 4. Set *request*'s initiator to "manifest".
- 5. Set request's destination to "manifest".
- 6. Set *request*'s mode to "cors".
- 7. Set *request*'s <u>credentials mode</u> to the <u>CORS settings attribute credentials mode</u><sup>p98</sup> for *el*'s <u>crossorigin</u><sup>p176</sup> content attribute.
- 8. Return true.

To process this type of linked resource<sup>p181</sup> given a link<sup>p174</sup> element *el*, boolean *success*, response response, and byte sequence *bodyBytes*:

- 1. If response's <u>Content-Type metadata<sup>p97</sup></u> is not a JSON MIME type, then set success to false.
- 2. If success is true:
  - 1. Let *document URL* be *el*'s <u>node document</u>'s <u>URL</u>.
  - 2. Let manifest URL be response's URL.
  - 3. Process the manifest given document URL, manifest URL, and bodyBytes. [MANIFEST]<sup>p1459</sup>

The process a link header<sup>p181</sup> steps for this type of linked resource are to do nothing.

### 4.6.7.12 Link type "modulepreload" §p31

The <u>modulepreload<sup>p319</sup></u> keyword may be used with <u>link<sup>p174</sup></u> elements. This keyword creates an <u>external resource link<sup>p299</sup></u>. This keyword is <u>body-ok<sup>p310</sup></u>.

The <u>modulepreload</u><sup>p319</sup> keyword is a specialized alternative to the <u>preload</u><sup>p324</sup> keyword, with a processing model geared toward preloading <u>module scripts</u><sup>p1072</sup>. In particular, it uses the specific fetch behavior for module scripts (including, e.g., a different interpretation of the <u>crossorigin</u><sup>p176</sup> attribute), and places the result into the appropriate <u>module map</u><sup>p129</sup> for later evaluation. In contrast, a similar <u>external resource link</u><sup>p299</sup> using the <u>preload</u><sup>p324</sup> keyword would place the result in the preload cache, without affecting the document's <u>module map</u><sup>p129</sup>.

Additionally, implementations can take advantage of the fact that <u>module scripts p1072</u> declare their dependencies in order to fetch the specified module's dependency as well. This is intended as an optimization opportunity, since the user agent knows that, in all

likelihood, those dependencies will also be needed later. It will not generally be observable without using technology such as service workers, or monitoring on the server side. Notably, the appropriate <u>load<sup>p1451</sup></u> or <u>error<sup>p1451</sup></u> events will occur after the specified module is fetched, and will not wait for any dependencies.

A user agent must not <u>delay the load event<sup>p1340</sup></u> for this link type.

The appropriate times to fetch and process the linked resource<sup>p180</sup> for such a link are:

- When the external resource link<sup>p299</sup> is created on a link<sup>p174</sup> element that is already browsing-context connected<sup>p46</sup>.
- When the external resource link<sup>p299</sup>'s <u>link<sup>p174</sup></u> element becomes browsing-context connected<sup>p46</sup>.
- When the href<sup>p175</sup> attribute of the link<sup>p174</sup> element of an <u>external resource link<sup>p299</sup></u> that is already <u>browsing-context</u> <u>connected<sup>p46</sup></u> is changed.

## Note

Unlike some other link relations, changing the relevant attributes (such as as <sup>p178</sup>, crossorigin<sup>p176</sup>, and referrerpolicy<sup>p176</sup>) of such a link<sup>p174</sup> does not trigger a new fetch. This is because the document's module map<sup>p129</sup> has already been populated by a previous fetch, and so re-fetching would be pointless.

The <u>fetch and process the linked resource<sup>p180</sup></u> algorithm for <u>modulepreload<sup>p319</sup></u> links, given a <u>link<sup>p174</sup></u> element *el*, is as follows:

- 1. If  $el's href^{p175}$  attribute's value is the empty string, then return.
- 2. Let *destination* be the current state of *el*'s <u>as<sup>p178</sup></u> attribute (a <u>destination</u>), or "script" if it is in no state.
- If *destination* is not script-like, then <u>queue an element task<sup>p1107</sup></u> on the <u>networking task source<sup>p1115</sup></u> given *el* to fire an event named <u>error<sup>p1451</sup></u> at *el*, and return.
- 4. Let url be the result of encoding-parsing a URL<sup>p96</sup> given el's href<sup>p175</sup> attribute's value, relative to el's node document.
- 5. If *url* is failure, then return.
- 6. Let settings object be el's node document's relevant settings object<sup>p1071</sup>.
- 7. Let *credentials mode* be the <u>CORS settings attribute credentials mode</u><sup>p98</sup> for *el*'s <u>crossorigin<sup>p176</sup></u> attribute.
- 8. Let *cryptographic nonce* be *el*.[[CryptographicNonce]]<sup>p99</sup>.
- 9. Let *integrity metadata* be the value of *el*'s <u>integrity</u><sup>p176</sup> attribute, if it is specified, or the empty string otherwise.
- 10. If *el* does not have an <u>integrity</u><sup>p176</sup> attribute, then set *integrity metadata* to the result of <u>resolving a module integrity</u> <u>metadata</u><sup>p1074</sup> with *url* and *settings object*.
- 11. Let *referrer policy* be the current state of *el*'s <u>referrerpolicy</u><sup>p176</sup> attribute.
- 12. Let *fetch priority* be the current state of *el*'s <u>fetchpriority</u><sup>p178</sup> attribute.
- 13. Let options be a script fetch options<sup>p1073</sup> whose cryptographic nonce<sup>p1073</sup> is cryptographic nonce, integrity metadata<sup>p1073</sup> is integrity metadata, parser metadata<sup>p1073</sup> is "not-parser-inserted", credentials mode<sup>p1073</sup> is credentials mode, referrer policy<sup>p1073</sup> is referrer policy, and fetch priority<sup>p1073</sup> is fetch priority.
- 14. Fetch a module preload module script graph<sup>p1077</sup> given *url*, *destination*, *settings object*, *options*, and with the following steps given *result*:
  - 1. If *result* is null, then <u>fire an event</u> named <u>error<sup>p1451</sup></u> at *el*, and return.
  - 2. Fire an event named  $load^{p1451}$  at *el*.

The process a link header<sup>p181</sup> steps for this type of linked resource are to do nothing.

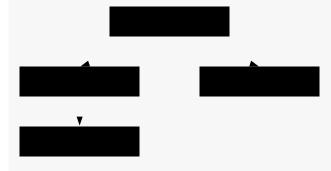
## Example

The following snippet shows the top part of an application with several modules preloaded:

```
<!DOCTYPE html>
<html lang="en">
```

```
<title>IRCFog</title>
<link rel="modulepreload" href="app.mjs">
<link rel="modulepreload" href="helpers.mjs">
<link rel="modulepreload" href="irc.mjs">
<link rel="modulepreload" href="fog-machine.mjs">
<script type="module" src="app.mjs">
...
```

Assume that the module graph for the application is as follows:



Here we see the application developer has used modulepreload<sup>p319</sup> to declare all of the modules in their module graph, ensuring that the user agent initiates fetches for them all. Without such preloading, the user agent might need to go through multiple network roundtrips before discovering helpers.mjs, if technologies such as HTTP/2 Server Push are not in play. In this way, modulepreload<sup>p319</sup> link<sup>p174</sup> elements can be used as a sort of "manifest" of the application's modules.

## Example

The following code shows how modulepreload  $p^{319}$  links can be used in conjunction with <u>import()</u> to ensure network fetching is done ahead of time, so that when <u>import()</u> is called, the module is already ready (but not evaluated) in the <u>module map  $p^{1101}$ </u>:

```
k rel="modulepreload" href="awesome-viewer.mjs">
<button onclick="import('./awesome-viewer.mjs').then(m => m.view())">
View awesome thing
</button>
```

## 4.6.7.13 Link type "nofollow" § p32

The <u>nofollow<sup>p321</sup></u> keyword may be used with  $a^{p254}$ ,  $area^{p468}$ , and <u>form<sup>p510</sup></u> elements. This keyword does not create a <u>hyperlink<sup>p299</sup></u>, but <u>annotates<sup>p299</sup></u> any other hyperlinks created by the element (the implied hyperlink, if no other keywords create one).

The <u>nofollow<sup>p321</sup></u> keyword indicates that the link is not endorsed by the original author or publisher of the page, or that the link to the referenced document was included primarily because of a commercial relationship between people affiliated with the two pages.

## 4.6.7.14 Link type "noopener" § P32

The <u>noopener</u><sup>p321</sup> keyword may be used with  $a^{p254}$ , <u>area<sup>p468</sup></u>, and <u>form<sup>p510</sup></u> elements. This keyword does not create a <u>hyperlink<sup>p299</sup></u>, but <u>annotates<sup>p299</sup></u> any other hyperlinks created by the element (the implied hyperlink, if no other keywords create one).

The keyword indicates that any newly created top-level traversable  $p^{p979}$  which results from following the hyperlink  $p^{299}$  will not contain an auxiliary browsing context  $p^{987}$ . E.g., the resulting Window  $p^{913}$ 's opener  $p^{922}$  getter will return null.

See also the processing model<sup>p986</sup>.

### Example

This typically creates a top-level traversable <sup>p979</sup> with an <u>auxiliary browsing context performs</u> (assuming there is no existing <u>navigable performs</u>) whose target name performs is "example"):

<a href=help.html target=example>Help!</a>

This creates a top-level traversable <sup>p979</sup> with a non-auxiliary browsing context <sup>p987</sup> (assuming the same thing):

<a href=help.html target=example rel=noopener>Help!</a>

These are equivalent and only navigate the parent navigable<sup>p978</sup>:

<a href=index.html target=\_parent>Home</a>

<a href=index.html target=\_parent rel=noopener>Home</a>

## 4.6.7.15 Link type "noreferrer" § p32

MDY MDY

The <u>noreferrer<sup>p322</sup></u> keyword may be used with  $a^{p254}$ , <u>area<sup>p468</sup></u>, and <u>form<sup>p510</sup></u> elements. This keyword does not create a <u>hyperlink<sup>p299</sup></u>, but <u>annotates<sup>p299</sup></u> any other hyperlinks created by the element (the implied hyperlink, if no other keywords create one).

It indicates that no referrer information is to be leaked when following the link and also implies the <u>noopener<sup>p321</sup></u> keyword behavior under the same conditions.

### Note

See also the processing model<sup>p306</sup> where referrer is directly manipulated.

#### Example

```
<a href="..." rel="noreferrer" target="_blank"> has the same behavior as <a href="..." rel="noreferrer noopener" target="_blank">.
```

## 4.6.7.16 Link type "opener" §p32

The <u>opener</u><sup>p322</sup> keyword may be used with  $a^{p254}$ ,  $area^{p468}$ , and  $form^{p510}$  elements. This keyword does not create a <u>hyperlink</u><sup>p299</sup>, but <u>annotates</u><sup>p299</sup> any other hyperlinks created by the element (the implied hyperlink, if no other keywords create one).

The keyword indicates that any newly created <u>top-level traversable<sup>p979</sup></u> which results from following the <u>hyperlink<sup>p299</sup></u> will contain an <u>auxiliary browsing context<sup>p987</sup></u>.

### Note

See also the processing model<sup>p306</sup>.

#### Example

In the following example the <u>opener</u><sup>p322</sup> is used to allow the help page popup to navigate its opener, e.g., in case what the user is looking for can be found elsewhere. An alternative might be to use a named target, rather than \_blank, but this has the potential to clash with existing names.

```
<a href="..." rel=opener target=_blank>Help!</a>
```

## 4.6.7.17 Link type "pingback" § p32

The pingback  $p^{223}$  keyword may be used with  $link^{p174}$  elements. This keyword creates an external resource link  $p^{229}$ . This keyword is body-ok  $p^{310}$ .

For the semantics of the pingback<sup>p323</sup> keyword, see Pingback 1.0. [PINGBACK]<sup>p1460</sup>

## 4.6.7.18 Link type "preconnect" § p32

The preconnect  $p^{323}$  keyword may be used with  $link^{p174}$  elements. This keyword creates an external resource link  $p^{229}$ . This keyword is body-ok  $p^{310}$ .

The preconnect<sup>p323</sup> keyword indicates that preemptively initiating a connection to the origin<sup>p890</sup> of the specified resource is likely to be beneficial, as it is highly likely that the user will require resources located at that origin<sup>p890</sup>, and the user experience would be improved by preempting the latency costs associated with establishing the connection.

There is no default type for resources given by the preconnect<sup>p323</sup> keyword.

A user agent must not <u>delay the load event<sup>p1340</sup></u> for this link type.

The appropriate times to fetch and process<sup>p180</sup> this type of link are:

- When the external resource link<sup>p299</sup> is created on a <u>link<sup>p174</sup></u> element that is already <u>browsing-context connected<sup>p46</sup></u>.
- When the external resource link<sup>p299</sup>'s <u>link<sup>p174</sup></u> element becomes browsing-context connected<sup>p46</sup>.
- When the href<sup>p175</sup> attribute of the link<sup>p174</sup> element of an external resource link<sup>p299</sup> that is already browsing-context connected<sup>p46</sup> is changed.
- When the <u>crossorigin<sup>p176</sup></u> attribute of the <u>link<sup>p174</sup></u> element of an <u>external resource link<sup>p299</sup></u> that is already <u>browsing-context</u> <u>connected<sup>p46</sup></u> is set, changed, or removed.

The fetch and process the linked resource<sup>p180</sup> steps for this type of linked resource, given a <u>link<sup>p174</sup></u> element *el*, are to <u>create link</u> options<sup>p182</sup> from *el* and to <u>preconnect<sup>p323</sup></u> given the result.

The process a link header<sup>p181</sup> step for this type of linked resource given a link processing options<sup>p181</sup> options are to preconnect<sup>p323</sup> given options.

To **preconnect** given a link processing options<sup>p181</sup> options:

- 1. If options's href<sup>p182</sup> is an empty string, returns.
- 2. Let *url* be the result of <u>encoding-parsing a URL<sup>p96</sup></u> given *options*'s <u>href<sup>p182</sup></u>, relative to *options*'s <u>base URL<sup>p182</sup></u>.

Passing the base URL instead of a document or environment is tracked by issue #9715.

- 3. If *url* is failure, then return.
- 4. If *url*'s <u>scheme</u> is not an <u>HTTP(S) scheme</u>, then return.
- 5. Let *partitionKey* be the result of <u>determining the network partition key</u> given *options*'s <u>environment<sup>p182</sup></u>.
- 6. Let *useCredentials* be true.
- If options's crossorigin<sup>p182</sup> is Anonymous<sup>p98</sup> and options's origin<sup>p182</sup> does not have the same origin<sup>p891</sup> as url's origin, then set useCredentials to false.
- 8. The user agent should obtain a connection given partitionKey, url's origin, and useCredentials.

## Note

This connection is obtained but not used directly. It will remain in the <u>connection pool</u> for subsequent use.

The user agent should attempt to initiate a preconnect and perform the full connection handshake (DNS+TCP for HTTP, and DNS+TCP+TLS for HTTPS origins) whenever possible, but is allowed to elect to perform a partial handshake (DNS only for HTTP, and DNS or DNS+TCP for HTTPS origins), or skip it entirely, due to resource constraints or other reasons.

The optimal number of connections per origin is dependent on the negotiated protocol, users current connectivity profile, available device resources, global connection limits, and other context specific variables. As a result, the decision for how many connections should be opened is deferred to the user agent.

### 4.6.7.19 Link type "prefetch" § p32

The prefetch<sup>p324</sup> keyword may be used with  $link^{p174}$  elements. This keyword creates an external resource link<sup>p299</sup>. This keyword is body-ok<sup>p310</sup>.

The prefetch<sup>p324</sup> keyword indicates that preemptively fetching and caching the specified resource or same-site document is likely to be beneficial, as it is highly likely that the user will require this resource for future navigations.

There is no default type for resources given by the prefetch<sup>p324</sup> keyword.

The appropriate times to <u>fetch and process<sup>p180</sup></u> this type of link are:

- When the external resource link<sup>p299</sup> is created on a link<sup>p174</sup> element that is already browsing-context connected <sup>p46</sup>.
- When the external resource link<sup>p299</sup>'s link<sup>p174</sup> element becomes browsing-context connected<sup>p46</sup>.
- When the href<sup>p175</sup> attribute of the link<sup>p174</sup> element of an external resource link<sup>p299</sup> that is already browsing-context connected<sup>p46</sup> is changed.
- When the <u>crossorigin<sup>p176</sup></u> attribute of the <u>link<sup>p174</sup></u> element of an <u>external resource link<sup>p299</sup></u> that is already <u>browsing-context</u> <u>connected<sup>p46</sup></u> is set, changed, or removed.

The <u>fetch and process the linked resource<sup>p180</sup></u> algorithm for <u>prefetch<sup>p324</sup></u> links, given a <u>link<sup>p174</sup></u> element *el*, is as follows:

- 1. If  $el's href^{p175}$  attribute's value is the empty string, then return.
- 2. Let *options* be the result of <u>creating link options</u> from el.
- 3. Set *options*'s destination  $p^{182}$  to the empty string.
- 4. Let *request* be the result of <u>creating a link request<sup>p181</sup></u> given *options*.
- 5. If *request* is null, then return.
- 6. Set *request*'s initiator to "prefetch".
- 7. Let *processPrefetchResponse* be the following steps given a <u>response</u> and null, failure, or a <u>byte sequence</u> bytesOrNull:
  - 1. If *response* is a <u>network error</u>, fire an event named <u>error</u><sup>p1451</sup> at *el*.
  - 2. Otherwise, fire an event named load plass at el.
- 8. The user agent should <u>fetch</u> request, with <u>processResponseConsumeBody</u> set to <u>processPrefetchResponse</u>. User agents may delay the fetching of *request* to prioritize other requests that are necessary for the current document.

The process a link header<sup>p181</sup> steps for this type of linked resource are to do nothing.

## 4.6.7.20 Link type "preload" §p32

The <u>preload  $^{p324}$ </u> keyword may be used with <u>link  $^{p174}$ </u> elements. This keyword creates an <u>external resource link  $^{p299}$ </u>. This keyword is <u>body-ok  $^{p310}$ </u>.

The <u>preload<sup>p324</sup></u> keyword indicates that the user agent will preemptively <u>fetch</u> and cache the specified resource according to the <u>potential destination</u> given by the <u>as<sup>p178</sup></u> attribute, and the <u>priority</u> given by the <u>fetchpriority<sup>p178</sup></u> attribute, as it is highly likely that the user will require this resource for the current navigation.

### Note

User-agents might perform additional operations when a resource is loaded, such as preemptively decoding images<sup>p348</sup> or creating

stylesheets. However, these additional operations cannot have observable effects.

There is no default type for resources given by the preload <sup>p324</sup> keyword.

A user agent must not <u>delay the load event<sup>p1340</sup></u> for this link type.

The appropriate times to fetch and process the linked resource<sup>p180</sup> for such a link are:

- When the external resource link<sup>p299</sup> is created on a <u>link<sup>p174</sup></u> element that is already browsing-context connected<sup>p46</sup>.
- When the external resource link<sup>p299</sup>'s <u>link<sup>p174</sup></u> element becomes browsing-context connected<sup>p46</sup>.
- When the href<sup>p175</sup> attribute of the link<sup>p174</sup> element of an <u>external resource link<sup>p299</sup></u> that is already <u>browsing-context</u> connected<sup>p46</sup> is changed.
- When the <u>as<sup>p178</sup></u> attribute of the <u>link<sup>p174</sup></u> element of an <u>external resource link<sup>p299</sup></u> that is already <u>browsing-context</u> <u>connected<sup>p46</sup></u> is changed.
- When the type<sup>p176</sup> attribute of the link<sup>p174</sup> element of an external resource link<sup>p299</sup> that is already browsing-context connected<sup>p46</sup>, but was previously not obtained due to the type<sup>p176</sup> attribute specifying an unsupported type for the request destination, is set, removed, or changed.
- When the media<sup>p176</sup> attribute of the link<sup>p174</sup> element of an external resource link<sup>p299</sup> that is already browsing-context connected<sup>p46</sup>, but was previously not obtained due to the media<sup>p176</sup> attribute not matching the environment<sup>p94</sup>, is changed or removed.

A <u>Document <sup>p128</sup></u> has a **map of preloaded resources**, which is a <u>map <sup>p466</sup></u>, initially empty.

A **preload key** is a struct. It has the following items:

#### URL

A <u>URL</u>

#### destination

A string

#### mode

A request mode, either "same-origin", "cors", or "no-cors"

#### credentials mode

A credentials mode

A **preload entry** is a struct. It has the following items:

#### integrity metadata

A string

# response

Null or a response

# on response available

Null, or an algorithm accepting a response or null

To **consume a preloaded resource** for <u>Window</u><sup>p913</sup> *window*, given a <u>URL</u> *url*, a string *destination*, a string *mode*, a string *credentialsMode*, a string *integrityMetadata*, and *onResponseAvailable*, which is an algorithm accepting a <u>response</u>:

- 1. Let key be a preload key <sup>p325</sup> whose URL <sup>p325</sup> is *url*, destination <sup>p325</sup> is *destination*, mode <sup>p325</sup> is *mode*, and <u>credentials mode</u> <sup>p325</sup> is *credentialsMode*.
- 2. Let preloads be window's associated Document p915's map of preloaded resources p325.
- 3. If key does not exist in preloads, then return false.
- 4. Let *entry* be *preloads*[*key*].
- 5. Let *consumerIntegrityMetadata* be the result of <u>parsing</u> *integrityMetadata*.

- 6. Let preloadIntegrityMetadata be the result of parsing entry's integrity metadata<sup>p325</sup>.
- 7. If none of the following condition apply:
  - consumerIntegrityMetadata is no metadata;
  - consumerIntegrityMetadata is equal to preloadIntegrityMetadata; or

This comparison would ignore unknown integrity options. See issue #116.

then return false.

#### Note

A mistmatch in integrity metadata between the preload and the consumer, even if both match the data, would lead to an additional fetch from the network.

## Note

It is important that <u>network errors</u> are added to the preload cache so that if a preload request results in an error, the erroneous response isn't re-requested from the network later. This also has security implications; consider the case where a developer specifies subresource integrity metadata on a preload request, but not the following resource request. If the preload request fails subresource integrity verification and is discarded, the resource request will fetch and consume a potentially-malicious response from the network without verifying its integrity. [SRI]<sup>p1462</sup>

- 8. <u>Remove</u> preloads[key].
- 9. If entry response  $p^{325}$  is null, then set entry's on response available  $p^{325}$  to on Response Available.
- 10. Otherwise, call onResponseAvailable with entry's response<sup>p325</sup>.
- 11. Return true.

For the purposes of this section, a string type **matches** a string destination if the following algorithm returns true:

- 1. If *type* is an empty string, then return true.
- 2. If destination is "fetch", then return true.
- 3. Let mimeTypeRecord be the result of parsing type.
- 4. If *mimeTypeRecord* is failure, then return false.
- 5. If *mimeTypeRecord* is not <u>supported by the user agent</u>, then return false.
- 6. If any of the following are true:
  - destination is "audio" or "video", and mimeTypeRecord is an audio or video MIME type;
  - destination is a script-like destination and mimeTypeRecord is a JavaScript MIME type;
  - destination is "image" and mimeTypeRecord is an image MIME type;
  - destination is "font" and mimeTypeRecord is a font MIME type;
  - destination is "j son" and mimeTypeRecord is a <u>JSON MIME type;</u>
  - destination is "style" and mimeTypeRecord's essence is text/css<sup>p1454</sup>; or
  - destination is "track" and mimeTypeRecord's essence is text/vtt<sup>p1454</sup>

then return true.

7. Return false.

To **create a preload key** for a request request, return a new preload key<sup>p325</sup> whose URL<sup>p325</sup> is request's URL, destination<sup>p325</sup> is request's URL, destination<sup>p325</sup> is request's credentials mode.

#### To translate a preload destination given a string destination:

1. If destination is not "fetch", "font", "image", "script", "style", or "track", then return null.

2. Return the result of translating destination.

To **preload** given a link processing options<sup>p181</sup> options and an optional processResponse, which is an algorithm accepting a response:

- 1. If options's type  $^{p182}$  doesn't match  $^{p326}$  options's destination  $^{p182}$ , then return.
- If options's destination<sup>p182</sup> is "image" and options's source set<sup>p182</sup> is not null, then set options's href<sup>p182</sup> to the result of selecting an image source<sup>p368</sup> from options's source set<sup>p182</sup>.
- 3. Let *request* be the result of <u>creating a link request<sup>p181</sup></u> given *options*.
- 4. If *request* is null, then return.
- 5. Let *unsafeEndTime* be 0.
- 6. Let entry be a new preload entry  $p^{325}$  whose integrity metadata  $p^{325}$  is options's integrity  $p^{182}$ .
- 7. Let key be the result of creating a preload key  $p^{326}$  given request.
- 8. If options's document<sup>p182</sup> is "pending", then set request's initiator type to "early hint".
- 9. Let controller be null.
- Let reportTiming given a Document<sup>p128</sup> document be to report timing for controller given document's relevant global object<sup>p1071</sup>.
- 11. Set *controller* to the result of <u>fetching</u> *request*, with <u>processResponseConsumeBody</u> set to the following steps given a <u>response</u> response and null, failure, or a <u>byte sequence</u> bodyBytes:
  - 1. If *bodyBytes* is a <u>byte sequence</u>, then set *response*'s <u>body</u> to *bodyBytes* <u>as a body</u>.

# Note

By using processResponseConsumeBody, we have extracted the entire body. This is necessary to ensure the preloader loads the entire body from the network, regardless of whether the preload will be consumed (which is uncertain at this point). This step then resets the request's body to a new body containing the same bytes, so that other specifications can read from it at the time of actual consumption, despite us having already done so once.

- 2. Otherwise, set *response* to a <u>network error</u>.
- 3. Set *unsafeEndTime* to the <u>unsafe shared current time</u>.
- 4. If options's document<sup>p182</sup> is not null, then call *reportTiming* given options's document<sup>p182</sup>.
- 5. If *entry*'s <u>on response available<sup>p325</sup></u> is null, then set *entry*'s <u>response<sup>p325</sup></u> to *response*; otherwise call *entry*'s <u>on</u> <u>response available<sup>p325</sup> given response</u>.
- 6. If *processResponse* is given, then call *processResponse* with *response*.
- 12. Let *commit* be the following steps given a <u>Document</u><sup>p128</sup> *document*:
  - 1. If entry's response  $p^{325}$  is not null, then call reportTiming given document.
  - 2. Set *document*'s <u>map of preloaded resources<sup>p325</sup>[key]</u> to *entry*.
- If options's document<sup>p182</sup> is null, then set options's <u>on document ready<sup>p182</sup></u> to commit. Otherwise call commit with options's document<sup>p182</sup>.

The <u>fetch and process the linked resource<sup>p180</sup></u> steps for this type of linked resource, given a <u>link<sup>p174</sup></u> element *el*, are:

- 1. Update the source set  $p^{369}$  for *el*.
- 2. Let *options* be the result of <u>creating link options<sup>p182</sup></u> from *el*.
- 3. <u>Preload p327</u> options, with the following steps given a <u>response</u> response:
  - 1. If *response* is a <u>network error</u>, fire an event named <u>error<sup>p1451</sup></u> at *el*. Otherwise, fire an event named <u>load<sup>p1451</sup></u> at *el*.

The actual browsers' behavior is different from the spec here, and the feasibility of changing the behavior has

The process a link header<sup>p181</sup> step for this type of link given a link processing options<sup>p181</sup> options is to preload<sup>p327</sup> options.

# 4.6.7.21 Link type "privacy-policy" §p32

The privacy-policy<sup>p328</sup> keyword may be used with link<sup>p174</sup>, a<sup>p254</sup>, and area<sup>p468</sup> elements. This keyword creates a hyperlink<sup>p299</sup>.

The privacy-policy<sup>p328</sup> keyword indicates that the referenced document contains information about the data collection and usage practices that apply to the current document, as described in more detail in *Additional Link Relation Types*. The referenced document may be a standalone privacy policy, or a specific section of some more general document. [RFC6903]<sup>p1461</sup>

# 4.6.7.22 Link type "search" §p32

The search<sup>p328</sup> keyword may be used with link<sup>p174</sup>, a<sup>p254</sup>, area<sup>p468</sup>, and form<sup>p510</sup> elements. This keyword creates a hyperlink<sup>p299</sup>.

The <u>search<sup>p328</sup></u> keyword indicates that the referenced document provides an interface specifically for searching the document and its related resources.

# Note

OpenSearch description documents can be used with  $link^{p174}$  elements and the search  $p^{328}$  link type to enable user agents to autodiscover search interfaces. [OPENSEARCH]  $p^{1460}$ 

# 4.6.7.23 Link type "stylesheet" § p32

The stylesheet  $p^{328}$  keyword may be used with  $link^{p174}$  elements. This keyword creates an external resource link  $p^{299}$  that contributes to the styling processing model. This keyword is <u>body-ok  $p^{310}$ </u>.

The specified resource is a CSS style sheet that describes how to present the document.



If the <u>alternate<sup>p312</sup></u> keyword is also specified on the <u>link<sup>p174</sup></u> element, then **the link is an alternative style sheet**; in this case, the <u>title<sup>p155</sup></u> attribute must be specified on the <u>link<sup>p174</sup></u> element, with a non-empty value.

The default type for resources given by the <u>stylesheet<sup>p328</sup></u> keyword is <u>text/css<sup>p1454</sup></u>.

A link<sup>p174</sup> element of this type is implicitly potentially render-blocking<sup>p102</sup> if the element was created by its node document's parser.

When the disabled<sup>p178</sup> attribute of a link<sup>p174</sup> element with a stylesheet<sup>p328</sup> keyword is set, disable the associated CSS style sheet.

The appropriate times to fetch and process<sup>p180</sup> this type of link are:

- When the external resource link<sup>p299</sup> is created on a <u>link<sup>p174</sup></u> element that is already <u>browsing-context connected<sup>p46</sup></u>.
- When the external resource link<sup>p299</sup>'s <u>link<sup>p174</sup></u> element becomes browsing-context connected<sup>p46</sup>.
- When the href<sup>p175</sup> attribute of the link<sup>p174</sup> element of an <u>external resource link<sup>p299</sup></u> that is already <u>browsing-context</u> connected<sup>p46</sup> is changed.
- When the disabled<sup>p178</sup> attribute of the link<sup>p174</sup> element of an external resource link<sup>p299</sup> that is already browsing-context connected<sup>p46</sup> is set, changed, or removed.
- When the <u>crossorigin<sup>p176</sup></u> attribute of the <u>link<sup>p174</sup></u> element of an <u>external resource link<sup>p299</sup></u> that is already <u>browsing-context</u> <u>connected<sup>p46</sup></u> is set, changed, or removed.
- When the type<sup>p176</sup> attribute of the link<sup>p174</sup> element of an external resource link<sup>p299</sup> that is already browsing-context connected<sup>p46</sup> is set or changed to a value that does not or no longer matches the <u>Content-Type metadata<sup>p97</sup></u> of the previous obtained external resource, if any.

- When the <u>type<sup>p176</sup></u> attribute of the <u>link<sup>p174</sup></u> element of an <u>external resource link<sup>p299</sup></u> that is already <u>browsing-context</u> <u>connected<sup>p46</sup></u>, but was previously not obtained due to the <u>type<sup>p176</sup></u> attribute specifying an unsupported type, is removed or changed.
- When the <u>external resource link<sup>p299</sup></u> that is already <u>browsing-context connected<sup>p46</sup></u> changes from being <u>an alternative style</u> <u>sheet<sup>p328</sup></u> to not being one, or vice versa.

**Quirk**: If the document has been set to <u>quirks mode</u>, has the <u>same origin<sup>p891</sup></u> as the <u>URL</u> of the external resource, and the <u>Content-Type</u> metadata<sup>p97</sup> of the external resource is not a supported style sheet type, the user agent must instead assume it to be  $text/css^{p1454}$ .

The linked resource fetch setup steps<sup>p180</sup> for this type of linked resource, given a <u>link<sup>p174</sup></u> element *el* and request request, are:

- 1. If  $el's \underline{disabled}^{p178}$  attribute is set, then return false.
- 2. If *el* contributes a script-blocking style sheet<sup>p201</sup>, append *el* to its node document's script-blocking style sheet set<sup>p201</sup>.
- If *el*'s media<sup>p176</sup> attribute's value matches the environment<sup>p94</sup> and *el* is potentially render-blocking<sup>p102</sup>, then block rendering<sup>p133</sup> on *el*.
- 4. If *el* is currently <u>render-blocking<sup>p133</sup></u>, then set *request*'s <u>render-blocking</u> to true.
- 5. Return true.

See issue #968 for plans to use the CSSOM fetch a CSS style sheet algorithm instead of the default fetch and process the linked resource<sup>p180</sup> algorithm. In the meantime, any critical subresource<sup>p45</sup> request should have its render-blocking set to whether or not the link<sup>p174</sup> element is currently render-blocking<sup>p133</sup>.

To process this type of linked resource<sup>p181</sup> given a  $link^{p174}$  element *el*, boolean *success*, response response, and byte sequence *bodyBytes*:

- 1. If the resource's <u>Content-Type metadata<sup>p97</sup></u> is not <u>text/css<sup>p1454</sup></u>, then set *success* to false.
- If *el* no longer creates an <u>external resource link<sup>p299</sup></u> that contributes to the styling processing model, or if, since the resource in question was <u>fetched<sup>p180</sup></u>, it has become appropriate to <u>fetch<sup>p180</sup></u> it again, then:
  - 1. <u>Remove el from el's node document's script-blocking style sheet set<sup>p201</sup></u>.
  - 2. Return.
- 3. If *el* has an associated CSS style sheet, remove the CSS style sheet.
- 4. If success is true, then:
  - 1. Create a CSS style sheet with the following properties:

# <u>type</u>

text/css<sup>p1454</sup>

# location

response's URL list[0]

We provide a URL here on the assumption that <u>w3c/csswg-drafts issue #9316</u> will be fixed.

#### owner node

el

### <u>media</u>

The media<sup>p176</sup> attribute of *el*.

# Note

This is a reference to the (possibly absent at this time) attribute, rather than a copy of the attribute's current value. CSSOM defines what happens when the attribute is dynamically set, changed, or removed.

## title

The <u>title<sup>p176</sup></u> attribute of *el*, if *el* is in a document tree, or the empty string otherwise.

Note

This is similarly a reference to the attribute, rather than a copy of the attribute's current value.

#### alternate flag

Set if the link is an alternative style sheet<sup>p328</sup> and *el*'s <u>explicitly enabled<sup>p178</sup></u> is false; unset otherwise.

#### origin-clean flag

Set if the resource is <u>CORS-same-origin<sup>p97</sup></u>; unset otherwise.

# parent CSS style sheet

#### owner CSS rule

null

# disabled flag

Left at its default value.

#### **CSS rules**

Left uninitialized.

This doesn't seem right. Presumably we should be using bodyBytes? Tracked as issue #2997.

The CSS environment encoding is the result of running the following steps: [CSSSYNTAX]<sup>p1457</sup>

- If *el* has a <u>charset<sup>p1407</sup></u> attribute, <u>get an encoding</u> from that attribute's value. If that succeeds, return the resulting encoding. [ENCODING]<sup>p1458</sup>
- 2. Otherwise, return the document's character encoding. [DOM]<sup>p1458</sup>
- 2. <u>Fire an event named load<sup>p1451</sup></u> at *el*.
- 5. Otherwise, fire an event named error<sup>p1451</sup> at *el*.
- 6. If *el* <u>contributes a script-blocking style sheet<sup>p201</sup></u>, then:
  - 1. Assert: el's node document's script-blocking style sheet set<sup>p201</sup> contains el.
  - 2. <u>Remove *el* from its node document's script-blocking style sheet set<sup>p201</sup></u>.
- 7. <u>Unblock rendering <sup>p133</sup></u> on *el*.

The process a link header<sup>p181</sup> steps for this type of linked resource are to do nothing.

# 4.6.7.24 Link type "tag" § P33

The  $tag^{p330}$  keyword may be used with  $a^{p254}$  and  $area^{p468}$  elements. This keyword creates a hyperlink  $p^{299}$ .

The tag<sup>p330</sup> keyword indicates that the tag that the referenced document represents applies to the current document.

#### Note

Since it indicates that the tag applies to the current document, it would be inappropriate to use this keyword in the markup of a tag cloud<sup>p771</sup>, which lists the popular tags across a set of pages.

#### Example

This document is about some gems, and so it is *tagged* with "https://en.wikipedia.org/wiki/Gemstone" to unambiguously categorize it as applying to the "jewel" kind of gems, and not to, say, the towns in the US, the Ruby package format, or the Swiss locomotive class:

```
<!DOCTYPE HTML>
<html lang="en">
<head>
 <title>My Precious</title>
</head>
<body>
 <header><h1>My precious</h1> Summer 2012</header>
 Recently I managed to dispose of a red gem that had been
 bothering me. I now have a much nicer blue sapphire.
 The red gem had been found in a bauxite stone while I was digging
 out the office level, but nobody was willing to haul it away. The
 same red gem stayed there for literally years.
 <footer>
  Tags: <a rel=tag href="https://en.wikipedia.org/wiki/Gemstone">Gemstone</a>
 </footer>
</body>
</html>
```

# Example

In *this* document, there are two articles. The "tag<sup>p330</sup>" link, however, applies to the whole page (and would do so wherever it was placed, including if it was within the article<sup>p203</sup> elements).

```
<!DOCTYPE HTML>
<html lang="en">
<head>
 <title>Gem 4/4</title>
</head>
<body>
 <article>
  <h1>801: Steinbock</h1>
  The number 801 Gem 4/4 electro-diesel has an ibex and was rebuilt in 2002.
 </article>
 <article>
  <h1>802: Murmeltier</h1>
  <figure>
   <img src="https://upload.wikimedia.org/wikipedia/commons/b/b0/</pre>
Trains de la Bernina en hiver 2.jpg"
        alt="The 802 was red with pantographs and tall vents on the side.">
   <figcaption>The 802 in the 1980s, above Lago Bianco.</figcaption>
  </figure>
  The number 802 Gem 4/4 electro-diesel has a marmot and was rebuilt in 2003.
 </article>
 <a rel=tag href="https://en.wikipedia.org/wiki/Rhaetian Railway Gem 4/4">Gem
4/4</a>>
</body>
</html>
```

# 4.6.7.25 Link Type "terms-of-service" §p33

The <u>terms-of-service<sup>p331</sup></u> keyword may be used with <u>link<sup>p174</sup></u>, <u>a<sup>p254</sup></u>, and <u>area<sup>p468</sup></u> elements. This keyword creates a <u>hyperlink<sup>p299</sup></u>.

The <u>terms-of-service<sup>p331</sup></u> keyword indicates that the referenced document contains information about the agreements between the current document's provider and users who wish to use the current document, as described in more detail in *Additional Link Relation Types*. [RFC6903]<sup>p1461</sup>

# 4.6.7.26 Sequential link types $S^{p33}$

Some documents form part of a sequence of documents.

A sequence of documents is one where each document can have a *previous sibling* and a *next sibling*. A document with no previous sibling is the start of its sequence, a document with no next sibling is the end of its sequence.

A document may be part of multiple sequences.

# 4.6.7.26.1 Link type "next" § "33

The next<sup>p332</sup> keyword may be used with Link<sup>p174</sup>, a<sup>p254</sup>, area<sup>p468</sup>, and form<sup>p510</sup> elements. This keyword creates a hyperlink<sup>p299</sup>.

The next<sup>p332</sup> keyword indicates that the document is part of a sequence, and that the link is leading to the document that is the next logical document in the sequence.

When the next<sup>p332</sup> keyword is used with a link<sup>p174</sup> element, user agents should process such links as if they were using one of the dns-prefetch<sup>p314</sup>, preconnect<sup>p323</sup>, or prefetch<sup>p324</sup> keywords. Which keyword the user agent wishes to use is implementation-dependent; for example, a user agent may wish to use the less-costly preconnect<sup>p323</sup> processing model when trying to conserve data, battery power, or processing power, or may wish to pick a keyword depending on heuristic analysis of past user behavior in similar scenarios.

# 4.6.7.26.2 Link type "prev" §<sup>p33</sup>

The prev<sup>p332</sup> keyword may be used with Link<sup>p174</sup>, a<sup>p254</sup>, area<sup>p468</sup>, and form<sup>p510</sup> elements. This keyword creates a hyperlink<sup>p299</sup>.

The prev<sup>p332</sup> keyword indicates that the document is part of a sequence, and that the link is leading to the document that is the previous logical document in the sequence.

Synonyms: For historical reasons, user agents must also treat the keyword "previous" like the prevp332 keyword.

# 4.6.7.27 Other link types $S^{p33}$

Extensions to the predefined set of link types may be registered on the microformats page for existing rel values. [MFREL]<sup>p1460</sup>

Anyone is free to edit the microformats page for existing rel values at any time to add a type. Extension types must be specified with the following information:

#### Keyword

The actual value being defined. The value should not be confusingly similar to any other defined value (e.g. differing only in case).

If the value contains a U+003A COLON character (:), it must also be an absolute URL.

#### Effect on... link<sup>p174</sup>

One of the following:

#### Not allowed

The keyword must not be specified on <u>link<sup>p174</sup></u> elements.

## Hyperlink

The keyword may be specified on a <u>link<sup>p174</sup></u> element; it creates a <u>hyperlink<sup>p299</sup></u>.

## **External Resource**

The keyword may be specified on a <u>link<sup>p174</sup></u> element; it creates an <u>external resource link<sup>p299</sup></u>.

## Effect on... a<sup>p254</sup> and area<sup>p468</sup>

One of the following:

#### Not allowed

The keyword must not be specified on  $a^{p254}$  and  $area^{p468}$  elements.

# Hyperlink

The keyword may be specified on a<sup>p254</sup> and area<sup>p468</sup> elements; it creates a hyperlink<sup>p299</sup>.

# **External Resource**

The keyword may be specified on a<sup>p254</sup> and area<sup>p468</sup> elements; it creates an external resource link<sup>p299</sup>.

#### **Hyperlink Annotation**

The keyword may be specified on  $a^{p254}$  and  $area^{p468}$  elements; it <u>annotates p299</u> other <u>hyperlinks p299</u> created by the element.

# Effect on... form<sup>p510</sup>

One of the following:

#### Not allowed

The keyword must not be specified on  $form^{p510}$  elements.

# Hyperlink

The keyword may be specified on <u>form<sup>p510</sup></u> elements; it creates a <u>hyperlink<sup>p299</sup></u>.

#### **External Resource**

The keyword may be specified on <u>form<sup>p510</sup></u> elements; it creates an <u>external resource link<sup>p299</sup></u>.

## Hyperlink Annotation

The keyword may be specified on <u>form<sup>p510</sup></u> elements; it <u>annotates<sup>p299</sup></u> other <u>hyperlinks<sup>p299</sup></u> created by the element.

#### **Brief description**

A short non-normative description of what the keyword's meaning is.

#### Specification

A link to a more detailed description of the keyword's semantics and requirements. It could be another page on the wiki, or a link to an external page.

#### Synonyms

A list of other keyword values that have exactly the same processing requirements. Authors should not use the values defined to be synonyms, they are only intended to allow user agents to support legacy content. Anyone may remove synonyms that are not used in practice; only names that need to be processed as synonyms for compatibility with legacy content are to be registered in this way.

#### Status

One of the following:

#### Proposed

The keyword has not received wide peer review and approval. Someone has proposed it and is, or soon will be, using it.

#### Ratified

The keyword has received wide peer review and approval. It has a specification that unambiguously defines how to handle pages that use the keyword, including when they use it in incorrect ways.

#### Discontinued

The keyword has received wide peer review and it has been found wanting. Existing pages are using this keyword, but new pages should avoid it. The "brief description" and "specification" entries will give details of what authors should use instead, if anything.

If a keyword is found to be redundant with existing values, it should be removed and listed as a synonym for the existing value.

If a keyword is registered in the "proposed" state for a period of a month or more without being used or specified, then it may be removed from the registry.

If a keyword is added with the "proposed" status and found to be redundant with existing values, it should be removed and listed as a synonym for the existing value. If a keyword is added with the "proposed" status and found to be harmful, then it should be changed to "discontinued" status.

Anyone can change the status at any time, but should only do so in accordance with the definitions above.

Conformance checkers must use the information given on the microformats page for existing rel values to establish if a value is allowed or not: values defined in this specification or marked as "proposed" or "ratified" must be accepted when used on the elements for which they apply as described in the "Effect on..." field, whereas values marked as "discontinued" or not listed in either this specification or on the aforementioned page must be rejected as invalid. Conformance checkers may cache this information (e.g. for performance reasons or to avoid the use of unreliable network connectivity).

When an author uses a new type not defined by either this specification or the wiki page, conformance checkers should offer to add the value to the wiki, with the details described above, with the "proposed" status.

Types defined as extensions in the microformats page for existing rel values with the status "proposed" or "ratified" may be used with the rel attribute on  $link^{p174}$ ,  $a^{p254}$ , and  $area^{p468}$  elements in accordance to the "Effect on..." field. [MFREL]<sup>p1460</sup>

# 4.7 Edits §<sup>p33</sup>

The  $ins^{p334}$  and  $del^{p335}$  elements represent edits to the document.

# 4.7.1 The ins element §p33

# Categories<sup>p144</sup>:

Elow content<sup>p147</sup>. Phrasing content<sup>p148</sup>. Palpable content<sup>p148</sup>.

#### Contexts in which this element can be used<sup>p144</sup>:

Where phrasing content<sup>p148</sup> is expected.

#### Content model<sup>p144</sup>:

Transparent<sup>p149</sup>.

#### Tag omission in text/html<sup>p144</sup>:

Neither tag is omissible.

# Content attributes<sup>p144</sup>:

Global attributes<sup>p152</sup>

 $cite^{p336}$  — Link to the source of the quotation or more information about the edit datetime<sup>p336</sup> — Date and (optionally) time of the change

# Accessibility considerations p145:

For authors. For implementers.

#### **DOM interface**<sup>p145</sup>:

Uses <u>HTMLModElement</u><sup>p336</sup>.

The ins<sup>p334</sup> element represents<sup>p139</sup> an addition to the document.

#### Example

The following represents the addition of a single paragraph:

```
<aside>
<ins>
 I like fruit. 
</ins>
</aside>
```

As does the following, because everything in the <u>aside<sup>p211</sup></u> element here counts as <u>phrasing content<sup>p148</sup></u> and therefore there is just one <u>paragraph<sup>p150</sup></u>:

```
<aside>
<ins>
Apples are <em>tasty</em>.
</ins>
So are pears.
</ins>
</aside>
```

ins<sup>p334</sup> elements should not cross implied paragraph<sup>p150</sup> boundaries.

#### Example

The following example represents the addition of two paragraphs, the second of which was inserted in two parts. The first <u>ins</u><sup>p334</sup> element in this example thus crosses a paragraph boundary, which is considered poor form.

```
<aside>
<!-- don't do this -->
<ins datetime="2005-03-16 00:00Z">
 I like fruit. 
Apples are <em>tasty</em>.
</ins>
<ins datetime="2007-12-19 00:00Z">
So are pears.
</ins>
</aside>
```

Here is a better way of marking this up. It uses more elements, but none of the elements cross implied paragraph boundaries.

```
<aside>
<ins datetime="2005-03-16 00:00Z">
 I like fruit. 
</ins>
<ins datetime="2005-03-16 00:00Z">
Apples are <em>tasty</em>.
</ins>
<ins datetime="2007-12-19 00:00Z">
So are pears.
</ins>
</aside>
```

# 4.7.2 The del element $S^{p33}$

# Categories<sup>p144</sup>:

Elow content<sup>p147</sup>. Phrasing content<sup>p148</sup>. Palpable content<sup>p148</sup>.

# Contexts in which this element can be used <sup>p144</sup>:

Where phrasing content p148 is expected.

# Content model<sup>p144</sup>:

Transparent<sup>p149</sup>.

# Tag omission in text/html<sup>p144</sup>:

Neither tag is omissible.

# Content attributes<sup>p144</sup>:

Global attributes<sup>p152</sup>

 $\frac{\texttt{cite}^{\texttt{p336}}}{\texttt{datetime}^{\texttt{p336}}} - \texttt{Link} \text{ to the source of the quotation or more information about the edit} \\ \frac{\texttt{datetime}^{\texttt{p336}}}{\texttt{datetime}^{\texttt{p336}}} - \texttt{Date and (optionally) time of the change}$ 

# Accessibility considerations<sup>p145</sup>:

For authors. For implementers.

# DOM interface<sup>p145</sup>:

Uses <u>HTMLModElement<sup>p336</sup></u>.

The del<sup>p335</sup> element represents<sup>p139</sup> a removal from the document.

✓ MDN

del<sup>p335</sup> elements should not cross implied paragraph<sup>p150</sup> boundaries.

#### Example

The following shows a "to do" list where items that have been done are crossed-off with the date and time of their completion.

```
<hl>To Do</hl>
Empty the dishwasher
<del datetime="2009-10-11T01:25-07:00">Watch Walter Lewin's lectures</del>
<del datetime="2009-10-10T23:38-07:00">Download more tracks</del>
Buy a printer
```

# 4.7.3 Attributes common to ins<sup>p334</sup> and del<sup>p335</sup> elements §<sup>p33</sup>

The **cite** attribute may be used to specify the <u>URL</u> of a document that explains the change. When that document is long, for instance the minutes of a meeting, authors are encouraged to include a <u>fragment</u> pointing to the specific part of that document that discusses the change.

If the cite<sup>p336</sup> attribute is present, it must be a valid URL potentially surrounded by spaces<sup>p95</sup> that explains the change. To obtain the corresponding citation link, the value of the attribute must be parsed<sup>p96</sup> relative to the element's node document. User agents may allow users to follow such citation links, but they are primarily intended for private use (e.g., by server-side scripts collecting statistics about a site's edits), not for readers.

The datetime attribute may be used to specify the time and date of the change.

If present, the <u>datetime<sup>p336</sup></u> attribute's value must be a <u>valid date string with optional time<sup>p91</sup></u>.

User agents must parse the datetime<sup>p336</sup> attribute according to the parse a date or time string<sup>p91</sup> algorithm. If that doesn't return a date<sup>p81</sup> or a global date and time<sup>p85</sup>, then the modification has no associated timestamp (the value is non-conforming; it is not a valid date string with optional time<sup>p91</sup>). Otherwise, the modification is marked as having been made at the given date<sup>p81</sup> or global date and time<sup>p85</sup>. If the given value is a global date and time<sup>p85</sup> then user agents should use the associated time-zone offset information to determine which time zone to present the given datetime in.

This value may be shown to the user, but it is primarily intended for private use.

The  $ins^{p334}$  and  $del^{p335}$  elements must implement the HTMLModElement<sup>p336</sup> interface:

MDN (

```
(IDL [Exposed=Window]
interface HTMLModElement : HTMLElement {
   [HTMLConstructor] constructor();
   [CEReactions] attribute USVString cite;
   [CEReactions] attribute DOMString dateTime;
};
```

The **cite** IDL attribute must  $reflect^{p102}$  the element's <u>cite p336</u> content attribute. The **dateTime** IDL attribute must <u>reflect p102</u> the element's <u>datetime p336</u> content attribute.

# 4.7.4 Edits and paragraphs §p33

This section is non-normative.

Since the  $\frac{\ln p^{p334}}{\ln p^{p226}}$  and  $\frac{del^{p335}}{del^{p335}}$  elements do not affect  $\frac{paragraphing^{p150}}{p^{p130}}$ , it is possible, in some cases where paragraphs are  $\frac{mplied^{p150}}{mplied^{p148}}$  (without explicit  $\frac{p^{p226}}{p^{p226}}$  elements), for an  $\frac{\ln p^{p334}}{n^{p1335}}$  element to span both an entire paragraph or other non- $\frac{phrasing content^{p148}}{p^{p148}}$  elements and part of another paragraph. For example:

```
<section>
<ins>

This is a paragraph that was inserted.

This is another paragraph whose first sentence was inserted
at the same time as the paragraph above.
</ins>
This is a second sentence, which was there all along.
</section>
```

By only wrapping some paragraphs in  $p^{p226}$  elements, one can even get the end of one paragraph, a whole second paragraph, and the start of a third paragraph to be covered by the same <u>ins p334</u> or <u>del p335</u> element (though this is very confusing, and not considered good practice):

```
<section>
This is the first paragraph. <ins>This sentence was
inserted.
This second paragraph was inserted.
This sentence was inserted too.</ins> This is the
third paragraph in this example.
<!-- (don't do this) -->
</section>
```

However, due to the way implied paragraphs<sup>p150</sup> are defined, it is not possible to mark up the end of one paragraph and the start of the very next one using the same  $ins^{p334}$  or  $del^{p335}$  element. You instead have to use one (or two)  $p^{p226}$  element(s) and two  $ins^{p334}$  or  $del^{p335}$  elements, as for example:

```
<section>
This is the first paragraph. <del>This sentence was
deleted.</del>
<del>This sentence was deleted too.</del> That
sentence needed a separate &lt;del&gt; element.
</section>
```

Partly because of the confusion described above, authors are strongly encouraged to always mark up all paragraphs with the  $p^{p226}$  element, instead of having <u>ins p334</u> or <u>del p335</u> elements that cross <u>implied paragraphs p150</u> boundaries.

#### 4.7.5 Edits and lists §p33

This section is non-normative.

The content models of the  $ol^{p235}$  and  $ul^{p236}$  elements do not allow  $ins^{p334}$  and  $del^{p335}$  elements as children. Lists always represent all their items, including items that would otherwise have been marked as deleted.

To indicate that an item is inserted or deleted, an  $ins^{p334}$  or  $del^{p335}$  element can be wrapped around the contents of the  $li^{p238}$  element. To indicate that an item has been replaced by another, a single  $li^{p238}$  element can have one or more  $del^{p335}$  elements followed by one or more  $ins^{p334}$  elements.

## Example

In the following example, a list that started empty had items added and removed from it over time. The bits in the example that have been emphasized show the parts that are the "current" state of the list. The list item numbers don't take into account the edits, though.

```
<hl>Stop-ship bugs</hl>

<ins datetime="2008-02-12T15:20Z">Bug 225:
Rain detector doesn't work in snow</ins>
```

```
<del datetime="2008-03-01T20:22Z"><ins datetime="2008-02-14T12:02Z">Bug 228:
Water buffer overflows in April</ins></del>atetime="2008-02-16T13:50Z">Bug 230:
Water heater doesn't use renewable fuels<del datetime="2008-02-20T21:15Z"><ins datetime="2008-02-16T14:25Z">Bug 232:
Carbon dioxide emissions detected after startup
```

# Example

In the following example, a list that started with just fruit was replaced by a list with just colors.

# 4.7.6 Edits and tables §p33

This section is non-normative.

The elements that form part of the table model have complicated content model requirements that do not allow for the  $ins^{p334}$  and  $del^{p335}$  elements, so indicating edits to a table can be difficult.

To indicate that an entire row or an entire column has been added or removed, the entire contents of each cell in that row or column can be wrapped in <u>ins<sup>p334</sup></u> or <u>del<sup>p335</sup></u> elements (respectively).

#### Example

Here, a table's row has been added:

```
Add the ads
Add the ads
Add the ads
Add the ads
Add the ad
```

Here, a column has been removed (the time at which it was removed is given also, as is a link to the page explaining why):

```
<thead>
 Game name Game publisher <del cite="/edits/r192"
datetime="2011-05-02 14:23Z">Verdict</del>

 > Diablo 2 Blizzard <del cite="/edits/r192"
datetime="2011-05-02 14:23Z">8/10</del>
 <del cite="/edits/r192"</td>
```

```
datetime="2011-05-02 14:23Z">10/10</del>
 > Portal 2
                          > Valve
datetime="2011-05-02 14:23Z">10/10</del>
```

<del cite="/edits/r192"

Generally speaking, there is no good way to indicate more complicated edits (e.g. that a cell was removed, moving all subsequent cells up or to the left).

# 4.8 Embedded content §<sup>p33</sup>

4.8.1	The	picture	element	§ <sup>p33</sup>
				9

## Categories<sup>p144</sup>:

Flow content<sup>p147</sup>. Phrasing content<sup>p148</sup>. Embedded content<sup>p148</sup>. Palpable content<sup>p148</sup>.

# Contexts in which this element can be used<sup>p144</sup>:

Where embedded content<sup>p148</sup> is expected.

# Content model<sup>p144</sup>:

Zero or more source<sup>p339</sup> elements, followed by one img<sup>p343</sup> element, optionally intermixed with script-supporting elements<sup>p149</sup>.

Tag omission in text/html<sup>p144</sup>:

Neither tag is omissible.

## Content attributes<sup>p144</sup>:

Global attributes<sup>p152</sup>

## Accessibility considerations<sup>p145</sup>:

For authors. For implementers.

#### DOM interface<sup>p145</sup>:

```
(IDL
    [Exposed=Window]
     interface HTMLPictureElement : HTMLElement {
       [HTMLConstructor] constructor();
    };
```

The <u>picture<sup>p339</sup></u> element is a container which provides multiple sources to its contained <u>img<sup>p343</sup></u> element to allow authors to declaratively control or give hints to the user agent about which image resource to use, based on the screen pixel density, viewport size, image format, and other factors. It represents<sup>p139</sup> its children.

#### Note

4.8

The picture<sup>p339</sup> element is somewhat different from the similar-looking video<sup>p403</sup> and audio<sup>p407</sup> elements. While all of them contain source<sup>p339</sup> elements, the source<sup>p339</sup> element's src<sup>p341</sup> attribute has no meaning when the element is nested within a picture<sup>p339</sup> element, and the resource selection algorithm is different. Also, the picture<sup>p339</sup> element itself does not display anything; it merely provides a context for its contained img<sup>p343</sup> element that enables it to choose from multiple <u>URLs</u>.

4.8.2 The source element Sp33	
Categories <sup>p144</sup> :	
None.	

# Contexts in which this element can be used<sup>p144</sup>:

As a child of a <u>picture<sup>p339</sup></u> element, before the  $\underline{img^{p343}}$  element. As a child of a <u>media element<sup>p411</sup></u>, before any <u>flow content<sup>p147</sup></u> or <u>track<sup>p408</sup></u> elements.

# Content model<sup>p144</sup>:

Nothing<sup>p146</sup>.

# Tag omission in text/html<sup>p144</sup>:

No end tag<sup>p1243</sup>.

# Content attributes p144:

Global attributes<sup>p152</sup> type<sup>p340</sup> — Type of embedded resource media<sup>p340</sup> — Applicable media src<sup>p341</sup> (in audio<sup>p407</sup> or video<sup>p403</sup>) — Address of the resource srcset<sup>p340</sup> (in picture<sup>p339</sup>) — Images to use in different situations, e.g., high-resolution displays, small monitors, etc. sizes<sup>p340</sup> (in picture<sup>p339</sup>) — Image sizes for different page layouts width<sup>p474</sup> (in picture<sup>p339</sup>) — Horizontal dimension height<sup>p474</sup> (in picture<sup>p339</sup>) — Vertical dimension

# Accessibility considerations<sup>p145</sup>:

For authors. For implementers.

# DOM interface<sup>p145</sup>:

```
(IDL [Exposed=Window]
interface HTMLSourceElement : HTMLElement {
   [HTMLConstructor] constructor();
   [CEReactions] attribute USVString src;
   [CEReactions] attribute DOMString type;
   [CEReactions] attribute USVString srcset;
   [CEReactions] attribute DOMString sizes;
   [CEReactions] attribute DOMString media;
   [CEReactions] attribute unsigned long width;
   [CEReactions] attribute unsigned long height;
  };
```

The <u>source p339</u> element allows authors to specify multiple alternative <u>source sets p361</u> for <u>img p343</u> elements or multiple alternative <u>media</u> resources p412 for <u>media elements p411</u>. It does not <u>represent p139</u> anything on its own.

The type attribute may be present. If present, the value must be a valid MIME type string.

The **media** attribute may also be present. If present, the value must contain a <u>valid media query list<sup>p94</sup></u>. The user agent will skip to the next <u>source<sup>p339</sup></u> element if the value does not <u>match the environment<sup>p94</sup></u>.

#### Note

The media<sup>p340</sup> attribute is only evaluated once during the <u>resource selection algorithm</u><sup>p417</sup> for <u>media elements</u><sup>p411</sup>. In contrast, when using the <u>picture</u><sup>p339</sup> element, the user agent will <u>react to changes in the environment</u><sup>p373</sup>.

The remainder of the requirements depend on whether the parent is a picture<sup>p339</sup> element or a media element<sup>p411</sup>:

# ↔ The <u>source<sup>p339</sup></u> element's parent is a <u>picture<sup>p339</sup></u> element

The **srcset** attribute must be present, and is a <u>srcset attribute<sup>p359</sup></u>.

The srcset p340 attribute contributes the image sources p361 to the source set p361, if the source p339 element is selected.

If the <u>srcset<sup>p340</sup></u> attribute has any <u>image candidate strings<sup>p359</sup></u> using a <u>width descriptor<sup>p359</sup></u>, the <u>sizes<sup>p340</sup></u> attribute may also be present. If, additionally, the following sibling <u>img<sup>p343</sup></u> element does not <u>allow auto-sizes<sup>p344</sup></u>, the <u>sizes<sup>p340</sup></u> attribute must be present. The <u>sizes</u> attribute is a <u>sizes attribute<sup>p359</sup></u>, which contributes the <u>source size<sup>p361</sup></u> to the <u>source set<sup>p361</sup></u>, if the <u>source<sup>p339</sup></u> element is selected. Note

If the  $img^{p343}$  element <u>allows auto-sizes^{p344</u>}, then the sizes^{p340} attribute can be omitted on previous sibling source^{p339} elements. In such cases, it is equivalent to specifying <u>auto^{p359}</u>.

The <u>source<sup>p339</sup></u> element supports <u>dimension attributes<sup>p474</sup></u>. The <u>img<sup>p343</sup></u> element can use the <u>width<sup>p474</sup></u> and <u>height<sup>p474</sup></u> attributes of a <u>source<sup>p339</sup></u> element, instead of those on the <u>img<sup>p343</sup></u> element itself, to determine its rendered dimensions and aspect-ratio, as defined in the <u>Rendering section<sup>p1390</sup></u>.

The <u>type  $p^{340}$ </u> attribute gives the type of the images in the <u>source set  $p^{361}$ </u>, to allow the user agent to skip to the next <u>source  $p^{339}$ </u> element if it does not support the given type.

#### Note

If the type<sup>p340</sup> attribute is not specified, the user agent will not select a different source<sup>p339</sup> element if it finds that it does not support the image format after fetching it.

When a <u>source<sup>p339</sup></u> element has a following sibling <u>source<sup>p339</sup></u> element or  $img^{p343}$  element with a <u>srcset<sup>p344</sup></u> attribute specified, it must have at least one of the following:

- A media<sup>p340</sup> attribute specified with a value that, after stripping leading and trailing ASCII whitespace, is not the empty string and is not an ASCII case-insensitive match for the string "all".
- A <u>type<sup>p340</sup></u> attribute specified.

The src<sup>p341</sup> attribute must not be present.

# $\Rightarrow$ The <u>source<sup>p339</sup></u> element's parent is a <u>media element<sup>p411</sup></u>

The **src** attribute gives the <u>URL</u> of the <u>media resource<sup>p412</sup></u>. The value must be a <u>valid non-empty URL potentially surrounded by</u> <u>spaces<sup>p95</sup></u>. This attribute must be present.

The <u>type <sup>p340</sup></u> attribute gives the type of the <u>media resource <sup>p412</sup></u>, to help the user agent determine if it can play this <u>media</u> resource <sup>p412</sup> before fetching it. The codecs parameter, which certain MIME types define, might be necessary to specify exactly how the resource is encoded. [RFC6381]<sup>p1461</sup>

#### Note

Dynamically modifying a <u>source<sup>p339</sup></u> element's <u>src<sup>p341</sup></u> or <u>type<sup>p340</sup></u> attribute when the element is already inserted in a <u>video<sup>p403</sup></u> or <u>audio<sup>p407</sup></u> element will have no effect. To change what is playing, just use the <u>src<sup>p413</sup></u> attribute on the <u>media</u> <u>element<sup>p411</sup></u> directly, possibly making use of the <u>canPlayType()<sup>p414</sup></u> method to pick from amongst available resources. Generally, manipulating <u>source<sup>p339</sup></u> elements manually after the document has been parsed is an unnecessarily complicated approach.

#### Example

The following list shows some examples of how to use the codecs= MIME parameter in the type<sup>D340</sup> attribute.

H.264 Constrained baseline profile video (main and extended video compatible) level 3 and Low-Complexity AAC audio in MP4 container

<source src='video.mp4' type='video/mp4; codecs="avc1.42E01E, mp4a.40.2"'>

# H.264 Extended profile video (baseline-compatible) level 3 and Low-Complexity AAC audio in MP4 container

<source src='video.mp4' type='video/mp4; codecs="avc1.58A01E, mp4a.40.2"'>

### H.264 Main profile video level 3 and Low-Complexity AAC audio in MP4 container

<source src='video.mp4' type='video/mp4; codecs="avc1.4D401E, mp4a.40.2"'>

H.264 'High' profile video (incompatible with main, baseline, or extended profiles) level 3 and Low-Complexity AAC audio in MP4 container

<source src='video.mp4' type='video/mp4; codecs="avc1.64001E, mp4a.40.2"'>

# MPEG-4 Visual Simple Profile Level 0 video and Low-Complexity AAC audio in MP4 container

<source src='video.mp4' type='video/mp4; codecs="mp4v.20.8, mp4a.40.2"'>

#### MPEG-4 Advanced Simple Profile Level 0 video and Low-Complexity AAC audio in MP4 container

<source src='video.mp4' type='video/mp4; codecs="mp4v.20.240, mp4a.40.2"'>

#### MPEG-4 Visual Simple Profile Level 0 video and AMR audio in 3GPP container

<source src='video.3gp' type='video/3gpp; codecs="mp4v.20.8, samr"'>

#### Theora video and Vorbis audio in Ogg container

<source src='video.ogv' type='video/ogg; codecs="theora, vorbis"'>

#### Theora video and Speex audio in Ogg container

<source src='video.ogv' type='video/ogg; codecs="theora, speex"'>

#### Vorbis audio alone in Ogg container

<source src='audio.ogg' type='audio/ogg; codecs=vorbis'>

#### Speex audio alone in Ogg container

<source src='audio.spx' type='audio/ogg; codecs=speex'>

#### FLAC audio alone in Ogg container

<source src='audio.oga' type='audio/ogg; codecs=flac'>

# Dirac video and Vorbis audio in Ogg container

<source src='video.ogv' type='video/ogg; codecs="dirac, vorbis"'>

The srcset <sup>p340</sup> and sizes <sup>p340</sup> attributes must not be present.

The <u>source<sup>p339</sup> HTML element insertion steps<sup>p45</sup></u>, given *insertedNode*, are:

- If insertedNode's parent is a media element<sup>p411</sup> that has no src<sup>p413</sup> attribute and whose networkState<sup>p415</sup> has the value NETWORK\_EMPTY<sup>p415</sup>, then invoke that media element<sup>p411</sup>'s resource selection algorithm<sup>p417</sup>.
- If insertedNode's next sibling is an img<sup>p343</sup> element and its parent is a picture<sup>p339</sup> element, then, count this as a relevant mutation<sup>p362</sup> for the img<sup>p343</sup> element.

The <u>source<sup>p339</sup> HTML element removing steps<sup>p45</sup></u>, given *removedNode* and *oldParent*, are:

 If removedNode's next sibling was an img<sup>p343</sup> element and oldParent is a picture<sup>p339</sup> element, then, count this as a relevant mutation<sup>p362</sup> for the img<sup>p343</sup> element.

The IDL attributes src, type, srcset, sizes and media must reflect<sup>p102</sup> the respective content attributes of the same name.

#### Example

If the author isn't sure if user agents will all be able to render the media resources provided, the author can listen to the  $error^{p1451}$  event on the last source<sup>p339</sup> element and trigger fallback behavior:

```
<script>
function fallback(video) {
   // replace <video> with its contents
   while (video.hasChildNodes()) {
      if (video.firstChild instanceof HTMLSourceElement)
       video.removeChild(video.firstChild);
      else
       video.parentNode.insertBefore(video.firstChild, video);
```

# 4.8.3 The img element $S^{P^{34}}$

# Categories<sup>p144</sup>:

Elow content<sup>p147</sup>. Phrasing content<sup>p148</sup>. Embedded content<sup>p148</sup>. Form-associated element<sup>p510</sup>. If the element has a usemap<sup>p470</sup> attribute: Interactive content<sup>p148</sup>. Palpable content<sup>p148</sup>.

# Contexts in which this element can be used<sup>p144</sup>:

Where embedded content<sup>p148</sup> is expected.

As a child of a <u>picture<sup>p339</sup></u> element, after all <u>source<sup>p339</sup></u> elements.

# Content model<sup>p144</sup>:

Nothing<sup>p146</sup>.

# Tag omission in text/html<sup>p144</sup>:

No end tag<sup>p1243</sup>.

# Content attributes<sup>p144</sup>:

<u>Global attributes</u><sup>p152</sup>

alt<sup>p344</sup> — Replacement text for use when images are not available

 $\underline{src}^{p344}$  — Address of the resource

srcset<sup>p344</sup> — Images to use in different situations, e.g., high-resolution displays, small monitors, etc.

<u>sizes</u><sup>p344</sup> — Image sizes for different page layouts

crossorigin<sup>p344</sup> — How the element handles crossorigin requests

<u>usemap<sup>p470</sup></u> — Name of <u>image map<sup><math>p470</sup></u> to use</u></sup></u></sup>

 $ismap^{p347}$  — Whether the image is a server-side image map

width<sup>p474</sup> — Horizontal dimension

height <sup>p474</sup> — Vertical dimension

referrer policy  $p^{0.044}$  — Referrer policy for fetches initiated by the element

decoding p345 — Decoding hint to use when processing this image for presentation

**loading**<sup>p345</sup> — Used when determining loading deferral

fetchpriority<sup>p345</sup> — Sets the priority for fetches initiated by the element

# Accessibility considerations<sup>p145</sup>:

If the element has a non-empty <u>alt<sup>p344</sup></u> attribute: <u>for authors</u>; <u>for implementers</u>. Otherwise: <u>for authors</u>; <u>for implementers</u>.

# DOM interface<sup>p145</sup>:

```
[IDL [Exposed=Window,
LegacyFactoryFunction=Image(optional unsigned long width, optional unsigned long height)]
interface HTMLImageElement : HTMLElement {
 [HTMLConstructor] constructor();
 [CEReactions] attribute DOMString alt;
```

```
[CEReactions] attribute USVString src;
  [CEReactions] attribute USVString srcset;
  [CEReactions] attribute DOMString sizes;
  [CEReactions] attribute DOMString? crossOrigin;
  [CEReactions] attribute DOMString useMap;
  [CEReactions] attribute boolean isMap;
  [CEReactions] attribute unsigned long width;
  [CEReactions] attribute unsigned long height;
  readonly attribute unsigned long naturalWidth;
  readonly attribute unsigned long naturalHeight;
  readonly attribute boolean complete;
  readonly attribute USVString currentSrc;
  [CEReactions] attribute DOMString referrerPolicy;
  [CEReactions] attribute DOMString decoding;
  [CEReactions] attribute DOMString loading;
  [CEReactions] attribute DOMString fetchPriority;
  Promise<undefined> decode();
 // also has obsolete members
};
```

An  $\underline{img}^{p343}$  element represents an image.

An img<sup>p343</sup> element has a **dimension attribute source**, initially set to the element itself.

The image given by the **src** and **srcset** attributes, and any previous sibling <u>source<sup>p339</sup></u> elements' <u>srcset<sup>p340</sup></u> attributes if the parent is a <u>picture<sup>p339</sup></u> element, is the embedded content; the value of the **alt** attribute provides equivalent content for those who cannot process images or who have image loading disabled (i.e. it is the <u>img<sup>p343</sup></u> element's <u>fallback content<sup>p148</sup></u>).

The requirements on the <u>alt<sup>p344</sup></u> attribute's value are described in a separate section<sup>p374</sup>.

The <u>src<sup>p344</sup></u> attribute must be present, and must contain a <u>valid non-empty URL potentially surrounded by spaces<sup>p95</sup></u> referencing a non-interactive, optionally animated, image resource that is neither paged nor scripted.

# Note

The requirements above imply that images can be static bitmaps (e.g. PNGs, GIFs, JPEGs), single-page vector documents (singlepage PDFs, XML files with an SVG document element), animated bitmaps (APNGs, animated GIFs), animated vector graphics (XML files with an SVG <u>document element</u> that use declarative SMIL animation), and so forth. However, these definitions preclude SVG files with script, multipage PDF files, interactive MNG files, HTML documents, plain text documents, and the like. [PNG]<sup>p1460</sup> [GIF]<sup>p1458</sup> [JPEG]<sup>p1459</sup> [PDF]<sup>p1460</sup> [XML]<sup>p1464</sup> [APNG]<sup>p1455</sup> [SVG]<sup>p1462</sup> [MNG]<sup>p1460</sup>

The srcset <sup>p344</sup> attribute may also be present, and is a srcset attribute <sup>p359</sup>.

The srcset  $p^{344}$  attribute and the src $p^{344}$  attribute (if width descriptors  $p^{359}$  are not used) contribute the image sources  $p^{361}$  to the source set  $p^{361}$  (if no source  $p^{339}$  element was selected).

If the srcset<sup>p344</sup> attribute is present and has any image candidate strings<sup>p359</sup> using a width descriptor<sup>p359</sup>, the sizes<sup>p344</sup> attribute must also be present. If the srcset<sup>p344</sup> attribute is *not* specified, and the loading<sup>p345</sup> attribute is in the Lazy<sup>p100</sup> state, the sizes<sup>p344</sup> attribute may be specified with the value "auto" (ASCII case-insensitive). The **sizes** attribute is a sizes attribute<sup>p359</sup>, which contributes the source size<sup>p361</sup> to the source set<sup>p361</sup> (if no source<sup>p339</sup> element was selected).

# An img<sup>p343</sup> element allows auto-sizes if:

- its <u>loading<sup>p345</sup></u> attribute is in the <u>Lazy<sup>p100</sup></u> state, and
- its <u>sizes pate</u> attribute's value is "auto" (<u>ASCII case-insensitive</u>), or starts with "auto," (<u>ASCII case-insensitive</u>).

The **crossorigin** attribute is a <u>CORS settings attribute<sup>p98</sup></u>. Its purpose is to allow images from third-party sites that allow cross-origin x access to be used with <u>canvas<sup>p671</sup></u>.

The **referrerpolicy** attribute is a <u>referrer policy attribute<sup>p98</sup></u>. Its purpose is to set the <u>referrer policy</u> used when <u>fetching</u> the image. <sup>344</sup>

#### [REFERRERPOLICY]<sup>p1461</sup>

The **decoding** attribute indicates the preferred method to  $\frac{p^{363}}{p^{363}}$  this image. The attribute, if present, must be an image decoding hint  $\frac{p^{363}}{p^{363}}$ . This attribute's missing value default  $\frac{p^{74}}{p^{363}}$  and invalid value default  $\frac{p^{74}}{p^{363}}$  are both the auto  $\frac{p^{363}}{p^{363}}$  state.

The **fetchpriority** attribute is a <u>fetch priority attribute<sup>p102</sup></u>. Its purpose is to set the <u>priority</u> used when <u>fetching</u> the image.

The **loading** attribute is a <u>lazy loading attribute <sup>p100</sup></u>. Its purpose is to indicate the policy for loading images that are outside the viewport.

When the <u>loading<sup>p345</sup></u> attribute's state is changed to the <u>Eager<sup>p100</sup></u> state, the user agent must run these steps:

- 1. Let resumptionSteps be the img<sup>p343</sup> element's lazy load resumption steps<sup>p100</sup>.
- 2. If resumptionSteps is null, then return.
- 3. Set the img<sup>p343</sup>'s lazy load resumption steps<sup>p100</sup> to null.
- 4. Invoke resumptionSteps.

#### Example

```
<img src="1.jpeg" alt="1">
<img src="2.jpeg" loading=eager alt="2">
<img src="3.jpeg" loading=lazy alt="3">
<div id=very-large></div> <!-- Everything after this div is below the viewport -->
<img src="4.jpeg" alt="4">
<img src="5.jpeg" loading=lazy alt="5">
```

In the example above, the images load as follows:

→ 1.jpeg, 2.jpeg, 4.jpeg

The images load eagerly and delay the window's load event.

→ 3.jpeg

The image loads when layout is known, due to being in the viewport, however it does not delay the window's load event.

#### → 5.jpeg

The image loads only once scrolled into the viewport, and does not delay the window's load event.

#### Note

Developers are encouraged to specify a preferred aspect ratio via width<sup>p474</sup> and height<sup>p474</sup> attributes on lazy loaded images, even if CSS sets the image's width and height properties, to prevent the page layout from shifting around after the image loads.

The <u>img<sup>p343</sup> HTML element insertion steps<sup>p45</sup></u>, given *insertedNode*, are:

1. If *insertedNode*'s parent is a <u>picture</u><sup>p339</sup> element, then, count this as a <u>relevant mutation</u><sup>p362</sup> for *insertedNode*.

The img<sup>p343</sup> HTML element removing steps<sup>p45</sup>, given *removedNode* and *oldParent*, are:

1. If *oldParent* is a <u>picture<sup>p339</sup></u> element, then, count this as a <u>relevant mutation<sup>p362</sup></u> for *removedNode*.

The  $img^{p343}$  element must not be used as a layout tool. In particular,  $img^{p343}$  elements should not be used to display transparent images, as such images rarely convey meaning and rarely add anything useful to the document.

What an  $img^{p343}$  element represents depends on the  $src^{p344}$  attribute and the  $alt^{p344}$  attribute.

# ↔ If the src<sup>p344</sup> attribute is set and the alt<sup>p344</sup> attribute is set to the empty string

The image is either decorative or supplemental to the rest of the content, redundant with some other information in the document.

If the image is <u>available<sup>p360</sup></u> and the user agent is configured to display that image, then the element <u>represents<sup>p139</sup></u> the element's image data.

Otherwise, the element <u>represents<sup>p139</sup></u> nothing, and may be omitted completely from the rendering. User agents may provide the user with a notification that an image is present but has been omitted from the rendering.

# $\rightarrow$ If the src<sup>p344</sup> attribute is set and the alt<sup>p344</sup> attribute is set to a value that isn't empty

The image is a key part of the content; the alt<sup>p344</sup> attribute gives a textual equivalent or replacement for the image.

If the image is <u>available<sup>p360</sup></u> and the user agent is configured to display that image, then the element <u>represents<sup>p139</sup></u> the element's image data.

Otherwise, the element represents  $p^{139}$  the text given by the alt  $p^{344}$  attribute. User agents may provide the user with a notification that an image is present but has been omitted from the rendering.

# $\leftrightarrow$ If the src<sup>p344</sup> attribute is set and the alt<sup>p344</sup> attribute is not

The image might be a key part of the content, and there is no textual equivalent of the image available.

#### Note

In a conforming document, the absence of the  $alt^{p344}$  attribute indicates that the image is a key part of the content but that a textual replacement for the image was not available when the image was generated.

If the image is <u>available<sup>p360</sup></u> and the user agent is configured to display that image, then the element <u>represents<sup>p139</sup></u> the element's image data.

If the image has a src<sup>p344</sup> attribute whose value is the empty string, then the element represents<sup>p139</sup> nothing.

Otherwise, the user agent should display some sort of indicator that there is an image that is not being rendered, and may, if requested by the user, or if so configured, or when required to provide contextual information in response to navigation, provide caption information for the image, derived as follows:

- 1. If the image has a <u>title<sup>p155</sup></u> attribute whose value is not the empty string, then return the value of that attribute.
- 2. If the image is a descendant of a <u>figure<sup>p246</sup></u> element that has a child <u>figcaption<sup>p249</sup></u> element, and, ignoring the <u>figcaption<sup>p249</sup></u> element and its descendants, the <u>figure<sup>p246</sup></u> element has no flow content<sup>p147</sup> descendants other than <u>inter-element whitespace<sup>p145</sup></u> and the <u>img<sup>p343</sup></u> element, then return the contents of the first such <u>figcaption<sup>p249</sup></u> element.
- 3. Return nothing. (There is no caption information.)

# → If the src<sup>p344</sup> attribute is not set and either the <u>alt<sup>p344</sup></u> attribute is set to the empty string or the <u>alt<sup>p344</sup></u> attribute is not set at all

The element represents<sup>p139</sup> nothing.

# → Otherwise

The element represents<sup>p139</sup> the text given by the alt<sup>p344</sup> attribute.

The <u>alt<sup>p344</sup></u> attribute does not represent advisory information. User agents must not present the contents of the <u>alt<sup>p344</sup></u> attribute in the same way as content of the <u>title<sup>p155</sup></u> attribute.

User agents may always provide the user with the option to display any image, or to prevent any image from being displayed. User agents may also apply heuristics to help the user make use of the image when the user is unable to see it, e.g. due to a visual disability or because they are using a text terminal with no graphics capabilities. Such heuristics could include, for instance, optical character recognition (OCR) of text found within the image.

## **∆Warning**!

While user agents are encouraged to repair cases of missing  $alt^{p344}$  attributes, authors must not rely on such behavior. Requirements for providing text to act as an alternative for images<sup>p374</sup> are described in detail below.

The *contents* of  $img^{p343}$  elements, if any, are ignored for the purposes of rendering.

The <u>usemap  $p^{470}$ </u> attribute, if present, can indicate that the image has an associated <u>image map  $p^{470}$ </u>.

The **ismap** attribute, when used on an element that is a descendant of an  $a^{p254}$  element with an href<sup>p299</sup> attribute, indicates by its presence that the element provides access to a server-side image map. This affects how events are handled on the corresponding  $a^{p254}$  element.

The  $\underline{ismap}^{p347}$  attribute is a <u>boolean attribute</u><sup>p73</sup>. The attribute must not be specified on an element that does not have an ancestor  $\underline{a}^{p254}$  element with an <u>href</u><sup>p299</sup> attribute.

# Note

The  $usemap^{p470}$  and  $ismap^{p347}$  attributes can result in confusing behavior when used together with source<sup>p339</sup> elements with the media<sup>p340</sup> attribute specified in a picture<sup>p339</sup> element.

The  $img^{p343}$  element supports dimension attributes<sup>p474</sup>.

The **alt**, **src**, **srcset** and **sizes** IDL attributes must <u>reflect<sup>p102</sup></u> the respective content attributes of the same name.

The **cross0rigin** IDL attribute must reflect<sup>p102</sup> the crossorigin<sup>p344</sup> content attribute, limited to only known values<sup>p103</sup>.

The **useMap** IDL attribute must  $reflect^{p102}$  the usemap<sup>p470</sup> content attribute.

The **isMap** IDL attribute must <u>reflect<sup>p102</sup></u> the <u>ismap<sup>p347</sup></u> content attribute.

The referrerPolicy IDL attribute must reflect<sup>p102</sup> the referrerpolicy<sup>p344</sup> content attribute, limited to only known values<sup>p103</sup>

The **decoding** IDL attribute must reflect<sup>p102</sup> the <u>decoding</u><sup>p345</sup> content attribute, <u>limited to only known values</u><sup>p103</sup>.

The **loading** IDL attribute must reflect<sup>p102</sup></sup> the <u>loading</u><sup><math>p345</sup></sup> content attribute, limited to only known values<sup><math>p103</sup>.</sup></sup>

The **fetchPriority** IDL attribute must reflect<sup>p102</sup> the <u>fetchpriority</u><sup>p345</sup> content attribute, limited to only known values<sup>p103</sup>.

# For web developers (non-normative)

# *image*.width $p^{347}$ [ = value ]

# image.height<sup>p347</sup> [ = value ]

These attributes return the actual rendered dimensions of the image, or 0 if the dimensions are not known.

They can be set, to change the corresponding content attributes.

### image.naturalWidth<sup>p348</sup>

### image.naturalHeight<sup>p348</sup>

These attributes return the natural dimensions of the image, or 0 if the dimensions are not known.

#### image.complete<sup>p348</sup>

Returns true if the image has been completely downloaded or if no image is specified; otherwise, returns false.

#### image.currentSrc<sup>p348</sup>

Returns the image's absolute URL.

## image.decode<sup>p348</sup>()

This method causes the user agent to  $\frac{decode^{p363}}{decode^{p363}}$  the image in parallel<sup>p43</sup>, returning a promise that fulfills when decoding is complete.

The promise will be rejected with an "EncodingError" DOMException if the image cannot be decoded.

## image = new Image<sup>p350</sup>([ width [, height ] ])

Returns a new  $img^{p343}$  element, with the width<sup>p474</sup> and height<sup>p474</sup> attributes set to the values passed in the relevant arguments, if applicable.

The IDL attributes **width** and **height** must return the rendered width and height of the image, in <u>CSS pixels</u>, if the image is <u>being</u> rendered<sup>p1369</sup>; or else the <u>density-corrected</u> natural width and <u>height<sup>p361</sup></u> of the image, in <u>CSS pixels</u>, if the image has <u>density-corrected</u> natural width and <u>height<sup>p361</sup></u> and is <u>available<sup>p360</sup></u> but is not <u>being</u> rendered<sup>p1369</sup>; or else 0, if the image is not <u>available<sup>p360</sup></u> or does not have <u>density-corrected</u> natural width and height<sup>p361</sup>. [CSS]<sup>p1456</sup>

On setting, they must act as if they reflected<sup>p102</sup> the respective content attributes of the same name.

The IDL attributes **naturalWidth** and **naturalHeight** must return the <u>density-corrected natural width and height<sup>p361</sup></u> of the image, in <u>CSS pixels</u>, if the image has <u>density-corrected natural width and height<sup>p361</sup></u> and is <u>available<sup>p360</sup></u>, or else 0. [CSS]<sup>p1456</sup>

# Note

Since the <u>density-corrected natural width and height<sup>p361</sup></u> of an image take into account any orientation specified in its metadata, <u>naturalWidth<sup>p348</sup></u> and <u>naturalHeight<sup>p348</sup></u> reflect the dimensions after applying any rotation needed to correctly orient the image, regardless of the value of the <u>'image-orientation'</u> property.

The **complete** getter steps are:

- 1. If any of the following are true:
  - both the src<sup>p344</sup> attribute and the srcset<sup>p344</sup> attribute are omitted;
  - the srcset <sup>p344</sup> attribute is omitted and the src<sup>p344</sup> attribute's value is the empty string;
  - the img<sup>p343</sup> element's current request<sup>p360</sup>'s state<sup>p360</sup> is completely available<sup>p360</sup> and its pending request<sup>p360</sup> is null; or
  - the  $img^{p343}$  element's current request  $p^{360}$ 's state  $p^{360}$  is broken  $p^{360}$  and its pending request  $p^{360}$  is null,

then return true.

2. Return false.

Note

The **currentSrc** IDL attribute must return the  $img^{p343}$  element's <u>current request^{p360}</u>'s <u>current URL^{p360}</u>.

The **decode()** method, when invoked, must perform the following steps:

- 1. Let *promise* be a new promise.
- 2. <u>Queue a microtask plin7</u> to perform the following steps:

# This is done because <u>updating the image data<sup>p363</sup></u> takes place in a microtask as well. Thus, to make code such as

```
img.src = "stars.jpg";
img.decode();
```

properly decode stars.jpg, we need to delay any processing by one microtask.

- 1. If any of the following are true:
  - this's node document is not fully active<sup>p992</sup>; or
  - this's current request<sup>p360</sup>'s state<sup>p360</sup> is broken<sup>p360</sup>,

then reject *promise* with an <u>"EncodingError"</u> <u>DOMException</u>.

- 2. Otherwise, in parallel<sup>P43</sup>, wait for one of the following cases to occur, and perform the corresponding actions:
  - → This img<sup>p343</sup> element's node document stops being fully active<sup>p992</sup>
  - → This img<sup>p343</sup> element's current request<sup>p360</sup> changes or is mutated
  - → This ing<sup>p343</sup> element's current request<sup>p360</sup>'s state<sup>p360</sup> becomes broken<sup>p360</sup>

Reject *promise* with an <u>"EncodingError" DOMException</u>.

→ This img<sup>p343</sup> element's current request<sup>p360</sup>'s state<sup>p360</sup> becomes completely available<sup>p360</sup> Decode<sup>p363</sup> the image.

If decoding does not need to be performed for this image (for example because it is a vector graphic), resolve *promise* with undefined.

If decoding fails (for example due to invalid image data), reject *promise* with an <u>"EncodingError"</u> <u>DOMException</u>.

If the decoding process completes successfully, resolve promise with undefined.

User agents should ensure that the decoded media data stays readily available until at least the end of the next successful <u>update the rendering pline</u> step in the <u>event loop pline</u>. This is an important part of the API contract, and should not be broken if at all possible. (Typically, this would only be violated in low-memory situations that require evicting decoded image data, or when the image is too large to keep in decoded form for this period of time.)

#### Note

Animated images will become <u>completely available</u><sup>p360</sup> only after all their frames are loaded. Thus, even though an implementation could decode the first frame before that point, the above steps will not do so, instead waiting until all frames are available.

## 3. Return promise.

#### Example

Without the decode()<sup>p348</sup> method, the process of loading an img<sup>p343</sup> element and then displaying it might look like the following:

```
const img = new Image();
img.src = "nebula.jpg";
img.onload = () => {
    document.body.appendChild(img);
};
img.onerror = () => {
    document.body.appendChild(new Text("Could not load the nebula :("));
};
```

However, this can cause notable dropped frames, as the paint that occurs after inserting the image into the DOM causes a synchronous decode on the main thread.

This can instead be rewritten using the  $\frac{\text{decode}()}{\text{p}^{348}}$  method:

```
const img = new Image();
img.src = "nebula.jpg";
img.decode().then(() => {
    document.body.appendChild(img);
}).catch(() => {
    document.body.appendChild(new Text("Could not load the nebula :("));
});
```

This latter form avoids the dropped frames of the original, by allowing the user agent to decode the image in parallel<sup>p43</sup>, and only inserting it into the DOM (and thus causing it to be painted) once the decoding process is complete.

#### Example

Because the  $decode()^{p348}$  method attempts to ensure that the decoded image data is available for at least one frame, it can be combined with the <u>requestAnimationFrame()</u><sup>p167</sup> API. This means it can be used with coding styles or frameworks that ensure that all DOM modifications are batched together as <u>animation frame callbacks</u><sup>p1167</sup>:

```
const container = document.querySelector("#container");
const { containerWidth, containerHeight } = computeDesiredSize();
requestAnimationFrame(() => {
  container.style.width = containerWidth;
  container.style.height = containerHeight;
});
// ...
const img = new Image();
img.src = "supernova.jpg";
```

```
img.decode().then(() => {
   requestAnimationFrame(() => container.appendChild(img));
});
```

A legacy factory function is provided for creating <u>HTMLImageElement<sup>p343</sup></u> objects (in addition to the factory methods from DOM such as <u>createElement()</u>): **Image(width, height)**. When invoked, the legacy factory function must perform the following steps:

- 1. Let *document* be the <u>current global object<sup>p1070</sup></u>'s <u>associated Document<sup>p915</sup></u>.
- 2. Let *img* be the result of <u>creating an element</u> given *document*, <u>img<sup>p343</sup></u>, and the <u>HTML namespace</u>.
- 3. If width is given, then set an attribute value for img using "width<sup>p474</sup>" and width.
- 4. If *height* is given, then <u>set an attribute value</u> for *img* using "height<sup>p474</sup>" and *height*.
- 5. Return *img*.

# Example

A single image can have different appropriate alternative text depending on the context.

In each of the following cases, the same image is used, yet the <u>alt<sup>p344</sup></u> text is different each time. The image is the coat of arms of the Carouge municipality in the canton Geneva in Switzerland.

Here it is used as a supplementary icon:

I lived in <img src="carouge.svg" alt=""> Carouge.

Here it is used as an icon representing the town:

Home town: <img src="carouge.svg" alt="Carouge">

Here it is used as part of a text on the town:

```
Carouge has a coat of arms.<img src="carouge.svg" alt="The coat of arms depicts a lion, sitting in front of a tree.">It is used as decoration all over the town.
```

Here it is used as a way to support a similar text where the description is given as well as, instead of as an alternative to, the image:

```
Carouge has a coat of arms.
carouge has a coat of arms.
carouge.svg" alt="">
The coat of arms depicts a lion, sitting in front of a tree.
It is used as decoration all over the town.
```

#### Here it is used as part of a story:

```
She picked up the folder and a piece of paper fell out.
<img src="carouge.svg" alt="Shaped like a shield, the paper had a
red background, a green tree, and a yellow lion with its tongue
hanging out and whose tail was shaped like an S.">
She stared at the folder. S! The answer she had been looking for all
this time was simply the letter S! How had she not seen that before? It all
came together now. The phone call where Hector had referred to a lion's tail,
the time Maria had stuck her tongue out...
```

Here it is not known at the time of publication what the image will be, only that it will be a coat of arms of some kind, and thus no replacement text can be provided, and instead only a brief caption for the image is provided, in the <u>title<sup>p155</sup></u> attribute:

The last user to have uploaded a coat of arms uploaded this one:<img src="last-uploaded-coat-of-arms.cgi" title="User-uploaded coat of arms.">

Ideally, the author would find a way to provide real replacement text even in this case, e.g. by asking the previous user. Not providing replacement text makes the document more difficult to use for people who are unable to view images, e.g. blind users, or users or very low-bandwidth connections or who pay by the byte, or users who are forced to use a text-only web browser.

### Example

Here are some more examples showing the same picture used in different contexts, with different appropriate alternate texts each time.

```
<article>
<h1>My cats</h1>
<h2>Fluffy</h2>
Fluffy is my favorite.
<img src="fluffy.jpg" alt="She likes playing with a ball of yarn.">
She's just too cute.
<h2>Miles</h2>
My other cat, Miles just eats and sleeps.
</article>
<article>
<h1>Photography</h1>
<h2>Shooting moving targets indoors</h2>
The trick here is to know how to anticipate; to know at what speed and
what distance the subject will pass by.
<img src="fluffy.jpg" alt="A cat flying by, chasing a ball of yarn, can be
photographed quite nicely using this technique.">
<h2>Nature by night</h2>
To achieve this, you'll need either an extremely sensitive film, or
immense flash lights.
</article>
<article>
<h1>About me</h1>
<h2>My pets</h2>
I've got a cat named Fluffy and a dog named Miles.
<img src="fluffy.jpg" alt="Fluffy, my cat, tends to keep itself busy.">
My dog Miles and I like go on long walks together.
<h2>music</h2>
After our walks, having emptied my mind, I like listening to Bach.
</article>
<article>
<h1>Fluffy and the Yarn</h1>
Fluffy was a cat who liked to play with yarn. She also liked to jump.<math>
<aside><img src="fluffy.jpg" alt="" title="Fluffy"></aside>
She would play in the morning, she would play in the evening.
```

```
</article>
```

## 4.8.4 Images §<sup>p35</sup>

```
4.8.4.1 Introduction S^{p35}
```

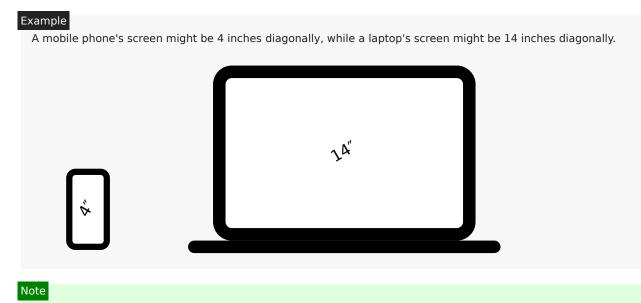
This section is non-normative.

To embed an image in HTML, when there is only a single image resource, use the img<sup>p343</sup> element and its src<sup>p344</sup> attribute.

```
<h2>From today's featured article</h2>
<img src="/uploads/100-marie-lloyd.jpg" alt="" width="100" height="150">
<b><a href="/wiki/Marie_Lloyd">Marie Lloyd</a></b> (1870–1922)
was an English <a href="/wiki/Music_hall">music hall</a> singer, ...
```

However, there are a number of situations for which the author might wish to use multiple image resources that the user agent can choose from:

- Different users might have different environmental characteristics:
  - The users' physical screen size might be different from one another.

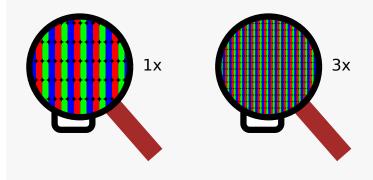


This is only relevant when an image's rendered size depends on the <u>viewport</u> size.

• The users' screen pixel density might be different from one another.

#### Example

A mobile phone's screen might have three times as many physical pixels per inch compared to another mobile phone's screen, regardless of their physical screen size.



The users' zoom level might be different from one another, or might change for a single user over time.

#### Example

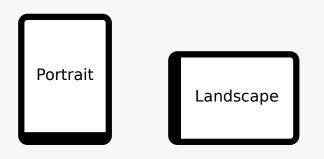
A user might zoom in to a particular image to be able to get a more detailed look.

The zoom level and the screen pixel density (the previous point) can both affect the number of physical screen pixels per <u>CSS pixel</u>. This ratio is usually referred to as **device-pixel-ratio**.

• The users' screen orientation might be different from one another, or might change for a single user over time.



A tablet can be held upright or rotated 90 degrees, so that the screen is either "portrait" or "landscape".



• The users' network speed, network latency and bandwidth cost might be different from one another, or might change for a single user over time.


# Example

A user might be on a fast, low-latency and constant-cost connection while at work, on a slow, low-latency and constant-cost connection while at home, and on a variable-speed, high-latency and variable-cost connection anywhere else.

• Authors might want to show the same image content but with different rendered size depending on, usually, the width of the <u>viewport</u>. This is usually referred to as **viewport-based selection**.

# Example

A web page might have a banner at the top that always spans the entire <u>viewport</u> width. In this case, the rendered size of the image depends on the physical size of the screen (assuming a maximised browser window).



# Example


Another web page might have images in columns, with a single column for screens with a small physical size, two columns for screens with medium physical size, and three columns for screens with big physical size, with the images varying in rendered size in each case to fill up the <u>viewport</u>. In this case, the rendered size of an image might be *bigger* in the one-column layout compared to the two-column layout, despite the screen being smaller.



 Authors might want to show different image content depending on the rendered size of the image. This is usually referred to as art direction.

# Example

When a web page is viewed on a screen with a large physical size (assuming a maximised browser window), the author might wish to include some less relevant parts surrounding the critical part of the image. When the same web page is viewed on a screen with a small physical size, the author might wish to show only the critical part of the image.



• Authors might want to show the same image content but using different image formats, depending on which image formats the user agent supports. This is usually referred to as **image format-based selection**.

# Example

A web page might have some images in the JPEG, WebP and JPEG XR image formats, with the latter two having better compression abilities compared to JPEG. Since different user agents can support different image formats, with some formats offering better compression ratios, the author would like to serve the better formats to user agents that support them, while providing JPEG fallback for user agents that don't.

The above situations are not mutually exclusive. For example, it is reasonable to combine different resources for different  $\frac{\text{device-pixel-ratio}^{p352}}{\text{ratio}^{p352}}$  with different resources for art direction  $\frac{p354}{2}$ .

While it is possible to solve these problems using scripting, doing so introduces some other problems:

- Some user agents aggressively download images specified in the HTML markup, before scripts have had a chance to run, so
  that web pages complete loading sooner. If a script changes which image to download, the user agent will potentially start
  two separate downloads, which can instead cause worse page loading performance.
- If the author avoids specifying any image in the HTML markup and instead instantiates a single download from script, that
  avoids the double download problem above but then no image will be downloaded at all for users with scripting disabled and
  the aggressive image downloading optimization will also be disabled.

With this in mind, this specification introduces a number of features to address the above problems in a declarative manner.

# Device-pixel-ratio<sup>p352</sup>-based selection when the rendered size of the image is fixed

The src<sup>p344</sup> and srcset<sup>p344</sup> attributes on the img<sup>p343</sup> element can be used, using the x descriptor, to provide multiple images that only vary in their size (the smaller image is a scaled-down version of the bigger image).

# Note

The x descriptor is not appropriate when the rendered size of the image depends on the <u>viewport</u> width (<u>viewport-based</u> selection<sup>p353</sup>), but can be used together with <u>art direction<sup>p354</sup></u>.</sup></u></sup>

#### Example

```
<h2>From today's featured article</h2>
<img src="/uploads/100-marie-lloyd.jpg"
srcset="/uploads/150-marie-lloyd.jpg 1.5x, /uploads/200-marie-lloyd.jpg 2x"
alt="" width="100" height="150">
<b><a href="/wiki/Marie_Lloyd">Marie Lloyd</a></b> (1870–1922)
was an English <a href="/wiki/Music_hall">music hall</a> singer, ...
```

The user agent can choose any of the given resources depending on the user's screen's pixel density, zoom level, and possibly other factors such as the user's network conditions.

For backwards compatibility with older user agents that don't yet understand the  $srcset^{p344}$  attribute, one of the URLs is specified in the  $img^{p343}$  element's  $src^{p344}$  attribute. This will result in something useful (though perhaps lower-resolution than the user would like) being displayed even in older user agents. For new user agents, the  $src^{p344}$  attribute participates in the resource selection, as if it was specified in  $srcset^{p344}$  with a 1x descriptor.

The image's rendered size is given in the width<sup>p474</sup> and height<sup>p474</sup> attributes, which allows the user agent to allocate space for the image before it is downloaded.

# Viewport-based selection p353

The srcset <sup>p344</sup> and sizes <sup>p344</sup> attributes can be used, using the w descriptor, to provide multiple images that only vary in their size (the smaller image is a scaled-down version of the bigger image).

#### Example

In this example, a banner image takes up the entire viewport width (using appropriate CSS).

<hl><img sizes="100vw" srcset="wolf-400.jpg 400w, wolf-800.jpg 800w, wolf-1600.jpg 1600w" src="wolf-400.jpg" alt="The rad wolf"></hl>

The user agent will calculate the effective pixel density of each image from the specified w descriptors and the specified rendered size in the <u>sizes<sup>p344</sup></u> attribute. It can then choose any of the given resources depending on the user's screen's pixel density, zoom level, and possibly other factors such as the user's network conditions.

If the user's screen is 320 <u>CSS pixels</u> wide, this is equivalent to specifying wolf-400.jpg 1.25x, wolf-800.jpg 2.5x, wolf-1600.jpg 5x. On the other hand, if the user's screen is 1200 <u>CSS pixels</u> wide, this is equivalent to specifying wolf-400.jpg 0.33x, wolf-800.jpg 0.67x, wolf-1600.jpg 1.33x. By using the w descriptors and the <u>sizes<sup>p344</sup></u> attribute, the user agent can choose the correct image source to download regardless of how large the user's device is.

For backwards compatibility, one of the URLs is specified in the  $img^{p343}$  element's  $src^{p344}$  attribute. In new user agents, the  $src^{p344}$  attribute is ignored when the  $srcset^{p344}$  attribute uses w descriptors.

#### Example

In this example, the web page has three layouts depending on the width of the <u>viewport</u>. The narrow layout has one column of images (the width of each image is about 100%), the middle layout has two columns of images (the width of each image is about 50%), and the widest layout has three columns of images, and some page margin (the width of each image is about 33%). It breaks between these layouts when the <u>viewport</u> is 30em wide and 50em wide, respectively.

```
<img sizes="(max-width: 30em) 100vw, (max-width: 50em) 50vw, calc(33vw - 100px)"
    srcset="swing-200.jpg 200w, swing-400.jpg 400w, swing-800.jpg 800w, swing-1600.jpg 1600w"
    src="swing-400.jpg" alt="Kettlebell Swing">
```

The <u>sizes<sup>p344</sup></u> attribute sets up the layout breakpoints at 30em and 50em, and declares the image sizes between these breakpoints to be 100vw, 50vw, or calc(33vw - 100px). These sizes do not necessarily have to match up exactly with the actual image width as specified in the CSS.

The user agent will pick a width from the sizes  $p^{344}$  attribute, using the first item with a <u>media-condition</u> (the part in

parentheses) that evaluates to true, or using the last item (calc(33vw - 100px)) if they all evaluate to false.

For example, if the <u>viewport</u> width is 29em, then (max-width: 30em) evaluates to true and 100vw is used, so the image size, for the purpose of resource selection, is 29em. If the <u>viewport</u> width is instead 32em, then (max-width: 30em) evaluates to false, but (max-width: 50em) evaluates to true and 50vw is used, so the image size, for the purpose of resource selection, is 16em (half the <u>viewport</u> width). Notice that the slightly wider <u>viewport</u> results in a smaller image because of the different layout.

The user agent can then calculate the effective pixel density and choose an appropriate resource similarly to the previous example.

#### Example

This example is the same as the previous example, but the image is <u>lazy-loaded p100</u>. In this case, the <u>sizes p344</u> attribute can use the <u>auto p359</u> keyword, and the user agent will use the <u>width p474</u> attribute (or the width specified in CSS) for the <u>source size p361</u>.

```
<img loading="lazy" width="200" height="200" sizes="auto"
srcset="swing-200.jpg 200w, swing-400.jpg 400w, swing-800.jpg 800w, swing-1600.jpg 1600w"
src="swing-400.jpg" alt="Kettlebell Swing">
```

For better backwards-compatibility with legacy user agents that don't support the <u>auto<sup>p359</sup></u> keyword, fallback sizes can be specified if desired.

```
<img loading="lazy" width="200" height="200"
sizes="auto, (max-width: 30em) 100vw, (max-width: 50em) 50vw, calc(33vw - 100px)"
srcset="swing-200.jpg 200w, swing-400.jpg 400w, swing-800.jpg 800w, swing-1600.jpg 1600w"
src="swing-400.jpg" alt="Kettlebell Swing">
```

# Art direction p354 -based selection

The picture<sup>p339</sup> element and the source<sup>p339</sup> element, together with the media<sup>p340</sup> attribute, can be used to provide multiple images that vary the image content (for instance the smaller image might be a cropped version of the bigger image).

#### Example

```
<picture>
  <source media="(min-width: 45em)" srcset="large.jpg">
  <source media="(min-width: 32em)" srcset="med.jpg">
  <img src="small.jpg" alt="The wolf runs through the snow.">
  </picture>
```

The user agent will choose the first <u>source<sup>p339</sup></u> element for which the media query in the <u>media<sup>p340</sup></u> attribute matches, and then choose an appropriate URL from its <u>srcset<sup>p340</sup></u> attribute.

The rendered size of the image varies depending on which resource is chosen. To specify dimensions that the user agent can use before having downloaded the image, CSS can be used.

```
CSS img { width: 300px; height: 300px }
@media (min-width: 32em) { img { width: 500px; height:300px } }
@media (min-width: 45em) { img { width: 700px; height:400px } }
```

#### Example

This example combines art direction<sup>p354</sup>- and device-pixel-ratio<sup>p352</sup>-based selection. A banner that takes half the viewport is provided in two versions, one for wide screens and one for narrow screens.

```
<hl>
<picture>
<source media="(max-width: 500px)" srcset="banner-phone.jpeg, banner-phone-HD.jpeg 2x">
<img src="banner.jpeg" srcset="banner-HD.jpeg 2x" alt="The Breakfast Combo">
</picture>
</hl>
```

#### Image format-based selection p354

The type<sup>p340</sup> attribute on the source<sup>p339</sup> element can be used to provide multiple images in different formats.

```
Example
<h2>From today's featured article</h2>
<picture>
<source srcset="/uploads/100-marie-lloyd.webp" type="image/webp">
<source srcset="/uploads/100-marie-lloyd.jxr" type="image/webp">
<source srcset="/uploads/100-marie-lloyd.jpg" alt="" width="100" height="150">
<br/>><br/>><br/>><br/>><br/>><br/>><br/>><br/>><br/>><br/>><br/>><br/>><br/>><br/>><br/>><br/>><br/>><br/>><br/>><br/>><br/>><br/>><br/>><br/>><br/>><br/>><br/>><br/>><br/>><br/>><br/>><br/>><br/>><br/>><br/>><br/>><br/>><br/>><br/>><br/>><br/>><br/>><br/>><br/>><br/>><br/>><br/>><br/>><br/>><br/>><br/>><br/>><br/>><br/>><br/>><br/>><br/>><br/>><br/>><br/>><br/>><br/>><br/>><br/>><br/>><br/>><br/>><br/>><br/>><br/>><br/>><br/>><br/>><br/>><br/>><br/>><br/>><br/>><br/>><br/>><br/>><br/>><br/>><br/>><br/>><br/>><br/>><br/>><br/>><br/>><br/>><br/>><br/>><br/>><br/>><br/>><br/>><br/>><br/>><br/>><br/>><br/>><br/>><br/>><br/>><br/>><br/>><br/>><br/>><br/>><br/>><br/>><br/>><br/>><br/>><br/>><br/>><br/>><br/>><br/>><br/>><br/>><br/>><br/>><br/>><br/>><br/>><br/>><br/>><br/>><br/>><br/>><br/>><br/>><br/>><br/>><br/>><br/>><br/>><br/>><br/>><br/>><br/>><br/>><br/>><br/>><br/>><br/>><br/>><br/>><br/>><br/>><br/>><br/>><br/>><br/>><br/>><br/>><br/>><br/>><br/>><br/>><br/>><br/>><br/>><br/>><br/>><br/>><br/>><br/>><br/>><br/>><br/>><br/>><br/>><br/>><br/>><br/>><br/>><br/>><br/>><br/>><br/>><br/>><br/>><br/>><br/>><br/>><br/>><br/>><br/>><br/>><br/>><br/>><br/>><br/>><br/>><br/>><br/>><br/>><br/>><br/>><br/>><br/>><br/>><br/>><br/>><br/
```

In this example, the user agent will choose the first source that has a <u>type<sup>p340</sup></u> attribute with a supported MIME type. If the user agent supports WebP images, the first <u>source<sup>p339</sup></u> element will be chosen. If not, but the user agent does support JPEG XR images, the second <u>source<sup>p339</sup></u> element will be chosen. If neither of those formats are supported, the <u>img<sup>p343</sup></u> element will be chosen.

#### 4.8.4.1.1 Adaptive images §P35

This section is non-normative.

CSS and media queries can be used to construct graphical page layouts that adapt dynamically to the user's environment, in particular to different viewport dimensions and pixel densities. For content, however, CSS does not help; instead, we have the img<sup>p343</sup> element's srcset<sup>p344</sup> attribute and the picture<sup>p339</sup> element. This section walks through a sample case showing how to use these features.

Consider a situation where on wide screens (wider than 600 <u>CSS pixels</u>) a  $300 \times 150$  image named a-rectangle.png is to be used, but on smaller screens (600 <u>CSS pixels</u> and less), a smaller  $100 \times 100$  image called a-square.png is to be used. The markup for this would look like this:

```
<figure>
<picture>
<source srcset="a-square.png" media="(max-width: 600px)">
<img src="a-rectangle.png" alt="Barney Frank wears a suit and glasses.">
</picture>
<figcaption>Barney Frank, 2011</figcaption>
</figure>
```

## Note

For details on what to put in the alt<sup>p344</sup> attribute, see the <u>Requirements for providing text to act as an alternative for images<sup>p374</sup></u> section.

The problem with this is that the user agent does not necessarily know what dimensions to use for the image when the image is loading. To avoid the layout having to be reflowed multiple times as the page is loading, CSS and CSS media queries can be used to provide the dimensions:

```
<style>
#a { width: 300px; height: 150px; }
@media (max-width: 600px) { #a { width: 100px; height: 100px; } }
</style>
<figure>
<picture>
<source srcset="a-square.png" media="(max-width: 600px)">
<img src="a-rectangle.png" alt="Barney Frank wears a suit and glasses." id="a">
</picture>
<figcaption>Barney Frank, 2011</figcaption>
</figure></picture></picture></picture></picture></picture></picture></picture></picture></picture></picture></picture></picture></picture></picture></picture></picture></picture></picture></picture></picture></picture></picture></picture></picture></picture></picture></picture></picture></picture></picture></picture></picture></picture></picture></picture></picture></picture></picture></picture></picture></picture></picture></picture></picture></picture></picture></picture></picture></picture></picture></picture></picture></picture></picture></picture></picture></picture></picture></picture></picture></picture></picture></picture></picture></picture></picture></picture></picture></picture></picture></picture></picture></picture></picture></picture></picture></picture></picture></picture></picture></picture></picture></picture></picture></picture></picture></picture></picture></picture></picture></picture></picture></picture></picture></picture></picture></picture></picture></picture></picture></picture></picture></picture></picture></picture></picture></picture></picture></picture></picture></picture></picture></picture></picture></picture></picture></picture></picture></picture></picture></picture></picture></picture></picture></picture></picture></picture></picture></picture></picture></picture></picture></picture></picture></picture></picture></picture></picture></picture></picture></picture></picture></picture></picture></picture></picture></picture></picture></picture></picture></picture></picture></picture></picture></picture></picture></picture></picture></picture></picture></picture></picture></picture></picture></picture></picture></picture></picture></picture></picture><
```

Alternatively, the width<sup>p474</sup> and height<sup>p474</sup> attributes can be used to provide the width and height for legacy user agents, using CSS just for the user agents that support <u>picture<sup>p339</sup></u>:

The  $img^{p343}$  element is used with the  $src^{p344}$  attribute, which gives the URL of the image to use for legacy user agents that do not support the picture<sup>p339</sup> element. This leads to a question of which image to provide in the  $src^{p344}$  attribute.

If the author wants the biggest image in legacy user agents, the markup could be as follows:

```
<picture>
<source srcset="pear-mobile.jpeg" media="(max-width: 720px)">
<source srcset="pear-tablet.jpeg" media="(max-width: 1280px)">
<img src="pear-tablet.jpeg" alt="The pear is juicy.">
</picture>
```

However, if legacy mobile user agents are more important, one can list all three images in the <u>source<sup>p339</sup></u> elements, overriding the <u>src<sup>p344</sup></u> attribute entirely.

```
<picture>
<source srcset="pear-mobile.jpeg" media="(max-width: 720px)">
<source srcset="pear-tablet.jpeg" media="(max-width: 1280px)">
```

Since at this point the <u>src<sup>p344</sup></u> attribute is actually being ignored entirely by <u>picture<sup>p339</sup></u>-supporting user agents, the <u>src<sup>p344</sup></u> attribute can default to any image, including one that is neither the smallest nor biggest:

```
<picture>
<source srcset="pear-mobile.jpeg" media="(max-width: 720px)">
<source srcset="pear-tablet.jpeg" media="(max-width: 1280px)">
```

Above the max-width media feature is used, giving the maximum (viewport) dimensions that an image is intended for. It is also possible to use min-width instead.

```
<picture>
<source srcset="pear-desktop.jpeg" media="(min-width: 1281px)">
<source srcset="pear-tablet.jpeg" media="(min-width: 721px)">
<img src="pear-mobile.jpeg" alt="The pear is juicy.">
</picture>
```

# 4.8.4.2 Attributes common to source<sup>p339</sup>, img<sup>p343</sup>, and link<sup>p174</sup> elements §<sup>p35</sup>

## 4.8.4.2.1 Srcset attributes § p35

A srcset attribute is an attribute with requirements defined in this section.

If present, its value must consist of one or more <u>image candidate strings<sup>p359</sup></u>, each separated from the next by a U+002C COMMA character (,). If an <u>image candidate string<sup>p359</sup></u> contains no descriptors and no <u>ASCII whitespace</u> after the URL, the following <u>image candidate string<sup>p359</sup></u>, if there is one, must begin with one or more <u>ASCII whitespace</u>.

An **image candidate string** consists of the following components, in order, with the further restrictions described below this list:

- 1. Zero or more ASCII whitespace.
- A <u>valid non-empty URL<sup>p94</sup></u> that does not start or end with a U+002C COMMA character (,), referencing a non-interactive, optionally animated, image resource that is neither paged nor scripted.
- 3. Zero or more ASCII whitespace.
- 4. Zero or one of the following:
  - A width descriptor, consisting of: ASCII whitespace, a valid non-negative integer<sup>p75</sup> giving a number greater than zero representing the width descriptor value, and a U+0077 LATIN SMALL LETTER W character.
  - A pixel density descriptor, consisting of: ASCII whitespace, a valid floating-point number<sup>p75</sup> giving a number greater than zero representing the pixel density descriptor value, and a U+0078 LATIN SMALL LETTER X character.
- 5. Zero or more ASCII whitespace.

There must not be an <u>image candidate string  $p^{359}$ </u> for an element that has the same <u>width descriptor value  $p^{359}$ </u> as another <u>image candidate string  $p^{359}$ </u>'s <u>width descriptor value  $p^{359}$ </u> for the same element.

There must not be an <u>image candidate string  $p^{359}$ </u> for an element that has the same <u>pixel density descriptor value  $p^{359}$ </u> as another <u>image candidate string  $p^{359}$ </u>'s <u>pixel density descriptor value  $p^{359}$ </u> for the same element. For the purpose of this requirement, an <u>image candidate string  $p^{359}$ </u> with no descriptors is equivalent to an <u>image candidate string  $p^{359}$ </u> with a 1x descriptor.

If an image candidate string  $p^{359}$  for an element has the width descriptor  $p^{359}$  specified, all other image candidate strings  $p^{359}$  for that element must also have the width descriptor  $p^{359}$  specified.

The specified width in an <u>image candidate string  $p^{359}$ 's width descriptor  $p^{359}$ </u> must match the <u>natural width</u> in the resource given by the <u>image candidate string  $p^{359}$ 's URL, if it has a <u>natural width</u>.</u>

If an element has a sizes attribute  $p^{359}$  present, all image candidate strings  $p^{359}$  for that element must have the width descriptor  $p^{359}$  specified.

#### 4.8.4.2.2 Sizes attributes §p35

A sizes attribute is an attribute with requirements defined in this section.

If present, the value must be a valid source size list<sup>p359</sup>.

A valid source size list is a string that matches the following grammar: [CSSVALUES]<sup>p1457</sup> [MQ]<sup>p1460</sup>

```
<source-size-list> = <source-size>#? , <source-size-value>
<source-size> = <media-condition> <source-size-value> | auto
<source-size-value> = <length> | auto
```

A <<u>source-size-value><sup>p359</sup></u> that is a <u><length></u> must not be negative, and must not use CSS functions other than the <u>math functions</u>.

The keyword **auto** is a width that is computed in <u>parse a sizes attribute<sup>p372</sup></u>. If present, it must be the first entry and the entire <u><source-size-list></u><sup>p359</sup> value must either be the string "auto" (<u>ASCII case-insensitive</u>) or start with the string "auto," (<u>ASCII case-insensitive</u>).

# Note

If the img<sup>p343</sup> element that initiated the image loading (with the update the image data<sup>p363</sup> or react to environment changes<sup>p373</sup> algorithms) allows auto-sizes<sup>p344</sup> and is being rendered<sup>p1369</sup>, then auto<sup>p359</sup> is the concrete object size width. Otherwise, the auto<sup>p359</sup> value is ignored and the next source size<sup>p361</sup> is used instead, if any.

The <u>auto<sup>p359</sup></u> keyword may be specified in the <u>sizes<sup>p340</sup></u> attribute of <u>source<sup>p339</sup></u> elements and <u>sizes<sup>p344</sup></u> attribute of <u>img<sup>p343</sup></u> elements, if the following conditions are met. Otherwise, <u>auto<sup>p359</sup></u> must not be specified.

- The element is a <u>source<sup>p339</sup></u> element with a following sibling <u>img<sup>p343</sup></u> element.
- The element is an  $\underline{img}^{p343}$  element.
- The img<sup>p343</sup> element referenced in either condition above allows auto-sizes<sup>p344</sup>.

### Note

In addition, it is strongly encouraged to specify dimensions using the width<sup>p474</sup> and height<sup>p474</sup> attributes or with CSS. Without specified dimensions, the image will likely render with 300x150 dimensions because sizes="auto" implies contain-intrinsic-size: 300px 150px in the Rendering section<sup>p1389</sup>.

The  $\leq$ source-size-value $\geq^{p359}$  gives the intended layout width of the image. The author can specify different widths for different environments with  $\leq$ media-condition $\geq$ s.

# Note

Percentages are not allowed in a  $\leq$  source-size-value> $p^{2359}$ , to avoid confusion about what it would be relative to. The  $\underline{vw'}$  unit can be used for sizes relative to the <u>viewport</u> width.

# 4.8.4.3 Processing model §p36

An  $img^{p343}$  element has a **current request** and a **pending request**. The <u>current request^{p360}</u> is initially set to a new <u>image request^{p360}</u>. The <u>pending request^{p360}</u> is initially set to null.

An image request has a state, current URL, and image data.

An <u>image request  $p^{360}$ </u>'s <u>state  $p^{360}$ </u> is one of the following:

#### Unavailable

The user agent hasn't obtained any image data, or has obtained some or all of the image data but hasn't yet decoded enough of the image to get the image dimensions.

#### Partially available

The user agent has obtained some of the image data and at least the image dimensions are available.

#### Completely available

The user agent has obtained all of the image data and at least the image dimensions are available.

#### Broken

The user agent has obtained all of the image data that it can, but it cannot even decode the image enough to get the image dimensions (e.g. the image is corrupted, or the format is not supported, or no data could be obtained).

An image request  $p^{360}$ 's current URL  $p^{360}$  is initially the empty string.

An image request  $p^{360}$ 's image data  $p^{360}$  is the decoded image data.

When an image request  $p^{360}$ 's state  $p^{360}$  is either partially available  $p^{360}$  or completely available  $p^{360}$ , the image request  $p^{360}$  is said to be **available**.

When an  $img^{p343}$  element's current request<sup>p360</sup>'s state<sup>p360</sup> is completely available<sup>p360</sup> and the user agent can decode the media data without errors, then the  $img^{p343}$  element is said to be **fully decodable**.

An image request  $p^{360}$ 's state  $p^{360}$  is initially unavailable  $p^{360}$ .

When an  $img^{p343}$  element's current request<sup>p360</sup> is available<sup>p360</sup>, the  $img^{p343}$  element provides a paint source whose width is the image's density-corrected natural width<sup>p361</sup> (if any), whose height is the image's density-corrected natural height<sup>p361</sup> (if any), and whose appearance is the natural appearance of the image.

An  $img^{p343}$  element is said to **use srcset or picture** if it has a <u>srcset p344</u> attribute specified or if it has a parent that is a <u>picture p339</u> element.

Each img<sup>p343</sup> element has a **last selected source**, which must initially be null.

Each image request page has a current pixel density, which must initially be 1.

Each image request<sup>p360</sup> has **preferred density-corrected dimensions**, which is either a struct consisting of a width and a height or is null. It must initially be null.

To determine the **density-corrected natural width and height** of an <u>img<sup>D343</sup></u> element *img*:

1. Let *dim* be *img*'s <u>current request<sup>p360</sup>'s preferred density-corrected dimensions<sup>p361</sup></u>.

# Note

The preferred density-corrected dimensions<sup>p361</sup> are set in the prepare an image for presentation<sup>p367</sup> algorithm based on meta information in the image.

- 2. If dim is null, set dim to img's natural dimensions.
- 3. Set *dim*'s width to *dim*'s width divided by *img*'s <u>current request<sup>p360</sup></u>'s <u>current pixel density<sup>p361</sup></u>.
- 4. Set *dim*'s height to *dim*'s height divided by *img*'s <u>current request<sup>p360</sup></u>'s <u>current pixel density<sup>p361</sup></u>.
- 5. Return dim.

#### Example

For example, if the <u>current pixel density</u><sup>p361</sup> is 3.125, that means that there are 300 device pixels per <u>CSS inch</u>, and thus if the image data is  $300\times600$ , it has <u>density-corrected natural width and height</u><sup>p361</sup> of 96 <u>CSS pixels</u> by 192 <u>CSS pixels</u>.

All  $img^{p343}$  and  $link^{p174}$  elements are associated with a source set p361.

A **source set** is an ordered set of zero or more <u>image sources<sup>p361</sup></u> and a <u>source size<sup>p361</sup></u>.

An **image source** is a URL, and optionally either a pixel density descriptor<sup>p359</sup>, or a width descriptor<sup>p359</sup>.

A **source size** is a <u>source-size-value</u><sup>p359</sup>. When a <u>source size<sup>p361</sup></u> has a unit relative to the <u>viewport</u>, it must be interpreted relative to the <u>img<sup>p343</sup></u> element's <u>node document's viewport</u>. Other units must be interpreted the same as in Media Queries. [MQ]<sup>p1460</sup>

A **parse error** for algorithms in this section indicates a non-fatal mismatch between input and requirements. User agents are encouraged to expose <u>parse error</u><sup>p361</sup>s somehow.

Whether the image is fetched successfully or not (e.g. whether the response status was an <u>ok status</u>) must be ignored when determining the image's type and whether it is a valid image.

## Note

This allows servers to return images with error responses, and have them displayed.

The user agent should apply the <u>image sniffing rules</u> to determine the type of the image, with the image's <u>associated Content-Type</u> headers<sup>p97</sup> giving the *official type*. If these rules are not applied, then the type of the image must be the type given by the image's <u>associated Content-Type headers<sup>p97</sup></u>.

User agents must not support non-image resources with the  $img^{p343}$  element (e.g. XML files whose <u>document element</u> is an HTML element). User agents must not run executable code (e.g. scripts) embedded in the image resource. User agents must only display the

first page of a multipage resource (e.g. a PDF file). User agents must not allow the resource to act in an interactive fashion, but should honour any animation in the resource.

This specification does not specify which image types are to be supported.

# 4.8.4.3.1 When to obtain images Sp36

By default, images are obtained immediately. User agents may provide users with the option to instead obtain them on-demand. (The on-demand option might be used by bandwidth-constrained users, for example.)

When obtaining images immediately, the user agent must synchronously update the image data  $p^{363}$  of the img  $p^{343}$  element, with the *restart animation* flag set if so stated, whenever that element is created or has experienced <u>relevant mutations</u>  $p^{362}$ .

When obtaining images on demand, the user agent must <u>update the image data  $p^{363}$ </u> of an <u>img  $p^{343}$ </u> element whenever it needs the image data (i.e., on demand), but only if the <u>img  $p^{343}$ </u> element's <u>current request  $p^{360}$ 's state  $p^{360}$  is <u>unavailable  $p^{360}$ </u>. When an <u>img  $p^{343}$ </u> element has experienced <u>relevant mutations  $p^{362}$ </u>, if the user agent only obtains images on demand, the <u>img  $p^{343}$ </u> element's <u>current request  $p^{360}$ 's state  $p^{360}$  must return to <u>unavailable  $p^{360}$ </u>.</u></u>

# 4.8.4.3.2 Reacting to DOM mutations §<sup>p36</sup>

The **relevant mutations** for an img<sup>p343</sup> element are as follows:

- The element's <u>src<sup>p344</sup></u>, <u>srcset<sup>p344</sup></u>, <u>width<sup>p474</sup></u>, or <u>sizes<sup>p344</sup></u> attributes are set, changed, or removed.
- The element's <u>src<sup>p344</sup></u> attribute is set to the same value as the previous value. This must set the *restart animation* flag for the update the image data<sup>p363</sup> algorithm.
- The element's crossorigin<sup>p344</sup> attribute's state is changed.
- The element's <u>referrerpolicy<sup>p344</sup></u> attribute's state is changed.
- The img<sup>p343</sup> or source<sup>p339</sup> HTML element insertion steps<sup>p45</sup> or HTML element removing steps<sup>p45</sup> count the mutation as a relevant mutation<sup>p362</sup>.
- The element's parent is a picture<sup>p339</sup> element and a source<sup>p339</sup> element that is a previous sibling has its srcset<sup>p340</sup>, sizes<sup>p340</sup>, media<sup>p340</sup>, type<sup>p340</sup>, width<sup>p474</sup> or height<sup>p474</sup> attributes set, changed, or removed.
- The element's adopting steps are run.
- If the element <u>allows auto-sizes<sup>p344</sup></u>: the element starts or stops <u>being rendered<sup>p1369</sup></u>, or its <u>concrete object size</u> width changes. This must set the *maybe omit events* flag for the <u>update the image data<sup>p363</sup></u> algorithm.

# 4.8.4.3.3 The list of available images §<sup>p36</sup>

Each <u>Document<sup>p128</sup></u> object must have a **list of available images**. Each image in this list is identified by a tuple consisting of an absolute URL, a CORS settings attribute<sup>p98</sup> mode, and, if the mode is not <u>No CORS<sup>p98</sup></u>, an <u>origin<sup>p890</sup></u>. Each image furthermore has an **ignore higher-layer caching** flag. User agents may copy entries from one <u>Document<sup>p128</sup></u> object's list of available images<sup>p362</sup> to another at any time (e.g. when the <u>Document<sup>p128</sup></u> is created, user agents can add to it all the images that are loaded in other <u>Document<sup>p128</sup></u>s), but must not change the keys of entries copied in this way when doing so, and must unset the <u>ignore higher-layer</u> caching<sup>p362</sup> flag for the copied entry. User agents may also remove images from such lists at any time (e.g. to save memory). User agents must remove entries in the list of available images<sup>p362</sup> as appropriate given higher-layer caching semantics for the resource (e.g. the HTTP `Cache-Control` response header) when the ignore higher-layer caching<sup>p362</sup> flag is unset.

# Note

The <u>list of available images<sup>p362</sup></u> is intended to enable synchronous switching when changing the <u>src<sup>p344</sup></u> attribute to a URL that has previously been loaded, and to avoid re-downloading images in the same document even when they don't allow caching per HTTP. It is not used to avoid re-downloading the same image while the previous image is still loading.

The user agent can also store the image data separately from the list of available images<sup>p362</sup>.

# Example

For example, if a resource has the HTTP response header `Cache-Control: must-revalidate`, and its <u>ignore higher-layer</u> caching<sup>p362</sup> flag is unset, the user agent would remove it from the <u>list of available images<sup>p362</sup></u> but could keep the image data separately, and use that if the server responds with a 304 Not Modified status.</u></sup>

# 4.8.4.3.4 Decoding images §<sup>p36</sup>

Image data is usually encoded in order to reduce file size. This means that in order for the user agent to present the image to the screen, the data needs to be decoded. **Decoding** is the process which converts an image's media data into a bitmap form, suitable for presentation to the screen. Note that this process can be slow relative to other processes involved in presenting content. Thus, the user agent can choose when to perform decoding, in order to create the best user experience.

Image decoding is said to be synchronous if it prevents presentation of other content until it is finished. Typically, this has an effect of atomically presenting the image and any other content at the same time. However, this presentation is delayed by the amount of time it takes to perform the decode.

Image decoding is said to be asynchronous if it does not prevent presentation of other content. This has an effect of presenting nonimage content faster. However, the image content is missing on screen until the decode finishes. Once the decode is finished, the screen is updated with the image.

In both synchronous and asynchronous decoding modes, the final content is presented to screen after the same amount of time has elapsed. The main difference is whether the user agent presents non-image content ahead of presenting the final content.

In order to aid the user agent in deciding whether to perform synchronous or asynchronous decode, the <u>decoding  $p^{345}$ </u> attribute can be set on <u>img  $p^{343}$ </u> elements. The possible values of the <u>decoding  $p^{345}$ </u> attribute are the following **image decoding hint** keywords:

Keyword	State	Description
sync	Sync	Indicates a preference to decode <sup>p363</sup> this image synchronously for atomic presentation with other content.
async	Async	Indicates a preference to decode <sup>p363</sup> this image asynchronously to avoid delaying presentation of other content.
auto	Auto	Indicates no preference in decoding mode (the default).

When decoding  $p^{p363}$  an image, the user agent should respect the preference indicated by the decoding  $p^{p345}$  attribute's state. If the state indicated is <u>auto  $p^{p363}$ </u>, then the user agent is free to choose any decoding behavior.

# Note

It is also possible to control the decoding behavior using the <u>decode()</u><sup>p348</sup> method. Since the <u>decode()</u><sup>p348</sup> method performs <u>decoding</u><sup>p363</sup> independently from the process responsible for presenting content to screen, it is unaffected by the <u>decoding</u><sup>p345</sup> attribute.

# 4.8.4.3.5 Updating the image data §p36

# Note

This algorithm cannot be called from steps running in parallel<sup>p43</sup>. If a user agent needs to call this algorithm from steps running in parallel<sup>p43</sup>, it needs to queue<sup>p1106</sup> a task to do so.

When the user agent is to **update the image data** of an  $img^{p343}$  element, optionally with the *restart animations* flag set, optionally with the *maybe omit events* flag set, it must run the following steps:

- 1. If the element's <u>node document</u> is not <u>fully active <sup>p992</sup></u>, then:
  - 1. Continue running this algorithm in parallel<sup>p43</sup>.
  - 2. Wait until the element's node document is fully active<sup>p992</sup>.

- If another instance of this algorithm for this <u>img<sup>p343</sup></u> element was started after this instance (even if it aborted and is no longer running), then return.
- 4. <u>Queue a microtask<sup>p1107</sup></u> to continue this algorithm.
- If the user agent cannot support images, or its support for images has been disabled, then <u>abort the image request<sup>p367</sup></u> for the <u>current request<sup>p360</sup></u> and the <u>pending request<sup>p360</sup></u>, set <u>current request<sup>p360</sup></u>'s <u>state<sup>p360</sup></u> to <u>unavailable<sup>p360</sup></u>, set <u>pending</u> request<sup>p360</sup> to null, and return.
- 3. Let previous URL be the current request  $p^{360}$ 's current URL  $p^{360}$ .
- 4. Let *selected source* be null and *selected pixel density* be undefined.
- 5. If the element does not <u>use srcset or picture<sup>p361</sup></u> and it has a <u>src<sup>p344</sup></u> attribute specified whose value is not the empty string, then set *selected source* to the value of the element's <u>src<sup>p344</sup></u> attribute and set *selected pixel density* to 1.0.
- 6. Set the element's last selected source<sup>p361</sup> to selected source.
- 7. If selected source is not null, then:
  - 1. Let *urlString* be the result of <u>encoding-parsing-and-serializing a URL<sup>p96</sup></u> given *selected source*, relative to the element's <u>node document</u>.
  - 2. If *urlString* is failure, then abort this inner set of steps.
  - Let key be a tuple consisting of urlString, the img<sup>p343</sup> element's crossorigin<sup>p344</sup> attribute's mode, and, if that mode is not No CORS<sup>p98</sup>, the node document's origin.
  - 4. If the list of available images  $p^{362}$  contains an entry for key, then:
    - 1. Set the ignore higher-layer caching  $p^{362}$  flag for that entry.
    - 2. Abort the image request <sup>p367</sup> for the current request <sup>p360</sup> and the pending request <sup>p360</sup>.
    - 3. Set <u>pending request<sup>p360</sup></u> to null.
    - Let <u>current request<sup>p360</sup></u> be a new <u>image request<sup>p360</sup></u> whose <u>image data<sup>p360</sup></u> is that of the entry and whose <u>state<sup>p360</sup></u> is <u>completely available<sup>p360</sup></u>.
    - 5. <u>Prepare current request for presentation<sup>p367</sup></u> given *img*.
    - 6. Set <u>current request<sup>p360</sup></u>'s <u>current pixel density<sup>p361</sup></u> to selected pixel density.
    - 7. <u>Queue an element task<sup>p1107</sup></u> on the <u>DOM manipulation task source<sup>p1115</sup></u> given the <u>img<sup>p343</sup></u> element and following steps:
      - 1. If restart animation is set, then restart the animation<sup>p1389</sup>.
      - 2. Set <u>current request<sup>p360</sup></u>'s <u>current URL<sup>p360</sup></u> to *urlString*.
      - If maybe omit events is not set or previousURL is not equal to urlString, then fire an event named load <sup>p1451</sup> at the img<sup>p343</sup> element.
    - 8. Abort the <u>update the image data <sup>p363</sup></u> algorithm.
- 8. <u>Queue a microtask<sup>p1107</sup></u> to perform the rest of this algorithm, allowing the <u>task<sup>p1105</sup></u> that invoked this algorithm to continue.
- If another instance of this algorithm for this <u>img<sup>p343</sup></u> element was started after this instance (even if it aborted and is no longer running), then return.

## Note

Only the last instance takes effect, to avoid multiple requests when, for example, the src<sup>p344</sup>, srcset<sup>p344</sup>, and crossorigin<sup>p344</sup> attributes are all set in succession.

- Let selected source and selected pixel density be the URL and pixel density that results from selecting an image source<sup>p368</sup>, respectively.
- 11. If selected source is null, then:
  - 1. Set the <u>current request  $p^{360}$ </u>'s <u>state  $p^{360}$ </u> to <u>broken  $p^{360}$ </u>, <u>abort the image request  $p^{367}$ </u> for the <u>current request  $p^{360}$ </u> and the

pending request<sup>p360</sup>, and set pending request<sup>p360</sup> to null.

- Queue an element task<sup>p1107</sup> on the DOM manipulation task source<sup>p1115</sup> given the img<sup>p343</sup> element and the following steps:
  - 1. Change the <u>current request<sup>p360</sup></u>'s <u>current URL<sup>p360</sup></u> to the empty string.
  - 2. If all of the following are true:
    - the element has a <u>src<sup>p344</sup></u> attribute or it <u>uses srcset or picture<sup>p361</sup></u>; and
    - *maybe omit events* is not set or *previousURL* is not the empty string

then fire an event named error  $p^{1451}$  at the img  $p^{343}$  element.

- 3. Return.
- 12. Let *urlString* be the result of <u>encoding-parsing-and-serializing a URL<sup>p96</sup></u> given *selected source*, relative to the element's <u>node</u> <u>document</u>.
- 13. If *urlString* is failure, then:
  - 1. Abort the image request<sup>p367</sup> for the <u>current request<sup>p360</sup></u> and the <u>pending request<sup>p360</sup></u>.
  - 2. Set the current request  $p^{360}$ 's state  $p^{360}$  to broken  $p^{360}$ .
  - 3. Set <u>pending request<sup>p360</sup></u> to null.
  - Queue an element task<sup>p1107</sup> on the DOM manipulation task source<sup>p1115</sup> given the img<sup>p343</sup> element and the following steps:
    - 1. Change the <u>current request p360</u>'s <u>current URL p360</u> to selected source.
    - If maybe omit events is not set or previousURL is not equal to selected source, then fire an event named error<sup>p1451</sup> at the img<sup>p343</sup> element.
  - 5. Return.
- 14. If the pending request<sup>p360</sup> is not null and *urlString* is the same as the pending request<sup>p360</sup>'s current URL<sup>p360</sup>, then return.
- 15. If urlString is the same as the current request<sup>p360</sup>'s current URL<sup>p360</sup> and current request<sup>p360</sup>'s state<sup>p360</sup>'s state<sup>p360</sup>'s state<sup>p360</sup>, then abort the image request<sup>p367</sup> for the pending request<sup>p360</sup>, queue an element task<sup>p1107</sup> on the DOM manipulation task source<sup>p1115</sup> given the img<sup>p343</sup> element to restart the animation<sup>p1389</sup> if restart animation is set, and return.
- 16. Abort the image request  $p^{367}$  for the pending request  $p^{360}$ .
- 17. Set *image request* to a new <u>image request</u>  $p^{360}$  whose <u>current URL</u>  $p^{360}$  is *urlString*.
- If <u>current request<sup>p360</sup></u>'s <u>state<sup>p360</sup></u> is <u>unavailable<sup>p360</sup></u> or <u>broken<sup>p360</sup></u>, then set the <u>current request<sup>p360</sup></u> to *image request*. Otherwise, set the <u>pending request<sup>p360</sup></u> to *image request*.
- Let request be the result of <u>creating a potential-CORS request<sup>p97</sup></u> given *urlString*, "image", and the current state of the element's <u>crossorigin<sup>p344</sup></u> content attribute.
- 20. Set request's client to the element's node document's relevant settings object<sup>p1071</sup>.
- 21. If the element uses srcset or picture<sup>p361</sup>, set request's initiator to "imageset".
- 22. Set *request*'s <u>referrer policy</u> to the current state of the element's <u>referrerpolicy</u><sup>p344</sup> attribute.
- 23. Set *request*'s priority to the current state of the element's <u>fetchpriority</u><sup>p345</sup> attribute.
- Let delay load event be true if the img<sup>p343</sup>'s lazy loading attribute<sup>p100</sup> is in the Eager<sup>p100</sup> state, or if scripting is disabled<sup>p1071</sup> for the img<sup>p343</sup>, and false otherwise.
- 25. If the <u>will lazy load element steps  $p^{100}$  given the  $img^{p343}$  return true, then:</u>
  - Set the img<sup>p343</sup>'s lazy load resumption steps<sup>p100</sup> to the rest of this algorithm starting with the step labeled *fetch the image*.
  - 2. <u>Start intersection-observing a lazy loading element<sup>p100</sup></u> for the <u>img<sup>p343</sup></u> element.

- 3. Return.
- 26. *Fetch the image*: <u>Fetch request</u>. Return from this algorithm, and run the remaining steps as part of the fetch's <u>processResponse</u> for the <u>response</u> response.

The resource obtained in this fashion, if any, is *image request*'s <u>image data<sup>p360</sup></u>. It can be either <u>CORS-same-origin<sup>p97</sup></u> or <u>CORS-cross-origin<sup>p97</sup></u>; this affects the image's interaction with other APIs (e.g., when used on a <u>canvas<sup>p671</sup></u>).

When *delay load event* is true, fetching the image must <u>delay the load event<sup>p1340</sup></u> of the element's <u>node document</u> until the  $task^{p105}$  that is <u>queued<sup>p1106</sup></u> by the <u>networking task source<sup>p1115</sup></u> once the resource has been fetched (<u>defined below<sup>p367</sup></u>) has been run.

# <sup>▲</sup>Warning!

This, unfortunately, can be used to perform a rudimentary port scan of the user's local network (especially in conjunction with scripting, though scripting isn't actually necessary to carry out such an attack). User agents may implement cross-origin<sup>p890</sup> access control policies that are stricter than those described above to mitigate this attack, but unfortunately such policies are typically not compatible with existing web content.

- 27. As soon as possible, jump to the first applicable entry from the following list:
  - ⇔ If the resource type is <u>multipart/x-mixed-replace</u><sup>p1425</sup>

The next  $task^{p1105}$  that is <u>queued</u><sup>p1106</sup> by the <u>networking task source</u><sup>p1115</sup> while the image is being fetched must run the following steps:

- If *image request* is the <u>pending request<sup>p360</sup></u> and at least one body part has been completely decoded, <u>abort</u> the image request<sup>p367</sup> for the <u>current request<sup>p360</sup></u>, <u>upgrade the pending request to the current request<sup>p367</sup></u>.
- Otherwise, if *image request* is the pending request<sup>p360</sup> and the user agent is able to determine that *image request*'s image is corrupted in some fatal way such that the image dimensions cannot be obtained, <u>abort the image request<sup>p367</sup></u> for the <u>current request<sup>p360</sup></u>, <u>upgrade the pending request to the current request<sup>p367</sup></u>, and set the <u>current request<sup>p360</sup></u>'s <u>state<sup>p360</sup></u> to <u>broken<sup>p360</sup></u>.
- Otherwise, if *image request* is the <u>current request<sup>p360</sup></u>, its <u>state<sup>p360</sup></u> is <u>unavailable<sup>p360</sup></u>, and the user agent is able to determine *image request*'s image's width and height, set the <u>current request<sup>p360</sup></u>'s <u>state<sup>p360</sup></u> to <u>partially available<sup>p360</sup></u>.
- 4. Otherwise, if *image request* is the <u>current request<sup>p360</sup></u>, its <u>state<sup>p360</sup></u> is <u>unavailable<sup>p360</sup></u>, and the user agent is able to determine that *image request*'s image is corrupted in some fatal way such that the image dimensions cannot be obtained, set the <u>current request<sup>p360</sup></u>'s <u>state<sup>p360</sup></u> to <u>broken<sup>p360</sup></u>.

Each  $task^{p1105}$  that is <u>queued</u><sup>p1106</sup> by the <u>networking task source</u><sup>p1115</sup> while the image is being fetched must update the presentation of the image, but as each new body part comes in, if the user agent is able to determine the image's width and height, it must <u>prepare the img element's current request for presentation</u><sup>p367</sup> given the <u>img</u><sup>p343</sup> element and replace the previous image. Once one body part has been completely decoded, perform the following steps:

- 1. Set the img<sup>p343</sup> element's current request<sup>p360</sup>'s state<sup>p360</sup> to completely available<sup>p360</sup>.
- If maybe omit events is not set or previousURL is not equal to urlString, then <u>queue an element task p1107</u> on the <u>DOM manipulation task source p1115</u> given the <u>img p343</u> element to fire an event named <u>load p1451</u> at the <u>img p343</u> element.

# $\Rightarrow$ If the resource type and data corresponds to a supported image format, as described below<sup>p361</sup>

The next  $task^{p1105}$  that is <u>queued</u><sup>p1106</sup> by the <u>networking task source</u><sup>p1115</sup> while the image is being fetched must run the following steps:

- If the user agent is able to determine *image request*'s image's width and height, and *image request* is pending request<sup>p360</sup>, set *image request*'s <u>state<sup>p360</sup></u> to <u>partially available<sup>p360</sup></u>.
- Otherwise, if the user agent is able to determine *image request*'s image's width and height, and *image request* is <u>current request<sup>p360</sup></u>, <u>prepare *image request* for presentation<sup>p367</sup> given the <u>img<sup>p343</sup></u> element and set *image request*'s <u>state<sup>p360</sup></u> to <u>partially available<sup>p360</sup></u>.
  </u>
- 3. Otherwise, if the user agent is able to determine that *image request*'s image is corrupted in some fatal way such that the image dimensions cannot be obtained, and *image request* is <u>pending request</u><sup>p360</sup>:

- 1. Abort the image request  $p^{367}$  for the current request  $p^{360}$  and the pending request  $p^{360}$ .
- 2. <u>Upgrade the pending request to the current request p367</u>.
- 3. Set current request  $p^{360}$ 's state  $p^{360}$  to broken  $p^{360}$ .
- 4. Fire an event named error  $p^{1451}$  at the  $img^{p^{343}}$  element.
- 4. Otherwise, if the user agent is able to determine that *image request*'s image is corrupted in some fatal way such that the image dimensions cannot be obtained, and *image request* is <u>current request</u><sup>p360</sup>:
  - 1. <u>Abort the image request p367</u> for image request.
  - If maybe omit events is not set or previousURL is not equal to urlString, then fire an event named error<sup>p1451</sup> at the img<sup>p343</sup> element.

That  $task^{p1105}$ , and each subsequent  $task^{p1105}$ , that is  $queued^{p1106}$  by the <u>networking task source p1115</u> while the image is being fetched, if *image request* is the <u>current request p360</u>, must update the presentation of the image appropriately (e.g., if the image is a progressive JPEG, each packet can improve the resolution of the image).

Furthermore, the last  $task^{p1105}$  that is <u>queued</u><sup>p1106</sup> by the <u>networking task source</u><sup>p1115</sup> once the resource has been fetched must additionally run these steps:

- If *image request* is the pending request<sup>p360</sup>, abort the image request<sup>p367</sup> for the current request<sup>p360</sup>, upgrade the pending request to the current request<sup>p367</sup> and prepare *image request* for presentation<sup>p367</sup> given the img<sup>p343</sup> element.
- 2. Set *image request* to the <u>completely available  $p^{360}$  state</u>.
- Add the image to the list of available images<sup>p362</sup> using the key key, with the ignore higher-layer caching<sup>p362</sup> flag set.
- If maybe omit events is not set or previousURL is not equal to urlString, then fire an event named load<sup>p1451</sup> at the img<sup>p343</sup> element.
- → Otherwise

The image data is not in a supported file format; the user agent must set *image request*'s state<sup>p360</sup> to broken<sup>p360</sup>, abort the image request<sup>p367</sup> for the current request<sup>p360</sup> and the pending request<sup>p360</sup>, upgrade the pending request to the current request<sup>p367</sup> if *image request* is the pending request<sup>p360</sup>, and then, if *maybe omit events* is not set or *previousURL* is not equal to *urlString*, queue an element task<sup>p1107</sup> on the DOM manipulation task source<sup>p1115</sup> given the img<sup>p343</sup> element to fire an event named error<sup>p1451</sup> at the img<sup>p343</sup> element.

While a user agent is running the above algorithm for an element *x*, there must be a strong reference from the element's <u>node</u> <u>document</u> to the element *x*, even if that element is not <u>connected</u>.

To **abort the image request** for an <u>image request</u><sup>p360</sup> or null *image request* means to run the following steps:

- 1. If *image request* is null, then return.
- 2. Forget *image request*'s <u>image data<sup>p360</sup></u>, if any.
- 3. Abort any instance of the fetching algorithm for image request, discarding any pending tasks generated by that algorithm.

To **upgrade the pending request to the current request** for an <u>img<sup>p343</sup></u> element means to run the following steps:

- 1. Let the  $\underline{img}_{p^{343}}^{p^{343}}$  element's <u>current request\_p^{p^{360}}</u> be the <u>pending request\_p^{p^{360}}</u>.
- 2. Let the img<sup>p343</sup> element's pending request<sup>p360</sup> be null.

# 4.8.4.3.6 Preparing an image for presentation Sp36

To prepare an image for presentation for an image request page request page element img:

- 1. Let *exifTagMap* be the EXIF tags obtained from req's image data<sup>p360</sup>, as defined by the relevant codec. [EXIF]<sup>p1458</sup>
- 2. Let *physicalWidth* and *physicalHeight* be the width and height obtained from *req*'s <u>image data<sup>p360</sup></u>, as defined by the relevant

codec.

- 3. Let *dimX* be the value of *exifTagMap*'s tag 0xA002 (PixelXDimension).
- 4. Let dimY be the value of exifTagMap's tag 0xA003 (PixelYDimension).
- 5. Let *resX* be the value of *exifTagMap*'s tag 0x011A (XResolution).
- 6. Let resY be the value of exifTagMap's tag 0x011B (YResolution).
- 7. Let *resUnit* be the value of *exifTagMap*'s tag 0x0128 (ResolutionUnit).
- 8. If either *dimX* or *dimY* is not a positive integer, then return.
- 9. If either *resX* or *resY* is not a positive floating-point number, then return.
- 10. If *resUnit* is not equal to 2 (Inch), then return.
- 11. Let widthFromDensity be the value of physicalWidth, multiplied by 72 and divided by resX.
- 12. Let heightFromDensity be the value of physicalHeight, multiplied by 72 and divided by resY.
- 13. If widthFromDensity is not equal to dimX or heightFromDensity is not equal to dimY, then return.
- 14. If *req*'s <u>image data<sup>p360</sup></u> is <u>CORS-cross-origin<sup>p97</sup></u>, then set *img*'s <u>natural dimensions</u> to *dimX* and *dimY*, scale *img*'s pixel data accordingly, and return.
- 15. Set req's preferred density-corrected dimensions  $p^{361}$  to a struct with its width set to dimX and its height set to dimY.
- 16. Update req's  $img^{p343}$  element's presentation appropriately.

# Note

Resolution in EXIF is equivalent to CSS points per inch, therefore 72 is the base for computing size from resolution.

It is not yet specified what would be the case if EXIF arrives after the image is already presented. See issue #4929.

# 4.8.4.3.7 Selecting an image source §<sup>p36</sup>

To **select an image source** given an **img**<sup>p343</sup> element *el*:

- 1. Update the source set  $p^{369}$  for *el*.
- 2. If el's source set<sup>p361</sup> is empty, return null as the URL and undefined as the pixel density.
- 3. Return the result of selecting an image<sup>p368</sup> from *el*'s source set<sup>p361</sup>.

# To **select an image source from a source set** given a <u>source set<sup>p361</sup></u> *sourceSet*:

- If an entry b in sourceSet has the same associated <u>pixel density descriptor<sup>p359</sup></u> as an earlier entry a in sourceSet, then remove entry b. Repeat this step until none of the entries in sourceSet have the same associated <u>pixel density descriptor<sup>p359</sup></u> as an earlier entry.
- 2. In an implementation-defined manner, choose one image source<sup>p361</sup> from sourceSet. Let this be selectedSource.
- 3. Return *selectedSource* and its associated pixel density.

# 4.8.4.3.8 Creating a source set from attributes §P36

When asked to create a source set given a string default source, a string srcset, a string sizes, and an element or null img:

- 1. Let *source set* be an empty <u>source set</u><sup>p361</sup>.
- 2. If *srcset* is not an empty string, then set *source set* to the result of  $parsing^{p370}$  *srcset*.

- 3. Let source size  $p^{361}$  be the result of parsing  $p^{372}$  sizes with img.
- If default source is not the empty string and source set does not contain an <u>image source<sup>p361</sup></u> with a <u>pixel density</u> <u>descriptor<sup>p359</sup></u> value of 1, and no <u>image source<sup>p361</sup></u> with a <u>width descriptor<sup>p359</sup></u>, append default source to source set.
- 5. Normalize the source densities<sup>p373</sup> of source set.
- 6. Return source set.

# 4.8.4.3.9 Updating the source set §p36

When asked to **update the source set** for a given  $img^{p343}$  or  $link^{p174}$  element *el*, user agents must do the following:

- 1. Set *el*'s source set<sup>p361</sup> to an empty source set<sup>p361</sup>.
- 2. Let elements be « el ».
- If *el* is an img<sup>p343</sup> element whose parent node is a picture<sup>p339</sup> element, then <u>replace</u> the contents of *elements* with *el*'s parent node's child elements, retaining relative order.
- 4. Let *img* be *el* if *el* is an  $\underline{img}^{p343}$  element, otherwise null.
- 5. For each child in elements:
  - 1. If child is el:
    - 1. Let *default source* be the empty string.
    - 2. Let *srcset* be the empty string.
    - 3. Let *sizes* be the empty string.
    - 4. If *el* is an img<sup>p343</sup> element that has a srcset<sup>p344</sup> attribute, then set srcset to that attribute's value.
    - Otherwise, if *el* is a <u>link<sup>p174</sup></u> element that has an <u>imagesrcset<sup>p177</sup></u> attribute, then set *srcset* to that attribute's value.
    - 6. If *el* is an  $img^{p343}$  element that has a  $sizes^{p344}$  attribute, then set *sizes* to that attribute's value.
    - Otherwise, if *el* is a <u>link<sup>p174</sup></u> element that has an <u>imagesizes<sup>p177</sup></u> attribute, then set *sizes* to that attribute's value.
    - 8. If *el* is an  $img^{p343}$  element that has a src<sup>p344</sup> attribute, then set *default source* to that attribute's value.
    - Otherwise, if *el* is a <u>link<sup>p174</sup></u> element that has an <u>href<sup>p175</sup></u> attribute, then set *default source* to that attribute's value.
    - Let el's source set<sup>p361</sup> be the result of <u>creating a source set<sup>p368</sup></u> given default source, srcset, and sizes, and img.
    - 11. Return.

#### Note

If el is a  $link^{p174}$  element, then elements contains only el, so this step will be reached immediately and the rest of the algorithm will not run.

- 2. If *child* is not a <u>source<sup>p339</sup></u> element, then <u>continue</u>.
- 3. If *child* does not have a  $\frac{\text{srcset}^{p340}}{\text{srcset}}$  attribute, <u>continue</u> to the next child.
- 4. <u>Parse child's srcset attribute<sup>p370</sup></u> and let the returned <u>source set<sup>p361</sup></u> be *source set*.
- 5. If *source set* has zero <u>image sources <sup>p361</sup></u>, <u>continue</u> to the next child.
- 6. If child has a media<sup>p340</sup> attribute, and its value does not match the environment<sup>p94</sup>, continue to the next child.
- 7. Parse child's sizes attribute<sup>p372</sup> with img, and let source set's source size<sup>p361</sup> be the returned value.

- 8. If child has a type<sup>p340</sup> attribute, and its value is an unknown or unsupported MIME type, continue to the next child.
- If child has width<sup>p474</sup> or height<sup>p474</sup> attributes, set el's dimension attribute source<sup>p344</sup> to child. Otherwise, set el's dimension attribute source<sup>p344</sup> to el.
- 10. Normalize the source densities<sup>p373</sup> of source set.
- 11. Let *el*'s <u>source set<sup>p361</sup></u> be *source set*.
- 12. Return.

# Note

Each  $img^{p343}$  element independently considers its previous sibling  $source^{p339}$  elements plus the  $img^{p343}$  element itself for selecting an image source<sup>p361</sup>, ignoring any other (invalid) elements, including other  $img^{p343}$  elements in the same picture<sup>p339</sup> element, or source<sup>p339</sup> elements that are following siblings of the relevant  $img^{p343}$  element.

# 4.8.4.3.10 Parsing a srcset attribute §<sup>p37</sup>

When asked to **parse a srcset attribute** from an element, parse the value of the element's <u>srcset attribute<sup>p359</sup></u> as follows:

- 1. Let *input* be the value passed to this algorithm.
- 2. Let *position* be a pointer into *input*, initially pointing at the start of the string.
- 3. Let *candidates* be an initially empty <u>source set<sup>p361</sup></u>.
- Splitting loop: <u>Collect a sequence of code points</u> that are <u>ASCII whitespace</u> or U+002C COMMA characters from *input* given *position*. If any U+002C COMMA characters were collected, that is a <u>parse error <sup>p361</sup></u>.
- 5. If *position* is past the end of *input*, return *candidates*.
- 6. Collect a sequence of code points that are not ASCII whitespace from input given position, and let that be url.
- 7. Let *descriptors* be a new empty list.
- 8. If url ends with U+002C (,), then:
  - Remove all trailing U+002C COMMA characters from *url*. If this removed more than one character, that is a <u>parse</u> error<sup>p361</sup>.

#### Otherwise:

- 1. Descriptor tokenizer: Skip ASCII whitespace within input given position.
- 2. Let current descriptor be the empty string.
- 3. Let state be in descriptor.
- 4. Let *c* be the character at *position*. Do the following depending on the value of *state*. For the purpose of this step, "EOF" is a special character representing that *position* is past the end of *input*.

## → In descriptor

Do the following, depending on the value of *c*:

#### → ASCII whitespace

If *current descriptor* is not empty, append *current descriptor* to *descriptors* and let *current descriptor* be the empty string. Set *state* to *after descriptor*.

#### → U+002C COMMA (,)

Advance *position* to the next character in *input*. If *current descriptor* is not empty, append *current descriptor* to *descriptors*. Jump to the step labeled *descriptor parser*.

#### ↔ U+0028 LEFT PARENTHESIS (()

Append *c* to *current descriptor*. Set *state* to *in parens*.

## ⇔ EOF

If *current descriptor* is not empty, append *current descriptor* to *descriptors*. Jump to the step labeled *descriptor parser*.

#### → Anything else

Append *c* to *current descriptor*.

#### → In parens

Do the following, depending on the value of *c*:

# ↔ U+0029 RIGHT PARENTHESIS ())

Append c to current descriptor. Set state to in descriptor.

# General Sector Sect

Append current descriptor to descriptors. Jump to the step labeled descriptor parser.

#### → Anything else

Append *c* to *current descriptor*.

# → After descriptor

Do the following, depending on the value of *c*:

### → ASCII whitespace

Stay in this state.

# Second secon

Jump to the step labeled *descriptor parser*.

# → Anything else

Set state to in descriptor. Set position to the previous character in input.

Advance *position* to the next character in *input*. Repeat this step.

#### Note

In order to be compatible with future additions, this algorithm supports multiple descriptors and descriptors with parens.

- 9. Descriptor parser: Let error be no.
- 10. Let width be absent.
- 11. Let *density* be *absent*.
- 12. Let future-compat-h be absent.
- 13. For each descriptor in *descriptors*, run the appropriate set of steps from the following list:
  - → If the descriptor consists of a <u>valid non-negative integer</u><sup>p75</sup> followed by a U+0077 LATIN SMALL LETTER W
    character
    - 1. If the user agent does not support the <u>sizes p344</u> attribute, let *error* be yes.

#### Note

A conforming user agent will support the <u>sizes<sup>p344</sup></u> attribute. However, user agents typically implement and ship features in an incremental manner in practice.

- 2. If width and density are not both absent, then let error be yes.
- 3. Apply the <u>rules for parsing non-negative integers<sup>p75</sup></u> to the descriptor. If the result is 0, let *error* be yes. Otherwise, let *width* be the result.
- → If the descriptor consists of a <u>valid floating-point number<sup>p75</sup></u> followed by a U+0078 LATIN SMALL LETTER X character
  - 1. If width, density and future-compat-h are not all absent, then let error be yes.
  - 2. Apply the rules for parsing floating-point number values<sup>p76</sup> to the descriptor. If the result is less than 0, let

error be yes. Otherwise, let density be the result.

#### Note

If density is 0, the <u>natural dimensions</u> will be infinite. User agents are <u>expected to have limits</u> in how big images can be rendered.

→ If the descriptor consists of a <u>valid non-negative integer<sup>p75</sup></u> followed by a U+0068 LATIN SMALL LETTER H
character

This is a parse error<sup>p361</sup>.

- 1. If *future-compat-h* and *density* are not both *absent*, then let *error* be yes.
- 2. Apply the <u>rules for parsing non-negative integers<sup>p75</sup></u> to the descriptor. If the result is 0, let *error* be yes. Otherwise, let *future-compat-h* be the result.

## → Anything else

Let error be yes.

- 14. If future-compat-h is not absent and width is absent, let error be yes.
- 15. If *error* is still *no*, then append a new <u>image source<sup>p361</sup></u> to *candidates* whose URL is *url*, associated with a width *width* if not *absent* and a pixel density *density* if not *absent*. Otherwise, there is a <u>parse error<sup>p361</sup></u>.
- 16. Return to the step labeled *splitting loop*.

# 4.8.4.3.11 Parsing a sizes attribute §<sup>p37</sup>

When asked to **parse a sizes attribute** from an element *element*, with an img<sup>p343</sup> element or null *img*:

- Let unparsed sizes list be the result of parsing a comma-separated list of component values from the value of element's sizes attribute<sup>p359</sup> (or the empty string, if the attribute is absent). [CSSSYNTAX]<sup>p1457</sup>
- 2. Let size be null.
- 3. For each unparsed size in unparsed sizes list:
  - Remove all consecutive <u><whitespace-token></u>s from the end of *unparsed size*. If *unparsed size* is now empty, then that is a <u>parse error<sup>0361</sup></u>; <u>continue</u>.
  - If the last <u>component value</u> in <u>unparsed size</u> is a valid non-negative <u>source-size-value</u><sup>p359</sup>, then set <u>size</u> to its value and remove the <u>component value</u> from <u>unparsed size</u>. Any CSS function other than the <u>math functions</u> is invalid. Otherwise, there is a <u>parse error</u><sup>p361</sup>; <u>continue</u>.
  - If size is <u>auto<sup>p359</sup></u>, and *img* is not null, and *img* is <u>being rendered<sup>p1369</sup></u>, and *img* <u>allows auto-sizes<sup>p344</sup></u>, then set <u>size</u> to the <u>concrete object size</u> width of *img*, in <u>CSS pixels</u>.



If size is still auto<sup>p359</sup>, then it will be ignored.

- 4. Remove all consecutive <<u>whitespace-token></u>s from the end of unparsed size. If unparsed size is now empty:
  - 1. If this was not the last item in *unparsed sizes list*, that is a <u>parse error<sup>p361</sup></u>.
  - 2. If *size* is not <u>auto<sup>p359</sup></u>, then return *size*. Otherwise, continue.
- Parse the remaining <u>component values</u> in *unparsed size* as a <u><media-condition></u>. If it does not parse correctly, or it does parse correctly but the <u><media-condition></u> evaluates to false, <u>continue</u>. [MQ]<sup>p1460</sup>
- 6. If *size* is not <u>auto<sup>p359</sup></u>, then return *size*. Otherwise, continue.
- 4. Return 100vw.

It is invalid to use a bare  $\leq$  source-size-value> $p^{359}$  that is a  $\leq$  length> (without an accompanying  $\leq$  media-condition>) as an entry in

the  $\leq$ source-size-list $\geq$   $p^{359}$  that is not the last entry. However, the parsing algorithm allows it at any point in the  $\leq$ source-sizelist $\geq$   $p^{359}$ , and will accept it immediately as the size if the preceding entries in the list weren't used. This is to enable future extensions, and protect against simple author errors such as a final trailing comma. A bare  $auto^{p359}$  keyword is allowed to have other entries following it to provide a fallback for legacy user agents.

# 4.8.4.3.12 Normalizing the source densities §P37

An <u>image source  $p^{361}$ </u> can have a <u>pixel density descriptor  $p^{359}$ </u>, a <u>width descriptor  $p^{359}$ </u>, or no descriptor at all accompanying its URL. Normalizing a <u>source set  $p^{361}$ </u> gives every <u>image source  $p^{361}$ </u> a <u>pixel density descriptor  $p^{359}$ </u>.

When asked to **normalize the source densities** of a <u>source set<sup>p361</sup></u> source set, the user agent must do the following:

- 1. Let source size be source set's source size<sup>p361</sup>.
- 2. For each <u>image source p361</u> in source set:
  - 1. If the image source<sup>p361</sup> has a pixel density descriptor<sup>p359</sup>, continue to the next image source<sup>p361</sup>.
  - Otherwise, if the image source<sup>p361</sup> has a width descriptor<sup>p359</sup>, replace the width descriptor<sup>p359</sup> with a pixel density descriptor<sup>p359</sup> with a value<sup>p359</sup> of the width descriptor value<sup>p359</sup> divided by the source size<sup>p361</sup> and a unit of x.

Note

If the <u>source size  $p^{361}$ </u> is 0, then the density would be infinity, which results in the <u>natural dimensions</u> being 0 by 0.

3. Otherwise, give the image source<sup>p361</sup> a pixel density descriptor<sup>p359</sup> of 1x.

# 4.8.4.3.13 Reacting to environment changes §<sup>p37</sup>

The user agent may at any time run the following algorithm to update an <u>img<sup>p343</sup></u> element's image in order to **react to changes in the environment**. (User agents are *not required* to ever run this algorithm; for example, if the user is not looking at the page any more, the user agent might want to wait until the user has returned to the page before determining which image to use, in case the environment changes again in the meantime.)

# Note

User agents are encouraged to run this algorithm in particular when the user changes the <u>viewport</u>'s size (e.g. by resizing the window or changing the page zoom), and when an  $img^{p343}$  element is inserted into a document<sup>p46</sup>, so that the <u>density-corrected</u> natural width and height<sup>p361</sup> match the new <u>viewport</u>, and so that the correct image is chosen when <u>art direction<sup>p354</sup></u> is involved.

- Await a stable state<sup>p1113</sup>. The synchronous section<sup>p1113</sup> consists of all the remaining steps of this algorithm until the algorithm says the synchronous section<sup>p1113</sup> has ended. (Steps in synchronous sections<sup>p1113</sup> are marked with <sup>∞</sup>/<sub>2</sub>.)
- 2. ∑ If the img<sup>p343</sup> element does not use srcset or picture<sup>p361</sup>, its node document is not fully active<sup>p992</sup>, has image data whose resource type is multipart/x-mixed-replace<sup>p1425</sup>, or the pending request<sup>p360</sup> is not null, then return.
- Z Let selected source and selected pixel density be the URL and pixel density that results from selecting an image source<sup>p368</sup>, respectively.
- 4.  $\Im$  If selected source is null, then return.
- 6. ∑ Let *urlString* be the result of <u>encoding-parsing-and-serializing a URL<sup>p96</sup></u> given *selected source*, relative to the element's node document.
- 7.  $\Im$  If *urlString* is failure, then return.
- 8.  $\mathbb{Z}$  Let *corsAttributeState* be the state of the element's <u>crossorigin<sup>p344</sup></u> content attribute.

- 9.  $\mathbb{Z}$  Let origin be the  $\underline{img}_{p^{343}}^{p^{343}}$  element's <u>node document</u>'s <u>origin</u>.
- 10.  $\mathbb{Z}$  Let client be the  $\underline{img}^{p_{343}}$  element's node document's relevant settings object<sup>p\_1071</sup>.
- 11. 🔮 Let key be a tuple consisting of urlString, corsAttributeState, and, if corsAttributeState is not No CORS<sup>p98</sup>, origin.
- 12.  $\Im$  Let *image request* be a new <u>image request</u><sup>p360</sup> whose <u>current URL</u><sup>p360</sup> is *urlString*
- 13.  $\mathbb{Z}$  Let the element's pending request<sup>p360</sup> be image request.
- 14. End the synchronous section<sup>p1113</sup>, continuing the remaining steps in parallel<sup>p43</sup>.
- 15. If the list of available images <sup>p362</sup> contains an entry for *key*, then set *image request*'s <u>image data <sup>p360</sup></u> to that of the entry. Continue to the next step.

Otherwise:

- 1. Let *request* be the result of <u>creating a potential-CORS request<sup>p97</sup></u> given *urlString*, "image", and *corsAttributeState*.
- 2. Set request's client to client, initiator to "imageset", and set request's synchronous flag.
- 3. Set *request*'s <u>referrer policy</u> to the current state of the element's <u>referrerpolicy</u><sup>p344</sup> attribute.
- 4. Set *request*'s <u>priority</u> to the current state of the element's <u>fetchpriority</u><sup>p345</sup> attribute.
- 5. Let *response* be the result of <u>fetching</u> *request*.
- 6. If response's unsafe response<sup>p97</sup> is a network error or if the image format is unsupported (as determined by applying the image sniffing rules, again as mentioned earlier), or if the user agent is able to determine that image request's image is corrupted in some fatal way such that the image dimensions cannot be obtained, or if the resource type is multipart/x-mixed-replace<sup>p1425</sup>, then let pending request<sup>p360</sup> be null and abort these steps.
- Otherwise, *response*'s <u>unsafe response<sup>p97</sup></u> is *image request*'s <u>image data<sup>p360</sup></u>. It can be either <u>CORS-same-origin<sup>p97</sup></u> or <u>CORS-cross-origin<sup>p97</sup></u>; this affects the image's interaction with other APIs (e.g., when used on a <u>canvas<sup>p671</sup></u>).
- 16. Queue an element task <sup>p1107</sup> on the DOM manipulation task source <sup>p1115</sup> given the  $img^{p343}$  element and the following steps:
  - If the img<sup>p343</sup> element has experienced relevant mutations<sup>p362</sup> since this algorithm started, then let pending request<sup>p360</sup> be null and abort these steps.
  - Let the img<sup>p343</sup> element's last selected source<sup>p361</sup> be selected source and the img<sup>p343</sup> element's current pixel density<sup>p361</sup> be selected pixel density.
  - 3. Set the *image request*'s state  $p^{360}$  to completely available  $p^{360}$ .
  - 4. Add the image to the list of available images <sup>p362</sup> using the key key, with the ignore higher-layer caching <sup>p362</sup> flag set.
  - 5. Upgrade the pending request to the current request<sup>p367</sup>.
  - 6. <u>Prepare image request for presentation<sup>p367</sup></u> given the <u>img<sup>p343</sup></u> element.
  - 7. Fire an event named  $load^{p1451}$  at the  $img^{p343}$  element.

# 4.8.4.4 Requirements for providing text to act as an alternative for images $\, \$^{{\rm P}^{37}}$

# 4.8.4.4.1 General guidelines §<sup>p37</sup>

Except where otherwise specified, the  $alt^{p344}$  attribute must be specified and its value must not be empty; the value must be an appropriate replacement for the image. The specific requirements for the  $alt^{p344}$  attribute depend on what the image is intended to represent, as described in the following sections.

The most general rule to consider when writing alternative text is the following: **the intent is that replacing every image with the text of its alt**<sup>p344</sup> **attribute does not change the meaning of the page**.

So, in general, alternative text can be written by considering what one would have written had one not been able to include the image.

A corollary to this is that the <u>alt<sup>p344</sup></u> attribute's value should never contain text that could be considered the image's *caption*, *title*, or *legend*. It is supposed to contain replacement text that could be used by users *instead* of the image; it is not meant to supplement the

image. The  $\underline{title}^{p155}$  attribute can be used for supplemental information.

Another corollary is that the <u>alt<sup>p344</sup></u> attribute's value should not repeat information that is already provided in the prose next to the image.

#### Note

One way to think of alternative text is to think about how you would read the page containing the image to someone over the phone, without mentioning that there is an image present. Whatever you say instead of the image is typically a good start for writing the alternative text.

# 4.8.4.4.2 A link or button containing nothing but the image Sp37

When an  $a^{p254}$  element that creates a hyperlink<sup>p299</sup>, or a button<sup>p561</sup> element, has no textual content but contains one or more images, the alt<sup>p344</sup> attributes must contain text that together convey the purpose of the link or button.

#### Example

In this example, a user is asked to pick their preferred color from a list of three. Each color is given by an image, but for users who have configured their user agent not to display images, the color names are used instead:

```
<hl>Pick your color</hl>

a href="green.html"><img src="green.jpeg" alt="Green"></a>
a href="blue.html"><img src="blue.jpeg" alt="Blue"></a>
a href="red.html"><img src="red.jpeg" alt="Red"></a>
```

# Example

In this example, each button has a set of images to indicate the kind of color output desired by the user. The first image is used in each case to give the alternative text.

```
<br/>
<button name="rgb"><img src="red" alt="RGB"><img src="green" alt=""><img src="blue"<br/>
alt=""></button><button name="cmyk"><img src="cyan" alt="CMYK"><img src="magenta" alt=""><img src="yellow"<br/>
alt=""><img src="black" alt=""></button>
```

Since each image represents one part of the text, it could also be written like this:

```
<br/>
<button name="rgb"><img src="red" alt="R"><img src="green" alt="G"><img src="blue"<br/>
alt="B"></button><button name="cmyk"><img src="cyan" alt="C"><img src="magenta" alt="M"><img src="yellow"<br/>
alt="Y"><img src="black" alt="K"></button>
```

However, with other alternative text, this might not work, and putting all the alternative text into one image in each case might make more sense:

```
<br/>
<button name="rgb"><img src="red" alt="sRGB profile"><img src="green" alt=""><img src="blue"<br/>
alt=""></button><br/>
<button name="cmyk"><img src="cyan" alt="CMYK profile"><img src="magenta" alt=""><img src="yellow"<br/>
alt=""><img src="black" alt=""></button>
```

# 4.8.4.4.3 A phrase or paragraph with an alternative graphical representation: charts, diagrams, graphs, maps, illustrations $S_{s}^{p27}$

Sometimes something can be more clearly stated in graphical form, for example as a flowchart, a diagram, a graph, or a simple map showing directions. In such cases, an image can be given using the  $img^{p343}$  element, but the lesser textual version must still be given,

so that users who are unable to view the image (e.g. because they have a very slow connection, or because they are using a text-only browser, or because they are listening to the page being read out by a hands-free automobile voice web browser, or simply because they are blind) are still able to understand the message being conveyed.

The text must be given in the alt<sup>p344</sup> attribute, and must convey the same message as the image specified in the src<sup>p344</sup> attribute.

It is important to realize that the alternative text is a *replacement* for the image, not a description of the image.

#### Example

In the following example we have <u>a flowchart</u> in image form, with text in the <u>alt<sup>p344</sup></u> attribute rephrasing the flowchart in prose form:

```
In the common case, the data handled by the tokenization stage
comes from the network, but it can also come from script.
<img src="images/parsing-model-overview.svg" alt="The Network
passes data to the Input Stream Preprocessor, which passes it to the
Tokenizer, which passes it to the Tree Construction stage. From there,
data goes to both the DOM and to Script Execution. Script Execution is
linked to the DOM, and, using document.write(), passes data to the
Tokenizer.">
```

#### Example

Here's another example, showing a good solution and a bad solution to the problem of including an image in a description.

First, here's the good solution. This sample shows how the alternative text should just be what you would have put in the prose if the image had never existed.

```
<!-- This is the correct way to do things. -->
You are standing in an open field west of a house.
<img src="house.jpeg" alt="The house is white, with a boarded front door.">
There is a small mailbox here.
```

Second, here's the bad solution. In this incorrect way of doing things, the alternative text is simply a description of the image, instead of a textual replacement for the image. It's bad because when the image isn't shown, the text doesn't flow as well as in the first example.

```
<!-- This is the wrong way to do things. -->

You are standing in an open field west of a house.
<img src="house.jpeg" alt="A white house, with a boarded front door.">
There is a small mailbox here.
```

Text such as "Photo of white house with boarded door" would be equally bad alternative text (though it could be suitable for the  $title^{p155}$  attribute or in the figcaption<sup>p249</sup> element of a figure<sup>p246</sup> with this image).

#### 4.8.4.4.4 A short phrase or label with an alternative graphical representation: icons, logos §<sup>p37</sup>

A document can contain information in iconic form. The icon is intended to help users of visual browsers to recognize features at a glance.

In some cases, the icon is supplemental to a text label conveying the same meaning. In those cases, the  $alt^{p344}$  attribute must be present but must be empty.

#### Example

Here the icons are next to text that conveys the same meaning, so they have an empty <u>alt<sup>p344</sup></u> attribute:

```
<nav>
<a href="/help/"><img src="/icons/help.png" alt=""> Help</a>
<a href="/configure/"><img src="/icons/configuration.png" alt="">
Configuration Tools</a>
</nav>
```

In other cases, the icon has no text next to it describing what it means; the icon is supposed to be self-explanatory. In those cases, an equivalent textual label must be given in the <u>alt<sup>p344</sup></u> attribute.

#### Example

Here, posts on a news site are labeled with an icon indicating their topic.

```
<body>
<article>
 <header>
  <hl>Ratatouille wins <i>Best Movie of the Year</i> award</hl>
  <img src="movies.png" alt="Movies">
 </header>
 Pixar has won yet another <i>Best Movie of the Year</i> award,
 making this its 8th win in the last 12 years.
</article>
<article>
 <header>
  <h1>Latest TWiT episode is online</h1>
  <img src="podcasts.png" alt="Podcasts">
 </header>
 The latest TWiT episode has been posted, in which we hear
 several tech news stories as well as learning much more about the
 iPhone. This week, the panelists compare how reflective their
 iPhones' Apple logos are.
</article>
</body>
```

Many pages include logos, insignia, flags, or emblems, which stand for a particular entity such as a company, organization, project, band, software package, country, or some such.

If the logo is being used to represent the entity, e.g. as a page heading, the  $alt^{p344}$  attribute must contain the name of the entity being represented by the logo. The  $alt^{p344}$  attribute must *not* contain text like the word "logo", as it is not the fact that it is a logo that is being conveyed, it's the entity itself.

If the logo is being used next to the name of the entity that it represents, then the logo is supplemental, and its <u>alt<sup>p344</sup></u> attribute must instead be empty.

If the logo is merely used as decorative material (as branding, or, for example, as a side image in an article that mentions the entity to which the logo belongs), then the entry below on purely decorative images applies. If the logo is actually being discussed, then it is being used as a phrase or paragraph (the description of the logo) with an alternative graphical representation (the logo itself), and the first entry above applies.

#### Example

In the following snippets, all four of the above cases are present. First, we see a logo used to represent a company:

```
<h1><img src="XYZ.gif" alt="The XYZ company"></h1>
```

Next, we see a paragraph which uses a logo right next to the company name, and so doesn't have any alternative text:

<article>

<h2>News</h2> We have recently been looking at buying the <img src="alpha.gif" alt=""> ABF company, a small Greek company specializing in our type of product.

In this third snippet, we have a logo being used in an aside, as part of the larger article discussing the acquisition:

<aside><img src="alpha-large.gif" alt=""></aside>
The ABF company has had a good quarter, and our
pie chart studies of their accounts suggest a much bigger blue slice
than its green and orange slices, which is always a good sign.
</article>

Finally, we have an opinion piece talking about a logo, and the logo is therefore described in detail in the alternative text.

```
Consider for a moment their logo:
```

<img src="/images/logo" alt="It consists of a green circle with a
green question mark centered inside it.">

How unoriginal can you get? I mean, oooooh, a question mark, how <em>revolutionary</em>, how utterly <em>ground-breaking</em>, I'm sure everyone will rush to adopt those specifications now! They could at least have tried for some sort of, I don't know, sequence of rounded squares with varying shades of green and bold white outlines, at least that would look good on the cover of a blue book.

This example shows how the alternative text should be written such that if the image isn't *available*<sup>p360</sup>, and the text is used instead, the text flows seamlessly into the surrounding text, as if the image had never been there in the first place.

#### 4.8.4.4.5 Text that has been rendered to a graphic for typographical effect §P37

Sometimes, an image just consists of text, and the purpose of the image is not to highlight the actual typographic effects used to render the text, but just to convey the text itself.

In such cases, the <u>alt<sup>p344</sup></u> attribute must be present but must consist of the same text as written in the image itself.

#### Example

Consider a graphic containing the text "Earth Day", but with the letters all decorated with flowers and plants. If the text is merely being used as a heading, to spice up the page for graphical users, then the correct alternative text is just the same text "Earth Day", and no mention need be made of the decorations:

<h1><img src="earthdayheading.png" alt="Earth Day"></h1>

#### Example

An illuminated manuscript might use graphics for some of its images. The alternative text in such a situation is just the character that the image represents.

<img src="initials/o.svg" alt="0">nce upon a time and a long long time ago, late at night, when it was dark, over the hills, through the woods, across a great ocean, in a land far away, in a small house, on a hill, under a full moon...

When an image is used to represent a character that cannot otherwise be represented in Unicode, for example gaiji, itaiji, or new characters such as novel currency symbols, the alternative text should be a more conventional way of writing the same thing, e.g. using the phonetic hiragana or katakana to give the character's pronunciation.

In this example from 1997, a new-fangled currency symbol that looks like a curly E with two bars in the middle instead of one is represented using an image. The alternative text gives the character's pronunciation.

Only <img src="euro.png" alt="euro ">5.99!

An image should not be used if characters would serve an identical purpose. Only when the text cannot be directly represented using text, e.g., because of decorations or because there is no appropriate character (as in the case of gaiji), would an image be appropriate.

### Note

If an author is tempted to use an image because their default system font does not support a given character, then web fonts are a better solution than images.

#### 4.8.4.4.6 A graphical representation of some of the surrounding text §P37

In many cases, the image is actually just supplementary, and its presence merely reinforces the surrounding text. In these cases, the alt<sup>p344</sup> attribute must be present but its value must be the empty string.

In general, an image falls into this category if removing the image doesn't make the page any less useful, but including the image makes it a lot easier for users of visual browsers to understand the concept.

#### Example

A flowchart that repeats the previous paragraph in graphical form:

>The Network passes data to the Input Stream Preprocessor, which passes it to the Tokenizer, which passes it to the Tree Construction stage. From there, data goes to both the DOM and to Script Execution. Script Execution is linked to the DOM, and, using document.write(), passes data to the Tokenizer. >cimg src="images/parsing-model-overview.svg" alt="">

In these cases, it would be wrong to include alternative text that consists of just a caption. If a caption is to be included, then either the <u>title<sup>p155</sup></u> attribute can be used, or the <u>figure<sup>p246</sup></u> and <u>figcaption<sup>p249</sup></u> elements can be used. In the latter case, the image would in fact be a phrase or paragraph with an alternative graphical representation, and would thus require alternative text.

```
<!-- Using the title="" attribute -->
The Network passes data to the Input Stream Preprocessor, which
passes it to the Tokenizer, which passes it to the Tree Construction
stage. From there, data goes to both the DOM and to Script Execution.
Script Execution is linked to the DOM, and, using document.write(),
passes data to the Tokenizer.
<img src="images/parsing-model-overview.svg" alt=""</p>
       title="Flowchart representation of the parsing model.">
<!-- Using <figure> and <figcaption> -->
The Network passes data to the Input Stream Preprocessor, which
passes it to the Tokenizer, which passes it to the Tree Construction
stage. From there, data goes to both the DOM and to Script Execution.
Script Execution is linked to the DOM, and, using document.write(),
passes data to the Tokenizer.
<figure>
<img src="images/parsing-model-overview.svg" alt="The Network leads to</pre>
the Input Stream Preprocessor, which leads to the Tokenizer, which
leads to the Tree Construction stage. The Tree Construction stage
leads to two items. The first is Script Execution, which leads via
document.write() back to the Tokenizer. The second item from which
Tree Construction leads is the DOM. The DOM is related to the Script
```

```
Execution.">
    </figcaption>Flowchart representation of the parsing model.</figcaption>
    </figure>
    <
```

A graph that repeats the previous paragraph in graphical form:

According to a study covering several billion pages, about 62% of documents on the web in 2007 triggered the Quirks rendering mode of web browsers, about 30% triggered the Almost Standards mode, and about 9% triggered the Standards mode.

# 4.8.4.4.7 Ancillary images §<sup>p38</sup>

Sometimes, an image is not critical to the content, but is nonetheless neither purely decorative nor entirely redundant with the text. In these cases, the <u>alt<sup>p344</sup></u> attribute must be present, and its value should either be the empty string, or a textual representation of the information that the image conveys. If the image has a caption giving the image's title, then the <u>alt<sup>p344</sup></u> attribute's value must not be empty (as that would be quite confusing for non-visual readers).

### Example

Consider a news article about a political figure, in which the individual's face was shown in an image. The image is not purely decorative, as it is relevant to the story. The image is not entirely redundant with the story either, as it shows what the politician looks like. Whether any alternative text need be provided is an authoring decision, decided by whether the image influences the interpretation of the prose.

In this first variant, the image is shown without context, and no alternative text is provided:

```
<img src="president.jpeg" alt=""> Ahead of today's referendum,
the President wrote an open letter to all registered voters. In it, she admitted that the country
was
divided.
```

If the picture is just a face, there might be no value in describing it. It's of no interest to the reader whether the individual has red hair or blond hair, whether the individual has white skin or black skin, whether the individual has one eye or two eyes.

However, if the picture is more dynamic, for instance showing the politician as angry, or particularly happy, or devastated, some alternative text would be useful in setting the tone of the article, a tone that might otherwise be missed:

```
<img src="president.jpeg" alt="The President is sad.">
Ahead of today's referendum, the President wrote an open letter to all
registered voters. In it, she admitted that the country was divided.
```

<img src="president.jpeg" alt="The President is happy!">

```
Ahead of today's referendum, the President wrote an open letter to all registered voters. In it, she admitted that the country was divided. <\!/p\!>
```

Whether the individual was "sad" or "happy" makes a difference to how the rest of the paragraph is to be interpreted: is she likely saying that she is unhappy with the country being divided, or is she saying that the prospect of a divided country is good for her political career? The interpretation varies based on the image.

## Example

If the image has a caption, then including alternative text avoids leaving the non-visual user confused as to what the caption refers to.

```
Ahead of today's referendum, the President wrote an open letter to
all registered voters. In it, she admitted that the country was divided.
<figure>
<img src="president.jpeg"
alt="A high forehead, cheerful disposition, and dark hair round out the President's face.">
<figcaption> The President of Ruritania. Photo © 2014 PolitiPhoto. </figcaption>
</figure>
```

#### 4.8.4.4.8 A purely decorative image that doesn't add any information Sp38

If an image is decorative but isn't especially page-specific — for example an image that forms part of a site-wide design scheme — the image should be specified in the site's CSS, not in the markup of the document.

However, a decorative image that isn't discussed by the surrounding text but still has some relevance can be included in a page using the  $img^{p343}$  element. Such images are decorative, but still form part of the content. In these cases, the  $alt^{p344}$  attribute must be present but its value must be the empty string.

#### Example

Examples where the image is purely decorative despite being relevant would include things like a photo of the Black Rock City landscape in a blog post about an event at Burning Man, or an image of a painting inspired by a poem, on a page reciting that poem. The following snippet shows an example of the latter case (only the first verse is included in this snippet):

```
<hl>The Lady of Shalott</hl>
<img src="shalott.jpeg" alt="">
On either side the river lie<br>
Long fields of barley and of rye,<br>
That clothe the wold and meet the sky;<br>
And through the field the road run by<br>
To many-tower'd Camelot;<br>
And up and down the people go,<br>
Gazing where the lilies blow<br>
Round an island there below,<br>
The island of Shalott.
```

# 4.8.4.4.9 A group of images that form a single larger picture with no links Sp38

When a picture has been sliced into smaller image files that are then displayed together to form the complete picture again, one of the images must have its  $alt^{p344}$  attribute set as per the relevant rules that would be appropriate for the picture as a whole, and then all the remaining images must have their  $alt^{p344}$  attribute set to the empty string.

In the following example, a picture representing a company logo for XYZ Corp has been split into two pieces, the first containing the letters "XYZ" and the second with the word "Corp". The alternative text ("XYZ Corp") is all in the first image.

<hl><img src="logo1.png" alt="XYZ Corp"><img src="logo2.png" alt=""></hl>

# Example

In the following example, a rating is shown as three filled stars and two empty stars. While the alternative text could have been " $\star \star \star \Leftrightarrow \Leftrightarrow$ ", the author has instead decided to more helpfully give the rating in the form "3 out of 5". That is the alternative text of the first image, and the rest have blank alternative text.

```
Rating: <meter max=5 value=3><img src="1" alt="3 out of 5"
><img src="1" alt=""><img src="1" alt=""><img src="0" alt=""
><img src="0" alt=""></meter>
```

#### 4.8.4.4.10 A group of images that form a single larger picture with links Sp38

Generally, image maps<sup>p470</sup> should be used instead of slicing an image for links.

However, if an image is indeed sliced and any of the components of the sliced picture are the sole contents of links, then one image per link must have alternative text in its  $alt^{p344}$  attribute representing the purpose of the link.

#### Example

In the following example, a picture representing the flying spaghetti monster emblem, with each of the left noodly appendages and the right noodly appendages in different images, so that the user can pick the left side or the right side in an adventure.

```
<hl>The Church</hl>
You come across a flying spaghetti monster. Which side of His
Noodliness do you wish to reach out for?
<a href="?go=left" ><img src="fsm-left.png" alt="Left side. "></a
><img src="fsm-middle.png" alt=""
><a href="?go=right"><img src="fsm-right.png" alt="Right side."></a>
```

# 4.8.4.4.11 A key part of the content Sp38

In some cases, the image is a critical part of the content. This could be the case, for instance, on a page that is part of a photo gallery. The image is the whole *point* of the page containing it.

How to provide alternative text for an image that is a key part of the content depends on the image's provenance.

# The general case

When it is possible for detailed alternative text to be provided, for example if the image is part of a series of screenshots in a magazine review, or part of a comic strip, or is a photograph in a blog entry about that photograph, text that can serve as a substitute for the image must be given as the contents of the alt<sup>p344</sup> attribute.

#### Example

A screenshot in a gallery of screenshots for a new OS, with some alternative text:

<tigure></tigure>
<img <="" src="KDE%20Light%20desktop.png" td=""/>
<b>alt</b> ="The desktop is blue, with icons along the left hand side in
two columns, reading System, Home, K-Mail, etc. A window is
open showing that menus wrap to a second line if they
cannot fit in the window. The window has a list of icons
along the top, with an address bar below it, a list of

	icons for tabs along the left edge, a status bar on the
	bottom, and two panes in the middle. The desktop has a bar
	at the bottom of the screen with a few buttons, a pager, a
	list of open applications, and a clock.">
<figcaptic< td=""><td>on&gt;Screenshot of a KDE desktop.</td></figcaptic<>	on>Screenshot of a KDE desktop.

A graph in a financial report:

```
<img src="sales.gif"
    title="Sales graph"
    alt="From 1998 to 2005, sales increased by the following percentages
    with each year: 624%, 75%, 138%, 40%, 35%, 9%, 21%">
```

Note that "sales graph" would be inadequate alternative text for a sales graph. Text that would be a good *caption* is not generally suitable as replacement text.

# Images that defy a complete description

In certain cases, the nature of the image might be such that providing thorough alternative text is impractical. For example, the image could be indistinct, or could be a complex fractal, or could be a detailed topographical map.

In these cases, the alt<sup>p344</sup> attribute must contain some suitable alternative text, but it may be somewhat brief.

# Example

Sometimes there simply is no text that can do justice to an image. For example, there is little that can be said to usefully describe a Rorschach inkblot test. However, a description, even if brief, is still better than nothing:

```
<figure>
<img src="/commons/a/a7/Rorschach1.jpg" alt="A shape with left-right
symmetry with indistinct edges, with a small gap in the center, two
larger gaps offset slightly from the center, with two similar gaps
under them. The outline is wider in the top half than the bottom
half, with the sides extending upwards higher than the center, and
the center extending below the sides.">
<figcaption>A black outline of the first of the ten cards
in the Rorschach inkblot test.</figcaption>
</figure>
```

Note that the following would be a very bad use of alternative text:

Including the caption in the alternative text like this isn't useful because it effectively duplicates the caption for users who don't have images, taunting them twice yet not helping them any more than if they had only read or heard the caption once.

#### Example

Another example of an image that defies full description is a fractal, which, by definition, is infinite in detail.

The following example shows one possible way of providing alternative text for the full view of an image of the Mandelbrot set.

<img src="ms1.jpeg" alt="The Mandelbrot set appears as a cardioid with

```
its cusp on the real axis in the positive direction, with a smaller
bulb aligned along the same center line, touching it in the negative
direction, and with these two shapes being surrounded by smaller bulbs
of various sizes.">
```

Similarly, a photograph of a person's face, for example in a biography, can be considered quite relevant and key to the content, but it can be hard to fully substitute text for:

```
<section class="bio">
    <hl>A Biography of Isaac Asimov</hl>
    Born <b>Isaak Yudovich Ozimov</b> in 1920, Isaac was a prolific author.
    cp><img src="headpics/asimov.jpeg" alt="Isaac Asimov had dark hair, a tall forehead, and wore
glasses.
Later in life, he wore long white sideburns.">
    Asimov was born in Russia, and moved to the US when he was three years old.
    <...</p>

</section>
```

In such cases it is unnecessary (and indeed discouraged) to include a reference to the presence of the image itself in the alternative text, since such text would be redundant with the browser itself reporting the presence of the image. For example, if the alternative text was "A photo of Isaac Asimov", then a conforming user agent might read that out as "(Image) A photo of Isaac Asimov rather than the more useful "(Image) Isaac Asimov had dark hair, a tall forehead, and wore glasses...".

# Images whose contents are not known

In some unfortunate cases, there might be no alternative text available at all, either because the image is obtained in some automated fashion without any associated alternative text (e.g., a webcam), or because the page is being generated by a script using user-provided images where the user did not provide suitable or usable alternative text (e.g. photograph sharing sites), or because the author does not themself know what the images represent (e.g. a blind photographer sharing an image on their blog).

In such cases, the <u>alt</u><sup>p344</sup> attribute may be omitted, but one of the following conditions must be met as well:

- The img<sup>p343</sup> element is in a figure<sup>p246</sup> element that contains a figcaption<sup>p249</sup> element that contains content other than inter-element whitespace<sup>p145</sup>, and, ignoring the figcaption<sup>p249</sup> element and its descendants, the figure<sup>p246</sup> element has no flow content<sup>p147</sup> descendants other than inter-element whitespace<sup>p145</sup> and the img<sup>p343</sup> element.
- The <u>title<sup>p155</sup></u> attribute is present and has a non-empty value.

#### Note

Relying on the <u>title<sup>p155</sup></u> attribute is currently discouraged as many user agents do not expose the attribute in an accessible manner as required by this specification (e.g. requiring a pointing device such as a mouse to cause a tooltip to appear, which excludes keyboard-only users and touch-only users, such as anyone with a modern phone or tablet).

#### Note

Such cases are to be kept to an absolute minimum. If there is even the slightest possibility of the author having the ability to provide real alternative text, then it would not be acceptable to omit the  $alt^{p344}$  attribute.

#### Example

A photo on a photo-sharing site, if the site received the image with no metadata other than the caption, could be marked up as follows:

```
<figure>
<img src="1100670787_6a7c664aef.jpg">
<figcaption>Bubbles traveled everywhere with us.</figcaption>
</figure>
```

It would be better, however, if a detailed description of the important parts of the image obtained from the user and included on

```
the page.
```

A blind user's blog in which a photo taken by the user is shown. Initially, the user might not have any idea what the photo they took shows:

```
<article>
<hl>I took a photo</hl>
I went out today and took a photo!
<figure>
<img src="photo2.jpeg">
<figcaption>A photograph taken blindly from my front porch.</figcaption>
</figure>
</article>
```

Eventually though, the user might obtain a description of the image from their friends and could then include alternative text:

```
<article>
<hl>I took a photo</hl>
I went out today and took a photo!
<figure>
<img src="photo2.jpeg" alt="The photograph shows my squirrel
feeder hanging from the edge of my roof. It is half full, but there
are no squirrels around. In the background, out-of-focus trees fill the
shot. The feeder is made of wood with a metal grate, and it contains
peanuts. The edge of the roof is wooden too, and is painted white
with light blue streaks.">
<figcaption>A photograph taken blindly from my front porch.</figcaption>
<//article>
```

## Example

Sometimes the entire point of the image is that a textual description is not available, and the user is to provide the description. For instance, the point of a CAPTCHA image is to see if the user can literally read the graphic. Here is one way to mark up a CAPTCHA (note the <u>title<sup>p155</sup></u> attribute):

```
<label>What does this image say?
<img src="captcha.cgi?id=8934" title="CAPTCHA">
<input type=text name=captcha></label>
(If you cannot see the image, you can use an <a
href="?audio">audio</a> test instead.)
```

Another example would be software that displays images and asks for alternative text precisely for the purpose of then writing a page with correct alternative text. Such a page could have a table of images, like this:

```
<thead>

Image Description

<ing src="2421.png" title="Image 640 by 100, filename 'banner.gif'">
<input name="alt2421">
<input name="alt2422">
<td
```

Notice that even in this example, as much useful information as possible is still included in the title<sup>p155</sup> attribute.

# Note

Since some users cannot use images at all (e.g. because they have a very slow connection, or because they are using a textonly browser, or because they are listening to the page being read out by a hands-free automobile voice web browser, or simply because they are blind), the alt<sup>p344</sup> attribute is only allowed to be omitted rather than being provided with replacement text when no alternative text is available and none can be made available, as in the above examples. Lack of effort from the part of the author is not an acceptable reason for omitting the alt<sup>p344</sup> attribute.

# 4.8.4.4.12 An image not intended for the user Sp38

Generally authors should avoid using img<sup>p343</sup> elements for purposes other than showing images.

If an  $img^{p_{343}}$  element is being used for purposes other than showing an image, e.g. as part of a service to count page views, then the alt  $p_{344}$  attribute must be the empty string.

In such cases, the width<sup>p474</sup> and height<sup>p474</sup> attributes should both be set to zero.

# **4.8.4.4.13** An image in an email or private document intended for a specific person who is known to be able to view images $S^{p^{28}}$

This section does not apply to documents that are publicly accessible, or whose target audience is not necessarily personally known to the author, such as documents on a web site, emails sent to public mailing lists, or software documentation.

When an image is included in a private communication (such as an HTML email) aimed at a specific person who is known to be able to view images, the <u>alt<sup>p344</sup></u> attribute may be omitted. However, even in such cases authors are strongly urged to include alternative text (as appropriate according to the kind of image involved, as described in the above entries), so that the email is still usable should the user use a mail client that does not support images, or should the document be forwarded on to other users whose abilities might not include easily seeing images.

# 4.8.4.4.14 Guidance for markup generators Sp38

Markup generators (such as WYSIWYG authoring tools) should, wherever possible, obtain alternative text from their users. However, it is recognized that in many cases, this will not be possible.

For images that are the sole contents of links, markup generators should examine the link target to determine the title of the target, or the URL of the target, and use information obtained in this manner as the alternative text.

For images that have captions, markup generators should use the <u>figure<sup>p246</sup></u> and <u>figcaption<sup>p249</sup></u> elements, or the <u>title<sup>p155</sup></u> attribute, to provide the image's caption.

As a last resort, implementers should either set the <u>alt</u><sup>p344</sup> attribute to the empty string, under the assumption that the image is a purely decorative image that doesn't add any information but is still specific to the surrounding content, or omit the <u>alt</u><sup>p344</sup> attribute altogether, under the assumption that the image is a key part of the content.

Markup generators may specify a **generator-unable-to-provide-required-alt** attribute on <u>img<sup>p343</sup></u> elements for which they have been unable to obtain alternative text and for which they have therefore omitted the <u>alt<sup>p344</sup></u> attribute. The value of this attribute must be the empty string. Documents containing such attributes are not conforming, but conformance checkers will <u>silently ignore<sup>p387</sup></u> this error.

## Note

This is intended to avoid markup generators from being pressured into replacing the error of omitting the <u>alt</u><sup>p344</sup> attribute with the even more egregious error of providing phony alternative text, because state-of-the-art automated conformance checkers cannot distinguish phony alternative text from correct alternative text.

Markup generators should generally avoid using the image's own filename as the alternative text. Similarly, markup generators should avoid generating alternative text from any content that will be equally available to presentation user agents (e.g., web browsers).

# Note

This is because once a page is generated, it will typically not be updated, whereas the browsers that later read the page can be updated by the user, therefore the browser is likely to have more up-to-date and finely-tuned heuristics than the markup generator did when generating the page.

# 4.8.4.4.15 Guidance for conformance checkers §<sup>p38</sup>

A conformance checker must report the lack of an <u>alt<sup>p344</sup></u> attribute as an error unless one of the conditions listed below applies:

- The img<sup>p343</sup> element is in a figure<sup>p246</sup> element that satisfies the conditions described above<sup>p384</sup>.
- The img<sup>p343</sup> element has a title<sup>p155</sup> attribute with a value that is not the empty string (also as described above<sup>p384</sup>).
- The conformance checker has been configured to assume that the document is an email or document intended for a specific person who is known to be able to view images.
- The img<sup>p343</sup> element has a (non-conforming) generator-unable-to-provide-required-alt<sup>p386</sup> attribute whose value is the empty string. A conformance checker that is not reporting the lack of an alt<sup>p344</sup> attribute as an error must also not report the presence of the empty generator-unable-to-provide-required-alt<sup>p386</sup> attribute as an error. (This case does not represent a case where the document is conforming, only that the generator could not determine appropriate alternative text validators are not required to show an error in this case, because such an error might encourage markup generators to include bogus alternative text purely in an attempt to silence validators. Naturally, conformance checkers may report the lack of an alt<sup>p344</sup> attribute as an error even in the presence of the generator-unable-to-provide-required-alt<sup>p386</sup> attribute; for example, there could be a user option to report all conformance errors even those that might be the more or less inevitable result of using a markup generator.)

4.8.5 The iframe element Sp38	
Categories <sup>p144</sup> :	
Flow content <sup>p147</sup> .	
Phrasing content <sup>p148</sup> .	
Embedded content <sup>p148</sup> .	
Interactive content <sup>p148</sup> . Palpable content <sup>p148</sup> .	
Contexts in which this element can be used <sup>p144</sup> :	
Where <u>embedded content<sup>p148</sup></u> is expected.	
Content model <sup>p144</sup> :	
Nothing <sup>p146</sup> .	
Tag omission in text/html <sup>p144</sup> :	
Neither tag is omissible.	
Content attributes <sup>p144</sup> :	
Global attributes <sup>p152</sup>	
src <sup>p388</sup> — Address of the resource	
<u>srcdoc<sup>p388</sup></u> — A document to render in the <u>iframe<sup>p387</sup></u>	
name <sup>p392</sup> — Name of <u>content navigable<sup>p981</sup></u>	
sandbox <sup>p392</sup> — Security rules for nested content	
allow <sup>p394</sup> — Permissions policy to be applied to the iframe <sup>p387</sup> 's contents	
allowfullscreen <sup>p394</sup> — Whether to allow the <u>iframe<sup>p387</sup></u> 's contents to use <u>requestFullscreen()</u>	
width <sup>p474</sup> — Horizontal dimension	
height <sup>p474</sup> — Vertical dimension	
referrerpolicy <sup>p395</sup> — Referrer policy for fetches initiated by the element loading <sup>p395</sup> — Used when determining loading deferral	
Accessibility considerations <sup>p145</sup> :	

For authors. For implementers.

# DOM interface<sup>p145</sup>:

```
( IDL
     [Exposed=Window]
     interface HTMLIFrameElement : HTMLElement {
       [HTMLConstructor] constructor();
       [CEReactions] attribute USVString src;
       [CEReactions] attribute HTMLString srcdoc;
       [CEReactions] attribute DOMString name;
       [SameObject, PutForwards=value] readonly attribute DOMTokenList sandbox;
       [CEReactions] attribute DOMString allow;
       [CEReactions] attribute boolean allowFullscreen;
       [CEReactions] attribute DOMString width;
       [CEReactions] attribute DOMString height;
       [CEReactions] attribute DOMString referrerPolicy;
       [CEReactions] attribute DOMString loading;
       readonly attribute Document? contentDocument;
       readonly attribute <u>WindowProxy</u>? contentWindow;
      Document? getSVGDocument();
      // also has obsolete members
    };
```

The <u>iframe part</u> element represents plane its content navigable plane.

The **src** attribute gives the URL of a page that the element's <u>content navigable<sup>p981</sup></u> is to contain. The attribute, if present, must be a <u>valid non-empty URL potentially surrounded by spaces<sup>p95</sup></u>. If the <u>itemprop<sup>p789</sup></u> attribute is specified on an <u>iframe<sup>p387</sup></u> element, then the <u>src<sup>p388</sup></u> attribute must also be specified.

The **srcdoc** attribute gives the content of the page that the element's <u>content navigable<sup>p981</sup></u> is to contain. The value of the attribute is used to <u>construct<sup>p1021</sup></u> an <u>iframe srcdoc</u> document, which is a <u>Document<sup>p128</sup></u> whose <u>URL matches about:srcdoc<sup>p95</sup></u>.

The <u>srcdoc<sup>p388</sup></u> attribute, if present, must have a value using <u>the HTML syntax<sup>p1240</sup></u> that consists of the following syntactic components, in the given order:

- 1. Any number of comments<sup>p1251</sup> and ASCII whitespace.
- 2. Optionally, a DOCTYPE<sup>p1240</sup>.
- 3. Any number of comments<sup>p1251</sup> and ASCII whitespace.
- 4. The <u>document element</u>, in the form of an <u>html<sup>p169</sup> element<sup>p1241</sup></u>.
- 5. Any number of comments<sup>p1251</sup> and ASCII whitespace.

# Note

The above requirements apply in <u>XML documents</u> as well.

# Example

Here a blog uses the <u>srcdoc<sup>p388</sup></u> attribute in conjunction with the <u>sandbox<sup>p392</sup></u> attribute described below to provide users of user agents that support this feature with an extra layer of protection from script injection in the blog post comments:

#### <article>

```
<hl>I got my own magazine!</hl>
After much effort, I've finally found a publisher, and so now I have my own magazine! Isn't that awesome?! The first issue will come out in September, and we have articles about getting food, and about getting in boxes, it's going to be great!
<footer>
Written by <a href="/users/cap"><cap</a>, 1 hour ago.
</footer>
```

```
<article>
<article>
<footer> Thirteen minutes ago, <a href="/users/ch">ch</a> wrote: </footer>
<iframe sandbox srcdoc="<p>did you get a cover picture yet?"></iframe>
</article>
<article>
<footer> Nine minutes ago, <a href="/users/cap">cap</a> wrote: </footer>
<iframe sandbox srcdoc="<p>Yeah, you can see it <a
href=&quot;/gallery?mode=cover&amp;amp;page=1&quot;>in my gallery</a>."></iframe>
</article>
<article>
<footer> Five minutes ago, <a href="/users/ch">ch</a> wrote: </footer>
<iframe sandbox srcdoc="<p>Yeah, you can see it <a
href=&quot;/gallery?mode=cover&amp;amp;page=1&quot;>in my gallery</a>."></iframe>
</article>
<article>
<footer> Five minutes ago, <a href="/users/ch">href="/users/ch">ch</a> wrote: </footer>
<iframe sandbox srcdoc="<p>hey that's earl's table.
```

Notice the way that quotes have to be escaped (otherwise the <u>srcdoc<sup>p388</sup></u> attribute would end prematurely), and the way raw ampersands (e.g. in URLs or in prose) mentioned in the sandboxed content have to be *doubly* escaped — once so that the ampersand is preserved when originally parsing the <u>srcdoc<sup>p388</sup></u> attribute, and once more to prevent the ampersand from being misinterpreted when parsing the sandboxed content.

Furthermore, notice that since the DOCTYPE<sup>p1240</sup> is optional in iframe srcdoc documents<sup>p388</sup>, and the html<sup>p169</sup>, head<sup>p170</sup>, and body<sup>p202</sup> elements have optional start and end tags<sup>p1244</sup>, and the title<sup>p171</sup> element is also optional in iframe srcdoc documents<sup>p388</sup>, the markup in a srcdoc<sup>p388</sup> attribute can be relatively succinct despite representing an entire document, since only the contents of the body<sup>p202</sup> element need appear literally in the syntax. The other elements are still present, but only by implication.

# Note

In the HTML syntax<sup>p1240</sup>, authors need only remember to use U+0022 QUOTATION MARK characters (") to wrap the attribute contents and then to escape all U+0026 AMPERSAND (&) and U+0022 QUOTATION MARK (") characters, and to specify the sandbox<sup>p392</sup> attribute, to ensure safe embedding of content. (And remember to escape ampersands before quotation marks, to ensure quotation marks become &quot; and not &amp;quot;.)

# Note

In XML the U+003C LESS-THAN SIGN character (<) needs to be escaped as well. In order to prevent <u>attribute-value normalization</u>, some of XML's whitespace characters — specifically U+0009 CHARACTER TABULATION (tab), U+000A LINE FEED (LF), and U+000D CARRIAGE RETURN (CR) — also need to be escaped. [XML]<sup>p1464</sup>

# Note

If the  $src^{p388}$  attribute and the  $srcdoc^{p388}$  attribute are both specified together, the  $srcdoc^{p388}$  attribute takes priority. This allows authors to provide a fallback <u>URL</u> for legacy user agents that do not support the  $srcdoc^{p388}$  attribute.

The <u>iframe<sup>p387</sup> HTML element insertion steps<sup>p45</sup></u>, given *insertedNode*, are:

- 1. If *insertedNode*'s <u>shadow-including root</u>'s <u>browsing context</u><sup>p988</sup> is null, then return.
- 2. <u>Create a new child navigable<sup>p981</sup></u> for *insertedNode*.
- If insertedNode has a sandbox<sup>p392</sup> attribute, then parse the sandboxing directive<sup>p907</sup> given the attribute's value and insertedNode's if rame sandboxing flag set<sup>p908</sup>.
- 4. <u>Process the iframe attributes p390</u> for *insertedNode*, with *initialInsertion* set to true.

The <u>iframe<sup>p387</sup> HTML element removing steps<sup>p45</sup></u>, given *removedNode*, are to <u>destroy a child navigable<sup>p984</sup></u> given *removedNode*.

# Note

This happens without any unload<sup>p1452</sup> events firing (the element's <u>content document<sup>p981</sup></u> is <u>destroyed<sup>p984</sup></u>, not <u>unloaded<sup>p1052</sup></u>).

Although <u>iframe  $p^{387}$ </u>s are processed while in a <u>shadow tree</u>, per the above, several other aspects of their behavior are not welldefined with regards to shadow trees. See <u>issue #763</u> for more detail.

Whenever an <u>iframe<sup>p387</sup></u> element with a non-null <u>content navigable<sup>p981</sup></u> has its <u>srcdoc<sup>p388</sup></u> attribute set, changed, or removed, the user agent must <u>process the iframe attributes<sup>p390</sup></u>.

Similarly, whenever an <u>iframe<sup>p387</sup></u> element with a non-null <u>content navigable<sup>p981</sup></u> but with no <u>srcdoc<sup>p388</sup></u> attribute specified has its <u>src<sup>p388</sup></u> attribute set, changed, or removed, the user agent must <u>process the iframe attributes<sup>p390</sup></u>.

# To process the iframe attributes for an element element, with an optional boolean initialInsertion (default false):

- 1. If *element*'s <u>srcdoc<sup>p388</sup></u> attribute is specified, then:
  - 1. Set *element*'s <u>current navigation was lazy loaded <sup>p392</sup></u> boolean to false.
  - 2. If the <u>will lazy load element steps plon</u> given *element* return true, then:
    - 1. Set *element*'s <u>lazy load resumption steps</u><sup>p100</sup> to the rest of this algorithm starting with the step labeled *navigate to the srcdoc resource*.
    - 2. Set *element*'s <u>current navigation was lazy loaded</u><sup>p392</sup> boolean to true.
    - 3. <u>Start intersection-observing a lazy loading element</u><sup>p100</sup> for *element*.
    - 4. Return.
  - Navigate to the srcdoc resource: navigate an iframe or frame<sup>p391</sup> given element, about:srcdoc<sup>p95</sup>, the empty string, and the value of element's srcdoc<sup>p388</sup> attribute.

The resulting <u>Document<sup>p128</sup></u> must be considered <u>an iframe srcdoc document<sup>p388</sup></u>.

- 2. Otherwise:
  - Let *url* be the result of running the <u>shared attribute processing steps for iframe and frame elements<sup>p390</sup></u> given element and initialInsertion.
  - 2. If *url* is null, then return.
  - 3. If *url* matches about: blank<sup>p95</sup> and *initialInsertion* is true, then:
    - 1. Run the <u>iframe load event steps p391</u> given *element*.
    - 2. Return.
  - 4. Let *referrerPolicy* be the current state of *element*'s <u>referrerpolicy</u><sup>p395</sup> content attribute.
  - 5. Set *element*'s <u>current navigation was lazy loaded <sup>p392</sup></u> boolean to false.
  - 6. If the <u>will lazy load element steps<sup>p100</sup></u> given *element* return true, then:
    - Set *element*'s <u>lazy load resumption steps<sup>p100</sup></u> to the rest of this algorithm starting with the step labeled navigate.
    - 2. Set *element*'s <u>current navigation was lazy loaded</u><sup>p392</sup> boolean to true.
    - 3. <u>Start intersection-observing a lazy loading element</u><sup>p100</sup> for *element*.
    - 4. Return.
  - 7. *Navigate*: <u>navigate an iframe or frame</u><sup>p391</sup> given *element*, *url*, and *referrerPolicy*.

The **shared attribute processing steps for iframe and frame elements**, given an element *element* and a boolean *initialInsertion*, are:

- 1. Let *url* be the <u>URL record about:blank<sup>p53</sup></u>.
- 2. If *element* has a  $src^{p388}$  attribute specified, and its value is not the empty string, then:
  - 1. Let maybeURL be the result of encoding-parsing a URL<sup>p96</sup> given that attribute's value, relative to element's node

#### document.

- 2. If maybeURL is not failure, then set url to maybeURL.
- If the inclusive ancestor navigables<sup>p983</sup> of element's node navigable<sup>p979</sup> contains a navigable<sup>p978</sup> whose active document<sup>p978</sup>'s URL equals *url* with exclude fragments set to true, then return null.
- If url matches about: blank<sup>p95</sup> and initialInsertion is true, then perform the URL and history update steps<sup>p1017</sup> given element's content navigable<sup>p981</sup>'s active document<sup>p978</sup> and url.

#### Note

This is necessary in case url is something like about: blank?foo. If url is just plain about: blank, this will do nothing.

5. Return url.

To **navigate an iframe or frame** given an element *element*, a <u>URL</u> *url*, a <u>referrer policy</u> *referrerPolicy*, and an optional string-or-null *srcdocString* (default null):

- 1. Let historyHandling be "auto<sup>p1003</sup>".
- If element's content navigable<sup>p981</sup>'s active document<sup>p978</sup> is not completely loaded<sup>p1052</sup>, then set historyHandling to "replace<sup>p1003</sup>".
- If element is an <u>iframe<sup>p387</sup></u>, then set element's pending resource-timing start time<sup>p392</sup> to the <u>current high resolution time</u> given element's node document's relevant global object<sup>p1071</sup>.
- Navigate<sup>p1003</sup> element's content navigable<sup>p981</sup> to url using element's node document, with historyHandling<sup>p1003</sup> set to historyHandling, referrerPolicy<sup>p1003</sup> set to referrerPolicy, and <u>documentResource<sup>p1003</sup></u> set to scrdocString.

Each <u>Document<sup>p128</sup></u> has an **iframe load in progress** flag and a **mute iframe load** flag. When a <u>Document<sup>p128</sup></u> is created, these flags must be unset for that <u>Document<sup>p128</sup></u>.

To run the **iframe load event steps**, given an **iframe**<sup>p387</sup> element *element*:

- 1. <u>Assert</u>: *element*'s <u>content navigable<sup>p981</sup></u> is not null.
- 2. Let childDocument be element's content navigable<sup>p981</sup>'s active document<sup>p978</sup>.
- 3. If *childDocument* has its <u>mute iframe load p391</u> flag set, then return.
- 4. If *element*'s <u>pending resource-timing start time <sup>p392</sup></u> is not null, then:
  - 1. Let global be element's node document's relevant global object<sup>p1071</sup>.
  - 2. Let *fallbackTimingInfo* be a new <u>fetch timing info</u> whose <u>start time</u> is <u>element's pending resource-timing start</u> <u>time<sup>p392</sup></u> and whose <u>response end time</u> is the <u>current high resolution time</u> given <u>global</u>.
  - 3. <u>Mark resource timing given fallbackTimingInfo</u>, *url*, "<u>iframe</u><sup>p387</sup>", *global*, the empty string, a new <u>response body</u> <u>info</u>, and 0.
  - 4. Set element's pending resource-timing start time<sup>p392</sup> to null.
- 5. Set *childDocument*'s <u>iframe load in progress</u><sup>p391</sup> flag.
- 6. <u>Fire an event named load plass</u> at *element*.
- 7. Unset *childDocument*'s <u>iframe load in progress</u><sup>p391</sup> flag.

#### <sup>▲</sup>Warning!

This, in conjunction with scripting, can be used to probe the URL space of the local network's HTTP servers. User agents may implement cross-origin<sup>p890</sup> access control policies that are stricter than those described above to mitigate this attack, but unfortunately such policies are typically not compatible with existing web content.

If an element type **potentially delays the load event**, then for each element *element* of that type, the user agent must <u>delay the</u> <u>load event<sup>p1340</sup></u> of *element*'s <u>node document</u> if *element*'s <u>content navigable<sup>p981</sup></u> is non-null and any of the following are true:

element's content navigable<sup>p981</sup>'s active document<sup>p978</sup> is not ready for post-load tasks<sup>p1340</sup>;

- element's content navigable<sup>p981</sup>'s is delaying load events<sup>p978</sup> is true; or
- anything is <u>delaying the load event<sup>p1340</sup></u> of *element*'s <u>content navigable<sup>p981</sup></u>'s <u>active document<sup>p978</sup></u>.

# Note

If, during the handling of the  $load^{p1451}$  event, element's content navigable<sup>p981</sup> is again navigated<sup>p1003</sup>, that will further <u>delay the</u> load event<sup>p1340</sup>.

Each <u>iframe<sup>p387</sup></u> element has an associated **current navigation was lazy loaded** boolean, initially false. It is set and unset in the process the <u>iframe attributes<sup>p390</sup></u> algorithm.

An if rame  $p^{387}$  element whose current navigation was lazy loaded  $p^{392}$  boolean is false potentially delays the load event  $p^{391}$ .

Each iframe<sup>p387</sup> element has an associated null or DOMHighResTimeStamp pending resource-timing start time, initially set to null.

# Note

If, when the element is created, the  $srcdoc^{p388}$  attribute is not set, and the  $src^{p388}$  attribute is either also not set or set but its value cannot be parsed<sup>p96</sup>, the element's content navigable<sup>p981</sup> will remain at the initial about: blank<sup>p129</sup> Document<sup>p128</sup>.

# Note

If the user <u>navigates<sup>p1003</sup></u> away from this page, the <u>iframe<sup>p387</sup></u>'s <u>content navigable<sup>p981</sup></u>'s <u>active WindowProxy<sup>p978</sup></u> object will proxy new <u>Window<sup>p913</sup></u> objects for new <u>Document<sup>p128</sup></u> objects, but the <u>src<sup>p388</sup></u> attribute will not change.

The name attribute, if present, must be a <u>valid navigable target name  $p^{985}$ </u>. The given value is used to name the element's <u>content</u> <u>navigable  $p^{981}$ </u> if present when that is <u>created  $p^{981}$ </u>.

The sandbox attribute, when specified, enables a set of extra restrictions on any content hosted by the <u>iframe<sup>p387</sup></u>. Its value must be an <u>unordered set of unique space-separated tokens<sup>p93</sup></u> that are <u>ASCII case-insensitive</u>. The allowed values are:

- allow-downloads<sup>p908</sup>
- <u>allow-forms<sup>p907</sup></u>
- allow-modals<sup>p908</sup>
- <u>allow-orientation-lock</u><sup>p908</sup>
- allow-pointer-lock<sup>p9</sup>
- allow-popups<sup>p907</sup>
- allow-popups-to-escape-sandbox<sup>p908</sup>
- allow-presentation<sup>pg</sup>
- allow-same-origin<sup>p907</sup>
- allow-scripts<sup>p907</sup>
- allow-top-navigation<sup>p907</sup>
- allow-top-navigation-by-user-activation<sup>p907</sup>
- allow-top-navigation-to-custom-protocols<sup>p908</sup>

When the attribute is set, the content is treated as being from a unique opaque origin<sup>p890</sup>, forms, scripts, and various potentially annoying APIs are disabled, and links are prevented from targeting other <u>navigables<sup>p978</sup></u>. The <u>allow-same-origin<sup>p907</sup></u> keyword causes the content to be treated as being from its real origin instead of forcing it into an <u>opaque origin<sup>p890</sup></u>; the <u>allow-top-navigation<sup>p907</sup></u> keyword allows the content to <u>navigate<sup>p1003</sup></u> its traversable <u>navigable<sup>p979</sup></u>; the <u>allow-top-navigation-by-user-activation<sup>p907</sup></u> keyword behaves similarly but allows such <u>navigation<sup>p1003</sup></u> only when the browsing context's <u>active window<sup>p978</sup></u> has transient activation<sup>p824</sup>; the <u>allow-top-navigation-to-custom-protocols<sup>p908</sup></u> reenables navigations toward non fetch scheme to be handed off to external software<sup>p1013</sup>; and the <u>allow-forms<sup>p907</sup></u>, <u>allow-modals<sup>p908</sup></u>, <u>allow-orientation-lock<sup>p908</sup></u>, <u>allow-pointer-lock<sup>p907</sup></u>, <u>allow-</u> popups<sup>p907</sup>, <u>allow-presentation<sup>p908</sup>, allow-scripts<sup>p907</sup></u>, and <u>allow-popups-to-escape-sandbox<sup>p908</sup></u> keywords re-enable forms, modal dialogs, screen orientation lock, the pointer lock API, popups, the presentation API, scripts, and the creation of unsandboxed <u>auxiliary</u> browsing <u>contexts<sup>p987</sup></u> respectively. The <u>allow-downloads<sup>p908</sup></u> keyword allows content to perform downloads. [POINTERLOCK]<sup>p1460</sup> [SCREENORIENTATION]<sup>p1462</sup> [PRESENTATION]<sup>p1461</sup>

The <u>allow-top-navigation<sup>p907</sup></u> and <u>allow-top-navigation-by-user-activation<sup>p907</sup></u> keywords must not both be specified, as doing so is redundant; only <u>allow-top-navigation<sup>p907</sup></u> will have an effect in such non-conformant markup.

Similarly, the <u>allow-top-navigation-to-custom-protocols</u> keyword must not be specified if either <u>allow-top-navigation</u> or <u>allow-popups</u><sup>p907</sup> are specified, as doing so is redundant.

# Note

To allow <u>alert()</u><sup>p1148</sup>, <u>confirm()</u><sup>p1148</sup>, and <u>prompt()</u><sup>p1148</sup> inside sandboxed content, both the <u>allow-modals</u><sup>p908</sup> and <u>allow-same-origin</u><sup>p807</sup> keywords need to be specified, and the loaded URL needs to be <u>same origin</u><sup>p891</sup> with the <u>top-level origin</u><sup>p1064</sup>. Without the <u>allow-same-origin</u><sup>p907</sup> keyword, the content is always treated as cross-origin, and cross-origin content <u>cannot show simple</u> <u>dialogs</u><sup>p1149</sup>.

#### Warning!

Setting both the <u>allow-scripts<sup>p907</sup></u> and <u>allow-same-origin<sup>p907</sup></u> keywords together when the embedded page has the <u>same origin<sup>p891</sup></u> as the page containing the <u>iframe<sup>p387</sup></u> allows the embedded page to simply remove the <u>sandbox<sup>p392</sup></u> attribute and then reload itself, effectively breaking out of the sandbox altogether.

#### &Warning!

These flags only take effect when the <u>content navigable<sup>p981</sup></u> of the <u>iframe<sup>p387</sup></u> element is <u>navigated<sup>p1003</sup></u>. Removing them, or removing the entire <u>sandbox<sup>p392</sup></u> attribute, has no effect on an already-loaded page.

#### **∆Warning**!

Potentially hostile files should not be served from the same server as the file containing the iframe<sup>p387</sup> element. Sandboxing hostile content is of minimal help if an attacker can convince the user to just visit the hostile content directly, rather than in the iframe<sup>p387</sup>. To limit the damage that can be caused by hostile HTML content, it should be served from a separate dedicated domain. Using a different domain ensures that scripts in the files are unable to attack the site, even if the user is tricked into visiting those pages directly, without the protection of the sandbox<sup>p392</sup> attribute.

When an <u>iframe<sup>p387</sup></u> element's <u>sandbox<sup>p392</sup></u> attribute is set or changed while it has a non-null <u>content navigable<sup>p981</sup></u>, the user agent must <u>parse the sandboxing directive<sup>p907</sup></u> given the attribute's value and the <u>iframe<sup>p387</sup></u> element's <u>iframe sandboxing flag set<sup>p908</sup></u>.

When an <u>iframe p387</u> element's <u>sandbox p392</u> attribute is removed while it has a non-null <u>content navigable p981</u>, the user agent must empty the <u>iframe p387</u> element's <u>iframe sandboxing flag set p908</u>.

#### Example

In this example, some completely-unknown, potentially hostile, user-provided HTML content is embedded in a page. Because it is served from a separate domain, it is affected by all the normal cross-site restrictions. In addition, the embedded page has scripting disabled, plugins disabled, forms disabled, and it cannot navigate any frames or windows other than itself (or any frames or windows it itself embeds).

We're not scared of you! Here is your content, unedited: <iframe sandbox src="https://usercontent.example.net/getusercontent.cgi?id=12193"></iframe>

#### **∆Warning**!

It is important to use a separate domain so that if the attacker convinces the user to visit that page directly, the page doesn't run in the context of the site's origin, which would make the user vulnerable to any attack found in the page.

#### Example

In this example, a gadget from another site is embedded. The gadget has scripting and forms enabled, and the origin sandbox restrictions are lifted, allowing the gadget to communicate with its originating server. The sandbox is still useful, however, as it disables plugins and popups, thus reducing the risk of the user being exposed to malware and other annoyances.

<iframe sandbox="allow-same-origin allow-forms allow-scripts"
 src="https://maps.example.com/embedded.html"></iframe></iframe></iframe></iframe></iframe></iframe></iframe></iframe></iframe></iframe></iframe></iframe></iframe></iframe></iframe></iframe></iframe></iframe></iframe></iframe></iframe></iframe></iframe></iframe></iframe></iframe></iframe></iframe></iframe></iframe></iframe></iframe></iframe></iframe></iframe></iframe></iframe></iframe></iframe></iframe></iframe></iframe></iframe></iframe></iframe></iframe></iframe></iframe></iframe></iframe></iframe></iframe></iframe></iframe></iframe></iframe></iframe></iframe></iframe></iframe></iframe></iframe></iframe></iframe></iframe></iframe></iframe></iframe></iframe></iframe></iframe></iframe></iframe></iframe></iframe></iframe></iframe></iframe></iframe></iframe></iframe></iframe></iframe></iframe></iframe></iframe></iframe></iframe></iframe></iframe></iframe></iframe></iframe></iframe></iframe></iframe></iframe></iframe></iframe></iframe></iframe></iframe></iframe></iframe></iframe></iframe></iframe></iframe></iframe></iframe></iframe></iframe></iframe></iframe></iframe></iframe></iframe></iframe></iframe></iframe></iframe></iframe></iframe></iframe></iframe></iframe></iframe></iframe></iframe></iframe></iframe></iframe></iframe></iframe></iframe></iframe></iframe></iframe></iframe></iframe></iframe></iframe></iframe></iframe></iframe></iframe></iframe></iframe></iframe></iframe></iframe></iframe></iframe></iframe></iframe></iframe></iframe></iframe></iframe></iframe></iframe></iframe></iframe></iframe></iframe>

#### Example

Suppose a file A contained the following fragment:

<iframe sandbox="allow-same-origin allow-forms" src=B></iframe>

Suppose that file B contained an iframe also:

```
<iframe sandbox="allow-scripts" src=C></iframe>
```

Further, suppose that file C contained a link:

<a href=D>Link</a>

For this example, suppose all the files were served as  $\frac{\text{text/html}^{p1424}}{\text{text/html}^{p1424}}$ .

Page C in this scenario has all the sandboxing flags set. Scripts are disabled, because the <u>iframe<sup>p387</sup></u> in A has scripts disabled, and this overrides the <u>allow-scripts<sup>p907</sup></u> keyword set on the <u>iframe<sup>p387</sup></u> in B. Forms are also disabled, because the inner <u>iframe<sup>p387</sup></u> (in B) does not have the <u>allow-forms<sup>p907</sup></u> keyword set.

Suppose now that a script in A removes all the <u>sandbox<sup>p392</sup></u> attributes in A and B. This would change nothing immediately. If the user clicked the link in C, loading page D into the <u>iframe<sup>p387</sup></u> in B, page D would now act as if the <u>iframe<sup>p387</sup></u> in B had the <u>allow-same-origin<sup>p907</sup></u> and <u>allow-forms<sup>p907</sup></u> keywords set, because that was the state of the <u>content navigable<sup>p981</sup></u> in the <u>iframe<sup>p387</sup></u> in A when page B was loaded.

Generally speaking, dynamically removing or changing the <u>sandbox<sup>p392</sup></u> attribute is ill-advised, because it can make it quite hard to reason about what will be allowed and what will not.

The **allow** attribute, when specified, determines the <u>container policy</u> that will be used when the <u>permissions policy</u><sup>p129</sup> for a <u>Document</u><sup>p128</sup> in the <u>iframe</u><sup>p387</sup>'s <u>content navigable</u><sup>p981</sup> is initialized. Its value must be a <u>serialized permissions policy</u>. [PERMISSIONSPOLICY]<sup>p1460</sup>

#### Example

In this example, an <u>iframe<sup>p387</sup></u> is used to embed a map from an online navigation service. The <u>allow<sup>p394</sup></u> attribute is used to enable the Geolocation API within the nested context.

<iframe src="https://maps.example.com/" allow="geolocation"></iframe></iframe></iframe>

The **allowfullscreen** attribute is a <u>boolean attribute<sup>p73</sup></u>. When specified, it indicates that <u>Document<sup>p128</sup></u> objects in the <u>iframe<sup>p387</sup></u> element's <u>content navigable<sup>p981</sup></u> will be initialized with a <u>permissions policy<sup>p129</sup></u> which allows the "fullscreen" feature to be used from any <u>origin<sup>p890</sup></u>. This is enforced by the <u>process permissions policy attributes</u> algorithm. [PERMISSIONSPOLICY]<sup>p1460</sup>

#### Example

Here, an <u>iframe<sup>p387</sup></u> is used to embed a player from a video site. The <u>allowfullscreen<sup>p394</sup></u> attribute is needed to enable the player to show its video fullscreen.

```
<article>
<header>
<img src="/usericons/1627591962735"> <b>Fred Flintstone</b>
<a href="/posts/3095182851" rel=bookmark>12:44</a> - <a href="#acl-3095182851">Private
Post</a>
</header>
Check out my new ride!
<iiframe src="https://video.example.com/embed?id=92469812" allowfullscreen></iframe>
</article>
```

# Note

Neither <u>allow<sup>p394</sup></u> nor <u>allowfullscreen<sup>p394</sup></u> can grant access to a feature in an <u>iframe<sup>p387</sup></u> element's <u>content navigable<sup>p981</sup></u> if the element's <u>node document</u> is not already allowed to use that feature.

To determine whether a <u>Document p128</u> object document is **allowed to use** the policy-controlled-feature feature, run these steps:

- 1. If *document*'s <u>browsing context<sup>p988</sup></u> is null, then return false.
- 2. If *document* is not <u>fully active <sup>p992</sup></u>, then return false.
- 3. If the result of running is feature enabled in document for origin on feature, document, and document's origin is "Enabled", then return true.
- 4. Return false.

# Warning!

Because they only influence the <u>permissions policy</u><sup>p129</sup> of the <u>content navigable</u><sup>p981</sup>'s <u>active document</u><sup>p978</sup>, the allow<sup>p394</sup> and allowfullscreen<sup>p394</sup> attributes only take effect when the <u>content navigable<sup>p981</sup></u> of the <u>iframe</u><sup>p387</sup> is <u>navigated</u><sup>p1003</sup>. Adding or removing them has no effect on an already-loaded document.

The <u>iframe <sup>p387</sup></u> element supports <u>dimension attributes <sup>p474</sup></u> for cases where the embedded content has specific dimensions (e.g. ad units have well-defined dimensions).

An <u>iframe<sup>p387</sup></u> element never has <u>fallback content<sup>p148</sup></u>, as it will always <u>create a new child navigable<sup>p981</sup></u>, regardless of whether the specified initial contents are successfully used.

The **referrerpolicy** attribute is a <u>referrer policy attribute</u><sup>p98</sup>. Its purpose is to set the <u>referrer policy</u> used when <u>processing the iframe</u> <u>attributes</u><sup>p390</sup>. [REFERRERPOLICY]<sup>p1461</sup>

The **loading** attribute is a <u>lazy loading attribute<sup>p100</sup></u>. Its purpose is to indicate the policy for loading <u>iframe<sup>p387</sup></u> elements that are outside the viewport.

When the <u>loading</u><sup>p395</sup> attribute's state is changed to the <u>Eager</u><sup>p100</sup> state, the user agent must run these steps:

- 1. Let resumptionSteps be the <u>iframe<sup>p387</sup></u> element's <u>lazy load resumption steps<sup>p100</sup></u>.
- 2. If resumptionSteps is null, then return.
- 3. Set the <u>iframe p387</u>'s lazy load resumption steps p100 to null.
- 4. Invoke resumptionSteps.

Descendants of <u>iframe<sup>p387</sup></u> elements represent nothing. (In legacy user agents that do not support <u>iframe<sup>p387</sup></u> elements, the contents would be parsed as markup that could act as fallback content.)

# Note

The <u>HTML parser<sup>p1252</sup></u> treats markup inside <u>iframe<sup>p387</sup></u> elements as text.

The IDL attributes src, srcdoc, name, sandbox, and allow must reflect<sup>p102</sup> the respective content attributes of the same name.

The supported tokens for sandbox<sup>p395</sup>'s DOMTokenList are the allowed values defined in the sandbox<sup>p392</sup> attribute and supported by the user agent.

The **allowFullscreen** IDL attribute must reflect<sup>p102</sup> the <u>allowfullscreen</u><sup>p394</sup> content attribute.

The **referrerPolicy** IDL attribute must reflect<sup>p102</sup> the referrerpolicy<sup>p395</sup> content attribute, limited to only known values<sup>p103</sup>

The **loading** IDL attribute must reflect<sup>p102</sup> the **loading**<sup>p395</sup> content attribute, limited to only known values<sup>p103</sup>.

The **contentDocument** getter steps are to return the <u>this</u>'s <u>content document</u><sup>p981</sup>.

The contentWindow getter steps are to return this's content window p981.

#### Example

Here is an example of a page using an <u>iframe<sup>p387</sup></u> to include advertising from an advertising broker:

<iframe src="https://ads.example.com/?customerid=923513721&amp;format=banner"
width="468" height="60"></iframe>

# 4.8.6 The embed element § p39

MDN MDN

Categories<sup>p144</sup>:

Flow content<sup>p147</sup>. Phrasing content<sup>p148</sup>. Embedded content<sup>p148</sup>. Interactive content<sup>p148</sup>. Palpable content<sup>p148</sup>.

# Contexts in which this element can be used<sup>p144</sup>:

Where <u>embedded content</u><sup>p148</sup> is expected.

# Content model<sup>p144</sup>:

Nothing<sup>p146</sup>.

# Tag omission in text/html<sup>p144</sup>:

No end tag  $p^{1243}$ .

# Content attributes<sup>p144</sup>:

Global attributes<sup>p152</sup> src<sup>p396</sup> — Address of the resource type<sup>p396</sup> — Type of embedded resource width<sup>p474</sup> — Horizontal dimension height<sup>p474</sup> — Vertical dimension Any other attribute that has no namespace (see prose).

# Accessibility considerations<sup>p145</sup>:

For authors. For implementers.

# DOM interface<sup>p145</sup>:

```
(IDL [Exposed=Window]
interface HTMLEmbedElement : HTMLElement {
   [HTMLConstructor] constructor();
   [CEReactions] attribute USVString src;
   [CEReactions] attribute DOMString type;
   [CEReactions] attribute DOMString width;
   [CEReactions] attribute DOMString height;
   Document? getSVGDocument();
   // also_has_obsolete_members
 };
```

The embed<sup>p396</sup> element provides an integration point for an external application or interactive content.

The **src** attribute gives the <u>URL</u> of the resource being embedded. The attribute, if present, must contain a <u>valid non-empty URL</u> potentially surrounded by spaces<sup>p95</sup>.

If the itemprop<sup>p789</sup> attribute is specified on an embed<sup>p396</sup> element, then the src<sup>p396</sup> attribute must also be specified.

The **type** attribute, if present, gives the <u>MIME type</u> by which the plugin to instantiate is selected. The value must be a <u>valid MIME type</u> string. If both the <u>type<sup>p396</sup></u> attribute and the <u>src<sup>p396</sup></u> attribute are present, then the <u>type<sup>p396</sup></u> attribute must specify the same type as the <u>explicit Content-Type metadata<sup>p97</sup></u> of the resource given by the <u>src<sup>p396</sup></u> attribute.

While any of the following conditions are occurring, any <u>plugin<sup>p46</sup></u> instantiated for the element must be removed, and the <u>embed<sup>p396</sup></u> element <u>represents<sup>p139</sup></u> nothing:

- The element has neither a  $\underline{src}^{p396}$  attribute nor a  $\underline{type}^{p396}$  attribute.
- The element has a media element<sup>p411</sup> ancestor.
- The element has an ancestor object<sup>p398</sup> element that is not showing its fallback content<sup>p148</sup>.

An <u>embed <sup>p396</sup></u> element is said to be **potentially active** when the following conditions are all met simultaneously:

- The element is in a document or was in a document the last time the event loop<sup>p104</sup> reached step 1<sup>p107</sup>.
- The element's <u>node document</u> is <u>fully active</u><sup>p992</sup>.
- The element has either a <u>src<sup>p396</sup></u> attribute set or a <u>type<sup>p396</sup></u> attribute set (or both).
- The element's <u>src<sup>p396</sup></u> attribute is either absent or its value is not the empty string.
- The element is not a descendant of a media element<sup>p411</sup>.
- The element is not a descendant of an <u>object<sup>p398</sup></u> element that is not showing its <u>fallback content<sup>p148</sup></u>.
- The element is <u>being rendered place</u>, or was <u>being rendered place</u> the last time the <u>event loop place</u> reached <u>step 1 place</u>.

Whenever an <u>embed<sup>p396</sup></u> element that was not <u>potentially active<sup>p397</sup></u> becomes <u>potentially active<sup>p397</sup></u>, and whenever a <u>potentially</u> active<sup>p397</sup> embed<sup>p396</sup> element that is remaining <u>potentially active<sup>p397</sup></u> and has its <u>src<sup>p396</sup></u> attribute set, changed, or removed or its <u>type<sup>p396</sup></u> attribute set, changed, or removed, the user agent must <u>queue an element task<sup>p1107</sup></u> on the **embed task source** given the element to run the embed element setup steps<sup>p397</sup> for that element.

**The embed element setup steps** for a given <u>embed <sup>p396</sup></u> element *element* are as follows:

- 1. If another <u>task<sup>p1105</sup></u> has since been queued to run <u>the embed element setup steps<sup>p397</sup></u> for *element*, then return.
- 2. If *element* has a  $src^{p396}$  attribute set, then:
  - Let *url* be the result of <u>encoding-parsing a URL<sup>p96</sup></u> given *element*'s <u>src<sup>p396</sup></u> attribute's value, relative to *element*'s <u>node document</u>.
  - 2. If *url* is failure, then return.
  - Let request be a new request whose URL is url, client is element's node document's relevant settings object<sup>p1071</sup>, destination is "embed", credentials mode is "include", mode is "navigate", initiator type is "embed", and whose use-URL-credentials flag is set.
  - 4. <u>Fetch request, with processResponse</u> set to the following steps given response response:
    - If another task<sup>p1105</sup> has since been queued to run the embed element setup steps<sup>p397</sup> for element, then return.
    - 2. If *response* is a <u>network error</u>, then <u>fire an event</u> named <u>load</u><sup>p1451</sup> at *element*, and return.
    - 3. Let type be the result of determining the type of content  $p^{398}$  given element and response.
    - 4. Switch on *type*:
      - ⇔ null
- 1. <u>Display no plugin<sup>p398</sup></u> for *element*.
- → Otherwise
  - If element's content navigable<sup>p981</sup> is null, then create a new child navigable<sup>p981</sup> for element.
  - Navigate<sup>p1003</sup> element's content navigable<sup>p981</sup> to response's URL using element's node document, with <u>response<sup>p1003</sup></u> set to response, and <u>historyHandling<sup>p1003</sup></u> set to "replace<sup>p1003</sup>".

# Note

element's <u>src<sup>p396</sup></u> attribute does not get updated if the <u>content navigable<sup>p981</sup></u> gets further navigated to other locations.

3. *element* now <u>represents<sup>p139</sup></u> its <u>content navigable<sup>p981</sup></u>.

Fetching the resource must <u>delay the load event<sup>p1340</sup></u> of *element*'s <u>node document</u>.

3. Otherwise, display no plugin<sup>p398</sup> for element.

To determine the **type of the content** given an <u>embed</u><sup>p396</sup> element *element* and a <u>response</u> *response*, run the following steps:

- If *element* has a <u>type<sup>p396</sup></u> attribute, and that attribute's value is a type that a <u>plugin<sup>p46</sup></u> supports, then return the value of the <u>type<sup>p396</sup></u> attribute.
- If the <u>path</u> component of *response*'s <u>url</u> matches a pattern that a <u>plugin<sup>p46</sup></u> supports, then return the type that that plugin can handle.

Example

For example, a plugin might say that it can handle URLs with <u>path</u> components that end with the four character string ".swf".

- 3. If response has explicit Content-Type metadata<sup>p97</sup>, and that value is a type that a plugin<sup>p46</sup> supports, then return that value.
- 4. Return null.

# Note

It is intentional that the above algorithm allows response to have a non-ok status. This allows servers to return data for plugins even with error responses (e.g., HTTP 500 Internal Server Error codes can still contain plugin data).

To **display no plugin** for an <u>embed <sup>p396</sup></u> element *element*:

- 1. <u>Destroy a child navigable <sup>p984</sup></u> given *element*.
- 2. Display an indication that no <u>plugin<sup>p46</sup></u> could be found for *element*, as the contents of *element*.
- 3. *element* now <u>represents</u><sup>p139</sup> nothing.

# Note

The <u>embed <sup>p396</sup></u> element has no <u>fallback content <sup>p148</sup></u>; its descendants are ignored.

Whenever an <u>embed  $p^{396}$ </u> element that was <u>potentially active  $p^{397}$ </u> stops being <u>potentially active  $p^{397}$ </u>, any <u>plugin  $p^{46}$ </u> that had been instantiated for that element must be unloaded.

The embed p396 element potentially delays the load event p391.

The <u>embed p396</u> element supports <u>dimension attributes p474</u>.

The IDL attributes **src** and **type** each must reflect<sup>p102</sup> the respective content attributes of the same name.

<b>4.8.7 The object element</b> $s^{p39}_{8}$		
Categories <sup>p144</sup> :		
<u>Flow content<sup>p147</sup></u> .		
Phrasing content <sup>p148</sup> .		
Embedded content <sup>p148</sup> .		
Listed <sup>p510</sup> form-associated element <sup>p510</sup> .		
Palpable content <sup>p148</sup> .		
Contexts in which this element can be used <sup>p144</sup> :		
Where <u>embedded content<sup>p148</sup></u> is expected.		

#### Content model<sup>p144</sup>:

Transparent<sup>p149</sup>.

#### Tag omission in text/html<sup>p144</sup>:

Neither tag is omissible.

# Content attributes<sup>p144</sup>:

<u>Global attributes</u><sup>p152</sup>

data<sup>p399</sup> — Address of the resource

type<sup>p399</sup> — Type of embedded resource

name<sup>p399</sup> — Name of <u>content navigable<sup>p981</sup></u>

 $form^{p593}$  — Associates the element with a  $form^{p510}$  element

width<sup>p474</sup> — Horizontal dimension

height<sup>p474</sup> — Vertical dimension

## Accessibility considerations<sup>p145</sup>:

For authors.

For implementers.

# DOM interface<sup>p145</sup>:

```
( IDL
    [Exposed=Window]
    interface HTMLObjectElement : HTMLElement {
       [HTMLConstructor] constructor();
       [CEReactions] attribute USVString data;
       [CEReactions] attribute DOMString type;
       [CEReactions] attribute DOMString name;
       readonly attribute HTMLFormElement? form;
       [CEReactions] attribute DOMString width;
       [CEReactions] attribute DOMString height;
       readonly attribute Document? contentDocument;
       readonly attribute <u>WindowProxy</u>? contentWindow;
       Document? getSVGDocument();
       readonly attribute boolean willValidate;
       readonly attribute ValidityState validity;
       readonly attribute DOMString validationMessage;
       boolean checkValidity();
       boolean reportValidity();
       undefined setCustomValidity(DOMString error);
       // also has obsolete members
    };
```

Depending on the type of content instantiated by the object<sup>p398</sup> element, the node also supports other interfaces.

The <u>object  $p^{398}$ </u> element can represent an external resource, which, depending on the type of the resource, will either be treated as an image or as a <u>child navigable  $p^{981}$ </u>.

The **data** attribute specifies the <u>URL</u> of the resource. It must be present, and must contain a <u>valid non-empty URL potentially</u> surrounded by spaces<sup>p95</sup>.

The **type** attribute, if present, specifies the type of the resource. If present, the attribute must be a valid MIME type string.

The name attribute, if present, must be a valid navigable target name  $p^{985}$ . The given value is used to name the element's <u>content</u> navigable  $p^{981}$ , if applicable, and if present when the element's <u>content navigable  $p^{981}$ </u> is <u>created  $p^{981}$ </u>.

Whenever one of the following conditions occur:

- the element is created,
- the element is popped off the stack of open elements <sup>p1267</sup> of an HTML parser<sup>p1252</sup> or XML parser<sup>p1365</sup>,

- the element is not on the stack of open elements<sup>p1267</sup> of an <u>HTML parser<sup>p1252</sup></u> or <u>XML parser<sup>p1365</sup></u>, and it is either inserted into a document<sup>p46</sup> or removed from a document<sup>p46</sup>,
- the element's node document changes whether it is fully active p992,
- one of the element's ancestor object<sup>p398</sup> elements changes to or from showing its fallback content<sup>p148</sup>
- the element's <u>classid</u><sup>p1409</sup> attribute is set, changed, or removed,
- the element's <u>classid<sup>p1499</sup></u> attribute is not present, and its <u>data<sup>p399</sup></u> attribute is set, changed, or removed,
- neither the element's <u>classid<sup>p1409</sup></u> attribute nor its <u>data<sup>p399</sup></u> attribute are present, and its <u>type<sup>p399</sup></u> attribute is set, changed, or removed,
- the element changes from being rendered<sup>p1369</sup> to not being rendered, or vice versa,

...the user agent must <u>queue an element task<sup>p1107</sup></u> on the <u>DOM manipulation task source<sup>p1115</sup></u> given the <u>object<sup>p398</sup></u> element to run the following steps to (re)determine what the <u>object<sup>p398</sup></u> element represents. This <u>task<sup>p1105</sup></u> being <u>queued<sup>p1106</sup></u> or actively running must <u>delay the load event<sup>p1340</sup></u> of the element's <u>node document</u>.

1. If the user has indicated a preference that this <u>object<sup>p398</sup></u> element's <u>fallback content<sup>p148</sup></u> be shown instead of the element's usual behavior, then jump to the step below labeled *fallback*.

# Note

For example, a user could ask for the element's <u>fallback content</u>  $p^{148}$  to be shown because that content uses a format that the user finds more accessible.

- 2. If the element has an ancestor media element<sup>p411</sup>, or has an ancestor <u>object<sup>p398</sup></u> element that is *not* showing its <u>fallback</u> content<sup>p148</sup>, or if the element is not <u>in a document</u> whose <u>browsing context<sup>p398</sup></u> is non-null, or if the element's <u>node document</u> is not <u>fully active<sup>p992</sup></u>, or if the element is still in the <u>stack of open elements<sup>p1267</sup></u> of an <u>HTML parser<sup>p1252</sup></u> or <u>XML parser<sup>p1365</sup></u>, or if the element is not <u>being rendered<sup>p1369</sup></u>, then jump to the step below labeled *fallback*.
- 3. If the data<sup>p399</sup> attribute is present and its value is not the empty string, then:
  - 1. If the <u>type<sup>p399</sup></u> attribute is present and its value is not a type that the user agent supports, then the user agent may jump to the step below labeled *fallback* without fetching the content to examine its real type.
  - Let url be the result of <u>encoding-parsing a URL<sup>p96</sup></u> given the <u>data<sup>p399</sup></u> attribute's value, relative to the element's <u>node document</u>.
  - 3. If *url* is failure, then <u>fire an event</u> named <u>error<sup>p1451</sup></u> at the element and jump to the step below labeled *fallback*.
  - 4. Let request be a new request whose URL is url, client is the element's node document's relevant settings object<sup>p1071</sup>, destination is "object", credentials mode is "include", mode is "navigate", initiator type is "object", and whose use-URL-credentials flag is set.
  - 5. Fetch request.

Fetching the resource must <u>delay the load event  $p^{1340}$ </u> of the element's <u>node document</u> until the <u>task  $p^{1105}$ </u> that is <u>queued  $p^{1106}$ </u> by the <u>networking task source  $p^{1115}$ </u> once the resource has been fetched (defined next) has been run.

- 6. If the resource is not yet available (e.g. because the resource was not available in the cache, so that loading the resource required making a request over the network), then jump to the step below labeled *fallback*. The <u>task<sup>p1105</sup></u> that is <u>queued<sup>p1106</sup></u> by the <u>networking task source<sup>p1115</sup></u> once the resource is available must restart this algorithm from this step. Resources can load incrementally; user agents may opt to consider a resource "available" whenever enough data has been obtained to begin processing the resource.
- If the load failed (e.g. there was an HTTP 404 error, there was a DNS error), fire an event named error<sup>p1451</sup> at the element, then jump to the step below labeled *fallback*.
- 8. Determine the *resource type*, as follows:
  - 1. Let the *resource type* be unknown.
  - If the user agent is configured to strictly obey Content-Type headers for this resource, and the resource has associated Content-Type metadata<sup>p97</sup>, then let the *resource type* be the type specified in the resource's Content-Type metadata<sup>p97</sup>, and jump to the step below labeled *handler*.

#### ▲Warning!

This can introduce a vulnerability, wherein a site is trying to embed a resource that uses a particular type, but the remote site overrides that and instead furnishes the user agent with a resource that triggers a different type of content with different security characteristics.

3. Run the appropriate set of steps from the following list:

#### → If the resource has associated Content-Type metadata<sup>p97</sup>

- 1. Let *binary* be false.
- If the type specified in the resource's Content-Type metadata<sup>p97</sup> is "text/plain", and the result of applying the rules for distinguishing if a resource is text or binary to the resource is that the resource is not text/plain, then set binary to true.
- If the type specified in the resource's Content-Type metadata<sup>p97</sup> is "application/ octet-stream", then set binary to true.
- If *binary* is false, then let the *resource type* be the type specified in <u>the resource's</u> <u>Content-Type metadata<sup>p97</sup></u>, and jump to the step below labeled *handler*.
- If there is a <u>type<sup>p399</sup></u> attribute present on the <u>object<sup>p398</sup></u> element, and its value is not <u>application/octet-stream</u>, then run the following steps:
  - If the attribute's value is a type that starts with "image/" that is not also an XML MIME type, then let the *resource type* be the type specified in that type<sup>p399</sup> attribute.
  - 2. Jump to the step below labeled handler.

#### ↔ Otherwise, if the resource does not have associated Content-Type metadata<sup>p97</sup>

 If there is a <u>type<sup>p399</sup></u> attribute present on the <u>object<sup>p398</sup></u> element, then let the *tentative* type be the type specified in that <u>type<sup>p399</sup></u> attribute.

Otherwise, let *tentative type* be the <u>computed type of the resource</u>.

- If tentative type is not application/octet-stream, then let resource type be tentative type and jump to the step below labeled handler.
- 4. If applying the <u>URL parser</u> algorithm to the <u>URL</u> of the specified resource (after any redirects) results in a <u>URL record</u> whose <u>path</u> component matches a pattern that a <u>plugin<sup>p46</sup></u> supports, then let *resource type* be the type that that plugin can handle.

#### Example

For example, a plugin might say that it can handle resources with <u>path</u> components that end with the four character string ".swf".

# Note

It is possible for this step to finish, or for one of the substeps above to jump straight to the next step, with resource type still being unknown. In both cases, the next step will trigger fallback.

- 9. Handler: Handle the content as given by the first of the following cases that matches:
  - → If the resource type is an XML MIME type, or if the resource type does not start with "image/"
    If the object<sup>p398</sup> element's content navigable<sup>p981</sup> is null, then create a new child navigable<sup>p981</sup> for the
    element.

Let *response* be the <u>response</u> from <u>fetch</u>.

If response's <u>URL</u> does not <u>match about:blank<sup>p95</sup></u>, then <u>navigate<sup>p1003</sup></u> the element's <u>content navigable<sup>p981</sup></u> to response's <u>URL</u> using the element's <u>node document</u>, with <u>historyHandling<sup>p1003</sup></u> set to "<u>replace<sup>p1003</sup></u>".

# Note

The data<sup>p399</sup> attribute of the object<sup>p398</sup> element doesn't get updated if the content navigable<sup>p981</sup> gets

further <u>navigated</u><sup>p1003</sup> to other locations.

The object p398 element represents p139 its content navigable p981.

→ If the resource type starts with "image/", and support for images has not been disabled Destroy a child navigable<sup>p984</sup> given the <u>object<sup>p398</sup></u> element.

Apply the image sniffing rules to determine the type of the image.

The <u>object<sup>p398</sup></u> element <u>represents<sup>p139</sup></u> the specified image.

If the image cannot be rendered, e.g. because it is malformed or in an unsupported format, jump to the step below labeled *fallback*.

#### → Otherwise

The given *resource type* is not supported. Jump to the step below labeled *fallback*.

# Note

If the previous step ended with the resource type being unknown, this is the case that is triggered.

- 10. The element's contents are not part of what the **object**<sup>p398</sup> element represents.
- 11. If the <u>object<sup>p398</sup></u> element does not represent its <u>content navigable<sup>p981</sup></u>, then once the resource is completely loaded, <u>queue an element task<sup>p1107</sup></u> on the <u>DOM manipulation task source<sup>p1115</sup></u> given the <u>object<sup>p398</sup></u> element to fire an event named <u>load<sup>p1451</sup></u> at the element.

#### Note

If the element does represent its <u>content navigable<sup>p981</sup></u>, then an analogous task will be queued when the created <u>Document<sup>p128</sup></u> is <u>completely finished loading<sup>p1052</sup></u>.

- 12. Return.
- Fallback: The <u>object<sup>p398</sup></u> element <u>represents<sup>p139</sup></u> the element's children. This is the element's <u>fallback content<sup>p148</sup></u>. <u>Destroy a</u> <u>child navigable<sup>p984</sup></u> given the element.

Due to the algorithm above, the contents of  $\underline{object^{p398}}$  elements act as <u>fallback content^{p148}</u>, used only when referenced resources can't be shown (e.g. because it returned a 404 error). This allows multiple  $\underline{object^{p398}}$  elements to be nested inside each other, targeting multiple user agents with different capabilities, with the user agent picking the first one it supports.

The <u>object<sup>p398</sup></u> element <u>potentially delays the load event<sup>p391</sup></u>.

The form<sup>p593</sup> attribute is used to explicitly associate the object<sup>p398</sup> element with its form owner<sup>p593</sup>.

The <u>object<sup>p398</sup></u> element supports <u>dimension attributes<sup>p474</sup></u>.

The IDL attributes data, type, and name each must reflect<sup>p102</sup> the respective content attributes of the same name.

The contentDocument getter steps are to return this's content document<sup>p981</sup>.

The **contentWindow** getter steps are to return <u>this</u>'s <u>content window</u><sup>p981</sup>.

The <u>willValidate<sup>p620</sup></u>, <u>validity<sup>p621</sup></u>, and <u>validationMessage<sup>p623</sup></u> attributes, and the <u>checkValidity()<sup>p622</sup></u>, <u>reportValidity()<sup>p622</sup></u>, and <u>setCustomValidity()<sup>p620</sup></u> methods, are part of the <u>constraint validation API<sup>p620</sup></u>. The <u>form<sup>p595</sup></u> IDL attribute is part of the element's forms API.

# Example

In this example, an HTML page is embedded in another using the object p398 element.

```
<figure>
<object data="clock.html"></object>
<figcaption>My HTML Clock</figcaption>
```

# 4.8.8 The video element § P40

#### Categories<sup>p144</sup>:

Elow content<sup>p147</sup>. Phrasing content<sup>p148</sup>. Embedded content<sup>p148</sup>. If the element has a <u>controls<sup>p460</sup></u> attribute: <u>Interactive content<sup>p148</sup></u>. Palpable content<sup>p148</sup>.

# Contexts in which this element can be used<sup>p144</sup>:

Where embedded content<sup>p148</sup> is expected.

# Content model<sup>p144</sup>:

If the element has a  $src^{p413}$  attribute: zero or more  $track^{p408}$  elements, then  $transparent^{p149}$ , but with no media element descendants.

If the element does not have a  $src^{p413}$  attribute: zero or more  $source^{p339}$  elements, then zero or more  $track^{p408}$  elements, then  $transparent^{p149}$ , but with no media element<sup>p411</sup> descendants.

# Tag omission in text/html<sup>p144</sup>:

Neither tag is omissible.

# Content attributes p144:

Global attributes p152

<u>src<sup>p413</sup></u> — Address of the resource

crossorigin<sup>p413</sup> — How the element handles crossorigin requests

poster<sup>p404</sup> — Poster frame to show prior to video playback

preload<sup>p426</sup> — Hints how much buffering the media resource<sup>p412</sup> will likely need

autoplay  $p^{p432}$  — Hint that the media resource  $p^{p412}$  can be started automatically when the page is loaded

playsinline<sup>p404</sup> — Encourage the user agent to display video content within the element's playback area

<u>loop <sup>p429</sup></u> — Whether to loop the <u>media resource</u> <sup>p412</sup>

 $muted^{p462}$  — Whether to mute the media resource<sup>p412</sup> by default

<u>controls</u><sup>p460</sup> — Show user agent controls

width<sup>p474</sup> — Horizontal dimension

height <sup>p474</sup> — Vertical dimension

#### Accessibility considerations<sup>p145</sup>:

For authors. For implementers.

# DOM interface<sup>p145</sup>:

```
(IDL [Exposed=Window]
interface HTMLVideoElement : HTMLMediaElement {
   [HTMLConstructor] constructor();
   [CEReactions] attribute unsigned long width;
   [CEReactions] attribute unsigned long videoWidth;
   readonly attribute unsigned long videoWidth;
   readonly attribute unsigned long videoHeight;
   [CEReactions] attribute USVString poster;
   [CEReactions] attribute boolean playsInline;
  };
```

A <u>video</u><sup>p403</sup> element is used for playing videos or movies, and audio files with captions.

Content may be provided inside the <u>video<sup>p403</sup></u> element. User agents should not show this content to the user; it is intended for older web browsers which do not support <u>video<sup>p403</sup></u>, so that text can be shown to the users of these older browsers informing them of how to

MDN

access the video contents.

#### Note

In particular, this content is not intended to address accessibility concerns. To make video content accessible to the partially sighted, the blind, the hard-of-hearing, the deaf, and those with other physical or cognitive disabilities, a variety of features are available. Captions can be provided, either embedded in the video stream or as external files using the track<sup>p408</sup> element. Signanguage tracks can be embedded in the video stream. Audio descriptions can be embedded in the video stream or in text form using a <u>WebVTT file</u> referenced using the track<sup>p408</sup> element and synthesized into speech by the user agent. WebVTT can also be used to provide chapter titles. For users who would rather not use a media element at all, transcripts or other textual alternatives can be provided by simply linking to them in the prose near the video<sup>p403</sup> element. [WEBVTT]<sup>p1464</sup>

The <u>video</u><sup>p403</sup> element is a <u>media element</u><sup>p411</sup> whose <u>media data</u><sup>p412</sup> is ostensibly video data, possibly with associated audio data.

The  $src^{p413}$ ,  $crossorigin^{p413}$ ,  $preload^{p426}$ ,  $autoplay^{p432}$ ,  $loop^{p429}$ ,  $muted^{p462}$ , and  $controls^{p460}$  attributes are the attributes common to all media elements  $p^{p412}$ .

The **poster** attribute gives the <u>URL</u> of an image file that the user agent can show while no video data is available. The attribute, if present, must contain a <u>valid non-empty URL potentially surrounded by spaces<sup>p95</sup></u>.

If the specified resource is to be used, then, when the element is created or when the <u>poster</u><sup>p404</sup> attribute is set, changed, or removed, the user agent must run the following steps to determine the element's **poster frame** (regardless of the value of the element's <u>show</u> <u>poster flag</u><sup>p428</sup>):

- If there is an existing instance of this algorithm running for this <u>video <sup>p403</sup></u> element, abort that instance of this algorithm without changing the <u>poster frame <sup>p404</sup></u>.
- 2. If the poster <sup>p404</sup> attribute's value is the empty string or if the attribute is absent, then there is no poster frame <sup>p404</sup>; return.
- Let *url* be the result of <u>encoding-parsing a URL<sup>p96</sup></u> given the <u>poster<sup>p404</sup></u> attribute's value, relative to the element's <u>node</u> <u>document</u>.
- 4. If *url* is failure, then return. Note *There is no poster frame*<sup>p404</sup>.
- Let request be a new request whose URL is url, client is the element's node document's relevant settings object<sup>p1071</sup>, destination is "image", initiator type is "video", credentials mode is "include", and whose use-URL-credentials flag is set.
- 6. Fetch request. This must delay the load event<sup>p1340</sup> of the element's node document.
- 7. If an image is thus obtained, the poster frame p404 is that image. Otherwise, there is no poster frame p404.

#### Note

The image given by the **poster<sup>p404</sup>** attribute, the poster frame<sup>p404</sup>, is intended to be a representative frame of the video (typically one of the first non-blank frames) that gives the user an idea of what the video is like.

The **playsinline** attribute is a <u>boolean attribute<sup>p73</sup></u>. If present, it serves as a hint to the user agent that the video ought to be displayed "inline" in the document by default, constrained to the element's playback area, instead of being displayed fullscreen or in an independent resizable window.

#### Note

The absence of the playsinline<sup>p404</sup> attribute does not imply that the video will display fullscreen by default. Indeed, most user agents have chosen to play all videos inline by default, and in such user agents the playsinline<sup>p404</sup> attribute has no effect.

A video<sup>p403</sup> element represents what is given for the first matching condition in the list below:

→ When no video data is available (the element's <u>readyState<sup>p432</sup></u> attribute is either <u>HAVE\_NOTHING<sup>p430</sup></u>, or <u>HAVE\_METADATA<sup>p430</sup></u> but no video data has yet been obtained at all, or the element's <u>readyState<sup>p432</sup></u> attribute is any subsequent value but the <u>media resource<sup>p412</sup></u> does not have a video channel)

The <u>video<sup>p403</sup></u> element <u>represents<sup>p139</sup></u> its <u>poster frame<sup>p404</sup></u>, if any, or else <u>transparent black</u> with no <u>natural dimensions</u>.

 $\Rightarrow$  When the video<sup>p403</sup> element is paused<sup>p432</sup>, the current playback position<sup>p428</sup> is the first frame of video, and the

element's show poster flag p428 is set

The <u>video</u><sup>p403</sup> element <u>represents</u><sup>p139</sup> its <u>poster frame</u><sup>p404</sup>, if any, or else the first frame of the video.

- → When the <u>video<sup>p403</sup></u> element is <u>paused<sup>p432</sup></u>, and the frame of video corresponding to the <u>current playback position<sup>p428</sup></u> is not available (e.g. because the video is seeking or buffering)
- → When the video<sup>p403</sup> element is neither potentially playing<sup>p433</sup> nor paused<sup>p432</sup> (e.g. when seeking or stalled) The video<sup>p403</sup> element represents<sup>p139</sup> the last frame of the video to have been rendered.
- $\hookrightarrow$  When the <u>video</u><sup>p403</sup> element is <u>paused</u><sup>p432</sup>

The <u>video<sup>p403</sup></u> element <u>represents<sup>p139</sup></u> the frame of video corresponding to the <u>current playback position<sup>p428</sup></u>.

 $\Rightarrow$  Otherwise (the <u>video</u><sup>p403</sup> element has a video channel and is <u>potentially playing</u><sup>p433</sup>)

The <u>video</u><sup>p403</sup> element <u>represents</u><sup>p139</sup> the frame of video at the continuously increasing <u>"current" position</u><sup>p428</sup>. When the <u>current</u> <u>playback position</u><sup>p428</sup> changes such that the last frame rendered is no longer the frame corresponding to the <u>current playback</u> <u>position</u><sup>p428</sup> in the video, the new frame must be rendered.

Frames of video must be obtained from the video track that was selected  $p^{445}$  when the event loop plue last reached step 1 plue.

# Note

Which frame in a video stream corresponds to a particular playback position is defined by the video stream's format.

The <u>video<sup>p403</sup></u> element also <u>represents<sup>p139</sup></u> any <u>text track cues<sup>p448</sup></u> whose <u>text track cue active flag<sup>p448</sup></u> is set and whose <u>text track<sup>p446</sup></u> is in the <u>showing<sup>p447</sup></u> mode, and any audio from the <u>media resource<sup>p412</sup></u>, at the <u>current playback position<sup>p428</sup></u>.

Any audio associated with the media resource<sup>p412</sup> must, if played, be played synchronized with the <u>current playback position<sup>p428</sup></u>, at the element's <u>effective media volume<sup>p461</sup></u>. The user agent must play the audio from audio tracks that were <u>enabled<sup>p445</sup></u> when the <u>event</u> <u>loop<sup>p1104</sup></u> last reached step 1.</u></sup>

In addition to the above, the user agent may provide messages to the user (such as "buffering", "no video loaded", "error", or more detailed information) by overlaying text or icons on the video or other areas of the element's playback area, or in another appropriate manner.

User agents that cannot render the video may instead make the element <u>represent<sup>p139</sup></u> a link to an external video playback utility or to the video data itself.

When a <u>video<sup>p403</sup></u> element's <u>media resource<sup>p412</sup></u> has a video channel, the element provides a <u>paint source</u> whose width is the <u>media</u> <u>resource<sup>p412</sup></u>'s <u>natural width<sup>p405</sup></u>, whose height is the <u>media resource<sup>p412</sup></u>'s <u>natural height<sup>p405</sup></u>, and whose appearance is the frame of video corresponding to the <u>current playback position<sup>p428</sup></u>, if that is available, or else (e.g. when the video is seeking or buffering) its previous appearance, if any, or else (e.g. because the video is still loading the first frame) blackness.

#### For web developers (non-normative)

video.videoWidth<sup>p405</sup>

#### video.videoHeight<sup>p405</sup>

These attributes return the natural dimensions of the video, or 0 if the dimensions are not known.

The **natural width** and **natural height** of the <u>media resource<sup>p412</sup></u> are the dimensions of the resource in <u>CSS pixels</u> after taking into account the resource's dimensions, aspect ratio, clean aperture, resolution, and so forth, as defined for the format used by the resource. If an anamorphic format does not define how to apply the aspect ratio to the video data's dimensions to obtain the "correct" dimensions, then the user agent must apply the ratio by increasing one dimension and leaving the other unchanged.

The **videoWidth** IDL attribute must return the <u>natural width<sup>p405</sup></u> of the video in <u>CSS pixels</u>. The **videoHeight** IDL attribute must return the <u>natural height<sup>p405</sup></u> of the video in <u>CSS pixels</u>. If the element's <u>readyState<sup>p432</sup></u> attribute is <u>HAVE\_NOTHING<sup>p430</sup></u>, then the attributes must return 0.

Whenever the <u>natural width<sup>p405</sup></u> or <u>natural height<sup>p405</sup></u> of the video changes (including, for example, because the <u>selected video track<sup>p445</sup></u> was changed), if the element's <u>readyState<sup>p432</sup></u> attribute is not <u>HAVE\_NOTHING<sup>p430</sup></u>, the user agent must <u>queue a media element task<sup>p412</sup></u> given the <u>media element<sup>p411</sup></u> to fire an event named <u>resize<sup>p464</sup></u> at the <u>media element<sup>p411</sup></u>.

The video<sup>p403</sup> element supports dimension attributes<sup>p474</sup>.

In the absence of style rules to the contrary, video content should be rendered inside the element's playback area such that the video

content is shown centered in the playback area at the largest possible size that fits completely within it, with the video content's aspect ratio being preserved. Thus, if the aspect ratio of the playback area does not match the aspect ratio of the video, the video will be shown letterboxed or pillarboxed. Areas of the element's playback area that do not contain the video represent nothing.

#### Note

In user agents that implement CSS, the above requirement can be implemented by using the <u>style rule suggested in the Rendering</u> section.<sup>p1388</sup>.

The <u>natural width</u> of a <u>video</u><sup>p403</sup> element's playback area is the <u>natural width</u> of the <u>poster frame</u><sup>p404</sup>, if that is available and the element currently <u>represents</u><sup>p139</sup> its poster frame; otherwise, it is the <u>natural width</u><sup>p405</sup> of the video resource, if that is available; otherwise the <u>natural width</u> is missing.

The <u>natural height</u> of a <u>video</u><sup>p403</sup> element's playback area is the <u>natural height</u> of the <u>poster frame</u><sup>p404</sup>, if that is available and the element currently <u>represents</u><sup>p139</sup> its poster frame; otherwise it is the <u>natural height</u><sup>p405</sup> of the video resource, if that is available; otherwise the <u>natural height</u> is missing.

The default object size is a width of 300 CSS pixels and a height of 150 CSS pixels. [CSSIMAGES]<sup>p1456</sup>

User agents should provide controls to enable or disable the display of closed captions, audio description tracks, and other additional data associated with the video stream, though such features should, again, not interfere with the page's normal rendering.

User agents may allow users to view the video content in manners more suitable to the user, such as fullscreen or in an independent resizable window. User agents may even trigger such a viewing mode by default upon playing a video, although they should not do so when the <u>playsinline<sup>p404</sup></u> attribute is specified. As with the other user interface features, controls to enable this should not interfere with the page's normal rendering unless the user agent is <u>exposing a user interface<sup>p460</sup></u>. In such an independent viewing mode, however, user agents may make full user interfaces visible, even if the <u>controls<sup>p460</sup></u> attribute is absent.

User agents may allow video playback to affect system features that could interfere with the user's experience; for example, user agents could disable screensavers while video playback is in progress.

The **poster** IDL attribute must reflect<sup>p102</sup> the poster<sup>p404</sup> content attribute.

The **playsInline** IDL attribute must <u>reflect<sup>p102</sup></u> the <u>playsinline<sup>p404</sup></u> content attribute.

# Example

This example shows how to detect when a video has failed to play correctly:

```
<script>
function failed(e) {
   // video playback failed - show a message saying why
  switch (e.target.error.code) {
     case e.target.error.MEDIA ERR ABORTED:
      alert('You aborted the video playback.');
      break;
    case e.target.error.MEDIA ERR NETWORK:
      alert('A network error caused the video download to fail part-way.');
      break:
     case e.target.error.MEDIA_ERR_DECODE:
      alert('The video playback was aborted due to a corruption problem or because the video used
features your browser did not support.');
      break;
     case e.target.error.MEDIA ERR SRC NOT SUPPORTED:
      alert('The video could not be loaded, either because the server or network failed or because
the format is not supported.');
      break;
     default:
      alert('An unknown error occurred.');
      break;
   }
```

```
}
</script>
<video src="tgif.vid" autoplay controls onerror="failed(event)"></video>
<a href="tgif.vid">Download the video file</a>.
```

# 4.8.9 The audio element §P40 Categories<sup>p144</sup>: Flow content<sup>p147</sup>. Phrasing content<sup>p148</sup>. Embedded content<sup>p148</sup>. If the element has a <u>controls p460</u> attribute: <u>Interactive content p148</u>. If the element has a <u>controls<sup>p460</sup></u> attribute: <u>Palpable content<sup>p148</sup></u>. Contexts in which this element can be used<sup>p144</sup>: Where embedded content<sup>p148</sup> is expected. Content model<sup>p144</sup>: If the element has a src<sup>p413</sup> attribute: zero or more track<sup>p498</sup> elements, then transparent<sup>p149</sup>, but with no media element<sup>p411</sup> descendants. If the element does not have a src<sup>p413</sup> attribute: zero or more source<sup>p339</sup> elements, then zero or more track<sup>p408</sup> elements, then transparent<sup>p149</sup>, but with no media element<sup>p411</sup> descendants. Tag omission in text/html<sup>p144</sup>: Neither tag is omissible. **Content attributes**<sup>p144</sup>: Global attributes<sup>p152</sup> <u>src<sup>p413</sup></u> — Address of the resource $crossorigin^{p413}$ — How the element handles crossorigin requests preload<sup>p426</sup> — Hints how much buffering the media resource<sup>p412</sup> will likely need autoplay<sup>p432</sup> — Hint that the media resource<sup>p412</sup> can be started automatically when the page is loaded $1000^{p429}$ — Whether to loop the media resource $p^{p412}$ $\underline{\mathsf{muted}}^{\mathsf{p462}}$ — Whether to mute the $\underline{\mathsf{media\ resource}}^{\mathsf{p412}}$ by default <u>controls</u><sup>p460</sup> — Show user agent controls Accessibility considerations<sup>p145</sup>: For authors. For implementers. DOM interface<sup>p145</sup>: ( IDL [Exposed=Window, LegacyFactoryFunction=Audio(optional DOMString src)] interface HTMLAudioElement : HTMLMediaElement { [HTMLConstructor] constructor(); };

An <u>audio<sup>p407</sup></u> element <u>represents<sup>p139</sup></u> a sound or audio stream.

Content may be provided inside the <u>audio<sup>p407</sup></u> element. User agents should not show this content to the user; it is intended for older web browsers which do not support <u>audio<sup>p407</sup></u>, so that text can be shown to the users of these older browsers informing them of how to access the audio contents.

# Note

In particular, this content is not intended to address accessibility concerns. To make audio content accessible to the deaf or to those with other physical or cognitive disabilities, a variety of features are available. If captions or a sign language video are available, the <u>video<sup>p403</sup></u> element can be used instead of the <u>audio<sup>p407</sup></u> element to play the audio, allowing users to enable the visual

alternatives. Chapter titles can be provided to aid navigation, using the  $track^{p408}$  element and a <u>WebVTT file</u>. And, naturally, transcripts or other textual alternatives can be provided by simply linking to them in the prose near the <u>audio</u><sup>p407</sup> element. [WEBVTT]<sup>p1464</sup>

The <u>audio  $p^{407}$ </u> element is a <u>media element  $p^{411}$ </u> whose <u>media data  $p^{412}$ </u> is ostensibly audio data.

The  $\underline{\operatorname{src}^{p413}}$ ,  $\underline{\operatorname{crossorigin}^{p413}}$ ,  $\underline{\operatorname{preload}^{p426}}$ ,  $\underline{\operatorname{autoplay}^{p432}}$ ,  $\underline{\operatorname{loop}^{p429}}$ ,  $\underline{\operatorname{muted}^{p462}}$ , and  $\underline{\operatorname{controls}^{p460}}$  attributes are the attributes common to all media elements  $\underline{}^{p412}$ .

# For web developers (non-normative)

# audio = new Audio<sup>p408</sup>([ url ])

Returns a new audio<sup>p407</sup> element, with the src<sup>p413</sup> attribute set to the value passed in the argument, if applicable.

A legacy factory function is provided for creating <u>HTMLAudioElement<sup>p407</sup></u> objects (in addition to the factory methods from DOM such as <u>createElement()</u>): <u>Audio(src)</u>. When invoked, the legacy factory function must perform the following steps:

- 1. Let *document* be the <u>current global object<sup>p1070</sup></u>'s <u>associated Document</u><sup>p915</sup>.
- 2. Let audio be the result of creating an element given document, audio<sup>p407</sup>, and the HTML namespace.
- 3. <u>Set an attribute value</u> for *audio* using "preload <sup>p426</sup>" and "auto <sup>p426</sup>".
- If src is given, then set an attribute value for audio using "src<sup>p413</sup>" and src. (This will cause the user agent to invoke<sup>p413</sup> the object's resource selection algorithm<sup>p417</sup> before returning.)
- 5. Return audio.

4.8.10 The track element S <sup>p40</sup>	
Categories <sup>p144</sup> :	
None.	
Contexts in which this element can be used <sup>p144</sup> :	
As a child of a media element <sup><math>p411</math></sup> , before any flow content <sup><math>p147</math></sup> .	
Content model <sup>p144</sup> :	
Nothing <sup>p146</sup> .	
Tag omission in text/html <sup>p144</sup> :	
No end tag <sup>p1243</sup> .	
Content attributes <sup>p144</sup> :	
Global attributes <sup>p152</sup>	
kind <sup>P409</sup> — The type of text track	
src <sup>p409</sup> — Address of the resource	
srclang <sup>p409</sup> — Language of the text track	
label <sup>p409</sup> — User-visible label	
default <sup><math>p410</math></sup> — Enable the track if no other <u>text track<sup><math>p446 is more suitable</math></sup></u>	
Accessibility considerations <sup>p145</sup> :	
For authors.	
For implementers.	
DOM interface <sup>p145</sup> :	
(IDL [Exposed=Window]	
<pre>interface HTMLTrackElement : HTMLElement {</pre>	
[HTMLConstructor] constructor();	
[CEReactions] attribute DOMString kind;	J

```
[CEReactions] attribute USVString src;
[CEReactions] attribute DOMString srclang;
[CEReactions] attribute DOMString label;
[CEReactions] attribute boolean default;
const unsigned short NONE = 0;
const unsigned short LOADING = 1;
const unsigned short LOADED = 2;
const unsigned short ERROR = 3;
readonly attribute unsigned short readyState;
readonly attribute <u>TextTrack track;</u>
};
```

The <u>track<sup>p408</sup></u> element allows authors to specify explicit external timed <u>text tracks<sup>p446</sup></u> for <u>media elements<sup>p411</sup></u>. It does not <u>represent<sup>p139</sup></u> anything on its own.

The **kind** attribute is an <u>enumerated attribute<sup>p74</sup></u> with the following keywords and states:

Keyword	State	Brief description
subtitles	Subtitles	Transcription or translation of the dialogue, suitable for when the sound is available but not understood (e.g. because the user does not understand the language of the media resource <sup>p412</sup> 's audio track). Overlaid on the video.
captions	Captions	Transcription or translation of the dialogue, sound effects, relevant musical cues, and other relevant audio information, suitable for when sound is unavailable or not clearly audible (e.g. because it is muted, drowned-out by ambient noise, or because the user is deaf). Overlaid on the video; labeled as appropriate for the hard-of-hearing.
descriptions	Descriptions	Textual descriptions of the video component of the <u>media resource<sup>p412</sup></u> , intended for audio synthesis when the visual component is obscured, unavailable, or not usable (e.g. because the user is interacting with the application without a screen while driving, or because the user is blind). Synthesized as audio.
chapters	Chapters metadata	Tracks intended for use from script. Not displayed by the user agent.
metadata	Metadata	

The attribute's *missing value default<sup>p74</sup>* is the <u>subtitles <sup>p409</sup></u> state, and its *invalid value default<sup>p74</sup>* is the <u>metadata <sup>p409</sup></u> state.

The **src** attribute gives the URL of the text track data. The value must be a <u>valid non-empty URL potentially surrounded by spaces<sup>p95</sup></u>. This attribute must be present.

The element has an associated track URL (a string), initially the empty string.

When the element's <u>src<sup>p409</sup></u> attribute is set, run these steps:

- 1. Let trackURL be failure.
- 2. Let *value* be the element's  $src^{p409}$  attribute value.
- 3. If *value* is not the empty string, then set *trackURL* to the result of <u>encoding-parsing-and-serializing a URL<sup>p96</sup></u> given *value*, relative to the element's <u>node document</u>.
- 4. Set the element's track URL<sup>p409</sup> to trackURL if it is not failure; otherwise to the empty string.

If the element's track URL<sup>p409</sup> identifies a WebVTT resource, and the element's kind<sup>p409</sup> attribute is not in the chapters metadata<sup>p409</sup> or metadata<sup>p409</sup> state, then the WebVTT file must be a WebVTT file using cue text. [WEBVTT]<sup>p1464</sup>

The **srclang** attribute gives the language of the text track data. The value must be a valid BCP 47 language tag. This attribute must be present if the element's kind<sup>p409</sup> attribute is in the subtitles<sup>p409</sup> state. [BCP47]<sup>p1455</sup>

If the element has a srclang<sup>p409</sup> attribute whose value is not the empty string, then the element's **track language** is the value of the attribute. Otherwise, the element has no <u>track language<sup>p409</sup></u>.

The **label** attribute gives a user-readable title for the track. This title is used by user agents when listing <u>subtitle<sup>p409</sup></u>, <u>caption<sup>p409</sup></u>, and <u>audio description<sup>p409</sup></u> tracks in their user interface.

The value of the <u>label<sup>p409</sup></u> attribute, if the attribute is present, must not be the empty string. Furthermore, there must not be two <u>track<sup>p408</sup></u> element children of the same <u>media element<sup>p411</sup></u> whose <u>kind<sup>p409</sup></u> attributes are in the same state, whose <u>srclang<sup>p409</sup></u>

attributes are both missing or have values that represent the same language, and whose <u>label<sup>p409</sup></u> attributes are again both missing or both have the same value.

If the element has a <u>label<sup>p409</sup></u> attribute whose value is not the empty string, then the element's **track label** is the value of the attribute. Otherwise, the element's <u>track label<sup>p410</sup></u> is an empty string.

The **default** attribute is a <u>boolean attribute<sup>p73</sup></u>, which, if specified, indicates that the track is to be enabled if the user's preferences do not indicate that another track would be more appropriate.

Each <u>media element<sup>p411</sup></u> must have no more than one <u>track<sup>p408</sup></u> element child whose <u>kind<sup>p409</sup></u> attribute is in the <u>subtitles<sup>p409</sup></u> or <u>captions<sup>p409</sup></u> state and whose <u>default<sup>p410</sup></u> attribute is specified.

Each <u>media element<sup>p411</sup></u> must have no more than one <u>track<sup>p408</sup></u> element child whose <u>kind<sup>p409</sup></u> attribute is in the <u>description<sup>p409</sup></u> state and whose <u>default<sup>p410</sup></u> attribute is specified.

Each <u>media element<sup>p411</sup></u> must have no more than one <u>track<sup>p408</sup></u> element child whose <u>kind<sup>p409</sup></u> attribute is in the <u>chapters metadata<sup>p409</sup></u> state and whose <u>default<sup>p410</sup></u> attribute is specified.

# Note

There is no limit on the number of  $\underline{track^{p408}}$  elements whose  $\underline{kind^{p409}}$  attribute is in the  $\underline{metadata^{p409}}$  state and whose  $\underline{default^{p410}}$  attribute is specified.

# For web developers (non-normative)

# track.<u>readyState<sup>p410</sup></u>

Returns the text track readiness state<sup>p446</sup>, represented by a number from the following list:

# $track.NONE^{p410}$ (0)

The <u>text track not loaded <sup>p446</sup></u> state.

# $track.LOADING^{p410}$ (1)

The text track loading p446 state.

# $track.LOADED^{p410}$ (2)

The text track loaded p447 state.

#### $track. ERROR^{p410}$ (3)

The text track failed to load<sup>p447</sup> state.

# track.track<sup>p410</sup>

Returns the <u>TextTrack<sup>p454</sup></u> object corresponding to the <u>text track<sup>p446</sup></u> of the <u>track<sup>p498</sup></u> element.

The **readyState** attribute must return the numeric value corresponding to the <u>text track readiness state<sup>p446</sup></u> of the <u>track<sup>p446</sup></u> element's <u>text track<sup><math>p446</sup></u>, as defined by the following list:</u></sup></u></sup></u></sup>

# **NONE** (numeric value 0)

The text track not loaded p446 state.

#### LOADING (numeric value 1)

The text track loading p446 state.

#### LOADED (numeric value 2)

The text track loaded p447 state.

#### **ERROR** (numeric value 3)

The text track failed to load<sup>p447</sup> state.

The **track** IDL attribute must, on getting, return the **track**<sup>p408</sup> element's **text track**<sup>p446</sup>'s corresponding **TextTrack**<sup>p454</sup> object.

The src, srclang, label, and default IDL attributes must  $reflect^{p102}$  the respective content attributes of the same name. The kind IDL attribute must  $reflect^{p102}$  the content attribute of the same name, limited to only known values<sup>p103</sup>.

#### Example

This video has subtitles in several languages:

```
<video src="brave.webm">
  <track kind=subtitles src=brave.en.vtt srclang=en label="English">
        <track kind=captions src=brave.en.hoh.vtt srclang=en label="English for the Hard of Hearing">
        <track kind=captions src=brave.en.hoh.vtt srclang=en label="English for the Hard of Hearing">
        <track kind=captions src=brave.en.hoh.vtt srclang=en label="English for the Hard of Hearing">
        <track kind=captions src=brave.en.hoh.vtt srclang=en label="English for the Hard of Hearing">
        <track kind=captions src=brave.en.hoh.vtt srclang=en label="English for the Hard of Hearing">
        <track kind=captions src=brave.en.hoh.vtt srclang=fr label="Français">
        <track kind=subtitles src=brave.fr.vtt srclang=fr label="Français">
        <track kind=subtitles src=brave.de.vtt srclang=de label="Deutsch">
        </video>
```

(The <u>lang<sup>p155</sup></u> attributes on the last two describe the language of the <u>label<sup>p409</sup></u> attribute, not the language of the subtitles themselves. The language of the subtitles is given by the <u>srclang<sup>p409</sup></u> attribute.)

# 4.8.11 Media elements §p41

HTMLMediaElement<sup>p411</sup> objects (audio<sup>p407</sup> and video<sup>p403</sup>, in this specification) are simply known as **media elements**.

```
IDL
    enum CanPlayTypeResult { "" /* empty string */, "maybe", "probably" };
    typedef (MediaStream or MediaSource or Blob) MediaProvider;
    [Exposed=Window]
    interface HTMLMediaElement : HTMLElement {
      // error state
      readonly attribute MediaError? error;
      // network state
      [CEReactions] attribute USVString src;
      attribute MediaProvider? srcObject;
      readonly attribute USVString currentSrc;
      [CEReactions] attribute DOMString? crossOrigin;
      const unsigned short <u>NETWORK_EMPTY</u> = 0;
      const unsigned short NETWORK_IDLE = 1;
      const unsigned short NETWORK LOADING = 2;
      const unsigned short NETWORK NO SOURCE = 3;
      readonly attribute unsigned short networkState;
      [CEReactions] attribute DOMString preload;
      readonly attribute TimeRanges buffered;
      undefined load();
      CanPlayTypeResult canPlayType(DOMString type);
      // ready state
      const unsigned short <u>HAVE NOTHING</u> = 0;
      const unsigned short HAVE METADATA = 1;
      const unsigned short HAVE_CURRENT_DATA = 2;
      const unsigned short HAVE_FUTURE_DATA = 3;
      const unsigned short <u>HAVE ENOUGH DATA = 4;</u>
      readonly attribute unsigned short readyState;
      readonly attribute boolean seeking;
      // playback state
      attribute double currentTime;
      undefined fastSeek(double time);
      readonly attribute unrestricted double duration;
      object getStartDate();
      readonly attribute boolean paused;
      attribute double defaultPlaybackRate;
      attribute double playbackRate;
      attribute boolean preservesPitch;
      readonly attribute <u>TimeRanges</u> played;
```

```
readonly attribute TimeRanges seekable;
  readonly attribute boolean ended;
  [CEReactions] attribute boolean autoplay;
  [CEReactions] attribute boolean loop;
 Promise<undefined> play();
 undefined pause();
 // controls
  [CEReactions] attribute boolean controls;
 attribute double volume;
 attribute boolean muted;
  [CEReactions] attribute boolean defaultMuted;
 // tracks
  [SameObject] readonly attribute AudioTrackList audioTracks;
  [SameObject] readonly attribute VideoTrackList videoTracks;
  [SameObject] readonly attribute TextTrackList textTracks;
 <u>TextTrack addTextTrack(TextTrackKind</u> kind, optional DOMString label = "", optional DOMString language
= "");
};
```

The **media element attributes**, src<sup>p413</sup>, crossorigin<sup>p413</sup>, preload<sup>p426</sup>, autoplay<sup>p432</sup>, loop<sup>p429</sup>, muted<sup>p462</sup>, and controls<sup>p460</sup>, apply to all media elements<sup>p411</sup>. They are defined in this section.

<u>Media elements<sup>p411</sup></u> are used to present audio data, or video and audio data, to the user. This is referred to as **media data** in this section, since this section applies equally to <u>media elements<sup>p411</sup></u> for audio or for video. The term **media resource** is used to refer to the complete set of media data, e.g. the complete video file, or complete audio file.

A media resource<sup>p412</sup> has an associated **origin**, which is either "none", "multiple", "rewritten", or an <u>origin<sup>p890</sup></u>. It is initially set to "none".

A media resource  $p^{412}$  can have multiple audio and video tracks. For the purposes of a media element  $p^{411}$ , the video data of the media resource  $p^{412}$  is only that of the currently selected track (if any) as given by the element's videoTracks  $p^{441}$  attribute when the event loop  $p^{1104}$  last reached step  $1^{p^{1107}}$ , and the audio data of the media resource  $p^{412}$  is the result of mixing all the currently enabled tracks (if any) given by the element's audioTracks  $p^{441}$  attribute when the event loop  $p^{1104}$  last reached step  $1^{p^{1107}}$ .

# Note

Both <u>audio<sup>p407</sup></u> and <u>video<sup>p403</sup></u> elements can be used for both audio and video. The main difference between the two is simply that the <u>audio<sup>p407</sup></u> element has no playback area for visual content (such as video or captions), whereas the <u>video<sup>p403</sup></u> element does.

Each media element<sup>p411</sup> has a unique media element event task source.

To **queue a media element task** with a <u>media element  $p^{411}$ </u> element and a series of steps steps, <u>queue an element task  $p^{1107}$ </u> on the <u>media element  $p^{411}$ </u>'s <u>media element event task source  $p^{412}$ </u> given element and steps.

# 4.8.11.1 Error codes $S^{p41}$

MDN

# For web developers (non-normative)

*media*.<u>error</u><sup>p412</sup>

Returns a MediaError<sup>p413</sup> object representing the current error state of the element.

Returns null if there is no error.

All <u>media elements<sup>p411</sup></u> have an associated error status, which records the last error the element encountered since its <u>resource</u> <u>selection algorithm<sup>p417</sup></u> was last invoked. The <u>error</u> attribute, on getting, must return the <u>MediaError<sup>p413</sup></u> object created for this last error, or null if there has not been an error.

[Exposed=Window]

```
interface MediaError {
    const unsigned short MEDIA_ERR_ABORTED = 1;
    const unsigned short MEDIA_ERR_NETWORK = 2;
    const unsigned short MEDIA_ERR_DECODE = 3;
    const unsigned short MEDIA_ERR_SRC_NOT_SUPPORTED = 4;
    readonly attribute unsigned short code;
    readonly attribute DOMString message;
};
```

# For web developers (non-normative)

# media.error<sup>p412</sup>.code<sup>p413</sup>

Returns the current error's error code, from the list below.

# media.error<sup>p412</sup>.message<sup>p413</sup>

Returns a specific informative diagnostic message about the error condition encountered. The message and message format are not generally uniform across different user agents. If no such message is available, then the empty string is returned.

Every <u>MediaError<sup>p413</sup></u> object has a **message**, which is a string, and a **code**, which is one of the following:

# MEDIA\_ERR\_ABORTED (numeric value 1)

The fetching process for the media resource<sup>p412</sup> was aborted by the user agent at the user's request.

# MEDIA\_ERR\_NETWORK (numeric value 2)

A network error of some description caused the user agent to stop fetching the media resource<sup>p412</sup>, after the resource was established to be usable.

#### MEDIA\_ERR\_DECODE (numeric value 3)

An error of some description occurred while decoding the media resource<sup>p412</sup>, after the resource was established to be usable.

#### MEDIA\_ERR\_SRC\_NOT\_SUPPORTED (numeric value 4)

The media resource<sup>p412</sup> indicated by the src<sup>p413</sup> attribute or assigned media provider object<sup>p414</sup> was not suitable.

To **create a MediaError**, given an error code which is one of the above values, return a new MediaError<sup>p413</sup> object whose code<sup>p413</sup> is the given error code and whose message<sup>p413</sup> is a string containing any details the user agent is able to supply about the cause of the error condition, or the empty string if the user agent is unable to supply such details. This message string must not contain only the information already available via the supplied error code; for example, it must not simply be a translation of the code into a string format. If no additional information is available beyond that provided by the error code, the message<sup>p413</sup> must be set to the empty string.

The code getter steps are to return this's code<sup>p413</sup>.

The **message** getter steps are to return <u>this</u>'s <u>message</u><sup>p413</sup>.

# 4.8.11.2 Location of the media resource $\, \delta^{\rm P^{41}}$

The **src** content attribute on media elements<sup>p411</sup> gives the URL of the media resource (video, audio) to show. The attribute, if present, must contain a valid non-empty URL potentially surrounded by spaces<sup>p95</sup>.

If the <u>itemprop<sup>p789</sup></u> attribute is specified on the <u>media element<sup>p411</sup></u>, then the <u>src<sup>p413</sup></u> attribute must also be specified.

The **crossorigin** content attribute on media elements<sup>p411</sup> is a <u>CORS settings attribute<sup>p98</sup></u>.

If a media element<sup>p411</sup> is created with a  $src^{p413}$  attribute, the user agent must immediately<sup>p43</sup> invoke the media element<sup>p411</sup>'s resource selection algorithm<sup>p417</sup>.

If a  $src^{p413}$  attribute of a media element<sup>p411</sup> is set or changed, the user agent must invoke the media element<sup>p411</sup>'s media element load algorithm<sup>p416</sup>. (*Removing* the  $src^{p413}$  attribute does not do this, even if there are source<sup>p339</sup> elements present.)

The **src** IDL attribute on media elements  $p^{p+11}$  must reflect  $p^{102}$  the content attribute of the same name.

The **cross0rigin** IDL attribute must reflect<sup>p102</sup> the crossorigin<sup>p413</sup> content attribute, limited to only known values<sup>p103</sup>.

A **media provider object** is an object that can represent a <u>media resource<sup>p412</sup></u>, separate from a <u>URL</u>. <u>MediaStream</u> objects, <u>MediaSource</u> objects, and <u>Blob</u> objects are all <u>media provider objects<sup>p414</sup></u>.

Each media element<sup>p411</sup> can have an **assigned media provider object**, which is a media provider object<sup>p414</sup>. When a media element<sup>p411</sup> is created, it has no assigned media provider object<sup>p414</sup>.

#### For web developers (non-normative)

# media.src0bject<sup>p414</sup> [ = source ]

Allows the media element<sup>p411</sup> to be assigned a media provider object<sup>p414</sup>.

# media.currentSrc<sup>p414</sup>

Returns the URL of the current media resource<sup>p412</sup>, if any.

Returns the empty string when there is no media resource<sup>p412</sup>, or it doesn't have a URL.

The **currentSrc** IDL attribute must initially be set to the empty string. Its value is changed by the <u>resource selection algorithm</u><sup>p417</sup> defined below.

The **src0bject** IDL attribute, on getting, must return the element's <u>assigned media provider object<sup>p414</sup></u>, if any, or null otherwise. On setting, it must set the element's <u>assigned media provider object<sup>p414</sup></u> to the new value, and then invoke the element's <u>media element</u> load algorithm<sup>p416</sup>.

# Note

There are three ways to specify a <u>media resource<sup>p412</sup></u>: the <u>src0bject<sup>p414</sup></u> IDL attribute, the <u>src<sup>p413</sup></u> content attribute, and <u>source<sup>p339</sup></u> elements. The IDL attribute takes priority, followed by the content attribute, followed by the elements.

# 4.8.11.3 MIME types $S^{p41}$

A media resource<sup>p412</sup> can be described in terms of its *type*, specifically a MIME type, in some cases with a codecs parameter. (Whether the codecs parameter is allowed or not depends on the MIME type.) [RFC6381]<sup>p1461</sup>

Types are usually somewhat incomplete descriptions; for example "video/mpeg" doesn't say anything except what the container type is, and even a type like "video/mp4; codecs="avc1.42E01E, mp4a.40.2"" doesn't include information like the actual bitrate (only the maximum bitrate). Thus, given a type, a user agent can often only know whether it *might* be able to play media of that type (with varying levels of confidence), or whether it definitely *cannot* play media of that type.

A type that the user agent knows it cannot render is one that describes a resource that the user agent definitely does not support, for example because it doesn't recognize the container type, or it doesn't support the listed codecs.

The <u>MIME type</u> "application/octet-stream" with no parameters is never a type that the user agent knows it cannot render<sup>p414</sup>. User agents must treat that type as equivalent to the lack of any explicit <u>Content-Type metadata<sup>p97</sup></u> when it is used to label a potential media resource<sup>p412</sup>.

#### Note

Only the <u>MIME type</u> "application/octet-stream" with no parameters is special-cased here; if any parameter appears with it, it will be treated just like any other <u>MIME type</u>. This is a deviation from the rule that unknown <u>MIME type</u> parameters should be ignored.

# For web developers (non-normative)

# media.canPlayType<sup>p414</sup>(type)

Returns the empty string (a negative response), "maybe", or "probably" based on how confident the user agent is that it can play media resources of the given type.

The **canPlayType(***type***)** method must return **the empty string** if *type* is a type that the user agent knows it cannot render<sup>p414</sup> or is the type "application/octet-stream"; it must return "**probably**" if the user agent is confident that the type represents a <u>media</u> resource<sup>p412</sup> that it can render if used in with this <u>audio<sup>p407</sup></u> or <u>video<sup>p403</sup></u> element; and it must return "**maybe**" otherwise. Implementers are encouraged to return "<u>maybe<sup>p414</sup></u>" unless the type can be confidently established as being supported or not. Generally, a user agent

should never return "probably<sup>p414</sup>" for a type that allows the codecs parameter if that parameter is not present.

#### Example

This script tests to see if the user agent supports a (fictional) new format to dynamically decide whether to use a video<sup>p403</sup> element:

```
<section id="video">
  <a href="playing-cats.nfv">Download video</a>
</section>
<script>
  const videoSection = document.getElementById('video');
  const videoElement = document.createElement('video');
  const support = videoElement.canPlayType('video/x-new-fictional-format;codecs="kittens,bunnies"');
  if (support === "probably") {
    videoElement.setAttribute("src", "playing-cats.nfv");
    videoSection.replaceChildren(videoElement);
  }
  </script>
```

#### Note

The type  $p^{p340}$  attribute of the source  $p^{p339}$  element allows the user agent to avoid downloading resources that use formats it cannot render.

#### 4.8.11.4 Network states § P41

#### For web developers (non-normative)

# media.networkState<sup>p415</sup>

Returns the current state of network activity for the element, from the codes in the list below.

As <u>media elements<sup>p411</sup></u> interact with the network, their current network activity is represented by the **networkState** attribute. On getting, it must return the current network state of the element, which must be one of the following values:

#### **NETWORK\_EMPTY** (numeric value 0)

The element has not yet been initialized. All attributes are in their initial states.

# **NETWORK\_IDLE** (numeric value 1)

The element's <u>resource selection algorithm<sup>p417</sup></u> is active and has selected a <u>resource<sup>p412</sup></u>, but it is not actually using the network at this time.

#### **NETWORK\_LOADING** (numeric value 2)

The user agent is actively trying to download data.

# NETWORK\_NO\_SOURCE (numeric value 3)

The element's resource selection algorithm<sup>p417</sup> is active, but it has not yet found a resource<sup>p412</sup> to use.

The <u>resource selection algorithm<sup>p417</sup></u> defined below describes exactly when the <u>networkState<sup>p415</sup></u> attribute changes value and what events fire to indicate changes in this state.

# 4.8.11.5 Loading the media resource $\,\mathbb{S}^{\,p^{41}}$

#### For web developers (non-normative)

# media.load<sup>p416</sup>()

Causes the element to reset and start selecting and loading a new media resource <sup>p412</sup> from scratch.

All <u>media elements<sup>p411</sup></u> have a **can autoplay flag**, which must begin in the true state, and a **delaying-the-load-event flag**, which must begin in the false state. While the <u>delaying-the-load-event flag<sup>p415</sup></u> is true, the element must <u>delay the load event<sup>p1340</sup></u> of its

#### document.

When the **load()** method on a media element <sup>p411</sup> is invoked, the user agent must run the media element load algorithm <sup>p416</sup>.

A media element<sup>p411</sup> has an associated boolean **is currently stalled**, which is initially false.

The media element load algorithm consists of the following steps.

- 1. Set this element's is currently stalled  $p^{p416}$  to false.
- 2. Abort any already-running instance of the resource selection algorithm<sup>p417</sup> for this element.
- Let pending tasks be a list of all tasks<sup>p1105</sup> from the media element<sup>p411</sup>'s media element event task source<sup>p412</sup> in one of the task gueues<sup>p1105</sup>.
- For each task in *pending tasks* that would <u>resolve pending play promises<sup>p435</sup></u> or <u>reject pending play promises<sup>p435</sup></u>, immediately resolve or reject those promises in the order the corresponding tasks were queued.
- 5. Remove each task<sup>p1105</sup> in *pending tasks* from its task queue<sup>p1105</sup>

# Note

Basically, pending events and callbacks are discarded and promises in-flight to be resolved/rejected are resolved/ rejected immediately when the media element starts loading a new resource.

- 6. If the media element<sup>p411</sup>'s networkState<sup>p415</sup> is set to NETWORK\_LOADING<sup>p415</sup> or NETWORK\_IDLE<sup>p415</sup>, queue a media element task<sup>p412</sup> given the media element<sup>p411</sup> to fire an event named abort<sup>p463</sup> at the media element<sup>p411</sup>.
- 7. If the <u>media element<sup>p411</sup></u>'s <u>networkState<sup>p415</sup></u> is not set to <u>NETWORK\_EMPTY<sup>p415</sup></u>, then:
  - Queue a media element task<sup>p412</sup> given the media element<sup>p411</sup> to fire an event named emptied<sup>p464</sup> at the media element<sup>p411</sup>.
  - 2. If a fetching process is in progress for the media element<sup>p411</sup>, the user agent should stop it.
  - 3. If the media element<sup>p411</sup>'s assigned media provider object<sup>p414</sup> is a MediaSource object, then detach it.
  - 4. Forget the media element's media-resource-specific tracks<sup>p426</sup>.
  - 5. If <u>readyState<sup>p432</sup></u> is not set to <u>HAVE\_NOTHING<sup>p430</sup></u>, then set it to that state.
  - 6. If the paused  $p^{432}$  attribute is false, then:
    - 1. Set the paused <sup>p432</sup> attribute to true.
    - 2. Take pending play promises<sup>p435</sup> and reject pending play promises<sup>p435</sup> with the result and an <u>"AbortError"</u> <u>DOMException</u>.
  - 7. If <u>seeking<sup>p439</sup></u> is true, set it to false.
  - 8. Set the current playback position  $p^{428}$  to 0.

Set the <u>official playback position  $p^{428}$ </u> to 0.

If this changed the <u>official playback position  $p^{428}$ </u>, then <u>queue a media element task  $p^{412}$ </u> given the <u>media element  $p^{411}$ </u> to fire an event named <u>timeupdate  $p^{464}$ </u> at the <u>media element  $p^{411}$ </u>.

- 9. Set the <u>timeline offset<sup>p429</sup></u> to Not-a-Number (NaN).
- 10. Update the <u>duration<sup>p429</sup></u> attribute to Not-a-Number (NaN).

#### Note

The user agent <u>will not<sup>p429</sup></u> fire a <u>durationchange<sup>p464</sup></u> event for this particular change of the duration.

- 8. Set the  $playbackRate^{p434}$  attribute to the value of the <u>defaultPlaybackRate^{p434}</u> attribute.
- 9. Set the <u>error<sup>p412</sup></u> attribute to null and the <u>can autoplay flag <sup>p415</sup></u> to true.
- 10. Invoke the media element<sup>p411</sup>'s resource selection algorithm<sup>p417</sup>.

Note 11. Playback of any previously playing <u>media resource<sup>p412</sup></u> for this element stops.

The **resource selection algorithm** for a media element<sup>p411</sup> is as follows. This algorithm is always invoked as part of a  $task^{p1105}$ , but one of the first steps in the algorithm is to return and continue running the remaining steps in parallel<sup>p43</sup>. In addition, this algorithm interacts closely with the <u>event loop<sup>p1104</sup></u> mechanism; in particular, it has <u>synchronous sections<sup>p1113</sup></u> (which are triggered as part of the <u>event loop<sup>p1104</sup></u> algorithm). Steps in such sections are marked with  $\mathbb{Z}$ .

- 1. Set the element's <u>networkState<sup>p415</sup></u> attribute to the <u>NETWORK\_NO\_SOURCE<sup>p415</sup></u> value.
- 2. Set the element's show poster flag  $p^{428}$  to true.
- 3. Set the media element<sup>p411</sup>'s delaying-the-load-event flag<sup>p415</sup> to true (this delays the load event<sup>p1340</sup>).
- Await a stable state<sup>p1113</sup>, allowing the task<sup>p1105</sup> that invoked this algorithm to continue. The synchronous section<sup>p1113</sup> consists of all the remaining steps of this algorithm until the algorithm says the synchronous section<sup>p1113</sup> has ended. (Steps in synchronous sections<sup>p1113</sup> are marked with <sup>∞</sup>/<sub>∞</sub>.)
- 5.  $\Im$  If the media element<sup>p411</sup>'s blocked-on-parser<sup>p447</sup> flag is false, then populate the list of pending text tracks<sup>p447</sup>.
- 6.  $\Im$  If the media element<sup>p411</sup> has an assigned media provider object<sup>p414</sup>, then let mode be object.

Contervise, if the media element<sup>p411</sup> has no assigned media provider object<sup>p414</sup> but has a src<sup>p413</sup> attribute, then let *mode* be attribute.

Contervise, if the media element <sup>p411</sup> does not have an assigned media provider object <sup>p414</sup> and does not have a src <sup>p413</sup> attribute, but does have a source <sup>p339</sup> element child, then let *mode* be *children* and let *candidate* be the first such source <sup>p339</sup> element child in tree order.

Contervise the media element<sup>p411</sup> has no assigned media provider object<sup>p414</sup> and has neither a src<sup>p413</sup> attribute nor a source<sup>p339</sup> element child:

- 1. Set the <u>networkState<sup>p415</sup></u> to <u>NETWORK\_EMPTY<sup>p415</sup></u>.
- 2.  $\[Begin{subarray}{c} Set the element's delaying-the-load-event flag \]^{p415} to false. This stops delaying the load event \]^{p1340}. \]$
- 3. End the synchronous section  $p^{p1113}$  and return.
- 7.  $\Im$  Set the media element<sup>p411</sup>'s networkState<sup>p415</sup> to NETWORK\_LOADING<sup>p415</sup>.
- 8. SQueue a media element task <sup>p412</sup> given the media element <sup>p411</sup> to fire an event named loadstart <sup>p463</sup> at the media element <sup>p411</sup>.
- 9. Run the appropriate steps from the following list:
  - → If mode is object
    - 1. Set the <u>currentSrc<sup>p414</sup></u> attribute to the empty string.
    - 2. End the synchronous section<sup>p1113</sup>, continuing the remaining steps in parallel<sup>p43</sup>.
    - 3. Run the <u>resource fetch algorithm <sup>p420</sup></u> with the <u>assigned media provider object <sup>p414</sup></u>. If that algorithm returns without aborting *this* one, then the load failed.
    - 4. Failed with media provider: Reaching this step indicates that the media resource failed to load. Take pending play promises<sup>p435</sup> and queue a media element task<sup>p412</sup> given the media element<sup>p411</sup> to run the dedicated media source failure steps<sup>p419</sup> with the result.
    - 5. Wait for the  $task^{p1105}$  queued by the previous step to have executed.
    - 6. Return. The element won't attempt to load another resource until this algorithm is triggered again.

# → If mode is attribute

- 1. The src<sup>p413</sup> attribute's value is the empty string, then end the synchronous section<sup>p1113</sup>, and jump down to the *failed with attribute* step below.
- 2. ∑ Let urlRecord be the result of encoding-parsing a URL<sup>p96</sup> given the src<sup>p413</sup> attribute's value, relative to the media element<sup>p411</sup>'s node document when the src<sup>p413</sup> attribute was last changed.

- 3. *S* If *urlRecord* is not failure, then set the <u>currentSrc<sup>p414</sup></u> attribute to the result of applying the <u>URL serializer</u> to *urlRecord*.
- 4. End the synchronous section<sup>p1113</sup>, continuing the remaining steps in parallel<sup>p43</sup>.
- 5. If *urlRecord* is not failure, then run the <u>resource fetch algorithm</u><sup>P420</sup> with *urlRecord*. If that algorithm returns without aborting *this* one, then the load failed.
- 6. Failed with attribute: Reaching this step indicates that the media resource failed to load or that urlRecord is failure. Take pending play promises<sup>p435</sup> and queue a media element task<sup>p412</sup> given the media element<sup>p411</sup> to run the dedicated media source failure steps<sup>p419</sup> with the result.
- 7. Wait for the  $task^{p1105}$  queued by the previous step to have executed.
- 8. Return. The element won't attempt to load another resource until this algorithm is triggered again.

## → Otherwise (mode is children)

Let *pointer* be a position defined by two adjacent nodes in the media element<sup>p411</sup>'s child list, treating the start of the list (before the first child in the list, if any) and end of the list (after the last child in the list, if any) as nodes in their own right. One node is the node before *pointer*, and the other node is the node after *pointer*. Initially, let *pointer* be the position between the *candidate* node and the next node, if there are any, or the end of the list, if it is the last node.

As nodes are inserted and removed into the media element<sup>p411</sup>, pointer must be updated as follows:

#### If a new node is inserted between the two nodes that define pointer

Let *pointer* be the point between the node before *pointer* and the new node. In other words, insertions at *pointer* go after *pointer*.

#### If the node before *pointer* is removed

Let *pointer* be the point between the node after *pointer* and the node before the node after *pointer*. In other words, *pointer* doesn't move relative to the remaining nodes.

# If the node after pointer is removed

Let *pointer* be the point between the node before *pointer* and the node after the node before *pointer*. Just as with the previous case, *pointer* doesn't move relative to the remaining nodes.

Other changes don't affect pointer.

- Process candidate: If candidate does not have a src<sup>p341</sup> attribute, or if its src<sup>p341</sup> attribute's value is the empty string, then end the synchronous section<sup>p1113</sup>, and jump down to the failed with elements step below.
- 3. S If *candidate* has a media<sup>p340</sup> attribute whose value does not match the environment<sup>p94</sup>, then end the synchronous section<sup>p1113</sup>, and jump down to the *failed with elements* step below.
- Let urlRecord be the result of <u>encoding-parsing a URL<sup>p96</sup></u> given candidate's <u>src<sup>p413</sup></u> attribute's value, relative to candidate's <u>node document</u> when the <u>src<sup>p413</sup></u> attribute was last changed.
- 5. S If *urlRecord* is failure, then end the synchronous section<sup>p1113</sup>, and jump down to the *failed with elements* step below.
- 6. If candidate has a type<sup>p340</sup> attribute whose value, when parsed as a MIME type (including any codecs described by the codecs parameter, for types that define that parameter), represents a type that the user agent knows it cannot render<sup>p414</sup>, then end the synchronous section<sup>p1113</sup>, and jump down to the failed with elements step below.
- 7. Set the currentSrc<sup>p414</sup> attribute to the result of applying the URL serializer to urlRecord.
- 8. End the synchronous section<sup>p1113</sup>, continuing the remaining steps in parallel<sup>p43</sup>.
- 9. Run the <u>resource fetch algorithm <sup>p420</sup></u> with *urlRecord*. If that algorithm returns without aborting *this* one, then the load failed.
- Failed with elements: Queue a media element task<sup>p412</sup> given the media element<sup>p411</sup> to fire an event named error<sup>p465</sup> at candidate.
- Await a stable state<sup>p1113</sup>. The synchronous section<sup>p1113</sup> consists of all the remaining steps of this algorithm until the algorithm says the synchronous section<sup>p1113</sup> has ended. (Steps in synchronous sections<sup>p1113</sup> are marked with <sup>∞</sup>/<sub>2</sub>.)

- 12. Second the media element's media-resource-specific tracks<sup>p426</sup>.
- 13. Sind next candidate: Let candidate be null.
- 14. 🔮 Search loop: If the node after pointer is the end of the list, then jump to the waiting step below.
- 15.  $\Im$  If the node after *pointer* is a <u>source<sup>p339</sup></u> element, let *candidate* be that element.
- 16. Status Advance pointer so that the node before pointer is now the node that was after pointer, and the node after pointer is the node after the node that used to be after pointer, if any.
- 17. 🕈 If candidate is null, jump back to the search loop step. Otherwise, jump back to the process candidate step.
- 18. 🕱 Waiting: Set the element's networkState<sup>p415</sup> attribute to the NETWORK\_NO\_SOURCE<sup>p415</sup> value.
- 19. Set the element's show poster flag  $p^{428}$  to true.
- 20.  $\sum$  Queue a media element task<sup>p412</sup> given the media element<sup>p411</sup> to set the element's delaying-the-load-event flag<sup>p415</sup> to false. This stops delaying the load event<sup>p1340</sup>.
- 21. End the synchronous section<sup>p1113</sup>, continuing the remaining steps in parallel<sup>p43</sup>.
- 22. Wait until the node after *pointer* is a node other than the end of the list. (This step might wait forever.)
- 23. <u>Await a stable state<sup>p1113</sup></u>. The <u>synchronous section<sup>p1113</sup></u> consists of all the remaining steps of this algorithm until the algorithm says the <u>synchronous section<sup>p1113</sup></u> has ended. (Steps in <u>synchronous sections<sup>p1113</sup></u> are marked with <sup>∞</sup><sub>2</sub>.)
- 24. Set the element's <u>delaying-the-load-event flag<sup>p415</sup></u> back to true (this <u>delays the load event p1340</u> again, in case it hasn't been fired yet).
- 25. Set the <u>networkState<sup>p415</sup></u> back to <u>NETWORK\_LOADING<sup>p415</sup></u>.
- 26.  $\Im$  Jump back to the *find next candidate* step above.

The **dedicated media source failure steps** with a list of promises *promises* are the following steps:

- 1. Set the error<sup>p412</sup> attribute to the result of creating a MediaError<sup>p413</sup> with MEDIA\_ERR\_SRC\_NOT\_SUPPORTED<sup>p413</sup>.
- 2. Forget the media element's media-resource-specific tracks<sup>p426</sup>.
- 3. Set the element's <u>networkState<sup>p415</sup></u> attribute to the <u>NETWORK\_NO\_SOURCE<sup>p415</sup></u> value.
- 4. Set the element's show poster flag <sup>p428</sup> to true.
- 5. Fire an event named error<sup>p463</sup> at the media element<sup>p411</sup>.
- 6. Reject pending play promises P<sup>435</sup> with promises and a "NotSupportedError" DOMException.
- 7. Set the element's <u>delaying-the-load-event flag</u><sup>p415</sup> to false. This stops <u>delaying the load event</u><sup>p1340</sup>.

To **verify a media response** given a <u>response</u> response, a <u>media resource</u><sup>p412</sup> resource, and "entire resource" or a (number, number or "until end") tuple byteRange:

- 1. If *response* is a <u>network error</u>, then return false.
- 2. If byteRange is "entire resource", then return true.
- 3. Let internalResponse be response's unsafe response<sup>p97</sup>.
- 4. If *internalResponse*'s status is 200, then return true.
- 5. If *internalResponse*'s <u>status</u> is not 206, then return false.
- 6. If the result of extracting content-range values from internalResponse is failure, then return false.

#### Note

Note that the extracted values are not used, and in particular are not compared to byteRange. So this step serves as syntactic validation of the `Content-Range` header, but if the `Content-Range` values on the response mismatch the `Range` values on the request, that is not considered a failure.

- 7. Let origin be "rewritten" if internalResponse's URL is null; otherwise internalResponse's URL's origin.
- 8. Let *previousOrigin* be *resource*'s <u>origin</u><sup>p412</sup>.
- 9. If any of the following are true:
  - previousOrigin is "none";
  - origin and previousOrigin are "rewritten"; or
  - origin and previousOrigin are origins<sup>p890</sup>, and origin is same origin<sup>p891</sup> with previousOrigin,

then set *resource*'s <u>origin<sup>p412</sup></u> to *origin*.

Otherwise, if *response* is <u>CORS-cross-origin<sup>p97</sup></u>, then return false.

Otherwise, set *resource*'s origin<sup>p412</sup> to "multiple".

# Note

This ensures that opaque responses with range headers do not leak information by being patched together with other responses from different origins.

10. Return true.

The **resource fetch algorithm** for a media element<sup>p411</sup> and a given <u>URL record</u> or <u>media provider object<sup>p414</sup></u> is as follows:

- If the algorithm was invoked with media provider object<sup>p414</sup> or a <u>URL record</u> whose <u>blob URL entry</u> is a <u>blob URL entry</u> whose <u>object</u> is a <u>media provider object<sup>p414</sup></u>, then let *mode* be *local*. Otherwise let *mode* be *remote*.
- If mode is remote, then let the current media resource be the resource given by the <u>URL record</u> passed to this algorithm; otherwise, let the current media resource be the resource given by the <u>media provider object<sup>p414</sup></u>. Either way, the current media resource is now the element's <u>media resource<sup>p412</sup></u>.
- 3. Remove all media-resource-specific text tracks<sup>p449</sup> from the media element<sup>p411</sup>'s list of pending text tracks<sup>p447</sup>, if any.
- 4. Run the appropriate steps from the following list:

#### → If mode is remote

- Optionally, run the following substeps. This is the expected behavior if the user agent intends to not attempt to fetch the resource until the user requests it explicitly (e.g. as a way to implement the preload<sup>p426</sup> attribute's none<sup>p426</sup> keyword).
  - 1. Set the <u>networkState<sup>p415</sup></u> to <u>NETWORK\_IDLE<sup>p415</sup></u>.
  - Queue a media element task<sup>p412</sup> given the media element<sup>p411</sup> to fire an event named suspend<sup>p463</sup> at the element.
  - Queue a media element task<sup>p412</sup> given the media element<sup>p411</sup> to set the element's <u>delaying-the-load-event flag<sup>p415</sup></u> to false. This stops <u>delaying the load event<sup>p1340</sup></u>.
  - 4. Wait for the task to be run.
  - 5. Wait for an <u>implementation-defined</u> event (e.g., the user requesting that the media element begin playback).
  - Set the element's <u>delaying-the-load-event flag <sup>p415</sup></u> back to true (this <u>delays the load event <sup>p1340</sup></u> again, in case it hasn't been fired yet).
  - 7. Set the <u>networkState<sup>p415</sup></u> to <u>NETWORK\_LOADING<sup>p415</sup></u>.
- 2. Let *destination* be "audio" if the media element<sup>p411</sup> is an <u>audio<sup>p407</sup></u> element, or "video" otherwise.
- Let request be the result of creating a potential-CORS request<sup>p97</sup> given current media resource's <u>URL record</u>, destination, and the current state of <u>media element<sup>p411</sup>'s crossorigin<sup>p650</sup></u> content attribute.
- 4. Set *request*'s <u>client</u> to the <u>media element<sup>p411</sup>'s node document</u>'s <u>relevant settings object<sup>p1071</sup></u>.
- 5. Set request's initiator type to destination.

- 6. Let byteRange, which is "entire resource" or a (number, number or "until end") tuple, be the byte range required to satisfy missing data in media data<sup>p412</sup>. This value is implementation-defined and may rely on codec, network conditions or other heuristics. The user-agent may determine to fetch the resource in full, in which case byteRange would be "entire resource", to fetch from a byte offset until the end, in which case byteRange would be (number, "until end"), or to fetch a range between two byte offsets, im which case byteRange would be a (number, number) tuple representing the two offsets.
- 7. If byteRange is not "entire resource", then:
  - 1. If byteRange[1] is "until end" then add a range header to request given byteRange[0].
  - 2. Otherwise, add a range header to request given byteRange[0] and byteRange[1].
- 8. Fetch request, with processResponse set to the following steps given response response:
  - 1. Let global be the media element<sup>p411</sup>'s node document's relevant global object<sup>p1071</sup>.
  - Let updateMedia be to queue a media element task<sup>p412</sup> given the media element<sup>p411</sup> to run the first appropriate steps from the media data processing steps list<sup>p422</sup> below. (A new task is used for this so that the work described below occurs relative to the appropriate media element event task source<sup>p412</sup> rather than using the networking task source<sup>p1115</sup>.)
  - 3. Let *processEndOfMedia* be the following step: If the fetching process has completes without errors, including decoding the media data, and if all of the data is available to the user agent without network access, then, the user agent must move on to the *final step* below. This might never happen, e.g. when streaming an infinite resource such as web radio, or if the resource is longer than the user agent's ability to cache data.
  - If the result of <u>verifying<sup>p419</sup></u> response given the current media resource and byteRange is false, then abort these steps.
  - 5. Otherwise, incrementally read response's body given updateMedia, processEndOfMedia, an empty algorithm, and global.
  - 6. Update the <u>media data<sup>p412</sup></u> with the contents of *response*'s <u>unsafe response<sup>p97</sup></u> obtained in this fashion. *response* can be <u>CORS-same-origin<sup>p97</sup></u> or <u>CORS-cross-origin<sup>p97</sup></u>; this affects whether subtitles referenced in the <u>media data<sup>p412</sup></u> are exposed in the API and, for <u>videa<sup>p403</sup></u> elements, whether a<u>canvas<sup>p671</sup></u> gets tainted when the video is drawn on it.

The **media element stall timeout** is an implementation-defined length of time, which should be about three seconds. When a media element<sup>p411</sup> that is actively attempting to obtain media data<sup>p412</sup> has failed to receive any data for a duration equal to the media element stall timeout<sup>p421</sup>, the user agent must <u>queue a</u> media element task<sup>p412</sup> given the media element<sup>p411</sup> to:

- 1. Fire an event named stalled<sup>p464</sup> at the element.
- 2. Set the element's is currently stalled <sup>p416</sup> to true.

User agents may allow users to selectively block or slow media data<sup>p412</sup> downloads. When a media element<sup>p411</sup>'s download has been blocked altogether, the user agent must act as if it was stalled (as opposed to acting as if the connection was closed). The rate of the download may also be throttled automatically by the user agent, e.g. to balance the download with other connections sharing the same bandwidth.

User agents may decide to not download more content at any time, e.g. after buffering five minutes of a one hour media resource, while waiting for the user to decide whether to play the resource or not, while waiting for user input in an interactive resource, or when the user navigates away from the page. When a media element<sup>p411</sup>'s download has been suspended, the user agent must <u>queue a media element task<sup>p412</sup></u> given the media element<sup>p411</sup> to set the <u>networkState<sup>p415</sup></u> to <u>NETWORK\_IDLE<sup>p415</sup></u> and fire an event named <u>suspend<sup>p463</sup></u> at the element. If and when downloading of the resource resumes, the user agent must <u>queue a</u> media element task<sup>p412</sup> given the media element task<sup>p412</sup> given the media element task<sup>p412</sup> given the media element task<sup>p412</sup>. Between the queuing of these tasks, the load is suspended (so <u>progress<sup>p463</sup></u> events don't fire, as described above).

# Note

The preload<sup>p426</sup></sup> attribute provides a hint regarding how much buffering the author thinks is advisable, even in the absence of the autoplay<sup><math>p432</sup></sup> attribute.</sup></sup>

When a user agent decides to completely suspend a download, e.g., if it is waiting until the user starts playback before downloading any further content, the user agent must <u>queue a media element task <sup>p412</sup></u> given the <u>media element <sup>p411</sup></u> to set the element's <u>delaying-the-load-event flag <sup>p415</sup></u> to false. This stops <u>delaying the load event <sup>p1340</sup></u>.

Although the above steps give an algorithm for issuing requests, the user agent may use other means besides those exact ones, especially in the face of error conditions. For example, the user agent may reconnect to the server or switch to a streaming protocol. The user agent must only consider the resource erroneous, and proceed into the error branches of the above steps, if the user agent has given up trying to fetch the resource.

To determine the format of the media resource  $p^{412}$ , the user agent must use the <u>rules for sniffing audio and</u> <u>video specifically</u>.

While the load is not suspended (see below), every 350ms ( $\pm$ 200ms) or for every byte received, whichever is *least* frequent, <u>queue a media element task<sup>p412</sup></u> given the <u>media element<sup>p411</sup></u> to:

- 1. <u>Fire an event named progress<sup>p463</sup></u> at the element.
- 2. Set the element's is currently stalled <sup>p416</sup> to false.

While the user agent might still need network access to obtain parts of the media resource<sup>p412</sup>, the user agent must remain on this step.

#### Example

For example, if the user agent has discarded the first half of a video, the user agent will remain at this step even once the <u>playback has ended<sup>p433</sup></u>, because there is always the chance the user will seek back to the start. In fact, in this situation, once <u>playback has ended<sup>p433</sup></u>, the user agent will end up firing a <u>suspend<sup>p463</sup></u> event, as described earlier.

#### → Otherwise (mode is local)

The resource described by the current media resource, if any, contains the media data<sup>p412</sup>. It is CORS-same-origin<sup>p97</sup>.

If the *current media resource* is a raw data stream (e.g. from a **File** object), then to determine the format of the media resource<sup>p412</sup>, the user agent must use the <u>rules for sniffing audio and video specifically</u>. Otherwise, if the data stream is pre-decoded, then the format is the format given by the relevant specification.

Whenever new data for the *current media resource* becomes available, <u>queue a media element task  $p^{412}$ </u> given the <u>media element  $p^{411}$ </u> to run the first appropriate steps from the <u>media data processing steps list  $p^{422}$ </u> below.

When the *current media resource* is permanently exhausted (e.g. all the bytes of a <u>Blob</u> have been processed), if there were no decoding errors, then the user agent must move on to the *final step* below. This might never happen, e.g. if the *current media resource* is a <u>MediaStream</u>.

The media data processing steps list is as follows:

- → If the media data<sup>p412</sup> cannot be fetched at all, due to network errors, causing the user agent to give up
  trying to fetch the resource
- → If the media data<sup>p412</sup> can be fetched but is found by inspection to be in an unsupported format, or can
  otherwise not be rendered at all

DNS errors, HTTP 4xx and 5xx errors (and equivalents in other protocols), and other fatal network errors that occur before the user agent has established whether the *current media resource* is usable, as well as the file using an unsupported container format, or using unsupported codecs for all the data, must cause the user agent to execute the following steps:

- 1. The user agent should cancel the fetching process.
- 2. Abort this subalgorithm, returning to the resource selection algorithm<sup>p417</sup>.

# $\hookrightarrow$ If the media resource<sup>p412</sup> is found to have an audio track

- 1. Create an AudioTrack<sup>p442</sup> object to represent the audio track.
- Update the <u>media element<sup>p411</sup></u>'s <u>audioTracks<sup>p441</sup></u> attribute's <u>AudioTrackList<sup>p442</sup></u> object with the new <u>AudioTrack<sup>p442</sup></u> object.

- 3. Let enable be unknown.
- 4. If either the <u>media resource<sup>p412</sup></u> or the <u>URL</u> of the *current media resource* indicate a particular set of audio tracks to enable, or if the user agent has information that would facilitate the selection of specific audio tracks to improve the user's experience, then: if this audio track is one of the ones to enable, then set *enable* to *true*, otherwise, set *enable* to *false*.

# Example

This could be triggered by <u>media fragment syntax</u>, but it could also be triggered e.g. by the user agent selecting a 5.1 surround sound audio track over a stereo audio track.

- 5. If *enable* is still *unknown*, then, if the <u>media element<sup>p411</sup></u> does not yet have an <u>enabled<sup>p445</sup></u> audio track, then set *enable* to *true*, otherwise, set *enable* to *false*.
- 6. If enable is true, then enable this audio track, otherwise, do not enable this audio track.
- Fire an event named addtrack<sup>p465</sup> at this AudioTrackList<sup>p442</sup> object, using TrackEvent<sup>p463</sup>, with the track<sup>p463</sup> attribute initialized to the new AudioTrack<sup>p442</sup> object.

# $\Rightarrow$ If the media resource<sup>p412</sup> is found to have a video track

- 1. Create a <u>VideoTrack<sup>p442</sup></u> object to represent the video track.
- Update the <u>media element<sup>p411</sup></u>'s <u>videoTracks<sup>p441</sup></u> attribute's <u>VideoTrackList<sup>p442</sup></u> object with the new <u>VideoTrack<sup>p442</sup></u> object.
- 3. Let enable be unknown.
- 4. If either the media resource<sup>p412</sup> or the URL of the *current media resource* indicate a particular set of video tracks to enable, or if the user agent has information that would facilitate the selection of specific video tracks to improve the user's experience, then: if this video track is the first such video track, then set *enable* to *true*, otherwise, set *enable* to *false*.

#### Example

This could again be triggered by media fragment syntax.

- If *enable* is still *unknown*, then, if the <u>media element<sup>p411</sup></u> does not yet have a <u>selected<sup>p445</sup></u> video track, then set *enable* to *true*, otherwise, set *enable* to *false*.
- 6. If *enable* is *true*, then select this track and unselect any previously selected video tracks, otherwise, do not select this video track. If other tracks are unselected, then <u>a change event will be fired</u>.<sup>p445</sup>
- Fire an event named addtrack<sup>p465</sup> at this VideoTrackList<sup>p442</sup> object, using TrackEvent<sup>p463</sup>, with the track<sup>p463</sup> attribute initialized to the new VideoTrack<sup>p442</sup> object.

# → Once enough of the media data<sup>p412</sup> has been fetched to determine the duration of the media resource<sup>p412</sup>, its dimensions, and other metadata

This indicates that the resource is usable. The user agent must follow these substeps:

- Establish the media timeline <sup>p427</sup> for the purposes of the <u>current playback position <sup>p428</sup></u> and the <u>earliest possible position <sup>p428</sup></u>, based on the <u>media data <sup>p412</sup></u>.
- Update the timeline offset<sup>p429</sup> to the date and time that corresponds to the zero time in the media timeline<sup>p427</sup> established in the previous step, if any. If no explicit time and date is given by the media resource<sup>p412</sup>, the timeline offset<sup>p429</sup> must be set to Not-a-Number (NaN).
- Set the current playback position<sup>p428</sup> and the official playback position<sup>p428</sup> to the earliest possible position<sup>p428</sup>.
- 4. Update the <u>duration<sup>p429</sup></u> attribute with the time of the last frame of the resource, if known, on the <u>media</u> <u>timeline<sup>p427</sup></u> established above. If it is not known (e.g. a stream that is in principle infinite), update the <u>duration<sup>p429</sup></u> attribute to the value positive Infinity.

# Note

The user agent <u>will<sup>p429</sup></u> queue a media element task<sup>p412</sup></u> given the <u>media element<sup><math>p411</sup></u> to fire an event named <u>durationchange<sup>p464</sup></u> at the element at this point.</sup></u></sup></u></sup>

5. For video<sup>p403</sup> elements, set the videoWidth<sup>p405</sup> and videoHeight<sup>p405</sup> attributes, and <u>queue a media element</u> task<sup>p412</sup> given the media element<sup>p411</sup> to fire an event named <u>resize<sup>p464</sup></u> at the <u>media element<sup>p411</sup></u>.

# Note

*Further* **resize**<sup>p464</sup> *events will be fired if the dimensions subsequently change.* 

6. Set the <u>readyState<sup>p432</sup></u> attribute to <u>HAVE\_METADATA<sup>p430</sup></u>.

#### Note

A loadedmetadata<sup>p464</sup> DOM event will be fired<sup>p430</sup> as part of setting the readyState<sup>p432</sup> attribute to a new value.

- 7. Let jumped be false.
- If the media element<sup>p411</sup>'s default playback start position<sup>p428</sup> is greater than zero, then seek<sup>p439</sup> to that time, and let *jumped* be true.
- 9. Let the media element<sup>p411</sup>'s default playback start position<sup>p428</sup> be zero.
- 10. Let the *initial playback position* be zero.
- 11. If either the media resource<sup>p412</sup> or the URL of the *current media resource* indicate a particular start time, then set the *initial playback position* to that time and, if *jumped* is still false, seek<sup>p439</sup> to that time.

#### Example

For example, with media formats that support <u>media fragment syntax</u>, the <u>fragment</u> can be used to indicate a start position.

- 12. If there is no <u>enabled <sup>p445</sup></u> audio track, then enable an audio track. This <u>will cause a change event to be</u> fired <sup>p445</sup>.
- If there is no selected<sup>p445</sup> video track, then select a video track. This will cause a change event to be fired<sup>p445</sup>.

Once the <u>readyState<sup>p432</sup></u> attribute reaches <u>HAVE\_CURRENT\_DATA<sup>p430</sup></u>, after the <u>loadeddata</u> event has been fired<sup>p431</sup>, set the element's <u>delaying-the-load-event flag<sup>p415</sup></u> to false. This stops <u>delaying the load event<sup>p1340</sup></u>.

# Note

A user agent that is attempting to reduce network usage while still fetching the metadata for each <u>media</u> <u>resource<sup>p412</sup></u> would also stop buffering at this point, following <u>the rules described previously<sup>p421</sup></u>, which involve the <u>networkState<sup>p415</sup></u> attribute switching to the <u>NETWORK\_IDLE<sup>p415</sup></u> value and a <u>suspend<sup>p463</sup></u> event firing.

#### Note

The user agent is required to determine the duration of the <u>media resource<sup>p412</sup></u> and go through this step before playing.</u></sup>

→ Once the entire media resource<sup>p412</sup> has been fetched (but potentially before any of it has been decoded)
 Fire an event named progress<sup>p463</sup> at the media element<sup>p411</sup>.

Set the <u>networkState<sup>p415</sup></u> to <u>NETWORK\_IDLE<sup>p415</sup></u> and <u>fire an event</u> named <u>suspend<sup>p463</sup></u> at the <u>media element<sup>p411</sup></u>.

If the user agent ever discards any media data<sup>p412</sup> and then needs to resume the network activity to obtain it again, then it must <u>queue a media element task<sup>p412</sup></u> given the <u>media element<sup>p411</sup></u> to set the <u>networkState<sup>p415</sup></u> to <u>NETWORK\_LOADING<sup>p415</sup></u>.

#### Note

If the user agent can keep the <u>media resource<sup>p412</sup></u> loaded, then the algorithm will continue to its final step below, which aborts the algorithm.

ightarrow If the connection is interrupted after some media data<sup>p412</sup> has been received, causing the user agent to

## give up trying to fetch the resource

Fatal network errors that occur after the user agent has established whether the *current media resource* is usable (i.e. once the <u>media element<sup>p411</sup></u>'s <u>readyState<sup>p432</sup></u> attribute is no longer <u>HAVE\_NOTHING<sup>p430</sup></u>) must cause the user agent to execute the following steps:

- 1. The user agent should cancel the fetching process.
- 2. Set the <u>error<sup>p412</sup></u> attribute to the result of <u>creating a MediaError<sup>p413</sup></u> with <u>MEDIA\_ERR\_NETWORK<sup>p413</sup></u>.
- 3. Set the element's <u>networkState<sup>p415</sup></u> attribute to the <u>NETWORK\_IDLE<sup>p415</sup></u> value.
- 4. Set the element's <u>delaying-the-load-event flag</u><sup>p415</sup> to false. This stops <u>delaying the load event p1340</u>.
- 5. Fire an event named error<sup>p463</sup> at the media element<sup>p411</sup>.
- 6. Abort the overall <u>resource selection algorithm<sup>p417</sup></u>.

# 

Fatal errors in decoding the <u>media data<sup>p412</sup></u> that occur after the user agent has established whether the *current media resource* is usable (i.e. once the <u>media element<sup>p411</sup>'s readyState<sup>p432</sup></u> attribute is no longer <u>HAVE\_NOTHING<sup>p430</sup></u>) must cause the user agent to execute the following steps:

- 1. The user agent should cancel the fetching process.
- 2. Set the <u>error</u><sup>p412</sup> attribute to the result of <u>creating a MediaError</u><sup>p413</sup> with <u>MEDIA\_ERR\_DECODE</u><sup>p413</sup>.
- 3. Set the element's <u>networkState<sup> $p415</sup></u> attribute to the <u>NETWORK_IDLE<sup><math>p415</sup>$ </u> value.</u></sup></u></sup>
- 4. Set the element's <u>delaying-the-load-event flag</u><sup>p415</sup> to false. This stops <u>delaying the load event</u><sup>p1340</sup>.
- 5. Fire an event named error  $p^{463}$  at the media element  $p^{411}$ .
- 6. Abort the overall resource selection algorithm<sup>p417</sup>.

# $\Rightarrow$ If the media data<sup>p412</sup> fetching process is aborted by the user

The fetching process is aborted by the user, e.g. because the user pressed a "stop" button, the user agent must execute the following steps. These steps are not followed if the load() <sup>p416</sup> method itself is invoked while these steps are running, as the steps above handle that particular kind of abort.

- 1. The user agent should cancel the fetching process.
- 2. Set the <u>error<sup>p412</sup></u> attribute to the result of <u>creating a MediaError<sup>p413</sup></u> with <u>MEDIA\_ERR\_ABORTED<sup>p413</sup></u>.
- 3. <u>Fire an event named abort<sup>p463</sup></u> at the <u>media element<sup>p411</sup></u>.
- 4. If the media element<sup>p411</sup>'s readyState<sup>p432</sup> attribute has a value equal to <u>HAVE\_NOTHING<sup>p430</sup></u>, set the element's <u>networkState<sup>p415</sup></u> attribute to the <u>NETWORK\_EMPTY<sup>p415</sup></u> value, set the element's <u>show poster flag<sup>p428</sup></u> to true, and <u>fire an event</u> named <u>emptied<sup>p464</sup></u> at the element.

Otherwise, set the element's <u>networkState<sup>p415</sup></u> attribute to the <u>NETWORK\_IDLE<sup>p415</sup></u> value.

- 5. Set the element's <u>delaying-the-load-event flag</u><sup>p415</sup> to false. This stops <u>delaying the load event</u><sup>p1340</sup>.
- 6. Abort the overall resource selection algorithm<sup>p417</sup>.

# → If the media data<sup>p412</sup> can be fetched but has non-fatal errors or uses, in part, codecs that are unsupported, preventing the user agent from rendering the content completely correctly but not preventing playback altogether

The server returning data that is partially usable but cannot be optimally rendered must cause the user agent to render just the bits it can handle, and ignore the rest.

→ If the <u>media resource<sup>p412</sup></u> is found to declare a <u>media-resource-specific text track<sup>p449</sup></u> that the user agent supports

If the media data  $p^{p412}$  is <u>CORS-same-origin  $p^{p97}$ </u>, run the steps to expose a media-resource-specific text track  $p^{p449}$  with the relevant data.

Cross-origin videos do not expose their subtitles, since that would allow attacks such as hostile sites reading subtitles from confidential videos on a user's intranet.

 Final step: If the user agent ever reaches this step (which can only happen if the entire resource gets loaded and kept available): abort the overall resource selection algorithm<sup>p417</sup>.

When a <u>media element<sup>p411</sup></u> is to **forget the media element's media-resource-specific tracks**, the user agent must remove from the <u>media element<sup>p411</sup></u>'s list of text tracks<sup>p446</sup> all the <u>media-resource-specific text tracks<sup>p449</sup></u>, then empty the <u>media element<sup>p411</sup></u>'s <u>audioTracks<sup>p441</sup></u> attribute's <u>AudioTrackList<sup>p442</sup></u> object, then empty the <u>media element<sup>p411</sup></u>'s <u>videoTracks<sup>p441</sup></u> attribute's <u>VideoTrackList<sup>p442</sup></u> object. No events (in particular, no <u>removetrack<sup>p465</sup></u> events) are fired as part of this; the <u>error<sup>p463</sup></u> and <u>emptied<sup>p464</sup></u> events, fired by the algorithms that invoke this one, can be used instead.

# The **preload** attribute is an <u>enumerated attribute<sup>p74</sup></u> with the following keywords and states:

Keyword	State	Brief description
auto	Automatic	Hints to the user agent that the user agent can put the user's needs first without risk to the server, up to and including optimistically
(the empty string)		downloading the entire resource.
none	None	Hints to the user agent that either the author does not expect the user to need the media resource, or that the server wants to minimize unnecessary traffic. This state does not provide a hint regarding how aggressively to actually download the media resource if buffering starts anyway (e.g. once the user hits "play").
metadata	Metadata	Hints to the user agent that the author does not expect the user to need the media resource, but that fetching the resource metadata (dimensions, track list, duration, etc.), and maybe even the first few frames, is reasonable. If the user agent precisely fetches no more than the metadata, then the media element <sup>p411</sup> will end up with its <u>readyState<sup>p432</sup></u> attribute set to <u>HAVE_METADATA<sup>p430</sup></u> ; typically though, some frames will be obtained as well and it will probably be <u>HAVE_CURRENT_DATA<sup>p430</sup></u> or <u>HAVE_EUTURE_DATA<sup>p430</sup></u> . When the media resource is playing, hints to the user agent that bandwidth is to be considered scarce, e.g. suggesting throttling the download so that the media data is obtained at the slowest possible rate that still maintains consistent playback.

The attribute's *missing value default<sup>p74</sup>* and *invalid value default<sup>p74</sup>* are both implementation-defined, though the <u>Metadata<sup>p426</sup></u> state is suggested as a compromise between reducing server load and providing an optimal user experience.

The attribute can be changed even once the media resource  $p^{412}$  is being buffered or played; the descriptions in the table above are to be interpreted with that in mind.

#### Note

Authors might switch the attribute from "none<sup>p426</sup>" or "metadata<sup>p426</sup>" to "auto<sup>p426</sup>" dynamically once the user begins playback. For example, on a page with many videos this might be used to indicate that the many videos are not to be downloaded unless requested, but that once one is requested it is to be downloaded aggressively.

The preload<sup>P426</sup> attribute is intended to provide a hint to the user agent about what the author thinks will lead to the best user experience. The attribute may be ignored altogether, for example based on explicit user preferences or based on the available connectivity.

The **preload** IDL attribute must reflect<sup>p102</sup> the content attribute of the same name, limited to only known values<sup>p103</sup>.

# Note

The <u>autoplay</u><sup>p432</sup> attribute can override the <u>preload</u><sup>p426</sup> attribute (since if the media plays, it naturally has to buffer first, regardless of the hint given by the <u>preload</u><sup>p426</sup> attribute). Including both is not an error, however.

# For web developers (non-normative)

# media.buffered<sup>p426</sup>

Returns a TimeRanges<sup>p462</sup> object that represents the ranges of the media resource<sup>p412</sup> that the user agent has buffered.

The **buffered** attribute must return a new static <u>normalized TimeRanges object<sup>p463</sup></u> that represents the ranges of the <u>media</u> resource<sup>p412</sup>, if any, that the user agent has buffered, at the time the attribute is evaluated. Users agents must accurately determine the ranges available, even for media streams where this can only be determined by tedious inspection.

# Note

Typically this will be a single range anchored at the zero point, but if, e.g. the user agent uses HTTP range requests in response to seeking, then there could be multiple ranges.

User agents may discard previously buffered data.

# Note

Thus, a time position included within a range of the objects return by the **<u>buffered<sup>p426</sup></u> attribute at one time can end up being not** included in the range(s) of objects returned by the same attribute at later times.

#### <sup>™</sup>Warning!

Returning a new object each time is a bad pattern for attribute getters and is only enshrined here as it would be costly to change it. It is not to be copied to new APIs.

# 4.8.11.6 Offsets into the media resource $\,\S^{\rm p42}$

# For web developers (non-normative)

# media.duration<sup>p429</sup>

Returns the length of the media resource<sup>p412</sup>, in seconds, assuming that the start of the media resource<sup>p412</sup> is at time zero.

Returns NaN if the duration isn't available.

Returns Infinity for unbounded streams.

# media.currentTime<sup>p428</sup> [ = value ]

Returns the official playback position<sup>p428</sup>, in seconds.

Can be set, to seek to the given time.

A media resource<sup>p412</sup> has a **media timeline** that maps times (in seconds) to positions in the media resource<sup>p412</sup>. The origin of a timeline is its earliest defined position. The duration of a timeline is its last defined position.

**Establishing the media timeline**: if the media resource<sup>p412</sup> somehow specifies an explicit timeline whose origin is not negative (i.e. gives each frame a specific time offset and gives the first frame a zero or positive offset), then the media timeline<sup>p427</sup> should be that timeline. (Whether the media resource<sup>p412</sup> can specify a timeline or not depends on the media resource's<sup>p412</sup> format.) If the media resource<sup>p412</sup> specifies an explicit start time and date, then that time and date should be considered the zero point in the media timeline timeline<sup>p427</sup>; the timeline offset<sup>p429</sup> will be the time and date, exposed using the getStartDate()<sup>p429</sup> method.

If the <u>media resource  $p^{412}$ </u> has a discontinuous timeline, the user agent must extend the timeline used at the start of the resource across the entire resource, so that the <u>media timeline  $p^{427}$ </u> of the <u>media resource  $p^{412}$ </u> increases linearly starting from the <u>earliest possible</u> <u>position  $p^{428}$ </u> (as defined below), even if the underlying <u>media data  $p^{412}$ </u> has out-of-order or even overlapping time codes.

# Example

For example, if two clips have been concatenated into one video file, but the video format exposes the original times for the two clips, the video data might expose a timeline that goes, say, 00:15..00:29 and then 00:05..00:38. However, the user agent would not expose those times; it would instead expose the times as 00:15..00:29 and 00:29..01:02, as a single video.

In the rare case of a <u>media resource<sup>p412</sup></u> that does not have an explicit timeline, the zero time on the <u>media timeline<sup>p427</sup></u> should correspond to the first frame of the <u>media resource<sup>p412</sup></u>. In the even rarer case of a <u>media resource<sup>p412</sup></u> with no explicit timings of any kind, not even frame durations, the user agent must itself determine the time for each frame in an <u>implementation-defined</u> manner.



# Note

An example of a file format with no explicit timeline but with explicit frame durations is the Animated GIF format. An example of a file format with no explicit timings at all is the JPEG-push format (multipart/x-mixed-replace<sup>p1425</sup> with JPEG frames, often used as the format for MJPEG streams).

If, in the case of a resource with no timing information, the user agent will nonetheless be able to seek to an earlier point than the first frame originally provided by the server, then the zero time should correspond to the earliest seekable time of the media resource<sup>p412</sup>;

otherwise, it should correspond to the first frame received from the server (the point in the media resource<sup>p412</sup> at which the user agent began receiving the stream).

# Note

At the time of writing, there is no known format that lacks explicit frame time offsets yet still supports seeking to a frame before the first frame sent by the server.

#### Example

Consider a stream from a TV broadcaster, which begins streaming on a sunny Friday afternoon in October, and always sends connecting user agents the media data on the same media timeline, with its zero time set to the start of this stream. Months later, user agents connecting to this stream will find that the first frame they receive has a time with millions of seconds. The getStartDate()<sup>p429</sup> method would always return the date that the broadcast started; this would allow controllers to display real times in their scrubber (e.g. "2:30pm") rather than a time relative to when the broadcast began ("8 months, 4 hours, 12 minutes, and 23 seconds").

Consider a stream that carries a video with several concatenated fragments, broadcast by a server that does not allow user agents to request specific times but instead just streams the video data in a predetermined order, with the first frame delivered always being identified as the frame with time zero. If a user agent connects to this stream and receives fragments defined as covering timestamps 2010-03-20 23:15:00 UTC to 2010-03-21 00:05:00 UTC and 2010-02-12 14:25:00 UTC to 2010-02-12 14:35:00 UTC, it would expose this with a media timeline<sup>p427</sup> starting at 0s and extending to 3,600s (one hour). Assuming the streaming server disconnected at the end of the second clip, the duration<sup>p429</sup> attribute would then return 3,600. The getStartDate().<sup>p429</sup> method would return a Date object with a time corresponding to 2010-03-20 23:15:00 UTC. However, if a different user agent connected five minutes later, *it* would (presumably) receive fragments covering timestamps 2010-03-20 23:20:00 UTC to 2010-03-21 00:05:00 UTC and 2010-02-12 14:25:00 UTC to 2010-02-12 14:35:00 UTC, and would expose this with a media timeline<sup>p427</sup> starting at 0s and extending to 3,300s (fifty five minutes). In this case, the getStartDate().<sup>p429</sup> method would return a Date object with a time corresponding to 2010-02-12 14:35:00 UTC, and would return a Date object with a time corresponding to 2010-02-12 14:35:00 UTC, and would return a Date object with a time corresponding to 3,300s (fifty five minutes). In this case, the getStartDate().<sup>p429</sup> method would return a Date object with a time corresponding to 2010-03-20 23:20:00 UTC.

In both of these examples, the <u>seekable<sup>p441</sup></u> attribute would give the ranges that the controller would want to actually display in its UI; typically, if the servers don't support seeking to arbitrary times, this would be the range of time from the moment the user agent connected to the stream up to the latest frame that the user agent has obtained; however, if the user agent starts discarding earlier information, the actual range might be shorter.

In any case, the user agent must ensure that the <u>earliest possible position  $p^{428}$ </u> (as defined below) using the established <u>media</u> timeline  $p^{427}$ , is greater than or equal to zero.

The media timeline<sup>p427</sup> also has an associated clock. Which clock is used is user-agent defined, and may be media resource<sup>p412</sup>-dependent, but it should approximate the user's wall clock.

<u>Media elements<sup>p411</sup></u> have a **current playback position**, which must initially (i.e. in the absence of <u>media data<sup>p412</sup></u>) be zero seconds. The <u>current playback position<sup>p428</sup></u> is a time on the <u>media timeline<sup>p427</sup></u>.

<u>Media elements<sup>p411</sup></u> also have an**official playback position**, which must initially be set to zero seconds. The <u>official playback</u> <u>position<sup><math>p428</sup></u> is an approximation of the <u>current playback position<sup>p428</sup></u> that is kept stable while scripts are running.</u></sup></u></sup></u></sup>

<u>Media elements<sup>p411</sup></u> also have a **default playback start position**, which must initially be set to zero seconds. This time is used to allow the element to be seeked even before the media is loaded.

Each <u>media element<sup>p411</sup></u> has a **show poster flag**. When a <u>media element<sup>p411</sup></u> is created, this flag must be set to true. This flag is used to control when the user agent is to show a poster frame for a <u>video<sup>p403</sup></u> element instead of showing the video contents.

The **currentTime** attribute must, on getting, return the <u>media element<sup>p411</sup></u>'s <u>default playback start position<sup>p428</sup></u>, unless that is zero, in which case it must return the element's <u>official playback position<sup>p428</sup></u>. The returned value must be expressed in seconds. On setting, if the <u>media element<sup>p411</sup></u>'s <u>readyState<sup>p432</sup></u> is <u>HAVE\_NOTHING<sup>p430</sup></u>, then it must set the <u>media element<sup>p411</sup></u>'s <u>default playback start</u> position<sup>p428</sup> to the new value; otherwise, it must set the <u>official playback position<sup>p428</sup></u> to the new value and then <u>seek<sup>p439</sup></u> to the new value. The new value must be interpreted as being in seconds.

If the <u>media resource  $p^{412}$ </u> is a streaming resource, then the user agent might be unable to obtain certain parts of the resource after it has expired from its buffer. Similarly, some <u>media resources  $p^{412}$ </u> might have a <u>media timeline  $p^{427}$ </u> that doesn't start at zero. The **earliest possible position** is the earliest position in the stream or resource that the user agent can ever obtain again. It is also a time on the media timeline  $p^{427}$ .

# Note

The <u>earliest possible position<sup>p428</sup></u> is not explicitly exposed in the API; it corresponds to the start time of the first range in the <u>seekable<sup>p441</sup></u> attribute's <u>TimeRanges<sup>p462</sup></u> object, if any, or the <u>current playback position<sup>p428</sup></u> otherwise.

When the <u>earliest possible position<sup>p428</sup></u> changes, then: if the <u>current playback position<sup>p428</sup></u> is before the <u>earliest possible position<sup>p428</sup></u>, the user agent must <u>seek<sup>p439</sup></u> to the <u>earliest possible position<sup>p428</sup></u>; otherwise, if the user agent has not fired a <u>timeupdate<sup>p464</sup></u> event at the element in the past 15 to 250ms and is not still running event handlers for such an event, then the user agent must <u>queue a media</u> element task<sup>p412</sup> given the <u>media element<sup>p411</sup></u> to fire an event named <u>timeupdate<sup>p464</sup></u> at the element.

# Note

Because of the above requirement and the requirement in the <u>resource fetch algorithm<sup>p420</sup></u> that kicks in <u>when the metadata of the</u> <u>clip becomes known<sup>p423</sup></u>, the <u>current playback position<sup>p428</sup></u> can never be less than the <u>earliest possible position<sup>p428</sup></u>.

If at any time the user agent learns that an audio or video track has ended and all <u>media data<sup>p412</sup></u> relating to that track corresponds to parts of the <u>media timeline<sup>p427</sup></u> that are *before* the <u>earliest possible position<sup>p428</sup></u>, the user agent may <u>queue a media element task<sup>p412</sup></u> given the <u>media element<sup>p411</sup></u> to run these steps:

- Remove the track from the <u>audioTracks<sup>p441</sup></u> attribute's <u>AudioTrackList<sup>p442</sup></u> object or the <u>videoTracks<sup>p441</sup></u> attribute's <u>VideoTrackList<sup>p442</sup></u> object as appropriate.
- Fire an event named <u>removetrack<sup>p465</sup></u> at the <u>media element<sup>p411</sup></u>'s aforementioned <u>AudioTrackList<sup>p442</sup></u> or <u>VideoTrackList<sup>p442</sup></u> object, using <u>TrackEvent<sup>p463</sup></u>, with the <u>track<sup>p463</sup></u> attribute initialized to the <u>AudioTrack<sup>p442</sup></u> or <u>VideoTrack<sup>p442</sup></u> object representing the track.

The **duration** attribute must return the time of the end of the <u>media resource<sup>p412</sup></u>, in seconds, on the <u>media timeline<sup>p427</sup></u>. If no <u>media</u>  $data^{p412}$  is available, then the attributes must return the Not-a-Number (NaN) value. If the <u>media resource<sup>p412</sup></u> is not known to be bounded (e.g. streaming radio, or a live event with no announced end time), then the attribute must return the positive Infinity value.

The user agent must determine the duration of the <u>media resource<sup>p412</sup></u> before playing any part of the <u>media data<sup>p412</sup></u> and before setting <u>readyState<sup>p432</sup></u> to a value greater than or equal to <u>HAVE\_METADATA<sup>p430</sup></u>, even if doing so requires fetching multiple parts of the resource.

When the length of the <u>media resource<sup>p412</sup></u> changes to a known value (e.g. from being unknown to known, or from a previously established length to a new length) the user agent must <u>queue a media element task<sup>p412</sup></u> given the <u>media element<sup>p411</sup></u> to <u>fire an event</u> named <u>durationchange<sup>p464</sup></u> at the <u>media element<sup>p411</sup></u>. (The event is not fired when the duration is reset as part of loading a new media resource.) If the duration is changed such that the <u>current playback position<sup>p428</sup></u> ends up being greater than the time of the end of the <u>media resource<sup>p412</sup></u>, then the user agent must also <u>seek<sup>p439</sup></u> to the time of the end of the <u>media resource<sup>p412</sup></u>.

# Example

If an "infinite" stream ends for some reason, then the duration would change from positive Infinity to the time of the last frame or sample in the stream, and the <u>durationchange<sup>p464</sup></u> event would be fired. Similarly, if the user agent initially estimated the <u>media</u> resource<sup>p412</sup>'s duration instead of determining it precisely, and later revises the estimate based on new information, then the duration would change and the <u>durationchange<sup>p464</sup></u> event would be fired.

Some video files also have an explicit date and time corresponding to the zero time in the <u>media timeline<sup>p427</sup></u>, known as the **timeline offset**. Initially, the <u>timeline offset<sup>p429</sup></u> must be set to Not-a-Number (NaN).

The getStartDate() method must return a new Date object<sup>p56</sup> representing the current timeline offset<sup>p429</sup>.</sup>

The loop attribute is a boolean attribute<sup>p73</sup> that, if specified, indicates that the media element<sup>p411</sup> is to seek back to the start of the media resource<sup>p412</sup> upon reaching the end.

The **loop** IDL attribute must <u>reflect<sup>p102</sup></u> the content attribute of the same name.

# 4.8.11.7 Ready states $S^{p42}$

#### media.readyState<sup>p432</sup>

Returns a value that expresses the current state of the element with respect to rendering the <u>current playback position<sup>p428</sup></u>, from the codes in the list below.

<u>Media elements<sup>p411</sup></u> have a *ready state*, which describes to what degree they are ready to be rendered at the <u>current playback</u> <u>position<sup>p428</sup></u>. The possible values are as follows; the ready state of a media element at any particular time is the greatest value describing the state of the element:

#### **HAVE\_NOTHING (numeric value 0)**

No information regarding the <u>media resource<sup>p412</sup></u> is available. No data for the <u>current playback position<sup>p428</sup></u> is available. <u>Media</u> <u>elements<sup>p411</sup></u> whose <u>networkState<sup>p415</sup></u> attribute are set to <u>NETWORK\_EMPTY<sup>p415</sup></u> are always in the <u>HAVE\_NOTHING<sup>p430</sup></u> state.

# **HAVE\_METADATA** (numeric value 1)

Enough of the resource has been obtained that the duration of the resource is available. In the case of a <u>video<sup>p403</sup></u> element, the dimensions of the video are also available. No <u>media data<sup>p412</sup></u> is available for the immediate <u>current playback position<sup>p428</sup></u>.</u></sup></u></sup>

#### HAVE\_CURRENT\_DATA (numeric value 2)

Data for the immediate <u>current playback position<sup>p428</sup></u> is available, but either not enough data is available that the user agent could successfully advance the <u>current playback position<sup>p428</sup></u> in the <u>direction of playback<sup>p436</sup></u> at all without immediately reverting to the <u>HAVE\_METADATA<sup>p430</sup></u> state, or there is no more data to obtain in the <u>direction of playback<sup>p436</sup></u>. For example, in video this corresponds to the user agent having data from the current frame, but not the next frame, when the <u>current playback position<sup>p428</sup></u> is at the end of the current frame; and to when <u>playback has ended<sup>p433</sup></u>.

#### HAVE\_FUTURE\_DATA (numeric value 3)

Data for the immediate <u>current playback position<sup>p428</sup></u> is available, as well as enough data for the user agent to advance the <u>current</u> <u>playback position<sup>p428</sup></u> in the <u>direction of playback<sup>p436</sup></u> at least a little without immediately reverting to the <u>HAVE\_METADATA<sup>p430</sup></u> state, and <u>the text tracks are ready<sup>p447</sup></u>. For example, in video this corresponds to the user agent having data for at least the current frame and the next frame when the <u>current playback position<sup>p428</sup></u> is at the instant in time between the two frames, or to the user agent having the video data for the current frame and audio data to keep playing at least a little when the <u>current playback position<sup>p428</sup></u> is in the middle of a frame. The user agent cannot be in this state if <u>playback has ended<sup>p433</sup></u>, as the <u>current playback position<sup>p428</sup></u> can never advance in this case.

#### HAVE\_ENOUGH\_DATA (numeric value 4)

All the conditions described for the <u>HAVE\_FUTURE\_DATA<sup>P430</sup></u> state are met, and, in addition, either of the following conditions is also true:

- The user agent estimates that data is being fetched at a rate where the <u>current playback position<sup>p428</sup></u>, if it were to advance at the element's <u>playbackRate<sup>p434</sup></u>, would not overtake the available data before playback reaches the end of the <u>media</u> resource<sup>p412</sup>.
- The user agent has entered a state where waiting longer will not result in further data being obtained, and therefore nothing would be gained by delaying playback any further. (For example, the buffer might be full.)

# Note

In practice, the difference between HAVE\_METADATA<sup>P430</sup> and HAVE\_CURRENT\_DATA<sup>P430</sup> is negligible. Really the only time the difference is relevant is when painting a video<sup>P403</sup> element onto a canvas<sup>p671</sup>, where it distinguishes the case where something will be drawn (HAVE\_CURRENT\_DATA<sup>P430</sup> or greater) from the case where nothing is drawn (HAVE\_METADATA<sup>P430</sup> or less). Similarly, the difference between HAVE\_CURRENT\_DATA<sup>P430</sup> (only the current frame) and HAVE\_FUTURE\_DATA<sup>P430</sup> (at least this frame and the next) can be negligible (in the extreme, only one frame). The only time that distinction really matters is when a page provides an interface for "frame-by-frame" navigation.

When the ready state of a <u>media element<sup>p411</sup></u> whose <u>networkState<sup>p415</sup></u> is not <u>NETWORK\_EMPTY<sup>p415</sup></u> changes, the user agent must follow the steps given below:

- 1. Apply the first applicable set of substeps from the following list:
  - General State was HAVE\_NOTHING<sup>p430</sup>, and the new ready state is HAVE\_METADATA<sup>p430</sup>
     Queue a media element task<sup>p412</sup> given the media element<sup>p411</sup> to fire an event named loadedmetadata<sup>p464</sup> at the element.

Note

Before this task is run, as part of the <u>event loop<sup>p1104</sup></u> mechanism, the rendering will have been updated to resize the <u>video<sup>p403</sup></u> element if appropriate.

↔ If the previous ready state was <u>HAVE\_METADATA<sup>P430</sup></u> and the new ready state is <u>HAVE\_CURRENT\_DATA<sup>P430</sup></u> or greater

If this is the first time this occurs for this media element<sup>p411</sup> since the <u>load()</u><sup>p416</sup> algorithm was last invoked, the user agent must <u>queue a media element task</u><sup>p412</sup> given the <u>media element</u><sup>p411</sup> to fire an event named <u>loadeddata</u><sup>p464</sup> at the element.

If the new ready state is <u>HAVE\_FUTURE\_DATA<sup>P430</sup></u> or <u>HAVE\_ENOUGH\_DATA<sup>P430</sup></u>, then the relevant steps below must then be run also.

→ If the previous ready state was <u>HAVE\_FUTURE\_DATA<sup>p430</sup></u> or more, and the new ready state is
<u>HAVE\_CURRENT\_DATA<sup>p430</sup></u> or less

If the media element<sup>p411</sup> was potentially playing<sup>p433</sup> before its <u>readyState<sup>p432</sup></u> attribute changed to a value lower than <u>HAVE\_FUTURE\_DATA<sup>p430</sup></u>, and the element has not <u>ended playback<sup>p433</sup></u>, and playback has not <u>stopped due to errors<sup>p433</sup></u>, paused for user interaction<sup>p433</sup>, or paused for in-band content<sup>p433</sup>, the user agent must <u>queue a media element</u> task<sup>p412</sup> given the media element<sup>p411</sup> to fire an event named <u>timeupdate<sup>p464</sup></u> at the element, and <u>queue a media</u> element task<sup>p412</sup> given the media element<sup>p411</sup> to fire an event named <u>waiting<sup>p464</sup></u> at the element.

# → If the previous ready state was <u>HAVE\_CURRENT\_DATA<sup>p430</sup></u> or less, and the new ready state is <u>HAVE\_FUTURE\_DATA<sup>p430</sup></u>

The user agent must <u>queue a media element task  $p^{412}$ </u> given the <u>media element  $p^{411}$ </u> to <u>fire an event</u> named <u>canplay  $p^{464}$ </u> at the element.

If the element's paused<sup>p432</sup> attribute is false, the user agent must notify about playing<sup>p435</sup> for the element.

# ↔ If the new ready state is <u>HAVE\_ENOUGH\_DATA<sup>p430</sup></u>

If the previous ready state was <u>HAVE\_CURRENT\_DATA<sup>P430</sup></u> or less, the user agent must <u>queue a media element task<sup>p412</sup></u> given the <u>media element<sup>p411</sup></u> to fire an event named <u>canplay<sup>P464</sup></u> at the element, and, if the element's <u>paused<sup>P432</sup></u> attribute is false, <u>notify about playing<sup>P435</sup></u> for the element.

The user agent must <u>queue a media element task<sup>p412</sup></u> given the <u>media element<sup><math>p411</sup></u> to <u>fire an event</u> named <u>canplaythrough<sup>p464</sup></u> at the element.</u></sup></u></sup></u></sup>

If the element is not <u>eligible for autoplay</u><sup>p433</sup>, then the user agent must abort these substeps.

The user agent may run the following substeps:

- 1. Set the paused<sup>p432</sup> attribute to false.
- 2. If the element's show poster flag <sup>p428</sup> is true, set it to false and run the <u>time marches on <sup>p437</sup></u> steps.
- 3. Queue a media element task  $p^{412}$  given the element to fire an event named  $play p^{464}$  at the element.
- 4. Notify about playing <sup>p435</sup> for the element.

Alternatively, if the element is a <u>video<sup>p403</sup></u> element, the user agent may start observing whether the element intersects the viewport<sup>p1369</sup>. When the element starts intersecting the viewport<sup>p1369</sup>, if the element is still eligible for <u>autoplay<sup>p433</sup></u>, run the substeps above. Optionally, when the element stops <u>intersecting the viewport<sup>p1369</sup></u>, if the <u>can</u> <u>autoplay<sup>p433</sup></u>, run the substeps above. Optionally, when the element stops intersecting the viewport<sup>p1369</sup>, if the <u>can</u> <u>autoplay<sup>p435</sup></u> is still true and the <u>autoplay<sup>p432</sup></u> attribute is still specified, run the following substeps:

- 1. Run the internal pause steps  $p^{436}$  and set the can autoplay flag  $p^{415}$  to true.
- 2. <u>Queue a media element task<sup>p412</sup></u> given the element to <u>fire an event</u> named <u>pause<sup>p464</sup></u> at the element.

# Note

The substeps for playing and pausing can run multiple times as the element starts or stops intersecting the viewport<sup>p1369</sup></sup>, as long as the can autoplay flag<sup><math>P415</sup> is true.</sup>

Note

User agents do not need to support autoplay, and it is suggested that user agents honor user preferences on the

matter. Authors are urged to use the autoplay<sup>p432</sup> attribute rather than using script to force the video to play, so as to allow the user to override the behavior if so desired.

# Note

It is possible for the ready state of a media element to jump between these states discontinuously. For example, the state of a media element can jump straight from <u>HAVE\_METADATA<sup>p430</sup></u> to <u>HAVE\_ENOUGH\_DATA<sup>p430</sup></u> without passing through the <u>HAVE\_CURRENT\_DATA<sup>p430</sup></u> and <u>HAVE\_FUTURE\_DATA<sup>p430</sup></u> states.

The **readyState** IDL attribute must, on getting, return the value described above that describes the current ready state of the media element<sup>p411</sup>.

The **autoplay** attribute is a <u>boolean attribute<sup>p73</sup></u>. When present, the user agent (as described in the algorithm described herein) will automatically begin playback of the <u>media resource<sup>p412</sup></u> as soon as it can do so without stopping.

# Note

Authors are urged to use the autoplay<sup>p432</sup> attribute rather than using script to trigger automatic playback, as this allows the user to override the automatic playback when it is not desired, e.g. when using a screen reader. Authors are also encouraged to consider not using the automatic playback behavior at all, and instead to let the user agent wait for the user to start playback explicitly.

The **autoplay** IDL attribute must reflect<sup>p102</sup> the content attribute of the same name.

# 4.8.11.8 Playing the media resource §<sup>P43</sup>

# For web developers (non-normative)

# media.paused<sup>p432</sup>

Returns true if playback is paused; false otherwise.

#### media.ended<sup>p433</sup>

Returns true if playback has reached the end of the media resource <sup>p412</sup>.

# media.defaultPlaybackRate<sup>p434</sup> [ = value ]

Returns the default rate of playback, for when the user is not fast-forwarding or reversing through the media resource<sup>p412</sup>.

Can be set, to change the default rate of playback.

The default rate has no direct effect on playback, but if the user switches to a fast-forward mode, when they return to the normal playback mode, it is expected that the rate of playback will be returned to the default rate of playback.

# media.playbackRate<sup>p434</sup> [ = value ]

Returns the current rate playback, where 1.0 is normal speed.

Can be set, to change the rate of playback.

#### media.preservesPitch<sup>p435</sup>

Returns true if pitch-preserving algorithms are used when the playbackRate<sup>p434</sup> is not 1.0. The default value is true.

Can be set to false to have the <u>media resource<sup>p412</sup></u>'s audio pitch change up or down depending on the <u>playbackRate<sup>p434</sup></u>. This is useful for aesthetic and performance reasons.

# media.played<sup>p435</sup>

Returns a TimeRanges<sup>p462</sup> object that represents the ranges of the media resource<sup>p412</sup> that the user agent has played.

#### media.play<sup>p435</sup>()

Sets the paused  $p^{432}$  attribute to false, loading the media resource  $p^{412}$  and beginning playback if necessary. If the playback had ended, will restart it from the start.

# media.pause<sup>p436</sup>()

Sets the paused<sup>p432</sup> attribute to true, loading the media resource<sup>p412</sup> if necessary.

The **paused** attribute represents whether the media element<sup>p411</sup> is paused or not. The attribute must initially be true.

A <u>media element<sup>p411</sup></u> is a **blocked media element** if its <u>readyState<sup>p432</sup></u> attribute is in the <u>HAVE\_NOTHING<sup>p430</sup></u> state, the <u>HAVE\_METADATA<sup>p430</sup></u> state, or the <u>HAVE\_CURRENT\_DATA<sup>p430</sup></u> state, or if the element has <u>paused for user interaction<sup>p433</sup></u> or <u>paused for in-band content<sup>p433</sup></u>.

A media element<sup>p411</sup> is said to be **potentially playing** when its <u>paused<sup>p432</sup></u> attribute is false, the element has not <u>ended playback<sup>p433</sup></u>, playback has not <u>stopped due to errors<sup>p433</sup></u>, and the element is not a <u>blocked media element<sup>p433</sup></u>.

## Note

A waiting <sup>p464</sup> DOM event can be fired <sup>p431</sup> as a result of an element that is potentially playing <sup>p433</sup> stopping playback due to its readyState<sup>p432</sup> attribute changing to a value lower than HAVE\_FUTURE\_DATA <sup>p430</sup>.

A media element<sup>p411</sup> is said to be **eligible for autoplay** when all of the following are true:

- its <u>can autoplay flag</u><sup>p415</sup> is true;
- its paused<sup>p432</sup> attribute is true;
- it has an <u>autoplay<sup>p432</sup></u> attribute specified;
- its node document's active sandboxing flag set<sup>p908</sup> does not have the sandboxed automatic features browsing context flag<sup>p906</sup> set; and
- its <u>node document</u> is <u>allowed to use<sup>p394</sup></u> the "<u>autoplay<sup>p73</sup></u>" feature.

A media element<sup>p411</sup> is said to be **allowed to play** if the user agent and the system allow media playback in the current context.

# Example

For example, a user agent could allow playback only when the <u>media element<sup>p411</sup></u>'s <u>Window<sup>p913</sup></u> object has <u>transient activation<sup>p824</sup></u>, but an exception could be made to allow playback while <u>muted<sup>p461</sup></u>.

# A media element<sup>p411</sup> is said to have **ended playback** when:

- The element's <u>readyState<sup>p432</sup></u> attribute is <u>HAVE\_METADATA<sup>p430</sup></u> or greater, and
- Either:
  - The <u>current playback position<sup>p428</sup></u> is the end of the <u>media resource<sup>p412</sup></u>, and
  - The direction of playback <sup>p436</sup> is forwards, and
  - The media element<sup>p411</sup> does not have a <u>loop<sup>p429</sup></u> attribute specified.

Or:

- The current playback position <sup>p428</sup> is the earliest possible position <sup>p428</sup>, and
- The <u>direction of playback<sup>p436</sup></u> is backwards.

The **ended** attribute must return true if, the last time the <u>event loop  $p^{1104}$ </u> reached <u>step  $1^{p1107}$ </u>, the <u>media element had ended</u> <u>playback  $p^{433}$ </u> and the <u>direction of playback  $p^{436}$ </u> was forwards, and false otherwise.

A <u>media element<sup>p411</sup></u> is said to have **stopped due to errors** when the element's <u>readyState<sup>p432</sup></u> attribute is <u>HAVE\_METADATA<sup>p430</sup></u> or greater, and the user agent <u>encounters a non-fatal error<sup>p425</sup></u> during the processing of the <u>media data<sup>p412</sup></u>, and due to that error, is not able to play the content at the <u>current playback position<sup>p428</sup></u>.

A <u>media element<sup>p411</sup></u> is said to have **paused for user interaction** when its <u>paused<sup>p432</sup></u> attribute is false, the <u>readyState<sup>p432</sup></u> attribute is either <u>HAVE\_FUTURE\_DATA<sup>p430</sup></u> or <u>HAVE\_ENOUGH\_DATA<sup>p430</sup></u> and the user agent has reached a point in the <u>media resource<sup>p412</sup></u> where the user has to make a selection for the resource to continue.

It is possible for a media element <sup>p411</sup> to have both ended playback <sup>p433</sup> and paused for user interaction <sup>p433</sup> at the same time.

When a <u>media element<sup>p411</sup></u> that is <u>potentially playing<sup>p433</sup></u> stops playing because it has <u>paused for user interaction<sup>p433</sup></u>, the user agent must <u>queue a media element task<sup>p412</sup></u> given the <u>media element<sup>p411</sup></u> to fire an event named <u>timeupdate<sup>p464</sup></u> at the element.

A media element<sup>p411</sup> is said to have **paused for in-band content** when its **paused**<sup>p432</sup> attribute is false, the <u>readyState<sup>p432</sup></u> attribute is

either <u>HAVE\_FUTURE\_DATA<sup>P430</sup></u> or <u>HAVE\_ENOUGH\_DATA<sup>P430</sup></u> and the user agent has suspended playback of the <u>media resource<sup>p412</sup></u> in order to play content that is temporally anchored to the <u>media resource<sup>p412</sup></u> and has a nonzero length, or to play content that is temporally anchored to a segment of the <u>media resource<sup>p412</sup></u> but has a length longer than that segment.

### Example

One example of when a <u>media element<sup>p411</sup></u> would be <u>paused for in-band content<sup>p433</sup></u> is when the user agent is playing <u>audio</u> <u>descriptions<sup>p409</sup></u> from an external WebVTT file, and the synthesized speech generated for a cue is longer than the time between the <u>text track cue start time p448</u> and the <u>text track cue end time p448</u>.

When the current playback position<sup>p428</sup> reaches the end of the media resource<sup>p412</sup> when the direction of playback<sup>p436</sup> is forwards, then the user agent must follow these steps:

- 1. If the media element<sup>p411</sup> has a <u>loop<sup>p429</sup></u> attribute specified, then <u>seek<sup>p439</sup></u> to the <u>earliest possible position<sup>p428</sup></u> of the <u>media</u> resource<sup>p412</sup> and return.
- 2. As defined above, the <u>ended <sup>p433</sup></u> IDL attribute starts returning true once the <u>event loop <sup>p1104</sup></u> returns to <u>step 1 <sup>p1107</sup></u>.
- 3. <u>Queue a media element task<sup>p412</sup></u> given the <u>media element<sup>p411</sup></u> and the following steps:
  - 1. Fire an event named timeupdate<sup>p464</sup> at the media element<sup>p411</sup>.
  - If the media element<sup>p411</sup> has ended playback<sup>p433</sup>, the direction of playback<sup>p436</sup> is forwards, and paused<sup>p432</sup> is false, then:
    - 1. Set the paused  $p^{432}$  attribute to true.
    - 2. Fire an event named pause<sup>p464</sup> at the media element<sup>p411</sup>.
    - 3. Take pending play promises<sup>p435</sup> and reject pending play promises<sup>p435</sup> with the result and an <u>"AbortError"</u> <u>DOMException</u>.
  - 3. <u>Fire an event named ended<sup>p464</sup></u> at the <u>media element<sup>p411</sup></u>.

When the <u>current playback position<sup>p428</sup></u> reaches the <u>earliest possible position<sup>p428</sup></u> of the <u>media resource<sup>p412</sup></u> when the <u>direction of</u> <u>playback<sup>p436</sup></u> is backwards, then the user agent must only <u>queue a media element task<sup>p412</sup></u> given the <u>media element<sup>p411</sup></u> to fire an event named <u>timeupdate<sup>p464</sup></u> at the element.

# Note

The word "reaches" here does not imply that the <u>current playback position<sup>p428</sup></u> needs to have changed during normal playback; it could be via <u>seeking<sup>p439</sup></u>, for instance.

The **defaultPlaybackRate** attribute gives the desired speed at which the <u>media resource<sup>p412</sup></u> is to play, as a multiple of its intrinsic speed. The attribute is mutable: on getting it must return the last value it was set to, or 1.0 if it hasn't yet been set; on setting the attribute must be set to the new value.

## Note

The defaultPlaybackRate<sup>p434</sup> is used by the user agent when it exposes a user interface to the user<sup>p460</sup>.

The **playbackRate** attribute gives the effective playback rate, which is the speed at which the <u>media resource<sup>p412</sup></u> plays, as a multiple of its intrinsic speed. If it is not equal to the <u>defaultPlaybackRate<sup>p434</sup></u>, then the implication is that the user is using a feature such as fast forward or slow motion playback. The attribute is mutable: on getting it must return the last value it was set to, or 1.0 if it hasn't yet been set; on setting, the user agent must follow these steps:

- 1. If the given value is not supported by the user agent, then throw a "NotSupportedError" DOMException.
- 2. Set <u>playbackRate<sup>p434</sup></u> to the new value, and if the element is <u>potentially playing<sup>p433</sup></u>, change the playback speed.

When the <u>defaultPlaybackRate<sup>p434</sup></u> or <u>playbackRate<sup>p434</sup></u> attributes change value (either by being set by script or by being changed directly by the user agent, e.g. in response to user control) the user agent must <u>queue a media element task<sup>p412</sup></u> given the <u>media</u> <u>element<sup>p411</sup></u> to <u>fire an event</u> named <u>ratechange<sup>p464</sup></u> at the <u>media element<sup>p411</sup></u>. The user agent must process attribute changes smoothly and must not introduce any perceivable gaps or muting of playback in response.

The **preservesPitch** getter steps are to return true if a pitch-preserving algorithm is in effect during playback. The setter steps are to correspondingly switch the pitch-preserving algorithm on or off, without any perceivable gaps or muting of playback. By default, such a pitch-preserving algorithm must be in effect (i.e., the getter will initially return true).

The **played** attribute must return a new static <u>normalized TimeRanges object<sup>p463</sup></u> that represents the ranges of points on the <u>media</u> timeline<sup>p427</sup> of the <u>media resource<sup>p412</sup></u> reached through the usual monotonic increase of the <u>current playback position<sup>p428</sup></u> during normal playback, if any, at the time the attribute is evaluated.</u></sup></u></sup>

#### <sup>▲</sup>Warning!

Returning a new object each time is a bad pattern for attribute getters and is only enshrined here as it would be costly to change it. It is not to be copied to new APIs.

Each media element<sup>p411</sup> has a **list of pending play promises**, which must initially be empty.

To **take pending play promises** for a <u>media element<sup>p411</sup></u>, the user agent must run the following steps:

- 1. Let *promises* be an empty list of promises.
- 2. Copy the media element<sup>p411</sup>'s list of pending play promises<sup>p435</sup> to promises.
- 3. Clear the media element<sup>p411</sup>'s list of pending play promises<sup>p435</sup>.
- 4. Return promises.

To **resolve pending play promises** for a <u>media element<sup>p411</sup></u> with a list of promises *promises*, the user agent must resolve each promise in *promises* with undefined.

To **reject pending play promises** for a <u>media element<sup>p411</sup></u> with a list of promises *promises* and an exception name *error*, the user agent must reject each promise in *promises* with *error*.

To **notify about playing** for a <u>media element<sup>p411</sup></u>, the user agent must run the following steps:

- 1. <u>Take pending play promises P435</u> and let *promises* be the result.
- 2. <u>Queue a media element task <sup>p412</sup></u> given the element and the following steps:
  - 1. <u>Fire an event named playing <sup>p464</sup></u> at the element.
  - 2. <u>Resolve pending play promises</u><sup>p435</sup> with *promises*.

When the **play()** method on a media element  $p^{p+11}$  is invoked, the user agent must run the following steps.

- 1. If the media element<sup>p411</sup> is not allowed to play<sup>p433</sup>, then return a promise rejected with a "NotAllowedError" DOMException.
- If the media element<sup>p411</sup>'s error<sup>p412</sup> attribute is not null and its code<sup>p413</sup> is MEDIA\_ERR\_SRC\_NOT\_SUPPORTED<sup>p413</sup>, then return a promise rejected with a "NotSupportedError" DOMException.

# Note

This means that the <u>dedicated media source failure steps</u><sup>p419</sup></sup> have run. Playback is not possible until the <u>media element</u> load algorithm<sup><math>p416</sup> clears the <u>error</u><sup>p412</sup></sup> attribute.</sup></sup></sup>

- 3. Let promise be a new promise and append promise to the list of pending play promises<sup>p435</sup>.
- 4. Run the internal play steps  $p^{435}$  for the media element  $p^{411}$ .
- 5. Return promise.

The **internal play steps** for a <u>media element<sup>p411</sup></u> are as follows:

- If the <u>media element<sup>p411</sup></u>'s <u>networkState<sup>p415</sup></u> attribute has the value <u>NETWORK\_EMPTY<sup>p415</sup></u>, invoke the <u>media element<sup>p411</sup></u>'s resource selection algorithm<sup>p417</sup>.
- If the playback has ended<sup>p433</sup> and the direction of playback<sup>p436</sup> is forwards, seek<sup>p439</sup> to the earliest possible position<sup>p428</sup> of the media resource<sup>p412</sup>.

This will cause<sup>p440</sup> the user agent to queue a media element task<sup>p412</sup></sup> given the media element<sup><math>p411</sup> to fire an event named timeupdate<sup>p464</sup> at the media element<sup>p411</sup>.</sup></sup></sup></sup>

- 3. If the media element  $p^{411}$ 's paused  $p^{432}$  attribute is true, then:
  - 1. Change the value of  $paused^{p432}$  to false.
  - If the show poster flag<sup>p428</sup> is true, set the element's show poster flag<sup>p428</sup> to false and run the time marches on<sup>p437</sup> steps.
  - 3. Queue a media element task  $p^{412}$  given the media element  $p^{411}$  to fire an event named play  $p^{464}$  at the element.
  - 4. If the media element<sup>p411</sup>'s readyState<sup>p432</sup> attribute has the value HAVE\_NOTHING<sup>p430</sup>, HAVE\_METADATA<sup>p430</sup>, or HAVE\_CURRENT\_DATA<sup>p430</sup>, queue a media element task<sup>p412</sup> given the media element<sup>p411</sup> to fire an event named waiting<sup>p464</sup> at the element.

Otherwise, the <u>media element<sup>p411</sup></u>'s <u>readyState<sup>p432</sup></u> attribute has the value <u>HAVE\_FUTURE\_DATA<sup>p430</sup></u> or <u>HAVE\_ENOUGH\_DATA<sup>p430</sup></u>: notify about playing<sup>p435</sup> for the element.

4. Otherwise, if the media element<sup>p411</sup>'s readyState<sup>p432</sup> attribute has the value <u>HAVE\_FUTURE\_DATA<sup>p430</sup></u> or <u>HAVE\_ENOUGH\_DATA<sup>p430</sup></u>, take pending play promises<sup>p435</sup> and queue a media element task<sup>p412</sup> given the media element<sup>p411</sup> to resolve pending play promises<sup>p435</sup> with the result.

#### Note

The media element is already playing. However, it's possible that promise will be <u>rejected<sup>p435</sup></u> before the queued task is run.

5. Set the media element<sup>p411</sup>'s can autoplay flag<sup>p415</sup> to false.

When the **pause()** method is invoked, and when the user agent is required to pause the media element  $p^{411}$ , the user agent must run the following steps:

- If the <u>media element<sup>p411</sup></u>'s <u>networkState<sup>p415</sup></u> attribute has the value <u>NETWORK\_EMPTY<sup>p415</sup></u>, invoke the <u>media element<sup>p411</sup></u>'s <u>resource selection algorithm<sup>p417</sup></u>.
- 2. Run the internal pause steps  $p^{p436}$  for the media element  $p^{p411}$ .

The **internal pause steps** for a <u>media element<sup>p411</sup></u> are as follows:

- 1. Set the media element  $p^{p411}$ 's can autoplay flag  $p^{p415}$  to false.
- 2. If the media element<sup>p411</sup>'s paused<sup>p432</sup> attribute is false, run the following steps:
  - 1. Change the value of paused<sup>p432</sup> to true.
  - 2. <u>Take pending play promises p435</u> and let *promises* be the result.
  - 3. <u>Queue a media element task<sup>p412</sup></u> given the <u>media element<sup>p411</sup></u> and the following steps:
    - 1. <u>Fire an event named timeupdate<sup>p464</sup></u> at the element.
    - 2. <u>Fire an event named pause<sup>p464</sup></u> at the element.
    - 3. <u>Reject pending play promises p435</u> with *promises* and an <u>"AbortError" DOMException</u>.
  - 4. Set the official playback position <sup>p428</sup> to the current playback position <sup>p428</sup>.

If the element's playbackRate<sup>p434</sup> is positive or zero, then the **direction of playback** is forwards. Otherwise, it is backwards.

When a media element<sup>p411</sup> is potentially  $playing^{p433}$  and its  $pocument^{p128}$  is a fully  $active^{p992}$   $pocument^{p128}$ , its current playback position<sup>p428</sup> must increase monotonically at the element's  $playbackRate^{p434}$  units of media time per unit time of the media timeline<sup>p427</sup>'s clock. (This specification always refers to this as an *increase*, but that increase could actually be a *de*crease if the element's  $playbackRate^{p434}$  is negative.)

## Note

The element's playbackRate<sup>p434</sup> can be 0.0, in which case the <u>current playback position<sup>p428</sup></u> doesn't move, despite playback not being paused (paused <sup>p432</sup> doesn't become true, and the pause<sup>p464</sup> event doesn't fire).

## Note

This specification doesn't define how the user agent achieves the appropriate playback rate — depending on the protocol and media available, it is plausible that the user agent could negotiate with the server to have the server provide the media data at the appropriate rate, so that (except for the period between when the rate is changed and when the server updates the stream's playback rate) the client doesn't actually have to drop or interpolate any frames.

Any time the user agent provides a stable state pill3, the official playback position p428 must be set to the current playback position p428.

While the direction of playback<sup>p436</sup> is backwards, any corresponding audio must be <u>muted<sup>p461</sup></u>. While the element's <u>playbackRate<sup>p434</sup></u> is so low or so high that the user agent cannot play audio usefully, the corresponding audio must also be <u>muted<sup>p461</sup></u>. If the element's <u>playbackRate<sup>p434</sup></u> is not 1.0 and <u>preservesPitch<sup>p435</sup></u> is true, the user agent must apply pitch adjustment to preserve the original pitch of the audio. Otherwise, the user agent must speed up or slow down the audio without any pitch adjustment.

When a media element<sup>p411</sup> is potentially playing<sup>p433</sup>, its audio data played must be synchronized with the <u>current playback position<sup>p428</sup></u>, at the element's <u>effective media volume<sup>p461</sup></u>. The user agent must play the audio from audio tracks that were enabled when the <u>event</u>  $loop^{p104}$  last reached step 1<sup>p107</sup>.

When a media element<sup>p411</sup> is not potentially playing<sup>p433</sup>, audio must not play for the element.

<u>Media elements<sup>p411</sup></u> that are <u>potentially playing<sup>p433</sup></u> while not <u>in a document</u> must not play any video, but should play any audio component. Media elements must not stop playing just because all references to them have been removed; only once a media element is in a state where no further audio could ever be played by that element may the element be garbage collected.

#### Note

It is possible for an element to which no explicit references exist to play audio, even if such an element is not still actively playing: for instance, it could be unpaused but stalled waiting for content to buffer, or it could be still buffering, but with a suspend <sup>p463</sup> event listener that begins playback. Even a media element whose media resource<sup>p412</sup> has no audio tracks could eventually play audio again if it had an event listener that changes the media resource<sup>p412</sup>.

Each media element<sup>p411</sup> has a **list of newly introduced cues**, which must be initially empty. Whenever a <u>text track cue<sup>p448</sup></u> is added to the <u>list of cues<sup>p447</sup></u> of a <u>text track <sup>p446</sup></u> that is in the <u>list of text tracks<sup>p446</sup></u> for a <u>media element<sup>p411</sup></u>, that <u>cue<sup>p448</sup></u> must be added to the <u>media element<sup>p411</sup></u>'s list of newly introduced cues<sup>p437</sup>. Whenever a text track<sup>p446</sup> is added to the <u>list of text tracks<sup>p446</sup></u> for a media element<sup>p411</sup>, all of the <u>cues<sup>p448</sup></u> in that text track<sup>p446</sup>'s list of cues<sup>p447</sup> must be added to the <u>media element<sup>p411</sup></u>'s list of newly introduced cues<sup>p437</sup>. When a media element<sup>p411</sup>'s list of newly introduced cues<sup>p437</sup> has new cues added while the <u>media element<sup>p411</sup></u>'s show poster flag<sup>p428</sup> is not set, then the user agent must run the *time marches on<sup>p437</sup>* steps.

When a <u>text track cue<sup>p448</sup></u> is removed from the <u>list of cues<sup>p447</sup></u> of a <u>text track<sup>p446</sup></u> that is in the <u>list of text tracks<sup>p446</sup></u> for a <u>media</u> <u>element<sup>p411</sup></u>, and whenever a <u>text track<sup>p446</sup></u> is removed from the <u>list of text tracks<sup>p446</sup></u> of a <u>media element<sup>p411</sup></u>, if the <u>media element<sup>p411</sup></u>'s <u>show poster flag<sup>p428</sup></u> is not set, then the user agent must run the <u>time marches on <sup>p437</sup></u> steps.

When the current playback position<sup>p428</sup> of a media element<sup>p411</sup> changes (e.g. due to playback or seeking), the user agent must run the *time marches on<sup>p437</sup>* steps. To support use cases that depend on the timing accuracy of cue event firing, such as synchronizing captions with shot changes in a video, user agents should fire cue events as close as possible to their position on the media timeline, and ideally within 20 milliseconds. If the <u>current playback position<sup>p428</sup></u> changes while the steps are running, then the user agent must wait for the steps to complete, and then must immediately rerun the steps. These steps are thus run as often as possible or needed.

#### Note

If one iteration takes a long time, this can cause short duration  $cues^{p448}$  to be skipped over as the user agent rushes ahead to "catch up", so these cues will not appear in the activeCues<sup>p456</sup> list.

The time marches on steps are as follows:

Let *current cues* be a list of <u>cues</u><sup>p448</sup>, initialized to contain all the <u>cues</u><sup>p448</sup> of all the <u>hidden</u><sup>p447</sup> or <u>showing</u><sup>p447</sup> text tracks<sup>p446</sup> of the <u>media element</u><sup>p411</sup> (not the <u>disabled</u><sup>p447</sup> ones) whose <u>start times</u><sup>p448</sup> are less than or equal to the <u>current playback</u> position<sup>p428</sup> and whose <u>end times</u><sup>p448</sup> are greater than the <u>current playback position</u><sup>p428</sup>.

- Let other cues be a list of cues<sup>p448</sup>, initialized to contain all the cues<sup>p448</sup> of hidden<sup>p447</sup> and showing<sup>p447</sup> text tracks<sup>p446</sup> of the media element<sup>p411</sup> that are not present in *current cues*.
- Let *last time* be the <u>current playback position<sup>p428</sup></u> at the time this algorithm was last run for this <u>media element<sup>p411</sup></u>, if this is not the first time it has run.
- 4. If the <u>current playback position<sup>p428</sup></u> has, since the last time this algorithm was run, only changed through its usual monotonic increase during normal playback, then let <u>missed cues</u> be the list of <u>cues<sup>p448</sup></u> in <u>other cues</u> whose <u>start times<sup>p448</sup></u> are greater than or equal to <u>last time</u> and whose <u>end times<sup>p448</sup></u> are less than or equal to the <u>current playback position<sup>p428</sup></u>. Otherwise, let <u>missed cues</u> be an empty list.
- Remove all the cues<sup>p448</sup> in *missed cues* that are also in the media element<sup>p411</sup>'s list of newly introduced cues<sup>p437</sup>, and then empty the element's list of newly introduced cues<sup>p437</sup>.
- 6. If the time was reached through the usual monotonic increase of the <u>current playback position p428</u> during normal playback, and if the user agent has not fired a <u>timeupdate p464</u> event at the element in the past 15 to 250ms and is not still running event handlers for such an event, then the user agent must <u>queue a media element task p412</u> given the <u>media element p411</u> to fire an event named <u>timeupdate p464</u> at the element. (In the other cases, such as explicit seeks, relevant events get fired as part of the overall process of changing the <u>current playback position p428</u>.)

#### Note

The event thus is not to be fired faster than about 66Hz or slower than 4Hz (assuming the event handlers don't take longer than 250ms to run). User agents are encouraged to vary the frequency of the event based on the system load and the average cost of processing the event each time, so that the UI updates are not any more frequent than the user agent can comfortably handle while decoding the video.

- If all of the cues<sup>p448</sup> in current cues have their text track cue active flag<sup>p448</sup> set, none of the cues<sup>p448</sup> in other cues have their text track cue active flag<sup>p448</sup> set, and missed cues is empty, then return.
- 8. If the time was reached through the usual monotonic increase of the <u>current playback position<sup>p428</sup></u> during normal playback, and there are <u>cues<sup>p448</sup></u> in *other cues* that have their <u>text track cue pause-on-exit flag<sup>p448</sup></u> set and that either have their <u>text track cue active flag<sup>p448</sup></u> set or are also in *missed cues*, then <u>immediately<sup>p43</sup> pause<sup>p436</sup></u> the <u>media element<sup>p411</sup></u>.

#### Note

In the other cases, such as explicit seeks, playback is not paused by going past the end time of a  $cue^{p448}$ , even if that  $cue^{p448}$  has its <u>text track cue pause-on-exit flag</u><sup>p448</sup> set.

Let events be a list of tasks<sup>p1105</sup>, initially empty. Each task<sup>p1105</sup> in this list will be associated with a text track<sup>p446</sup>, a text track cue<sup>p448</sup>, and a time, which are used to sort the list before the tasks<sup>p1105</sup> are queued.

Let *affected tracks* be a list of <u>text tracks</u><sup>p446</sup>, initially empty.

When the steps below say to **prepare an event** named *event* for a <u>text track cue<sup>p448</sup></u> target with a time time, the user agent must run these steps:

- 1. Let *track* be the <u>text track  $^{p446}$ </u> with which the <u>text track cue  $^{p448}$  target</u> is associated.
- 2. Create a <u>task<sup>p1105</sup></u> to <u>fire an event</u> named event at target.
- Add the newly created <u>task p1105</u> to events, associated with the time time, the <u>text track p446</u> track, and the <u>text track</u> <u>cue p448</u> trace.
- 4. Add *track* to *affected tracks*.
- For each <u>text track cue<sup>p448</sup></u> in *missed cues*, <u>prepare an event<sup>p438</sup></u> named <u>enter<sup>p465</sup></u> for the <u>TextTrackCue<sup>p458</sup></u> object with the <u>text track cue start time<sup>p448</sup></u>.
- 11. For each <u>text track cue<sup>p448</sup></u> in other cues that either has its <u>text track cue active flag<sup>p448</sup></u> set or is in missed cues, prepare an <u>event<sup>p438</sup></u> named <u>exit<sup>p465</sup></u> for the <u>TextTrackCue<sup>p458</sup></u> object with the later of the <u>text track cue end time<sup>p448</sup></u> and the <u>text track cue start time<sup>p448</sup></u>.
- 12. For each <u>text track cue<sup>p448</sup></u> in *current cues* that does not have its <u>text track cue active flag<sup>p448</sup></u> set, <u>prepare an event<sup>p438</sup></u> named <u>enter<sup>p465</sup></u> for the <u>TextTrackCue<sup>p458</sup></u> object with the <u>text track cue start time<sup>p448</sup></u>.
- 13. Sort the  $tasks^{p1105}$  in *events* in ascending time order ( $tasks^{p1105}$  with earlier times first).

Further sort tasks<sup>p105</sup> in events that have the same time by the relative text track cue order<sup>p449</sup> of the text track cues<sup>p448</sup>

associated with these tasks<sup>p1105</sup>.

Finally, sort  $\underline{\text{tasks}^{p1105}}$  in *events* that have the same time and same  $\underline{\text{text track cue order}^{p449}}$  by placing  $\underline{\text{tasks}^{p1105}}$  that fire  $\underline{\text{enter}^{p465}}$  events before those that fire  $\underline{\text{exit}}^{p465}$  events.

- 14. Queue a media element task<sup>p412</sup></sup> given the media element<sup><math>p411</sup> for each task<sup>p1105</sup></sup> in*events*, in list order.</sup></sup></sup>
- 15. Sort *affected tracks* in the same order as the <u>text tracks<sup>p446</sup></u> appear in the <u>media element<sup>p411</sup></u>'s <u>list of text tracks<sup>p446</sup></u>, and remove duplicates.
- 16. For each <u>text track<sup>p446</sup></u> in *affected tracks*, in the list order, <u>queue a media element task<sup>p412</sup></u> given the <u>media element<sup>p411</sup></u> to fire an event named <u>cuechange<sup>p465</sup></u> at the <u>TextTrack<sup>p454</sup></u> object, and, if the <u>text track<sup>p446</sup></u> has a corresponding <u>track<sup>p408</sup></u> element, to then fire an event named <u>cuechange<sup>p465</sup></u> at the <u>track<sup>p408</sup></u> element as well.
- Set the text track cue active flag<sup>p448</sup> of all the cues<sup>p448</sup> in the current cues, and unset the text track cue active flag<sup>p448</sup> of all the cues<sup>p448</sup> in the other cues.
- 18. Run the <u>rules for updating the text track rendering<sup>p447</sup></u> of each of the <u>text tracks<sup>p446</sup></u> in *affected tracks* that are <u>showing<sup>p447</sup></u>, providing the <u>text track <sup>p446</sup></u>'s <u>text track language <sup>p446</sup></u> as the fallback language if it is not the empty string. For example, for <u>text tracks<sup>p446</sup></u> based on WebVTT, the <u>rules for updating the display of WebVTT text tracks</u>. [WEBVTT]<sup>p1464</sup>

For the purposes of the algorithm above, a <u>text track cue<sup>p448</sup></u> is considered to be part of a <u>text track<sup>p446</sup></u> only if it is listed in the <u>text</u> track list of cues<sup>p447</sup>, not merely if it is associated with the <u>text track<sup>p446</sup></u>.

# Note

If the <u>media element<sup>p411</sup>'s node document</u> stops being a <u>fully active<sup>p992</sup></u> document, then the playback will <u>stop<sup>p436</sup></u> until the document is active again.

When a <u>media element<sup>p411</sup></u> is <u>removed from a Document<sup>p46</sup></u>, the user agent must run the following steps:

- Await a stable state<sup>p1113</sup>, allowing the task<sup>p1105</sup> that removed the media element<sup>p411</sup> from the Document<sup>p128</sup> to continue. The synchronous section<sup>p1113</sup> consists of all the remaining steps of this algorithm. (Steps in the synchronous section<sup>p1113</sup> are marked with ∑.)
- 2.  $\Im$  If the media element<sup>p411</sup> is in a document, return.
- 3.  $\mathbb{Z}$  Run the internal pause steps<sup>p436</sup> for the media element<sup>p411</sup>.

## 4.8.11.9 Seeking $\delta^{p43}$

### For web developers (non-normative)

## media.<u>seeking<sup>p439</sup></u>

Returns true if the user agent is currently seeking.

#### media.<u>seekable<sup>p441</sup></u>

Returns a <u>TimeRanges<sup>p462</sup></u> object that represents the ranges of the <u>media resource<sup>p412</sup></u> to which it is possible for the user agent to seek.

# media.fastSeek<sup>p439</sup>(time)

Seeks to near the given *time* as fast as possible, trading precision for speed. (To seek to a precise time, use the <u>currentTime<sup>p428</sup></u> attribute.)

This does nothing if the media resource has not been loaded.

The **seeking** attribute must initially have the value false.

The fastSeek (time) method must seek p439 to the time given by time, with the approximate-for-speed flag set.

When the user agent is required to **seek** to a particular *new playback position* in the <u>media resource<sup>p412</sup></u>, optionally with the *approximate-for-speed* flag set, it means that the user agent must run the following steps. This algorithm interacts closely with the <u>event loop<sup>p1104</sup></u> mechanism; in particular, it has a <u>synchronous section<sup>p1113</sup></u> (which is triggered as part of the <u>event loop<sup>p1104</sup></u> algorithm). Steps in that section are marked with  $\Xi$ .

- 1. Set the <u>media element<sup>p411</sup></u>'s <u>show poster flag<sup>p428</sup></u> to false.
- 2. If the media element<sup>p411</sup>'s readyState<sup>p432</sup> is HAVE\_NOTHING<sup>p430</sup>, return.
- 3. If the element's <u>seeking<sup>p439</sup></u> IDL attribute is true, then another instance of this algorithm is already running. Abort that other instance of the algorithm without waiting for the step that it is running to complete.
- 4. Set the <u>seeking<sup>p439</sup></u> IDL attribute to true.
- 5. If the seek was in response to a DOM method call or setting of an IDL attribute, then continue the script. The remainder of these steps must be run in parallel<sup>p43</sup>. With the exception of the steps marked with <sup>2</sup>/<sub>2</sub>, they could be aborted at any time by another instance of this algorithm being invoked.
- 6. If the *new playback position* is later than the end of the <u>media resource<sup>p412</sup></u>, then let it be the end of the <u>media resource<sup>p412</sup></u> instead.
- 7. If the new playback position is less than the <u>earliest possible position p428</u>, let it be that position instead.
- 8. If the (possibly now changed) new playback position is not in one of the ranges given in the seekable<sup>p441</sup> attribute, then let it be the position in one of the ranges given in the seekable<sup>p441</sup> attribute that is the nearest to the new playback position. If two positions both satisfy that constraint (i.e. the new playback position is exactly in the middle between two ranges in the seekable<sup>p441</sup> attribute) then use the position that is closest to the current playback position<sup>p428</sup>. If there are no ranges given in the seekable<sup>p441</sup> attribute then set the seekable<sup>p442</sup> attribute to false and return.
- 9. If the approximate-for-speed flag is set, adjust the new playback position to a value that will allow for playback to resume promptly. If new playback position before this step is before current playback position<sup>p428</sup>, then the adjusted new playback position must also be before the current playback position<sup>p428</sup>. Similarly, if the new playback position before this step is after current playback position<sup>p428</sup>, then the adjusted new playback position<sup>p428</sup>.

## Example

For example, the user agent could snap to a nearby key frame, so that it doesn't have to spend time decoding then discarding intermediate frames before resuming playback.

- 10. <u>Queue a media element task<sup>p412</sup></u> given the <u>media element<sup>p411</sup></u> to <u>fire an event</u> named <u>seeking<sup>p464</sup></u> at the element.
- 11. Set the current playback position  $p^{428}$  to the new playback position.

## Note

If the <u>media element<sup>p411</sup></u> was <u>potentially playing<sup>p433</sup></u> immediately before it started seeking, but seeking caused its <u>readyState<sup>p432</sup></u> attribute to change to a value lower than <u>HAVE\_FUTURE\_DATA<sup>p430</sup></u>, then a <u>waiting<sup>p464</sup></u> event <u>will be</u> <u>fired<sup>p431</sup></u> at the element.

## Note

This step sets the <u>current playback position<sup>p428</sup></u>, and thus can immediately trigger other conditions, such as the rules regarding when playback "<u>reaches the end of the media resource<sup>p434</sup></u>" (part of the logic that handles looping), even before the user agent is actually able to render the media data for that position (as determined in the next step).

## Note

The currentTime<sup>p428</sup> attribute returns the official playback position<sup>p428</sup>, not the current playback position<sup>p428</sup>, and therefore gets updated before script execution, separate from this algorithm.

- 12. Wait until the user agent has established whether or not the media data<sup>p412</sup> for the *new playback position* is available, and, if it is, until it has decoded enough data to play back that position.
- Await a stable state<sup>p1113</sup>. The synchronous section<sup>p1113</sup> consists of all the remaining steps of this algorithm. (Steps in the synchronous section<sup>p1113</sup> are marked with <sup>∞</sup>/<sub>2</sub>.)
- 14. Set the seeking <sup>p439</sup> IDL attribute to false.
- 15.  $\Im$  Run the <u>time marches on <sup>p437</sup></u> steps.
- 16. SQueue a media element task p412 given the media element p411 to fire an event named timeupdate p464 at the element.
- 17. Zoueue a media element task p412 given the media element p411 to fire an event named seeked p464 at the element.

The **seekable** attribute must return a new static <u>normalized TimeRanges object<sup>p463</sup></u> that represents the ranges of the <u>media</u> resource<sup>p412</sup>, if any, that the user agent is able to seek to, at the time the attribute is evaluated.

## Note

If the user agent can seek to anywhere in the <u>media resource<sup>p412</sup></u>, e.g. because it is a simple movie file and the user agent and the server support HTTP Range requests, then the attribute would return an object with one range, whose start is the time of the first frame (the <u>earliest possible position<sup>p428</sup></u>, typically zero), and whose end is the same as the time of the first frame plus the <u>duration<sup>p429</sup></u> attribute's value (which would equal the time of the last frame, and might be positive Infinity).

## Note

The range might be continuously changing, e.g. if the user agent is buffering a sliding window on an infinite stream. This is the behavior seen with DVRs viewing live TV, for instance.

#### <sup>▲</sup>Warning!

Returning a new object each time is a bad pattern for attribute getters and is only enshrined here as it would be costly to change it. It is not to be copied to new APIs.

User agents should adopt a very liberal and optimistic view of what is seekable. User agents should also buffer recent content where possible to enable seeking to be fast.

#### Example

For instance, consider a large video file served on an HTTP server without support for HTTP Range requests. A browser *could* implement this by only buffering the current frame and data obtained for subsequent frames, never allow seeking, except for seeking to the very start by restarting the playback. However, this would be a poor implementation. A high quality implementation would buffer the last few minutes of content (or more, if sufficient storage space is available), allowing the user to jump back and rewatch something surprising without any latency, and would in addition allow arbitrary seeking by reloading the file from the start if necessary, which would be slower but still more convenient than having to literally restart the video and watch it all the way through just to get to an earlier unbuffered spot.

<u>Media resources<sup>p412</sup></u> might be internally scripted or interactive. Thus, a <u>media element<sup>p411</sup></u> could play in a non-linear fashion. If this happens, the user agent must act as if the algorithm for <u>seeking<sup>p439</sup></u> was used whenever the <u>current playback position<sup>p428</sup></u> changes in a discontinuous fashion (so that the relevant events fire).

## 4.8.11.10 Media resources with multiple media tracks $\,\mathbb{S}^{^{p44}}$

A <u>media resource<sup>p412</sup></u> can have multiple embedded audio and video tracks. For example, in addition to the primary video and audio tracks, a <u>media resource<sup>p412</sup></u> could have foreign-language dubbed dialogues, director's commentaries, audio descriptions, alternative angles, or sign-language overlays.

#### For web developers (non-normative)

# media.audioTracks

Returns an AudioTrackList<sup>p442</sup> object representing the audio tracks available in the media resource<sup>p412</sup>.

## media.videoTracks<sup>p441</sup>

Returns a VideoTrackList<sup>p442</sup> object representing the video tracks available in the media resource<sup>p412</sup>.

The **audioTracks** attribute of a <u>media element<sup>p411</sup></u> must return a <u>live<sup>p46</sup></u> <u>AudioTrackList<sup>p442</sup></u> object representing the audio tracks available in the <u>media element<sup>p411</sup></u>'s <u>media resource<sup>p412</sup></u>.

The **videoTracks** attribute of a <u>media element<sup>p411</sup></u> must return a <u>live<sup>p46</sup></u> <u>VideoTrackList<sup>p442</sup></u> object representing the video tracks available in the <u>media element<sup>p411</sup></u>'s <u>media resource<sup>p412</sup></u>.

#### Note

There are only ever one AudioTrackList<sup>p442</sup> object and one <u>VideoTrackList<sup>p442</sup></u> object per <u>media element<sup>p411</sup></u>, even if another <u>media resource<sup>p412</sup></u> is loaded into the element: the objects are reused. (The <u>AudioTrack<sup>p442</sup></u> and <u>VideoTrack<sup>p442</sup></u> objects are not, though.)

# 4.8.11.10.1 AudioTrackList<sup>P442</sup> and VideoTrackList<sup>P442</sup> objects §<sup>P44</sup>

The AudioTrackList<sup>p442</sup> and VideoTrackList<sup>p442</sup> interfaces are used by attributes defined in the previous section.

```
[Exposed=Window]
    interface AudioTrackList : EventTarget {
      readonly attribute unsigned long length;
      getter AudioTrack (unsigned long index);
      AudioTrack? getTrackById(DOMString id);
      attribute EventHandler onchange;
      attribute EventHandler onaddtrack;
      attribute EventHandler onremovetrack;
    };
     [Exposed=Window]
    interface AudioTrack {
      readonly attribute DOMString id;
      readonly attribute DOMString kind;
      readonly attribute DOMString label;
      readonly attribute DOMString language;
      attribute boolean enabled;
    };
    [Exposed=Window]
     interface VideoTrackList : EventTarget {
      readonly attribute unsigned long length;
      getter VideoTrack (unsigned long index);
      VideoTrack? getTrackById(DOMString id);
      readonly attribute long selectedIndex;
      attribute EventHandler onchange;
      attribute EventHandler onaddtrack;
      attribute EventHandler onremovetrack;
    };
     [Exposed=Window]
    interface VideoTrack {
      readonly attribute DOMString id;
      readonly attribute DOMString kind;
      readonly attribute DOMString label;
      readonly attribute DOMString language;
      attribute boolean selected;
    };
For web developers (non-normative)
```

media.audioTracks<sup>p441</sup>.length<sup>p443</sup>
media.videoTracks<sup>p441</sup>.length<sup>p443</sup>

Returns the number of tracks in the list.

```
audioTrack = media.audioTracks<sup>p441</sup>[index]
```

```
videoTrack = media.videoTracks<sup>p441</sup>[index]
```

Returns the specified AudioTrack<sup>p442</sup> or VideoTrack<sup>p442</sup> object.

# audioTrack = media.audioTracks<sup>p441</sup>.getTrackById<sup>p443</sup>(id)

# videoTrack = media.videoTracks<sup>p441</sup>.getTrackById<sup>p443</sup>(id)

Returns the AudioTrack<sup>p442</sup> or VideoTrack<sup>p442</sup> object with the given identifier, or null if no track has that identifier.

# audioTrack.<u>id<sup>p444</sup></u>

# videoTrack.id<sup>p444</sup>

Returns the ID of the given track. This is the ID that can be used with a fragment if the format supports media fragment syntax,

and that can be used with the getTrackById() method.

#### audioTrack.kind<sup>p444</sup>

### videoTrack.kind<sup>p444</sup>

Returns the category the given track falls into. The possible track categories p444 are given below.

# audioTrack.label<sup>p444</sup>

### videoTrack.label<sup>p444</sup>

Returns the label of the given track, if known, or the empty string otherwise.

### audioTrack.language<sup>p444</sup>

### videoTrack.language<sup>p444</sup>

Returns the language of the given track, if known, or the empty string otherwise.

# audioTrack.enabled<sup>p445</sup> [ = value ]

Returns true if the given track is active, and false otherwise.

Can be set, to change whether the track is enabled or not. If multiple audio tracks are enabled simultaneously, they are mixed.

# media.videoTracks<sup>p441</sup>.selectedIndex<sup>p445</sup>

Returns the index of the currently selected track, if any, or -1 otherwise.

# videoTrack.selected<sup>p445</sup> [ = value ]

Returns true if the given track is active, and false otherwise.

Can be set, to change whether the track is selected or not. Either zero or one video track is selected; selecting a new track while a previous one is selected will unselect the previous one.

An <u>AudioTrackList<sup>p442</sup></u> object represents a dynamic list of zero or more audio tracks, of which zero or more can be enabled at a time. Each audio track is represented by an <u>AudioTrack<sup>p442</sup></u> object.

A <u>VideoTrackList</u><sup>p442</sup> object represents a dynamic list of zero or more video tracks, of which zero or one can be selected at a time. Each video track is represented by a <u>VideoTrack</u><sup>p442</sup> object.

Tracks in <u>AudioTrackList<sup>p442</sup></u> and <u>VideoTrackList<sup>p442</sup></u> objects must be consistently ordered. If the <u>media resource<sup>p412</sup></u> is in a format that defines an order, then that order must be used; otherwise, the order must be the relative order in which the tracks are declared in the <u>media resource<sup>p412</sup></u>. The order used is called the *natural order* of the list.

### Note

Each track in one of these objects thus has an index; the first has the index 0, and each subsequent track is numbered one higher than the previous one. If a media resource  $p^{412}$  dynamically adds or removes audio or video tracks, then the indices of the tracks will change dynamically. If the media resource  $p^{412}$  changes entirely, then all the previous tracks will be removed and replaced with new tracks.

The <u>AudioTrackList<sup>p442</sup></u> length and <u>VideoTrackList<sup>p442</sup></u> length attribute getters must return the number of tracks represented by their objects at the time of getting.

The <u>supported property indices</u> of <u>AudioTrackList<sup>p442</sup></u> and <u>VideoTrackList<sup>p442</sup></u> objects at any instant are the numbers from zero to the number of tracks represented by the respective object minus one, if any tracks are represented. If an <u>AudioTrackList<sup>p442</sup></u> or <u>VideoTrackList<sup>p442</sup></u> object represents no tracks, it has no <u>supported property indices</u>.

To <u>determine the value of an indexed property</u> for a given index *index* in an <u>AudioTrackList<sup>p442</sup></u> or <u>VideoTrackList<sup>p442</sup></u> object *list*, the user agent must return the <u>AudioTrack<sup>p442</sup></u> or <u>VideoTrack<sup>p442</sup></u> object that represents the *index*th track in *list*.

The AudioTrackList<sup>p442</sup> getTrackById(*id*) and VideoTrackList<sup>p442</sup> getTrackById(*id*) methods must return the first AudioTrack<sup>p442</sup> or VideoTrack<sup>p442</sup> object (respectively) in the AudioTrackList<sup>p442</sup> or VideoTrackList<sup>p442</sup> object (respectively) whose identifier is equal to the value of the *id* argument (in the natural order of the list, as defined above). When no tracks match the given argument, the methods must return null.

The AudioTrack<sup>p442</sup> and VideoTrack<sup>p442</sup> objects represent specific tracks of a media resource<sup>p412</sup>. Each track can have an identifier, category, label, and language. These aspects of a track are permanent for the lifetime of the track; even if a track is removed from a media resource<sup>p412</sup>'s AudioTrackList<sup>p442</sup> or VideoTrackList<sup>p442</sup> objects, those aspects do not change.

In addition, AudioTrack<sup>p442</sup> objects can each be enabled or disabled; this is the audio track's enabled state. When an AudioTrack<sup>p442</sup> is

created, its enabled state must be set to false (disabled). The resource fetch algorithm p420 can override this.

Similarly, a single <u>VideoTrack<sup>p442</sup></u> object per <u>VideoTrackList<sup>p442</sup></u> object can be selected, this is the video track's *selection state*. When a <u>VideoTrack<sup>p442</sup></u> is created, its *selection state* must be set to false (not selected). The <u>resource fetch algorithm<sup>p420</sup></u> can override this.

The <u>AudioTrack<sup>p442</sup></u> **id** and <u>VideoTrack<sup>p442</sup></u> **id** attributes must return the identifier of the track, if it has one, or the empty string otherwise. If the <u>media resource<sup>p412</sup></u> is in a format that supports <u>media fragment syntax</u>, the identifier returned for a particular track must be the same identifier that would enable the track if used as the name of a track in the track dimension of such a <u>fragment</u>. [INBAND]<sup>p1458</sup>

## Example

.

For example, in Ogg files, this would be the Name header field of the track. [OGGSKELETONHEADERS]<sup>p1460</sup>

The <u>AudioTrack<sup>p442</sup></u> kind and <u>VideoTrack<sup>p442</sup></u> kind attributes must return the category of the track, if it has one, or the empty string otherwise.

The category of a track is the string given in the first column of the table below that is the most appropriate for the track based on the definitions in the table's second and third columns, as determined by the metadata included in the track in the <u>media resource<sup>p412</sup></u>. The cell in the third column of a row says what the category given in the cell in the first column of that row applies to; a category is only appropriate for an audio track if it applies to audio tracks, and a category is only appropriate for video tracks if it applies to video tracks. Categories must only be returned for <u>AudioTrack<sup>p442</sup></u> objects if they are appropriate for audio, and must only be returned for <u>VideoTrack<sup>p442</sup></u> objects if they are appropriate for video.

For Ogg files, the Role header field of the track gives the relevant metadata. For DASH media resources, the Role element conveys the information. For WebM, only the FlagDefault element currently maps to a value. *Sourcing In-band Media Resource Tracks from Media Containers into HTML* has further details. [OGGSKELETONHEADERS]<sup>p1460</sup> [DASH]<sup>p1457</sup> [WEBMCG]<sup>p1463</sup> [INBAND]<sup>p1458</sup>

Category	Definition	Applies to	Examples
"alternative"	A possible alternative to the main track, e.g. a different take of a song (audio), or a different angle (video).	Audio and video.	Ogg: "audio/alternate" or "video/alternate"; DASH: "alternate" without "main" and "commentary" roles, and, for audio, without the "dub" role (other roles ignored).
"captions"	A version of the main video track with captions burnt in. (For legacy content; new content would use text tracks.)	Video only.	DASH: "caption" and "main" roles together (other roles ignored).
"descriptions"	An audio description of a video track.	Audio only.	Ogg: "audio/audiodesc".
"main"	The primary audio or video track.	Audio and video.	Ogg: "audio/main" or "video/main"; WebM: the "FlagDefault" element is set; DASH: "main" role without "caption", "subtitle", and "dub" roles (other roles ignored).
"main-desc"	The primary audio track, mixed with audio descriptions.	Audio only.	AC3 audio in MPEG-2 TS: bsmod=2 and full_svc=1.
"sign"	A sign-language interpretation of an audio track.	Video only.	Ogg: "video/sign".
"subtitles"	A version of the main video track with subtitles burnt in. (For legacy content; new content would use text tracks.)	Video only.	DASH: "subtitle" and "main" roles together (other roles ignored).
"translation"	A translated version of the main audio track.	Audio only.	Ogg: "audio/dub". DASH: "dub" and "main" roles together (other roles ignored).
"commentary"	Commentary on the primary audio or video track, e.g. a director's commentary.	Audio and video.	DASH: "commentary" role without "main" role (other roles ignored).
"" (empty string)	No explicit kind, or the kind given by the track's metadata is not recognized by the user agent.	Audio and video.	

Return values for AudioTrack  $^{p442}$ 's kind  $^{p444}$  and VideoTrack  $^{p442}$ 's kind  $^{p444}$ 

The <u>AudioTrack<sup>p442</sup></u> **label** and <u>VideoTrack<sup>p442</sup></u> **label** attributes must return the label of the track, if it has one, or the empty string otherwise. [INBAND]<sup>p1458</sup>

The <u>AudioTrack<sup>p442</sup></u> language and <u>VideoTrack<sup>p442</sup></u> language attributes must return the BCP 47 language tag of the language of the track, if it has one, or the empty string otherwise. If the user agent is not able to express that language as a BCP 47 language tag (for example because the language information in the <u>media resource<sup>p412</sup></u>'s format is a free-form string without a defined interpretation), then the method must return the empty string, as if the track had no language. [INBAND]<sup>p1458</sup>

The <u>AudioTrack<sup>p442</sup></u> enabled attribute, on getting, must return true if the track is currently enabled, and false otherwise. On setting, it must enable the track if the new value is true, and disable it otherwise. (If the track is no longer in an <u>AudioTrackList<sup>p442</sup></u> object, then the track being enabled or disabled has no effect beyond changing the value of the attribute on the <u>AudioTrack<sup>p442</sup></u> object.)

Whenever an audio track in an <u>AudioTrackList<sup>p442</sup></u> that was disabled is enabled, and whenever one that was enabled is disabled, the user agent must <u>queue a media element task<sup>p412</sup></u> given the <u>media element<sup>p411</sup></u> to <u>fire an event</u> named <u>change<sup>p465</sup></u> at the <u>AudioTrackList<sup>p442</sup></u> object.

An audio track that has no data for a particular position on the <u>media timeline<sup>p427</sup></u>, or that does not exist at that position, must be interpreted as being silent at that point on the timeline.

The <u>VideoTrackList<sup>p442</sup></u> selectedIndex attribute must return the index of the currently selected track, if any. If the <u>VideoTrackList<sup>p442</sup></u> object does not currently represent any tracks, or if none of the tracks are selected, it must instead return -1.

The <u>VideoTrack<sup>p442</sup></u> **selected** attribute, on getting, must return true if the track is currently selected, and false otherwise. On setting, it must select the track if the new value is true, and unselect it otherwise. If the track is in a <u>VideoTrackList<sup>p442</sup></u>, then all the other <u>VideoTrack<sup>p442</sup></u> objects in that list must be unselected. (If the track is no longer in a <u>VideoTrackList<sup>p442</sup></u> object, then the track being selected or unselected has no effect beyond changing the value of the attribute on the <u>VideoTrack<sup>p442</sup></u> object.)

Whenever a track in a <u>VideoTrackList<sup>p442</sup></u> that was previously not selected is selected, and whenever the selected track in a <u>VideoTrackList<sup>p442</sup></u> is unselected without a new track being selected in its stead, the user agent must <u>queue a media element task<sup>p412</sup></u> given the <u>media element<sup>p411</sup></u> to fire an event named <u>change<sup>p465</sup></u> at the <u>VideoTrackList<sup>p442</sup></u> object. This <u>task<sup>p1105</sup></u> must be <u>queued<sup>p1107</sup></u> before the <u>task<sup>p1105</sup></u> that fires the <u>resize<sup>p464</sup></u> event, if any.

A video track that has no data for a particular position on the <u>media timeline<sup>p427</sup></u> must be interpreted as being <u>transparent black</u> at that point on the timeline, with the same dimensions as the last frame before that position, or, if the position is before all the data for that track, the same dimensions as the first frame for that track. A track that does not exist at all at the current position must be treated as if it existed but had no data.

### Example

For instance, if a video has a track that is only introduced after one hour of playback, and the user selects that track then goes back to the start, then the user agent will act as if that track started at the start of the <u>media resource<sup>p412</sup></u> but was simply transparent until one hour in.

The following are the <u>event handlers<sup>p1117</sup></u> (and their corresponding <u>event handler event types<sup>p1120</sup></u>) that must be supported, as <u>event handler IDL attributes<sup>p1118</sup></u>, by all objects implementing the <u>AudioTrackList<sup>p442</sup></u> and <u>VideoTrackList<sup>p442</sup></u> interfaces:

Event handler <sup>p1117</sup>	Event handler event type <sup>p1120</sup>
onchange	change <sup>p465</sup>
onaddtrack	addtrack <sup>p465</sup>
onremovetrack	<u>removetrack<sup>p465</sup></u>

# 4.8.11.10.2 Selecting specific audio and video tracks declaratively Sp44

The <u>audioTracks<sup>p441</sup></u> and <u>videoTracks<sup>p441</sup></u> attributes allow scripts to select which track should play, but it is also possible to select specific tracks declaratively, by specifying particular tracks in the <u>fragment</u> of the <u>URL</u> of the <u>media resource<sup>p412</sup></u>. The format of the <u>fragment</u> depends on the <u>MIME type</u> of the <u>media resource<sup>p412</sup></u>. [RFC2046]<sup>p1461</sup> [URL]<sup>p1462</sup>

### Example

In this example, a video that uses a format that supports media fragment syntax is embedded in such a way that the alternative angles labeled "Alternative" are enabled instead of the default video track.

<video <pre>src="myvideo#track=Alternative"></video>

## 4.8.11.11 Timed text tracks § P44

## 4.8.11.11.1 Text track model § P44

A media element<sup>p411</sup> can have a group of associated **text tracks**, known as the media element<sup>p411</sup>'s **list of text tracks**. The text tracks<sup>p446</sup> are sorted as follows:

- 1. The text tracks<sup>p446</sup></sup> corresponding to track<sup><math>p498</sup></sup> element children of the media element<sup><math>p411</sup>, in tree order.</sup></sup></sup>
- 2. Any text tracks<sup>p446</sup> added using the addTextTrack()<sup>p455</sup> method, in the order they were added, oldest first.
- 3. Any <u>media-resource-specific text tracks<sup>p449</sup></u> (text tracks<sup>p446</sup> corresponding to data in the <u>media resource<sup>p412</sup></u>), in the order defined by the <u>media resource<sup>p412</sup></u>'s format specification.

## A text track p446 consists of:

### The kind of text track

This decides how the track is handled by the user agent. The kind is represented by a string. The possible strings are:

- subtitles
- captions
- descriptions
- chapters
- metadata

The kind of track p446 can change dynamically, in the case of a text track does not a track of a track defined a track defined as a track defined as the case of a text track defined as a track defined as the case of a text track defined as text tra

### A label

This is a human-readable string intended to identify the track for the user.

The <u>label of a track  $p^{446}$ </u> can change dynamically, in the case of a <u>text track  $p^{446}$ </u> corresponding to a <u>track  $p^{408}$ </u> element.

When a <u>text track label<sup>p446</sup></u> is the empty string, the user agent should automatically generate an appropriate label from the text track's other properties (e.g. the kind of text track and the text track's language) for use in its user interface. This automatically-generated label is not exposed in the API.

### An in-band metadata track dispatch type

This is a string extracted from the <u>media resource<sup>p412</sup></u> specifically for in-band metadata tracks to enable such tracks to be dispatched to different scripts in the document.

### Example

For example, a traditional TV station broadcast streamed on the web and augmented with web-specific interactive features could include text tracks with metadata for ad targeting, trivia game data during game shows, player states during sports games, recipe information during food programs, and so forth. As each program starts and ends, new tracks might be added or removed from the stream, and as each one is added, the user agent could bind them to dedicated script modules using the value of this attribute.

Other than for in-band metadata text tracks, the <u>in-band metadata track dispatch type<sup>p446</sup></u> is the empty string. How this value is populated for different media formats is described in <u>steps to expose a media-resource-specific text track<sup>p449</sup></u>.

### A language

This is a string (a BCP 47 language tag) representing the language of the text track's cues. [BCP47]<sup>p1455</sup>

The language of a text track p446 can change dynamically, in the case of a text track p446 corresponding to a track element.

### A readiness state

One of the following:

### Not loaded

Indicates that the text track's cues have not been obtained.

### Loading

Indicates that the text track is loading and there have been no fatal errors encountered so far. Further cues might still be added to the track by the parser.

## Loaded

Indicates that the text track has been loaded with no fatal errors.

### Failed to load

Indicates that the text track was enabled, but when the user agent attempted to obtain it, this failed in some way (e.g., URL could not be parsed<sup>p96</sup>, network error, unknown text track format). Some or all of the cues are likely missing and will not be obtained.

The <u>readiness state<sup>p446</sup></u> of a <u>text track<sup>p446</sup></u> changes dynamically as the track is obtained.

## A mode

One of the following:

# Disabled

Indicates that the text track is not active. Other than for the purposes of exposing the track in the DOM, the user agent is ignoring the text track. No cues are active, no events are fired, and the user agent will not attempt to obtain the track's cues.

## Hidden

Indicates that the text track is active, but that the user agent is not actively displaying the cues. If no attempt has yet been made to obtain the track's cues, the user agent will perform such an attempt momentarily. The user agent is maintaining a list of which cues are active, and events are being fired accordingly.

### Showing

Indicates that the text track is active. If no attempt has yet been made to obtain the track's cues, the user agent will perform such an attempt momentarily. The user agent is maintaining a list of which cues are active, and events are being fired accordingly. In addition, for text tracks whose kind<sup>p446</sup> is subtitles<sup>p446</sup> or captions<sup>p446</sup>, the cues are being overlaid on the video as appropriate; for text tracks whose kind<sup>p446</sup> is descriptions<sup>p446</sup>, the user agent is making the cues available to the user in a non-visual fashion; and for text tracks whose kind<sup>p446</sup> is chapters<sup>p446</sup>, the user agent is making available to the user a mechanism by which the user can navigate to any point in the media resource<sup>p412</sup> by selecting a cue.

### A list of zero or more cues

A list of <u>text track cues<sup>p448</sup></u>, along with **rules for updating the text track rendering**. For example, for WebVTT, the <u>rules for</u> <u>updating the display of WebVTT text tracks</u>. [WEBVTT]<sup>p1464</sup>

The list of cues of a text track  $^{p447}$  can change dynamically, either because the text track  $^{p446}$  has not yet been loaded  $^{p446}$  or is still loading  $^{p446}$ , or due to DOM manipulation.

Each <u>text track <sup>p446</sup></u> has a corresponding <u>TextTrack <sup>p454</sup></u> object.

Each <u>media element<sup>p411</sup></u> has a **list of pending text tracks**, which must initially be empty, a **blocked-on-parser** flag, which must initially be false, and a **did-perform-automatic-track-selection** flag, which must also initially be false.

When the user agent is required to **populate the list of pending text tracks** of a media element<sup>p411</sup>, the user agent must add to the element's list of pending text tracks<sup>p447</sup> each text track<sup>p446</sup> in the element's list of text tracks<sup>p446</sup> whose text track mode<sup>p447</sup> is not disabled<sup>p447</sup> and whose text track readiness state<sup>p446</sup> is loading<sup>p446</sup>.

Whenever a  $track^{p408}$  element's parent node changes, the user agent must remove the corresponding  $text track^{p446}$  from any list of pending text tracks<sup>p447</sup> that it is in.

Whenever a <u>text track<sup>p446</sup></u>'s <u>text track readiness state<sup>p446</sup></u> changes to either <u>loaded<sup>p447</sup></u> or <u>failed to load<sup>p447</sup></u>, the user agent must remove it from any <u>list of pending text tracks<sup>p447</sup></u> that it is in.

When a <u>media element<sup>p411</sup></u> is created by an <u>HTML parser<sup>p1252</sup></u> or <u>XML parser<sup>p1365</sup></u>, the user agent must set the element's <u>blocked-on-parser<sup>p447</sup></u> flag to true. When a <u>media element<sup>p411</sup></u> is popped off the <u>stack of open elements<sup>p1267</sup></u> of an <u>HTML parser<sup>p1252</sup></u> or <u>XML</u> parser<sup>p1365</sup>, the user agent must honor user preferences for automatic text track selection<sup>p451</sup>, populate the list of pending text tracks<sup>p447</sup>, and set the element's <u>blocked-on-parser<sup>p447</sup></u> flag to false.

The <u>text tracks<sup>p446</sup></u> of a <u>media element<sup>p411</sup></u> are **ready** when both the element's <u>list of pending text tracks<sup>p447</sup></u> is empty and the element's <u>blocked-on-parser<sup>p447</sup></u> flag is false.

Each media element<sup>p411</sup> has a **pending text track change notification flag**, which must initially be unset.

Whenever a text track p446 that is in a media element 1 is list of text tracks has its text track mode data that is in a media element is list of text tracks has its text track mode data that the user agent

must run the following steps for the media element<sup>p411</sup>:

- 1. If the media element<sup>p411</sup>'s pending text track change notification flag<sup>p447</sup> is set, return.
- 2. Set the media element<sup>p411</sup>'s pending text track change notification flag<sup>p447</sup>.
- 3. <u>Queue a media element task<sup>p412</sup></u> given the <u>media element<sup>p411</sup></u> to run these steps:
  - 1. Unset the media element<sup>p411</sup>'s pending text track change notification flag<sup>p447</sup>.
  - 2. Fire an event named change<sup>p465</sup> at the media element<sup>p411</sup>'s textTracks<sup>p453</sup> attribute's TextTrackList<sup>p453</sup> object.
- 4. If the media element  $p^{P411}$ 's show poster flag  $p^{P428}$  is not set, run the <u>time marches on  $p^{P437}$ </u> steps.

The <u>task source plins</u> for the <u>tasks plins</u> listed in this section is the <u>DOM manipulation task source plins</u>.

A **text track cue** is the unit of time-sensitive data in a <u>text track</u><sup>p446</sup>, corresponding for instance for subtitles and captions to the text that appears at a particular time and disappears at another time.

Each text track cue<sup>p448</sup> consists of:

### An identifier

An arbitrary string.

### A start time

The time, in seconds and fractions of a second, that describes the beginning of the range of the media data<sup>p412</sup> to which the cue applies.

### An end time

The time, in seconds and fractions of a second, that describes the end of the range of the <u>media data<sup>p412</sup></u> to which the cue applies, or positive Infinity for an <u>unbounded text track cue<sup>p448</sup></u>.

### A pause-on-exit flag

A boolean indicating whether playback of the media resource<sup>p412</sup> is to pause when the end of the range to which the cue applies is reached.

## Some additional format-specific data

Additional fields, as needed for the format, including the actual data of the cue. For example, WebVTT has a <u>text track cue writing</u> direction and so forth. [WEBVTT]<sup>p1464</sup>

An **unbounded text track cue** is a text track cue with a <u>text track cue end time <sup>p448</sup></u> set to positive Infinity. An active <u>unbounded text</u> track <u>cue <sup>p448</sup></u> cannot become inactive through the usual monotonic increase of the <u>current playback position <sup>p428</sup></u> during normal playback (e.g. a metadata cue for a chapter in a live event with no announced end time.)

### Note

The <u>text track cue start time<sup>p448</sup></u> and <u>text track cue end time<sup>p448</sup></u> can be negative. (The <u>current playback position<sup>p428</sup></u> can never be negative, though, so cues entirely before time zero cannot be active.)

Each text track cue<sup>p448</sup> has a corresponding TextTrackCue<sup>p458</sup> object (or more specifically, an object that inherits from TextTrackCue<sup>p458</sup> — for example, WebVTT cues use the VTTCue interface). A text track cue<sup>p448</sup>'s in-memory representation can be dynamically changed through this TextTrackCue<sup>p458</sup> API. [WEBVTT]<sup>p1464</sup>

A <u>text track cue<sup>p448</sup></u> is associated with <u>rules for updating the text track rendering<sup>p447</sup></u>, as defined by the specification for the specific kind of <u>text track cue<sup>p448</sup></u>. These rules are used specifically when the object representing the cue is added to a <u>TextTrack<sup>p454</sup></u> object using the <u>addCue()</u><sup>p456</sup> method.

In addition, each <u>text track cue<sup>p448</sup></u> has two pieces of dynamic information:

## The active flag

This flag must be initially unset. The flag is used to ensure events are fired appropriately when the cue becomes active or inactive, and to make sure the right cues are rendered.

The user agent must synchronously unset this flag whenever the <u>text track cue<sup>p448</sup></u> is removed from its <u>text track<sup>p446</sup></u>'s <u>text track list</u> 448 of cues<sup>p447</sup>; whenever the <u>text track<sup>p446</sup></u> itself is removed from its <u>media element<sup>p411</sup></u>'s <u>list of text tracks<sup>p446</sup></u> or has its <u>text track</u> <u>mode<sup>p447</sup></u> changed to <u>disabled<sup>p447</sup></u>; and whenever the <u>media element<sup>p411</sup></u>'s <u>readyState<sup>p432</sup></u> is changed back to <u>HAVE\_NOTHING<sup>p430</sup></u>. When the flag is unset in this way for one or more cues in <u>text tracks<sup>p446</sup></u> that were showing<sup>p447</sup> prior to the relevant incident, the user agent must, after having unset the flag for all the affected cues, apply the <u>rules for updating the text track rendering<sup>p447</sup></u> of those <u>text tracks<sup>p446</sup></u>. For example, for <u>text tracks<sup>p446</sup></u> based on WebVTT, the <u>rules for updating the display of WebVTT text tracks</u>. [WEBVTT]<sup>p1464</sup>

## The display state

This is used as part of the rendering model, to keep cues in a consistent position. It must initially be empty. Whenever the <u>text track</u> <u>cue active flag</u><sup>p448</sup> is unset, the user agent must empty the <u>text track cue display state</u><sup>p449</sup>.

The text track cues<sup>p448</sup> of a media element<sup>p411</sup>'s text tracks<sup>p446</sup> are ordered relative to each other in the **text track cue order**, which is determined as follows: first group the cues<sup>p448</sup> by their text track<sup>p446</sup>, with the groups being sorted in the same order as their text tracks<sup>p446</sup> appear in the media element<sup>p411</sup>'s list of text tracks<sup>p446</sup>; then, within each group, cues<sup>p448</sup> must be sorted by their start time<sup>p448</sup>, earliest first; then, any cues<sup>p448</sup> with the same start time<sup>p448</sup> must be sorted by their end time<sup>p448</sup>, latest first; and finally, any cues<sup>p448</sup> with identical end times<sup>p448</sup> must be sorted in the order they were last added to their respective text track list of cues<sup>p447</sup>, oldest first (so e.g. for cues from a WebVTT file, that would initially be the order in which the cues were listed in the file). [WEBVTT]<sup>p1464</sup>

## 4.8.11.11.2 Sourcing in-band text tracks §P44

A media-resource-specific text track is a text track<sup>p446</sup> that corresponds to data found in the media resource<sup>p412</sup>.

Rules for processing and rendering such data are defined by the relevant specifications, e.g. the specification of the video format if the media resource<sup>p412</sup> is a video. Details for some legacy formats can be found in *Sourcing In-band Media Resource Tracks from Media Containers into HTML*. [INBAND]<sup>p1458</sup>

When a media resource<sup>p412</sup> contains data that the user agent recognizes and supports as being equivalent to a text track<sup>p446</sup>, the user agent runs<sup>p425</sup> the **steps to expose a media-resource-specific text track** with the relevant data, as follows.

- Associate the relevant data with a new text track<sup>p446</sup> and its corresponding new TextTrack<sup>p454</sup> object. The text track<sup>p446</sup> is a media-resource-specific text track<sup>p449</sup>.
- Set the new text track<sup>p446</sup>'s kind<sup>p446</sup>, label<sup>p446</sup>, and language<sup>p446</sup> based on the semantics of the relevant data, as defined by the relevant specification. If there is no label in that data, then the label<sup>p446</sup> must be set to the empty string.
- 3. Associate the <u>text track list of cues<sup>p447</sup></u> with the <u>rules for updating the text track rendering<sup>p447</sup></u> appropriate for the format in question.
- 4. If the new text track<sup>p446</sup>'s kind<sup>p446</sup> is chapters<sup>p446</sup> or metadata<sup>p446</sup>, then set the text track in-band metadata track dispatch type<sup>p446</sup> as follows, based on the type of the media resource<sup>p412</sup>:

# → If the media resource<sup>p412</sup> is an Ogg file

The <u>text track in-band metadata track dispatch type  $^{p446}$  must be set to the value of the Name header field. [OGGSKELETONHEADERS]<sup>p1460</sup></u>

# ⇔ If the media resource<sup>p412</sup> is a WebM file

The text track in-band metadata track dispatch type  $^{p446}$  must be set to the value of the CodecID element. [WEBMCG]<sup>p1463</sup>

## ⇔ If the media resource<sup>p412</sup> is an MPEG-2 file

Let *stream type* be the value of the "stream\_type" field describing the text track's type in the file's program map section, interpreted as an 8-bit unsigned integer. Let *length* be the value of the "ES\_info\_length" field for the track in the same part of the program map section, interpreted as an integer as defined by *Generic coding of moving pictures and associated audio information*. Let *descriptor bytes* be the *length* bytes following the "ES\_info\_length" field. The text track in-band metadata track dispatch type<sup>p446</sup> must be set to the concatenation of the *stream type* byte and the zero or more *descriptor bytes*, expressed in hexadecimal using ASCII upper hex digits. [MPEG2]<sup>p1460</sup>

# ↔ If the media resource<sup>p412</sup> is an MPEG-4 file

Let the first stsd box of the first stbl box of the first minf box of the first mdia box of the text track <sup>p446</sup>'s trak box in the first moov box of the file be the *stsd box*, if any. If the file has no *stsd box*, or if the *stsd box* has neither a mett box nor a metx box, then the text track in-band metadata track dispatch type<sup>p446</sup> must be set to the empty string. Otherwise, if the *stsd box* has a mett box then the text track in-band metadata track dispatch type<sup>p446</sup> must be set to the set to

first mett box of the *stsd box*, or the empty string if that field is absent in that box. Otherwise, if the *stsd box* has no mett box but has a metx box then the <u>text track in-band metadata track dispatch type<sup>p446</sup></u> must be set to the concatenation of the string "metx", a U+0020 SPACE character, and the value of the first namespace field of the first metx box of the *stsd box*, or the empty string if that field is absent in that box. [MPEG4]<sup>p1460</sup>

- Populate the new text track<sup>p446</sup>'s list of cues<sup>p447</sup> with the cues parsed so far, following the guidelines for exposing cues<sup>p453</sup>, and begin updating it dynamically as necessary.
- 6. Set the new text track <sup>p446</sup>'s readiness state <sup>p446</sup> to loaded <sup>p447</sup>.
- Set the new text track<sup>p446</sup>'s mode<sup>p447</sup> to the mode consistent with the user's preferences and the requirements of the relevant specification for the data.

## Note

For instance, if there are no other active subtitles, and this is a forced subtitle track (a subtitle track giving subtitles in the audio track's primary language, but only for audio that is actually in another language), then those subtitles might be activated here.

- 8. Add the new text track<sup>p446</sup> to the media element<sup>p411</sup>'s list of text tracks<sup>p446</sup>.
- Fire an event named addtrack<sup>p465</sup> at the media element<sup>p411</sup>'s textTracks<sup>p453</sup> attribute's TextTrackList<sup>p453</sup> object, using TrackEvent<sup>p463</sup>, with the track<sup>p463</sup> attribute initialized to the text track<sup>p446</sup>'s TextTrack<sup>p454</sup> object.

## 4.8.11.11.3 Sourcing out-of-band text tracks Sp45

When a  $track^{p408}$  element is created, it must be associated with a new  $text track^{p446}$  (with its value set as defined below) and its corresponding new  $textrack^{p454}$  object.

The <u>text track kind  $p^{446}$ </u> is determined from the state of the element's <u>kind  $p^{409}$ </u> attribute according to the following table; for a state given in a cell of the first column, the <u>kind  $p^{446}$ </u> is the string given in the second column:

State	String
Subtitles p409	subtitles <sup>p446</sup>
Captions <sup>p409</sup>	captions <sup>p446</sup>
Descriptions <sup>p409</sup>	descriptions <sup>p446</sup>
Chapters metadata P409	<u>chapters<sup>p446</sup></u>
Metadata <sup>p409</sup>	<u>metadata<sup>p446</sup></u>

The text track label  $p^{p446}$  is the element's track label  $p^{p410}$ .

The text track language <sup>p446</sup> is the element's track language <sup>p409</sup>, if any, or the empty string otherwise.

As the kind<sup>p409</sup>, label<sup>p409</sup>, and srclang<sup>p409</sup> attributes are set, changed, or removed, the text track<sup>p446</sup> must update accordingly, as per the definitions above.

### Note

Changes to the <u>track URL<sup>p409</sup></u> are handled in the algorithm below.

The text track readiness state<sup>p446</sup> is initially not loaded<sup>p446</sup>, and the text track mode<sup>p447</sup> is initially disabled<sup>p447</sup>.

The <u>text track list of cues<sup>p447</sup></u> is initially empty. It is dynamically modified when the referenced file is parsed. Associated with the list are the <u>rules for updating the text track rendering<sup>p447</sup></u> appropriate for the format in question; for WebVTT, this is the <u>rules for updating the</u> <u>display of WebVTT text tracks</u>. [WEBVTT]<sup>p164</sup>

When a track<sup>p408</sup> element's parent element changes and the new parent is a media element<sup>p411</sup>, then the user agent must add the track<sup>p408</sup> element's corresponding text track<sup>p446</sup> to the media element<sup>p411</sup>'s list of text tracks<sup>p446</sup>, and then queue a media element task<sup>p412</sup> given the media element<sup>p411</sup> to fire an event named addtrack<sup>p465</sup> at the media element<sup>p411</sup>'s textTracks<sup>p453</sup> attribute's TextTrackList<sup>p453</sup> object, using TrackEvent<sup>p463</sup>, with the track<sup>p463</sup> attribute initialized to the text track<sup>p446</sup>'s TextTrack<sup>p454</sup> object.

When a <u>track<sup>p408</sup></u> element's parent element changes and the old parent was a <u>media element<sup>p411</sup></u>, then the user agent must remove the <u>track<sup>p408</sup></u> element's corresponding <u>text track<sup>p446</sup></u> from the <u>media element<sup>p411</sup></u>'s list of text tracks<sup>p446</sup>, and then <u>queue a media</u>

element task<sup>p412</sup> given the media element<sup>p411</sup> to fire an event named removetrack<sup>p465</sup> at the media element<sup>p411</sup>'s textTracks<sup>p453</sup> attribute's TextTrackList<sup>p453</sup> object, using TrackEvent<sup>p463</sup>, with the track<sup>p463</sup> attribute initialized to the text track<sup>p446</sup>'s TextTrack<sup>p454</sup> object.

When a text track  $^{p446}$  corresponding to a track  $^{p408}$  element is added to a media element  $^{p411}$ 's list of text tracks  $^{p446}$ , the user agent must <u>queue a media element task  $^{p412}$ </u> given the media element  $^{p411}$  to run the following steps for the media element  $^{p411}$ :

- 1. If the element's <u>blocked-on-parser</u><sup>p447</sup> flag is true, then return.
- 2. If the element's <u>did-perform-automatic-track-selection<sup>p447</sup></u> flag is true, then return.
- 3. Honor user preferences for automatic text track selection<sup>P451</sup> for this element.

When the user agent is required to **honor user preferences for automatic text track selection** for a <u>media element<sup>p411</sup></u>, the user agent must run the following steps:

- 1. <u>Perform automatic text track selection<sup>p451</sup></u> for <u>subtitles<sup>p446</sup></u> and <u>captions<sup>p446</sup></u>.
- 2. Perform automatic text track selection<sup>p451</sup> for descriptions<sup>p446</sup>.
- 3. If there are any text tracks<sup>p446</sup> in the media element<sup>p411</sup>'s list of text tracks<sup>p446</sup> whose text track kind<sup>p446</sup> is chapters<sup>p446</sup> or metadata<sup>p446</sup> that correspond to track<sup>p408</sup> elements with a default<sup>p410</sup> attribute set whose text track mode<sup>p447</sup> is set to disabled<sup>p447</sup>, then set the text track mode<sup>p447</sup> of all such tracks to hidden<sup>p447</sup>
- 4. Set the element's <u>did-perform-automatic-track-selection<sup>p447</sup></u> flag to true.

When the steps above say to **perform automatic text track selection** for one or more <u>text track kinds<sup>p446</sup></u>, it means to run the following steps:

- Let candidates be a list consisting of the text tracks<sup>p446</sup> in the media element<sup>p411</sup>'s list of text tracks<sup>p446</sup> whose text track kind<sup>p446</sup> is one of the kinds that were passed to the algorithm, if any, in the order given in the list of text tracks<sup>p446</sup>.
- 2. If *candidates* is empty, then return.
- 3. If any of the <u>text tracks<sup>p446</sup></u> in *candidates* have a <u>text track mode<sup>p447</sup></u> set to <u>showing<sup>p447</sup></u>, return.
- 4. If the user has expressed an interest in having a track from *candidates* enabled based on its <u>text track kind <sup>p446</sup></u>, <u>text track label <sup>p446</sup></u>, then set its <u>text track mode <sup>p447</sup></u> to <u>showing <sup>p447</sup></u>.

## Note

For example, the user could have set a browser preference to the effect of "I want French captions whenever possible", or "If there is a subtitle track with 'Commentary' in the title, enable it", or "If there are audio description tracks available, enable one, ideally in Swiss German, but failing that in Standard Swiss German or Standard German".

Otherwise, if there are any text tracks<sup>p446</sup> in *candidates* that correspond to track<sup>p408</sup> elements with a default<sup>p410</sup> attribute set whose text track mode<sup>p447</sup> is set to disabled<sup>p447</sup>, then set the text track mode<sup>p447</sup> of the first such track to showing<sup>p447</sup>.

When a <u>text track p446</u> corresponding to a <u>track p408</u> element experiences any of the following circumstances, the user agent must <u>start</u> the track processing model p451 for that <u>text track p408</u> and its <u>track p408</u> element:

- The track<sup>p408</sup> element is created.
- The <u>text track <sup>p446</sup></u> has its <u>text track mode <sup>p447</sup></u> changed.
- The track p408 element's parent element changes and the new parent is a media element p411.

When a user agent is to **start the track processing model** for a text track  $p^{446}$  and its track  $p^{408}$  element, it must run the following algorithm. This algorithm interacts closely with the event loop  $p^{1104}$  mechanism; in particular, it has a synchronous section  $p^{1113}$  (which is triggered as part of the event loop  $p^{1104}$  algorithm). The steps in that section are marked with  $\Xi$ .

- If another occurrence of this algorithm is already running for this <u>text track<sup>p446</sup></u> and its <u>track<sup>p408</sup></u> element, return, letting that other algorithm take care of this element.
- 2. If the text track p446's text track mode p447 is not set to one of hidden p447 or showing p447, then return.
- 3. If the text track  $p^{1446}$ 's track  $p^{1498}$  element does not have a media element  $p^{111}$  as a parent, return.

- 4. Run the remainder of these steps in parallel<sup>p43</sup>, allowing whatever caused these steps to run to continue.
- Top: Await a stable state<sup>p1113</sup>. The synchronous section<sup>p1113</sup> consists of the following steps. (The steps in the synchronous section<sup>p1113</sup> are marked with <sup>2</sup>/<sub>2</sub>.)
- 6. Set the text track readiness state  $p^{146}$  to loading  $p^{146}$ .
- 7.  $\mathbb{Z}$  Let URL be the track URL<sup>p409</sup> of the track<sup>p408</sup> element.
- <sup>S</sup> If the track<sup>p408</sup> element's parent is a media element<sup>p411</sup> then let *corsAttributeState* be the state of the parent media element<sup>p411</sup>'s crossorigin<sup>p413</sup> content attribute. Otherwise, let *corsAttributeState* be <u>No CORS<sup>p98</sup></u>.
- 9. End the synchronous section<sup>p1113</sup>, continuing the remaining steps in parallel<sup>p43</sup>.
- 10. If URL is not the empty string, then:
  - Let request be the result of <u>creating a potential-CORS request<sup>p97</sup></u> given URL, "track", and corsAttributeState, and with the same-origin fallback flag set.
  - Set request's client to the track<sup>p408</sup> element's node document's relevant settings object<sup>p1071</sup>.
  - 3. Set *request*'s <u>initiator type</u> to "track".
  - 4. Fetch request.

The tasks<sup>p1105</sup> queued<sup>p1106</sup> by the fetching algorithm on the networking task source<sup>p1115</sup> to process the data as it is being fetched must determine the type of the resource. If the type of the resource is not a supported text track format, the load will fail, as described below. Otherwise, the resource's data must be passed to the appropriate parser (e.g., the WebVTT parser) as it is received, with the text track list of cues<sup>p447</sup> being used for that parser's output. [WEBVTT]<sup>p1464</sup>

# Note

The appropriate parser will incrementally update the <u>text track list of cues<sup>p447</sup></u> during these <u>networking task source<sup>p1115</sup></u> tasks<sup>p1105</sup>, as each such task is run with whatever data has been received from the network).</u></sup></u></sup>

This specification does not currently say whether or how to check the MIME types of text tracks, or whether or how to perform file type sniffing using the actual file data. Implementers differ in their intentions on this matter and it is therefore unclear what the right solution is. In the absence of any requirement here, the HTTP specifications' strict requirement to follow the Content-Type header prevails ("Content-Type specifies the media type of the underlying data." ... "If and only if the media type is not given by a Content-Type field, the recipient MAY attempt to guess the media type via inspection of its content and/or the name extension(s) of the URI used to identify the resource.").

If fetching fails for any reason (network error, the server returns an error code, CORS fails, etc.), or if *URL* is the empty string, then <u>queue an element task plior</u> on the <u>DOM manipulation task source plils</u> given the <u>media element plil</u> to first change the <u>text track readiness state plue</u> to failed to load plue and then fire an event named <u>error plue</u> at the <u>track plue</u> element.

If fetching does not fail, but the type of the resource is not a supported text track format, or the file was not successfully processed (e.g., the format in question is an XML format and the file contained a well-formedness error that *XML* requires be detected and reported to the application), then the  $task^{p1105}$  that is  $queued^{p1107}$  on the networking task source<sup>p1115</sup> in which the aforementioned problem is found must change the text track readiness state<sup>p446</sup> to failed to load<sup>p447</sup> and fire an event named error<sup>p465</sup> at the track<sup>p408</sup> element.

If fetching does not fail, and the file was successfully processed, then the final  $\frac{task^{p1105}}{task}$  that is  $\frac{queued^{p1107}}{queued^{p447}}$  by the <u>networking</u> task source <sup>p1115</sup>, after it has finished parsing the data, must change the <u>text track readiness state <sup>p446</sup></u> to <u>loaded <sup>p447</sup></u>, and fire an event named <u>load <sup>p465</sup></u> at the <u>track <sup>p408</sup></u> element.

If, while fetching is ongoing, either:

- the track URL<sup>p409</sup> changes so that it is no longer equal to URL, while the text track mode<sup>p447</sup> is set to hidden<sup>p447</sup> or showing<sup>p447</sup>; or
- the text track mode  $p^{p447}$  changes to hidden  $p^{p447}$  or showing  $p^{p447}$ , while the track URL  $p^{p409}$  is not equal to URL

...then the user agent must abort fetching, discarding any pending  $tasks^{p1105}$  generated by that algorithm (and in particular, not adding any cues to the text track list of  $cues^{p447}$  after the moment the URL changed), and then <u>queue an element</u>  $task^{p1107}$  on the <u>DOM manipulation task source^{p1115</u> given the  $track^{p408}$  element that first changes the text track readiness state  $p^{p446}$  to failed to load  $p^{p447}$  and then fires an event named error  $p^{p465}$  at the  $track^{p408}$  element.

- 11. Wait until the <u>text track readiness state <sup>p446</sup></u> is no longer set to <u>loading <sup>p446</sup></u>.
- 12. Wait until the track URL<sup>p409</sup> is no longer equal to URL, at the same time as the text track mode<sup>p447</sup> is set to hidden<sup>p447</sup> or showing<sup>p447</sup>.
- 13. Jump to the step labeled *top*.

Whenever a  $\frac{\text{track}^{p408}}{\text{track}^{p446}}$  element has its  $\frac{\text{src}^{p409}}{\text{track}}$  attribute set, changed, or removed, the user agent must  $\frac{\text{immediately}^{p43}}{\text{immediately}^{p43}}$  empty the element's  $\frac{\text{text track}^{p446}}{\text{track}^{p446}}$ 's  $\frac{\text{text track}}{\text{track}^{p446}}$ . (This also causes the algorithm above to stop adding cues from the resource being obtained using the previously given URL, if any.)

## 4.8.11.11.4 Guidelines for exposing cues in various formats as text track cues<sup>p448</sup> §<sup>p45</sup>

How a specific format's text track cues are to be interpreted for the purposes of processing by an HTML user agent is defined by that format. In the absence of such a specification, this section provides some constraints within which implementations can attempt to consistently expose such formats.

To support the <u>text track  $^{p446}$ </u> model of HTML, each unit of timed data is converted to a <u>text track cue  $^{p448}$ </u>. Where the mapping of the format's features to the aspects of a <u>text track cue  $^{p448}$ </u> as defined in this specification are not defined, implementations must ensure that the mapping is consistent with the definitions of the aspects of a <u>text track cue  $^{p448}$ </u> as defined above, as well as with the following constraints:

## The text track cue identifier p448

Should be set to the empty string if the format has no obvious analogue to a per-cue identifier.

## The text track cue pause-on-exit flag<sup>p448</sup>

Should be set to false.

# 4.8.11.11.5 Text track API § P45

[Exposed=Window] interface TextTrackList : EventTarget { readonly attribute unsigned long length; getter TextTrack (unsigned long index); TextTrack? getTrackById(DOMString id); attribute EventHandler onchange; attribute EventHandler onaddtrack; attribute EventHandler onremovetrack; };

## For web developers (non-normative)

# media.textTracks<sup>p453</sup>.length

Returns the number of text tracks  $p^{446}$  associated with the media element  $p^{411}$  (e.g. from track  $p^{446}$  elements). This is the number of text tracks  $p^{446}$  in the media element  $p^{411}$ 's list of text tracks  $p^{446}$ .

# media.textTracks[<sup>p453</sup> n ]

Returns the <u>TextTrack<sup>p454</sup></u> object representing the *n*th <u>text track<sup>p446</sup></u> in the <u>media element<sup>p411</sup>'s list of text tracks<sup>p446</sup></u>.

# textTrack = media.textTracks<sup>p453</sup>.getTrackById<sup>p454</sup>(id)

Returns the TextTrack<sup>p454</sup> object with the given identifier, or null if no track has that identifier.

# A TextTrackList<sup>p453</sup> object represents a dynamically updating list of text tracks<sup>p446</sup> in a given order.

The **textTracks** attribute of media elements<sup>p411</sup> must return a **TextTrackList**<sup>p453</sup> object representing the **TextTrack**<sup>p454</sup> objects of the text tracks<sup>p446</sup> in the media element<sup>p411</sup>'s list of text tracks<sup>p446</sup>, in the same order as in the list of text tracks<sup>p446</sup>.

The **length** attribute of a <u>TextTrackList<sup>p453</sup></u> object must return the number of <u>text tracks<sup>p446</sup></u> in the list represented by the <u>TextTrackList<sup>p453</sup></u> object.

The <u>supported property indices</u> of a <u>TextTrackList<sup>p453</sup></u> object at any instant are the numbers from zero to the number of <u>text</u> <u>tracks<sup>p446</sup></u> in the list represented by the <u>TextTrackList<sup>p453</sup></u> object minus one, if any. If there are no <u>text tracks<sup>p446</sup></u> in the list, there are no <u>supported property indices</u>.

To determine the value of an indexed property of a  $\underline{\text{TextTrackList}}^{p453}$  object for a given index, the user agent must return the indexth  $\underline{\text{text}}_{rack}^{p446}$  in the list represented by the  $\underline{\text{TextTrackList}}^{p453}$  object.

The **getTrackById**(*id*) method must return the first  $\underline{\text{TextTrack}^{p454}}$  in the  $\underline{\text{TextTrackList}^{p453}}$  object whose  $\underline{\text{id}^{p455}}$  IDL attribute would return a value equal to the value of the *id* argument. When no tracks match the given argument, the method must return null.

```
( IDL
    enum TextTrackMode { "disabled", "hidden", "showing" };
    enum TextTrackKind { "subtitles", "captions", "descriptions", "chapters", "metadata" };
     [Exposed=Window]
     interface TextTrack : EventTarget {
      readonly attribute TextTrackKind kind;
      readonly attribute DOMString label;
      readonly attribute DOMString language;
      readonly attribute DOMString id;
      readonly attribute DOMString inBandMetadataTrackDispatchType;
      attribute TextTrackMode mode;
      readonly attribute TextTrackCueList? cues;
      readonly attribute TextTrackCueList? activeCues;
      undefined addCue(TextTrackCue cue);
      undefined removeCue(TextTrackCue cue);
      attribute EventHandler oncuechange;
    };
```

#### For web developers (non-normative)

# textTrack = media.addTextTrack<sup>p455</sup>(kind [, label [, language ] ])

Creates and returns a new TextTrack<sup>p454</sup> object, which is also added to the media element<sup>p411</sup>'s list of text tracks<sup>p446</sup>.

# textTrack.kind<sup>p455</sup>

Returns the text track kind p446 string.

## textTrack.label<sup>p455</sup>

Returns the <u>text track label<sup>p446</sup></u>, if there is one, or the empty string otherwise (indicating that a custom label probably needs to be generated from the other attributes of the object if the object is exposed to the user).

# textTrack.language<sup>p455</sup>

Returns the <u>text track language<sup>p446</sup></u> string.

## textTrack.id<sup>p455</sup>

Returns the ID of the given track.

For in-band tracks, this is the ID that can be used with a <u>fragment</u> if the format supports <u>media fragment syntax</u>, and that can be used with the <u>getTrackById()</u><sup>p454</sup> method.

For TextTrack<sup>p454</sup> objects corresponding to track<sup>p408</sup> elements, this is the ID of the track<sup>p408</sup> element.

# textTrack.inBandMetadataTrackDispatchType<sup>p455</sup>

Returns the text track in-band metadata track dispatch type<sup>p446</sup> string.

# textTrack.mode<sup>p455</sup> [ = value ]

Returns the text track mode<sup>p447</sup>, represented by a string from the following list:

#### "disabled<sup>p455</sup>"

The text track disabled<sup>p447</sup> mode.

## "hidden<sup>p455</sup>"

The <u>text track hidden<sup>p447</sup></u> mode.

# "showing<sup>p456</sup>"

The <u>text track showing <sup>p447</sup></u> mode.

Can be set, to change the mode.

### textTrack.cues<sup>p456</sup>

Returns the text track list of cues<sup>p447</sup>, as a TextTrackCueList<sup>p457</sup> object.

# textTrack.activeCues<sup>p456</sup>

Returns the <u>text track cues<sup>p448</sup></u> from the <u>text track list of cues<sup>p447</sup></u> that are currently active (i.e. that start before the <u>current</u> <u>playback position<sup>p428</sup></u> and end after it), as a <u>TextTrackCueList<sup>p457</sup></u> object.

# $textTrack.addCue^{p456}(cue)$

Adds the given cue to *textTrack*'s <u>text track list of cues<sup>p447</sup></u>.

# textTrack.removeCue<sup>p456</sup>(cue)

Removes the given cue from *textTrack*'s <u>text track list of cues<sup>p447</sup></u>.

The addTextTrack(kind, label, language) method of media elements<sup>p411</sup>, when invoked, must run the following steps:

- 1. Create a new <u>TextTrack<sup>p454</sup></u> object.
- Create a new text track p446 corresponding to the new object, and set its text track kind p446 to kind, its text track label p446 to label, its text track language p446 to language, its text track readiness state p446 to the text track loaded p447 state, its text track mode p447 to the text track hidden p447 mode, and its text track list of cues p447 to an empty list.

Initially, the <u>text track list of cues<sup>p447</sup></u> is not associated with any <u>rules for updating the text track rendering<sup>p447</sup></u>. When a <u>text track cue<sup>p448</sup></u> is added to it, the <u>text track list of cues<sup>p447</sup></u> has its rules permanently set accordingly.

- 3. Add the new <u>text track<sup>p446</sup></u> to the <u>media element<sup>p411</sup></u>'s <u>list of text tracks<sup>p446</sup></u>.
- 4. Queue a media element task<sup>p412</sup> given the media element<sup>p411</sup> to fire an event named addtrack<sup>p465</sup> at the media element<sup>p411</sup>'s textTracks<sup>p453</sup> attribute's TextTrackList<sup>p453</sup> object, using TrackEvent<sup>p463</sup>, with the track<sup>p463</sup> attribute initialized to the new text track<sup>p446</sup>'s TextTrack<sup>p454</sup> object.
- 5. Return the new <u>TextTrack<sup>p454</sup></u> object.

The kind attribute must return the text track kind  $p^{p446}$  of the text track  $p^{p446}$  that the TextTrack  $p^{p454}$  object represents.

The **label** attribute must return the text track label  $p^{p446}$  of the text track  $p^{p446}$  that the TextTrack  $p^{p454}$  object represents.

The **language** attribute must return the <u>text track language<sup>p446</sup></u> of the <u>text track<sup>p446</sup></u> that the <u>TextTrack<sup>p454</sup></u> object represents.

The **id** attribute returns the track's identifier, if it has one, or the empty string otherwise. For tracks that correspond to  $track^{p408}$  elements, the track's identifier is the value of the element's  $id^{p152}$  attribute, if any. For in-band tracks, the track's identifier is specified by the media resource<sup>p412</sup>. If the media resource<sup>p412</sup> is in a format that supports media fragment syntax, the identifier returned for a particular track must be the same identifier that would enable the track if used as the name of a track in the track dimension of such a fragment.

The **inBandMetadataTrackDispatchType** attribute must return the <u>text track in-band metadata track dispatch type</u><sup>p446</sup> of the <u>text</u> <u>track</u><sup>p446</sup> that the <u>TextTrack</u><sup>p454</sup> object represents.

The **mode** attribute, on getting, must return the string corresponding to the <u>text track mode<sup>p447</sup></u> of the <u>text track<sup>p446</sup></u> that the <u>TextTrack<sup>p454</sup></u> object represents, as defined by the following list:</u></sup></u></sup></u></sup>

# "disabled"

The text track disabled p447 mode.

# "hidden"

The text track hidden<sup>p447</sup> mode.

#### "showing"

The text track showing p447 mode.

On setting, if the new value isn't equal to what the attribute would currently return, the new value must be processed as follows:

## → If the new value is "disabled<sup>p455</sup>"

Set the text track mode<sup>p447</sup> of the text track<sup>p446</sup> that the TextTrack<sup>p454</sup> object represents to the text track disabled<sup>p447</sup> mode.

# 

Set the text track mode  $p^{447}$  of the text track  $p^{446}$  that the TextTrack  $p^{454}$  object represents to the text track hidden  $p^{447}$  mode.

# 

Set the <u>text track mode<sup>p447</sup></u> of the <u>text track<sup>p446</sup></u> that the <u>TextTrack<sup>p454</sup></u> object represents to the <u>text track showing<sup>p447</sup></u> mode.

If the text track mode<sup>p447</sup> of the text track<sup>p446</sup> that the TextTrack<sup>p454</sup> object represents is not the text track disabled<sup>p447</sup> mode, then the cues attribute must return a live<sup>p46</sup> TextTrackCueList<sup>p457</sup> object that represents the subset of the text track list of cues<sup>p447</sup> of the text track<sup>p446</sup> that the TextTrack<sup>p454</sup> object represents whose end times<sup>p448</sup> occur at or after the earliest possible position when the script started<sup>p456</sup>, in text track cue order<sup>p449</sup>. Otherwise, it must return null. For each TextTrack<sup>p454</sup> object, when an object is returned, the same TextTrackCueList<sup>p457</sup> object must be returned each time.

The **earliest possible position when the script started** is whatever the <u>earliest possible position  $p^{428}$ </u> was the last time the <u>event</u> <u>loop  $p^{1104}$ </u> reached step 1.

If the text track mode  $^{p447}$  of the text track  $^{p446}$  that the TextTrack  $^{p454}$  object represents is not the text track disabled  $^{p447}$  mode, then the activeCues attribute must return a live  $^{p46}$  TextTrackCueList  $^{p457}$  object that represents the subset of the text track list of cues  $^{p447}$  of the text track  $^{p446}$  that the TextTrack  $^{p454}$  object represents whose active flag was set when the script started  $^{p456}$ , in text track cue order  $^{p449}$ . Otherwise, it must return null. For each TextTrack  $^{p454}$  object, when an object is returned, the same TextTrackCueList  $^{p457}$  object must be returned each time.

A <u>text track cue <sup>p448</sup></u>'s **active flag was set when the script started** if its <u>text track cue active flag</u><sup>p448</sup> was set the last time the <u>event</u>  $loop^{p1104}$  reached <u>step 1<sup>p1107</sup></u>.

The addCue(cue) method of <u>TextTrack<sup>p454</sup></u> objects, when invoked, must run the following steps:

- 1. If the <u>text track list of cues<sup>p447</sup></u> does not yet have any associated <u>rules for updating the text track rendering<sup>p447</sup></u>, then associate the <u>text track list of cues<sup>p447</sup></u> with the <u>rules for updating the text track rendering<sup>p447</sup></u> appropriate to *cue*.
- If text track list of cues<sup>p447</sup> associated rules for updating the text track rendering<sup>p447</sup> are not the same rules for updating the text track rendering<sup>p447</sup> as appropriate for *cue*, then throw an <u>"InvalidStateError"</u> <u>DOMException</u>.
- 3. If the given *cue* is in a <u>text track list of cues<sup>p447</sup></u>, then remove *cue* from that <u>text track list of cues<sup>p447</sup></u>.
- 4. Add *cue* to the TextTrack<sup>p454</sup> object's text track<sup>p446</sup>'s text track list of cues<sup>p447</sup>.

The **removeCue**(*cue*) method of <u>TextTrack<sup>p454</sup></u> objects, when invoked, must run the following steps:

- If the given *cue* is not in the <u>TextTrack<sup>p454</sup></u> object's <u>text track<sup>p446</sup></u>'s <u>text track list of cues<sup>p447</sup></u>, then throw a <u>"NotFoundError"</u> <u>DOMException</u>.
- 2. Remove *cue* from the <u>TextTrack<sup>p454</sup></u> object's <u>text track<sup>p446</sup></u>'s <u>text track list of cues<sup>p447</sup></u>.

### Example

In this example, an audio<sup>p407</sup> element is used to play a specific sound-effect from a sound file containing many sound effects. A cue is used to pause the audio, so that it ends exactly at the end of the clip, even if the browser is busy running some script. If the page had relied on script to pause the audio, then the start of the next clip might be heard if the browser was not able to run the script at the exact time specified.

```
var sfx = new Audio('sfx.wav');
var sounds = sfx.addTextTrack('metadata');
```

// add sounds we care about
function addFX(start, end, name) {

```
var cue = new VTTCue(start, end, '');
  cue.id = name;
 cue.pauseOnExit = true;
 sounds.addCue(cue);
addFX(12.783, 13.612, 'dog bark');
addFX(13.612, 15.091, 'kitten mew');
function playSound(id) {
 sfx.currentTime = sounds.getCueById(id).startTime;
 sfx.play();
}
// play a bark as soon as we can
sfx.oncanplaythrough = function () {
 playSound('dog bark');
}
// meow when the user tries to leave,
// and have the browser ask them to stay
window.onbeforeunload = function (e) {
 playSound('kitten mew');
 e.preventDefault();
}
```

```
(IDL <sub>[E></sub>
```

```
[Exposed=Window]
interface TextTrackCueList {
  readonly attribute unsigned long length;
  getter TextTrackCue (unsigned long index);
  TextTrackCue? getCueById(DOMString id);
};
```

## For web developers (non-normative)

# cuelist.length<sup>p457</sup>

Returns the number of <u>cues<sup>p448</sup></u> in the list.

# *cuelist[index]* Returns the <u>text track cue<sup>p448</sup></u> with index *index* in the list. The cues are sorted in <u>text track cue order<sup>p449</sup></u>.

### cuelist.getCueById<sup>p457</sup>(id)

Returns the first <u>text track cue<sup>p448</sup></u> (in <u>text track cue order<sup>p449</sup></u>) with <u>text track cue identifier<sup>p448</sup></u> *id*. Returns null if none of the cues have the given identifier or if the argument is the empty string.

A <u>TextTrackCueList<sup>p457</sup></u> object represents a dynamically updating list of <u>text track cues<sup>p448</sup></u> in a given order.

The **length** attribute must return the number of <u>cues</u><sup>p448</sup> in the list represented by the <u>TextTrackCueList</u><sup>p457</sup> object.

The <u>supported property indices</u> of a <u>TextTrackCueList<sup>p457</sup></u> object at any instant are the numbers from zero to the number of <u>cues<sup>p448</sup></u> in the list represented by the <u>TextTrackCueList<sup>p457</sup></u> object minus one, if any. If there are no <u>cues<sup>p448</sup></u> in the list, there are no <u>supported</u> property indices.

To <u>determine the value of an indexed property</u> for a given index *index*, the user agent must return the *index*th <u>text track cue<sup>p448</sup></u> in the list represented by the <u>TextTrackCueList<sup>p457</sup></u> object.

The **getCueById**(*id*) method, when called with an argument other than the empty string, must return the first <u>text track cue<sup>p448</sup></u> in the list represented by the <u>TextTrackCueList<sup>p457</sup></u> object whose <u>text track cue identifier<sup>p448</sup></u> is *id*, if any, or null otherwise. If the argument is the empty string, then the method must return null.

```
[Exposed=Window]
interface TextTrackCue : EventTarget {
  readonly attribute TextTrack? track;
  attribute DOMString id;
  attribute double startTime;
  attribute unrestricted double endTime;
  attribute boolean pauseOnExit;
  attribute EventHandler onenter;
  attribute EventHandler onexit;
};
```

## For web developers (non-normative)

# cue.track<sup>p458</sup>

Returns the TextTrack<sup>p454</sup> object to which this text track cue<sup>p448</sup> belongs, if any, or null otherwise.

# $cue.id^{\frac{p458}{p458}}$ [ = value ]

Returns the text track cue identifier<sup>p448</sup>.

Can be set.

# cue.startTime<sup>p458</sup> [ = value ]

Returns the <u>text track cue start time<sup>p448</sup></u>, in seconds.

Can be set.

# $cue.endTime^{p458}$ [ = value ]

Returns the <u>text track cue end time<sup>p448</sup></u>, in seconds.

Returns positive Infinity for an <u>unbounded text track cue<sup>p448</sup></u>.

Can be set.

# cue.pauseOnExit<sup>p458</sup> [ = value ]

Returns true if the text track cue pause-on-exit flag p448 is set, false otherwise.

Can be set.

The **track** attribute, on getting, must return the <u>TextTrack<sup>p454</sup></u> object of the <u>text track<sup>p446</sup></u> in whose <u>list of cues<sup>p447</sup></u> the <u>text track cue<sup>p448</sup></u> that the <u>TextTrackCue<sup>p458</sup></u> object represents finds itself, if any; or null otherwise.

The **id** attribute, on getting, must return the <u>text track cue identifier</u><sup>p448</sup> of the <u>text track cue<sup>p448</sup></u> that the <u>TextTrackCue<sup>p458</sup></u> object <u>MDN</u> represents. On setting, the <u>text track cue identifier</u><sup>p448</sup> must be set to the new value.

The **startTime** attribute, on getting, must return the <u>text track cue start time <sup>p448</sup></u> of the <u>text track cue <sup>p448</sup></u> that the <u>TextTrackCue <sup>p458</sup></u> object represents, in seconds. On setting, the <u>text track cue start time <sup>p448</sup></u> must be set to the new value, interpreted in seconds; then, if the <u>TextTrackCue <sup>p458</sup></u> object's <u>text track cue <sup>p448</sup></u> is in a <u>text track <sup>p446</sup></u>'s list of <u>cues <sup>p447</sup></u>, and that <u>text track <sup>p446</sup></u> is in a <u>media element <sup>p411</sup></u>'s list of text tracks <sup>p446</sup>, and the <u>media element <sup>p411</sup></u>'s show poster flag <sup>p428</sup> is not set, then run the <u>time marches on <sup>p437</sup></u> steps for that <u>media element <sup>p411</sup></u>.

The endTime attribute, on getting, must return the text track cue end time<sup>p448</sup> of the text track cue<sup>p448</sup> that the TextTrackCue<sup>p458</sup> object represents, in seconds or positive Infinity. On setting, if the new value is negative Infinity or a Not-a-Number (NaN) value, then throw a TypeError exception. Otherwise, the text track cue end time<sup>p448</sup> must be set to the new value. Then, if the TextTrackCue<sup>p458</sup> object's text track cue<sup>p448</sup> is in a text track<sup>p446</sup>'s list of cues<sup>p447</sup>, and that text track<sup>p446</sup> is in a media element<sup>p411</sup>'s list of text tracks<sup>p446</sup>, and the media element<sup>p411</sup>'s show poster flag.<sup>p428</sup> is not set, then run the time marches on<sup>p437</sup> steps for that media element<sup>p411</sup>.

The **pauseOnExit** attribute, on getting, must return true if the <u>text track cue pause-on-exit flag <sup>p448</sup></u> of the <u>text track cue <sup>p448</sup></u> that the <u>TextTrackCue <sup>p458</sup></u> object represents is set; or false otherwise. On setting, the <u>text track cue pause-on-exit flag <sup>p448</sup></u> must be set if the new value is true, and must be unset otherwise.

# 4.8.11.11.6 Event handlers for objects of the text track APIs §P45

The following are the <u>event handlers<sup>p1117</sup></u> that (and their corresponding <u>event handler event types<sup>p1120</sup></u>) that must be supported, as <sup>458</sup>

# event handler IDL attributes<sup>p1118</sup>, by all objects implementing the <u>TextTrackList<sup>p453</sup></u> interface:

Event handler <sup>p1117</sup>	Event handler event type <sup>p1120</sup>
onchange	change <sup>p465</sup>
onaddtrack	addtrack <sup>p465</sup>
onremovetrack	<u>removetrack<sup>p465</sup></u>

The following are the <u>event handlers<sup>p1117</sup></u> that (and their corresponding <u>event handler event types<sup>p1120</sup></u>) that must be supported, as <u>event handler IDL attributes<sup>p1118</sup></u>, by all objects implementing the <u>TextTrack<sup>p454</sup></u> interface:

Event handler <sup>p1117</sup>	Event handler event type <sup>p1120</sup>
oncuechange	<u>cuechange<sup>p465</sup></u>

The following are the <u>event handlers<sup>p1117</sup></u> (and their corresponding <u>event handler event types<sup>p1120</sup></u>) that must be supported, as <u>event handler IDL attributes<sup>p1118</sup></u>, by all objects implementing the <u>TextTrackCue<sup>p458</sup></u> interface:

Event handler <sup>p1117</sup>	Event handler event type <sup>p1120</sup>
onenter	enter <sup>p465</sup>
onexit	exit <sup>p465</sup>

# 4.8.11.11.7 Best practices for metadata text tracks §P45

This section is non-normative.

Text tracks can be used for storing data relating to the media data, for interactive or augmented views.

For example, a page showing a sports broadcast could include information about the current score. Suppose a robotics competition was being streamed live. The image could be overlaid with the scores, as follows:

In order to make the score display render correctly whenever the user seeks to an arbitrary point in the video, the metadata text track cues need to be as long as is appropriate for the score. For example, in the frame above, there would be maybe one cue that lasts the length of the match that gives the match number, one cue that lasts until the blue alliance's score changes, and one cue that lasts until the red alliance's score changes. If the video is just a stream of the live event, the time in the bottom right would presumably be automatically derived from the current video time, rather than based on a cue. However, if the video was just the highlights, then that might be given in cues also.

The following shows what fragments of this could look like in a WebVTT file:

WEBVTT . . . 05:10:00.000 - -> 05:12:15.000matchtype:qual matchnumber:37 . . . 05:11:02.251 --> 05:11:17.198 red:78 05:11:03.672 --> 05:11:54.198 blue:66 05:11:17.198 --> 05:11:25.912 red:80 05:11:25.912 --> 05:11:26.522 red:83 05:11:26.522 --> 05:11:26.982 red:86 05:11:26.982 --> 05:11:27.499 red:89 . . .

The key here is to notice that the information is given in cues that span the length of time to which the relevant event applies. If, instead, the scores were given as zero-length (or very brief, nearly zero-length) cues when the score changes, for example saying "red+2" at 05:11:17.198, "red+3" at 05:11:25.912, etc, problems arise: primarily, seeking is much harder to implement, as the script has to walk the entire list of cues to make sure that no notifications have been missed; but also, if the cues are short it's possible the script will never see that they are active unless it listens to them specifically.

When using cues in this manner, authors are encouraged to use the <u>cuechange<sup>p465</sup></u> event to update the current annotations. (In particular, using the <u>timeupdate<sup>p464</sup></u> event would be less appropriate as it would require doing work even when the cues haven't changed, and, more importantly, would introduce a higher latency between when the metadata cues become active and when the display is updated, since <u>timeupdate<sup>p464</sup></u> events are rate-limited.)

# 4.8.11.12 Identifying a track kind through a URL $\,{\S}^{{}^{p46}}$

Other specifications or formats that need a URL to identify the return values of the <u>AudioTrack<sup>p442</sup> kind<sup>p444</sup></u> or <u>VideoTrack<sup>p442</sup> kind<sup>p444</sup></u> IDL attributes, or identify the <u>kind of text track<sup>p446</sup></u>, must use the <u>about:html-kind<sup>p95</sup> URL</u>.

# 4.8.11.13 User interface $S^{p46}$

The **controls** attribute is a <u>boolean attribute<sup>p73</sup></u>. If present, it indicates that the author has not provided a scripted controller and would like the user agent to provide its own set of controls.

If the attribute is present, or if <u>scripting is disabled<sup>p1071</sup></u> for the <u>media element<sup>p411</sup></u>, then the user agent should **expose a user interface to the user**. This user interface should include features to begin playback, pause playback, seek to an arbitrary position in the content (if the content supports arbitrary seeking), change the volume, change the display of closed captions or embedded signlanguage tracks, select different audio tracks or turn on audio descriptions, and show the media content in manners more suitable to the user (e.g. fullscreen video or in an independent resizable window). Other controls may also be made available.

Even when the attribute is absent, however, user agents may provide controls to affect playback of the media resource (e.g. play, pause, seeking, track selection, and volume controls), but such features should not interfere with the page's normal rendering. For example, such features could be exposed in the media element<sup>p411</sup>'s context menu, platform media keys, or a remote control. The user agent may implement this simply by exposing a user interface to the user<sup>p460</sup> as described above (as if the <u>controls<sup>p460</sup></u> attribute was present).

If the user agent <u>exposes a user interface to the user<sup>p460</sup></u> by displaying controls over the <u>media element<sup>p411</sup></u>, then the user agent should suppress any user interaction events while the user agent is interacting with this interface. (For example, if the user clicks on a video's playback control, <u>mousedown</u> events and so forth would not simultaneously be fired at elements on the page.)

Where possible (specifically, for starting, stopping, pausing, and unpausing playback, for seeking, for changing the rate of playback, for fast-forwarding or rewinding, for listing, enabling, and disabling text tracks, and for muting or changing the volume of the audio), user interface features exposed by the user agent must be implemented in terms of the DOM API described above, so that, e.g., all the same events fire.

Features such as fast-forward or rewind must be implemented by only changing the playbackRate attribute (and not the defaultPlaybackRate attribute).

Seeking must be implemented in terms of <u>seeking <sup>p439</sup></u> to the requested position in the <u>media element <sup>p411</sup></u>'s <u>media timeline <sup>p427</sup></u>. For media resources where seeking to an arbitrary position would be slow, user agents are encouraged to use the *approximate-for-speed* flag when seeking in response to the user manipulating an approximate position interface such as a seek bar.

The **controls** IDL attribute must reflect<sup>p102</sup> the content attribute of the same name.

# For web developers (non-normative)

# media.volume<sup>p461</sup> [ = value ]

Returns the current playback volume, as a number in the range 0.0 to 1.0, where 0.0 is the quietest and 1.0 the loudest.

Can be set, to change the volume.

Throws an <u>"IndexSizeError</u>" <u>DOMException</u> if the new value is not in the range 0.0 .. 1.0.

#### media.muted<sup>p461</sup> [ = value ]

Returns true if audio is muted, overriding the volume<sup>p461</sup> attribute, and false if the volume<sup>p461</sup> attribute is being honored.

Can be set, to change whether the audio is muted or not.

A media element<sup>p411</sup> has a **playback volume**, which is a fraction in the range 0.0 (silent) to 1.0 (loudest). Initially, the volume should be 1.0, but user agents may remember the last set value across sessions, on a per-site basis or otherwise, so the volume may start at other values.

The **volume** IDL attribute must return the <u>playback volume</u><sup>p461</sup> of any audio portions of the <u>media element</u><sup>p411</sup>. On setting, if the new value is in the range 0.0 to 1.0 inclusive, the <u>media element</u><sup>p411</sup>'s <u>playback volume</u><sup>p461</sup> must be set to the new value. If the new value is outside the range 0.0 to 1.0 inclusive, then, on setting, an <u>"IndexSizeError" DOMException</u> must be thrown instead.

A <u>media element<sup>p411</sup></u> can also be **muted**. If anything is muting the element, then it is muted. (For example, when the <u>direction of</u> <u>playback<sup>p436</sup></u> is backwards, the element is muted.)

The **muted** IDL attribute must return the value to which it was last set. When a <u>media element<sup>p411</sup></u> is created, if the element has a <u>muted</u><sup>p462</sup> content attribute specified, then the <u>muted</u><sup>p461</sup> IDL attribute should be set to true; otherwise, the user agents may set the value to the user's preferred value (e.g. remembering the last set value across sessions, on a per-site basis or otherwise). While the <u>muted</u><sup>p461</sup> IDL attribute is set to true, the <u>media element<sup>p411</sup></u> must be <u>muted</u><sup>p461</sup>.

Whenever either of the values that would be returned by the <u>volume<sup>p461</sup></u> and <u>muted<sup>p461</sup></u> IDL attributes change, the user agent must queue a media element task<sup>p412</sup> given the media element<sup>p411</sup> to fire an event named <u>volumechange<sup>p465</sup></u> at the media element<sup>p411</sup>. Then, if the <u>media element<sup>p411</sup></u> is not allowed to play<sup>p433</sup>, the user agent must run the internal pause steps<sup>p436</sup> for the media element<sup>p411</sup>.

A user agent has an associated **volume locked** (a boolean). Its value is <u>implementation-defined</u> and determines whether the <u>playback</u> volume  $\frac{p^{461}}{r^{461}}$  takes effect.

#### An element's effective media volume is determined as follows:

1. If the user has indicated that the user agent is to override the volume of the element, then return the volume desired by the

user.

- 2. If the user agent's <u>volume locked <sup>p461</sup></u> is true, then return the system volume.
- 3. If the element's audio output is  $muted^{p461}$ , then return zero.
- 4. Let *volume* be the <u>playback volume</u><sup>p461</sup> of the audio portions of the <u>media element</u><sup>p411</sup>, in range 0.0 (silent) to 1.0 (loudest).
- Return volume, interpreted relative to the range 0.0 to 1.0, with 0.0 being silent, and 1.0 being the loudest setting, values in between increasing in loudness. The range need not be linear. The loudest setting may be lower than the system's loudest possible setting; for example the user could have set a maximum volume.

The **muted** content attribute on <u>media elements<sup>p411</sup></u> is a <u>boolean attribute<sup>p73</sup></u> that controls the default state of the audio output of the <u>media resource<sup>p412</sup></u>, potentially overriding user preferences.</u></sup></u></sup></u></sup>

The **defaultMuted** IDL attribute must <u>reflect<sup>p102</sup></u> the <u>muted<sup>p462</sup></u> content attribute.

## Note

This attribute has no dynamic effect (it only controls the default state of the element).

#### Example

This video (an advertisement) autoplays, but to avoid annoying users, it does so without sound, and allows the user to turn the sound on. The user agent can pause the video if it's unmuted without a user interaction.

<video src="adverts.cgi?kind=video" controls autoplay loop muted></video>

# 4.8.11.14 Time ranges $\delta^{p^{46}}$

Objects implementing the TimeRanges<sup>p462</sup> interface represent a list of ranges (periods) of time.

```
IDL [Exposed=Window]
interface TimeRanges {
    readonly attribute unsigned long length;
    double start(unsigned long index);
    double end(unsigned long index);
};
```

#### For web developers (non-normative)

# media.length<sup>p462</sup>

Returns the number of ranges in the object.

#### time = media.start<sup>p462</sup>(index)

Returns the time for the start of the range with the given index.

Throws an "IndexSizeError" DOMException if the index is out of range.

# $time = media.end^{p462}(index)$

Returns the time for the end of the range with the given index.

Throws an <u>"IndexSizeError" DOMException</u> if the index is out of range.

The **length** IDL attribute must return the number of ranges represented by the object.

The **start**(*index*) method must return the position of the start of the *index*th range represented by the object, in seconds measured from the start of the timeline that the object covers.

The end (*index*) method must return the position of the end of the *index*th range represented by the object, in seconds measured from the start of the timeline that the object covers.

These methods must throw "IndexSizeError" DOMExceptions if called with an *index* argument greater than or equal to the number of ranges represented by the object.

When a <u>TimeRanges</u><sup>p462</sup> object is said to be a **normalized** TimeRanges **object**, the ranges it represents must obey the following criteria:

- The start of a range must be greater than the end of all earlier ranges.
- The start of a range must be less than or equal to the end of that same range.

In other words, the ranges in such an object are ordered, don't overlap, and don't touch (adjacent ranges are folded into one bigger range). A range can be empty (referencing just a single moment in time), e.g. to indicate that only one frame is currently buffered in the case that the user agent has discarded the entire <u>media resource<sup>p412</sup></u> except for the current frame, when a <u>media element<sup>p411</sup></u> is paused.

Ranges in a TimeRanges<sup>p462</sup> object must be inclusive.

#### Example

Thus, the end of a range would be equal to the start of a following adjacent (touching but not overlapping) range. Similarly, a range covering a whole timeline anchored at zero would have a start equal to zero and an end equal to the duration of the timeline.

The timelines used by the objects returned by the <u>buffered<sup>p426</sup></u>, <u>seekable<sup>p441</sup></u> and <u>played<sup>p435</sup></u> IDL attributes of <u>media elements<sup>p411</sup></u> must be that element's <u>media timeline<sup>p427</sup></u>.

# 4.8.11.15 The TrackEvent<sup>p463</sup> interface §<sup>p46</sup>

```
[Exposed=Window]
interface TrackEvent : Event {
   constructor(DOMString type, optional TrackEventInit eventInitDict = {});
   readonly attribute (VideoTrack or AudioTrack or TextTrack)? track;
};
dictionary TrackEventInit : EventInit {
   (VideoTrack or AudioTrack or TextTrack)? track = null;
};
```

#### For web developers (non-normative)

```
event.track<sup>p463</sup>
```

Returns the track object (TextTrack<sup>p454</sup>, AudioTrack<sup>p442</sup>, or VideoTrack<sup>p442</sup>) to which the event relates.

The track attribute must return the value it was initialized to. It represents the context information for the event.

## 4.8.11.16 Events summary Sp46

This section is non-normative.

The following events fire on media elements<sup>p411</sup> as part of the processing model described above:

Event name	Interface	Fired when	Preconditions
loadstart	<u>Event</u>	The user agent begins looking for <u>media</u> data <sup>p412</sup> , as part of the <u>resource selection</u> algorithm <sup>p417</sup> .	networkState <sup>p415</sup> equals <u>NETWORK_LOADING<sup>p415</sup></u>
progress	Event	The user agent is fetching media data <sup>p412</sup> .	networkState <sup>p415</sup> equals <u>NETWORK_LOADING<sup>p415</sup></u>
suspend	Event	The user agent is intentionally not currently fetching media data P412.	networkState <sup>p415</sup> equals <u>NETWORK_IDLE<sup>p415</sup></u>
abort	<u>Event</u>	The user agent stops fetching the <u>media</u> data <sup>p412</sup> before it is completely downloaded, but not due to an error.	error <sup>p412</sup> is an object with the code <u>MEDIA_ERR_ABORTED</u> <sup>p413</sup> . <u>networkState</u> <sup>p415</sup> equals either <u>NETWORK_EMPTY</u> <sup>p415</sup> or <u>NETWORK_IDLE</u> <sup>p415</sup> , depending on when the download was aborted.
error	Event	An error occurs while fetching the media	error <sup>p412</sup> is an object with the code MEDIA_ERR_NETWORK <sup>p413</sup> or higher.

Event name	Interface	Fired when	Preconditions
		data <sup>p412</sup> or the type of the resource is not a supported media format.	networkState <sup>p415</sup> equals either <u>NETWORK_EMPTY<sup>p415</sup></u> or <u>NETWORK_IDLE<sup>p415</sup></u> , depending on when the download was aborted.
emptied	Event	A media element <sup>p411</sup> whose networkState <sup>p415</sup> was previously not in the <u>NETWORK_EMPTY<sup>p415</sup></u> state has just switched to that state (either because of a fatal error during load that's about to be reported, or because the <u>load().<sup>p416</sup></u> method was invoked while the resource selection algorithm <sup>p417</sup> was already running)	networkState <sup>p415</sup> is <u>NETWORK_EMPTY<sup>p415</sup></u> ; all the IDL attributes are in their initial states.
stalled	<u>Event</u>	running). The user agent is trying to fetch <u>media</u> data <sup>p412</sup> , but data is unexpectedly not forthcoming.	networkState <sup>p415</sup> is NETWORK_LOADING <sup>p415</sup> .
loadedmetadata	Event	The user agent has just determined the duration and dimensions of the media resource <sup>p412</sup> and the text tracks are ready <sup>p447</sup> .	<u>readyState<sup>p432</sup></u> is newly equal to <u>HAVE_METADATA<sup>p430</sup></u> or greater for the first time.
loadeddata	<u>Event</u>	The user agent can render the <u>media data<sup>p412</sup></u> at the <u>current playback position<sup>p428</sup></u> for the first time.	<u>readyState<sup>p432</sup></u> newly increased to <u>HAVE_CURRENT_DATA<sup>p430</sup></u> or greater for the first time.
canplay	Event	The user agent can resume playback of the media data <sup>p412</sup> , but estimates that if playback were to be started now, the media resource <sup>p412</sup> could not be rendered at the current playback rate up to its end without having to stop for further buffering of content.	readyState <sup>p432</sup> newly increased to <u>HAVE_FUTURE_DATA<sup>p430</sup></u> or greater.
canplaythrough	<u>Event</u>	The user agent estimates that if playback were to be started now, the <u>media</u> <u>resource<sup>p412</sup></u> could be rendered at the current playback rate all the way to its end without having to stop for further buffering.	readyState <sup>p432</sup> is newly equal to <u>HAVE_ENOUGH_DATA<sup>p430</sup></u> .
playing	Event	Playback is ready to start after having been paused or delayed due to lack of <u>media</u> data <sup>p412</sup> .	<u>readyState<sup>P432</sup></u> is newly greater than or equal to <u>HAVE_FUTURE_DATA<sup>P430</sup></u> and <u>paused<sup>P432</sup></u> is false, or <u>paused<sup>P432</sup></u> is newly false and <u>readyState<sup>P432</sup></u> is greater than or equal to <u>HAVE_FUTURE_DATA<sup>P430</sup></u> . Even if this event fires, the element might still not be <u>potentially playing<sup>P433</sup></u> , e.g. if the element is <u>paused for user interaction<sup>P433</sup></u> or paused for in-band content <sup>P433</sup> .
waiting	Event	Playback has stopped because the next frame is not available, but the user agent expects that frame to become available in due course.	<b>readyState</b> <sup>P432</sup> is less than or equal to <u>HAVE_CURRENT_DATAP438</u> , and <u>paused</u> <sup>P432</sup> is false. Either <u>seeking</u> <sup>P439</sup> is true, or the <u>current playback position</u> <sup>P428</sup> is not contained in any of the ranges in <u>buffered</u> <sup>P426</sup> . It is possible for playback to stop for other reasons without <u>paused</u> <sup>P432</sup> being false, but those reasons do not fire this event (and when those situations resolve, a separate <u>playing</u> <sup>P464</sup> event is not fired either): e.g., playback has ended P433, or playback stopped due to errors P433, or the element has paused for user interaction P433 or paused for in-band content P433.
seeking	<u>Event</u>	The <u>seeking<sup>p439</sup></u> IDL attribute changed to true, and the user agent has started seeking to a new position.	< NDS
seeked	Event	The <u>seeking<sup>p439</sup></u> IDL attribute changed to false after the <u>current playback position<sup>p428</sup></u> was changed.	
ended	Event	Playback has stopped because the end of the media resource <sup>p412</sup> was reached.	currentTime <sup>p428</sup> equals the end of the media resource <sup>p412</sup> ; ended <sup>p433</sup> is true.
durationchange	<u>Event</u>	The <u>duration<sup>p429</sup></u> attribute has just been updated.	
timeupdate	Event	The <u>current playback position <sup>p428</sup></u> changed as part of normal playback or in an especially interesting way, for example discontinuously.	
play	<u>Event</u>	The element is no longer paused. Fired after the play() <sup>p435</sup> method has returned, or when the autoplay <sup>p432</sup> attribute has caused playback to begin.	paused <sup>p432</sup> is newly false.
pause	<u>Event</u>	The element has been paused. Fired after the pause() $p^{436}$ method has returned.	paused <sup>p432</sup> is newly true.
ratechange	Event	Either the <u>defaultPlaybackRate<sup>p434</sup></u> or the <u>playbackRate<sup>p434</sup></u> attribute has just been updated.	
resize	<u>Event</u>	One or both of the <u>videoWidth<sup>p405</sup></u> and <u>videoHeight<sup>p405</sup></u> attributes have just been	<u>Media element<sup>p411</sup></u> is a <u>video<sup>p403</sup></u> element; <u>readyState<sup>p432</sup></u> is not <u>HAVE_NOTHING<sup>p430</sup></u>

Event name	Interface	Fired when	Preconditions
		updated.	
volumechange		Either the <u>volume<sup>p461</sup></u> attribute or the <u>muted<sup>p461</sup></u> attribute has changed. Fired after the relevant attribute's setter has returned.	

The following event fires on <u>source<sup>p339</sup></u> elements:

Event name	Interface	Fired when
error	Event	An error occurs while fetching the media data p412 or the type of the resource is not a supported media format.

The following events fire on AudioTrackList<sup>P442</sup>, VideoTrackList<sup>P442</sup>, and TextTrackList<sup>P453</sup> objects:

Event name	Interface	Fired when
change	Event	One or more tracks in the track list have been enabled or disabled.
addtrack	<u>TrackEvent<sup>p463</sup></u>	A track has been added to the track list.
removetrack	TrackEvent <sup>p463</sup>	A track has been removed from the track list.

The following event fires on <u>TextTrack<sup>p454</sup></u> objects and <u>track<sup>p408</sup></u> elements:

Fired when	me Interface	Event name
ore cues in the track have become active or stopped being	Event	

The following events fire on  $\frac{\text{track}^{\text{p408}}}{\text{track}^{\text{p408}}}$  elements:

Event name	Interface	Fired when	
error	Event	An error occurs while fetching the track data or the type of the resource is not supported text track format.	
load	<u>Event</u>	A track data has been fetched and successfully processed.	

The following events fire on <u>TextTrackCue<sup>p458</sup></u> objects:

Event name	Interface Fired when
enter	Event The cue has become active.
exit	Event The cue has stopped being active.

# 4.8.11.17 Security and privacy considerations §P46

The main security and privacy implications of the <u>video<sup>p403</sup></u> and <u>audio<sup>p407</sup></u> elements come from the ability to embed media cross-origin. There are two directions that threats can flow: from hostile content to a victim page, and from a hostile page to victim content.

If a victim page embeds hostile content, the threat is that the content might contain scripted code that attempts to interact with the Document<sup>p128</sup> that embeds the content. To avoid this, user agents must ensure that there is no access from the content to the embedding page. In the case of media content that uses DOM concepts, the embedded content must be treated as if it was in its own unrelated top-level traversable<sup>p979</sup>.

### Example

For instance, if an SVG animation was embedded in a video<sup>p403</sup> element, the user agent would not give it access to the DOM of the outer page. From the perspective of scripts in the SVG resource, the SVG file would appear to be in a lone top-level traversable with no parent.

If a hostile page embeds victim content, the threat is that the embedding page could obtain information from the content that it would not otherwise have access to. The API does expose some information: the existence of the media, its type, its duration, its size, and the performance characteristics of its host. Such information is already potentially problematic, but in practice the same information can more or less be obtained using the img<sup>p343</sup> element, and so it has been deemed acceptable.

However, significantly more sensitive information could be obtained if the user agent further exposes metadata within the content, such as subtitles. That information is therefore only exposed if the video resource uses CORS. The <u>crossorigin<sup>p413</sup></u> attribute allows

## Example

Without this restriction, an attacker could trick a user running within a corporate network into visiting a site that attempts to load a video from a previously leaked location on the corporation's intranet. If such a video included confidential plans for a new product, then being able to read the subtitles would present a serious confidentiality breach.

### 4.8.11.18 Best practices for authors using media elements §P46

### This section is non-normative.

Playing audio and video resources on small devices such as set-top boxes or mobile phones is often constrained by limited hardware resources in the device. For example, a device might only support three simultaneous videos. For this reason, it is a good practice to release resources held by <u>media elements<sup>p411</sup></u> when they are done playing, either by being very careful about removing all references to the element and allowing it to be garbage collected, or, even better, by setting the element's <u>src<sup>p413</sup></u> attribute to an empty string. In cases where <u>src0bject<sup>p414</sup></u> was set, instead set the <u>src0bject<sup>p414</sup></u> to null.

Similarly, when the playback rate is not exactly 1.0, hardware, software, or format limitations can cause video frames to be dropped and audio to be choppy or muted.

## 4.8.11.19 Best practices for implementers of media elements §P46

#### This section is non-normative.

How accurately various aspects of the media element<sup>p411</sup> API are implemented is considered a quality-of-implementation issue.

For example, when implementing the <u>buffered</u><sup>p426</sup> attribute, how precise an implementation reports the ranges that have been buffered depends on how carefully the user agent inspects the data. Since the API reports ranges as times, but the data is obtained in byte streams, a user agent receiving a variable-bitrate stream might only be able to determine precise times by actually decoding all of the data. User agents aren't required to do this, however; they can instead return estimates (e.g. based on the average bitrate seen so far) which get revised as more information becomes available.

As a general rule, user agents are urged to be conservative rather than optimistic. For example, it would be bad to report that everything had been buffered when it had not.

Another quality-of-implementation issue would be playing a video backwards when the codec is designed only for forward playback (e.g. there aren't many key frames, and they are far apart, and the intervening frames only have deltas from the previous frame). User agents could do a poor job, e.g. only showing key frames; however, better implementations would do more work and thus do a better job, e.g. actually decoding parts of the video forwards, storing the complete frames, and then playing the frames backwards.

Similarly, while implementations are allowed to drop buffered data at any time (there is no requirement that a user agent keep all the media data obtained for the lifetime of the media element), it is again a quality of implementation issue: user agents with sufficient resources to keep all the data around are encouraged to do so, as this allows for a better user experience. For example, if the user is watching a live stream, a user agent could allow the user only to view the live video; however, a better user agent would buffer everything and allow the user to seek through the earlier material, pause it, play it forwards and backwards, etc.

When a media element<sup>p411</sup> that is paused is removed from a document<sup>p46</sup> and not reinserted before the next time the event loop<sup>p1104</sup> reaches step  $1^{p1107}$ , implementations that are resource constrained are encouraged to take that opportunity to release all hardware resources (like video planes, networking resources, and data buffers) used by the media element<sup>p411</sup>. (User agents still have to keep track of the playback position and so forth, though, in case playback is later restarted.)

## 4.8.12 The map element § P46

Categories<sup>p144</sup>: <u>Flow content</u><sup>p147</sup>. <u>Phrasing content</u><sup>p148</sup>

# Palpable content<sup>p148</sup>.

## Contexts in which this element can be used<sup>p144</sup>:

Where phrasing content<sup>p148</sup> is expected.

# Content model<sup>p144</sup>:

Transparent<sup>p149</sup>.

# Tag omission in text/html<sup>p144</sup>:

Neither tag is omissible.

# Content attributes<sup>p144</sup>:

Global attributes<sup>p152</sup>

<u>name  $p^{467}$ </u> — Name of <u>image map  $p^{470}$ </u> to <u>reference  $p^{139}$ </u> from the <u>usemap  $p^{470}$ </u> attribute

# Accessibility considerations P145:

For authors. For implementers.

# DOM interface<sup>p145</sup>:

```
(DL [Exposed=Window]
interface HTMLMapElement : HTMLElement {
  [HTMLConstructor] constructor();
  [CEReactions] attribute DOMString name;
  [SameObject] readonly attribute HTMLCollection areas;
 };
```

The map  $^{p466}$  element, in conjunction with an  $\underline{img}^{p343}$  element and any  $\underline{area}^{p468}$  element descendants, defines an  $\underline{image map}^{p470}$ . The element represents  $^{p139}$  its children.

The name attribute gives the map a name so that it can be referenced<sup>p139</sup>. The attribute must be present and must have a non-empty value with no ASCII whitespace. The value of the name<sup>p467</sup> attribute must not be equal to the value of the name<sup>p467</sup> attribute of another map<sup>p466</sup> element in the same tree. If the id<sup>p152</sup> attribute is also specified, both attributes must have the same value.

# For web developers (non-normative)

map.areas<sup>p467</sup>

Returns an HTMLCollection of the area  $P^{468}$  elements in the map  $P^{466}$ .

The **areas** attribute must return an HTMLCollection rooted at the map<sup>p466</sup> element, whose filter matches only area<sup>p468</sup> elements.

The IDL attribute name must  $reflect^{p102}$  the content attribute of the same name.

# Example

Image maps can be defined in conjunction with other content on the page, to ease maintenance. This example is of a page with an image map at the top of the page and a corresponding set of text links at the bottom.

```
<!DOCTYPE HTML>
<HTML LANG="EN">
<TITLE>Babies™: Toys</TITLE>
<HEADER>
<H1>Toys</H1>
<IMG SRC="/images/menu.gif"
ALT="Babies™ navigation menu. Select a department to go to its page."
USEMAP="#NAV">
</HEADER>
...
<FOOTER>
<MAP NAME="NAV">
<P>
<A HREF="/clothes/">Clothes</A>
```

4.8.13 The area element § <sup>p46</sup>	
Categories <sup>p144</sup> :	
Flow content <sup>p147</sup> .	
Phrasing content <sup>p148</sup> .	
Contexts in which this element can be used <sup>p144</sup> :	
Where phrasing content <sup>p148</sup> is expected, but only if there is a map <sup>p466</sup> element ancestor.	
Content model <sup>p144</sup> :	
Nothing <sup>p146</sup> .	
Tag omission in text/html <sup>p144</sup> :	
No end tag $p1243$ .	
Content attributes <sup>p144</sup> :	
Global attributes <sup>p152</sup>	
alt <sup>p469</sup> — Replacement text for use when images are not available	
$\frac{\text{coords}^{\text{p469}}}{\text{max}}$ — Coordinates for the shape to be created in an image map $\frac{\text{p470}}{\text{max}}$	
shape <sup>p469</sup> — The kind of shape to be created in an image map <sup>p470</sup>	
$\frac{href^{p299}}{p20} - \text{Address of the hyperlink}^{p299}$	
target <sup>p299</sup> — Navigable <sup>p978</sup> for hyperlink <sup>p299</sup> navigation <sup>p1003</sup> download <sup>p299</sup> — Whether to download the resource instead of navigating to it, and its filename if so	
$\frac{1}{10000000000000000000000000000000000$	
$rel^{p300}$ — Relationship between the location in the document containing the hyperlink <sup>p299</sup> and the destination resource	
referrerpolicy <sup>p300</sup> — Referrer policy for fetches initiated by the element	
Accessibility considerations <sup>p145</sup> :	
If the element has an href <sup>p299</sup> attribute: for authors; for implementers.	
Otherwise: <u>for authors</u> ; <u>for implementers</u> .	

DOM interface<sup>p145</sup>:

```
IDL [Exposed=Window]
interface HTMLAreaElement : HTMLElement {
  [HTMLConstructor] constructor();
  [CEReactions] attribute DOMString alt;
  [CEReactions] attribute DOMString coords;
  [CEReactions] attribute DOMString shape;
  [CEReactions] attribute DOMString target;
  [CEReactions] attribute DOMString download;
  [CEReactions] attribute DOMString ping;
  [CEReactions] attribute USVString ping;
  [CEReactions] attribute DOMString rel;
  [SameObject, PutForwards=value] readonly attribute DOMTokenList relList;
  [CEReactions] attribute DOMString referrerPolicy;
```

// also has obsolete members

# }; HTMLAreaElement includes HTMLHyperlinkElementUtils;

The <u>area<sup>p468</sup></u> element <u>represents<sup>p139</sup></u> either a hyperlink with some text and a corresponding area on an <u>image map<sup>p470</sup></u>, or a dead area on an image map.

An <u>area  $p^{466}$ </u> element with a parent node must have a <u>map  $p^{466}$ </u> element ancestor.

If the <u>area<sup>p468</sup></u> element has an <u>href<sup>p299</sup></u> attribute, then the <u>area<sup>p468</sup></u> element represents a <u>hyperlink<sup>p299</sup></u>. In this case, the **alt** attribute must be present. It specifies the text of the hyperlink. Its value must be text that, when presented with the texts specified for the other hyperlinks of the <u>image map<sup>p470</sup></u>, and with the alternative text of the image, but without the image itself, provides the user with the same kind of choice as the hyperlink would when used without its text but with its shape applied to the image. The <u>alt<sup>p469</sup></u> attribute may be left blank if there is another <u>area<sup>p468</sup></u> element in the same <u>image map<sup>p470</sup></u> that points to the same resource and has a non-blank alt<sup>p469</sup> attribute.

If the <u>area<sup>p468</sup></u> element has no <u>href<sup>p299</sup></u> attribute, then the area represented by the element cannot be selected, and the <u>alt<sup>p469</sup></u> attribute must be omitted.

In both cases, the shape  $p^{p469}$  and coords  $p^{p469}$  attributes specify the area.

The **shape** attribute is an <u>enumerated attribute<sup>p74</sup></u> with the following keywords and states:

Keyword	Conforming	State	Brief description					
circle	circle Circle state <sup>p469</sup>		Designates a circle, using exactly three integers in the <u>coords <sup>p469</sup></u> attribute.					
circ	No							
default		Default state <sup>p469</sup>	This area is the whole image. (The <u>coords <sup>p469</sup></u> attribute is not used.)					
poly		Polygon state <sup>p469</sup>	Designates a polygon, using at-least six integers in the <u>coords <sup>p469</sup></u> attribute.					
polygon	No							
rect		Rectangle state <sup>p469</sup>	Designates a rectangle, using exactly four integers in the <u>coords <sup>p469</sup></u> attribute.					
rectangle	No							

The attribute's missing value default<sup>p74</sup> and invalid value default<sup>p74</sup> are both the rectangle<sup>p469</sup> state.

The **coords** attribute must, if specified, contain a <u>valid list of floating-point numbers<sup>p78</sup></u>. This attribute gives the coordinates for the shape described by the <u>shape<sup>p469</sup></u> attribute. The processing for this attribute is described as part of the <u>image map<sup>p470</sup></u> processing model.

In the **circle state**, <u>area<sup>p468</sup></u> elements must have a <u>coords<sup>p469</sup></u> attribute present, with three integers, the last of which must be nonnegative. The first integer must be the distance in <u>CSS pixels</u> from the left edge of the image to the center of the circle, the second integer must be the distance in <u>CSS pixels</u> from the top edge of the image to the center of the circle, and the third integer must be the radius of the circle, again in <u>CSS pixels</u>.

In the **default state**, <u>area<sup>p468</sup></u> elements must not have a <u>coords<sup>p469</sup></u> attribute. (The area is the whole image.)

In the **polygon state**, <u>area<sup>p468</sup></u> elements must have a <u>coords<sup>p469</sup></u> attribute with at least six integers, and the number of integers must be even. Each pair of integers must represent a coordinate given as the distances from the left and the top of the image in <u>CSS pixels</u> respectively, and all the coordinates together must represent the points of the polygon, in order.

In the **rectangle state**, <u>area<sup>p468</sup></u> elements must have a <u>coords<sup>p469</sup></u> attribute with exactly four integers, the first of which must be less than the third, and the second of which must be less than the fourth. The four points must represent, respectively, the distance from the left edge of the image to the left side of the rectangle, the distance from the top edge to the top side, the distance from the left edge to the right side, and the distance from the top edge to the bottom side, all in <u>CSS pixels</u>.

When user agents allow users to follow hyperlinks  $p^{306}$  or download hyperlinks  $p^{307}$  created using the area  $p^{468}$  element, the href  $p^{299}$ , target  $p^{299}$ , download  $p^{299}$ , and ping  $p^{300}$  attributes decide how the link is followed. The rel  $p^{300}$  attribute may be used to indicate to the user the likely nature of the target resource before the user follows the link.

The <u>target<sup>p299</sup></u>, <u>download<sup>p299</sup></u>, <u>ping<sup>p300</sup></u>, <u>rel<sup>p300</sup></u>, and <u>referrerpolicy<sup>p300</sup></u> attributes must be omitted if the <u>href<sup>p299</sup></u> attribute is not present.

If the <u>itemprop<sup>p789</sup></u> attribute is specified on an <u>area<sup>p468</sup></u> element, then the <u>href<sup>p299</sup></u> attribute must also be specified.

The IDL attributes **alt**, **coords**, **shape**, **target**, **download**, **ping**, and **rel**, each must <u>reflect<sup>p102</sup></u> the respective content attributes of the same name.

The IDL attribute **relList** must <u>reflect<sup>p102</sup></u> the <u>rel<sup>p300</sup></u> content attribute.

The IDL attribute **referrerPolicy** must <u>reflect<sup>p102</sup></u> the <u>referrerpolicy</u><sup>p300</sup> content attribute, <u>limited to only known values</u><sup>p103</sup>.

**4.8.14 Image maps** §<sup>p47</sup>


4.8.14.1 Authoring §<sup>p47</sup>

An **image map** allows geometric areas on an image to be associated with hyperlinks<sup>p299</sup>.

An image, in the form of an  $\underline{img^{p343}}$  element, may be associated with an image map (in the form of a  $\underline{map^{p466}}$  element) by specifying a **usemap** attribute on the  $\underline{img^{p343}}$  element. The  $\underline{usemap^{p470}}$  attribute, if specified, must be a <u>valid hash-name reference^{p94}</u> to a  $\underline{map^{p466}}$  element.

#### Example

Consider an image that looks as follows:



If we wanted just the colored areas to be clickable, we could do it as follows:

```
Please select a shape:
<img src="shapes.png" usemap="#shapes"</p>
alt="Four shapes are available: a red hollow box, a green circle, a blue triangle, and a
yellow four-pointed star.">
<map name="shapes">
<area shape=rect coords="50,50,100,100"> <!-- the hole in the red box -->
<area shape=rect coords="25,25,125" href="red.html" alt="Red box.">
<area shape=circle coords="200,75,50" href="green.html" alt="Green circle.">
<area shape=poly coords="325,25,262,125,388,125" href="blue.html" alt="Blue triangle.">
</map>
```

# 4.8.14.2 Processing model §P47

If an img<sup>p343</sup> element has a usemap<sup>p470</sup> attribute specified, user agents must process it as follows:

- Parse the attribute's value using the <u>rules for parsing a hash-name reference<sup>p94</sup></u> to a <u>map<sup>p466</sup></u> element, with the element as the context node. This will return either an element (the *map*) or null.
- 2. If that returned null, then return. The image is not associated with an image map after all.
- 3. Otherwise, the user agent must collect all the area<sup>2468</sup> elements that are descendants of the map. Let those be the areas.

Having obtained the list of <u>area<sup>p468</sup></u> elements that form the image map (the *areas*), interactive user agents must process the list in one of two ways.

If the user agent intends to show the text that the  $img^{P343}$  element represents, then it must use the following steps.

- 1. Remove all the <u>area<sup>p468</sup></u> elements in *areas* that have no <u>href<sup>p299</sup></u> attribute.
- Remove all the <u>area<sup>p468</sup></u> elements in *areas* that have no <u>alt<sup>p469</sup></u> attribute, or whose <u>alt<sup>p469</sup></u> attribute's value is the empty string, *if* there is another <u>area<sup>p468</sup></u> element in *areas* with the same value in the <u>href<sup>p299</sup></u> attribute and with a non-empty <u>alt<sup>p469</sup></u> attribute.
- Each remaining <u>area<sup>p468</sup></u> element in *areas* represents a <u>hyperlink<sup>p299</sup></u>. Those hyperlinks should all be made available to the user in a manner associated with the text of the <u>img<sup>p343</sup></u>.

In this context, user agents may represent  $area^{p468}$  and  $img^{p343}$  elements with no specified alt attributes, or whose alt attributes are the empty string or some other non-visible text, in an <u>implementation-defined</u> fashion intended to indicate the lack of suitable author-provided text.

If the user agent intends to show the image and allow interaction with the image to select hyperlinks, then the image must be associated with a set of layered shapes, taken from the  $area^{p468}$  elements in *areas*, in reverse tree order (so the last specified  $area^{p468}$  element in the *map* is the bottom-most shape, and the first element in the *map*, in tree order, is the top-most shape).

Each <u>area<sup>p468</sup></u> element in *areas* must be processed as follows to obtain a shape to layer onto the image:

- 1. Find the state that the element's  $\frac{p_{469}}{p_{469}}$  attribute represents.
- Use the <u>rules for parsing a list of floating-point numbers <sup>p78</sup></u> to parse the element's <u>coords <sup>p469</sup></u> attribute, if it is present, and let the result be the *coords* list. If the attribute is absent, let the *coords* list be the empty list.
- 3. If the number of items in the *coords* list is less than the minimum number given for the <u>area<sup>p468</sup></u> element's current state, as per the following table, then the shape is empty; return.

State	Minimum number of items
Circle state <sup>p469</sup>	3
Default state <sup>p469</sup>	0
Polygon state <sup>p469</sup>	6
Rectangle state <sup>p469</sup>	4

4. Check for excess items in the *coords* list as per the entry in the following list corresponding to the <u>shape<sup>p469</sup></u> attribute's state:

#### → <u>Circle state<sup>p469</sup></u>

Drop any items in the list beyond the third.

→ Default state<sup>p469</sup>

Drop all items in the list.

→ Polygon state<sup>p469</sup>

Drop the last item if there's an odd number of items.

→ **Rectangle state**<sup>p469</sup>

Drop any items in the list beyond the fourth.

- 5. If the <u>shape<sup>p469</sup></u> attribute represents the <u>rectangle state<sup>p469</sup></u>, and the first number in the list is numerically greater than the third number in the list, then swap those two numbers around.
- 6. If the <u>shape<sup>p469</sup></u> attribute represents the <u>rectangle state<sup>p469</sup></u>, and the second number in the list is numerically greater than the fourth number in the list, then swap those two numbers around.
- If the shape<sup>p469</sup> attribute represents the circle state<sup>p469</sup>, and the third number in the list is less than or equal to zero, then the shape is empty; return.
- Now, the shape represented by the element is the one described for the entry in the list below corresponding to the state of the <u>shape P469</u> attribute:

#### → <u>Circle state</u><sup>p469</sup>

Let *x* be the first number in *coords*, *y* be the second number, and *r* be the third number.

The shape is a circle whose center is x<u>CSS pixels</u> from the left edge of the image and y<u>CSS pixels</u> from the top edge of the image, and whose radius is r<u>CSS pixels</u>.

# → Default state<sup>p469</sup>

The shape is a rectangle that exactly covers the entire image.

# → Polygon state<sup>p469</sup>

Let  $x_i$  be the (2*i*)th entry in *coords*, and  $y_i$  be the (2*i*+1)th entry in *coords* (the first entry in *coords* being the one with index 0).

Let *the coordinates* be  $(x_i, y_i)$ , interpreted in <u>CSS pixels</u> measured from the top left of the image, for all integer values of *i* from 0 to (N/2)-1, where N is the number of items in *coords*.

The shape is a polygon whose vertices are given by *the coordinates*, and whose interior is established using the evenodd rule. [GRAPHICS]<sup>p1458</sup>

#### → Rectangle state<sup>p469</sup>

Let  $x_1$  be the first number in *coords*,  $y_1$  be the second number,  $x_2$  be the third number, and  $y_2$  be the fourth number.

The shape is a rectangle whose top-left corner is given by the coordinate  $(x_1, y_1)$  and whose bottom right corner is given by the coordinate  $(x_2, y_2)$ , those coordinates being interpreted as <u>CSS pixels</u> from the top left corner of the image.

For historical reasons, the coordinates must be interpreted relative to the *displayed* image after any stretching caused by the CSS <u>'width'</u> and <u>'height'</u> properties (or, for non-CSS browsers, the image element's width and height attributes — CSS browsers map those attributes to the aforementioned CSS properties).

#### Note

Browser zoom features and transforms applied using CSS or SVG do not affect the coordinates.

Pointing device interaction with an image associated with a set of layered shapes per the above algorithm must result in the relevant user interaction events being first fired to the top-most shape covering the point that the pointing device indicated, if any, or to the image element itself, if there is no shape covering that point. User agents may also allow individual <u>area<sup>p468</sup></u> elements representing <u>hyperlinks<sup>p299</sup></u> to be selected and activated (e.g. using a keyboard).

#### Note

Because a map  $\frac{p^{466}}{p^{466}}$  element (and its area  $\frac{p^{468}}{p^{468}}$  elements) can be associated with multiple  $\underline{img}^{p^{343}}$  elements, it is possible for an area  $\frac{p^{468}}{p^{468}}$  element to correspond to multiple focusable areas  $\frac{p^{829}}{p^{829}}$  of the document.

Image maps are live<sup>p46</sup>; if the DOM is mutated, then the user agent must act as if it had rerun the algorithms for image maps.

# 4.8.15 MathML § P47

The <u>MathML math</u> element falls into the <u>embedded content<sup>p148</sup></u>, <u>phrasing content<sup>p148</sup></u>, <u>flow content<sup>p147</sup></u>, and <u>palpable content<sup>p148</sup></u> categories for the purposes of the content models in this specification.

When the MathML annotation-xml element contains elements from the HTML namespace, such elements must all be flow content<sup>p147</sup>.

When the MathML token elements (mi, mo, mn, ms, and mtext) are descendants of HTML elements, they may contain phrasing content<sup>p148</sup> elements from the HTML namespace.

User agents must handle text other than <u>inter-element whitespace<sup>p145</sup></u> found in MathML elements whose content models do not allow straight text by pretending for the purposes of MathML content models, layout, and rendering that the text is actually wrapped in a <u>MathML mtext</u> element. (Such text is not, however, conforming.)

User agents must act as if any MathML element whose contents does not match the element's content model was replaced, for the purposes of MathML layout and rendering, by a MathML merror element containing some appropriate error message.

The semantics of MathML elements are defined by *MathML* and <u>other applicable specifications<sup>p71</sup></u>. [MATHML]<sup>p1459</sup>

# Example

Here is an example of the use of MathML in an HTML document:

```
<!DOCTYPE html>
<html lang="en">
<head>
 <title>The quadratic formula</title>
</head>
<body>
 <h1>The quadratic formula</h1>
 <p>
  <math>
   <mi>x</mi>
   <mo>=</mo>
   <mfrac>
    <mrow>
     <mo form="prefix">-</mo> <mi>b</mi>
     <mo>±</mo>
     <msqrt>
      <msup> <mi>b</mi> <mn>2</mn> </msup>
      <mo>-</mo>
      <mn>4</mn> <mo></mo> <mi>a</mi> <mo></mo> <mi>c</mi>
     </msqrt>
    </mrow>
    <mrow>
     <mn>2</mn> <mo></mo> <mi>a</mi>
    </mrow>
   </mfrac>
  </body>
</html>
```

# 4.8.16 SVG § P47

MDN

The <u>SVG svg</u> element falls into the <u>embedded content<sup>p148</sup></u>, <u>phrasing content<sup>p148</sup></u>, flow content<sup>p147</sup>, and <u>palpable content<sup>p148</sup></u> categories for the purposes of the content models in this specification.

When the SVG foreign0bject element contains elements from the HTML namespace, such elements must all be flow content<sup>p147</sup>.

The content model for the <u>SVG title</u> element inside <u>HTML documents</u> is <u>phrasing content</u><sup>p148</sup>. (This further constrains the requirements given in *SVG 2*.)

The semantics of SVG elements are defined by SVG 2 and other applicable specifications<sup>p71</sup>. [SVG]<sup>p1462</sup>

```
For web developers (non-normative)
doc = iframe.getSVGDocument<sup>p473</sup>()
doc = embed.getSVGDocument<sup>p473</sup>()
doc = object.getSVGDocument<sup>p473</sup>()
```

Returns the Document<sup>p128</sup> object, in the case of iframe<sup>p387</sup>, embed<sup>p396</sup>, or object<sup>p398</sup> elements being used to embed SVG.

The **getSVGDocument()** method steps are:

- 1. Let *document* be <u>this</u>'s <u>content document</u><sup>p981</sup>.
- If *document* is non-null and was created by the <u>page load processing model for XML files<sup>p1048</sup></u> section because the <u>computed</u> type of the resource in the <u>navigate<sup>p1003</sup></u> algorithm was <u>image/svg+xml<sup>p1453</sup></u>, then return *document*.
- 3. Return null.

# 4.8.17 Dimension attributes §P47

**Author requirements**: The **width** and **height** attributes on img<sup>p343</sup>, iframe<sup>p387</sup>, embed<sup>p396</sup>, object<sup>p398</sup>, video<sup>p403</sup>, source<sup>p339</sup> when the parent is a picture<sup>p339</sup> element and, when their type<sup>p519</sup> attribute is in the Image Button<sup>p543</sup> state, input<sup>p517</sup> elements may be specified to give the dimensions of the visual content of the element (the width and height respectively, relative to the nominal direction of the output medium), in CSS pixels. The attributes, if specified, must have values that are valid non-negative integers<sup>p75</sup>.

The specified dimensions given may differ from the dimensions specified in the resource itself, since the resource may have a resolution that differs from the CSS pixel resolution. (On screens, <u>CSS pixels</u> have a resolution of 96ppi, but in general the CSS pixel resolution depends on the reading distance.) If both attributes are specified, then one of the following statements must be true:

- specified width 0.5 ≤ specified height \* target ratio ≤ specified width + 0.5
- specified height  $0.5 \le$  specified width / target ratio  $\le$  specified height + 0.5
- specified height = specified width = 0

The target ratio is the ratio of the <u>natural width</u> to the <u>natural height</u> in the resource. The specified width and specified height are the values of the <u>width<sup>p474</sup></u> and <u>height<sup>p474</sup></u> attributes respectively.

The two attributes must be omitted if the resource in question does not have both a natural width and a natural height.

If the two attributes are both 0, it indicates that the element is not intended for the user (e.g. it might be a part of a service to count page views).

#### Note

The dimension attributes are not intended to be used to stretch the image.

User agent requirements: User agents are expected to use these attributes as hints for the rendering <sup>p1390</sup>.

The width and height IDL attributes on the iframe<sup>p387</sup>, embed<sup>p396</sup>, object<sup>p398</sup>, source<sup>p339</sup>, and video<sup>p403</sup> elements must reflect<sup>p102</sup> the respective content attributes of the same name.

#### Note

For iframe<sup>p387</sup>, embed<sup>p396</sup> and object<sup>p398</sup> the IDL attributes are DOMString; for video<sup>p403</sup> and source<sup>p339</sup> the IDL attributes are unsigned long.

#### Note

The corresponding IDL attributes for  $img^{p347}$  and  $input^{p523}$  elements are defined in those respective elements' sections, as they are slightly more specific to those elements' other behaviors.

# 4.9 Tabular data §P47

4	
4.9.1 The table element Sp47	
Categories <sup>p144</sup> :	<ul> <li>MDN</li> <li>MDN</li> <li>MDN</li> </ul>
Flow content <sup>p147</sup> .	
Palpable content <sup>p148</sup> .	
Contexts in which this element can be used <sup>p144</sup> :	
Where <u>flow content<sup>p147</sup></u> is expected.	
Content model <sup>p144</sup> :	
In this order: optionally a <u>caption<sup>p482</sup></u> element, followed by zero or more <u>colgroup<sup>p483</sup></u> elements, followed optionally by a <u>thead<sup>p486</sup></u> element, followed by either zero or more <u>tbody<sup>p485</sup></u> elements or one or more <u>tr<sup>p488</sup></u> elements, followed optionally <u>tfoot<sup>p487</sup></u> element, optionally intermixed with one or more <u>script-supporting elements<sup>p149</sup></u> .	by a
Tag omission in text/html <sup>p144</sup> :	

Neither tag is omissible.

#### Content attributes P144:

Global attributes<sup>p152</sup>

#### Accessibility considerations<sup>p145</sup>:

For authors. For implementers.

# DOM interface<sup>p145</sup>:

```
( IDL
    [Exposed=Window]
    interface HTMLTableElement : HTMLElement {
      [HTMLConstructor] constructor();
      [CEReactions] attribute HTMLTableCaptionElement? caption;
      HTMLTableCaptionElement createCaption();
      [CEReactions] undefined deleteCaption();
      [CEReactions] attribute HTMLTableSectionElement? tHead;
      HTMLTableSectionElement createTHead();
      [CEReactions] undefined deleteTHead();
      [CEReactions] attribute HTMLTableSectionElement? tFoot;
      HTMLTableSectionElement createTFoot();
      [CEReactions] undefined deleteTFoot();
      [SameObject] readonly attribute HTMLCollection tBodies;
      HTMLTableSectionElement createTBody();
      HTMLTableRowElement insertRow(optional long index = -1);
      [CEReactions] undefined deleteRow(long index);
      // also has obsolete members
    };
```

The <u>table<sup>p474</sup></u> element represents<sup>p139</sup> data with more than one dimension, in the form of a table<sup>p494</sup>.

The <u>table<sup>p474</sup></u> element takes part in the <u>table model<sup>p494</sup></u>. Tables have rows, columns, and cells given by their descendants. The rows and columns form a grid; a table's cells must completely cover that grid without overlap.

# Note

Precise rules for determining whether this conformance requirement is met are described in the description of the table model<sup>p494</sup>.

Authors are encouraged to provide information describing how to interpret complex tables. Guidance on how to provide such information<sup>p479</sup> is given below.

Tables must not be used as layout aids. Historically, some web authors have misused tables in HTML as a way to control their page layout. This usage is non-conforming, because tools attempting to extract tabular data from such documents would obtain very confusing results. In particular, users of accessibility tools like screen readers are likely to find it very difficult to navigate pages with tables used for layout.

#### Note

There are a variety of alternatives to using HTML tables for layout, such as CSS grid layout, CSS flexible box layout ("flexbox"), CSS multi-column layout, CSS positioning, and the CSS table model. [CSS]<sup>p1456</sup>

Tables can be complicated to understand and navigate. To help users with this, user agents should clearly delineate cells in a table from each other, unless the user agent has classified the table as a (non-conforming) layout table.

# Note

Authors and implementers are encouraged to consider using some of the <u>table design techniques<sup>p482</sup></u> described below to make tables easier to navigate for users.

User agents, especially those that do table analysis on arbitrary content, are encouraged to find heuristics to determine which tables actually contain data and which are merely being used for layout. This specification does not define a precise heuristic, but the following are suggested as possible indicators:

Feature	Indication
The use of the <u>role<sup>p67</sup></u> attribute with the value <u>presentation</u>	Probably a layout table
The use of the non-conforming $\underline{border^{p1411}}$ attribute with the non-conforming value 0	Probably a layout table
The use of the non-conforming cellspacing $^{\rm p1411}$ and cellpadding $^{\rm p1411}$ attributes with the value 0	Probably a layout table
The use of caption <sup>p482</sup> , thead <sup>p486</sup> , or th <sup>p491</sup> elements	Probably a non-layout table
The use of the <u>headers<sup><math>p493 and scope<math>p491 attributes</math></math></sup></u>	Probably a non-layout table
The use of the non-conforming $border^{p1411}$ attribute with a value other than 0	Probably a non-layout table
Explicit visible borders set using CSS	Probably a non-layout table
The use of the <u>summary place</u> attribute	Not a good indicator (both layout and non-layout tables have historically been given this attribute)

#### Note

It is quite possible that the above suggestions are wrong. Implementers are urged to provide feedback elaborating on their experiences with trying to create a layout table detection heuristic.

If a <u>table<sup>p474</sup></u> element has a (non-conforming) <u>summary<sup>p1409</sup></u> attribute, and the user agent has not classified the table as a layout table, the user agent may report the contents of that attribute to the user.

#### For web developers (non-normative)

# table.<u>caption<sup>p477</sup> [ = value</u> ]

Returns the table's <u>caption<sup>p482</sup></u> element.

Can be set, to replace the caption<sup>p482</sup> element.

# caption = table.createCaption<sup>p477</sup>()

Ensures the table has a caption<sup>p482</sup> element, and returns it.

#### table.deleteCaption<sup>p477</sup>()

Ensures the table does not have a <u>caption<sup>p482</sup></u> element.

# table.<u>tHead</u> $p^{477}$ [ = value ]

Returns the table's thead<sup>p486</sup> element.

Can be set, to replace the <u>thead</u> element. If the new value is not a <u>thead</u> element, throws a <u>"HierarchyRequestError"</u> <u>DOMException</u>.

# thead = table.createTHead<sup>p477</sup>()

Ensures the table has a thead <sup>p486</sup> element, and returns it.

# table.deleteTHead<sup>p477</sup>()

Ensures the table does not have a  $\frac{1}{1000}$  element.

# table. $\underline{tFoot}^{p477}$ [ = value ]

Returns the table's tfoot<sup>p487</sup> element.

Can be set, to replace the  $\pm foot^{p487}$  element. If the new value is not a  $\pm foot^{p487}$  element, throws a "HierarchyRequestError" DOMException.

# tfoot = table.createTFoot<sup>p477</sup>()

Ensures the table has a <u>tfoot<sup>p487</sup></u> element, and returns it.

# table.deleteTFoot<sup>p477</sup>()

Ensures the table does not have a  $tfoot^{P487}$  element.

# table.<u>tBodies</u><sup>p477</sup>

Returns an <u>HTMLCollection</u> of the <u>tbody</u><sup>p485</sup> elements of the table.

# tbody = table.createTBody<sup>p477</sup>()

Creates a <u>tbody</u><sup>p485</sup> element, inserts it into the table, and returns it.

# table.rows<sup>p478</sup>

Returns an HTMLCollection of the  $tr^{p488}$  elements of the table.

# tr = table.insertRow<sup>p478</sup>([ index ])

Creates a  $tr^{p488}$  element, along with a  $tbody^{p485}$  if required, inserts them into the table at the position given by the argument, and returns the  $tr^{p488}$ .

The position is relative to the rows in the table. The index -1, which is the default if the argument is omitted, is equivalent to inserting at the end of the table.

If the given position is less than -1 or greater than the number of rows, throws an <u>"IndexSizeError"</u> DOMException.

# table.deleteRow<sup>p478</sup>(index)

Removes the  $tr^{p488}$  element with the given position in the table.

The position is relative to the rows in the table. The index -1 is equivalent to deleting the last row of the table.

If the given position is less than -1 or greater than the index of the last row, or if there are no rows, throws an "IndexSizeError" DOMException.

In all of the following attribute and method definitions, when an element is to be **table-created**, that means to <u>create an element</u> given the <u>table<sup>p474</sup></sub> element's <u>node document</u>, the given local name, and the <u>HTML namespace</u>.</u></sup>

The **caption** IDL attribute must return, on getting, the first <u>caption</u><sup>p482</sup> element child of the <u>table</u><sup>p474</sup> element, if any, or null otherwise. On setting, the first <u>caption</u><sup>p482</sup> element child of the <u>table</u><sup>p474</sup> element, if any, must be removed, and the new value, if not null, must be inserted as the first node of the <u>table</u><sup>p474</sup> element.

The **createCaption()** method must return the first <u>caption<sup>p482</sup></u> element child of the <u>table<sup>p474</sup></u> element, if any; otherwise a new <u>caption<sup>p482</sup></u> element must be <u>table-created<sup>p477</sup></u>, inserted as the first node of the <u>table<sup>p474</sup></u> element, and then returned.

The **deleteCaption()** method must remove the first <u>caption<sup>p482</sup></u> element child of the <u>table<sup>p474</sup></u> element, if any.

The **tHead** IDL attribute must return, on getting, the first <u>thead</u><sup>p486</sup> element child of the <u>table</u><sup>p474</sup> element, if any, or null otherwise. On setting, if the new value is null or a <u>thead</u><sup>p486</sup> element, the first <u>thead</u><sup>p486</sup> element child of the <u>table</u><sup>p474</sup> element, if any, must be removed, and the new value, if not null, must be inserted immediately before the first element in the <u>table</u><sup>p474</sup> element that is neither a <u>caption</u><sup>p482</sup> element nor a <u>colgroup</u><sup>p483</sup> element, if any, or at the end of the table if there are no such elements. If the new value is neither null nor a <u>thead</u><sup>p486</sup> element, then a <u>"HierarchyRequestError" DOMException</u> must be thrown instead.

The **createTHead()** method must return the first <u>thead</u><sup>p486</sup> element child of the <u>table</u><sup>p474</sup> element, if any; otherwise a new <u>thead</u><sup>p486</sup> element must be <u>table-created</u><sup>p477</sup> and inserted immediately before the first element in the <u>table</u><sup>p474</sup> element that is neither a <u>caption</u><sup>p482</sup> element nor a <u>colgroup</u><sup>p483</sup> element, if any, or at the end of the table if there are no such elements, and then that new element must be returned.

The deleteTHead() method must remove the first thead<sup>p486</sup> element child of the table<sup>p474</sup> element, if any.

The **tFoot** IDL attribute must return, on getting, the first  $\pm foot^{p487}$  element child of the  $\pm able^{p474}$  element, if any, or null otherwise. On setting, if the new value is null or a  $\pm foot^{p487}$  element, the first  $\pm foot^{p487}$  element child of the  $\pm able^{p474}$  element, if any, must be removed, and the new value, if not null, must be inserted at the end of the table. If the new value is neither null nor a  $\pm foot^{p487}$  element, then a "HierarchyRequestError" DOMException must be thrown instead.

The **createTFoot()** method must return the first  $\pm foot^{p487}$  element child of the  $\pm able^{p474}$  element, if any; otherwise a new  $\pm foot^{p487}$  element must be  $\pm able$ -created p477 and inserted at the end of the table, and then that new element must be returned.

The **deleteTFoot()** method must remove the first  $\pm 1001^{p487}$  element child of the  $\pm able^{p474}$  element, if any.

The **tBodies** attribute must return an HTMLCollection rooted at the <u>table<sup>p474</sup></u> node, whose filter matches only <u>tbody<sup><math>p485</sup></u> elements that are children of the <u>table<sup>p474</sup></u> element.</u></sup></u></sup></u></sup>

The **createTBody()** method must table-create<sup>p477</sup> a new tbody<sup>p485</sup> element, insert it immediately after the last tbody<sup>p485</sup> element child

in the <u>table<sup>p474</sup></u> element, if any, or at the end of the <u>table<sup>p474</sup></u> element if the <u>table<sup>p474</sup></u> element has no <u>tbody<sup>p485</sup></u> element children, and then must return the new <u>tbody<sup>p485</sup></u> element.

The **rows** attribute must return an HTMLCollection rooted at the <u>table<sup>p474</sup></u> node, whose filter matches only <u>tr<sup>p488</sup></u> elements that are either children of the <u>table<sup>p474</sup></u> element, or children of <u>thead<sup>p486</sup></u>, <u>tbody<sup>p485</sup></u>, or <u>tfoot<sup>p487</sup></u> elements that are themselves children of the <u>table<sup>p474</sup></u> element. The elements in the collection must be ordered such that those elements whose parent is a <u>thead<sup>p486</sup></u> are included first, in <u>tree order</u>, followed by those elements whose parent is either a <u>table<sup>p474</sup></u> or <u>tbody<sup>p485</sup></u> element, again in <u>tree order</u>, followed finally by those elements whose parent is a <u>tfoot<sup>p487</sup></u> element, still in <u>tree order</u>.

The behavior of the **insertRow**(*index*) method depends on the state of the table. When it is called, the method must act as required by the first item in the following list of conditions that describes the state of the table and the *index* argument:

# $\Rightarrow$ If *index* is less than -1 or greater than the number of elements in rows<sup>p478</sup> collection:

The method must throw an <u>"IndexSizeError" DOMException</u>.

# $\Rightarrow$ If the <u>rows<sup>p478</sup></u> collection has zero elements in it, and the <u>table<sup>p474</sup></u> has no <u>tbody<sup>p485</sup></u> elements in it:

The method must <u>table-create<sup>p477</sup></u> a <u>tbody<sup>p485</sup></u> element, then <u>table-create<sup>p477</sup></u> a <u>tr<sup>p488</sup></u> element, then append the <u>tr<sup>p488</sup></u> element to the <u>table<sup>p474</sup></u> element, and finally return the <u>tr<sup>p488</sup></u> element.

#### → If the <u>rows<sup>p478</sup></u> collection has zero elements in it:

The method must <u>table-create<sup>p477</sup></u> a <u>tr<sup>p488</sup></u> element, append it to the last <u>tbody<sup>p485</sup></u> element in the table, and return the <u>tr<sup>p488</sup></u> element.

#### $\rightarrow$ If index is -1 or equal to the number of items in <u>rows<sup>p478</sup></u> collection:

The method must <u>table-create<sup>p477</sup></u> a <u>tr<sup>p488</sup></u> element, and append it to the parent of the last <u>tr<sup>p488</sup></u> element in the <u>rows<sup>p478</sup></u> collection. Then, the newly created <u>tr<sup>p488</sup></u> element must be returned.

#### → Otherwise:

The method must <u>table-create<sup>p477</sup></u> a <u>tr<sup>p488</sup></u> element, insert it immediately before the *index*th <u>tr<sup>p488</sup></u> element in the <u>rows<sup>p478</sup></u> collection, in the same parent, and finally must return the newly created <u>tr<sup>p488</sup></u> element.

When the **deleteRow**(*index*) method is called, the user agent must run the following steps:

- If index is less than -1 or greater than or equal to the number of elements in the <u>rows<sup>p478</sup></u> collection, then throw an <u>"IndexSizeError" DOMException</u>.
- If index is -1, then remove the last element in the rows<sup>p478</sup> collection from its parent, or do nothing if the rows<sup>p478</sup> collection is empty.
- 3. Otherwise, <u>remove</u> the *index*th element in the <u>rows<sup>p478</sup></u> collection from its parent.

#### Example

Here is an example of a table being used to mark up a Sudoku puzzle. Observe the lack of headers, which are not necessary in such a table.

```
<stvle>
#sudoku { border-collapse: collapse; border: solid thick; }
#sudoku colgroup, table#sudoku tbody { border: solid medium; }
#sudoku td { border: solid thin; height: 1.4em; width: 1.4em; text-align: center; padding: 0; }
</style>
<h1>Today's Sudoku</h1>
<colgroup><col><col><col>
<colgroup><col><col><col>
<colgroup><col><col>
 1  1  3  6  4  7  4  9

  7                                                                                                                                                                                                                                                                                                                                                    
                               <
                                               >
                                                              6
 2 2 4 3
                                  3 
                                                 9 
                                                              8
        <

                                                               5  
                           1
```

# 4.9.1.1 Techniques for describing tables §P47

For tables that consist of more than just a grid of cells with headers in the first row and headers in the first column, and for any table in general where the reader might have difficulty understanding the content, authors should include explanatory information introducing the table. This information is useful for all users, but is especially useful for users who cannot see the table, e.g. users of screen readers.

Such explanatory information should introduce the purpose of the table, outline its basic cell structure, highlight any trends or patterns, and generally teach the user how to use the table.

For instance, the following table:

Characteristics with positive and negative sides									
Negative Characteristic Positive									
Sad	Нарру								
Failing Grade Passing									

...might benefit from a description explaining the way the table is laid out, something like "Characteristics are given in the second column, with the negative side in the left column and the positive side in the right column".

There are a variety of ways to include this information, such as:

#### In prose, surrounding the table

```
Example
     In the following table, characteristics are given in the second
     column, with the negative side in the left column and the positive
     side in the right column.
    <caption>Characteristics with positive and negative sides</caption>
     <thead>
       Negative
       Characteristic
      > Positive
     >
       Sad
       Mood
      Happy
       Failing
       Grade
        Passing
```

#### In the table's caption<sup>p482</sup>



```
<caption>
<strong>Characteristics with positive and negative sides.</strong>
Characteristics are given in the second column, with the
negative side in the left column and the positive side in the right
column.
</caption>
<thead>
  Negative
  Characteristic
 > Positive
 Sad
  Mood
 Happy
 >
  Failing
  Grade
 Passing
```

In the table's <u>caption<sup>p482</sup></u>, in a <u>details<sup>p632</sup></u> element

# Example

```
<caption>
<strong>Characteristics with positive and negative sides.</strong>
<details>
<summary>Help</summary>
Characteristics are given in the second column, with the
negative side in the left column and the positive side in the right
column.
</details>
</caption>
<thead>
  Negative
 > Characteristic
 > Positive
 Sad
  Mood
 Happy
  Failing
  Grade
 Passing
```

# Next to the table, in the same **figure**<sup>p246</sup>

# Example

```
<figure>
<figcaption>Characteristics with positive and negative sides</figcaption>
Characteristics are given in the second column, with the
```

	egative side	in	the	left	column	and	the	positive	side	in	the	right	
	olumn.												
	table>												
	<thead></thead>												
	<th <="" id="n" td=""><td>&gt; Ne</td><td>egati</td><td>ive</td><td></td><td></td><td></td><td></td><td></td><td></td><td></td><td></td></th>	<td>&gt; Ne</td> <td>egati</td> <td>ive</td> <td></td> <td></td> <td></td> <td></td> <td></td> <td></td> <td></td> <td></td>	> Ne	egati	ive								
	< <mark>th</mark> > Chara	ctei	risti	ĹС									
	< <mark>th</mark> > Posit	ive											
	<td header<="" td=""><td>s="r</td><td>n r1'</td><td>&gt; Sac</td><td>b</td><td></td><td></td><td></td><td></td><td></td><td></td><td></td></td>	<td>s="r</td> <td>n r1'</td> <td>&gt; Sac</td> <td>b</td> <td></td> <td></td> <td></td> <td></td> <td></td> <td></td> <td></td>	s="r	n r1'	> Sac	b							
	<th id="r1&lt;/td&gt;&lt;td&gt;">  </th>		lood										
	< <mark>td</mark> > Happy												
	<td header<="" td=""><td>s="r</td><td>n r2'</td><td>'&gt; Fa:</td><td>iling</td><td></td><td></td><td></td><td></td><td></td><td></td><td></td></td>	<td>s="r</td> <td>n r2'</td> <td>'&gt; Fa:</td> <td>iling</td> <td></td> <td></td> <td></td> <td></td> <td></td> <td></td> <td></td>	s="r	n r2'	'> Fa:	iling							
	<th id="r2&lt;/td&gt;&lt;td&gt;"> (</th>	(	Grade	ē									
	< <mark>td</mark> > Passi	ng											
	/table>												
<	figure>												

Next to the table, in a figure<sup>p246</sup>'s figcaption<sup>p249</sup>

# Example

<figure></figure>
<figcaption></figcaption>
< <u>strong</u> >Characteristics with positive and negative sides
Characteristics are given in the second column, with the
negative side in the left column and the positive side in the right
column.
<thead></thead>
Negative
Characteristic
Positive
Sad
Mood
< <mark>td</mark> > Happy
Failing
Grade
Passing

Authors may also use other techniques, or combinations of the above techniques, as appropriate.

The best option, of course, rather than writing a description explaining the way the table is laid out, is to adjust the table such that no explanation is needed.

# Example

In the case of the table used in the examples above, a simple rearrangement of the table so that the headers are on the top and left sides removes the need for an explanation as well as removing the need for the use of <u>headers</u><sup>p493</sup> attributes:

```
<caption>Characteristics with positive and negative sides</caption>
<thead>
 Characteristic
 > Negative
 > Positive
> Mood
 > Sad
 Happy
 > Grade
 Failing
 Passing
```

# 4.9.1.2 Techniques for table design § P48

Good table design is key to making tables more readable and usable.

In visual media, providing column and row borders and alternating row backgrounds can be very effective to make complicated tables more readable.

For tables with large volumes of numeric content, using monospaced fonts can help users see patterns, especially in situations where a user agent does not render the borders. (Unfortunately, for historical reasons, not rendering borders on tables is a common default.)

In speech media, table cells can be distinguished by reporting the corresponding headers before reading the cell's contents, and by allowing users to navigate the table in a grid fashion, rather than serializing the entire contents of the table in source order.

Authors are encouraged to use CSS to achieve these effects.

User agents are encouraged to render tables using these techniques whenever the page does not use CSS and the table is not classified as a layout table.

4.9.2 The caption element § <sup>p48</sup>	
Categories <sup>p144</sup> :	
None.	
Contexts in which this element can be used <sup>p144</sup> :	
As the first element child of a <u>table<sup>p474</sup></u> element.	
Content model <sup>p144</sup> :	
Flow content <sup>p147</sup> , but with no descendant table <sup>p474</sup> elements.	
Tag omission in text/html <sup>p144</sup> :	
A <u>caption<sup>p482</sup></u> element's <u>end tag<sup>p1243</sup></u> can be omitted if the <u>caption<sup>p482</sup></u> element is not immediately followed by <u>ASCII whitespace</u> or a <u>comment<sup>p1251</sup></u> .	эсе
Content attributes <sup>p144</sup> :	
Global attributes <sup>p152</sup>	
Accessibility considerations <sup>p145</sup> :	
For authors.	
For implementers.	

#### DOM interface<sup>p145</sup>:

```
(IDL [Exposed=Window]
interface HTMLTableCaptionElement : HTMLElement {
   [HTMLConstructor] constructor();
   // also has obsolete members
};
```

The <u>caption<sup>p482</sup></u> element <u>represents<sup>p139</sup></u> the title of the <u>table<sup>p474</sup></u> that is its parent, if it has a parent and that is a <u>table<sup>p474</sup></u> element.

The <u>caption  $p^{482}$ </u> element takes part in the <u>table model  $p^{494}$ </u>.

When a <u>table<sup>p474</sup></u> element is the only content in a <u>figure<sup>p246</sup></u> element other than the <u>figcaption<sup>p249</sup></u>, the <u>caption<sup>p482</sup></u> element should be omitted in favor of the <u>figcaption<sup>p249</sup></u>.

A caption can introduce context for a table, making it significantly easier to understand.

# Example

Consider, for instance, the following table:

In the abstract, this table is not clear. However, with a caption giving the table's number (for reference<sup>p139</sup> in the main prose) and explaining its use, it makes more sense:

```
<caption>
Table 1.
This table shows the total score obtained from rolling two
six-sided dice. The first row represents the value of the first die,
the first column the value of the second die. The total is given in
the cell that corresponds to the values of the two dice.
</caption>
```

This provides the user with more context:

Table 1.

This table shows the total score obtained from rolling two six-sided dice. The first row represents the value of the first die, the first column the value of the second die. The total is given in the cell that corresponds to the values of the two dice.

	1	2	3	4	5	6
1	2	3	4	5	6	7
2	3	4	5	6	7	8
3	4	5	6	7	8	9
4	5	6	7	8	9	10
5	6	7	8	9	10	11
6	7	8	9	10	11	12

# 4.9.3 The colgroup element §P48

Categories<sup>p144</sup>: None.



# Contexts in which this element can be used<sup>p144</sup>:

As a child of a <u>table<sup>p474</sup></u> element, after any <u>caption<sup>p482</sup></u> elements and before any <u>thead<sup>p486</sup></u>, <u>thody<sup>p485</sup></u>, <u>tfoot<sup>p487</sup></u>, and <u>tr<sup>p488</sup></u> elements.

#### Content model<sup>p144</sup>:

If the span<sup>p484</sup> attribute is present: Nothing<sup>p146</sup>.

If the span<sup>p484</sup> attribute is absent: Zero or more <u>col<sup>p484</sup></u> and <u>template<sup>p666</sup></u> elements.

# Tag omission in text/html<sup>p144</sup>:

A <u>colgroup<sup>p483</sup></u> element's <u>start tag<sup>p1242</sup></u> can be omitted if the first thing inside the <u>colgroup<sup>p483</sup></u> element is a <u>col<sup>p484</sup></u> element, and if the element is not immediately preceded by another <u>colgroup<sup>p483</sup></u> element whose <u>end tag<sup>p1243</sup></u> has been omitted. (It can't be omitted if the element is empty.)

A <u>colgroup<sup>p483</sup></u> element's <u>end tag<sup>p1243</sup></u> can be omitted if the <u>colgroup<sup>p483</sup></u> element is not immediately followed by <u>ASCII</u> whitespace or a <u>comment<sup>p1251</sup></u>.

# Content attributes p144:

Global attributes<sup>p152</sup>

span<sup>p484</sup> — Number of columns spanned by the element

# Accessibility considerations p145:

For authors. For implementers.

# DOM interface<sup>p145</sup>:

```
(IDL [Exposed=Window]
interface HTMLTableColElement : HTMLElement {
  [HTMLConstructor] constructor();
  [CEReactions] attribute unsigned long span;
  // also has obsolete members
 };
```

The <u>colgroup<sup>P483</sup></u> element <u>represents<sup>p139</sup></u> a <u>group<sup>P494</sup></u> of one or more <u>columns<sup>P494</sup></u> in the <u>table<sup>P474</sup></u> that is its parent, if it has a parent and that is a <u>table<sup>P474</sup></u> element.

If the <u>colgroup<sup>P483</sup></u> element contains no <u>col<sup>P484</sup></u> elements, then the element may have a <u>span</u> content attribute specified, whose value must be a <u>valid non-negative integer<sup>p75</sup></u> greater than zero and less than or equal to 1000.

The <u>colgroup  $^{p483}$ </u> element and its <u>span  $^{p484}$ </u> attribute take part in the <u>table model  $^{p494}$ </u>.

The span IDL attribute must reflect<sup>p102</sup> the content attribute of the same name. It is clamped to the range<sup>p105</sup> [1, 1000], and its default value<sup>p105</sup> is 1.

# 4.9.4 The col element §P48

MDN

#### Categories<sup>p144</sup>:

None.

# Contexts in which this element can be used<sup>p144</sup>:

As a child of a <u>colgroup<sup>P483</sup></u> element that doesn't have a <u>span<sup>P485</sup></u> attribute.

# Content model<sup>p144</sup>:

Nothing<sup>p146</sup>.

# Tag omission in text/html<sup>p144</sup>:

No end tag<sup>p1243</sup>.

# Content attributes<sup>p144</sup>:

 $\frac{Global attributes^{p152}}{span^{p485}} - Number of columns spanned by the element$ 

# Accessibility considerations<sup>p145</sup>:

For authors. For implementers.

# DOM interface<sup>p145</sup>:

Uses <u>HTMLTableColElement<sup>p484</sup></u>, as defined for <u>colgroup<sup>p483</sup></u> elements.

If a  $col^{p484}$  element has a parent and that is a  $colgroup^{p483}$  element that itself has a parent that is a <u>table<sup>p474</sup></u> element, then the  $col^{p484}$  element represents<sup>p139</sup> one or more columns<sup>p494</sup> in the column group<sup>p494</sup> represented by that <u>colgroup<sup>p483</sup></u>.

The element may have a **span** content attribute specified, whose value must be a <u>valid non-negative integer<sup>p75</sup></u> greater than zero and less than or equal to 1000.

The  $col^{p484}$  element and its span <sup>p485</sup> attribute take part in the table model <sup>p494</sup>.

#### 4.9.5 The tbody element §P48

# Categories<sup>p144</sup>:

None.

#### Contexts in which this element can be used<sup>p144</sup>:

As a child of a <u>table<sup>p474</sup></u> element, after any <u>caption<sup>p482</sup></u>, <u>colgroup<sup>p483</sup></u>, and <u>thead<sup>p486</sup></u> elements, but only if there are no <u>tr<sup>p488</sup></u> elements that are children of the <u>table<sup>p474</sup></u> element.

#### Content model<sup>p144</sup>:

Zero or more tr<sup>p488</sup> and script-supporting<sup>p149</sup> elements.

# Tag omission in text/html<sup>p144</sup>:

A <u>tbody</u><sup>p485</sup> element's <u>start tag</u><sup>p1242</sup> can be omitted if the first thing inside the <u>tbody</u><sup>p485</sup> element is a <u>tr</u><sup>p488</sup> element, and if the element is not immediately preceded by a <u>tbody</u><sup>p485</sup>, <u>thead</u><sup>p486</sup>, or <u>tfoot</u><sup>p487</sup> element whose <u>end tag</u><sup>p1243</sup> has been omitted. (It can't be omitted if the element is empty.)

A <u>tbody <sup>p485</sup></u> element's <u>end tag <sup>p1243</sup></u> can be omitted if the <u>tbody <sup>p485</sup></u> element is immediately followed by a <u>tbody <sup>p485</sup></u> or <u>tfoot <sup>p487</sup></u> element, or if there is no more content in the parent element.

#### Content attributes<sup>p144</sup>:

Global attributes<sup>p152</sup>

# Accessibility considerations<sup>p145</sup>:

For authors. For implementers.

# DOM interface<sup>p145</sup>:

IDL [Exposed=Window]
interface HTMLTableSectionElement : HTMLElement {
 [HTMLConstructor] constructor();
 [SameObject] readonly attribute HTMLCollection rows;
 HTMLTableRowElement insertRow(optional long index = -1);
 [CEReactions] undefined deleteRow(long index);
 // also has obsolete members

};

The <u>HTMLTableSectionElement<sup>p485</sup></u> interface is also used for <u>thead <sup>p486</sup></u> and <u>tfoot<sup>p487</sup></u> elements.

The <u>tbody</u><sup>p485</sup> element <u>represents</u><sup>p139</sup> a <u>block</u><sup>p494</sup> of <u>rows</u><sup>p494</sup> that consist of a body of data for the parent <u>table</u><sup>p474</sup> element, if the <u>tbody</u><sup>p485</sup> element has a parent and it is a <u>table</u><sup>p474</sup>.

The <u>tbody  $p^{485}$ </u> element takes part in the <u>table model  $p^{494}$ </u>.

# For web developers (non-normative)

#### tbody.rows<sup>p486</sup>

Returns an HTMLCollection of the  $tr^{P488}$  elements of the table section.

# tr = tbody.insertRow<sup>p486</sup>([ index ])

Creates a  $tr^{p488}$  element, inserts it into the table section at the position given by the argument, and returns the  $tr^{p488}$ .

The position is relative to the rows in the table section. The index -1, which is the default if the argument is omitted, is equivalent to inserting at the end of the table section.

If the given position is less than -1 or greater than the number of rows, throws an <u>"IndexSizeError"</u> DOMException.

#### tbody.deleteRow<sup>p486</sup>(index)

Removes the  $tr^{p488}$  element with the given position in the table section.

The position is relative to the rows in the table section. The index -1 is equivalent to deleting the last row of the table section.

If the given position is less than -1 or greater than the index of the last row, or if there are no rows, throws an "IndexSizeError" DOMException.

The **rows** attribute must return an <u>HTMLCollection</u> rooted at this element, whose filter matches only <u>tr<sup>p488</sup></u> elements that are children of this element.

The **insertRow(***index***)** method must act as follows:

- If index is less than -1 or greater than the number of elements in the <u>rows<sup>p486</sup></u> collection, throw an <u>"IndexSizeError"</u> <u>DOMException</u>.
- 2. Let table row be the result of creating an element given this element's node document, tr<sup>p488</sup>, and the HTML namespace.
- 3. If index is -1 or equal to the number of items in the <u>rows page</u> collection, then <u>append</u> table row to this element.
- Otherwise, insert table row as a child of this element, immediately before the indexth tr<sup>p488</sup> element in the rows<sup>p486</sup> collection.
- 5. Return table row.

The **deleteRow**(*index*) method must, when invoked, act as follows:

- If index is less than -1 or greater than or equal to the number of elements in the <u>rows<sup>p486</sup></u> collection, then throw an <u>"IndexSizeError" DOMException</u>.
- If index is -1, then remove the last element in the rows<sup>p486</sup> collection from this element, or do nothing if the rows<sup>p486</sup> collection is empty.
- 3. Otherwise, remove the *index*th element in the  $rows^{p486}$  collection from this element.

#### 4.9.6 The thead element § P48

#### Categories<sup>p144</sup>:

None.

#### Contexts in which this element can be used<sup>p144</sup>:

As a child of a <u>table<sup>p474</sup></u> element, after any <u>caption<sup>p482</sup></u>, and <u>colgroup<sup>p483</sup></u> elements and before any <u>tbody<sup>p485</sup></u>, <u>tfoot<sup>p487</sup></u>, and <u>tr<sup>p488</sup></u> elements, but only if there are no other <u>thead<sup>p486</sup></u> elements that are children of the <u>table<sup>p474</sup></u> element.

#### Content model<sup>p144</sup>:

Zero or more tr<sup>p488</sup> and script-supporting<sup>p149</sup> elements.

#### Tag omission in text/html<sup>p144</sup>:

A <u>thead p486</u> element's <u>end tag p1243</u> can be omitted if the <u>thead p486</u> element is immediately followed by a <u>tbody p485</u> or <u>tfoot p487</u> element.

#### Content attributes<sup>p144</sup>:

Global attributes p152

#### Accessibility considerations<sup>p145</sup>:

For authors. For implementers.

# DOM interface<sup>p145</sup>:

Uses <u>HTMLTableSectionElement<sup>p485</sup></u>, as defined for <u>tbody<sup>p485</sup></u> elements.

The <u>thead <sup>p486</sup></u> element <u>represents <sup>p139</sup></u> the <u>block <sup>p494</sup></u> of <u>rows <sup>p494</sup></u> that consist of the column labels (headers) and any ancillary non-header cells for the parent <u>table <sup>p474</sup></u> element, if the <u>thead <sup>p486</sup></u> element has a parent and it is a <u>table <sup>p474</sup></u>.

The <u>thead  $p^{486}$ </u> element takes part in the <u>table model  $p^{494}$ </u>.

# Example

This example shows a <u>thead</u><sup>p486</sup> element being used. Notice the use of both <u>th</u><sup>p491</sup> and <u>td</u><sup>p490</sup> elements in the <u>thead</u><sup>p486</sup> element: the first row is the headers, and the second row is an explanation of how to fill in the table.

```
<caption> School auction sign-up sheet </caption>
<thead>
<label for=e1>Name</label>
<label for=e2>Product</label>
<label for=e3>Picture</label>
<label for=e4>Price</label>
Your name here
What are you selling?
Link to a picture
Your reserve price
Ms Danus
  Doughnuts
  <img src="https://example.com/mydoughnuts.png" title="Doughnuts from Ms Danus">
  <td>$45
 <input id=e1 type=text name=who required form=f>
  <input id=e2 type=text name=what required form=f>
  <input id=e3 type=url name=pic form=f>
  <input id=e4 type=number step=0.01 min=0 value=0 required form=f>
<form id=f action="/auction.cgi">
<input type=button name=add value="Submit">
</form>
```

# 4.9.7 The tfoot element § P48

# Categories<sup>p144</sup>:

None.

#### Contexts in which this element can be used<sup>p144</sup>:

As a child of a <u>table<sup>p474</sup></u> element, after any <u>caption<sup>p482</sup></u>, <u>colgroup<sup>p483</sup></u>, <u>thead<sup>p486</sup></u>, <u>tbody<sup>p485</sup></u>, and <u>tr<sup>p488</sup></u> elements, but only if there are no other <u>tfoot<sup>p487</sup></u> elements that are children of the <u>table<sup>p474</sup></u> element.

# Content model<sup>p144</sup>:

Zero or more <u>tr<sup>p488</sup></u> and <u>script-supporting<sup>p149</sup></u> elements.

# Tag omission in text/html<sup>p144</sup>:

A <u>tfoot</u><sup>p487</sup> element's end tag<sup>p1243</sup> can be omitted if there is no more content in the parent element.

# Content attributes<sup>p144</sup>:

Global attributes<sup>p152</sup>

#### Accessibility considerations<sup>p145</sup>:

For authors. For implementers.

#### DOM interface<sup>p145</sup>:

Uses <u>HTMLTableSectionElement<sup>p485</sup></u>, as defined for <u>tbody<sup>p485</sup></u> elements.

The <u>tfoot</u><sup>p487</sup> element represents<sup>p139</sup> the <u>block</u><sup>p494</sup> of rows<sup>p494</sup> that consist of the column summaries (footers) for the parent <u>table</u><sup>p474</sup> element, if the <u>tfoot</u><sup>p487</sup> element has a parent and it is a <u>table</u><sup>p474</sup>.

The  $tfoot^{p487}$  element takes part in the table model  $p^{494}$ .

# 4.9.8 The tr element §P48 Categories<sup>p144</sup>: None. Contexts in which this element can be used<sup>p144</sup>: As a child of a $\underline{thead}^{p486}$ element. As a child of a $\frac{1000}{1000}$ element. As a child of a $tfoot^{p487}$ element. As a child of a table<sup>p474</sup> element, after any caption<sup>p482</sup>, colgroup<sup>p483</sup>, and thead<sup>p486</sup> elements, but only if there are no tbody<sup>p485</sup> elements that are children of the <u>table<sup>p474</sup></u> element. Content model<sup>p144</sup>: Zero or more td<sup>p490</sup>, th<sup>p491</sup>, and script-supporting<sup>p149</sup> elements. Tag omission in text/html<sup>p144</sup>: A tr<sup>p488</sup> element's end tag<sup>p1243</sup> can be omitted if the tr<sup>p488</sup> element is immediately followed by another tr<sup>p488</sup> element, or if there is no more content in the parent element. Content attributes<sup>p144</sup>: Global attributes<sup>p152</sup> Accessibility considerations<sup>p145</sup>: For authors. For implementers. DOM interface<sup>p145</sup>: [Exposed=Window] interface HTMLTableRowElement : HTMLElement {

```
[HTMLConstructor] constructor();
readonly attribute long rowIndex;
readonly attribute long sectionRowIndex;
[SameObject] readonly attribute HTMLCollection cells;
HTMLTableCellElement insertCell(optional long index = -1);
[CEReactions] undefined deleteCell(long index);
// also has obsolete members
```

The  $tr^{p488}$  element represents p139 a row p494 of cells p494 in a table p494.

The  $tr^{p488}$  element takes part in the table model  $p^{494}$ .

};

# tr.rowIndex<sup>p489</sup>

Returns the position of the row in the table's <u>rows<sup>p478</sup></u> list.

Returns -1 if the element isn't in a table.

# tr.sectionRowIndex<sup>p489</sup>

Returns the position of the row in the table section's <u>rows<sup>p486</sup></u> list.

Returns -1 if the element isn't in a table section.

# tr.<u>cells<sup>p489</sup></u>

Returns an <u>HTMLCollection</u> of the  $td^{p490}$  and  $th^{p491}$  elements of the row.

# cell = tr.insertCell<sup>p489</sup>([ index ])

Creates a  $td^{p490}$  element, inserts it into the table row at the position given by the argument, and returns the  $td^{p490}$ .

The position is relative to the cells in the row. The index -1, which is the default if the argument is omitted, is equivalent to inserting at the end of the row.

If the given position is less than -1 or greater than the number of cells, throws an "IndexSizeError" DOMException.

#### tr.deleteCell<sup>p489</sup>(index)

Removes the  $td^{p490}$  or  $th^{p491}$  element with the given position in the row.

The position is relative to the cells in the row. The index -1 is equivalent to deleting the last cell of the row.

If the given position is less than -1 or greater than the index of the last cell, or if there are no cells, throws an "IndexSizeError" DOMException.

The **rowIndex** attribute must, if this element has a parent <u>table<sup>p474</sup></u> element, or a parent <u>table<sup>p474</sup></u>, <u>thead<sup>p486</sup></u>, or <u>tfoot<sup>p487</sup></u> element and a *grandparent* <u>table<sup>p474</sup></u> element, return the index of this <u>tr<sup>p488</sup></u> element in that <u>table<sup>p474</sup></u> element's <u>rows<sup>p478</sup></u> collection. If there is no such <u>table<sup>p474</sup></u> element, then the attribute must return -1.

The **sectionRowIndex** attribute must, if this element has a parent <u>table<sup>p474</sup></u>, <u>tbody<sup>p485</sup></u>, <u>thead<sup>p486</sup></u>, or <u>tfoot<sup>p487</sup></u> element, return the index of the <u>tr<sup>p488</sup></u> element in the parent element's rows collection (for tables, that's <u>HTMLTableElement<sup>p475</sup></u>'s <u>rows<sup>p478</sup></u> collection; for table sections, that's <u>HTMLTableSectionElement<sup>p485</sup></u>'s <u>rows<sup>p486</sup></u> collection). If there is no such parent element, then the attribute must return -1.

The **cells** attribute must return an HTMLCollection rooted at this  $tr^{p488}$  element, whose filter matches only  $td^{p490}$  and  $th^{p491}$  elements that are children of the  $tr^{p488}$  element.

The **insertCell(***index***)** method must act as follows:

- If *index* is less than -1 or greater than the number of elements in the <u>cells<sup>p489</sup></u> collection, then throw an <u>"IndexSizeError"</u> <u>DOMException</u>.
- Let table cell be the result of <u>creating an element</u> given this <u>tr<sup>p488</sup></u> element's <u>node document</u>, <u>td<sup>p490</sup></u>, and the <u>HTML</u> <u>namespace</u>.
- 3. If index is equal to -1 or equal to the number of items in <u>cells<sup>p489</sup></u> collection, then <u>append</u> table cell to this tr<sup>p488</sup> element.
- Otherwise, insert table cell as a child of this tr<sup>p488</sup> element, immediately before the indexth td<sup>p490</sup> or th<sup>p491</sup> element in the cells<sup>p489</sup> collection.
- 5. Return table cell.

The **deleteCell(***index***)** method must act as follows:

- If index is less than -1 or greater than or equal to the number of elements in the <u>cells<sup>p489</sup></u> collection, then throw an <u>"IndexSizeError" DOMException</u>.
- If index is -1, then remove the last element in the <u>cells<sup>p489</sup></u> collection from its parent, or do nothing if the <u>cells<sup>p489</sup></u> collection is empty.
- 3. Otherwise, <u>remove</u> the *index*th element in the <u>cells<sup>p489</sup></u> collection from its parent.

#### Categories<sup>p144</sup>:

None.

#### Contexts in which this element can be used<sup>p144</sup>:

As a child of a tr<sup>p488</sup> element.

#### Content model<sup>p144</sup>:

Flow content<sup>p147</sup>.

#### Tag omission in text/html<sup>p144</sup>:

A  $td^{p490}$  element's end  $tag^{p1243}$  can be omitted if the  $td^{p490}$  element is immediately followed by a  $td^{p490}$  or  $th^{p491}$  element, or if there is no more content in the parent element.

# Content attributes<sup>p144</sup>:

Global attributes<sup>p152</sup>

colspan<sup>p493</sup> — Number of columns that the cell is to span

- rowspan<sup>p493</sup> Number of rows that the cell is to span
- headers<sup>p493</sup> The header cells for this cell

# Accessibility considerations<sup>p145</sup>:

For authors. For implementers.

# DOM interface<sup>p145</sup>:

```
IDL [Exposed=Window]
interface HTMLTableCellElement : HTMLElement {
   [HTMLConstructor] constructor();
   [CEReactions] attribute unsigned long colSpan;
   [CEReactions] attribute unsigned long rowSpan;
   [CEReactions] attribute DOMString headers;
   readonly attribute long cellIndex;
   [CEReactions] attribute DOMString scope; // only conforming for th elements
   [CEReactions] attribute DOMString abbr; // only conforming for th elements
   // also has obsolete members
};
```

The <u>HTMLTableCellElement<sup>p490</sup></u> interface is also used for <u>th<sup><math>p491</sup></u> elements.</u></sup></u></sup>

The  $td^{p490}$  element represents <sup>p139</sup> a data <u>cell <sup>p494</sup></u> in a table.

The td<sup>p499</sup> element and its colspan<sup>p493</sup>, rowspan<sup>p493</sup>, and headers<sup>p493</sup> attributes take part in the table model<sup>p494</sup>.

User agents, especially in non-visual environments or where displaying the table as a 2D grid is impractical, may give the user context for the cell when rendering the contents of a cell; for instance, giving its position in the <u>table model<sup>p494</sup></u>, or listing the cell's header cells (as determined by the <u>algorithm for assigning header cells<sup>p497</sup></u>). When a cell's header cells are being listed, user agents may use the value of <u>abbr<sup>p492</sup></u> attributes on those header cells, if any, instead of the contents of the header cells themselves.

# Example

In this example, we see a snippet of a web application consisting of a grid of editable cells (essentially a simple spreadsheet). One of the cells has been configured to show the sum of the cells above it. Three have been marked as headings, which use  $th^{p491}$  elements instead of  $td^{p490}$  elements. A script would attach event handlers to these elements to maintain the total.

```
<input value="Name">
<input value="Paid ($)">
```

```
<input value="Jeff">
 <input value="14">
>
 <input value="Britta">
 <input value="9">
<input value="Abed">
 <input value="25">
<input value="Shirley">
 <input value="2">
<input value="Annie">
 <input value="5">
>
 <input value="Troy">
 <input value="5">
>
 <input value="Pierce">
 <input value="1000">
<tr>
 <input value="Total">
 <output value="1060">
```

# 4.9.10 The th element §P49

#### Categories<sup>p144</sup>:

# None.

# Contexts in which this element can be used<sup>p144</sup>:

As a child of a  $tr^{p488}$  element.

# Content model<sup>p144</sup>:

<u>Flow content<sup>p147</sup></u>, but with no <u>header<sup>p215</sup></u>, <u>footer<sup>p217</sup></u>, <u>sectioning content<sup>p147</sup></u>, or <u>heading content<sup>p147</sup></u> descendants.

# Tag omission in text/html<sup>p144</sup>:

A  $\underline{th^{p491}}$  element's <u>end tag^{p1243}</u> can be omitted if the  $\underline{th^{p491}}$  element is immediately followed by a  $\underline{td^{p490}}$  or  $\underline{th^{p491}}$  element, or if there is no more content in the parent element.

# Content attributes<sup>p144</sup>:

Global attributes<sup>p152</sup>

colspan<sup>p493</sup> — Number of columns that the cell is to span

rowspan<sup>p493</sup> — Number of rows that the cell is to span

headers<sup>p493</sup> — The header cells for this cell

scope<sup>p491</sup> — Specifies which cells the header cell applies to

abbr<sup>p492</sup> — Alternative label to use for the header cell when referencing the cell in other contexts

# Accessibility considerations<sup>p145</sup>:

For authors. For implementers.

#### DOM interface<sup>p145</sup>:

Uses <u>HTMLTableCellElement  $p^{490}$ </u>, as defined for <u>td  $p^{490}$ </u> elements.

The  $th^{p491}$  element represents p139 a header cell p494 in a table.

The  $th^{p491}$  element may have a **scope** content attribute specified.

The <u>scope<sup>p491</sup></u> attribute is an <u>enumerated attribute<sup>p74</sup></u> with the following keywords and states:

MDN

Keyword	State	Brief description					
row	row	The header cell applies to some of the subsequent cells in the same row(s).					
col	column	The header cell applies to some of the subsequent cells in the same column(s					
rowgroup	row group	The header cell applies to all the remaining cells in the row group.					
colgroup column group		The header cell applies to all the remaining cells in the column group.					
auto	auto	The header cell applies to a set of cells selected based on context.					

The attribute's missing value default<sup>p74</sup> and invalid value default<sup>p74</sup> are both the auto<sup>p492</sup> state.

A  $\pm h^{p491}$  element's scope  $p^{p491}$  attribute must not be in the row group  $p^{p492}$  state if the element is not anchored in a row group  $p^{p494}$ , nor in the column group  $p^{p492}$  state if the element is not anchored in a column group  $p^{p494}$ .

The  $\pm h^{p491}$  element may have an **abbr** content attribute specified. Its value must be an alternative label for the header cell, to be used when referencing the cell in other contexts (e.g. when describing the header cells that apply to a data cell). It is typically an abbreviated form of the full header cell, but can also be an expansion, or merely a different phrasing.

The  $th^{p491}$  element and its <u>colspan p493</u>, <u>rowspan p493</u>, <u>headers p493</u>, and <u>scope p491</u> attributes take part in the <u>table model p494</u>.

# Example

The following example shows how the scope<sup>p491</sup> attribute's rowgroup<sup>p492</sup> value affects which data cells a header cell applies to.

Here is a markup fragment showing a table:

This would result in the following table:

ID	Measurement	Average	Maximum	
	Cats			
93	Legs	3.5	4	
10	Tails	1	1	
	English speakers			
32	Legs	2.67	4	
35	Tails	0.33	1	

The headers in the first row all apply directly down to the rows in their column.

The headers with a  $scope^{p491}$  attribute in the rowgroup <sup>p492</sup> state apply to all the cells in their row group other than the cells in the first column.

The remaining headers apply just to the cells to the right of them.

I	Ρ	Measu	rement	Average		Maxi <mark>mum</mark>	
		Ca	ts				-
9	3	Le	gs 🛛	3.5		4	
1	0	Та	ls 🔶 🛛	1		1	
		English	speakers				-
3	2	Le	gs 🛛	2.67		4	
3	5	Та	ils 🔶 🗌	0.33		1	

# 4.9.11 Attributes common to $\underline{td}^{\underline{p499}}$ and $\underline{th}^{\underline{p491}}$ elements $\S^{\underline{p49}}$

The  $td^{p490}$  and  $th^{p491}$  elements may have a **colspan** content attribute specified, whose value must be a <u>valid non-negative integer</u><sup>p75</sup> greater than zero and less than or equal to 1000.

The  $td^{p499}$  and  $th^{p491}$  elements may also have a **rowspan** content attribute specified, whose value must be a <u>valid non-negative</u> integer<sup>p75</sup> less than or equal to 65534. For this attribute, the value zero means that the cell is to span all the remaining rows in the row group.

These attributes give the number of columns and rows respectively that the cell is to span. These attributes must not be used to overlap cells, as described in the description of the <u>table model</u><sup>p494</sup>.

The  $td^{p490}$  and  $th^{p491}$  element may have a **headers** content attribute specified. The <u>headers</u><sup>p493</sup> attribute, if specified, must contain a string consisting of an <u>unordered set of unique space-separated tokens</u><sup>p93</sup>, none of which are <u>identical to</u> another token and each of which must have the value of an ID of a  $th^{p491}$  element taking part in the same <u>table</u><sup>p494</sup> as the  $td^{p490}$  or  $th^{p491}$  element (as defined by the <u>table model</u><sup>p494</sup>).

A  $\pm h^{p491}$  element with ID *id* is said to be *directly targeted* by all  $\pm d^{p490}$  and  $\pm h^{p491}$  elements in the same  $\pm able^{p494}$  that have <u>headers</u><sup>p493</sup> attributes whose values include as one of their tokens the ID *id*. A  $\pm h^{p491}$  element *A* is said to be *targeted* by a  $\pm h^{p491}$  or  $\pm d^{p490}$  element *B* if either *A* is *directly targeted* by *B* or if there exists an element *C* that is itself *targeted* by the element *B* and *A* is *directly targeted* by *C*.

A th<sup>p491</sup> element must not be *targeted* by itself.

The <u>colspan<sup>p493</sup></u>, <u>rowspan<sup>p493</sup></u>, and <u>headers<sup>p493</sup></u> attributes take part in the <u>table model<sup>p494</sup></u>.

# For web developers (non-normative)

# cell.<u>cellIndex<sup>p494</sup></u>

Returns the position of the cell in the row's <u>cells</u><sup>p489</sup> list. This does not necessarily correspond to the *x*-position of the cell in the table, since earlier cells might cover multiple rows or columns.

Returns -1 if the element isn't in a row.

The **colSpan** IDL attribute must reflect<sup>p102</sup> the colspan<sup>p493</sup> content attribute. It is clamped to the range<sup>p105</sup> [1, 1000], and its default value<sup>p105</sup> is 1.

The **rowSpan** IDL attribute must reflect<sup>p102</sup> the rowspan<sup>p493</sup> content attribute. It is clamped to the range<sup>p105</sup> [0, 65534], and its default value<sup>p105</sup> is 1.

The **headers** IDL attribute must <u>reflect<sup>p102</sup></u> the content attribute of the same name.

The **cellIndex** IDL attribute must, if the element has a parent  $tr^{p488}$  element, return the index of the cell's element in the parent element's cells<sup>p489</sup> collection. If there is no such parent element, then the attribute must return -1.

The scope IDL attribute must reflect<sup>p102</sup> the content attribute of the same name, limited to only known values<sup>p103</sup>.

The **abbr** IDL attribute must reflect<sup>p102</sup> the content attribute of the same name.

# 4.9.12 Processing model $S^{p49}$

The various table elements and their content attributes together define the table model.

A **table** consists of cells aligned on a two-dimensional grid of **slots** with coordinates (x, y). The grid is finite, and is either empty or has one or more slots. If the grid has one or more slots, then the *x* coordinates are always in the range  $0 \le x < x_{width}$ , and the *y* coordinates are always in the range  $0 \le y < y_{height}$ . If one or both of  $x_{width}$  and  $y_{height}$  are zero, then the table is empty (has no slots). Tables correspond to table<sup>p474</sup> elements.

A **cell** is a set of slots anchored at a slot (*cell<sub>x</sub>*, *cell<sub>y</sub>*), and with a particular *width* and *height* such that the cell covers all the slots with coordinates (*x*, *y*) where *cell<sub>x</sub>*  $\leq$  *x* < *cell<sub>x</sub>*+*width* and *cell<sub>y</sub>*  $\leq$  *y* < *cell<sub>y</sub>*+*height*. Cells can either be *data cells* or *header cells*. Data cells correspond to  $td^{p490}$  elements, and header cells correspond to  $th^{p491}$  elements. Cells of both types can have zero or more associated header cells.

It is possible, in certain error cases, for two cells to occupy the same slot.

A **row** is a complete set of slots from x=0 to  $x=x_{width}-1$ , for a particular value of y. Rows usually correspond to  $tr^{p488}$  elements, though a row group  $r^{p494}$  can have some implied rows  $r^{p494}$  at the end in some cases involving cells  $r^{p494}$  spanning multiple rows.

A **column** is a complete set of slots from y=0 to  $y=y_{height}-1$ , for a particular value of x. Columns can correspond to <u>col<sup>p484</sup></u> elements. In the absence of <u>col<sup>p484</sup></u> elements, columns are implied.

A **row group** is a set of  $rows^{p494}$  anchored at a slot  $(0, group_y)$  with a particular *height* such that the row group covers all the slots with coordinates (x, y) where  $0 \le x < x_{width}$  and  $group_y \le y < group_y + height$ . Row groups correspond to  $\underline{\text{tbody}}^{p485}$ ,  $\underline{\text{thead}}^{p486}$ , and  $\underline{\text{tfoot}}^{p487}$  elements. Not every row is necessarily in a row group.

A **column group** is a set of <u>columns<sup>p494</sup></u> anchored at a slot (*groupx*, 0) with a particular *width* such that the column group covers all the slots with coordinates (*x*, *y*) where *group<sub>x</sub>*  $\leq$  *x*  $\leq$  *group<sub>x</sub>*+*width* and 0  $\leq$  *y* < *y<sub>height</sub>*. Column groups correspond to <u>colgroup<sup>p483</sup></u> elements. Not every column is necessarily in a column group.

Row groups P494 cannot overlap each other. Similarly, column groups P494 cannot overlap each other.

A <u>cell<sup>p494</sup></u> cannot cover slots that are from two or more <u>row groups<sup>p494</sup></u>. It is, however, possible for a cell to be in multiple <u>column</u> groups<sup>p494</sup>. All the slots that form part of one cell are part of zero or one <u>row groups<sup>p494</sup></u> and zero or more <u>column groups<sup>p494</sup></u>.

In addition to <u>cells<sup>p494</sup></u>, <u>columns<sup>p494</sup></u>, <u>rows<sup>p494</sup></u>, <u>row groups<sup>p494</sup></u>, and <u>column groups<sup>p494</sup></u>, <u>tables<sup>p494</sup></u> can have a <u>caption<sup>p482</sup></u> element associated with them. This gives the table a heading, or legend.

A **table model error** is an error with the data represented by <u>table<sup>p474</sup></u> elements and their descendants. Documents must not have table model errors.

# 4.9.12.1 Forming a table $S^{p49}$

To determine which elements correspond to which slots in a <u>table  $^{p494}$ </u> associated with a <u>table  $^{p474}$ </u> element, to determine the dimensions of the table (*xwidth* and *yheight*), and to determine if there are any <u>table model errors  $^{p494}$ </u>, user agents must use the following algorithm:

- 1. Let *xwidth* be zero.
- 2. Let yheight be zero.
- 3. Let pending <u>tfoot</u><sup>p487</sup> elements be a list of <u>tfoot</u><sup>p487</sup> elements, initially empty.
- Let the table be the table<sup>p494</sup> represented by the table<sup>p474</sup> element. The xwidth and yheight variables give the table's dimensions. The table is initially empty.

- 5. If the table  $p^{p474}$  element has no children elements, then return the table (which will be empty).
- 6. Associate the first caption<sup>p482</sup> element child of the table<sup>p474</sup> element with the table. If there are no such children, then it has no associated caption<sup>p482</sup> element.
- 7. Let the *current element* be the first element child of the <u>table<sup>p474</sup></u> element.

If a step in this algorithm ever requires the current element to be **advanced to the next child of the table** when there is no such next child, then the user agent must jump to the step labeled *end*, near the end of this algorithm.

- 8. While the current element is not one of the following elements, advance<sup>p495</sup> the current element to the next child of the table<sup>p474</sup>:
  - colgroup<sup>p483</sup>
  - thead<sup>p480</sup>
  - tbody<sup>p485</sup> tfoot<sup>p487</sup>
  - <u>tr<sup>p48</sup></u>
- 9. If the *current element* is a <u>colgroup<sup>p483</sup></u>, follow these substeps:
  - 1. Column groups: Process the current element according to the appropriate case below:

# → If the current element has any col<sup>p484</sup> element children

Follow these steps:

- 1. Let *x*start have the value of *x*width.
- 2. Let the *current column* be the first  $col^{p484}$  element child of the colgroup <sup>p483</sup> element.
- 3. Columns: If the current column col <sup>p484</sup> element has a span <sup>p485</sup> attribute, then parse its value using the rules for parsing non-negative integers<sup>p75</sup>.

If the result of parsing the value is not an error or zero, then let *span* be that value.

Otherwise, if the col p484 element has no span p485 attribute, or if trying to parse the attribute's value resulted in an error or zero, then let span be 1.

If span is greater than 1000, let it be 1000 instead.

- 4. Increase *x<sub>width</sub>* by *span*.
- 5. Let the last span columns<sup>p494</sup> in the table correspond to the current column col<sup>p484</sup> element.</sup>
- 6. If current column is not the last  $col^{p484}$  element child of the colgroup element, then let the current column be the next col<sup>p484</sup> element child of the colgroup<sup>p483</sup> element, and return to the step labeled columns.
- 7. Let all the last <u>columns <sup>p494</sup></u> in the table from  $x=x_{start}$  to  $x=x_{width}-1$  form a new <u>column group <sup>p494</sup></u>, anchored at the slot ( $x_{start}$ , 0), with width  $x_{width}$ - $x_{start}$ , corresponding to the <u>colgroup</u><sup>p483</sup> element.

# → If the *current element* has no <u>col<sup>p484</sup></u> element children

1. If the colgroup<sup>p483</sup> element has a span<sup>p484</sup> attribute, then parse its value using the rules for parsing non-negative integers<sup>p75</sup>.

If the result of parsing the value is not an error or zero, then let *span* be that value.

Otherwise, if the <u>colgroup<sup>P483</sup></u> element has no <u>span<sup>P484</sup></u> attribute, or if trying to parse the attribute's value resulted in an error or zero, then let span be 1.

If span is greater than 1000, let it be 1000 instead.

- 2. Increase *x<sub>width</sub>* by *span*.
- 3. Let the last span columns<sup>p494</sup> in the table form a new column group<sup>p494</sup>, anchored at the slot (*xwidth-span*, 0), with width *span*, corresponding to the <u>colgroup</u><sup>p483</sup> element.
- 2. Advance<sup>p495</sup> the current element to the next child of the table<sup>p474</sup>.
- 3. While the *current element* is not one of the following elements, advance<sup>p495</sup> the *current element* to the next child

of the <u>table<sup>p474</sup></u>:

- colgroup<sup>p483</sup>
- thead<sup>p48</sup>
- tbody <sup>p485</sup> tfoot <sup>p487</sup>
- $tr^{p488}$
- 4. If the *current element* is a <u>colgroup<sup>p483</sup></u> element, jump to the step labeled*column groups*above.</u></sup>
- 10. Let y<sub>current</sub> be zero.
- 11. Let the list of downward-growing cells be an empty list.
- Rows: While the current element is not one of the following elements, <u>advance<sup>p495</sup></u> the current element to the next child of the <u>table<sup>p474</sup></u>:
  - thead p486
  - tbody<sup>p485</sup>
  - tfoot<sup>p487</sup>
  - <u>tr<sup>p488</sup></u>
- 13. If the *current element* is a tr<sup>p488</sup>, then run the algorithm for processing rows<sup>p496</sup>, advance<sup>p495</sup> the *current element* to the next child of the table<sup>p474</sup>, and return to the step labeled *rows*.
- 14. Run the <u>algorithm for ending a row group<sup>p496</sup></u>.
- 15. If the *current element* is a <u>tfoot</u><sup>p487</sup>, then add that element to the list of *pending* <u>tfoot</u><sup>p487</sup> *elements*, <u>advance</u><sup>p495</sup> the *current element* to the next child of the <u>table</u><sup>p474</sup>, and return to the step labeled *rows*.
- 16. The *current element* is either a <u>thead  $^{p486}$ </u> or a <u>tbody  $^{p485}$ </u>.

Run the algorithm for processing row groups<sup>p496</sup>.

- 17. Advance  $p^{495}$  the current element to the next child of the <u>table</u>  $p^{474}$ .
- 18. Return to the step labeled rows.
- 19. *End*: For each <u>tfoot<sup>p487</sup></u> element in the list of *pending* <u>tfoot<sup>p487</sup></u> *elements*, in <u>tree order</u>, run the <u>algorithm for processing row</u> groups<sup>p496</sup>.
- 20. If there exists a  $row^{p494}$  or  $row^{p494}$  in *the table* containing only <u>slots<sup>p494</sup></u> that do not have a <u>cell<sup>p494</sup></u> anchored to them, then this is a <u>table model error<sup>p494</sup></u>.
- 21. Return the table.

The **algorithm for processing row groups**, which is invoked by the set of steps above for processing <u>thead</u><sup>p486</sup>, <u>tbody</u><sup>p485</sup>, and <u>tfoot</u><sup>p487</sup> elements, is:

- 1. Let *ystart* have the value of *yheight*.
- For each <u>tr<sup>P488</sup></u> element that is a child of the element being processed, in tree order, run the <u>algorithm for processing</u> rows<sup>P496</sup>.
- 3. If  $y_{height} > y_{start}$ , then let all the last  $rows^{p494}$  in the table from  $y=y_{start}$  to  $y=y_{height}-1$  form a new  $row group^{p494}$ , anchored at the slot with coordinate (0,  $y_{start}$ ), with height  $y_{height}-y_{start}$ , corresponding to the element being processed.
- 4. Run the algorithm for ending a row group<sup>p496</sup>.

The algorithm for ending a row group, which is invoked by the set of steps above when starting and ending a block of rows, is:

- 1. While *y*current is less than *y*height, follow these steps:
  - 1. Run the algorithm for growing downward-growing cells<sup>p497</sup>.
  - 2. Increase *y*current by 1.
- 2. Empty the *list of downward-growing cells*.

The **algorithm for processing rows**, which is invoked by the set of steps above for processing tr<sup>p488</sup> elements, is:

- 1. If yheight is equal to ycurrent, then increase yheight by 1. (ycurrent is never greater than yheight.)
- 2. Let xcurrent be 0.
- 3. Run the algorithm for growing downward-growing cells<sup>p497</sup>.
- If the tr<sup>p488</sup> element being processed has no td<sup>p499</sup> or th<sup>p491</sup> element children, then increase y<sub>current</sub> by 1, abort this set of steps, and return to the algorithm above.
- 5. Let current cell be the first  $td^{p499}$  or  $th^{p491}$  element child in the  $tr^{p488}$  element being processed.
- Cells: While x<sub>current</sub> is less than x<sub>width</sub> and the slot with coordinate (x<sub>current</sub>, y<sub>current</sub>) already has a cell assigned to it, increase x<sub>current</sub> by 1.
- 7. If *x*<sub>current</sub> is equal to *x*<sub>width</sub>, increase *x*<sub>width</sub> by 1. (*x*<sub>current</sub> is never greater than *x*<sub>width</sub>.)
- 8. If the *current cell* has a <u>colspan<sup>p493</sup></u> attribute, then <u>parse that attribute's value<sup>p75</sup></u>, and let *colspan* be the result.

If parsing that value failed, or returned zero, or if the attribute is absent, then let colspan be 1, instead.

If colspan is greater than 1000, let it be 1000 instead.

9. If the current cell has a <u>rowspan<sup>p493</sup></u> attribute, then <u>parse that attribute's value<sup>p75</sup></u>, and let rowspan be the result.

If parsing that value failed or if the attribute is absent, then let rowspan be 1, instead.

If rowspan is greater than 65534, let it be 65534 instead.

- 10. If *rowspan* is zero and the <u>table<sup>p474</sup></u> element's <u>node document</u> is not set to <u>quirks mode</u>, then let *cell grows downward* be true, and set *rowspan* to 1. Otherwise, let *cell grows downward* be false.
- 11. If *xwidth* < *xcurrent*+*colspan*, then let *xwidth* be *xcurrent*+*colspan*.
- 12. If *y*height < *y*current+rowspan, then let *y*height be *y*current+rowspan.
- 13. Let the slots with coordinates (x, y) such that  $x_{current} \le x < x_{current} + colspan$  and  $y_{current} \le y < y_{current} + rowspan$  be covered by a new <u>cell<sup>p494</sup></u> c, anchored at ( $x_{current}$ ,  $y_{current}$ ), which has width *colspan* and height *rowspan*, corresponding to the *current cell* element.

If the current cell element is a  $th^{p491}$  element, let this new cell c be a header cell; otherwise, let it be a data cell.

To establish which header cells apply to the *current cell* element, use the <u>algorithm for assigning header cells</u><sup>p497</sup> described in the next section.

If any of the slots involved already had a <u>cell<sup>p494</sup></u> covering them, then this is a <u>table model error<sup>p494</sup></u>. Those slots now have two cells overlapping.

- 14. If cell grows downward is true, then add the tuple {c, xcurrent, colspan} to the list of downward-growing cells.
- 15. Increase *x*<sub>current</sub> by *colspan*.
- 16. If *current cell* is the last  $td^{p490}$  or  $th^{p491}$  element child in the  $tr^{p488}$  element being processed, then increase  $y_{current}$  by 1, abort this set of steps, and return to the algorithm above.
- 17. Let *current cell* be the next  $td^{p490}$  or  $th^{p491}$  element child in the  $tr^{p488}$  element being processed.
- 18. Return to the step labeled *cells*.

When the algorithms above require the user agent to run the **algorithm for growing downward-growing cells**, the user agent must, for each {*cell, cellx, width*} tuple in the *list of downward-growing cells*, if any, extend the <u>cell<sup>p494</sup></u> *cell* so that it also covers the slots with coordinates (*x*, *ycurrent*), where *cellx*  $\leq x < cellx+width$ .

# 4.9.12.2 Forming relationships between data cells and header cells ${\ensuremath{\S}}^{{\ensuremath{P}}^{49}}$

Each cell can be assigned zero or more header cells. The algorithm for assigning header cells to a cell principal cell is as follows.

- 1. Let *header list* be an empty list of cells.
- 2. Let (*principalx*, *principaly*) be the coordinate of the slot to which the *principal cell* is anchored.

# 3⇔ If the principal cell has a headers<sup>p493</sup> attribute specified

- Take the value of the principal cell's <u>headers</u><sup>p493</sup> attribute and <u>split it on ASCII whitespace</u>, letting *id list* be the list of tokens obtained.
- For each token in the *id list*, if the first element in the <u>Document<sup>p128</sup></u> with an <u>ID</u> equal to the token is a cell in the same <u>table<sup>p494</sup></u>, and that cell is not the *principal cell*, then add that cell to *header list*.

# ↔ If principal cell does not have a headers<sup>p493</sup> attribute specified

- 1. Let *principal<sub>width</sub>* be the width of the *principal cell*.
- 2. Let *principal<sub>height</sub>* be the height of the *principal cell*.
- 3. For each value of y from principaly to principaly+principal\_height-1, run the internal algorithm for scanning and assigning header cells<sup>p498</sup>, with the principal cell, the header list, the initial coordinate (principal\_x,y), and the increments  $\Delta x = -1$  and  $\Delta y = 0$ .
- 4. For each value of x from principal<sub>x</sub> to principal<sub>x</sub>+principal<sub>width</sub>-1, run the internal algorithm for scanning and assigning header cells<sup>p498</sup>, with the principal cell, the header list, the initial coordinate (x,principal<sub>y</sub>), and the increments  $\Delta x=0$  and  $\Delta y=-1$ .
- 5. If the principal cell is anchored in a row group <sup>p494</sup>, then add all header cells that are row group headers <sup>p499</sup> and are anchored in the same row group with an x-coordinate less than or equal to principal<sub>x</sub>+principal<sub>width</sub>-1 and a y-coordinate less than or equal to principal<sub>y</sub>+principal<sub>height</sub>-1 to header list.
- 6. If the principal cell is anchored in a <u>column group<sup>P494</sup></u>, then add all header cells that are <u>column group</u> <u>headers<sup>P499</sup></u> and are anchored in the same column group with an *x*-coordinate less than or equal to principal<sub>x</sub>+principal<sub>width</sub>-1 and a *y*-coordinate less than or equal to principal<sub>y</sub>+principal<sub>height</sub>-1 to header list.
- 4. Remove all the <u>empty cells <sup>p499</sup></u> from the *header list*.
- 5. Remove any duplicates from the *header list*.
- 6. Remove *principal cell* from the *header list* if it is there.
- 7. Assign the headers in the *header list* to the *principal cell*.

The **internal algorithm for scanning and assigning header cells**, given a *principal cell*, a *header list*, an initial coordinate (*initial*<sub>x</sub>, *initial*<sub>y</sub>), and  $\Delta x$  and  $\Delta y$  increments, is as follows:

- 1. Let *x* equal *initial<sub>x</sub>*.
- 2. Let y equal initialy.
- 3. Let opaque headers be an empty list of cells.

#### 4⇔ If principal cell is a header cell

Let in header block be true, and let headers from current header block be a list of cells containing just the principal cell.

# → Otherwise

Let in header block be false and let headers from current header block be an empty list of cells.

5. Loop: Increment x by  $\Delta x$ ; increment y by  $\Delta y$ .

# Note

For each invocation of this algorithm, one of  $\Delta x$  and  $\Delta y$  will be -1, and the other will be 0.

- 6. If either *x* or *y* are less than 0, then abort this internal algorithm.
- 7. If there is no cell covering slot (x, y), or if there is more than one cell covering slot (x, y), return to the substep labeled *loop*.
- 8. Let *current cell* be the cell covering slot (x, y).

#### 9⇔ If current cell is a header cell

- 1. Set in header block to true.
- 2. Add current cell to headers from current header block.
- 3. Let *blocked* be false.
  - 4⇔ If Δx is 0

If there are any cells in the *opaque headers* list anchored with the same *x*-coordinate as the *current cell*, and with the same width as *current cell*, then let *blocked* be true.

If the *current cell* is not a <u>column header <sup>p499</sup></u>, then let *blocked* be true.

 $\hookrightarrow$  If  $\Delta y$  is 0

If there are any cells in the *opaque headers* list anchored with the same *y*-coordinate as the *current cell*, and with the same height as *current cell*, then let *blocked* be true.

If the *current cell* is not a <u>row header <sup>p499</sup></u>, then let *blocked* be true.

5. If *blocked* is false, then add the *current cell* to the *headers list*.

# ↔ If current cell is a data cell and in header block is true

Set *in header block* to false. Add all the cells in *headers from current header block* to the *opaque headers* list, and empty the *headers from current header block* list.

10. Return to the step labeled loop.

A header cell anchored at the slot with coordinate (x, y) with width width and height height is said to be a **column header** if any of the following are true:

- the cell's <u>scope<sup>p491</sup></u> attribute is in the <u>column<sup>p492</sup></u> state; or
- the cell's <u>scope<sup>p491</sup></u> attribute is in the <u>auto<sup>p492</sup></u> state, and there are no data cells in any of the cells covering slots with y-coordinates y ... y+height-1.

A header cell anchored at the slot with coordinate (x, y) with width width and height height is said to be a **row header** if any of the following are true:

- the cell's <u>scope<sup>p491</sup></u> attribute is in the <u>row<sup>p492</sup></u> state; or
- the cell's <u>scope<sup>p491</sup></u> attribute is in the <u>auto<sup>p492</sup></u> state, the cell is not a <u>column header<sup>p499</sup></u>, and there are no data cells in any of the cells covering slots with *x*-coordinates *x* ... *x*+*width*-1.

A header cell is said to be a **column group header** if its <u>scope<sup>p491</sup></u> attribute is in the <u>column group<sup>p492</sup></u> state.

A header cell is said to be a **row group header** if its <u>scope<sup>p491</sup></u> attribute is in the <u>row group<sup>p492</sup></u> state.

A cell is said to be an **empty cell** if it contains no elements and its <u>child text content</u>, if any, consists only of <u>ASCII whitespace</u>.

# 4.9.13 Examples § P49

This section is non-normative.

The following shows how one might mark up the bottom part of table 45 of the Smithsonian physical tables, Volume 71:

```
<caption>Specification values: <b>Steel</b>, <b>Castings</b>,
Ann. A.S.T.M. A27-16, Class B;* P max. 0.06; S max. 0.05.</caption>
<thead>

Grade.
Grade.

Yield Point.

Ultimate tensile strength
```

```
Per cent elong. 50.8 mm or 2 in.
 Per cent reduct. area.
<tr>
 kg/mm<sup>2</sup>
 lb/in<sup>2</sup>
</thead>
Hard
 0.45 ultimate
 56.2
 80,000
 15
 20
Medium
 0.45 ultimate
 49.2
 70,000
 18
 25
Soft
 0.45 ultimate
 42.2
  60,000 
 22
 30
```

This table could look like this:

Grade.	Yield Point.	Ultimate tensile strength		Per cent	Per cent
		kg∕mm²	lb∕in <sup>2</sup>	elong. 50.8 mm or 2 in.	reduct. area.
Hard Medium Soft	0.45 ultimate 0.45 ultimate 0.45 ultimate	56.2 49.2 42.2	80,000 70,000 60,000	15 18 22	20 25 30

The following shows how one might mark up the gross margin table on page 46 of Apple, Inc's 10-K filing for fiscal year 2008:

```
<thead>
>
2008
2007
2007
2006
>Net sales
$ 32,479
$ 24,006
$ 19,315
```

C	ost of sales
< <b>td</b> >	21,334
	15,852
	13,717
G	ross margin
< <b>td</b> >\$	11,145
< <b>td</b> >\$	8,154
< <b>td</b> >\$	5,598
<tfoot></tfoot>	
G	ross margin percentage
< <b>td</b> >34	1.3%
34	1.0%
29	9.0%

#### This table could look like this:

	2008	2007	2006
Net sales	\$ 32,479	\$ 24,006	\$ 19,315
Cost of sales	21,334	15,852	13,717
Gross margin	\$11,145	\$ 8,154	\$5,598
Gross margin percentage	34.3%	34.0%	29.0%

The following shows how one might mark up the operating expenses table from lower on the same page of that document:

```
<colgroup> <col>
<colgroup> <col> <col> <col>
<thead>
 2008 2007 2006
  Research and development
   $ 1,109 $ 782 $ 712
  Percentage of net sales
   3.4% 3.3% 3.7%
  Selling, general, and administrative
   $ 3,761 $ 2,963 $ 2,433
   Percentage of net sales
   11.6% 12.3% 12.6%
```

# This table could look like this:

	2008	2007	2006
Research and development	\$ 1,109	\$ 782	\$ 712
Percentage of net sales	3.4%	3.3%	3.7%
Selling, general, and administrative	3,761	2,963	\$ 2,433
Percentage of net sales	11.6%	12.3%	12.6%



# 4.10.1 Introduction $S^{p50}$

#### This section is non-normative.

A form is a component of a web page that has form controls, such as text, buttons, checkboxes, range, or color picker controls. A user can interact with such a form, providing data that can then be sent to the server for further processing (e.g. returning the results of a search or calculation). No client-side scripting is needed in many cases, though an API is available so that scripts can augment the user experience or use forms for purposes other than submitting data to a server.

Writing a form consists of several steps, which can be performed in any order: writing the user interface, implementing the server-side processing, and configuring the user interface to communicate with the server.

# 4.10.1.1 Writing a form's user interface $S^{p50}$

This section is non-normative.

For the purposes of this brief introduction, we will create a pizza ordering form.

Any form starts with a <u>form<sup>p510</sup></u> element, inside which are placed the controls. Most controls are represented by the <u>input<sup>p517</sup></u> element, which by default provides a text control. To label a control, the <u>label<sup>p514</sup></u> element is used; the label text and the control itself go inside the <u>label<sup>p514</sup></u> element. Each part of a form is considered a <u>paragraph<sup>p150</sup></u>, and is typically separated from other parts using <u>p<sup>226</sup></u> elements. Putting this together, here is how one might ask for the customer's name:

<form> <label>Customer name: <input></label> </form>

To let the user select the size of the pizza, we can use a set of radio buttons. Radio buttons also use the <u>input<sup>p517</sup></u> element, this time with a <u>type<sup>p519</sup></u> attribute with the value <u>radio<sup>p539</sup></u>. To make the radio buttons work as a group, they are given a common name using the <u>name<sup>p595</sup></u> attribute. To group a batch of controls together, such as, in this case, the radio buttons, one can use the <u>fieldset<sup>p589</sup></u> element. The title of such a group of controls is given by the first element in the <u>fieldset<sup>p589</sup></u>, which has to be a <u>legend<sup>p592</sup></u> element.

```
<form>
<label>Customer name: <input></label>
<fieldset>
<legend> Pizza Size </legend>
<label> <input type=radio name=size> Small </label>
<label> <input type=radio name=size> Medium </label>
<label> <input type=radio name=size> Large </label>
</fieldset>
</form>
```

Note

Changes from the previous step are highlighted.

To pick toppings, we can use checkboxes. These use the  $input^{p517}$  element with a  $type^{p519}$  attribute with the value checkbox p538:

```
<form>
<label>Customer name: <input></label>
<fieldset>
<legend> Pizza Size </legend>
<label> <input type=radio name=size> Small </label>
<label> <input type=radio name=size> Medium </label>
<label> <input type=radio name=size> Large </label>
</fieldset>
```

```
<fieldset>
<legend> Pizza Toppings </legend>
<label> <input type=checkbox> Bacon </label>
<label> <input type=checkbox> Extra Cheese </label>
<label> <input type=checkbox> Onion </label>
<label> <input type=checkbox> Mushroom </label>
</fieldset>
</form>
```

The pizzeria for which this form is being written is always making mistakes, so it needs a way to contact the customer. For this purpose, we can use form controls specifically for telephone numbers ( $input^{p517}$  elements with their  $type^{p519}$  attribute set to  $tel^{p524}$ ) and email addresses ( $input^{p517}$  elements with their  $type^{p519}$  attribute set to  $tel^{p524}$ ):

```
<form>
<label>Customer name: <input></label>
<label>Telephone: <input type=tel></label>
<label>Email address: <input type=email></label>
<fieldset>
 <legend> Pizza Size </legend>
 <label> <input type=radio name=size> Small </label>
 <label> <input type=radio name=size> Medium </label>
 <label> <input type=radio name=size> Large </label>
</fieldset>
<fieldset>
 <legend> Pizza Toppings </legend>
 <label> <input type=checkbox> Bacon </label>
 <label> <input type=checkbox> Extra Cheese </label>
 <label> <input type=checkbox> Onion </label>
 <label> <input type=checkbox> Mushroom </label>
</fieldset>
</form>
```

We can use an input<sup>p517</sup> element with its type<sup>p519</sup> attribute set to time<sup>p531</sup> to ask for a delivery time. Many of these form controls have attributes to control exactly what values can be specified; in this case, three attributes of particular interest are min<sup>p551</sup>, max<sup>p551</sup>, and step<sup>p552</sup>. These set the minimum time, the maximum time, and the interval between allowed values (in seconds). This pizzeria only delivers between 11am and 9pm, and doesn't promise anything better than 15 minute increments, which we can mark up as follows:

```
<form>
<label>Customer name: <input></label>
<label>Telephone: <input type=tel></label>
<label>Email address: <input type=email></label>
<fieldset>
 <legend> Pizza Size </legend>
 <label> <input type=radio name=size> Small </label>
 <label> <input type=radio name=size> Medium </label>
 <label> <input type=radio name=size> Large </label>
</fieldset>
<fieldset>
 <legend> Pizza Toppings </legend>
 <label> <input type=checkbox> Bacon </label>
 <label> <input type=checkbox> Extra Cheese </label>
 <label> <input type=checkbox> Onion </label>
 <label> <input type=checkbox> Mushroom </label>
</fieldset>
<label>Preferred delivery time: <input type=time min="11:00" max="21:00" step="900"></label>
</form>
```

The <u>textarea</u><sup>p575</sup> element can be used to provide a multiline text control. In this instance, we are going to use it to provide a space for the customer to give delivery instructions:

```
<label>Customer name: <input></label>
<label>Telephone: <input type=tel></label>
<label>Email address: <input type=email></label>
<fieldset>
 <legend> Pizza Size </legend>
 <label> <input type=radio name=size> Small </label>
 <label> <input type=radio name=size> Medium </label>
 <label> <input type=radio name=size> Large </label>
</fieldset>
<fieldset>
 <legend> Pizza Toppings </legend>
 <label> <input type=checkbox> Bacon </label>
 <label> <input type=checkbox> Extra Cheese </label>
 <label> <input type=checkbox> Onion </label>
 <label> <input type=checkbox> Mushroom </label>
</fieldset>
<label>Preferred delivery time: <input type=time min="11:00" max="21:00" step="900"></label>
<label>Delivery instructions: <textarea></textarea></label>
</form>
```

Finally, to make the form submittable we use the **button**<sup>p561</sup> element:

```
<form>
<label>Customer name: <input></label>
<label>Telephone: <input type=tel></label>
<label>Email address: <input type=email></label>
<fieldset>
 <legend> Pizza Size </legend>
 <label> <input type=radio name=size> Small </label>
 <label> <input type=radio name=size> Medium </label>
 <label> <input type=radio name=size> Large </label>
</fieldset>
<fieldset>
 <legend> Pizza Toppings </legend>
 <label> <input type=checkbox> Bacon </label>
 <label> <input type=checkbox> Extra Cheese </label>
 <label> <input type=checkbox> Onion </label>
 <label> <input type=checkbox> Mushroom </label>
</fieldset>
<label>Preferred delivery time: <input type=time min="11:00" max="21:00" step="900"></label>
<label>Delivery instructions: <textarea></textarea></label>
<button>Submit order</button>
</form>
```

#### 4.10.1.2 Implementing the server-side processing for a form §p50

This section is non-normative.

The exact details for writing a server-side processor are out of scope for this specification. For the purposes of this introduction, we will assume that the script at https://pizza.example.com/order.cgi is configured to accept submissions using the application/xwww-form-urlencoded<sup>p599</sup> format, expecting the following parameters sent in an HTTP POST body:

custname

Customer's name

custtel

Customer's telephone number

custemail

Customer's email address

#### size

The pizza size, either small, medium, or large

#### topping

A topping, specified once for each selected topping, with the allowed values being bacon, cheese, onion, and mushroom

#### - - - -

delivery

The requested delivery time

## comments

The delivery instructions

## 4.10.1.3 Configuring a form to communicate with a server $\S^{{\tt p}^{50}}$

### This section is non-normative.

Form submissions are exposed to servers in a variety of ways, most commonly as HTTP GET or POST requests. To specify the exact method used, the <u>method</u><sup>p598</sup> attribute is specified on the <u>form</u><sup>p510</sup> element. This doesn't specify how the form data is encoded, though; to specify that, you use the <u>enctype</u><sup>p599</sup> attribute. You also have to specify the <u>URL</u> of the service that will handle the submitted data, using the <u>action</u><sup>p598</sup> attribute.

For each form control you want submitted, you then have to give a name that will be used to refer to the data in the submission. We already specified the name for the group of radio buttons; the same attribute (name<sup>p595</sup>) also specifies the submission name. Radio buttons can be distinguished from each other in the submission by giving them different values, using the value<sup>p521</sup> attribute.

Multiple controls can have the same name; for example, here we give all the checkboxes the same name, and the server distinguishes which checkbox was checked by seeing which values are submitted with that name — like the radio buttons, they are also given unique values with the <u>value<sup>p521</sup></u> attribute.

Given the settings in the previous section, this all becomes:

```
<form method="post"
     enctype="application/x-www-form-urlencoded"
     action="https://pizza.example.com/order.cgi">
<label>Customer name: <input name="custname"></label>
<label>Telephone: <input type=tel name="custtel"></label>
<label>Email address: <input type=email name="custemail"></label>
<fieldset>
 <legend> Pizza Size </legend>
 <label> <input type=radio name=size value="small"> Small </label>
 <label> <input type=radio name=size value="medium"> Medium </label>
 <label> <input type=radio name=size value="large"> Large </label>
</fieldset>
<fieldset>
 <legend> Pizza Toppings </legend>
 <label> <input type=checkbox name="topping" value="bacon"> Bacon </label>
 <label> <input type=checkbox name="topping" value="cheese"> Extra Cheese </label>
 <label> <input type=checkbox name="topping" value="onion"> Onion </label>
 <label> <input type=checkbox name="topping" value="mushroom"> Mushroom </label>
</fieldset>
<label>Preferred delivery time: <input type=time min="11:00" max="21:00" step="900"</p>
name="delivery"></label>
<label>Delivery instructions: <textarea name="comments"></textarea></label>
<button>Submit order</button>
</form>
```

# Note

There is no particular significance to the way some of the attributes have their values quoted and others don't. The HTML syntax allows a variety of equally valid ways to specify attributes, as discussed in the syntax section<sup>p1243</sup>.

For example, if the customer entered "Denise Lawrence" as their name, "555-321-8642" as their telephone number, did not specify an

email address, asked for a medium-sized pizza, selected the Extra Cheese and Mushroom toppings, entered a delivery time of 7pm, and left the delivery instructions text control blank, the user agent would submit the following to the online web service:

custname=Denise+Lawrence&custtel=555-321-8642&custemail=&size=medium&topping=cheese&topping=mushroom&de
livery=19%3A00&comments=

#### / MDN

## 4.10.1.4 Client-side form validation §<sup>p50</sup>

This section is non-normative.

Forms can be annotated in such a way that the user agent will check the user's input before the form is submitted. The server still has to verify the input is valid (since hostile users can easily bypass the form validation), but it allows the user to avoid the wait incurred by having the server be the sole checker of the user's input.

The simplest annotation is the <u>required</u><sup>p548</sup> attribute, which can be specified on <u>input</u><sup>p517</sup> elements to indicate that the form is not to be submitted until a value is given. By adding this attribute to the customer name, pizza size, and delivery time fields, we allow the user agent to notify the user when the user submits the form without filling in those fields:

```
<form method="post"</pre>
     enctype="application/x-www-form-urlencoded"
     action="https://pizza.example.com/order.cgi">
<label>Customer name: <input name="custname" required></label>
<label>Telephone: <input type=tel name="custtel"></label>
<label>Email address: <input type=email name="custemail"></label>
<fieldset>
 <legend> Pizza Size </legend>
 <label> <input type=radio name=size required value="small"> Small </label>
 <label> <input type=radio name=size required value="medium"> Medium </label>
 <label> <input type=radio name=size required value="large"> Large </label>
</fieldset>
<fieldset>
 <legend> Pizza Toppings </legend>
 <label> <input type=checkbox name="topping" value="bacon"> Bacon </label>
 <label> <input type=checkbox name="topping" value="cheese"> Extra Cheese </label>
 <label> <input type=checkbox name="topping" value="onion"> Onion </label>
 <label> <input type=checkbox name="topping" value="mushroom"> Mushroom </label>
</fieldset>
<label>Preferred delivery time: <input type=time min="11:00" max="21:00" step="900"</p>
name="delivery" required></label>
<label>Delivery instructions: <textarea name="comments"></textarea></label>
<button>Submit order</button>
</form>
```

It is also possible to limit the length of the input, using the maxlength<sup>p596</sup> attribute. By adding this to the <u>textarea<sup>p575</sup></u> element, we can limit users to 1000 characters, preventing them from writing huge essays to the busy delivery drivers instead of staying focused and to the point:

```
<form method="post"
    enctype="application/x-www-form-urlencoded"
    action="https://pizza.example.com/order.cgi">
    <label>Customer name: <input name="custname" required></label>
<label>Customer name: <input type=tel name="custel"></label>
<label>Telephone: <input type=tel name="custel"></label>
<label>Email address: <input type=email name="custemail"></label>
<fieldset>
<legend> Pizza Size </legend>
<label> <input type=radio name=size required value="small">Small </label>
<label> <input type=radio name=size required value="medium">Medium </label>
<label> <input type=radio name=size required value="medium">Large </label>
<label> <input type=radio name=size required value="large">Large </label>
```

```
<legend> Pizza Toppings </legend>
<label> <input type=checkbox name="topping" value="bacon"> Bacon </label>
<label> <input type=checkbox name="topping" value="cheese"> Extra Cheese </label>
<label> <input type=checkbox name="topping" value="onion"> Onion </label>
<label> <input type=checkbox name="topping" value="mushroom"> Mushroom </label>
</fieldset>
<label>Preferred delivery time: <input type=time min="11:00" max="21:00" step="900"
name="delivery" required></label>
<label>Delivery instructions: <textarea name="comments" maxlength=1000></textarea></label>
</form>
```

# Note

When a form is submitted, invalid<sup>p1451</sup> events are fired at each form control that is invalid. This can be useful for displaying a summary of the problems with the form, since typically the browser itself will only report one problem at a time.

# 4.10.1.5 Enabling client-side automatic filling of form controls §P50

## This section is non-normative.

Some browsers attempt to aid the user by automatically filling form controls rather than having the user reenter their information each time. For example, a field asking for the user's telephone number can be automatically filled with the user's phone number.

To help the user agent with this, the <u>autocomplete<sup>p600</sup></u> attribute can be used to describe the field's purpose. In the case of this form, we have three fields that can be usefully annotated in this way: the information about who the pizza is to be delivered to. Adding this information looks like this:

```
<form method="post"</pre>
     enctype="application/x-www-form-urlencoded"
     action="https://pizza.example.com/order.cgi">
<label>Customer name: <input name="custname" required autocomplete="shipping name"></label>
<label>Telephone: <input type=tel name="custtel" autocomplete="shipping tel"></label>
<label>Email address: <input type=email name="custemail" autocomplete="shipping email"></label>
<fieldset>
 <legend> Pizza Size </legend>
 <label> <input type=radio name=size required value="small"> Small </label>
 <label> <input type=radio name=size required value="medium"> Medium </label>
 <label> <input type=radio name=size required value="large"> Large </label>
</fieldset>
<fieldset>
 <legend> Pizza Toppings </legend>
 <label> <input type=checkbox name="topping" value="bacon"> Bacon </label>
 <label> <input type=checkbox name="topping" value="cheese"> Extra Cheese </label>
 <label> <input type=checkbox name="topping" value="onion"> Onion </label>
 <label> <input type=checkbox name="topping" value="mushroom"> Mushroom </label>
</fieldset>
<label>Preferred delivery time: <input type=time min="11:00" max="21:00" step="900"</p>
name="delivery" required></label>
<label>Delivery instructions: <textarea name="comments" maxlength=1000></textarea></label>
<button>Submit order</button>
</form>
```

#### 4.10.1.6 Improving the user experience on mobile devices §<sup>p50</sup>

This section is non-normative.

Some devices, in particular those with virtual keyboards can provide the user with multiple input modalities. For example, when typing in a credit card number the user may wish to only see keys for digits 0-9, while when typing in their name they may wish to see a form

field that by default capitalizes each word.

Using the <u>inputmode<sup>p854</sup></u> attribute we can select appropriate input modalities:

```
<form method="post"</pre>
     enctype="application/x-www-form-urlencoded"
     action="https://pizza.example.com/order.cgi">
<label>Customer name: <input name="custname" required autocomplete="shipping name"></label>
<label>Telephone: <input type=tel name="custtel" autocomplete="shipping tel"></label>
<label>Buzzer code: <input name="custbuzz" inputmode="numeric"></label>
<label>Email address: <input type=email name="custemail" autocomplete="shipping email"></label>
<fieldset>
 <legend> Pizza Size </legend>
 <label> <input type=radio name=size required value="small"> Small </label>
 <label> <input type=radio name=size required value="medium"> Medium </label>
 <label> <input type=radio name=size required value="large"> Large </label>
</fieldset>
<fieldset>
 <legend> Pizza Toppings </legend>
 <label> <input type=checkbox name="topping" value="bacon"> Bacon </label>
 <label> <input type=checkbox name="topping" value="cheese"> Extra Cheese </label>
 <label> <input type=checkbox name="topping" value="onion"> Onion </label>
 <label> <input type=checkbox name="topping" value="mushroom"> Mushroom </label>
</fieldset>
<label>Preferred delivery time: <input type=time min="11:00" max="21:00" step="900"</p>
name="delivery" required></label>
<label>Delivery instructions: <textarea name="comments" maxlength=1000></textarea></label>
<button>Submit order</button>
</form>
```

### 4.10.1.7 The difference between the field type, the autofill field name, and the input modality Sp50

This section is non-normative.

The type<sup>p519</sup>, autocomplete<sup>p600</sup>, and inputmode<sup>p854</sup> attributes can seem confusingly similar. For instance, in all three cases, the string "email" is a valid value. This section attempts to illustrate the difference between the three attributes and provides advice suggesting how to use them.

The <u>type <sup>p519</sup></u> attribute on <u>input <sup>p517</sup></u> elements decides what kind of control the user agent will use to expose the field. Choosing between different values of this attribute is the same choice as choosing whether to use an <u>input <sup>p517</sup></u> element, a <u>textarea <sup>p575</sup></u> element, a <u>select <sup>p564</sup></u> element, etc.

The <u>autocomplete<sup>p600</sup></u> attribute, in contrast, describes what the value that the user will enter actually represents. Choosing between different values of this attribute is the same choice as choosing what the label for the element will be.

First, consider telephone numbers. If a page is asking for a telephone number from the user, the right form control to use is  $\leq input$ type=tel> $p^{524}$ . However, which autocomplete p600 value to use depends on which phone number the page is asking for, whether they expect a telephone number in the international format or just the local format, and so forth.

For example, a page that forms part of a checkout process on an e-commerce site for a customer buying a gift to be shipped to a friend might need both the buyer's telephone number (in case of payment issues) and the friend's telephone number (in case of delivery issues). If the site expects international phone numbers (with the country code prefix), this could thus look like this:

```
<label>Your phone number: <input type=tel name=custtel autocomplete="billing tel"></label><label>Recipient's phone number: <input type=tel name=shiptel autocomplete="shipping tel"></label>Please enter complete phone numbers including the country code prefix, as in "+1 555 123 4567".
```

But if the site only supports British customers and recipients, it might instead look like this (notice the use of <u>tel-national<sup>p604</sup></u> rather than <u>tel<sup>p604</sup></u>):

```
<label>Your phone number: <input type=tel name=custtel autocomplete="billing tel-national"></label>
<label>Recipient's phone number: <input type=tel name=shiptel autocomplete="shipping tel-
national"></label>
Please enter complete UK phone numbers, as in "(01632) 960 123".
```

Now, consider a person's preferred languages. The right  $autocomplete^{p600}$  value is  $language^{p604}$ . However, there could be a number of different form controls used for the purpose: a text control (<input type=text>^{p524}), a drop-down list (<select>^{p564}), radio buttons (<input type=radio>^{p539}), etc. It only depends on what kind of interface is desired.

Finally, consider names. If a page just wants one name from the user, then the relevant control is  $\leq input_type=text > p^{524}$ . If the page is asking for the user's full name, then the relevant autocomplete p600 value is name p602.

```
<label>Japanese name: <input name="j" type="text" autocomplete="section-jp name"></label></label>Romanized name: <input name="e" type="text" autocomplete="section-en name"></label></label></label>
```

In this example, the "section-\*<sup>p600</sup>" keywords in the autocomplete<sup>p600</sup> attributes' values tell the user agent that the two fields expect *different* names. Without them, the user agent could automatically fill the second field with the value given in the first field when the user gave a value to the first field.

# Note

The "-jp" and "-en" parts of the keywords are opaque to the user agent; the user agent cannot guess, from those, that the two names are expected to be in Japanese and English respectively.

Separate from the choices regarding  $\underline{type^{p519}}$  and  $\underline{autocomplete^{p600}}$ , the  $\underline{inputmode^{p854}}$  attribute decides what kind of input modality (e.g., virtual keyboard) to use, when the control is a text control.

Consider credit card numbers. The appropriate input type is *not*  $\leq$  input type=number><sup>p533</sup>, as explained below<sup>p534</sup>; it is instead  $\leq$  input type=text><sup>p524</sup>. To encourage the user agent to use a numeric input modality anyway (e.g., a virtual keyboard displaying only digits), the page would use

### 4.10.1.8 Date, time, and number formats §P50

This section is non-normative.

In this pizza delivery example, the times are specified in the format "HH:MM": two digits for the hour, in 24-hour format, and two digits for the time. (Seconds could also be specified, though they are not necessary in this example.)

In some locales, however, times are often expressed differently when presented to users. For example, in the United States, it is still common to use the 12-hour clock with an am/pm indicator, as in "2pm". In France, it is common to separate the hours from the minutes using an "h" character, as in "14h00".

Similar issues exist with dates, with the added complication that even the order of the components is not always consistent — for example, in Cyprus the first of February 2003 would typically be written "1/2/03", while that same date in Japan would typically be written as "2003年02月01日" — and even with numbers, where locales differ, for example, in what punctuation is used as the decimal separator and the thousands separator.

It is therefore important to distinguish the time, date, and number formats used in HTML and in form submissions, which are always the formats defined in this specification (and based on the well-established ISO 8601 standard for computer-readable date and time formats), from the time, date, and number formats presented to the user by the browser and accepted as input from the user by the browser.

The format used "on the wire", i.e., in HTML markup and in form submissions, is intended to be computer-readable and consistent irrespective of the user's locale. Dates, for instance, are always written in the format "YYYY-MM-DD", as in "2003-02-01". While some users might see this format, others might see it as "01.02.2003" or "February 1, 2003".

The time, date, or number given by the page in the wire format is then translated to the user's preferred presentation (based on user preferences or on the locale of the page itself), before being displayed to the user. Similarly, after the user inputs a time, date, or number using their preferred format, the user agent converts it back to the wire format before putting it in the DOM or submitting it.

This allows scripts in pages and on servers to process times, dates, and numbers in a consistent manner without needing to support dozens of different formats, while still supporting the users' needs.

# Note

See also the *implementation notes*<sup>p546</sup> regarding localization of form controls.

# 4.10.2 Categories §<sup>p51</sup>

Mostly for historical reasons, elements in this section fall into several overlapping (but subtly different) categories in addition to the usual ones like <u>flow content<sup>p147</sup></u>, <u>phrasing content<sup>p148</sup></u>, and <u>interactive content<sup>p148</sup></u>.

A number of the elements are **form-associated elements**, which means they can have a <u>form owner<sup>p593</sup></u>.

⇒ button<sup>p561</sup>, fieldset<sup>p589</sup>, input<sup>p517</sup>, object<sup>p398</sup>, output<sup>p580</sup>, select<sup>p564</sup>, textarea<sup>p575</sup>, img<sup>p343</sup>, form-associated custom elements<sup>p755</sup>

The <u>form-associated elements <sup>p510</sup></u> fall into several subcategories:

### Listed elements

Denotes elements that are listed in the <u>form.elements<sup>p513</sup></u> and <u>fieldset.elements<sup>p590</sup></u> APIs. These elements also have a <u>form<sup>p593</sup></u> content attribute, and a matching <u>form<sup>p595</sup></u> IDL attribute, that allow authors to specify an explicit <u>form owner<sup>p593</sup></u>.

⇒ button<sup>p561</sup>, fieldset<sup>p589</sup>, input<sup>p517</sup>, object<sup>p398</sup>, output<sup>p580</sup>, select<sup>p564</sup>, textarea<sup>p575</sup>, form-associated custom elements<sup>p755</sup>

#### Submittable elements

Denotes elements that can be used for constructing the entry list  $p^{628}$  when a form  $p^{510}$  element is submitted  $p^{624}$ .

⇒ button<sup>p561</sup>, input<sup>p517</sup>, select<sup>p564</sup>, textarea<sup>p575</sup>, form-associated custom elements<sup>p755</sup>

Some <u>submittable elements<sup>p510</sup></u> can be, depending on their attributes, **buttons**. The prose below defines when an element is a button. Some buttons are specifically **submit buttons**.

# Resettable elements

Denotes elements that can be affected when a <u>form<sup>p510</sup></u> element is <u>reset<sup><math>p632</sup></u>.</u></sup></u></sup>

⇒ input<sup>p517</sup>, output<sup>p580</sup>, select<sup>p564</sup>, textarea<sup>p575</sup>, form-associated custom elements<sup>p755</sup>

#### Autocapitalize-inheriting elements

Denotes elements that inherit the autocapitalize<sup>p852</sup> attribute from their form owner<sup>p593</sup>.

⇒ button<sup>p561</sup>, fieldset<sup>p589</sup>, input<sup>p517</sup>, output<sup>p580</sup>, select<sup>p564</sup>, textarea<sup>p575</sup>

Some elements, not all of them form-associated  $p^{510}$ , are categorized as **labelable elements**. These are elements that can be associated with a <u>label  $p^{514}$ </u> element.

⇒ button<sup>p561</sup>, input<sup>p517</sup> (if the type<sup>p519</sup> attribute is *not* in the Hidden<sup>p523</sup> state), meter<sup>p584</sup>, output<sup>p580</sup>, progress<sup>p582</sup>, select<sup>p564</sup>, textarea<sup>p575</sup>, form-associated custom elements<sup>p755</sup>

# 4.10.3 The form element §P51

### Categories<sup>p144</sup>:

Flow content<sup>p147</sup>. Palpable content<sup>p148</sup>.

# Contexts in which this element can be used<sup>p144</sup>:

Where <u>flow content  $p^{147}$ </u> is expected.

### Content model<sup>p144</sup>:

Flow content<sup>p147</sup>, but with no form<sup>p510</sup> element descendants.

### Tag omission in text/html<sup>p144</sup>:

Neither tag is omissible.

# Content attributes<sup>p144</sup>:

 $\begin{array}{l} \hline Global attributes^{p152} \\ \hline accept-charset^{p511} & - \ Character encodings to use for form submission^{p623} \\ \hline action^{p598} & - \ URL to use for form submission^{p623} \\ \hline autocomplete^{p512} & - \ Default setting for autofill feature for controls in the form \\ \hline enctype^{p599} & - \ Entry \ list^{p627} \ encoding type to use for form submission^{p623} \\ \hline method^{p598} & - \ Variant to use for form submission^{p623} \\ \hline name^{p511} & - \ Name of form to use in the \ document \ forms^{p135} \ API \\ \hline novalidate^{p599} & - \ Bypass form \ control \ validation \ for \ form \ submission^{p623} \\ \hline target^{p599} & - \ Navigable^{p978} \ for \ form \ submission^{p623} \\ \hline rel^{p512} \end{array}$ 

# Accessibility considerations p145:

For authors. For implementers.

### DOM interface<sup>p145</sup>:

```
[Exposed=Window,
     LegacyOverrideBuiltIns,
     LegacyUnenumerableNamedProperties]
    interface HTMLFormElement : HTMLElement {
       [HTMLConstructor] constructor();
       [CEReactions] attribute DOMString acceptCharset;
       [CEReactions] attribute USVString action;
       [CEReactions] attribute DOMString autocomplete;
       [CEReactions] attribute DOMString enctype;
       [CEReactions] attribute DOMString encoding;
       [CEReactions] attribute DOMString method;
       [CEReactions] attribute DOMString name;
       [CEReactions] attribute boolean noValidate;
       [CEReactions] attribute DOMString target;
       [CEReactions] attribute DOMString rel;
       [SameObject, PutForwards=value] readonly attribute DOMTokenList relList;
       [SameObject] readonly attribute HTMLFormControlsCollection elements;
       readonly attribute unsigned long length;
      getter Element (unsigned long index);
      getter (RadioNodeList or Element) (DOMString name);
      undefined submit();
      undefined requestSubmit(optional HTMLElement? submitter = null);
       [CEReactions] undefined reset();
      boolean checkValidity();
      boolean reportValidity();
    };
```

The <u>form<sup>p510</sup></u> element <u>represents<sup>p139</sup></u> a <u>hyperlink<sup>p299</sup></u> that can be manipulated through a collection of <u>form-associated elements<sup>p510</sup></u>, some of which can represent editable values that can be submitted to a server for processing.

The accept-charset attribute gives the character encodings that are to be used for the submission. If specified, the value must be an ASCII case-insensitive match for "UTF-8". [ENCODING]<sup>p1458</sup>

The name attribute represents the  $form^{p510}$ 's name within the  $forms^{p135}$  collection. The value must not be the empty string, and the value must be unique amongst the  $form^{p510}$  elements in the  $forms^{p135}$  collection that it is in, if any.

The **autocomplete** attribute is an <u>enumerated attribute<sup>p74</sup></u> with the following keywords and states:

Keyword	State	Brief description
on		Form controls will have their <u>autofill field name<sup>p606</sup></u> set to "on <sup>p602</sup> " by default.
off	off	Form controls will have their <u>autofill field name<sup>p606</sup></u> set to " <u>off<sup>p601</sup></u> " by default.

The attribute's missing value default<sup>p74</sup> and invalid value default<sup>p74</sup> are both the on<sup>p512</sup> state.

The <u>action<sup>p598</sup></u>, <u>enctype<sup>p599</sup></u>, <u>method<sup>p598</sup></u>, <u>novalidate<sup>p599</sup></u>, and <u>target<sup>p599</sup></u> attributes are <u>attributes for form submission<sup>p597</sup></u>.

The **rel** attribute on <u>form<sup>p510</sup></u> elements controls what kinds of links the elements create. The attribute's value must be a <u>unordered set</u> of <u>unique space-separated tokens<sup>p93</sup></u>. The <u>allowed keywords and their meanings<sup>p310</sup></u> are defined in an earlier section.

<u>rel<sup>p512</sup></u>'s <u>supported tokens</u> are the keywords defined in <u>HTML link types<sup>p310</sup></u> which are allowed on <u>form<sup>p510</sup></u> elements, impact the processing model, and are supported by the user agent. The possible <u>supported tokens</u> are <u>noreferrer<sup>p322</sup></u>, <u>noopener<sup>p321</sup></u>, and <u>opener<sup>p322</sup></u>. <u>rel<sup>p512</sup></u>'s <u>supported tokens</u> must only include the tokens from this list that the user agent implements the processing model for.

# For web developers (non-normative)

# form.elements<sup>p513</sup>

Returns an <u>HTMLFormControlsCollection<sup>p111</sup></u> of the form controls in the form (excluding image buttons for historical reasons).

# form.length<sup>p513</sup>

Returns the number of form controls in the form (excluding image buttons for historical reasons).

## form[index]

Returns the *index*th element in the form (excluding image buttons for historical reasons).

### form[name]

Returns the form control (or, if there are several, a <u>RadioNodeList<sup>p111</sup></u> of the form controls) in the form with the given ID or <u>name<sup>p595</sup></u> (excluding image buttons for historical reasons); or, if there are none, returns the <u>img<sup>p343</sup></u> element with the given ID.

Once an element has been referenced using a particular name, that name will continue being available as a way to reference that element in this method, even if the element's actual ID or name<sup>p595</sup> changes, for as long as the element remains in the <u>tree</u>.

If there are multiple matching items, then a <u>RadioNodeList<sup>p111</sup></u> object containing all those elements is returned.

## form.submit<sup>p514</sup>()

Submits the form, bypassing interactive constraint validation p619 and without firing a submit p1452 event.

# form.requestSubmit<sup>p514</sup>([ submitter ])

Requests to submit the form. Unlike <u>submit()</u><sup>p514</sup>, this method includes <u>interactive constraint validation</u><sup>p619</sup> and firing a <u>submit</u><sup>p1452</sup> event, either of which can cancel submission.

The *submitter* argument can be used to point to a specific <u>submit button<sup>p510</sup></u>, whose <u>formaction<sup>p598</sup></u>, <u>formenctype<sup>p599</sup></u>, <u>formenctype<sup>p599</sup></u>, and <u>formtarget<sup>p599</sup></u> attributes can impact submission. Additionally, the submitter will be included when <u>constructing the entry list<sup>p628</sup></u> for submission; normally, buttons are excluded.

# $form. \underline{reset}^{p514}$ ()

Resets the form.

# form.checkValidity<sup>p514</sup>()

Returns true if the form's controls are all valid; otherwise, returns false.

# form.reportValidity<sup>p514</sup>()

Returns true if the form's controls are all valid; otherwise, returns false and informs the user.

The **autocomplete** IDL attribute must reflect<sup>p102</sup> the content attribute of the same name, limited to only known values<sup>p103</sup>.

The name and rel IDL attributes must reflect<sup>p102</sup> the content attribute of the same name.

The **acceptCharset** IDL attribute must reflect<sup>p102</sup> the accept-charset<sup>p511</sup> content attribute.

The **rellist** IDL attribute must  $reflect^{p102}$  the <u>rel<sup>p512</sup></u> content attribute.

The **elements** IDL attribute must return an <u>HTMLFormControlsCollection<sup>p111</sup></u> rooted at the <u>form<sup>p510</sup></u> element's <u>root</u>, whose filter matches <u>listed elements<sup>p510</sup></u> whose form <u>owner<sup>p593</sup></u> is the <u>form<sup>p510</sup></u> element, with the exception of <u>input<sup>p517</sup></u> elements whose <u>type<sup>p519</sup></u> attribute is in the <u>Image Button<sup>p543</sup></u> state, which must, for historical reasons, be excluded from this particular collection.

The **length** IDL attribute must return the number of nodes represented by the elements  $p^{513}$  collection.

The <u>supported property indices</u> at any instant are the indices supported by the object returned by the <u>elements</u><sup>p513</sup> attribute at that instant.

To <u>determine the value of an indexed property</u> for a <u>form<sup>p510</sup></u> element, the user agent must return the value returned by the <u>item</u> method on the <u>elements</u><sup>p513</sup> collection, when invoked with the given index as its argument.

Each <u>form<sup>p510</sup></u> element has a mapping of names to elements called the **past names map**. It is used to persist names of controls even when they change names.

The supported property names consist of the names obtained from the following algorithm, in the order obtained from this algorithm:

- 1. Let *sourced names* be an initially empty ordered list of tuples consisting of a string, an element, a source, where the source is either *id*, *name*, or *past*, and, if the source is *past*, an age.
- For each <u>listed element<sup>p510</sup></u> candidate whose <u>form owner<sup>p593</sup></u> is the <u>form<sup>p510</sup></u> element, with the exception of any <u>input<sup>p517</sup></u> elements whose <u>type<sup>p519</sup></u> attribute is in the <u>Image Button<sup>p543</sup></u> state:
  - If candidate has an id<sup>p152</sup> attribute, add an entry to sourced names with that id<sup>p152</sup> attribute's value as the string, candidate as the element, and id as the source.
  - 2. If *candidate* has a <u>name<sup>p595</sup></u> attribute, add an entry to *sourced names* with that <u>name<sup>p595</sup></u> attribute's value as the string, *candidate* as the element, and *name* as the source.
- 3. For each img<sup>p343</sup> element *candidate* whose form owner<sup>p593</sup> is the form<sup>p510</sup> element:
  - If candidate has an id<sup>p152</sup> attribute, add an entry to sourced names with that id<sup>p152</sup> attribute's value as the string, candidate as the element, and id as the source.
  - If candidate has a name<sup>p1407</sup> attribute, add an entry to sourced names with that name<sup>p1407</sup> attribute's value as the string, candidate as the element, and name as the source.
- 4. For each entry past entry in the past names map<sup>p513</sup> add an entry to sourced names with the past entry's name as the string, past entry's element as the element, past as the source, and the length of time past entry has been in the past names map<sup>p513</sup> as the age.
- 5. Sort *sourced names* by <u>tree order</u> of the element entry of each tuple, sorting entries with the same element by putting entries whose source is *id* first, then entries whose source is *name*, and finally entries whose source is *past*, and sorting entries with the same element and source by their age, oldest first.
- 6. Remove any entries in *sourced names* that have the empty string as their name.
- 7. Remove any entries in sourced names that have the same name as an earlier entry in the map.
- 8. Return the list of names from *sourced names*, maintaining their relative order.

To determine the value of a named property name for a form<sup>p510</sup> element, the user agent must run the following steps:

- Let candidates be a live<sup>p46</sup> RadioNodeList<sup>p111</sup> object containing all the listed elements<sup>p510</sup>, whose form owner<sup>p593</sup> is the form<sup>p510</sup> element, that have either an id<sup>p152</sup> attribute or a name<sup>p595</sup> attribute equal to name, with the exception of input<sup>p517</sup> elements whose type<sup>p519</sup> attribute is in the Image Button<sup>p543</sup> state, in tree order.
- If candidates is empty, let candidates be a live<sup>p46</sup> RadioNodeList<sup>p111</sup> object containing all the img<sup>p343</sup> elements, whose form owner<sup>p593</sup> is the form<sup>p510</sup> element, that have either an id<sup>p152</sup> attribute or a name<sup>p1407</sup> attribute equal to name, in tree order.
- If candidates is empty, name is the name of one of the entries in the <u>form<sup>p510</sup></u> element's <u>past names map<sup>p513</sup></u>: return the object associated with name in that map.
- 4. If *candidates* contains more than one node, return *candidates*.
- Otherwise, candidates contains exactly one node. Add a mapping from name to the node in candidates in the <u>form<sup>p510</sup></u> element's <u>past names map<sup>p513</sup></u>, replacing the previous entry with the same name, if any.

#### 6. Return the node in candidates.

If an element listed in a <u>form<sup>p510</sup></u> element's <u>past names map<sup>p513</sup></u> changes <u>form owner<sup>p593</sup></u>, then its entries must be removed from that map.

The submit() method steps are to submit<sup>p624</sup> this from this, with submitted from submit() method<sup>p624</sup> set to true.

The requestSubmit(submitter) method, when invoked, must run the following steps:

- 1. If *submitter* is not null, then:
  - 1. If *submitter* is not a <u>submit button<sup>p510</sup></u>, then throw a <u>TypeError</u>.
  - 2. If submitter's form owner<sup>p593</sup> is not this form<sup>p510</sup> element, then throw a <u>"NotFoundError" DOMException</u>.
- 2. Otherwise, set *submitter* to this  $form^{p510}$  element.
- 3. <u>Submit<sup>p624</sup></u> this <u>form<sup>p510</sup></u> element, from *submitter*.

The **reset()** method, when invoked, must run the following steps:

- 1. If the  $form^{p510}$  element is marked as *locked for reset*<sup>p514</sup>, then return.
- 2. Mark the  $form^{p510}$  element as **locked for reset**.
- 3. Reset  $p^{632}$  the form  $p^{510}$  element.
- 4. Unmark the <u>form<sup>p510</sup></u> element as <u>locked for reset<sup>p514</sup></u>.

If the **checkValidity()** method is invoked, the user agent must <u>statically validate the constraints<sup>p619</sup></u> of the <u>form<sup>p510</sup></u> element, and return true if the constraint validation return a *positive* result, and false if it returned a *negative* result.

If the **reportValidity()** method is invoked, the user agent must interactively validate the constraints<sup>p619</sup> of the form<sup>p510</sup> element, and return true if the constraint validation return a *positive* result, and false if it returned a *negative* result.

#### Example

This example shows two search forms:

```
<form action="https://www.google.com/search" method="get">
<label>Google: <input type="search" name="q"></label> <input type="submit" value="Search...">
</form>
<form action="https://www.bing.com/search" method="get">
<label>Bing: <input type="search" name="q"></label> <input type="submit" value="Search...">
</form>
```

# 4.10.4 The label element §<sup>p51</sup>

# Categories<sup>p144</sup>:

Elow content<sup>p147</sup>. Phrasing content<sup>p148</sup>. Interactive content<sup>p148</sup>. Palpable content<sup>p148</sup>.

# Contexts in which this element can be used<sup>p144</sup>:

Where phrasing content<sup>p148</sup> is expected.

# Content model<sup>p144</sup>:

Phrasing content<sup>p148</sup>, but with no descendant labelable elements<sup>p510</sup> unless it is the element's labeled control<sup>p515</sup>, and no descendant label<sup>p514</sup> elements.

## Tag omission in text/html<sup>p144</sup>:

Neither tag is omissible.

#### Content attributes p144:

Global attributes<sup>p152</sup>

 $for^{p515}$  — Associate the label with form control

## Accessibility considerations<sup>p145</sup>:

For authors. For implementers.

## DOM interface<sup>p145</sup>:

```
(DL [Exposed=Window]
interface HTMLLabelElement : HTMLElement {
  [HTMLConstructor] constructor();
  readonly attribute HTMLFormElement? form;
  [CEReactions] attribute DOMString htmlFor;
  readonly attribute HTMLElement? control;
 };
```

The <u>label<sup>p514</sup></u> element <u>represents<sup>p139</sup></u> a caption in a user interface. The caption can be associated with a specific form control, known as the <u>label<sup>p514</sup></u> element's **labeled control**, either using the <u>for<sup>p515</sup></u> attribute, or by putting the form control inside the <u>label<sup>p514</sup></u> element itself.

Except where otherwise specified by the following rules, a <u>label<sup>p514</sup></u> element has no <u>labeled control<sup>p515</sup></u>.

The **for** attribute may be specified to indicate a form control with which the caption is to be associated. If the attribute is specified, the attribute's value must be the ID of a labelable element<sup>p510</sup> in the same tree as the label<sup>p514</sup> element. If the attribute is specified and there is an element in the tree whose ID is equal to the value of the **for**<sup>p515</sup> attribute, and the first such element in tree order is a labelable element<sup>p510</sup>, then that element is the label<sup>p514</sup> element's labeled control<sup>p515</sup>.

If the  $for^{p515}$  attribute is not specified, but the <u>label<sup>p514</sup></u> element has a <u>labelable element<sup>p510</sup></u> descendant, then the first such descendant in tree order is the <u>label<sup>p514</sup></u> element's <u>labeled control<sup>p515</sup></u>.

The <u>label<sup>p514</sup></u> element's exact default presentation and behavior, in particular what its <u>activation behavior</u> might be, if anything, should match the platform's label behavior. The <u>activation behavior</u> of a <u>label<sup>p514</sup></u> element for events targeted at <u>interactive</u> <u>content<sup>p148</sup></u> descendants of a <u>label<sup>p514</sup></u> element, and any descendants of those <u>interactive content<sup>p148</sup></u> descendants, must be to do nothing.

## Note

*Form-associated custom elements<sup>p755</sup> are labelable elements<sup>p510</sup>, so for user agents where the label<sup>p514</sup> element's activation behavior impacts the labeled control<sup>p515</sup>, both built-in and custom elements will be impacted.* 

## Example

For example, on platforms where clicking a label activates the form control, clicking the <u>label<sup>p514</sup></u> in the following snippet could trigger the user agent to <u>fire a click event<sup>p1129</sup></u> at the <u>input<sup>p517</sup></u> element, as if the element itself had been triggered by the user:

<label><input type=checkbox name=lost> Lost</label>

Similarly, assuming my-checkbox was declared as a form-associated custom element<sup>p755</sup> (like in this example<sup>p746</sup>), then the code

<label><my-checkbox name=lost></my-checkbox> Lost</label>

would have the same behavior, firing a click event pli29 at the my-checkbox element.

On other platforms, the behavior in both cases might be just to focus the control, or to do nothing.

#### Example

The following example shows three form controls each with a label, two of which have small text showing the right format for users to use.

```
<label>Full name: <input name=fn> <small>Format: First Last</small></label> <label>Age: <input name=age type=number min=0></label> <label>Post code: <input name=pc> <small>Format: AB12 3CD</small></label>
```

#### For web developers (non-normative)

## label.<u>control<sup>p516</sup></u>

Returns the form control that is associated with this element.

## label.form<sup>p516</sup>

Returns the <u>form owner<sup>p593</sup></u> of the form control that is associated with this element.

Returns null if there isn't one.

The **htmlFor** IDL attribute must <u>reflect<sup>p102</sup></u> the <u>for</u><sup>p515</sup> content attribute.

The **control** IDL attribute must return the <u>label<sup>p514</sup></u> element's <u>labeled control<sup>p515</sup></u>, if any, or null if there isn't one.

The **form** IDL attribute must run the following steps:

- 1. If the <u>label<sup>p514</sup></u> element has no <u>labeled control<sup>p515</sup></u>, then return null.
- 2. If the <u>label<sup>p514</sup></u> element's <u>labeled control<sup>p515</sup></u> is not a <u>form-associated element<sup>p510</sup></u>, then return null.
- 3. Return the <u>label<sup>p514</sup></u> element's <u>labeled control<sup>p515</sup></u>'s <u>form owner<sup>p593</sup></u> (which can still be null).

# Note

The form<sup>p516</sup> IDL attribute on the <u>label<sup>p514</sup></u> element is different from the <u>form<sup>p593</sup></u> IDL attribute on <u>listed<sup>p510</sup></u> form-associated elements<sup>p510</sup>, and the <u>label<sup>p514</sup></u> element does not have a <u>form<sup>p593</sup></u> content attribute.

#### For web developers (non-normative)

# control.labels<sup>p516</sup>

Returns a NodeList of all the label<sup>p514</sup> elements that the form control is associated with.

Labelable elements<sup>p510</sup> and all input<sup>p517</sup> elements have a live<sup>p46</sup> NodeList object associated with them that represents the list of labelable elements, in tree order, whose labeled control<sup>p515</sup> is the element in question. The **labels** IDL attribute of labelable elements<sup>p510</sup> that are not form-associated custom elements<sup>p755</sup>, and the labels<sup>p516</sup> IDL attribute of input<sup>p517</sup> elements, on getting, must return that NodeList object, and that same value must always be returned, unless this element is an input<sup>p517</sup> element whose type<sup>p519</sup> attribute is in the Hidden<sup>p523</sup> state, in which case it must instead return null.

Form-associated custom elements<sup>p755</sup> don't have a labels<sup>p516</sup> IDL attribute. Instead, their ElementInternals<sup>p766</sup> object has a labels IDL attribute. On getting, it must throw a "NotSupportedError" DOMException if the target element<sup>p766</sup> is not a form-associated custom element<sup>p755</sup>. Otherwise, it must return that NodeList object, and that same value must always be returned.

#### Example

This (non-conforming) example shows what happens to the <u>NodeList</u> and what <u>labels<sup>p516</sup></u> returns when an <u>input<sup>p517</sup></u> element has its <u>type<sup>p519</sup></u> attribute changed.

```
<!doctype html>
<label><input></label>
<script>
const input = document.querySelector('input');
const labels = input.labels;
console.assert(labels.length === 1);
input.type = 'hidden';
console.assert(labels.length === 0); // the input is no longer the label's labeled control
console.assert(input.labels === null);
```

/ MDN

```
input.type = 'checkbox';
console.assert(labels.length === 1); // the input is once again the label's <u>labeled control</u>
console.assert(input.labels === labels); // same value as returned originally
</script>
```

4.10.5	i ne	ιπρυτ	element	800-
		-		7

## Categories<sup>p144</sup>:

Flow content<sup>p147</sup>.

Phrasing content<sup>p148</sup>.

If the <u>type<sup>p519</sup></u> attribute is *not* in the <u>Hidden<sup>p523</sup></u> state: Interactive content<sup>p148</sup>.

If the <u>type<sup>p519</sup></u> attribute is *not* in the Hidden<sup>p523</sup> state: Listed<sup>p510</sup>, labelable<sup>p510</sup>, submittable<sup>p510</sup>, resettable<sup>p510</sup>, and autocapitalize-inheriting<sup>p510</sup> form-associated element<sup>p510</sup>.

If the <u>type<sup>p519</sup></u> attribute is in the <u>Hidden<sup>p523</sup></u> state: <u>Listed<sup>p510</sup></u>, <u>submittable<sup>p510</sup></u>, <u>resettable<sup>p510</sup></u>, and <u>autocapitalize-inheriting<sup>p510</sup></u> form-associated element<sup>p510</sup>.

If the type  $p^{519}$  attribute is not in the Hidden  $p^{523}$  state: Palpable content  $p^{148}$ .

# Contexts in which this element can be used<sup>p144</sup>:

Where <u>phrasing content</u><sup>p148</sup> is expected.

# Content model<sup>p144</sup>:

Nothing<sup>p146</sup>.

# Tag omission in text/html<sup>p144</sup>:

No end tag<sup>p1243</sup>.

# Content attributes p144:

Global attributes<sup>p152</sup> accept<sup>p540</sup> — Hint for expected file type in file upload controls<sup>p540</sup> alt<sup>p543</sup> — Replacement text for use when images are not available autocomplete<sup>p600</sup> — Hint for form autofill feature  $\frac{checked^{p521}}{2}$  — Whether the control is checked dirname<sup>p596</sup> — Name of form control to use for sending the element's directionality<sup>p158</sup> in form submission<sup>p623</sup> disabled<sup>p597</sup> — Whether the form control is disabled form<sup>p593</sup> — Associates the element with a form<sup>p510</sup> element <u>formaction<sup>p598</sup></u> – <u>URL</u> to use for <u>form submission<sup>p623</sup></u> <u>formenctype<sup>p599</sup></u> — Entry list<sup>p627</sup> encoding type to use for <u>form submission<sup>p623</sup></u> <u>formmethod</u><sup>p598</sup> — Variant to use for <u>form submission</u><sup>p623</sup> formnovalidate<sup>p599</sup> — Bypass form control validation for form submission<sup>p623</sup> formtarget<sup>p599</sup> — Navigable<sup>p978</sup> for form submission<sup>p623</sup> height P474 — Vertical dimension <u>list<sup>p553</sup></u> — List of autocomplete options max<sup>p551</sup> — Maximum value maxlength<sup>p546</sup> — Maximum length of value min<sup>p551</sup> — Minimum value <u>minlength<sup>p546</sup></u> — Minimum <u>length</u> of value multiple<sup>p549</sup> — Whether to allow multiple values <u>name  $p^{595}$ </u> — Name of the element to use for <u>form submission  $p^{623}$ </u> and in the <u>form.elements  $p^{513}$  API</u> pattern<sup>p549</sup> — Pattern to be matched by the form control's value placeholder<sup>p555</sup> — User-visible label to be placed within the form control popovertarget <sup>p886</sup> — Targets a popover element to toggle, show, or hide popovertargetaction<sup>p887</sup> — Indicates whether a targeted popover element is to be toggled, shown, or hidden <u>readonly  $p^{547}$ </u> — Whether to allow the value to be edited by the user <u>required  $p^{548}$ </u> — Whether the control is required for <u>form submission  $p^{623}$ </u> size<sup>p547</sup> — Size of the control src<sup>p543</sup> — Address of the resource  $step^{p552}$  — Granularity to be matched by the form control's value

type<sup>p519</sup> — Type of form control value<sup>p521</sup> — Value of the form control width<sup>p474</sup> — Horizontal dimension Also, the title<sup>p550</sup> attribute has special semantics<sup>p550</sup> on this element: Description of pattern (when used with pattern<sup>p549</sup>

# attribute)

# Accessibility considerations<sup>p145</sup>:

type<sup>p519</sup> attribute in the <u>Hidden<sup>p523</sup></u> state: for authors; for implementers. type  $p^{519}$  attribute in the Text  $p^{524}$  state: for authors; for implementers. type<sup>p519</sup> attribute in the Search<sup>p524</sup> state: for authors; for implementers. type<sup>p519</sup> attribute in the Telephone<sup>p524</sup> state: for authors; for implementers. type  $p^{519}$  attribute in the <u>URL  $p^{525}$ </u> state: for authors; for implementers. type<sup>p519</sup> attribute in the Email<sup>p526</sup> state: for authors; for implementers. type<sup>p519</sup> attribute in the Password<sup>p528</sup> state: for authors; for implementers. type<sup>p519</sup> attribute in the Date<sup>p528</sup> state: for authors; for implementers. type<sup>p519</sup> attribute in the Month<sup>p529</sup> state: for authors; for implementers. type<sup>p519</sup> attribute in the <u>Week<sup>p530</sup></u> state: <u>for authors</u>; <u>for implementers</u>. <u>type<sup>p519</sup></u> attribute in the <u>Time<sup><math>p531</sup></u> state: <u>for authors</u>; <u>for implementers</u>.</u></sup></u></sup> type<sup>p519</sup> attribute in the Local Date and Time<sup>p532</sup> state: for authors; for implementers. type<sup>p519</sup> attribute in the Number<sup>p533</sup> state: for authors; for implementers. <u>type  $p^{519}$ </u> attribute in the <u>Range  $p^{535}$ </u> state: <u>for authors</u>; <u>for implementers</u>. type  $p^{519}$  attribute in the Color  $p^{537}$  state: for authors; for implementers. type<sup>p519</sup> attribute in the <u>Checkbox<sup>p538</sup></u> state: <u>for authors</u>; <u>for implementers</u>. type<sup>p519</sup> attribute in the Radio Button<sup>p539</sup> state: for authors; for implementers. type  $p^{519}$  attribute in the File Upload  $p^{540}$  state: for authors; for implementers. type<sup>p519</sup> attribute in the <u>Submit Button<sup>p542</sup></u> state: <u>for authors</u>; <u>for implementers</u>. type<sup>p519</sup> attribute in the Image Button<sup>p543</sup> state: for authors; for implementers. type<sup>p519</sup> attribute in the <u>Reset Button<sup>p545</sup></u> state: <u>for authors</u>; <u>for implementers</u>. type<sup>p519</sup> attribute in the Button<sup>p545</sup> state: for authors; for implementers.

# DOM interface<sup>p145</sup>:

_[Exposed=Window]
<pre>interface HTMLInputElement : HTMLElement {</pre>
[HTMLConstructor] constructor();
[CEReactions] attribute DOMString accept;
[CEReactions] attribute DOMString alt;
[CEReactions] attribute DOMString autocomplete;
[CEReactions] attribute boolean defaultChecked;
attribute boolean <u>checked;</u>
[CEReactions] attribute DOMString <u>dirName;</u>
[CEReactions] attribute boolean disabled;
readonly attribute

```
[CEReactions] attribute boolean required;
  [CEReactions] attribute unsigned long size;
  [CEReactions] attribute USVString src;
  [CEReactions] attribute DOMString step;
  [CEReactions] attribute DOMString type;
  [CEReactions] attribute DOMString defaultValue;
  [CEReactions] attribute [LegacyNullToEmptyString] DOMString value;
  attribute object? valueAsDate;
 attribute unrestricted double valueAsNumber;
  [CEReactions] attribute unsigned long width;
 undefined stepUp(optional long n = 1);
 undefined stepDown(optional long n = 1);
  readonly attribute boolean willValidate;
  readonly attribute <a>ValidityState</a> validity;
  readonly attribute DOMString validationMessage;
 boolean checkValidity();
 boolean reportValidity();
 undefined setCustomValidity(DOMString error);
  readonly attribute NodeList? labels;
 undefined select();
 attribute unsigned long? selectionStart;
 attribute unsigned long? selectionEnd;
 attribute DOMString? selectionDirection;
 undefined setRangeText(DOMString replacement);
 undefined setRangeText(DOMString replacement, unsigned long start, unsigned long end, optional
SelectionMode selectionMode = "preserve");
 undefined setSelectionRange(unsigned long start, unsigned long end, optional DOMString
direction);
 undefined showPicker();
 // also has obsolete members
};
HTMLInputElement includes PopoverInvokerElement;
```

The  $input^{p517}$  element represents <sup>p139</sup> a typed data field, usually with a form control to allow the user to edit the data.

.

State	te Data type					
Hidden <sup>p523</sup>	An arbitrary string	n/a				
Text <sup>p524</sup>	Text with no line breaks	A text control				
Search <sup>p524</sup>	Text with no line breaks	Search control				
Telephone <sup>p524</sup>	Text with no line breaks	A text control				
URL <sup>p525</sup>	An absolute URL	A text control				
Email <sup>p526</sup>	An email address or list of email addresses	A text control				
Password <sup>p528</sup>	Text with no line breaks (sensitive information)	A text control that obscures data entry				
Date <sup>p528</sup>	A date (year, month, day) with no time zone	A date control				
Month <sup>p529</sup>	A date consisting of a year and a month with no time zone	A month control				
Week <sup>p530</sup>	A date consisting of a week-year number and a week number with no time zone	A week control				
Time <sup>p531</sup>	A time (hour, minute, seconds, fractional seconds) with no time zone	A time control				
Local Date and Time <sup>p532</sup>	A date and time (year, month, day, hour, minute, second, fraction of a second) with no time zone	A date and time control				
Number <sup>p533</sup>	A numerical value	A text control or spinner				
	Hidden <sup>p523</sup> Text <sup>p524</sup> Search <sup>p524</sup> Telephone <sup>p524</sup> URL <sup>p525</sup> Email <sup>p526</sup> Password <sup>p528</sup> Date <sup>p528</sup> Month <sup>p529</sup> Week <sup>p530</sup> Time <sup>p531</sup> Local Date and Time <sup>p532</sup>	HiddenPS23An arbitrary stringTextText with no line breaksSearchText with no line breaksSearchText with no line breaksTelephoneText with no line breaksURLText with no line breaksURLAn absolute URLEmailAn email address or list of email addressesPasswordText with no line breaks (sensitive information)DatePS28A date (year, month, day) with no time zoneMonthA date consisting of a year and a month with no time zoneWeekA time (hour, minute, seconds, fractional seconds) with no time zoneLocal Date and TimeA date and time (year, month, day, hour, minute, second, fraction of a second) with no time zone				

The **type** attribute controls the data type (and associated control) of the element. It is an <u>enumerated attribute<sup>p74</sup></u> with the following keywords and states:

Keyword	State	Data type	Control type
			control
range	Range <sup>p535</sup>	A numerical value, with the extra semantic that the exact value is not important	A slider control or similar
color	Color <sup>p537</sup>	An sRGB color with 8-bit red, green, and blue components	A color picker
checkbox	Checkbox <sup>p538</sup>	A set of zero or more values from a predefined list	A checkbox
radio	Radio Button <sup>p539</sup>	An enumerated value	A radio button
file	File Upload <sup>p540</sup>	Zero or more files each with a MIME_type and optionally a filename	A label and a button
submit	Submit Button <sup>p542</sup>	An enumerated value, with the extra semantic that it must be the last value selected and initiates form submission	A button
image	Image Button <sup>p543</sup>	A coordinate, relative to a particular image's size, with the extra semantic that it must be the last value selected and initiates form submission	Either a clickable image, or a button
reset	Reset Button	n/a	A button
button	Button <sup>p545</sup>	n/a	A button

The attribute's missing value default<sup>p74</sup> and invalid value default<sup>p74</sup> are both the Text<sup>p524</sup> state.

Which of the accept<sup>p540</sup>, alt<sup>p543</sup>, autocomplete<sup>p600</sup>, checked<sup>p521</sup>, dirname<sup>p596</sup>, formaction<sup>p598</sup>, formenctype<sup>p599</sup>, formmethod<sup>p598</sup>, formnovalidate<sup>p599</sup>, formatetod<sup>p599</sup>, height<sup>p474</sup>, list<sup>p553</sup>, max<sup>p551</sup>, maxlength<sup>p546</sup>, min<sup>p551</sup>, minlength<sup>p546</sup>, multiple<sup>p549</sup>, pattern<sup>p549</sup>, placeholder<sup>p555</sup>, readonly<sup>p547</sup>, required<sup>p548</sup>, size<sup>p547</sup>, src<sup>p543</sup>, step<sup>p552</sup>, and width<sup>p474</sup> content attributes, the checked<sup>p557</sup>, files<sup>p557</sup>, valueAsNumber<sup>p558</sup>, and list<sup>p559</sup> IDL attributes, the select()<sup>p615</sup> method, the selectionStart<sup>p615</sup>, selectionEnd<sup>p615</sup>, and selectionDirection<sup>p615</sup>, IDL attributes, the setRangeText()<sup>p616</sup> and setSelectionRange()<sup>p615</sup> methods, the stepUp()<sup>p558</sup> and stepDown()<sup>p558</sup> methods, and the input and change<sup>p1451</sup> events **apply** to an input<sup>p517</sup> element depends on the state of its type<sup>p519</sup> attribute. The subsections that define each type also clearly define in normative "bookkeeping" sections which of these feature apply, and which **do not apply**, to each type. The behavior of these features depends on whether they apply or not, as defined in their various sections (q.v. for content attributes<sup>p546</sup>, for APIs<sup>p556</sup>, for events<sup>p560</sup>).

The following table is non-normative and summarizes which of those content attributes, IDL attributes, methods, and events <u>apply</u><sup>p520</sup> to each state:

	Hidden <sup>p523</sup>	Text <sup>p524</sup> , Search <sup>p524</sup>		Email <sup>p526</sup>	Password <sup>p528</sup>	Date <sup>p528</sup> , Month <sup>p529</sup> , Week <sup>p530</sup> , Time <sup>p531</sup>	Local Date and Time <sup>p532</sup>		Range <sup>p535</sup>	<u>Color<sup>p537</sup></u>	Checkbox <sup>p538</sup> , Radio Button <sup>p539</sup>
Content attributes			·	·	<u>.</u>	· · · · · · · · · · · · · · · · · · ·	·	<u>.</u>	<u>.</u>	·	<b></b>
accept <sup>p540</sup>		•									
alt <sup>p543</sup>		•	•				•			•	
autocomplete <sup>p600</sup>	Yes	Yes	Yes	Yes	Yes	Yes	Yes	Yes	Yes	Yes	•
checked <sup>p521</sup>		•	•			•	· ·		•	•	Yes
dirname <sup>p596</sup>	Yes	Yes	Yes	Yes	Yes						
formaction <sup>p598</sup>		•	•				•			•	
formenctype <sup>p599</sup>		•	•				•			•	
formmethod <sup>p598</sup>		•	•				•			•	
<pre>formnovalidate<sup>p599</sup></pre>		•	•				•			•	
formtarget <sup>p599</sup>		•	•								
height <sup>p474</sup>						•					
list <sup>p553</sup>		Yes	Yes	Yes		Yes	Yes	Yes	Yes	Yes	
max <sup>p551</sup>		•	•	•		Yes	Yes	Yes	Yes	•	
maxlength <sup>p546</sup>	•	Yes	Yes	Yes	Yes	·	·	•	•		
min <sup>p551</sup>	•	•	•	•		Yes	Yes	Yes	Yes		
minlength <sup>p546</sup>	•	Yes	Yes	Yes	Yes	·	•		•		
multiple <sup>p549</sup>	•	•	•	Yes		•					
pattern <sup>p549</sup>	•	Yes	Yes	Yes	Yes	•					
placeholder <sup>p555</sup>	•	Yes	Yes	Yes	Yes	•		Yes	•		
popovertarget <sup>p886</sup>	•	•	•	•		•					
popovertargetaction <sup>p887</sup>		•		•		•					
readonly <sup>p547</sup>	•	Yes	Yes	Yes	Yes	Yes	Yes	Yes	•	•	
required <sup>p548</sup>	•	Yes	Yes	Yes	Yes	Yes	Yes	Yes	•	•	Yes
size <sup>p547</sup>		Yes	Yes	Yes	Yes	· ·	•			•	
src <sup>p543</sup>		· ·		· ·			· ·			· ·	

	Hidden <sup>p523</sup>	Text <sup>p524</sup> , Search <sup>p524</sup>	Telephone <sup>p524</sup> , <u>URL<sup>p525</sup></u>	Email <sup>p526</sup>	Password <sup>p528</sup>	Date <sup>p528</sup> , Month <sup>p529</sup> , Week <sup>p530</sup> , Time <sup>p531</sup>	Local Date and Time <sup>p532</sup>	Number <sup>p533</sup>	Range <sup>p535</sup>	Color <sup>p537</sup>	Checkbox <sup>p538</sup> , Radio Button <sup>p539</sup>
step <sup>p552</sup>						Yes	Yes	Yes	Yes		
width <sup>p474</sup>											
IDL attributes and meth	nods										
checked <sup>p557</sup>	•			•		•	•	•			Yes
files <sup>p557</sup>											
value <sup>p556</sup>	default <sup>p557</sup>	value <sup>p556</sup>	value <sup>p556</sup>	value <sup>p556</sup>	value <sup>p556</sup>	value <sup>p556</sup>	value <sup>p556</sup>	value <sup>p556</sup>	value <sup>p556</sup>	value <sup>p556</sup>	default/on <sup>p557</sup>
valueAsDate <sup>p557</sup>						Yes					
valueAsNumber <sup>p558</sup>						Yes	Yes	Yes	Yes		
list <sup>p559</sup>		Yes	Yes	Yes		Yes	Yes	Yes	Yes	Yes	
<pre>select() p615</pre>		Yes	Yes	Yes†	Yes	Yes†	Yes†	Yes†		Yes†	
<pre>selectionStart<sup>p615</sup></pre>		Yes	Yes		Yes					•	
selectionEnd <sup>p615</sup>		Yes	Yes		Yes					•	
<pre>selectionDirection<sup>p615</sup></pre>		Yes	Yes		Yes						
<pre>setRangeText() p616</pre>		Yes	Yes		Yes					•	
<pre>setSelectionRange() p615</pre>		Yes	Yes		Yes					•	
stepDown() <sup>p558</sup>						Yes	Yes	Yes	Yes	•	
<pre>stepUp() p558</pre>						Yes	Yes	Yes	Yes	•	
Events											
<u>input</u> event		Yes	Yes	Yes	Yes	Yes	Yes	Yes	Yes	Yes	Yes
<u>change<sup>p1451</sup></u> event		Yes	Yes	Yes	Yes	Yes	Yes	Yes	Yes	Yes	Yes

† If the control has no selectable text, the <u>select()<sup>p615</sup></u> method results in a no-op, with no <u>"InvalidStateError" DOMException</u>.

Some states of the  $type^{p519}$  attribute define a value sanitization algorithm.

Each <u>input<sup>p517</sup></u> element has a <u>value<sup>p593</sup></u>, which is exposed by the <u>value<sup>p556</sup></u> IDL attribute. Some states define an **algorithm to convert** a **string to a number**, an **algorithm to convert a number to a string**, an **algorithm to convert a string to a Date object**, and an **algorithm to convert a Date object to a string**, which are used by <u>max<sup>p551</sup></u>, <u>min<sup>p551</sup></u>, <u>step<sup>p552</sup></u>, <u>valueAsDate<sup>p558</sup></u>, <u>valueAsDate<sup>p558</sup></u>, <u>valueAsDate<sup>p558</sup></u>.

An <u>input<sup>p517</sup></u> element's <u>dirty value flag<sup>p593</sup></u> must be set to true whenever the user interacts with the control in a way that changes the <u>value<sup>p593</sup></u>. (It is also set to true when the value is programmatically changed, as described in the definition of the <u>value<sup>p556</sup></u> IDL attribute.)

The **value** content attribute gives the default <u>value<sup>p593</sup></u> of the <u>input<sup>p517</sup></u> element. When the <u>value<sup>p521</sup></u> content attribute is added, set, or removed, if the control's <u>dirty value flag<sup>p593</sup></u> is false, the user agent must set the <u>value<sup>p593</sup></u> of the element to the value of the <u>value<sup>p521</sup></u> content attribute, if there is one, or the empty string otherwise, and then run the current <u>value sanitization algorithm<sup>p521</sup></u>, if one is defined.

Each <u>input <sup>p517</sup></u> element has a <u>checkedness <sup>p593</sup></u>, which is exposed by the <u>checked <sup>p557</sup></u> IDL attribute.

Each <u>input<sup>p517</sup></u> element has a boolean **dirty checkedness flag**. When it is true, the element is said to have a **dirty checkedness**. The <u>dirty checkedness flag<sup>p521</sup></u> must be initially set to false when the element is created, and must be set to true whenever the user interacts with the control in a way that changes the <u>checkedness<sup>p593</sup></u>.

The **checked** content attribute is a <u>boolean attribute<sup>p73</sup></u> that gives the default <u>checkedness<sup>p593</sup></u> of the <u>input<sup>p517</sup></u> element. When the <u>checked<sup>p521</sup></u> content attribute is added, if the control does not have <u>dirty checkedness<sup>p521</sup></u>, the user agent must set the <u>checkedness<sup>p521</sup></u> content attribute is removed, if the control does not have <u>dirty checkedness<sup>p521</sup></u>, the user agent must set the <u>checkedness<sup>p521</sup></u> content attribute is removed, if the control does not have <u>dirty checkedness<sup>p521</sup></u>, the user agent must set the <u>checkedness<sup>p521</sup></u>, the user agent must set the <u>checkedness<sup>p521</sup></u> of the element to false.

The reset algorithm  $p^{632}$  for input  $p^{517}$  elements is to set its user validity  $p^{593}$ , dirty value flag  $p^{593}$ , and dirty checkedness flag  $p^{521}$  back to false, set the value  $p^{593}$  of the element to the value of the value  $p^{521}$  content attribute, if there is one, or the empty string otherwise, set the checkedness  $p^{593}$  of the element to true if the element has a checked  $p^{521}$  content attribute and false if it does not, empty the list of selected files  $p^{540}$ , and then invoke the value sanitization algorithm  $p^{521}$ , if the type  $p^{519}$  attribute's current state defines one.

Each <u>input<sup>p517</sup></u> element can be <u>mutable<sup>p593</sup></u>. Except where otherwise specified, an <u>input<sup>p517</sup></u> element is always <u>mutable<sup>p593</sup></u>. Similarly, except where otherwise specified, the user agent should not allow the user to modify the element's <u>value<sup>p593</sup></u> or <u>checkedness<sup>p593</sup></u>.

# Note

The readonly<sup>p547</sup> attribute can also in some cases (e.g. for the Date<sup>p528</sup></sup> state, but not the Checkbox<sup><math>p538</sup></sup> state) stop an input<sup><math>p517</sup> element from being mutable<sup>p593</sup></sup>.</sup></sup></sup>

The cloning steps for input<sup>p517</sup> elements must propagate the value<sup>p593</sup>, dirty value flag<sup>p593</sup>, checkedness<sup>p593</sup>, and dirty checkedness flag<sup>p521</sup> from the node being cloned to the copy.

The <u>activation behavior</u> for <u>input<sup>p517</sup></u> elements *element*, given *event*, are these steps:

- 1. If element is not <u>mutable<sup>p593</sup></u> and is not in the <u>Checkbox<sup>p538</sup></u> state and is not in the <u>Radio<sup>p539</sup></u> state, then return.
- 2. Run *element*'s **input activation behavior**, if any, and do nothing otherwise.
- 3. Run the popover target attribute activation behavior<sup>p887</sup> on element.

## Note

Recall that an element's <u>activation behavior</u> runs for both user-initiated activations and for synthetic activations (e.g., via el.click()). User agents might also have behaviors for a given control — not specified here — that are triggered only by true user-initiated activations. A common choice is to <u>show the picker</u>, <u>if applicable</u><sup>p559</sup>, for the control. In contrast, the <u>input activation</u> <u>behavior</u><sup>p522</sup> only shows pickers for the special historical cases of the <u>File Upload</u><sup>p540</sup> and <u>Color</u><sup>p537</sup> states.

The legacy-pre-activation behavior for input<sup>p517</sup> elements are these steps:

- If this element's type<sup>p519</sup> attribute is in the <u>Checkbox state<sup>p538</sup></u>, then set this element's <u>checkedness<sup>p593</sup></u> to its opposite value (i.e. true if it is false, false if it is true) and set this element's <u>indeterminate<sup>p523</sup></u> IDL attribute to false.
- If this element's type<sup>p519</sup> attribute is in the Radio Button state<sup>p539</sup>, then get a reference to the element in this element's radio button group<sup>p539</sup> that has its checkedness<sup>p593</sup> set to true, if any, and then set this element's checkedness<sup>p593</sup> to true.

The legacy-canceled-activation behavior for input<sup>p517</sup> elements are these steps:

- If the element's type<sup>p519</sup> attribute is in the <u>Checkbox state<sup>p538</sup></u>, then set the element's <u>checkedness<sup>p593</sup></u> and the element's <u>indeterminate<sup>p523</sup></u> IDL attribute back to the values they had before the <u>legacy-pre-activation behavior</u> was run.
- 2. If this element's type<sup>p519</sup> attribute is in the Radio Button state<sup>p539</sup>, then if the element to which a reference was obtained in the legacy-pre-activation behavior, if any, is still in what is now this element's radio button group<sup>p539</sup>, if it still has one, and if so, setting that element's checkedness<sup>p593</sup> to true; or else, if there was no such element, or that element is no longer in this element's radio button group<sup>p539</sup>, setting this element's checkedness<sup>p593</sup>, or if this element no longer has a radio button group<sup>p539</sup>, setting this element's checkedness<sup>p593</sup> to false.

When an <u>input<sup>p517</sup></u> element is first created, the element's rendering and behavior must be set to the rendering and behavior defined for the <u>type<sup>p519</sup></u> attribute's state, and the <u>value sanitization algorithm<sup>p521</sup></u>, if one is defined for the <u>type<sup>p519</sup></u> attribute's state, must be invoked.

When an <u>input <sup>p517</sup></u> element's <u>type <sup>p519</sup></u> attribute changes state, the user agent must run the following steps:

- If the previous state of the element's <u>type<sup>p519</sup></u> attribute put the <u>value<sup>p556</sup></u> IDL attribute in the <u>value<sup>p556</sup></u> mode, and the element's <u>value<sup>p593</sup></u> is not the empty string, and the new state of the element's <u>type<sup>p519</sup></u> attribute puts the <u>value<sup>p556</sup></u> IDL attribute in either the <u>default<sup>p557</sup></u> mode or the <u>default/on<sup>p557</sup></u> mode, then set the element's <u>value<sup>p521</sup></u> content attribute to the element's <u>value<sup>p593</sup></u>.
- 2. Otherwise, if the previous state of the element's type<sup>p519</sup>/<sub>2</sub> attribute put the value<sup>p556</sup>/<sub>2</sub> IDL attribute in any mode other than the value<sup>p556</sup>/<sub>2</sub> mode, and the new state of the element's type<sup>p519</sup>/<sub>2</sub> attribute puts the value<sup>p556</sup>/<sub>2</sub> IDL attribute in the value<sup>p556</sup>/<sub>2</sub> mode, then set the value<sup>p593</sup>/<sub>2</sub> of the element to the value of the value<sup>p521</sup>/<sub>2</sub> content attribute, if there is one, or the empty string otherwise, and then set the control's dirty value flag<sup>p593</sup>/<sub>2</sub> to false.
- 3. Otherwise, if the previous state of the element's type<sup>p519</sup> attribute put the value<sup>p556</sup> IDL attribute in any mode other than the filename<sup>p557</sup> mode, and the new state of the element's type<sup>p519</sup> attribute puts the value<sup>p556</sup> IDL attribute in the filename<sup>p557</sup> mode, then set the value<sup>p593</sup> of the element to the empty string.

- 4. Update the element's rendering and behavior to the new state's.
- 5. Signal a type change for the element. (The Radio Button<sup>p539</sup> state uses this, in particular.)
- 6. Invoke the <u>value sanitization algorithm<sup>p521</sup></u>, if one is defined for the <u>type<sup>p519</sup></u> attribute's new state.
- 7. Let *previouslySelectable* be true if setRangeText()  $p^{616}$  previously applied  $p^{520}$  to the element, and false otherwise.
- 8. Let *nowSelectable* be true if <u>setRangeText()</u><sup>p616</sup> now <u>applies</u><sup>p520</sup> to the element, and false otherwise.
- If previouslySelectable is false and nowSelectable is true, set the element's text entry cursor position<sup>p613</sup> to the beginning of the text control, and set its selection direction<sup>p614</sup> to "none".

The <u>name<sup>p595</sup></u> attribute represents the element's name. The <u>dirname<sup>p596</sup></u> attribute controls how the element's <u>directionality<sup>p158</sup></u> is submitted. The <u>disabled<sup>p597</sup></u> attribute is used to make the control non-interactive and to prevent its value from being submitted. The <u>form<sup>p593</sup></u> attribute is used to explicitly associate the <u>input<sup>p517</sup></u> element with its <u>form owner<sup>p593</sup></u>. The <u>autocomplete<sup>p600</sup></u> attribute controls how the user agent provides autofill behavior.

The **indeterminate** IDL attribute must initially be set to false. On getting, it must return the last value it was set to. On setting, it must be set to the new value. It has no effect except for changing the appearance of checkbox<sup>p538</sup> controls.

The accept, alt, max, min, multiple, pattern, placeholder, required, size, src, and step IDL attributes must reflect<sup>p102</sup> the respective content attributes of the same name. The dirName IDL attribute must reflect<sup>p102</sup> the dirname<sup>p596</sup> content attribute. The readonly IDL attribute must reflect<sup>p102</sup> the <u>readonly<sup>p547</sup></u> content attribute. The defaultChecked IDL attribute must reflect<sup>p102</sup> the <u>checked<sup>p521</sup></u> content attribute. The defaultValue IDL attribute must reflect<sup>p102</sup> the <u>value<sup>p521</sup></u> content attribute.

The **type** IDL attribute must <u>reflect<sup>p102</sup></u> the respective content attribute of the same name, <u>limited to only known values<sup>p103</sup></u>. The **maxLength** IDL attribute must <u>reflect<sup>p102</sup></u> the <u>maxLength<sup>p546</sup></u> content attribute, <u>limited to only non-negative numbers<sup>p105</sup></u>. The <u>minLength</u> IDL attribute must <u>reflect<sup>p102</sup></u> the <u>minLength<sup>p546</sup></u> content attribute, <u>limited to only non-negative numbers<sup>p105</sup></u>. The <u>minLength</u>

The IDL attributes **width** and **height** must return the rendered width and height of the image, in <u>CSS pixels</u>, if an image is <u>being</u> rendered <sup>p1369</sup>; or else the natural width and height of the image, in <u>CSS pixels</u>, if an image is <u>available <sup>p543</sup></u> but not <u>being rendered <sup>p1369</sup></u>; or else 0, if no image is <u>available <sup>p543</sup></u>. When the <u>input <sup>p517</sup></u> element's <u>type <sup>p519</sup></u> attribute is not in the <u>Image Button <sup>p543</sup></u> state, then no image is <u>available <sup>p543</sup></u>. [CSS] <sup>p1456</sup>

On setting, they must act as if they reflected <sup>p102</sup> the respective content attributes of the same name.

The willValidate<sup>p620</sup>, validity<sup>p621</sup>, and validationMessage<sup>p623</sup> IDL attributes, and the checkValidity()<sup>p622</sup>, reportValidity()<sup>p622</sup>, and setCustomValidity()<sup>p620</sup> methods, are part of the constraint validation API<sup>p620</sup>. The labels<sup>p516</sup> IDL attribute provides a list of the element's label<sup>p514</sup>s. The select()<sup>p615</sup>, selectionStart<sup>p615</sup>, selectionEnd<sup>p615</sup>, selectionDirection<sup>p615</sup>, setRangeText()<sup>p616</sup>, and setSelectionRange()<sup>p615</sup> methods and IDL attributes expose the element's text selection. The disabled<sup>p597</sup>, form<sup>p595</sup>, and name<sup>p595</sup> IDL attributes are part of the element's forms API.

# 4.10.5.1 States of the type<sup>p519</sup> attribute §<sup>p52</sup>

4.10.5.1.1 Hidden state (type=hidden) §<sup>p52</sup>

When an input  $p^{517}$  element's type  $p^{519}$  attribute is in the Hidden  $p^{523}$  state, the rules in this section apply.

The <u>input<sup>p517</sup></u> element <u>represents<sup>p139</sup></u> a value that is not intended to be examined or manipulated by the user.

**Constraint validation**: If an <u>input<sup>p517</sup></u> element's <u>type<sup>p519</sup></u> attribute is in the <u>Hidden<sup>p523</sup></u> state, it is <u>barred from constraint validation<sup>p617</sup></u>.

If the <u>name<sup>p595</sup></u> attribute is present and has a value that is an <u>ASCII case-insensitive</u> match for "<u>charset</u><u>p595</u>", then the element's <u>value<sup>p521</sup></u> attribute must be omitted.

#### **Bookkeeping details**

- ■The <u>autocomplete<sup>p600</sup></u> and <u>dirname<sup>p596</sup></u> content attributes <u>apply<sup>p520</sup></u> to this element.
- ■The <u>value<sup>p556</sup></u> IDL attribute <u>applies<sup>p520</sup></u> to this element and is in mode <u>default<sup>p557</sup></u>.
- ■The following content attributes must not be specified and <u>do not apply<sup>p520</sup></u> to the element: <u>accept<sup>p540</sup></u>, <u>alt<sup>p543</sup></u>, <u>checked<sup>p521</sup></u>, <u>formaction<sup>p598</sup></u>, <u>formenctype<sup>p599</sup></u>, formmethod<sup>p598</sup>, <u>formnovalidate<sup>p599</sup></u>, <u>formtarget<sup>p599</sup></u>, <u>height<sup>p474</sup></u>, <u>list<sup>p553</sup></u>, <u>maxlength<sup>p546</sup></u>, <u>min<sup>p551</sup></u>, <u>minlength<sup>p546</sup></u>, <u>multiple<sup>p549</sup></u>, <u>pattern<sup>p549</sup></u>, <u>placeholder<sup>p555</sup></u>, <u>popovertarget<sup>p806</sup></u>, <u>popovertargetaction<sup>p887</sup></u>, <u>readonly<sup>p547</sup></u>, <u>required<sup>p548</sup></u>, <u>size<sup>p547</sup></u>, <u>stc<sup>p543</sup></u>, <u>stc<sup>p552</sup></u>, <u>and width<sup>p474</sup></u>.
- The following IDL attributes and methods do not apply<sup>p520</sup> to the element: checked<sup>9557</sup>, files<sup>p557</sup>, list<sup>9559</sup>, selectionStart<sup>p615</sup>, selectionEnd<sup>9615</sup>

MDN

selectionDirection<sup>p615</sup>, valueAsDate<sup>p557</sup>, and valueAsNumber<sup>p558</sup> IDL attributes; select()<sup>p615</sup>, setRangeText()<sup>p616</sup>, setSelectionRange()<sup>p615</sup>, stepDown()<sup>p558</sup>, and stepUp()<sup>p558</sup> methods.

■The input and change<sup>p1451</sup> events do not apply<sup>p520</sup>.

## 4.10.5.1.2 Text (type=text) state and Search state (type=search) §P52

When an <u>input<sup>p517</sup></u> element's <u>type<sup>p519</sup></u> attribute is in the <u>Text<sup>p524</sup></u> state or the <u>Search<sup>p524</sup></u> state, the rules in this section apply.

The input<sup>p517</sup> element represents<sup>p139</sup> a one line plain text edit control for the element's value<sup>p593</sup>.

### Note

The difference between the <u>Text<sup>p524</sup></u> state and the <u>Search<sup>p524</sup></u> state is primarily stylistic: on platforms where search controls are distinguished from regular text controls, the <u>Search<sup>p524</sup></u> state might result in an appearance consistent with the platform's search controls rather than appearing like a regular text control.

If the element is  $mutable^{p593}$ , its value<sup>p593</sup> should be editable by the user. User agents must not allow users to insert U+000A LINE FEED (LF) or U+000D CARRIAGE RETURN (CR) characters into the element's value<sup>p593</sup>.

If the element is *mutable<sup>p593</sup>*, the user agent should allow the user to change the writing direction of the element, setting it either to a left-to-right writing direction or a right-to-left writing direction. If the user does so, the user agent must then run the following steps:

- Set the element's <u>dir<sup>p158</sup></u> attribute to "<u>ltr<sup>p158</sup></u>" if the user selected a left-to-right writing direction, and "<u>rtl<sup>p158</sup></u>" if the user selected a right-to-left writing direction.
- Queue an element task<sup>p1107</sup> on the user interaction task source<sup>p1115</sup> given the element to fire an event named input at the element, with the <u>bubbles</u> and <u>composed</u> attributes initialized to true.

The <u>value<sup>p521</sup></u> attribute, if specified, must have a value that contains no U+000A LINE FEED (LF) or U+000D CARRIAGE RETURN (CR) characters.

The value sanitization algorithm<sup>p521</sup> is as follows: <u>Strip newlines</u> from the value<sup>p593</sup>.

#### **Bookkeeping details**

- ■The following common <u>input <sup>p517</sup></u> element content attributes, IDL attributes, and methods <u>apply <sup>p520</sup></u> to the element: <u>autocomplete<sup>6600</sup>, dirname<sup>6596</sup>, list<sup>p553</sup></u>, maxlength<sup>p546</sup>, <u>minlength<sup>p546</sup></u>, <u>pattern<sup>p549</sup></u>, <u>placeholder<sup>p555</sup></u>, <u>readonly <sup>p547</sup></u>, <u>required<sup>p548</sup></u>, and <u>size<sup>p547</sup></u> content attributes; <u>list<sup>p559</sup></u>, <u>selectionStart<sup>p615</sup></u>, <u>selectionEnd<sup>p615</sup></u>, <u>selectionDirection<sup>p615</sup></u>, and <u>value<sup>p556</sup></u> IDL attributes; <u>select()<sup>p615</sup></u>, <u>setRangeText()<sup>p616</sup></u>, and <u>setSelectionRange()<sup>p615</sup></u> methods.
- ■The value<sup>p556</sup> IDL attribute is in mode value<sup>p556</sup>.
- ■The input and change<sup>p1451</sup> events apply<sup>p520</sup>.
- ■The following content attributes must not be specified and <u>do not apply<sup>p520</sup></u> to the element: <u>accept<sup>p540</sup></u>, <u>alt<sup>p543</sup></u>, <u>checked<sup>p521</sup></u>, <u>formaction<sup>p598</sup></u>, <u>formectype<sup>p599</sup></u>, <u>formethod<sup>p598</sup></u>, <u>formethod<sup>p598</sup></u>, <u>formtarget<sup>p599</sup></u>, <u>height<sup>p474</sup></u>, <u>max<sup>p551</sup></u>, <u>multiple<sup>p549</sup></u>, <u>popovertarget<sup>p886</sup></u>, <u>popovertargetaction<sup>p887</sup></u>, <u>src<sup>p543</sup></u>, <u>step<sup>p552</sup></u>, and <u>width<sup>p474</sup></u>.
- ■The following IDL attributes and methods <u>do not apply<sup>p520</sup></u> to the element: <u>checked<sup>p557</sup></u>, <u>files<sup>p557</sup></u>, <u>valueAsDate<sup>p557</sup></u>, and <u>valueAsNumber<sup>p558</sup></u> IDL attributes; <u>stepDown()<sup>p558</sup></u> and <u>stepUp()<sup>p558</sup></u> methods.

### 4.10.5.1.3 Telephone state (type=tel) §<sup>p52</sup>

MDN

When an input<sup>p517</sup> element's type<sup><math>p519</sup> attribute is in the Telephone<sup><math>p524</sup> state, the rules in this section apply.</sup></sup></sup>

The <u>input<sup>p517</sup></u> element <u>represents<sup>p139</sup></u> a control for editing a telephone number given in the element's <u>value<sup>p593</sup></u>.

If the element is  $mutable^{p593}$ , its value<sup>p593</sup> should be editable by the user. User agents may change the spacing and, with care, the punctuation of values<sup>p593</sup> that the user enters. User agents must not allow users to insert U+000A LINE FEED (LF) or U+000D CARRIAGE RETURN (CR) characters into the element's value<sup>p593</sup>.

The <u>value<sup>p521</sup></u> attribute, if specified, must have a value that contains no U+000A LINE FEED (LF) or U+000D CARRIAGE RETURN (CR) characters.

The value sanitization algorithm<sup>p521</sup> is as follows: <u>Strip newlines</u> from the value<sup>p593</sup>.

Note

Unlike the <u>URL<sup>p525</sup></u> and <u>Email<sup>p526</sup></u> types, the <u>Telephone<sup>p524</sup></u> type does not enforce a particular syntax. This is intentional; in practice, telephone number fields tend to be free-form fields, because there are a wide variety of valid phone numbers. Systems that need to enforce a particular format are encouraged to use the <u>pattern<sup>p549</sup></u> attribute or the <u>setCustomValidity()<sup>p620</sup></u> method to hook into the client-side validation mechanism.

#### **Bookkeeping details**

- The following common input<sup>p517</sup> element content attributes, IDL attributes, and methods apply<sup>p520</sup> to the element: autocomplete<sup>6600</sup>, dirname<sup>6596</sup>, list<sup>6553</sup>, maxlength<sup>p546</sup>, minlength<sup>p546</sup>, pattern<sup>p549</sup>, placeholder<sup>p555</sup>, readonly<sup>p547</sup>, required<sup>p548</sup>, and size<sup>p547</sup> content attributes; list<sup>6559</sup>, selectionStart<sup>615</sup>, selectionEnd<sup>6015</sup>, selectionDirection<sup>6015</sup>, and value<sup>p556</sup> IDL attributes; select()<sup>p615</sup>, setRangeText()<sup>p616</sup>, and setSelectionRange()<sup>6015</sup> methods.
- ■The <u>value<sup>p556</sup></u> IDL attribute is in mode <u>value<sup>p556</sup></u>.
- ■The <u>input</u> and <u>change<sup>p1451</sup></u> events <u>apply<sup>p520</sup></u>.
- •The following content attributes must not be specified and <u>do not apply<sup>p520</sup></u> to the element: <u>accept<sup>p540</sup></u>, <u>alt<sup>p543</sup></u>, <u>checked<sup>p521</sup></u>, <u>formaction<sup>p598</sup></u>, <u>formenctype<sup>p599</sup></u>, <u>formmethod<sup>p598</sup></u>, <u>formnovalidate<sup>p599</sup></u>, <u>formtarget<sup>p599</sup></u>, <u>height<sup>p474</sup></u>, <u>max<sup>p551</sup></u>, <u>min<sup>p551</sup></u>, <u>multiple<sup>p549</sup></u>, <u>popovertarget<sup>p886</sup></u>, <u>popovertargetaction<sup>p887</sup></u>, <u>src<sup>p543</sup></u>, <u>step<sup>p552</sup></u>, and <u>width<sup>p474</sup></u>.
- ■The following IDL attributes and methods <u>do not apply<sup>0520</sup></u> to the element: <u>checked<sup>p557</sup></u>, <u>files<sup>0557</sup></u>, <u>valueAsDate<sup>0557</sup></u>, and <u>valueAsNumber<sup>0558</sup></u> IDL attributes; <u>stepDown()<sup>0558</sup></u> and <u>stepUp()<sup>0558</sup></u> methods.

# 4.10.5.1.4 URL state (type=url) §<sup>p52</sup>

When an input<sup>p517</sup> element's type<sup>p519</sup> attribute is in the URL<sup>p525</sup> state, the rules in this section apply.

The <u>input<sup>p517</sup></u> element <u>represents<sup>p139</sup></u> a control for editing a single <u>absolute URL</u> given in the element's <u>value<sup>p593</sup></u>.

If the element is *mutable<sup>p593</sup>*, the user agent should allow the user to change the URL represented by its <u>value<sup>p593</sup></u>. User agents may allow the user to set the <u>value<sup>p593</sup></u> to a string that is not a <u>valid absolute URL</u>, but may also or instead automatically escape characters entered by the user so that the <u>value<sup>p593</sup></u> is always a <u>valid absolute URL</u> (even if that isn't the actual value seen and edited by the user in the interface). User agents should allow the user to set the <u>value<sup>p593</sup></u> to the empty string. User agents must not allow users to insert U+000A LINE FEED (LF) or U+000D CARRIAGE RETURN (CR) characters into the <u>value<sup>p593</sup></u>.

The <u>value<sup>p521</sup></u> attribute, if specified and not empty, must have a value that is a <u>valid URL potentially surrounded by spaces<sup>p95</sup></u> that is also an <u>absolute URL</u>.

The value sanitization algorithm<sup>p521</sup> is as follows: <u>Strip newlines</u> from the <u>value<sup>p593</sup></u>, then <u>strip leading and trailing ASCII</u> whitespace from the <u>value<sup>p593</sup></u>.</u></sup></u></sup>

**Constraint validation**: While the value  $p^{593}$  of the element is neither the empty string nor a valid absolute URL, the element is suffering from a type mismatch  $p^{618}$ .

#### **Bookkeeping details**

- ■The following common input<sup>p517</sup> element content attributes, IDL attributes, and methods apply<sup>p520</sup> to the element: <u>autocomplete<sup>6600</sup>, dirname<sup>6596</sup>, list<sup>p553</sup></u>, maxlength<sup>p546</sup>, <u>minlength<sup>p546</sup></u>, <u>pattern<sup>p549</sup></u>, <u>placeholder<sup>p555</sup></u>, <u>readonly<sup>p547</sup></u>, <u>required<sup>p548</sup></u>, and <u>size<sup>p547</sup></u> content attributes; <u>list<sup>p559</sup></u>, <u>selectionStart<sup>p615</sup></u>, <u>selectionEnd<sup>p615</sup></u>, <u>selectionDirection<sup>p615</sup></u>, and <u>value<sup>p556</sup></u> IDL attributes; <u>select()<sup>p615</sup></u>, <u>setRangeText()<sup>p616</sup></u>, and <u>setSelectionRange()<sup>p615</sup></u> methods.
- ■The <u>value<sup>p556</sup></u> IDL attribute is in mode <u>value<sup>p556</sup></u>.
- ■The <u>input</u> and <u>change<sup>p1451</sup></u> events <u>apply<sup>p520</sup></u>.
- ■The following content attributes must not be specified and <u>do not apply<sup>p520</sup></u> to the element: <u>accept<sup>p540</sup></u>, <u>alt<sup>p543</sup></u>, <u>checked<sup>p521</sup></u>, <u>formaction<sup>p598</sup></u>, <u>formectype<sup>p599</sup></u>, <u>formectype<sup>p599</sup></u>, <u>formethod<sup>p598</sup></u>, <u>formovalidate<sup>p599</sup></u>, <u>formtarget<sup>p599</sup></u>, <u>height<sup>p474</sup></u>, <u>max<sup>p551</sup></u>, <u>min<sup>p551</sup></u>, <u>multiple<sup>p549</sup></u>, <u>popovertarget<sup>p886</sup></u>, <u>popovertargetaction<sup>p887</sup></u>, <u>src<sup>p543</sup></u>, <u>step<sup>p552</sup></u>, and <u>width<sup>p474</sup></u>.
- ■The following IDL attributes and methods <u>do not apply<sup>p520</sup></u> to the element: <u>checked<sup>p557</sup></u>, <u>files<sup>p557</sup></u>, <u>valueAsDate<sup>p557</sup></u>, and <u>valueAsNumber<sup>p558</sup></u> IDL attributes; <u>stepDown()<sup>p558</sup></u> and <u>stepUp()<sup>p558</sup></u> methods.

#### Example

If a document contained the following markup:

```
<input type="url" name="location" list="urls">
<datalist id="urls">
<datalist id="urls">
<option label="MIME: Format of Internet Message Bodies" value="https://www.rfc-editor.org/rfc/
rfc2045">
<option label="HTML" value="https://html.spec.whatwg.org/">
<option label="DOM" value="https://dom.spec.whatwg.org/">
```

```
<option label="Fullscreen" value="https://fullscreen.spec.whatwg.org/">
<option label="Media Session" value="https://mediasession.spec.whatwg.org/">
<option label="The Single UNIX Specification, Version 3" value="http://www.unix.org/version3/">
</datalist>
```

...and the user had typed "spec.w", and the user agent had also found that the user had visited https://url.spec.whatwg.org/#url-parsing and https://streams.spec.whatwg.org/ in the recent past, then the rendering might look like this:

HTML	
Media Session	
Fullscreen	
DOM	

The first four URLs in this sample consist of the four URLs in the author-specified list that match the text the user has entered, sorted in some <u>implementation-defined</u> manner (maybe by how frequently the user refers to those URLs). Note how the UA is using the knowledge that the values are URLs to allow the user to omit the scheme part and perform intelligent matching on the domain name.

The last two URLs (and probably many more, given the scrollbar's indications of more values being available) are the matches from the user agent's session history data. This data is not made available to the page DOM. In this particular case, the UA has no titles to provide for those values.

# 4.10.5.1.5 Email state (type=email) §<sup>p52</sup>

When an <u>input  $p^{517}$ </u> element's <u>type  $p^{519}$ </u> attribute is in the <u>Email  $p^{526}$ </u> state, the rules in this section apply.

How the Email<sup>p526</sup> state operates depends on whether the multiple<sup>p549</sup> attribute is specified or not.

# $\hookrightarrow$ When the <u>multiple<sup>p549</sup></u> attribute is not specified on the element

The <u>input<sup>p517</sup></u> element <u>represents<sup>p139</sup></u> a control for editing an email address given in the element's <u>value<sup>p593</sup></u>.

If the element is *mutable<sup>p593</sup>*, the user agent should allow the user to change the email address represented by its <u>value<sup>p593</sup></u>. User agents may allow the user to set the <u>value<sup>p593</sup></u> to a string that is not a <u>valid email address<sup>p527</sup></u>. The user agent should act in a manner consistent with expecting the user to provide a single email address. User agents should allow the user to set the <u>value<sup>p593</sup></u> to the empty string. User agents must not allow users to insert U+000A LINE FEED (LF) or U+000D CARRIAGE RETURN (CR) characters into the <u>value<sup>p593</sup></u>. User agents may transform the <u>value<sup>p593</sup></u> for display and editing; in particular, user agents should convert punycode in the domain labels of the <u>value<sup>p593</sup></u> to IDN in the display and vice versa.

**Constraint validation**: While the user interface is representing input that the user agent cannot convert to punycode, the control is <u>suffering from bad input</u><sup>p618</sup>.

The value<sup>p521</sup> attribute, if specified and not empty, must have a value that is a single valid email address<sup>p527</sup>.

The value sanitization algorithm<sup>p521</sup> is as follows: Strip newlines from the value<sup>p593</sup>, then strip leading and trailing ASCII whitespace from the value<sup>p593</sup>.

**Constraint validation**: While the <u>value</u><sup>p593</sup> of the element is neither the empty string nor a single <u>valid email address</u><sup>p527</sup>, the element is <u>suffering from a type mismatch</u><sup>p618</sup>.

# $\hookrightarrow$ When the <u>multiple<sup>p549</sup></u> attribute *is* specified on the element

The <u>input<sup>p517</sup></u> element <u>represents<sup>p139</sup></u> a control for adding, removing, and editing the email addresses given in the element's <u>values<sup>p593</sup></u>.

If the element is *mutable<sup>p593</sup>*, the user agent should allow the user to add, remove, and edit the email addresses represented by its <u>values<sup>p593</sup></u>. User agents may allow the user to set any individual value in the list of <u>values<sup>p593</sup></u> to a string that is not a <u>valid</u> email address<sup>p527</sup>, but must not allow users to set any individual value to a string containing U+002C COMMA (,), U+000A LINE FEED (LF), or U+000D CARRIAGE RETURN (CR) characters. User agents should allow the user to remove all the addresses in the element's <u>values<sup>p593</sup></u>. User agents may transform the <u>values<sup>p593</sup></u> for display and editing; in particular, user agents should convert punycode in the domain labels of the <u>value<sup>p593</sup></u> to IDN in the display and vice versa.

**Constraint validation**: While the user interface describes a situation where an individual value contains a U+002C COMMA (,) or is representing input that the user agent cannot convert to punycode, the control is <u>suffering from bad input<sup>p618</sup></u>.

Whenever the user changes the element's values<sup>p593</sup>, the user agent must run the following steps:

- 1. Let *latest values* be a copy of the element's <u>values<sup>p593</sup></u>.
- 2. Strip leading and trailing ASCII whitespace from each value in latest values.
- 3. Let the element's <u>value<sup>593</sup></u> be the result of concatenating all the values in *latest values*, separating each value from the next by a single U+002C COMMA character (,), maintaining the list's order.

The <u>value<sup>p521</sup></u> attribute, if specified, must have a value that is a <u>valid email address list<sup>p527</sup></u>.

The value sanitization algorithm<sup>p521</sup> is as follows:

- Split on commas the element's value<sup>p593</sup>, strip leading and trailing ASCII whitespace from each resulting token, if any, and let the element's values<sup>p593</sup> be the (possibly empty) resulting list of (possibly empty) tokens, maintaining the original order.
- Let the element's <u>value<sup>p593</sup></u> be the result of concatenating the element's <u>values<sup>p593</sup></u>, separating each value from the next by a single U+002C COMMA character (,), maintaining the list's order.

**Constraint validation**: While the value  $p^{593}$  of the element is not a valid email address list  $p^{527}$ , the element is suffering from a type mismatch  $p^{618}$ .

When the multiple<sup>p549</sup> attribute is set or removed, the user agent must run the value sanitization algorithm<sup>p521</sup>.

A **valid email address** is a string that matches the email production of the following ABNF, the character set for which is Unicode. This ABNF implements the extensions described in RFC 1123. [ABNF]<sup>p1455</sup> [RFC5322]<sup>p1461</sup> [RFC1034]<sup>p1461</sup> [RFC1123]<sup>p1461</sup>

```
email = 1*( atext / "." ) "@" label *( "." label )
label = let-dig [ [ldh-str ] let-dig ] ; limited to a length of 63 characters by RFC 1034
section 3.5
atext = < as defined in RFC 5322 section 3.2.3 >
let-dig = < as defined in RFC 1034 section 3.5 >
ldh-str = < as defined in RFC 1034 section 3.5 >
```

# Note

This requirement is a <u>willful violation<sup>p28</sup></u> of RFC 5322, which defines a syntax for email addresses that is simultaneously too strict (before the "@" character), too vague (after the "@" character), and too lax (allowing comments, whitespace characters, and quoted strings in manners unfamiliar to most users) to be of practical use here.

# Note

The following JavaScript- and Perl-compatible regular expression is an implementation of the above definition.

```
\label{eq:a-zA-Z0-9.} $$ $ -26-9. + + -26-9. + -26-9. + -26-9. + -26-9. + -26-9. + -26-9. + -26-9. + -26-9. + -26-9. + -26-9. + -26-9. + -26-9. + -26-9. + -26-9. + -26-9. + -26-9. + -26-9. + -26-9. + -26-9. + -26-9. + -26-9. + -26-9. + -26-9. + -26-9. + -26-9. + -26-9. + -26-9. + -26-9. + -26-9. + -26-9. + -26-9. + -26-9. + -26-9. + -26-9. + -26-9. + -26-9. + -26-9. + -26-9. + -26-9. + -26-9. + -26-9. + -26-9. + -26-9. + -26-9. + -26-9. + -26-9. + -26-9. + -26-9. + -26-9. + -26-9. + -26-9. + -26-9. + -26-9. + -26-9. + -26-9. + -26-9. + -26-9. + -26-9. + -26-9. + -26-9. + -26-9. + -26-9. + -26-9. + -26-9. + -26-9. + -26-9. + -26-9. + -26-9. + -26-9. + -26-9. + -26-9. + -26-9. + -26-9. + -26-9. + -26-9. + -26-9. + -26-9. + -26-9. + -26-9. + -26-9. + -26-9. + -26-9. + -26-9. + -26-9. + -26-9. + -26-9. + -26-9. + -26-9. + -26-9. + -26-9. + -26-9. + -26-9. + -26-9. + -26-9. + -26-9. + -26-9. + -26-9. + -26-9. + -26-9. + -26-9. + -26-9. + -26-9. + -26-9. + -26-9. + -26-9. + -26-9. + -26-9. + -26-9. + -26-9. + -26-9. + -26-9. + -26-9. + -26-9. + -26-9. + -26-9. + -26-9. + -26-9. + -26-9. + -26-9. + -26-9. + -26-9. + -26-9. + -26-9. + -26-9. + -26-9. + -26-9. + -26-9. + -26-9. + -26-9. + -26-9. + -26-9. + -26-9. + -26-9. + -26-9. + -26-9. + -26-9. + -26-9. + -26-9. + -26-9. + -26-9. + -26-9. + -26-9. + -26-9. + -26-9. + -26-9. + -26-9. + -26-9. + -26-9. + -26-9. + -26-9. + -26-9. + -26-9. + -26-9. + -26-9. + -26-9. + -26-9. + -26-9. + -26-9. + -26-9. + -26-9. + -26-9. + -26-9. + -26-9. + -26-9. + -26-9. + -26-9. + -26-9. + -26-9. + -26-9. + -26-9. + -26-9. + -26-9. + -26-9. + -26-9. + -26-9. + -26-9. + -26-9. + -26-9. + -26-9. + -26-9. + -26-9. + -26-9. + -26-9. + -26-9. + -26-9. + -26-9. + -26-9. + -26-9. + -26-9. + -26-9. + -26-9. + -26-9. + -26-9. + -26-9. + -26-9. + -26-9. + -26-9. + -26-9. + -26-9. + -26-9. + -26-9. + -26-9. + -26-9. + -26-9. + -26-9. + -26-9. + -26-9. + -26-9. + -26-9. + -26-9. + -26-9. + -26-9. + -26-9. + -26-9. + -26-9. + -26-9. + -26-9. + -26-9. + -26-9. + -26-9. + -26-9. + -26-9. + -26-9. +
```

A **valid email address list** is a <u>set of comma-separated tokens<sup>p94</sup></u>, where each token is itself a <u>valid email address<sup>p527</sup></u>. To obtain the list of tokens from a <u>valid email address list<sup>p527</sup></u>, an implementation must <u>split the string on commas</u>.

#### **Bookkeeping details**

<sup>■</sup>The following common input<sup>p517</sup> element content attributes, IDL attributes, and methods apply<sup>p520</sup> to the element: <u>autocomplete<sup>p600</sup></u>, <u>dirname<sup>p596</sup></u>, <u>list<sup>p553</sup></u>, <u>maxlength<sup>p546</sup></u>, <u>multiple<sup>p549</sup></u>, <u>pattern<sup>p549</sup></u>, <u>placeholder<sup>p555</sup></u>, <u>readonly<sup>p547</sup></u>, <u>required<sup>p548</sup></u>, and <u>size<sup>p547</sup></u> content attributes; <u>list<sup>p559</sup></u> and <u>value<sup>p556</sup></u> IDL attributes; <u>select()<sup>p615</sup></u> method.

■The <u>value</u><sup>p556</sup> IDL attribute is in mode <u>value</u><sup>p556</sup>.

■The input and change<sup>p1451</sup> events apply<sup>p520</sup>.

- ■The following content attributes must not be specified and <u>do not apply<sup>p520</sup></u> to the element: <u>accept<sup>p540</sup></u>, <u>alt<sup>p543</sup></u>, <u>checked<sup>p521</sup></u>, <u>formaction<sup>p598</sup></u>, <u>formectype<sup>p599</sup></u>, <u>formmethod<sup>p598</sup></u>, <u>formnovalidate<sup>p599</sup></u>, <u>formtarget<sup>p599</sup></u>, <u>height<sup>p474</sup></u>, <u>max<sup>p551</sup></u>, <u>min<sup>p551</sup></u>, <u>popovertarget<sup>p886</sup></u>, <u>popovertargetaction<sup>p887</sup></u>, <u>step<sup>p552</sup></u>, and <u>width<sup>p474</sup></u>.
- •The following IDL attributes and methods <u>do not apply<sup>p520</sup></u> to the element: <u>checked<sup>p557</sup></u>, <u>files<sup>p557</sup></u>, <u>selectionStart<sup>p615</sup></u>, <u>selectionEnd<sup>p615</sup></u>, <u>selectionEnd<sup>p615</sup></u>, <u>selectionEnd<sup>p615</sup></u>, <u>selectionEnd<sup>p615</sup></u>, <u>selectionEnd<sup>p615</sup></u>, <u>selectionRange()<sup>p558</sup></sub> and <u>stepUp()<sup>p558</sup></u> methods.</u>

# 4.10.5.1.6 Password state (type=password) §<sup>p52</sup>

🖌 MDN

When an <u>input<sup>p517</sup></u> element's <u>type<sup>p519</sup></u> attribute is in the <u>Password<sup>p528</sup></u> state, the rules in this section apply.

The <u>input<sup>p517</sup></u> element <u>represents<sup>p139</sup></u> a one line plain text edit control for the element's <u>value<sup>p593</sup></u>. The user agent should obscure the value so that people other than the user cannot see it.

If the element is  $mutable^{p593}$ , its value<sup>p593</sup> should be editable by the user. User agents must not allow users to insert U+000A LINE FEED (LF) or U+000D CARRIAGE RETURN (CR) characters into the value<sup>p593</sup>.

The <u>value<sup>p521</sup></u> attribute, if specified, must have a value that contains no U+000A LINE FEED (LF) or U+000D CARRIAGE RETURN (CR) characters.

The value sanitization algorithm<sup>p521</sup> is as follows: Strip newlines from the value<sup>p593</sup>.

#### **Bookkeeping details**

- The following common input<sup>p517</sup> element content attributes, IDL attributes, and methods apply<sup>p520</sup> to the element: autocomplete<sup>p600</sup>, dirname<sup>p506</sup>, maxlength<sup>p546</sup>, minlength<sup>p546</sup>, pattern<sup>p549</sup>, placeholder<sup>p555</sup>, readonly<sup>p547</sup>, required<sup>p548</sup>, and size<sup>p547</sup> content attributes; selectionStart<sup>p615</sup>, selectionEnd<sup>p615</sup>, selectionDirection<sup>p615</sup>, and value<sup>p556</sup> IDL attributes; select()<sup>p616</sup>, setRangeText()<sup>p616</sup>, and setSelectionRange()<sup>p615</sup> methods.
- ■The <u>value<sup>p556</sup></u> IDL attribute is in mode <u>value<sup>p556</sup></u>.
- ■The input and change<sup>p1451</sup> events apply<sup>p520</sup>.
- ■The following content attributes must not be specified and <u>do not apply <sup>p520</sup></u> to the element: accept<sup>p540</sup>, alt<sup>p543</sup>, checked<sup>p521</sup>, formaction<sup>p598</sup>, formenctype<sup>p599</sup>, formethod<sup>p598</sup>, formovalidate<sup>p599</sup>, formtarget<sup>p599</sup>, height<sup>p474</sup>, list<sup>p553</sup>, max<sup>p551</sup>, min<sup>p551</sup>, multiple<sup>p549</sup>, popovertarget<sup>p886</sup>, popovertargetaction<sup>p887</sup>, src<sup>p543</sup>, step<sup>p522</sup>, and width<sup>p474</sup>.
- ■The following IDL attributes and methods <u>do not apply<sup>p520</sup></u> to the element: <u>checked<sup>p557</sup></u>, <u>files<sup>p557</sup></u>, <u>list<sup>p559</sup></u>, <u>valueAsDate<sup>p557</sup></u>, and <u>valueAsNumber<sup>p558</sup></u> IDL attributes; <u>stepDown()<sup>p558</sup></u> and <u>stepUp()<sup>p558</sup></u> methods.

# 4.10.5.1.7 Date state (type=date) §<sup>p52</sup>

MDN M

When an input <sup>p517</sup> element's type <sup>p519</sup> attribute is in the Date <sup>p528</sup> state, the rules in this section apply.

The input<sup>p517</sup> element represents<sup>p139</sup> a control for setting the element's value<sup>p593</sup> to a string representing a specific date<sup>p81</sup>.

If the element is  $mutable^{p593}$ , the user agent should allow the user to change the  $date^{p81}$  represented by its <u>value^{p593}</u>, as obtained by parsing a date<sup>p81</sup> from it. User agents must not allow the user to set the <u>value^{p593}</u> to a non-empty string that is not a <u>valid date</u> string<sup>p81</sup>. If the user agent provides a user interface for selecting a <u>date<sup>p81</sup></u>, then the <u>value<sup>p593</sup></u> must be set to a <u>valid date string<sup>p81</sup></u>. If the user's selection. User agents should allow the user to set the <u>value<sup>p593</sup></u> to the empty string.

**Constraint validation**: While the user interface describes input that the user agent cannot convert to a <u>valid date string<sup>p81</sup></u>, the control is <u>suffering from bad input<sup>p618</sup></u>.

### Note

See the introduction section<sup>p509</sup> for a discussion of the difference between the input format and submission format for date, time, and number form controls, and the implementation notes<sup>p546</sup> regarding localization of form controls.

The <u>value<sup>p521</sup></u> attribute, if specified and not empty, must have a value that is a <u>valid date string<sup>p81</sup></u>.

The value sanitization algorithm<sup>p521</sup> is as follows: If the value<sup>p593</sup> of the element is not a valid date string<sup>p81</sup>, then set it to the empty string instead.

The  $\min^{p551}$  attribute, if specified, must have a value that is a valid date string<sup>p81</sup>. The  $\max^{p551}$  attribute, if specified, must have a value that is a valid date string<sup>p81</sup>.

The step<sup>p552</sup> attribute is expressed in days. The step scale factor<sup>p552</sup> is 86,400,000 (which converts the days to milliseconds, as used in the other algorithms). The default step<sup>p552</sup> is 1 day.

When the element is <u>suffering from a step mismatch<sup>p618</sup></u>, the user agent may round the element's <u>value<sup>p593</sup></u> to the nearest <u>date<sup>p81</sup></u> for which the element would not <u>suffer from a step mismatch<sup>p618</sup></u>.

The algorithm to convert a string to a number<sup>p521</sup>, given a string *input*, is as follows: If parsing a date<sup>p81</sup> from *input* results in an error, then return an error; otherwise, return the number of milliseconds elapsed from midnight UTC on the morning of 1970-01-01 (the time represented by the value "1970-01-01T00:00:00.0Z") to midnight UTC on the morning of the parsed date<sup>p81</sup>, ignoring leap seconds.

The algorithm to convert a number to a string<sup>p521</sup>, given a number *input*, is as follows: Return a valid date string<sup>p81</sup> that represents the date<sup>p81</sup> that, in UTC, is current *input* milliseconds after midnight UTC on the morning of 1970-01-01 (the time represented by the value "1970-01-01T00:00:00.0Z").

The algorithm to convert a string to a Date object<sup>p521</sup>, given a string *input*, is as follows: If parsing a date<sup>p81</sup> from *input* results in an error, then return an error; otherwise, return a new Date object<sup>p56</sup> representing midnight UTC on the morning of the parsed date<sup>p81</sup>.

The algorithm to convert a Date object to a string<sup>p521</sup>, given a Date object *input*, is as follows: Return a valid date string<sup>p81</sup> that represents the <u>date<sup>p81</sup></u> current at the time represented by *input* in the UTC time zone.

### Note

The <u>Date<sup>p528</sup></u> state (and other date- and time-related states described in subsequent sections) is not intended for the entry of values for which a precise date and time relative to the contemporary calendar cannot be established. For example, it would be inappropriate for the entry of times like "one millisecond after the big bang", "the early part of the Jurassic period", or "a winter around 250 BCE".

For the input of dates before the introduction of the Gregorian calendar, authors are encouraged to not use the Date<sup>p528</sup> state (and the other date- and time-related states described in subsequent sections), as user agents are not required to support converting dates and times from earlier periods to the Gregorian calendar, and asking users to do so manually puts an undue burden on users. (This is complicated by the manner in which the Gregorian calendar was phased in, which occurred at different times in different countries, ranging from partway through the 16th century all the way to early in the 20th.) Instead, authors are encouraged to provide fine-grained input controls using the select<sup>p564</sup> element and input<sup>p517</sup> elements with the <u>Number<sup>p533</sup></u> state.

#### **Bookkeeping details**

- •The following common input<sup>p517</sup> element content attributes, IDL attributes, and methods apply<sup>p520</sup> to the element: autocomplete<sup>p600</sup>, list<sup>p553</sup>, max<sup>p551</sup>, min<sup>p551</sup>, readonly<sup>p547</sup>, required<sup>p548</sup>, and step<sup>p552</sup> content attributes; list<sup>p559</sup>, value<sup>p556</sup>, valueAsDate<sup>p557</sup>, and valueAsNumber<sup>p558</sup> IDL attributes; select()<sup>p615</sup>, stepDown()<sup>p558</sup>, and stepUp()<sup>p558</sup> methods.
- ■The <u>value<sup>p556</sup></u> IDL attribute is in mode <u>value<sup>p556</sup></u>.
- ■The <u>input</u> and <u>change<sup>p1451</sup></u> events <u>apply<sup>p520</sup></u>.
- •The following content attributes must not be specified and <u>do not apply</u><sup>p520</sup> to the element: <u>accept</u><sup>p540</sup>, <u>alt</u><sup>p543</sup>, <u>checked</u><sup>p521</sup>, <u>dirname</u><sup>p596</sup>, <u>formaction</u><sup>p598</sup>, <u>formenctype</u><sup>p599</sup>, <u>formethod</u><sup>p599</sup>, <u>formataldate</u><sup>p599</sup>, <u>formtarget</u><sup>p599</sup>, <u>height</u><sup>p474</sup>, <u>maxlength</u><sup>p546</sup>, <u>minlength</u><sup>p546</sup>, <u>multiple</u><sup>p549</sup>, <u>pattern</u><sup>p549</sup>, <u>placeholder</u><sup>p555</sup>, <u>popovertarget</u><sup>p586</sup>, <u>popovertargetaction</u><sup>p687</sup>, <u>size</u><sup>p547</sup>, <u>and</u> <u>width</u><sup>p474</sup>.
- •The following IDL attributes and methods <u>do not apply<sup>1520</sup></u> to the element: <u>checked<sup>1557</sup></u>, <u>selectionStart<sup>p615</sup></u>, <u>selectionEnd<sup>1615</sup></u>, and <u>selectionDirection<sup>p615</sup></u> IDL attributes; <u>setRangeText()<sup>1966</sup></u>, and <u>setSelectionRange()<sup>19615</sup></u> methods.

# 4.10.5.1.8 Month state (type=month) §<sup>p52</sup>

When an input<sup>p517</sup> element's type<sup>p519</sup> attribute is in the Month<sup>p529</sup> state, the rules in this section apply.

The input<sup>p517</sup> element represents<sup>p139</sup> a control for setting the element's value<sup>p593</sup> to a string representing a specific month<sup>p80</sup>.

If the element is *mutable<sup>p593</sup>*, the user agent should allow the user to change the <u>month<sup>p80</sup></u> represented by its <u>value<sup>p593</sup></u>, as obtained by <u>parsing a month<sup>p80</sup></u> from it. User agents must not allow the user to set the <u>value<sup>p593</sup></u> to a non-empty string that is not a <u>valid month</u> string<sup>p80</sup>. If the user agent provides a user interface for selecting a <u>month<sup>p80</sup></u>, then the <u>value<sup>p593</sup></u> must be set to a <u>valid month</u> string<sup>p80</sup> representing the user's selection. User agents should allow the user to set the <u>value<sup>p593</sup></u> to the empty string.

**Constraint validation**: While the user interface describes input that the user agent cannot convert to a <u>valid month string<sup>p80</sup></u>, the control is <u>suffering from bad input<sup>p618</sup></u>.

# Note

See the introduction section<sup>p509</sup> for a discussion of the difference between the input format and submission format for date, time, and number form controls, and the implementation notes<sup>p546</sup> regarding localization of form controls.

The <u>value<sup>p521</sup></u> attribute, if specified and not empty, must have a value that is a <u>valid month string<sup>p80</sup></u>.

The value sanitization algorithm<sup>p521</sup> is as follows: If the value<sup>p593</sup> of the element is not a valid month string<sup>p80</sup>, then set it to the empty string instead.

The  $\min^{p551}$  attribute, if specified, must have a value that is a <u>valid month string p80</u>. The  $\max^{p551}$  attribute, if specified, must have a value that is a <u>valid month string p80</u>.

The <u>step<sup>p552</sup></u> attribute is expressed in months. The <u>step scale factor<sup>p552</sup></u> is 1 (there is no conversion needed as the algorithms use months). The <u>default step<sup>p552</sup></u> is 1 month.

When the element is <u>suffering from a step mismatch<sup>p618</sup></u>, the user agent may round the element's <u>value<sup>p593</sup></u> to the nearest <u>month<sup>p80</sup></u> for which the element would not <u>suffer from a step mismatch<sup>p618</sup></u>.

The algorithm to convert a string to a number<sup>p521</sup>, given a string *input*, is as follows: If parsing a month<sup>p80</sup> from *input* results in an error, then return an error; otherwise, return the number of months between January 1970 and the parsed month<sup>p80</sup>.

The algorithm to convert a number to a string<sup>p521</sup>, given a number *input*, is as follows: Return a valid month string<sup>p80</sup> that represents the month<sup>p80</sup> that has *input* months between it and January 1970.

The algorithm to convert a string to a Date object<sup>p521</sup>, given a string *input*, is as follows: If <u>parsing a month<sup>p80</sup></u> from *input* results in an error, then return an error; otherwise, return <u>a new Date object<sup>p56</sup></u> representing midnight UTC on the morning of the first day of the parsed <u>month<sup>p80</sup></u>.

The algorithm to convert a Date object to a string<sup>p521</sup>, given a Date object *input*, is as follows: Return a valid month string<sup>p80</sup> that represents the month<sup>p80</sup> current at the time represented by *input* in the UTC time zone.

#### **Bookkeeping details**

- ■The following common input <sup>p517</sup> element content attributes, IDL attributes, and methods apply <sup>p520</sup> to the element: autocomplete<sup>p600</sup>, list <sup>p553</sup>, max <sup>p551</sup>, min <sup>p551</sup>, readonly <sup>p547</sup>, required <sup>p548</sup>, and step <sup>p522</sup> content attributes; list <sup>p559</sup>, value <sup>p556</sup>, value AsDate <sup>p557</sup>, and value AsNumber <sup>p558</sup> IDL attributes; select() <sup>p615</sup>, stepDown() <sup>p558</sup>, and stepUp() <sup>p558</sup> methods.
- ■The value<sup>p556</sup> IDL attribute is in mode value<sup>p556</sup>.
- ■The <u>input</u> and <u>change<sup>p1451</sup></u> events <u>apply<sup>p520</sup></u>.
- •The following content attributes must not be specified and <u>do not apply<sup>p520</sup></u> to the element: <u>accept<sup>p540</sup></u>, <u>alt<sup>p543</sup></u>, <u>checked<sup>p521</sup></u>, <u>dirname<sup>p596</sup></u>, <u>formaction<sup>p598</sup></u>, formenctype<sup>p599</sup>, formmethod<sup>p598</sup>, formnovalidate<sup>p599</sup>, formtarget<sup>p599</sup>, height<sup>p474</sup>, maxlength<sup>p546</sup>, minlength<sup>p546</sup>, multiple<sup>p549</sup>, pattern<sup>p549</sup>, placeholder<sup>p555</sup>, popovertarget<sup>p886</sup>, popovertargetaction<sup>p887</sup>, size<sup>p547</sup>, src<sup>p543</sup>, and width<sup>p474</sup>.
- •The following IDL attributes and methods <u>do not apply<sup>p520</sup></u> to the element: <u>checked<sup>p557</sup></u>, <u>files<sup>p557</sup></u>, <u>selectionStart<sup>p615</sup></u>, <u>selectionEnd<sup>p615</sup></u>, and <u>selectionDirection<sup>p615</sup></u> IDL attributes; <u>setRangeText()<sup>p616</sup></u>, and <u>setSelectionRange()<sup>p615</sup></u> methods.

# 4.10.5.1.9 Week state (type=week) §<sup>p53</sup>

MDN

When an <u>input<sup>p517</sup></u> element's <u>type<sup>p519</sup></u> attribute is in the <u>Week<sup>p530</sup></u> state, the rules in this section apply.

The <u>input<sup>p517</sup></u> element <u>represents<sup>p139</sup></u> a control for setting the element's <u>value<sup>p593</sup></u> to a string representing a specific <u>week<sup>p87</sup></u>.

If the element is  $mutable^{p593}$ , the user agent should allow the user to change the week <sup>p87</sup> represented by its value <sup>p593</sup>, as obtained by parsing a week <sup>p87</sup> from it. User agents must not allow the user to set the value <sup>p593</sup> to a non-empty string that is not a valid week string <sup>p87</sup>. If the user agent provides a user interface for selecting a week <sup>p87</sup>, then the value <sup>p593</sup> must be set to a valid week string <sup>p87</sup> representing the user's selection. User agents should allow the user to set the value <sup>p593</sup> to the empty string.

**Constraint validation**: While the user interface describes input that the user agent cannot convert to a <u>valid week string<sup>p87</sup></u>, the control is <u>suffering from bad input<sup>p618</sup></u>.

### Note

See the introduction section<sup>p509</sup> for a discussion of the difference between the input format and submission format for date, time, and number form controls, and the implementation notes<sup>p546</sup> regarding localization of form controls.

The value<sup>p521</sup> attribute, if specified and not empty, must have a value that is a valid week string<sup>p87</sup>.

The value sanitization algorithm<sup>p521</sup> is as follows: If the value<sup>p593</sup> of the element is not a valid week string<sup>p87</sup>, then set it to the empty string instead.

The  $\min^{p551}$  attribute, if specified, must have a value that is a <u>valid week string p87</u>. The  $\max^{p551}$  attribute, if specified, must have a value that is a <u>valid week string p87</u>.

The step<sup>p552</sup> attribute is expressed in weeks. The step scale factor<sup>p552</sup> is 604,800,000 (which converts the weeks to milliseconds, as used in the other algorithms). The default step<sup>p552</sup> is 1 week. The default step base<sup>p552</sup> is -259,200,000 (the start of week 1970-W01).

When the element is <u>suffering from a step mismatch<sup>p618</sup></u>, the user agent may round the element's <u>value<sup>p593</sup></u> to the nearest <u>week<sup>p87</sup></u> for which the element would not <u>suffer from a step mismatch<sup>p618</sup></u>.

The algorithm to convert a string to a number<sup>p521</sup></sup>, given a string*input*, is as follows: If parsing a week string<sup><math>p87</sup></sup> from *input* results in an error, then return an error; otherwise, return the number of milliseconds elapsed from midnight UTC on the morning of 1970-01-01 (the time represented by the value "1970-01-01T00:00:00.0Z") to midnight UTC on the morning of the Monday of the parsed week p87, ignoring leap seconds.</sup>

The algorithm to convert a number to a string<sup>p521</sup>, given a number *input*, is as follows: Return a valid week string<sup>p87</sup> that represents the week<sup>p87</sup> that, in UTC, is current *input* milliseconds after midnight UTC on the morning of 1970-01-01 (the time represented by the value "1970-01-01T00:00:00.0Z").

The algorithm to convert a string to a Date object<sup>p521</sup>, given a string *input*, is as follows: If parsing a week<sup>p87</sup> from *input* results in an error, then return an error; otherwise, return a new Date object<sup>p56</sup> representing midnight UTC on the morning of the Monday of the parsed week<sup>p87</sup>.

The algorithm to convert a Date object to a string<sup>p521</sup>, given a Date object *input*, is as follows: Return a valid week string<sup>p87</sup> that represents the week<sup>p87</sup> current at the time represented by *input* in the UTC time zone.

#### **Bookkeeping details**

- •The following common input<sup>p517</sup> element content attributes, IDL attributes, and methods apply<sup>p520</sup> to the element: autocomplete<sup>p600</sup>, list<sup>p553</sup>, max<sup>p551</sup>, min<sup>p551</sup>, readonly<sup>p547</sup>, required<sup>p548</sup>, and step<sup>p522</sup> content attributes; list<sup>p559</sup>, value<sup>p556</sup>, valueAsDate<sup>p557</sup>, and valueAsNumber<sup>p558</sup> IDL attributes; select()<sup>p615</sup>, stepDown()<sup>p558</sup>, and stepUp()<sup>p558</sup> methods.
- ■The <u>value</u><sup>p556</sup> IDL attribute is in mode <u>value</u><sup>p556</sup>.
- ■The <u>input</u> and <u>change<sup>p1451</sup></u> events <u>apply<sup>p520</sup></u>.
- The following content attributes must not be specified and <u>do not apply<sup>p520</sup></u> to the element: <u>accept<sup>p540</sup></u>, <u>alt<sup>p543</sup></u>, <u>checked<sup>p521</sup></u>, <u>dirname<sup>p596</sup></u>, <u>formaction<sup>p598</sup></u>, <u>formectype<sup>p599</sup></u>, <u>formethod<sup>p599</sup></u>, <u>formtarget<sup>p599</sup></u>, <u>height<sup>p474</sup></u>, <u>maxlength<sup>p546</sup></u>, <u>minlength<sup>p546</sup></u>, <u>multiple<sup>p549</sup></u>, <u>pattern<sup>p549</sup></u>, <u>placeholder<sup>p555</sup></u>, <u>popovertarget<sup>p886</sup></u>, <u>popovertargetaction<sup>p887</sup></u>, <u>size<sup>p547</sup></u>, <u>src<sup>p543</sup></u>, and <u>width<sup>p474</sup></u>.
- The following IDL attributes and methods <u>do not apply<sup>p520</sup></u> to the element: <u>checked<sup>p557</sup></u>, <u>files<sup>p557</sup></u>, <u>selectionStart<sup>p615</sup></u>, <u>selectionEnd<sup>p615</sup></u>, and <u>selectionDirection<sup>p615</sup></u> IDL attributes; <u>setRangeText()<sup>p616</sup></u>, and <u>setSelectionRange()<sup>p615</sup></u> methods.

# 4.10.5.1.10 Time state (type=time) §<sup>p53</sup>

When an <u>input<sup>p517</sup></u> element's <u>type<sup>p519</sup></u> attribute is in the <u>Time<sup>p531</sup></u> state, the rules in this section apply.

The <u>input  $p^{517}$ </u> element <u>represents  $p^{139}$ </u> a control for setting the element's <u>value  $p^{593}$ </u> to a string representing a specific <u>time  $p^{82}$ </u>.

If the element is  $mutable^{p593}$ , the user agent should allow the user to change the  $time^{p82}$  represented by its  $value^{p593}$ , as obtained by parsing a time<sup>p83</sup> from it. User agents must not allow the user to set the  $value^{p593}$  to a non-empty string that is not a valid time string<sup>p82</sup>. If the user agent provides a user interface for selecting a time<sup>p82</sup>, then the value<sup>p593</sup> must be set to a valid time string<sup>p82</sup> representing the user's selection. User agents should allow the user to set the value<sup>p593</sup> to the empty string.

**Constraint validation**: While the user interface describes input that the user agent cannot convert to a <u>valid time string<sup>p82</sup></u>, the control is <u>suffering from bad input<sup>p618</sup></u>.

## Note

See the introduction section<sup>p509</sup> for a discussion of the difference between the input format and submission format for date, time, and number form controls, and the implementation notes<sup>p546</sup> regarding localization of form controls.

The <u>value<sup>p521</sup></u> attribute, if specified and not empty, must have a value that is a <u>valid time string<sup>p82</sup></u>.

The <u>value sanitization algorithm<sup>p521</sup></u> is as follows: If the <u>value<sup>p593</sup></u> of the element is not a <u>valid time string<sup>p82</sup></u>, then set it to the empty string instead.

The form control has a periodic domain<sup>p551</sup>.

The min<sup>p551</sup> attribute, if specified, must have a value that is a <u>valid time string<sup>p82</sup></u>. The max<sup>p551</sup> attribute, if specified, must have a value that is a <u>valid time string<sup>p82</sup></u>.

The step  $p^{552}$  attribute is expressed in seconds. The step scale factor  $p^{552}$  is 1000 (which converts the seconds to milliseconds, as used in the other algorithms). The default step  $p^{552}$  is 60 seconds.

When the element is <u>suffering from a step mismatch<sup>p618</sup></u>, the user agent may round the element's <u>value<sup>p593</sup></u> to the nearest <u>time<sup>p82</sup></u> for which the element would not <u>suffer from a step mismatch<sup>p618</sup></u>.

The algorithm to convert a string to a number  $p^{521}$ , given a string *input*, is as follows: If parsing a time  $p^{83}$  from *input* results in an error, then return an error; otherwise, return the number of milliseconds elapsed from midnight to the parsed time  $p^{82}$  on a day with no time changes.

The algorithm to convert a number to a string<sup>p521</sup>, given a number *input*, is as follows: Return a valid time string<sup>p82</sup> that represents the time<sup>p82</sup> that is *input* milliseconds after midnight on a day with no time changes.

The algorithm to convert a string to a Date object<sup>p521</sup>, given a string *input*, is as follows: If parsing a time<sup>p83</sup> from *input* results in an error, then return an error; otherwise, return a new Date object<sup>p56</sup> representing the parsed time<sup>p82</sup> in UTC on 1970-01-01.

The <u>algorithm to convert a Date object to a string p521</u>, given a <u>Date object input</u>, is as follows: Return a <u>valid time string p82</u> that represents the UTC <u>time p82</u> component that is represented by *input*.

#### **Bookkeeping details**

- ■The following common <u>input<sup>p517</sup></u> element content attributes, IDL attributes, and methods <u>apply<sup>p520</sup></u> to the element: <u>autocomplete<sup>p600</sup></u>, <u>list<sup>p553</sup></u>, <u>max<sup>p551</sup></u>, <u>min<sup>p551</sup></u>, <u>readonly<sup>p547</sup></u>, <u>required<sup>p548</sup></u>, and <u>step<sup>p522</sup></u> content attributes; <u>list<sup>p559</sup></u>, <u>value<sup>p556</sup></u>, <u>valueAsDate<sup>p557</sup></u>, and <u>valueAsNumber<sup>p558</sup></u> IDL attributes; <u>select()<sup>p615</sup></u>, <u>stepDown()<sup>p558</sup></u>, and <u>stepUp()<sup>p558</sup></u> methods.
- ■The <u>value<sup>p556</sup></u> IDL attribute is in mode <u>value<sup>p556</sup></u>.
- ■The input and change<sup>p1451</sup> events apply<sup>p520</sup>.
- The following content attributes must not be specified and <u>do not apply<sup>p520</sup></u> to the element: accept<sup>p540</sup>, alt<sup>p543</sup>, checked<sup>p521</sup>, dirname<sup>p596</sup>, formaction<sup>p598</sup>, formenctype<sup>p599</sup>, formethod<sup>p599</sup>, formtarget<sup>p599</sup>, height<sup>p474</sup>, maxlength<sup>p546</sup>, minlength<sup>p546</sup>, multiple<sup>p549</sup>, pattern<sup>p549</sup>, placeholder<sup>p555</sup>, popovertarget<sup>p886</sup>, popovertargetaction<sup>p887</sup>, size<sup>p547</sup>, src<sup>p543</sup>, and width<sup>p474</sup>.
- ■The following IDL attributes and methods <u>do not apply<sup>p520</sup></u> to the element: <u>checked<sup>p557</sup></u>, <u>files<sup>p557</sup></u>, <u>selectionStart<sup>p615</sup></u>, <u>selectionEnd<sup>p615</sup></u>, and <u>selectionDirection<sup>p615</sup></u> IDL attributes; <u>setRangeText()<sup>p616</sup></u>, and <u>setSelectionRange()<sup>p615</sup></u> methods.

# 4.10.5.1.11 Local Date and Time state (type=datetime-local) §<sup>p53</sup>

When an <u>input  $p^{517}$ </u> element's <u>type  $p^{519}$ </u> attribute is in the <u>Local Date and Time  $p^{532}$ </u> state, the rules in this section apply.

The <u>input<sup>p517</sup></u> element <u>represents<sup>p139</sup></u> a control for setting the element's <u>value<sup>p593</sup></u> to a string representing a <u>local date and time<sup>p83</sup></u>, with no time-zone offset information.

If the element is *mutable<sup>p593</sup>*, the user agent should allow the user to change the <u>date and time<sup>p83</sup></u> represented by its <u>value<sup>p593</sup></u>, as obtained by <u>parsing a date and time<sup>p84</sup></u> from it. User agents must not allow the user to set the <u>value<sup>p593</sup></u> to a non-empty string that is not a <u>valid normalized local date and time string<sup>p84</sup></u>. If the user agent provides a user interface for selecting a <u>local date and time<sup>p83</sup></u>, then the <u>value<sup>p593</sup></u> must be set to a <u>valid normalized local date and time string<sup>p84</sup></u> representing the user's selection. User agents should allow the user to set the <u>value<sup>p593</sup></u> to the empty string.

**Constraint validation**: While the user interface describes input that the user agent cannot convert to a <u>valid normalized local date</u> and time string  $p^{84}$ , the control is <u>suffering from bad input</u>  $p^{618}$ .

#### Note

See the introduction section<sup>p509</sup> for a discussion of the difference between the input format and submission format for date, time, and number form controls, and the implementation notes<sup>p546</sup> regarding localization of form controls.

The value<sup>p521</sup> attribute, if specified and not empty, must have a value that is a valid local date and time string<sup>p83</sup>.

**The value sanitization algorithm**<sup>p521</sup> **is as follows**: If the value<sup>p593</sup> of the element is a valid local date and time string<sup>p83</sup>, then set it <sup>532</sup>

to a <u>valid normalized local date and time string <sup>p84</sup></u> representing the same date and time; otherwise, set it to the empty string instead.

The min<sup>p551</sup> attribute, if specified, must have a value that is a valid local date and time string<sup>p83</sup>. The max<sup>p551</sup> attribute, if specified, must have a value that is a valid local date and time string<sup>p83</sup>.

The step  $p^{p552}$  attribute is expressed in seconds. The step scale factor  $p^{p552}$  is 1000 (which converts the seconds to milliseconds, as used in the other algorithms). The default step  $p^{p552}$  is 60 seconds.

When the element is <u>suffering from a step mismatch<sup>p618</sup></u>, the user agent may round the element's <u>value<sup>p593</sup></u> to the nearest <u>local date</u> and time<sup>p83</sup> for which the element would not <u>suffer from a step mismatch<sup>p618</sup></u>.

The algorithm to convert a string to a number  $p^{521}$ , given a string *input*, is as follows: If parsing a date and time  $p^{84}$  from *input* results in an error, then return an error; otherwise, return the number of milliseconds elapsed from midnight on the morning of 1970-01-01 (the time represented by the value "1970-01-01T00:00:00.0") to the parsed local date and time  $p^{83}$ , ignoring leap seconds.

The algorithm to convert a number to a string<sup>p521</sup>, given a number *input*, is as follows: Return a valid normalized local date and time string<sup>p84</sup> that represents the date and time that is *input* milliseconds after midnight on the morning of 1970-01-01 (the time represented by the value "1970-01-01T00:00:00.0").

### Note

See the note on historical dates<sup>p529</sup> in the Date<sup>p528</sup> state section.

#### **Bookkeeping details**

- ■The following common input<sup>p517</sup> element content attributes, IDL attributes, and methods apply<sup>p520</sup> to the element: autocomplete<sup>p600</sup>, list<sup>p553</sup>, max<sup>p551</sup>, min<sup>p551</sup>, readonly<sup>p547</sup>, required<sup>p548</sup>, and step<sup>p552</sup> content attributes; list<sup>p559</sup>, value<sup>p556</sup>, and valueAsNumber<sup>p558</sup> IDL attributes; select()<sup>p615</sup>, stepDown()<sup>p558</sup>, and stepUp()<sup>p558</sup> methods.
- ■The <u>value<sup>p556</sup></u> IDL attribute is in mode <u>value<sup>p556</sup></u>.
- ■The <u>input</u> and <u>change<sup>p1451</sup></u> events <u>apply<sup>p520</sup></u>.
- The following content attributes must not be specified and <u>do not apply<sup>p520</sup></u> to the element: <u>accept<sup>p540</sup></u>, <u>alt<sup>p543</sup></u>, <u>checked<sup>p521</sup></u>, <u>dirname<sup>p596</sup></u>, <u>formaction<sup>p598</sup></u>, <u>formenctype<sup>p599</sup></u>, <u>formmethod<sup>p599</sup></u>, <u>formnovalidate<sup>p599</sup></u>, <u>formtarget<sup>p599</sup></u>, <u>height<sup>p474</sup></u>, <u>maxlength<sup>p546</sup></u>, <u>minlength<sup>p546</sup></u>, <u>multiple<sup>p549</sup></u>, <u>pattern<sup>p549</sup></u>, <u>placeholder<sup>p555</sup></u>, <u>popovertargetaction<sup>p887</sup></u>, <u>size<sup>p547</sup></u>, <u>size<sup>p543</sup></u>, and width<sup>p474</sup>.
- ■The following IDL attributes and methods <u>do not apply<sup>0520</sup></u> to the element: <u>checked<sup>p557</sup></u>, <u>files<sup>0557</sup></u>, <u>selectionStart<sup>0615</sup></u>, <u>selectionEnd<sup>p615</sup></u>, <u>selectionEnd<sup>p615</sup></u>, <u>selectionEnd<sup>p615</sup></u>, and <u>setSelectionRange()<sup>p615</sup></u> methods.

#### Example

The following example shows part of a flight booking application. The application uses an <u>input<sup>p517</sup></u> element with its <u>type<sup>p519</sup></u> attribute set to <u>datetime-local<sup>p532</sup></u>, and it then interprets the given date and time in the time zone of the selected airport.

```
<fieldset>
<legend>Destination</legend>
<label>Airport: <input type=text name=to list=airports></label>
<label>Departure time: <input type=datetime-local name=totime step=3600></label>
</fieldset>
<datalist id=airports>
<option value=ATL label="Atlanta">
<option value=ATL label="Atlanta">
<option value=MEM label="Memphis">
<option value=MEM label="Memphis">
<option value=LHR label="London Heathrow">
<option value=LHR label="Los Angeles">
<option value=FRA label="Frankfurt">
</datalist>
```

### 4.10.5.1.12 Number state (type=number) §p53

When an input<sup>p517</sup> element's type<sup>p519</sup> attribute is in the Number<sup>p533</sup> state, the rules in this section apply.

The <u>input  $p^{517}$ </u> element <u>represents  $p^{139}$ </u> a control for setting the element's <u>value  $p^{593}$ </u> to a string representing a number.

If the element is  $mutable^{p593}$ , the user agent should allow the user to change the number represented by its value<sup>p593</sup>, as obtained from applying the rules for parsing floating-point number values<sup>p76</sup> to it. User agents must not allow the user to set the value<sup>p593</sup> to a non-

empty string that is not a <u>valid floating-point number<sup>p75</sup></u>. If the user agent provides a user interface for selecting a number, then the <u>value<sup>p593</sup></u> must be set to the <u>best representation of the number representing the user's selection as a floating-point number<sup>p76</sup></u>. User agents should allow the user to set the <u>value<sup>p593</sup></u> to the empty string.

**Constraint validation**: While the user interface describes input that the user agent cannot convert to a <u>valid floating-point</u> number<sup>p75</sup>, the control is <u>suffering from bad input<sup>p618</sup></u>.

# Note

This specification does not define what user interface user agents are to use; user agent vendors are encouraged to consider what would best serve their users' needs. For example, a user agent in Persian or Arabic markets might support Persian and Arabic numeric input (converting it to the format required for submission as described above). Similarly, a user agent designed for Romans might display the value in Roman numerals rather than in decimal; or (more realistically) a user agent designed for the French market might display the value with apostrophes between thousands and commas before the decimals, and allow the user to enter a value in that manner, internally converting it to the submission format described above.

The value<sup>p521</sup> attribute, if specified and not empty, must have a value that is a valid floating-point number<sup>p75</sup>.

The value sanitization algorithm<sup>p521</sup> is as follows: If the value<sup>p593</sup> of the element is not a valid floating-point number<sup>p75</sup>, then set it to the empty string instead.

The  $\min^{p551}$  attribute, if specified, must have a value that is a <u>valid floating-point number<sup>p75</sup></u>. The  $\max^{p551}$  attribute, if specified, must have a value that is a <u>valid floating-point number<sup>p75</sup></u>.

The step scale factor<sup>p552</sup> is 1. The default step<sup>p552</sup> is 1 (allowing only integers to be selected by the user, unless the step base<sup>p552</sup> has a non-integer value).

When the element is <u>suffering from a step mismatch<sup>p618</sup></u>, the user agent may round the element's <u>value<sup>p593</sup></u> to the nearest number for which the element would not <u>suffer from a step mismatch<sup>p618</sup></u>. If there are two such numbers, user agents are encouraged to pick the one nearest positive infinity.

**The algorithm to convert a string to a number**<sup>p521</sup>, **given a string** *input*, **is as follows**: If applying the <u>rules for parsing</u> <u>floating-point number values</u><sup>p76</sup> to *input* results in an error, then return an error; otherwise, return the resulting number.

The algorithm to convert a number to a string<sup>p521</sup>, given a number *input*, is as follows: Return a valid floating-point number<sup>p75</sup> that represents *input*.

#### **Bookkeeping details**

- •The following common input<sup>p517</sup> element content attributes, IDL attributes, and methods apply<sup>p520</sup> to the element: autocomplete<sup>p600</sup>, list<sup>p553</sup>, max<sup>p551</sup>, min<sup>p551</sup>, placeholder<sup>p555</sup>, readonly<sup>p547</sup>, required<sup>p548</sup>, and step<sup>p552</sup> content attributes; list<sup>p559</sup>, value<sup>p556</sup>, and valueAsNumber<sup>p558</sup> IDL attributes; select()<sup>p615</sup>, stepDown()<sup>p558</sup>, and stepUp()<sup>p558</sup> methods.
- ■The <u>value<sup>p556</sup></u> IDL attribute is in mode <u>value<sup>p556</sup></u>.
- ■The <u>input</u> and <u>change<sup>p1451</sup></u> events <u>apply<sup>p520</sup></u>.
- ■The following content attributes must not be specified and <u>do not apply<sup>p520</sup></u> to the element: <u>accept<sup>p540</sup></u>, <u>alt<sup>p543</sup></u>, <u>checked<sup>p521</sup></u>, <u>dirname<sup>p596</sup></u>, <u>formaction<sup>p598</sup></u>, <u>formaction<sup>p599</sup></u>, <u>formation<sup>p599</sup></u>, <u>formation<sup>p599</sup></u>, <u>formation<sup>p540</sup></u>, <u>milliple<sup>p546</sup></u>, <u>milliple<sup>p549</sup></u>, <u>pattern<sup>p549</sup></u>, <u>popovertarget<sup>p886</sup></u>, <u>popovertarget<sup>p549</sup></u>, <u>size<sup>p547</sup></u>, <u>size<sup>p543</sup></u>, <u>and width<sup>p474</sup></u>.
- The following IDL attributes and methods do not apply<sup>6520</sup> to the element: checked<sup>6557</sup>, files<sup>6557</sup>, selectionStart<sup>615</sup>, selectionEnd<sup>615</sup>, selectionEnd<sup>615</sup>, selectionEnd<sup>615</sup>, selectionEnd<sup>615</sup>, selectionEnd<sup>615</sup>, and setSelectionRange().<sup>615</sup> methods.

#### Example

Here is an example of using a numeric input control:

<lp><label>How much do you want to charge? \$<input type=number min=0 step=0.01 name=price></label></label>

As described above, a user agent might support numeric input in the user's local format, converting it to the format required for submission as described above. This might include handling grouping separators (as in "872,000,000,000") and various decimal separators (such as "3,99" vs "3.99") or using local digits (such as those in Arabic, Devanagari, Persian, and Thai).

# Note

The type=number state is not appropriate for input that happens to only consist of numbers but isn't strictly speaking a number. For example, it would be inappropriate for credit card numbers or US postal codes. A simple way of determining whether to use type=number is to consider whether it would make sense for the input control to have a spinbox interface (e.g. with "up" and "down" arrows). Getting a credit card number wrong by 1 in the last digit isn't a minor mistake, it's as wrong as getting every digit incorrect. So it would not make sense for the user to select a credit card number using "up" and "down" buttons. When a spinbox interface is not appropriate, type=text is probably the right choice (possibly with an inputmode<sup>p854</sup> or pattern<sup>p549</sup> attribute).

# 4.10.5.1.13 Range state (type=range) §<sup>p53</sup>

When an  $input^{p517}$  element's type<sup>p519</sup> attribute is in the Range<sup>p535</sup> state, the rules in this section apply.

The <u>input<sup>p517</sup></u> element <u>represents<sup>p139</sup></u> a control for setting the element's <u>value<sup>p593</sup></u> to a string representing a number, but with the caveat that the exact value is not important, letting UAs provide a simpler interface than they do for the <u>Number<sup>p533</sup></u> state.

If the element is  $mutable^{p593}$ , the user agent should allow the user to change the number represented by its value<sup>p593</sup>, as obtained from applying the <u>rules for parsing floating-point number values<sup>p76</sup></u> to it. User agents must not allow the user to set the <u>value<sup>p593</sup></u> to a string that is not a <u>valid floating-point number<sup>p75</sup></u>. If the user agent provides a user interface for selecting a number, then the <u>value<sup>p593</sup></u> must be set to a <u>best representation of the number representing the user's selection as a floating-point number<sup>p76</sup></u>. User agents must not allow the user to set the <u>value<sup>p593</sup></u> to the empty string.

**Constraint validation**: While the user interface describes input that the user agent cannot convert to a <u>valid floating-point</u> number<sup>p75</sup>, the control is <u>suffering from bad input<sup>p618</sup></u>.

The value<sup>p521</sup> attribute, if specified, must have a value that is a valid floating-point number<sup>p75</sup>.

The value sanitization algorithm<sup>p521</sup> is as follows: If the value<sup>p593</sup> of the element is not a valid floating-point number<sup>p75</sup>, then set it to the best representation, as a floating-point number<sup>p76</sup>, of the default value<sup>p535</sup></sup>.

The **default value** is the minimum<sup>p551</sup> plus half the difference between the minimum<sup>p551</sup> and the maximum<sup>p551</sup>, unless the maximum<sup>p551</sup> is less than the minimum<sup>p551</sup>, in which case the <u>default value<sup>p535</sup></u> is the minimum<sup>p551</sup>.

When the element is <u>suffering from an underflow<sup>p618</sup></u>, the user agent must set the element's <u>value<sup>p593</sup></u> to the <u>best representation</u>, as a <u>floating-point number<sup>p76</sup></u>, of the <u>minimum<sup>p551</sup></u>.

When the element is <u>suffering from an overflow p618</u>, if the maximum p551 is not less than the minimum p551, the user agent must set the element's <u>value p593</u> to a <u>valid floating-point number p75</u> that represents the maximum p551.

When the element is <u>suffering from a step mismatch<sup>p618</sup></u>, the user agent must round the element's <u>value<sup>p593</sup></u> to the nearest number for which the element would not <u>suffer from a step mismatch<sup>p618</sup></u>, and which is greater than or equal to the <u>minimum<sup>p551</sup></u>, and, if the <u>maximum<sup>p551</sup></u> is not less than the <u>minimum<sup>p551</sup></u>, which is less than or equal to the <u>maximum<sup>p551</sup></u>, if there is a number that matches these constraints. If two numbers match these constraints, then user agents must use the one nearest to positive infinity.

### Example

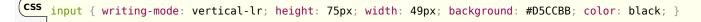
For example, the markup <input type="range" min=0 max=100 step=20 value=50> results in a range control whose initial value is 60.

### Example

Here is an example of a range control using an autocomplete list with the <u>list<sup>p553</sup></u> attribute. This could be useful if there are values along the full range of the control that are especially important, such as preconfigured light levels or typical speed limits in a range control used as a speed control. The following markup fragment:

```
<input type="range" min="-100" max="100" value="0" step="10" name="power" list="powers">
<datalist id="powers">
<datalist id="powers">
<option value="0">
<option value="0">
<option value="0">
<option value="0">
<option value="0">
</option value="0"
</option value="0">
</option value="0"
</option va
```

...with the following style sheet applied:



...might render as:



Note how the UA determined the orientation of the control from the ratio of the style-sheet-specified height and width properties. The colors were similarly derived from the style sheet. The tick marks, however, were derived from the markup. In particular, the step<sup>p552</sup> attribute has not affected the placement of tick marks, the UA deciding to only use the author-specified completion values and then adding longer tick marks at the extremes.

Note also how the invalid value ++50 was ignored.

## Example

For another example, consider the following markup fragment:

<input name=x type=range min=100 max=700 step=9.09090909 value=509.090909>

A user agent could display in a variety of ways, for instance:



Or, alternatively, for instance:

```
here a second se
```

The user agent could pick which one to display based on the dimensions given in the style sheet. This would allow it to maintain the same resolution for the tick marks, despite the differences in width.

### Example

Finally, here is an example of a range control with two labeled values:

```
<input type="range" name="a" list="a-values">
<datalist id="a-values">
<option value="10" label="Low">
<option value="90" label="High">
</datalist>
```

With styles that make the control draw vertically, it might look as follows:



# Note

In this state, the range and step constraints are enforced even during user input, and there is no way to set the value to the empty string.

The min<sup>p551</sup> attribute, if specified, must have a value that is a <u>valid floating-point number<sup>p75</sup></u>. The <u>default minimum<sup>p551</sup></u> is 0. The max<sup>p551</sup> attribute, if specified, must have a value that is a <u>valid floating-point number<sup>p75</sup></u>. The <u>default maximum<sup>p551</sup></u> is 100.

The step scale factor<sup>p552</sup> is 1. The default step<sup>p552</sup> is 1 (allowing only integers, unless the min<sup>p551</sup> attribute has a non-integer value).

The algorithm to convert a string to a number<sup>p521</sup>, given a string *input*, is as follows: If applying the <u>rules for parsing</u> floating-point number values<sup>p76</sup> to *input* results in an error, then return an error; otherwise, return the resulting number.

The algorithm to convert a number to a string<sup>p521</sup>, given a number *input*, is as follows: Return the <u>best representation</u>, as a <u>floating-point number</u><sup>p76</sup>, of *input*.

#### **Bookkeeping details**

- •The following common input<sup>p517</sup> element content attributes, IDL attributes, and methods apply<sup>p520</sup> to the element: autocomplete<sup>6600</sup>, list<sup>p553</sup>, max<sup>p551</sup>, min<sup>p551</sup>, and stepp<sup>552</sup> content attributes; list<sup>p559</sup>, value<sup>5556</sup>, and valueAsNumber<sup>p558</sup> IDL attributes; stepDown()<sup>p558</sup> and stepUp()<sup>p558</sup> methods.
- ■The <u>value<sup>p556</sup></u> IDL attribute is in mode <u>value<sup>p556</sup></u>.
- ■The <u>input</u> and <u>change<sup>p1451</sup></u> events <u>apply<sup>p520</sup></u>.
- The following content attributes must not be specified and <u>do not apply<sup>p520</sup></u> to the element: <u>accept<sup>p540</sup></u>, <u>alt<sup>p543</sup></u>, <u>checked<sup>p521</sup></u>, <u>dirname<sup>p596</sup></u>, <u>formaction<sup>p598</sup></u>, <u>formectype<sup>p599</sup></u>, <u>formethod<sup>p599</sup></u>, <u>formtarget<sup>p599</sup></u>, <u>height<sup>p474</sup></u>, <u>maxlength<sup>p546</sup></u>, <u>millength<sup>p546</sup></u>, <u>multiple<sup>p549</sup></u>, <u>pattern<sup>p549</sup></u>, <u>placeholder<sup>p555</sup></u>, <u>popovertarget<sup>p886</sup></u>, <u>popovertargetaction<sup>p887</sup></u>, <u>readonly<sup>p547</sup></u>, <u>required<sup>p548</sup></u>, <u>size<sup>p547</sup></u>, <u>src<sup>p543</sup></u>, <u>and width<sup>p474</sup></u>.
- ■The following IDL attributes and methods <u>do not apply<sup>p520</sup></u> to the element: <u>checked<sup>p557</sup></u>, <u>files<sup>p557</sup></u>, <u>selectionStart<sup>p615</sup></u>, <u>selectionEnd<sup>p615</sup></u>, <u>selectionEnd<sup>p615</sup></u>, <u>selectionDirection<sup>p615</sup></u>, and <u>valueAsDate<sup>p557</sup></u> IDL attributes; <u>select()<sup>p615</sup></u>, <u>setRangeText()<sup>p616</sup></u>, and <u>setSelectionRange()<sup>p615</sup></u> methods.

# 4.10.5.1.14 Color state (type=color) §<sup>p53</sup>

When an <u>input<sup>p517</sup></u> element's <u>type<sup>p519</sup></u> attribute is in the <u>Color<sup>p537</sup></u> state, the rules in this section apply.

The <u>input<sup>p517</sup></u> element <u>represents<sup>p139</sup></u> a color well control, for setting the element's <u>value<sup>p593</sup></u> to a string representing a <u>simple color<sup>p92</sup></u>.

## Note

In this state, there is always a color picked, and there is no way to set the value to the empty string.

If the element is *mutable*<sup>p593</sup>, the user agent should allow the user to change the color represented by its <u>value</u><sup>p593</sup>, as obtained from applying the <u>rules for parsing simple color values</u><sup>p92</sup> to it. User agents must not allow the user to set the <u>value</u><sup>p593</sup> to a string that is not a <u>valid lowercase simple color</u><sup>p92</sup>. If the user agent provides a user interface for selecting a color, then the <u>value</u><sup>p593</sup> must be set to the result of using the <u>rules for serializing simple color values</u><sup>p92</sup> to the user's selection. User agents must not allow the user to set the <u>value</u><sup>p593</sup> to the empty string.

The input activation behavior<sup>p522</sup> for such an element element is to show the picker, if applicable<sup>p559</sup>, for element.

**Constraint validation**: While the user interface describes input that the user agent cannot convert to a <u>valid lowercase simple</u>  $color^{p92}$ , the control is <u>suffering from bad input<sup>p618</sup></u>.

The value<sup>p521</sup> attribute, if specified and not empty, must have a value that is a valid simple color<sup>p92</sup>.

**The value sanitization algorithm**<sup>p521</sup> **is as follows**: If the value<sup>p593</sup> of the element is a valid simple color<sup>p92</sup>, then set it to the value<sup>p593</sup> of the element <u>converted to ASCII lowercase</u>; otherwise, set it to the string "#000000".

#### **Bookkeeping details**

- The following common input<sup>p317</sup> element content attributes and IDL attributes apply<sup>p320</sup> to the element: autocomplete<sup>p600</sup> and list<sup>p533</sup> content attributes; list<sup>p359</sup> and value<sup>p556</sup> IDL attributes; select()<sup>p615</sup> method.
- ■The <u>value<sup>p556</sup></u> IDL attribute is in mode <u>value<sup>p556</sup></u>.
- ■The input and change<sup>p1451</sup> events apply<sup>p520</sup>.
- The following content attributes must not be specified and <u>do not apply<sup>0520</sup></u> to the element: accept<sup>0540</sup>, alt<sup>0543</sup>, checked<sup>0521</sup>, dirname<sup>0596</sup>, formaction<sup>0598</sup>, formenctype<sup>0599</sup>, formtarget<sup>0599</sup>, height<sup>0474</sup>, max<sup>0551</sup>, maxlength<sup>0546</sup>, min<sup>0551</sup>, minlength<sup>0546</sup>, multiple<sup>0549</sup>, pattern<sup>0549</sup>, placeholder<sup>0555</sup>, popovertarget<sup>0886</sup>, popovertargetaction<sup>0887</sup>, readonly<sup>0547</sup>, required<sup>0548</sup>, size<sup>0547</sup>, src<sup>0543</sup>, step<sup>0552</sup>, and width<sup>0474</sup>.
- ■The following IDL attributes and methods <u>do not apply<sup>p520</sup></u> to the element: <u>checked<sup>p557</sup></u>, <u>files<sup>p557</sup></u>, <u>selectionStart<sup>p615</sup></u>, <u>selectionEnd<sup>p615</sup></u>, <u>selectionEnd<sup>p615</sup></u>, <u>selectionEnd<sup>p615</sup></u>, <u>selectionRange()<sup>p615</sup></u>, <u>stepDown()<sup>p558</sup></u>, and <u>stepUp()<sup>p558</sup></u> methods.

## 4.10.5.1.15 Checkbox state (type=checkbox) §<sup>p53</sup>

When an input  $p^{517}$  element's type  $p^{519}$  attribute is in the Checkbox  $p^{538}$  state, the rules in this section apply.

The input<sup>p517</sup> element represents<sup>p139</sup> a two-state control that represents the element's checkedness<sup>p593</sup> state. If the element's checkedness<sup>p593</sup> state is true, the control represents a positive selection, and if it is false, a negative selection. If the element's indeterminate<sup>p523</sup> IDL attribute is set to true, then the control's selection should be obscured as if the control was in a third, indeterminate, state.

# Note

The control is never a true tri-state control, even if the element's  $indeterminate^{p523}$  IDL attribute is set to true. The  $indeterminate^{p523}$  IDL attribute only gives the appearance of a third state.

The input activation behavior<sup>p522</sup> is to run the following steps:

- 1. If the element is not <u>connected</u>, then return.
- 2. Fire an event named input at the element with the bubbles and composed attributes initialized to true.
- 3. Fire an event named change<sup>p1451</sup> at the element with the bubbles attribute initialized to true.

**Constraint validation**: If the element is <u>required</u><sup>p548</sup></sup> and its <u>checkedness</u><sup><math>p593</sup> is false, then the element is <u>suffering from being</u> missing <sup>p618</sup>.</sup></sup>

# For web developers (non-normative)

# input.indeterminate<sup>p523</sup> [ = value ]

When set, overrides the rendering of checkbox<sup>p538</sup> controls so that the current value is not visible.

#### **Bookkeeping details**

- •The following common <u>input<sup>p517</sup></u> element content attributes and IDL attributes <u>apply<sup>p520</sup></u> to the element: <u>checked<sup>p521</sup></u>, and <u>required<sup>p548</sup></u> content attributes; <u>checked<sup>p557</sup></u> and <u>yalue<sup>p556</sup></u> IDL attributes.
- ■The value<sup>p556</sup> IDL attribute is in mode default/on<sup>p557</sup>.
- ■The <u>input</u> and <u>change<sup>p1451</sup></u> events <u>apply<sup>p520</sup></u>.
- •The following content attributes must not be specified and <u>do not apply<sup>p520</sup></u> to the element: <u>accept<sup>p540</sup></u>, <u>alt<sup>p543</sup></u>, <u>autocomplete<sup>p600</sup></u>, <u>dirname<sup>p596</sup></u>, <u>formaction<sup>p598</sup></u>, <u>formenctype<sup>p599</sup></u>, <u>formmethod<sup>p598</sup></u>, <u>formnovalidate<sup>p599</sup></u>, <u>formtarget<sup>p599</sup></u>, <u>height<sup>p474</sup></u>, <u>list<sup>p551</sup></u>, <u>maxlength<sup>p546</sup></u>, <u>min<sup>p551</sup></u>, <u>minlength<sup>p546</sup></u>, <u>multiple<sup>p549</sup></u>, <u>pattern<sup>p549</sup></u>, <u>placeholder<sup>p555</sup></u>, <u>popovertarget<sup>p886</sup></u>, <u>popovertargetaction<sup>p887</sup></u>, <u>readonly<sup>p547</sup></u>, <u>size<sup>p543</sup></u>, <u>step<sup>p522</sup></u>, and width<sup>p474</sup>.
- ■The following IDL attributes and methods <u>do not apply<sup>0520</sup></u> to the element: <u>files<sup>0557</sup></u>, <u>list<sup>0559</sup></u>, <u>selectionStart<sup>0615</sup></u>, <u>selectionEnd<sup>p615</sup></u>, <u>selectionDirection<sup>p615</sup></u>, <u>valueAsDate<sup>p557</sup></u>, and <u>valueAsNumber<sup>0558</sup></u> IDL attributes; <u>select()<sup>0615</sup></u>, <u>setRangeText()<sup>0616</sup></u>, <u>setSelectionRange()<sup>0615</sup></u>, <u>stepDown()<sup>0558</sup></u>, and <u>stepUp()<sup>0558</sup></u>, methods.

# 4.10.5.1.16 Radio Button state (type=radio) §<sup>p53</sup>

When an input<sup>p517</sup> element's type<sup>p519</sup> attribute is in the Radio Button<sup>p539</sup> state, the rules in this section apply.

The  $input^{p517}$  element  $represents^{p139}$  a control that, when used in conjunction with other  $input^{p517}$  elements, forms a *radio button*  $group^{p539}$  in which only one control can have its <u>checkedness^{p593}</u> state set to true. If the element's <u>checkedness^{p593}</u> state is true, the control represents the selected control in the group, and if it is false, it indicates a control in the group that is not selected.

The **radio button group** that contains an <u>input<sup>p517</sup></u> element *a* also contains all the other <u>input<sup>p517</sup></u> elements *b* that fulfill all of the following conditions:

- The <u>input<sup>p517</sup></u> element *b*'s <u>type<sup>p519</sup></u> attribute is in the <u>Radio Button<sup>p539</sup></u> state.
- Either *a* and *b* have the same form owner<sup>p593</sup>, or they both have no form owner<sup>p593</sup>.
- Both *a* and *b* are in the same tree.
- They both have a name<sup>p595</sup> attribute, their name<sup>p595</sup> attributes are not empty, and the value of a's name<sup>p595</sup> attribute equals the value of b's name<sup>p595</sup> attribute.

A tree must not contain an <u>input<sup>p517</sup></u> element whose <u>radio button group<sup>p539</sup></u> contains only that element.

When any of the following phenomena occur, if the element's <u>checkedness<sup>p593</sup></u> state is true after the occurrence, the <u>checkedness<sup>p593</sup></u> state of all the other elements in the same <u>radio button group<sup>p539</sup></u> must be set to false:

- The element's <u>checkedness<sup>p593</sup></u> state is set to true (for whatever reason).
- The element's <u>name<sup>p595</sup></u> attribute is set, changed, or removed.
- The element's <u>form owner<sup>p593</sup></u> changes.
- <u>A type change is signalled <sup>p523</sup></u> for the element.

The input activation behavior<sup>p522</sup> is to run the following steps:

- 1. If the element is not <u>connected</u>, then return.
- 2. Fire an event named input at the element with the bubbles and composed attributes initialized to true.
- 3. <u>Fire an event named change<sup>p1451</sup></u> at the element with the <u>bubbles</u> attribute initialized to true.

**Constraint validation**: If an element in the *radio button group*<sup>p539</sup></sup> is*required*<sup><math>p548</sup>, and all of the <u>input</u><sup>p517</sup></sup> elements in the*radio button group*<sup><math>p539</sup> have a <u>checkedness</u><sup>p593</sup> that is false, then the element is <u>suffering from being missing</u><sup>p618</sup>.</sup></sup></sup></sup></sup></sup>

#### Example

The following example, for some reason, has specified that puppers are both required<sup>p548</sup> and disabled<sup>p597</sup>:

```
<form>
<label><input type="radio" name="dog-type" value="pupper" required disabled> Pupper</label>
<label><input type="radio" name="dog-type" value="doggo"> Doggo</label>
<button>Make your choice</button>
</form>
```

If the user tries to submit this form without first selecting "Doggo", then *both* <u>input</u><sup>p517</sup> elements will be <u>suffering from being</u> missing<sup>p618</sup>, since an element in the <u>radio button group</u><sup>p539</sup> is <u>required</u><sup>p548</sup> (viz. the first element), and both of the elements in the radio button group have a false <u>checkedness</u><sup>p593</sup>.

On the other hand, if the user selects "Doggo" and then submits the form, then neither <u>input<sup>p517</sup></u> element will be <u>suffering from</u> being missing  $p^{618}$ , since while one of them is required  $p^{548}$ , not all of them have a false <u>checkedness  $p^{593}$ </u>.

#### Note

If none of the radio buttons in a <u>radio button group<sup>p539</sup></u> are checked, then they will all be initially unchecked in the interface, until such time as one of them is checked (either by the user or by script).

- •The following common <u>input<sup>p517</sup></u> element content attributes and IDL attributes <u>apply<sup>p520</sup></u> to the element: <u>checked<sup>p521</sup></u> and <u>required<sup>p548</sup></u> content attributes; <u>checked<sup>p557</sup></u> and <u>value<sup>p556</sup></u> IDL attributes.
- ■The value<sup>p556</sup> IDL attribute is in mode default/on<sup>p557</sup>.
- ■The input and change<sup>p1451</sup> events apply<sup>p520</sup>.
- ■The following content attributes must not be specified and <u>do not apply<sup>0520</sup></u> to the element: <u>accept<sup>0540</sup></u>, <u>alt<sup>0543</sup></u>, <u>autocomplete<sup>0600</sup></u>, <u>dirname<sup>0596</sup></u>, <u>formaction<sup>0598</sup></u>, <u>formaction<sup>0599</sup></u>, <u>height<sup>0474</sup></u>, <u>list<sup>0533</sup></u>, <u>max<sup>0551</sup></u>, <u>maxlength<sup>0546</sup></u>, <u>min<sup>0551</sup></u>, <u>minlength<sup>0546</sup></u>, <u>multiple<sup>0549</sup></u>, <u>pattern<sup>0549</sup></u>, <u>placeholder<sup>0555</sup></u>, <u>popovertarget<sup>0886</sup></u>, <u>popovertargetaction<sup>0887</sup></u>, <u>readonly<sup>0547</sup></u>, <u>size<sup>0547</sup></u>, <u>size<sup>0543</sup></u>, <u>step<sup>0522</sup></u>, and width<sup>0474</sup>.
- •The following IDL attributes and methods <u>do not apply<sup>p520</sup></u> to the element: <u>files<sup>p557</sup></u>, <u>list<sup>p559</sup></u>, <u>selectionStart<sup>p615</sup></u>, <u>selectionEnd<sup>p615</sup></u>, <u>selectionDirection<sup>p615</sup></u>, <u>valueAsDate<sup>p557</sup></u>, and <u>valueAsNumber<sup>p558</sup></u> IDL attributes; <u>select()<sup>p615</sup></u>, <u>setRangeText()<sup>p616</sup></u>, <u>setSelectionRange()<sup>p615</sup></u>, <u>stepDown()<sup>p558</sup></u>, and <u>stepUp()<sup>p558</sup></u>, methods.

# 4.10.5.1.17 File Upload state (type=file) §<sup>p54</sup>

MDN

When an input <sup>p517</sup> element's type <sup>p519</sup> attribute is in the File Upload <sup>p540</sup> state, the rules in this section apply.

The <u>input<sup>p517</sup></u> element <u>represents<sup>p139</sup></u> a list of **selected files**, each file consisting of a filename, a file type, and a file body (the contents of the file).

Filenames must not contain <u>path components<sup>p540</sup></u>, even in the case that a user has selected an entire directory hierarchy or multiple files with the same name from different directories. **Path components**, for the purposes of the <u>File Upload p540</u> state, are those parts of filenames that are separated by U+005C REVERSE SOLIDUS character (\) characters.

Unless the multiple<sup>p549</sup> attribute is set, there must be no more than one file in the list of selected files<sup>p540</sup>.

The input activation behavior<sup>p522</sup> for such an element element is to show the picker, if applicable<sup>p559</sup>, for element.

If the element is  $mutable^{p593}$ , the user agent should allow the user to change the files on the list in other ways also, e.g., adding or removing files by drag-and-drop. When the user does so, the user agent must update the file selection<sup>p540</sup> for the element.

If the element is not *mutable<sup>p593</sup>*, the user agent must not allow the user to change the element's selection.

To **update the file selection** for an element *element*:

- 1. <u>Queue an element task plinn</u> on the <u>user interaction task source plins</u> given *element* and the following steps:
  - 1. Update *element*'s <u>selected files  $p^{540}$ </u> so that it represents the user's selection.
  - 2. <u>Fire an event named input</u> at the input<sup>p517</sup> element, with the <u>bubbles</u> and <u>composed</u> attributes initialized to true.
  - 3. <u>Fire an event named change<sup>p1451</sup></u> at the <u>input<sup>p517</sup></u> element, with the <u>bubbles</u> attribute initialized to true.

**Constraint validation**: If the element is <u>required</u><sup>p548</sup> and the list of <u>selected files</u><sup>p540</sup> is empty, then the element is <u>suffering from</u> being missing <sup>p618</sup>.</sup>

The accept attribute may be specified to provide user agents with a hint of what file types will be accepted.



If specified, the attribute must consist of a <u>set of comma-separated tokens<sup>p94</sup></u>, each of which must be an <u>ASCII case-insensitive</u> match for one of the following:

The string "audio/\*" Indicates that sound files are accepted.

The string "video/\*"

Indicates that video files are accepted.

The string "image/\*" Indicates that image files are accepted.

### A valid MIME type string with no parameters

Indicates that files of the specified type are accepted.

## A string whose first character is a U+002E FULL STOP character (.)

Indicates that files with the specified file extension are accepted.

The tokens must not be <u>ASCII case-insensitive</u> matches for any of the other tokens (i.e. duplicates are not allowed). To obtain the list of tokens from the attribute, the user agent must <u>split the attribute value on commas</u>.

User agents may use the value of this attribute to display a more appropriate user interface than a generic file picker. For instance, given the value image/\*, a user agent could offer the user the option of using a local camera or selecting a photograph from their photo collection; given the value audio/\*, a user agent could offer the user the option of recording a clip using a headset microphone.

User agents should prevent the user from selecting files that are not accepted by one (or more) of these tokens.

### Note

Authors are encouraged to specify both any MIME types and any corresponding extensions when looking for data in a specific format.

#### Example

For example, consider an application that converts Microsoft Word documents to Open Document Format files. Since Microsoft Word documents are described with a wide variety of MIME types and extensions, the site can list several, as follows:

<input type="file" accept=".doc,.docx,.xml,application/msword,application/vnd.openxmlformatsofficedocument.wordprocessingml.document">

On platforms that only use file extensions to describe file types, the extensions listed here can be used to filter the allowed documents, while the MIME types can be used with the system's type registration table (mapping MIME types to extensions used by the system), if any, to determine any other extensions to allow. Similarly, on a system that does not have filenames or extensions but labels documents with MIME types internally, the MIME types can be used to pick the allowed files, while the extensions can be used if the system has an extension registration table that maps known extensions to MIME types used by the system.

#### Warning!

Extensions tend to be ambiguous (e.g. there are an untold number of formats that use the ".dat" extension, and users can typically quite easily rename their files to have a ".doc" extension even if they are not Microsoft Word documents), and MIME types tend to be unreliable (e.g. many formats have no formally registered types, and many formats are in practice labeled using a number of different MIME types). Authors are reminded that, as usual, data received from a client should be treated with caution, as it may not be in an expected format even if the user is not hostile and the user agent fully obeyed the accept<sup>p540</sup> attribute's requirements.

### Example

For historical reasons, the <u>value<sup>p556</sup></u> IDL attribute prefixes the filename with the string "C:\fakepath\". Some legacy user agents actually included the full path (which was a security vulnerability). As a result of this, obtaining the filename from the <u>value<sup>p556</sup></u> IDL attribute in a backwards-compatible way is non-trivial. The following function extracts the filename in a suitably compatible manner:

```
function extractFilename(path) {
    if (path.substr(0, 12) == "C:\\fakepath\\")
        return path.substr(12); // modern browser
    var x;
    x = path.lastIndexOf('/');
    if (x >= 0) // Unix-based path
        return path.substr(x+1);
    x = path.lastIndexOf('\\');
    if (x >= 0) // Windows-based path
        return path.substr(x+1);
    return path; // just the filename
}
```

### This can be used as follows:

```
<input type=file name=image onchange="updateFilename(this.value)">
The name of the file you picked is: <span id="filename">(none)</span>
<script>
```

```
function updateFilename(path) {
    var name = extractFilename(path);
    document.getElementById('filename').textContent = name;
}
</script>
```

#### **Bookkeeping details**

- •The following common input <sup>p517</sup> element content attributes and IDL attributes apply.<sup>p520</sup> to the element: accept.<sup>p548</sup>, multiple.<sup>p549</sup>, and required.<sup>p548</sup> content attributes; files.<sup>p557</sup> and value.<sup>p556</sup> IDL attributes; select().<sup>p615</sup> method.
- ■The <u>value<sup>p556</sup></u> IDL attribute is in mode <u>filename<sup>p557</sup></u>.
- ■The <u>input</u> and <u>change<sup>p1451</sup></u> events <u>apply<sup>p520</sup></u>.
- ■The following content attributes must not be specified and <u>do not apply<sup>p520</sup></u> to the element: alt<sup>p543</sup>, <u>autocomplete<sup>p600</sup></u>, <u>checked<sup>p521</sup></u>, <u>dirname<sup>p596</sup></u>, <u>formaction<sup>p508</sup></u>, <u>formectype<sup>p599</sup></u>, <u>formmethod<sup>p599</sup></u>, <u>formtarget<sup>p599</sup></u>, <u>height<sup>p474</sup></u>, <u>list<sup>p553</sup></u>, <u>maxlength<sup>p546</sup></u>, <u>min<sup>p551</sup></u>, <u>minlength<sup>p546</sup></u>, <u>pattern<sup>p549</sup></u>, <u>popovertargetaction<sup>p887</sup>, <u>placeholder<sup>p555</sup></u>, <u>readonly<sup>p547</sup></u>, <u>size<sup>p547</sup></u>, <u>src<sup>p543</sup></u>, <u>step<sup>p552</sup></u>, <u>and width<sup>p474</sup></u>.</u>
- ■The element's value<sup>p521</sup> attribute must be omitted.

■The following IDL attributes and methods <u>do not apply<sup>p520</sup></u> to the element: <u>checked<sup>p557</sup></u>, <u>list<sup>p559</sup></u>, <u>selectionStart<sup>p615</sup></u>, <u>selectionEnd<sup>p615</sup></u>, <u>selectionEnd<sup>p615</sup></u>, <u>selectionEnd<sup>p615</sup></u>, <u>selectionRange()<sup>p616</sup></u>, <u>setSelectionRange()<sup>p558</sup></u>, and <u>stepUp()<sup>p558</sup></u> methods.

### 4.10.5.1.18 Submit Button state (type=submit) §p54

When an input<sup>p517</sup> element's type<sup>p519</sup> attribute is in the Submit Button<sup>p542</sup> state, the rules in this section apply.

The <u>input<sup>p517</sup></u> element <u>represents<sup>p139</sup></u> a button that, when activated, submits the form. If the element has a <u>value<sup>p521</sup></u> attribute, the button's label must be the value of that attribute; otherwise, it must be an <u>implementation-defined</u> string that means "Submit" or some such. The element is a <u>button<sup>p510</sup></u>, specifically a <u>submit button<sup>p510</sup></u>.

### Note

Since the default label is implementation-defined, and the width of the button typically depends on the button's label, the button's width can leak a few bits of fingerprintable information. These bits are likely to be strongly correlated to the identity of the user agent and the user's locale.

The element's input activation behavior<sup>p522</sup> given *event* is as follows:

- 1. If the element does not have a form owner  $p^{593}$ , then return.
- 2. If the element's <u>node document</u> is not <u>fully active<sup>p992</sup></u>, then return.
- Submit<sup>p624</sup> the element's form owner<sup>p593</sup> from the element with <u>userInvolvement<sup>p624</sup></u> set to event's <u>user navigation</u> involvement<sup>p1003</sup>.

The <u>formaction<sup>p598</sup></u>, <u>formenctype<sup>p599</sup></u>, <u>formmethod<sup>p598</sup></u>, <u>formnovalidate<sup>p599</sup></u>, and <u>formtarget<sup>p599</sup></u> attributes are <u>attributes for form</u> submission<sup>p597</sup>.

#### Note

The formnovalidate<sup>p599</sup> attribute can be used to make submit buttons that do not trigger the constraint validation.

#### **Bookkeeping details**

- The following common input<sup>p517</sup> element content attributes and IDL attributes apply<sup>p520</sup> to the element: dirname<sup>p596</sup>, formaction<sup>p598</sup>, formenctype<sup>p599</sup>, formenctype<sup>p599</sup>, formenctype<sup>p599</sup>, formenctype<sup>p599</sup>, and popovertargetaction<sup>p887</sup> content attributes; value<sup>p556</sup> IDL attribute.
- ■The value<sup>p556</sup> IDL attribute is in mode default<sup>p557</sup>.
- The following content attributes must not be specified and <u>do not apply<sup>p520</sup></u> to the element: <u>accept<sup>p540</sup></u>, <u>alt<sup>p543</sup></u>, <u>autocomplete<sup>p600</sup></u>, <u>checked<sup>p521</sup></u>, <u>height<sup>p474</sup></u>, <u>list<sup>p553</sup></u>, <u>maxlength<sup>p546</sup></u>, <u>min<sup>p551</sup></u>, <u>minlength<sup>p546</sup></u>, <u>multiple<sup>p549</sup></u>, <u>pattern<sup>p549</sup></u>, <u>placeholder<sup>p555</sup></u>, <u>readonly<sup>p547</sup></u>, <u>required<sup>p548</sup></u>, <u>size<sup>p547</sup></u>, <u>src<sup>p543</sup></u>, <u>step<sup>p552</sup></u>, and <u>width<sup>p474</sup></u>.
- The following IDL attributes and methods <u>do not apply<sup>p520</sup></u> to the element: <u>checked<sup>p557</sup></u>, <u>files<sup>p557</sup></u>, <u>list<sup>p559</sup></u>, <u>selectionStart<sup>p615</sup></u>, <u>selectionEnd<sup>p615</sup></u>, <u>selectionEnd<sup>p615</sup></u>, <u>selectionEnd<sup>p615</sup></u>, <u>selectionEnd<sup>p615</sup></u>, <u>setPown()<sup>p558</sup></u>, and <u>valueAsNumber<sup>p558</sup></u> IDL attributes; <u>select()<sup>p615</sup></u>, <u>setRangeText()<sup>p616</sup></u>, <u>setSelectionRange()<sup>p615</sup></u>, <u>stepDown()</u><sup>p558</sup>, and <u>stepUp()<sup>p558</sup></u>, methods.

■The input and change<sup>p1451</sup> events do not apply<sup>p520</sup>.





## 4.10.5.1.19 Image Button state (type=image) §<sup>p54</sup>

When an input<sup>p517</sup> element's type<sup>p519</sup> attribute is in the Image Button<sup>p543</sup> state, the rules in this section apply.

The <u>input<sup>p517</sup></u> element <u>represents<sup>p139</sup></u> either an image from which a user can select a coordinate and submit the form, or alternatively a button from which the user can submit the form. The element is a <u>button<sup>p510</sup></u>, specifically a <u>submit button<sup>p510</sup></u>.

### Note

The coordinate is sent to the server <u>during form submission  $^{p628}$ </u> by sending two entries for the element, derived from the name of the control but with ".x" and ".y" appended to the name with the x and y components of the coordinate respectively.

The image is given by the **src** attribute. The **src**<sup>p543</sup> attribute must be present, and must contain a <u>valid non-empty URL potentially</u> <u>IDN</u> surrounded by spaces<sup>p95</sup> referencing a non-interactive, optionally animated, image resource that is neither paged nor scripted.

When any of the these events occur

- the <u>input<sup>p517</sup></u> element's <u>type<sup>p519</sup></u> attribute is first set to the <u>Image Button<sup>p543</sup></u> state (possibly when the element is first created), and the <u>src<sup>p543</sup></u> attribute is present
- the input<sup>p517</sup> element's type<sup>p519</sup> attribute is changed back to the Image Button<sup>p543</sup> state, and the src<sup>p543</sup> attribute is present, and its value has changed since the last time the type<sup>p519</sup> attribute was in the Image Button<sup>p543</sup> state
- the input<sup>p517</sup> element's type<sup>p519</sup> attribute is in the Image Button<sup>p543</sup> state, and the src<sup>p543</sup> attribute is set or changed

then unless the user agent cannot support images, or its support for images has been disabled, or the user agent only fetches images on demand, or the src<sup>p543</sup> attribute's value is the empty string, run these steps:

- Let *url* be the result of <u>encoding-parsing a URL<sup>p96</sup></u> given the <u>src<sup>p543</sup></u> attribute's value, relative to the element's <u>node</u> <u>document</u>.
- 2. If *url* is failure, then return.
- Let request be a new request whose URL is url, client is the element's node document's relevant settings object<sup>p1071</sup>, destination is "image", initiator type is "input", credentials mode is "include", and whose use-URL-credentials flag is set.
- 4. <u>Fetch request, with processResponseEndOfBody</u> set to the following step given response response:
  - If the download was successful and the image is <u>available<sup>p543</sup></u>, <u>queue an element task<sup>p1107</sup></u> on the <u>user interaction</u> <u>task source<sup>p1115</sup></u> given the <u>input<sup>p517</sup></u> element to <u>fire an event</u> named <u>load<sup>p1451</sup></u> at the <u>input<sup>p517</sup></u> element.
  - Otherwise, if the fetching process fails without a response from the remote server, or completes but the image is not a valid or supported image, then <u>queue an element task<sup>p1107</sup></u> on the <u>user interaction task source<sup>p1115</sup></u> given the <u>input<sup>p517</sup></u> element to <u>fire an event</u> named <u>error<sup>p1451</sup></u> on the <u>input<sup>p517</sup></u> element.

Fetching the image must <u>delay the load event<sup>p1340</sup></u> of the element's <u>node document</u> until the <u>task<sup>p1105</sup></u> that is <u>queued<sup>p1106</sup></u> by the <u>networking task source<sup>p1115</sup></u> once the resource has been fetched (defined below) has been run.

If the image was successfully obtained, with no network errors, and the image's type is a supported image type, and the image is a valid image of that type, then the image is said to be **available**. If this is true before the image is completely downloaded, each  $task^{p1105}$  that is <u>queued p1106</u> by the <u>networking task source p1115</u> while the image is being fetched must update the presentation of the image appropriately.

The user agent should apply the <u>image sniffing rules</u> to determine the type of the image, with the image's <u>associated Content-Type</u> headers<sup>p97</sup> giving the *official type*. If these rules are not applied, then the type of the image must be the type given by the image's <u>associated Content-Type headers</u><sup>p97</sup>.

User agents must not support non-image resources with the <u>input<sup>p517</sup></u> element. User agents must not run executable code embedded in the image resource. User agents must only display the first page of a multipage resource. User agents must not allow the resource to act in an interactive fashion, but should honor any animation in the resource.

The **alt** attribute provides the textual label for the button for users and user agents who cannot use the image. The **alt**<sup>p543</sup> attribute must be present, and must contain a non-empty string giving the label that would be appropriate for an equivalent button if the image was unavailable.

If the  $src^{p543}$  attribute is set, and the image is *available*<sup>p543</sup> and the user agent is configured to display that image, then the element represents<sup>p139</sup> a control for selecting a coordinate<sup>p544</sup> from the image specified by the  $src^{p543}$  attribute. In that case, if the element is *mutable*<sup>p593</sup>, the user agent should allow the user to select this coordinate<sup>p544</sup>.

Otherwise, the element represents<sup>p139</sup> a submit button whose label is given by the value of the alt<sup>p543</sup> attribute.

The element's input activation behavior<sup>p522</sup> given *event* is as follows:

- 1. If the element does not have a <u>form owner<sup>p593</sup></u>, then return.
- 2. If the element's <u>node document</u> is not <u>fully active<sup>p992</sup></u>, then return.
- If the user activated the control while explicitly selecting a coordinate, then set the element's <u>selected coordinate<sup>p544</sup></u> to that coordinate.

#### Note

This is only possible under the conditions outlined above, when the element <u>represents<sup>p139</sup></u> a control for selecting such a coordinate. Even then, the user might activate the control without explicitly selecting a coordinate.

 Submit<sup>p624</sup> the element's form owner<sup>p593</sup> from the element with <u>userInvolvement<sup>p624</sup></u> set to event's user navigation involvement<sup>p1003</sup>.

The element's **selected coordinate** consists of an *x*-component and a *y*-component. It is initially (0, 0). The coordinates represent the position relative to the edge of the element's image, with the coordinate space having the positive *x* direction to the right, and the positive *y* direction downwards.

The *x*-component must be a <u>valid integer<sup>p74</sup></u> representing a number *x* in the range  $-(border_{left}+padding_{left}) \le x \le$ width+borderright+paddingright, where width is the rendered width of the image, border\_left is the width of the border on the left of the image, padding\_left is the width of the padding on the left of the image, borderright is the width of the border on the right of the image, and padding\_right is the width of the padding on the right of the image, with all dimensions given in <u>CSS pixels</u>.

The *y*-component must be a <u>valid integer</u><sup>p74</sup> representing a number *y* in the range  $-(border_{top}+padding_{top}) \le y \le height+border_{bottom}+padding_{bottom}$ , where height is the rendered height of the image, border\_{top} is the width of the border above the image, padding\_{top} is the width of the padding above the image, border\_{bottom} is the width of the padding below the image, with all dimensions given in <u>CSS pixels</u>.

Where a border or padding is missing, its width is zero CSS pixels.



### For web developers (non-normative)

image.width<sup>p523</sup> [ = value ]

image.height<sup>p523</sup> [ = value ]

These attributes return the actual rendered dimensions of the image, or 0 if the dimensions are not known.

They can be set, to change the corresponding content attributes.

#### **Bookkeeping details**

- ■The following common <u>input<sup>p517</sup></u> element content attributes and IDL attributes <u>apply<sup>p520</sup></u> to the element: <u>alt<sup>p543</sup></u>, <u>formaction<sup>p598</sup></u>, <u>formectype<sup>p599</sup></u>, <u>formatorethod<sup>p598</sup></u>, <u>formatorethod<sup>p598</sup>, <u>formatorethod<sup>p598</sup></u>, <u>formatorethod<sup>p598</sup>, <u>formatorethod<sup>p598</sup>, <u>formatorethod<sup>p598</sup>, <u>formatorethod<sup>p598</sup></sub>, <u>formatorethod<sup>p598</sup></u>, <u>formatorethod<sup>p598</sup>, <u>formatorethod<sup>p598</sup></sub>, <u>formatorethod<sup>p598</sup></u>, <u>formatorethod<sup>p598</sup></sub>, <u>formatorethod<sup>p598</sup></u>, <u>formatorethod<sup>p598</sup></sub>, <u>formatorethod<sup>p598</sup></u>, <u>formatorethod<sup>p598</sup></u>, <u>formatorethod<sup>p598</sup></sub>, <u>formatorethod<sup>p598</sup></u>, <u>formatorethod<sup>p598</sup></u>, <u>formatorethod<sup>p598</sup></u>, <u>formatorethod<sup>p598</sup></sub>, <u>formatorethod<sup>p598</sup></u>, <u>formatorethod<sup>p598</sup></u>, <u>formatorethod<sup>p598</sup></u>, <u>formatorethod<sup>p598</sup></sub>, <u>formatorethod<sup>p598</sup></u>, <u>formatorethod<sup>p598</sup></u>, <u>formatorethod<sup>p598</sup></sub>, <u>formatorethod<sup>p598</sup></u>, <u>formatorethod<sup>p598</sup></sub>, <u>formatorethod<sup>p598</sup></u>, <u>formatorethod<sup>p598</sup></sub>, <u>formatorethod<sup>p598</sup></u>, <u>formatorethod<sup>p5</u></u></u></u></u></u></u></u></u></u></u></u></u></u></u></u></u></u></u></u></u></u></sup>
- ■The value<sup>p556</sup> IDL attribute is in mode default<sup>p557</sup>.
- •The following content attributes must not be specified and <u>do not apply<sup>p520</sup></u> to the element: <u>accept<sup>p540</sup></u>, <u>autocomplete<sup>p600</sup></u>, <u>checked<sup>p521</sup></u>, <u>dirname<sup>p596</sup></u>, <u>list<sup>p553</sup></u>, <u>max<sup>p551</sup></u>, <u>maxlength<sup>p546</sup></u>, <u>minlength<sup>p546</sup></u>, <u>multiple<sup>p549</sup></u>, <u>pattern<sup>p549</sup></u>, <u>placeholder<sup>p555</sup></u>, <u>readonly<sup>p547</sup></u>, <u>required<sup>p548</sup></u>, <u>size<sup>p547</sup></u>, and <u>step<sup>p552</sup></u>.
- ■The element's value<sup>p521</sup> attribute must be omitted.
- The following IDL attributes and methods <u>do not apply<sup>p520</sup></u> to the element: <u>checked<sup>p557</sup></u>, <u>files<sup>p557</sup></u>, <u>list<sup>p559</sup></u>, <u>selectionStart<sup>p615</sup></u>, <u>selectionEnd<sup>p615</sup></u>, <u>selectionEnd<sup>p615</sup></u>, <u>selectionEnd<sup>p615</sup></u>, <u>selectionRange()<sup>p615</sup></u>, and <u>valueAsNumber<sup>p558</sup></u> IDL attributes; <u>select()<sup>p615</sup></u>, <u>setRangeText()<sup>p616</sup></u>, <u>setSelectionRange()<sup>p615</sup></u>, <u>stepDown()<sup>p558</sup></u>, and <u>stepUp()<sup>p558</sup></u> methods.

■The input and change<sup>p1451</sup> events do not apply<sup>p520</sup>.

## Note

Many aspects of this state's behavior are similar to the behavior of the  $img^{p343}$  element. Readers are encouraged to read that section, where many of the same requirements are described in more detail.

#### Example

Take the following form:

```
<form action="process.cgi">
<input type=image src=map.png name=where alt="Show location list">
</form>
```

If the user clicked on the image at coordinate (127,40) then the URL used to submit the form would be "process.cgi?where.x=127&where.y=40".

(In this example, it's assumed that for users who don't see the map, and who instead just see a button labeled "Show location list", clicking the button will cause the server to show a list of locations to pick from instead of the map.)

### 4.10.5.1.20 Reset Button state (type=reset) §<sup>p54</sup>

When an input<sup>p517</sup> element's type<sup>p519</sup> attribute is in the Reset Button<sup>p545</sup> state, the rules in this section apply.

The <u>input<sup>p517</sup></u> element <u>represents<sup>p139</sup></u> a button that, when activated, resets the form. If the element has a <u>value<sup>p521</sup></u> attribute, the button's label must be the value of that attribute; otherwise, it must be an <u>implementation-defined</u> string that means "Reset" or some such. The element is a <u>button<sup>p510</sup></u>.

## Note

Since the default label is implementation-defined, and the width of the button typically depends on the button's label, the button's width can leak a few bits of fingerprintable information. These bits are likely to be strongly correlated to the identity of the user agent and the user's locale.

The element's input activation behavior<sup>p522</sup> is as follows:

- 1. If the element does not have a <u>form owner<sup>p593</sup></u>, then return.
- 2. If the element's <u>node document</u> is not <u>fully active<sup>p992</sup></u>, then return.
- 3. Reset  $p^{632}$  the form owner  $p^{593}$  from the element.

Constraint validation: The element is barred from constraint validation<sup>p617</sup>.

#### **Bookkeeping details**

- ■The <u>value<sup>p556</sup></u> IDL attribute <u>applies<sup>p520</sup></u> to this element and is in mode <u>default<sup>p557</sup></u>.
- The following common input<sup>p517</sup> element content attributes apply<sup>p520</sup> to the element: popovertarget<sup>p886</sup> and popovertargetaction<sup>p887</sup>.
- The following content attributes must not be specified and <u>do not apply<sup>520</sup></u> to the element: <u>accept<sup>0540</sup></u>, <u>alt<sup>0543</sup></u>, <u>autocomplete<sup>0600</sup></u>, <u>checked<sup>0521</sup></u>, <u>dirname<sup>6596</sup></u>, <u>formaction<sup>0598</sup></u>, <u>formectype<sup>0599</sup></u>, <u>formmethod<sup>0598</sup></u>, <u>formtatget<sup>0599</sup></u>, <u>formtatget<sup>0599</sup></u>, <u>height<sup>0474</sup></u>, <u>list<sup>0553</sup></u>, <u>max<sup>0551</sup></u>, <u>maxlength<sup>0546</sup></u>, <u>minlength<sup>0546</sup></u>, <u>multiple<sup>0549</sup></u>, <u>placeholder<sup>0549</sup></u>, <u>required<sup>0548</sup></u>, <u>size<sup>0547</sup></u>, <u>src<sup>0543</sup></u>, <u>step<sup>0522</sup></u>, and <u>width<sup>0474</sup></u>.
- The following IDL attributes and methods do not apply<sup>p520</sup> to the element: <u>checked<sup>p557</sup></u>, <u>files<sup>p557</sup></u>, <u>list<sup>p559</sup></u>, <u>selectionStart<sup>p615</sup></u>, <u>selectionEnd<sup>p615</sup></u>, <u>selectionEnd<sup>p615</sup></u>, <u>selectionEnd<sup>p615</sup></u>, <u>selectionRange()<sup>p615</sup></u>, and <u>valueAsNumber<sup>p558</sup></u> IDL attributes; <u>select()<sup>p616</sup></u>, <u>setSelectionRange()<sup>p615</sup></u>, <u>stepDown()<sup>p558</sup></u>, and <u>stepUp()<sup>p558</sup></u> methods.
- ■The <u>input</u> and <u>change<sup>p1451</sup></u> events <u>do not apply<sup>p520</sup></u>.

## 4.10.5.1.21 Button state (type=button) §<sup>p54</sup>

When an  $input^{p517}$  element's type<sup>p519</sup> attribute is in the Button<sup>p545</sup> state, the rules in this section apply.

The <u>input<sup>p517</sup></u> element <u>represents<sup>p139</sup></u> a button with no default behavior. A label for the button must be provided in the <u>value<sup>p521</sup></u> attribute, though it may be the empty string. If the element has a <u>value<sup>p521</sup></u> attribute, the button's label must be the value of that attribute; otherwise, it must be the empty string. The element is a <u>button<sup>p510</sup></u>.







The element has no input activation behavior<sup>p522</sup>.

### **Constraint validation**: The element is <u>barred from constraint validation</u><sup>p617</sup>.

#### **Bookkeeping details**

- •The <u>value<sup>p556</sup></u> IDL attribute <u>applies<sup>p520</sup></u> to this element and is in mode <u>default<sup>p557</sup></u>.
- The following common input <sup>pS17</sup> element content attributes apply <sup>pS20</sup> to the element: popovertarget <sup>p886</sup> and popovertargetaction <sup>p887</sup>.
- The following content attributes must not be specified and <u>do not apply<sup>0520</sup></u> to the element: accept<sup>0540</sup>, alt<sup>0543</sup>, autocomplete<sup>0600</sup>, checked<sup>0521</sup>, dirname<sup>0596</sup>, formaction<sup>0598</sup>, formenctype<sup>0599</sup>, formtade<sup>0599</sup>, formtaget<sup>0599</sup>, height<sup>0474</sup>, list<sup>0533</sup>, max<sup>0551</sup>, maxlength<sup>0546</sup>, min<sup>0551</sup>, minlength<sup>0546</sup>, multiple<sup>0549</sup>, pattern<sup>0549</sup>, placeholder<sup>0549</sup>, required<sup>0548</sup>, size<sup>0547</sup>, src<sup>0543</sup>, step<sup>0527</sup>, and width<sup>0474</sup>.
- The following IDL attributes and methods <u>do not apply<sup>6520</sup></u> to the element: <u>checked<sup>6557</sup></u>, <u>files<sup>6557</sup></u>, <u>list<sup>6559</sup></u>, <u>selectionStart<sup>6615</sup></u>, <u>selectionEnd<sup>6615</sup></u>, <u>selectionDirection<sup>6615</sup></u>, <u>valueAsDate<sup>6557</sup></u>, and <u>valueAsNumber<sup>6558</sup></u> IDL attributes; <u>select()<sup>6615</sup></u>, <u>setRangeText()<sup>6616</sup></u>, <u>setSelectionRange()<sup>6615</sup></u>, <u>stepDown()<sup>6558</sup></u>, and <u>stepUp()<sup>6558</sup></u> methods.
- ■The input and change<sup>p1451</sup> events do not apply<sup>p520</sup>.

### 4.10.5.2 Implementation notes regarding localization of form controls Sp54

This section is non-normative.

The formats shown to the user in date, time, and number controls is independent of the format used for form submission.

Browsers are encouraged to use user interfaces that present dates, times, and numbers according to the conventions of either the locale implied by the <u>input<sup>p517</sup></u> element's <u>language<sup>p156</sup></u> or the user's preferred locale. Using the page's locale will ensure consistency with page-provided data.

#### Example

For example, it would be confusing to users if an American English page claimed that a Cirque De Soleil show was going to be showing on 02/03, but their browser, configured to use the British English locale, only showed the date 03/02 in the ticket purchase date picker. Using the page's locale would at least ensure that the date was presented in the same format everywhere. (There's still a risk that the user would end up arriving a month late, of course, but there's only so much that can be done about such cultural differences...)

## 4.10.5.3 Common input<sup>p517</sup> element attributes §<sup>p54</sup>

These attributes only apply  $p^{520}$  to an input  $p^{517}$  element if its type  $p^{519}$  attribute is in a state whose definition declares that the attribute applies  $p^{520}$ . When an attribute doesn't apply  $p^{520}$  to an input  $p^{517}$  element, user agents must ignore  $p^{45}$  the attribute, regardless of the requirements and definitions below.

### 4.10.5.3.1 The maxlength<sup>p546</sup> and minlength<sup>p546</sup> attributes §<sup>p54</sup>

MDN
MDN

The maxlength attribute, when it applies <sup>p520</sup>, is a form control maxlength attribute <sup>p596</sup>.

The **minlength** attribute, when it <u>applies</u><sup>p520</sup>, is a <u>form control minlength attribute</u><sup>p596</sup>.

If the <u>input<sup>p517</sup></u> element has a maximum allowed value length<sup>p596</sup>, then the length of the value of the element's <u>value<sup>p521</sup></u> attribute must be less than or equal to the element's maximum allowed value length<sup>p596</sup>.

#### Example

The following extract shows how a messaging client's text entry could be arbitrarily restricted to a fixed number of characters, thus forcing any conversation through this medium to be terse and discouraging intelligent discourse.

<label>What are you doing? <input name=status maxlength=140></label>

## Example

Here, a password is given a minimum length:

## 4.10.5.3.2 The size<sup>p547</sup> attribute §<sup>p54</sup>

The **size** attribute gives the number of characters that, in a visual rendering, the user agent is to allow the user to see while editing the element's <u>value<sup>p593</sup></u>.

The size<sup>p547</sup> attribute, if specified, must have a value that is a valid non-negative integer<sup>p75</sup> greater than zero.

If the attribute is present, then its value must be parsed using the <u>rules for parsing non-negative integers<sup>p75</sup></u>, and if the result is a number greater than zero, then the user agent should ensure that at least that many characters are visible.

The size<sup>p523</sup> IDL attribute is limited to only positive numbers<sup>p105</sup> and has a default value<sup>p105</sup> of 20.

## 4.10.5.3.3 The readonly<sup>p547</sup> attribute §<sup>p54</sup>



The **readonly** attribute is a <u>boolean attribute  $p^{73}$ </u> that controls whether or not the user can edit the form control. When specified, the element is not <u>mutable  $p^{593}$ </u>.

**Constraint validation**: If the <u>readonly<sup>p547</sup></u> attribute is specified on an <u>input<sup>p517</sup></u> element, the element is <u>barred from constraint</u> validation<sup>p617</sup>.

### Note

The difference between disabled<sup>p597</sup> and readonly<sup>p547</sup> is that read-only controls can still function, whereas disabled controls generally do not function as controls until they are enabled. This is spelled out in more detail elsewhere in this specification with normative requirements that refer to the disabled<sup>p597</sup> concept (for example, the element's activation behavior, whether or not it is a focusable area<sup>p829</sup>, or when constructing the entry list<sup>p628</sup>). Any other behavior related to user interaction with disabled controls, such as whether text can be selected or copied, is not defined in this standard.

Only text controls can be made read-only, since for other controls (such as checkboxes and buttons) there is no useful distinction between being read-only and being disabled, so the readonly.<sup>p547</sup> attribute <u>does not apply.<sup>p520</sup></u>.

### Example

In the following example, the existing product identifiers cannot be modified, but they are still displayed as part of the form, for consistency with the row representing a new product (where the identifier is not yet filled in).

```
<form action="products.cgi" method="post" enctype="multipart/form-data">
  Product ID  Product name  Price 
  <input readonly="readonly" name="1.pid" value="H412">
   <input required="required" name="1.pname" value="Floor lamp Ulke">
  $<input required="required" type="number" min="0" step="0.01" name="1.pprice"
value="49.99">
   <button formnovalidate="formnovalidate" name="action" value="delete:1">Delete</button>
 <tr>
   <input readonly="readonly" name="2.pid" value="FG28">
   <input required="required" name="2.pname" value="Table lamp Ulke">
  $<input required="required" type="number" min="0" step="0.01" name="2.pprice"
value="24.99">
   <button formnovalidate="formnovalidate" name="action" value="delete:2">Delete</button>
  <input required="required" name="3.pid" value="" pattern="[A-Z0-9]+">
   <input required="required" name="3.pname" value="">
```

```
"number" in a construction of the state o
```

## 4.10.5.3.4 The required<sup>p548</sup> attribute §<sup>p54</sup>

The **required** attribute is a <u>boolean attribute<sup>p73</sup></u>. When specified, the element is **required**.

**Constraint validation**: If the element is <u>required</u><sup>p548</sup>, and its <u>value</u><sup>p556</sup> IDL attribute <u>applies</u><sup>p520</sup> and is in the mode <u>value</u><sup>p556</sup>, and the element is <u>mutable</u><sup>p593</sup>, and the element's <u>value</u><sup>p593</sup> is the empty string, then the element is <u>suffering from being missing</u><sup>p618</sup>.

#### Example

The following form has two required fields, one for an email address and one for a password. It also has a third field that is only considered valid if the user types the same password in the password field and this third field.

```
<hl>Create new account</hl>
<form action="/newaccount" method=post
oninput="up2.setCustomValidity(up2.value != up.value ? 'Passwords do not match.' : '')">

<label for="username">Email address:</label>
<input id="username" type=email required name=un>

<label for="password1">Password:</label>
<input id="password1">Password:</label>
<input id="password1" type=password required name=up>

<label for="password2">Confirm password:</label>
<input id="password2">Confirm password:</label>
<input id="password2" type=password name=up2>

<input type=submit value="Create account">
```

### Example

For radio buttons, the <u>required<sup>p548</sup></u> attribute is satisfied if any of the radio buttons in the <u>group<sup>p539</sup></u> is selected. Thus, in the following example, any of the radio buttons can be checked, not just the one marked as required:

```
<fieldset>
<legend>Did the movie pass the Bechdel test?</legend>
<label><input type="radio" name="bechdel" value="no-characters"> No, there are not even two
female characters in the movie. </label>
<label><input type="radio" name="bechdel" value="no-names"> No, the female characters never
talk to each other. </label>
<label><input type="radio" name="bechdel" value="no-topic"> No, when female characters never
talk to each other. </label>
<label><input type="radio" name="bechdel" value="no-topic"> No, when female characters talk to
each other it's always about a male character. </label>
<label><input type="radio" name="bechdel" value="yes" required> Yes. </label>
<label><input type="radio" name="bechdel" value="unknown"> I don't know. </label>
</fieldset>
```

To avoid confusion as to whether a <u>radio button group <sup>p539</sup></u> is required or not, authors are encouraged to specify the attribute on all the radio buttons in a group. Indeed, in general, authors are encouraged to avoid having radio button groups that do not have any initially checked controls in the first place, as this is a state that the user cannot return to, and is therefore generally considered a poor user interface.

### 4.10.5.3.5 The multiple<sup>p549</sup> attribute Sp54</sup>

The multiple attribute is a boolean attribute<sup>p73</sup> that indicates whether the user is to be allowed to specify more than one value. MDN

### Example

The following extract shows how an email client's "To" field could accept multiple email addresses.

```
<label>To: <input type=email multiple name=to></label>
```

If the user had, amongst many friends in their user contacts database, two friends "Spider-Man" (with address "spider@parker.example.net") and "Scarlet Witch" (with address "scarlet@avengers.example.net"), then, after the user has typed "s", the user agent might suggest these two email addresses to the user.



The page could also link in the user's contacts database from the site:

```
<lre><label>To: <input type=email multiple name=to list=contacts></label>
...
<datalist id="contacts">
        <option value="hedral@damowmow.com">
        <option value="pillar@example.com">
        <option value="astrophy@cute.example">
        <option value="astrophy@cute.example">
        <option value="astrophy@cute.example">
        <option value="astrophy@cute.example">
        <option value="astrophy@cute.example">
        <option value="astrophy@cute.example">
        <option value="astronomy@science.example.org">
        </datalist>
```

Suppose the user had entered "bob@example.net" into this text control, and then started typing a second email address starting with "s". The user agent might show both the two friends mentioned earlier, as well as the "astrophy" and "astronomy" values given in the <u>datalist<sup>p570</sup></u> element.



#### Example

The following extract shows how an email client's "Attachments" field could accept multiple files for upload.

<label>Attachments: <input type=file multiple name=att></label>

## 4.10.5.3.6 The pattern<sup>p549</sup> attribute §<sup>p54</sup>

The **pattern** attribute specifies a regular expression against which the control's <u>value<sup>p593</sup></u>, or, when the <u>multiple<sup>p549</sup></u> attribute  $\bigvee$  <u>Multiple<sup>p520</sup></u> and is set, the control's <u>values<sup>p593</sup></u>, are to be checked.

If specified, the attribute's value must match the JavaScript <u>Pattern[+UnicodeSetsMode, +N]</u> production.

The compiled pattern regular expression of an input p517 element, if it exists, is a JavaScript RegExp object. It is determined as

#### follows:

- If the element does not have a <u>pattern<sup>p549</sup></u> attribute specified, then return nothing. The element has no <u>compiled pattern</u> regular expression<sup>p549</sup>.
- 2. Let *pattern* be the value of the <u>pattern</u><sup>p549</sup> attribute of the element.
- 3. Let regexpCompletion be RegExpCreate(pattern, "v").
- 4. If *regexpCompletion* is an <u>abrupt completion</u>, then return nothing. The element has no <u>compiled pattern regular</u> expression<sup>p549</sup>.

### Note

User agents are encouraged to log this error in a developer console, to aid debugging.

- 5. Let anchoredPattern be the string "^(?:", followed by pattern, followed by ")\$".
- 6. Return ! <u>RegExpCreate</u>(anchoredPattern, "v").

### Note

The reasoning behind these steps, instead of just using the value of the pattern<sup>p549</sup> attribute directly, is twofold. First, we want to ensure that when matched against a string, the regular expression's start is anchored to the start of the string and its end to the end of the string. Second, we want to ensure that the regular expression is valid in standalone form, instead of only becoming valid after being surrounded by the "^(?:" and ")\$" anchors.

A RegExp object regexp matches a string input, if ! RegExpBuiltinExec(regexp, input) is not null.

**Constraint validation**: If the element's value<sup>p593</sup> is not the empty string, and either the element's <u>multiple<sup>p549</sup></u> attribute is not specified or it <u>does not apply<sup>p520</sup></u> to the <u>input<sup>p517</sup></u> element given its <u>type<sup>p519</sup></u> attribute's current state, and the element has a <u>compiled</u> pattern regular expression<sup>p549</sup> but that regular expression does not <u>match<sup>p550</sup></u> the element's <u>value<sup>p593</sup></u>, then the element is <u>suffering</u> from a pattern mismatch<sup>p618</sup>.

**Constraint validation**: If the element's <u>value<sup>p593</sup></sub> is not the empty string</u>, and the element's <u>multiple<sup>p549</sup></u> attribute is specified and <u>applies<sup>p520</sup></u> to the <u>input<sup>p517</sup></u> element, and the element has a <u>compiled pattern regular expression<sup><math>p549</sup></u> but that regular expression does not <u>match<sup>p550</sup></u> each of the element's <u>values<sup>p593</sup></u>, then the element is <u>suffering from a pattern mismatch<sup><math>p618</sup></u>.</u></sup></u></sup></u></sup></u></sup></u></sup></u></sup></u></sup></u></sup>

When an <u>input<sup>p517</sup></u> element has a <u>pattern<sup>p549</sup></u> attribute specified, authors should include a **title** attribute to give a description of the pattern. User agents may use the contents of this attribute, if it is present, when informing the user that the pattern is not matched, or at any other suitable time, such as in a tooltip or read out by assistive technology when the control <u>gains focus<sup>p830</sup></u>.

#### Example

For example, the following snippet:

```
<label> Part number:
<input pattern="[0-9][A-Z]{3}" name="part"
title="A part number is a digit followed by three uppercase letters."/>
</label>
```

...could cause the UA to display an alert such as:

A part number is a digit followed by three uppercase letters. You cannot submit this form when the field is incorrect.

When a control has a <u>pattern<sup>p549</sup></u> attribute, the <u>title<sup>p550</sup></u> attribute, if used, must describe the pattern. Additional information could also be included, so long as it assists the user in filling in the control. Otherwise, assistive technology would be impaired.

#### Example

For instance, if the title attribute contained the caption of the control, assistive technology could end up saying something like The text you have entered does not match the required pattern. Birthday, which is not useful.

UAs may still show the title<sup>p155</sup> in non-error situations (for example, as a tooltip when hovering over the control), so authors should be careful not to word title<sup>p550</sup>s as if an error has necessarily occurred.

## 4.10.5.3.7 The min<sup>p551</sup> and max<sup>p551</sup> attributes $S^{p55}$

Some form controls can have explicit constraints applied limiting the allowed range of values that the user can provide. Normally, such a range would be linear and continuous. A form control can **have a periodic domain**, however, in which case the form control's broadest possible range is finite, and authors can specify explicit ranges within it that span the boundaries.

### Example

Specifically, the broadest range of a <u>type=time<sup>p531</sup></u> control is midnight to midnight (24 hours), and authors can set both continuous linear ranges (such as 9pm to 11pm) and discontinuous ranges spanning midnight (such as 11pm to 1am).

The **min** and **max** attributes indicate the allowed range of values for the element.

Their syntax is defined by the section that defines the  $type^{p519}$  attribute's current state.

If the element has a  $\min^{p551}$  attribute, and the result of applying the algorithm to convert a string to a number<sup>p521</sup> to the value of the  $\min^{p551}$  attribute is a number, then that number is the element's **minimum**; otherwise, if the type<sup>p519</sup> attribute's current state defines a **default minimum**, then that is the minimum<sup>p551</sup>; otherwise, the element has no minimum<sup>p551</sup>.

The  $\min^{p551}$  attribute also defines the step base<sup>p552</sup>.

If the element has a  $\max^{p551}$  attribute, and the result of applying the algorithm to convert a string to a number  $p^{521}$  to the value of the  $\max^{p551}$  attribute is a number, then that number is the element's **maximum**; otherwise, if the <u>type p519</u> attribute's current state defines a **default maximum**, then that is the <u>maximum p551</u>; otherwise, the element has no <u>maximum p551</u>.

If the element does not have a periodic domain<sup>p551</sup>, the  $\max^{p551}$  attribute's value (the  $\max^{p551}$ ) must not be less than the  $\min^{p551}$  attribute's value (its  $\min^{p551}$ ).

### Note

If an element that does not have a periodic domain<sup>p551</sup> has a maximum<sup>p551</sup> that is less than its minimum<sup>p551</sup>, then so long as the element has a value<sup>p593</sup>, it will either be suffering from an underflow<sup>p618</sup> or suffering from an overflow<sup>p618</sup>.

An element has a reversed range if it has a periodic domain<sup>p551</sup> and its maximum<sup>p551</sup> is less than its minimum<sup>p551</sup>.

An element has range limitations if it has a defined minimum<sup>p551</sup> or a defined maximum<sup>p551</sup>.

**Constraint validation**: When the element has a minimum<sup>p551</sup></sup> and does not have a reversed range<sup><math>p551</sup></sup>, and the result of applying the algorithm to convert a string to a number<sup><math>p521</sup> to the string given by the element's value<sup>p593</sup> is a number, and the number obtained from that algorithm is less than the minimum<sup>p551</sup>, the element is suffering from an underflow<sup>p618</sup>.</sup></sup>

**Constraint validation**: When the element has a maximum<sup>p551</sup> and does not have a reversed range<sup>p551</sup>, and the result of applying the algorithm to convert a string to a number<sup>p521</sup> to the string given by the element's value<sup>p593</sup> is a number, and the number obtained from that algorithm is more than the maximum<sup>p551</sup>, the element is suffering from an overflow<sup>p618</sup>.

**Constraint validation**: When an element has a reversed range<sup>p551</sup>, and the result of applying the algorithm to convert a string to a number<sup>p521</sup> to the string given by the element's value<sup>p593</sup> is a number, and the number obtained from that algorithm is more than the maximum<sup>p551</sup> and less than the minimum<sup>p551</sup>, the element is simultaneously suffering from an underflow<sup>p618</sup> and suffering from an overflow<sup>p618</sup>.

#### Example

The following date control limits input to dates that are before the 1980s:

<input name=bday type=date max="1979-12-31">

### Example

The following number control limits input to whole numbers greater than zero:

<input name=quantity required="" type="number" min="1" value="1">

Example

The following time control limits input to those minutes that occur between 9pm and 6am, defaulting to midnight:

<input name="sleepStart" type=time min="21:00" max="06:00" step="60" value="00:00">

## 4.10.5.3.8 The step<sup>p552</sup> attribute §<sup>p55</sup>

The **step** attribute indicates the granularity that is expected (and required) of the <u>value<sup>p593</sup></u> or <u>values<sup>p593</sup></u>, by limiting the allowed <u>MDN</u> values. The section that defines the <u>type<sup>p519</sup></u> attribute's current state also defines the **default step**, the **step scale factor**, and in some cases the **default step base**, which are used in processing the attribute as described below.

The step<sup>p552</sup> attribute, if specified, must either have a value that is a valid floating-point number<sup>p75</sup> that parses<sup>p76</sup> to a number that is greater than zero, or must have a value that is an <u>ASCII case-insensitive</u> match for the string "any".

The attribute provides the **allowed value step** for the element, as follows:

- 1. If the attribute does not  $\frac{apply}{p^{520}}$ , then there is no <u>allowed value step</u><sup>p552</sup>.
- Otherwise, if the attribute is absent, then the <u>allowed value step<sup>p552</sup></u> is the <u>default step<sup>p552</sup></u> multiplied by the <u>step scale</u> <u>factor<sup>p552</sup></u>.
- Otherwise, if the attribute's value is an <u>ASCII case-insensitive</u> match for the string "any", then there is no <u>allowed value</u> step<sup>p552</sup>.
- 4. Otherwise, if the <u>rules for parsing floating-point number values<sup>p76</sup></u>, when they are applied to the attribute's value, return an error, zero, or a number less than zero, then the <u>allowed value step<sup>p552</sup></u> is the <u>default step<sup>p552</sup></u> multiplied by the <u>step scale factor<sup>p552</sup></u>.
- Otherwise, the <u>allowed value step<sup>p552</sup></u> is the number returned by the <u>rules for parsing floating-point number values<sup>p76</sup></u> when they are applied to the attribute's value, multiplied by the <u>step scale factor<sup>p552</sup></u>.

The **step base** is the value returned by the following algorithm:

- If the element has a min<sup>p551</sup> content attribute, and the result of applying the <u>algorithm to convert a string to a number<sup>p521</sup></u> to the value of the min<sup>p551</sup> content attribute is not an error, then return that result.
- If the element has a <u>value<sup>p521</sup></u> content attribute, and the result of applying the <u>algorithm to convert a string to a number<sup>p521</sup></u> to the value of the <u>value<sup>p521</sup></u> content attribute is not an error, then return that result.
- 3. If a <u>default step base<sup>p552</sup></u> is defined for this element given its <u>type<sup>p519</sup></u> attribute's state, then return it.
- 4. Return zero.

**Constraint validation**: When the element has an <u>allowed value step<sup>p552</sup></u>, and the result of applying the <u>algorithm to convert a string</u> to a number<sup>p521</sup> to the string given by the element's <u>value<sup>p593</sup></u> is a number, and that number subtracted from the <u>step base<sup>p552</sup></u> is not an integral multiple of the <u>allowed value step <sup>p552</sup></u>, the element is <u>suffering from a step mismatch<sup>p618</sup></u>.</u></sup></u></sup></u></sup></u></sup></u></sup>

#### Example

The following range control only accepts values in the range 0..1, and allows 256 steps in that range:

<input name=opacity type=range min=0 max=1 step=0.00392156863>

### Example

The following control allows any time in the day to be selected, with any accuracy (e.g. thousandth-of-a-second accuracy or more):

<input name=favtime type=time step=any>

Normally, time controls are limited to an accuracy of one minute.

## 4.10.5.3.9 The list<sup>p553</sup> attribute §<sup>p55</sup>

The **list** attribute is used to identify an element that lists predefined options suggested to the user.



If present, its value must be the ID of a <u>datalist</u> element in the same <u>tree</u>.

The **suggestions source element** is the first element in the tree in tree order to have an ID equal to the value of the  $list^{p553}$  attribute, if that element is a <u>datalist^{p570}</u> element. If there is no <u>list^{p553}</u> attribute, or if there is no element with that ID, or if the first element with that ID is not a <u>datalist^{p570}</u> element, then there is no <u>suggestions source element^{p553}</u>.

If there is a <u>suggestions source element<sup>p553</sup></u>, then, when the user agent is allowing the user to edit the <u>input<sup>p517</sup></u> element's <u>value<sup>p593</sup></u>, the user agent should offer the suggestions represented by the <u>suggestions source element<sup>p553</sup></u> to the user in a manner suitable for the type of control used. If appropriate, the user agent should use the suggestion's <u>label<sup>p573</sup></u> and <u>value<sup>p573</sup></u> to identify the suggestion to the user.

User agents are encouraged to filter the suggestions represented by the <u>suggestions source element<sup>p553</sup></u> when the number of suggestions is large, including only the most relevant ones (e.g. based on the user's input so far). No precise threshold is defined, but capping the list at four to seven values is reasonable. If filtering based on the user's input, user agents should search within both the label<sup>p573</sup> and value<sup>p573</sup> of the suggestions for matches. User agents should consider how input variations affect the matching process. Unicode normalization should be applied so that different underlying Unicode code point sequences, caused by different keyboard- or input-specific mechanisms, do not interfere with the matching process. Case variations should be ignored, which may require language-specific case mapping. For examples of these, see *Character Model for the World Wide Web: String Matching.* User agents may also provide other matching features: for illustration, a few examples include matching different forms of kana to each other (or to kanji), ignoring accents, or applying spelling correction. [CHARMODNORM]<sup>p1455</sup>

### Example

This text field allows you to choose a type of JavaScript function.

```
<input type="text" list="function-types">
<datalist id="function-types">
<option value="function">function</option>
<option value="async function">async function</option>
<option value="function*">generator function</option>
<option value="=>">arrow function</option>
<option value="async =>">async arrow function</option>
<option value="async function*">async generator function</option>
<option value="async function*">async generator function</option>
<option value="async function*">async generator function</option>
</datalist>
```

For user agents that follow the above suggestions, both the <u>label<sup>p573</sup></u> and <u>value<sup>p573</sup></u> would be shown:



Then, typing "arrow" or "=>" would filter the list to the entries with labels "arrow function" and "async arrow function". Typing "generator" or "\*" would filter the list to the entries with labels "generator function" and "async generator function".

#### Note

As always, user agents are free to make user interface decisions which are appropriate for their particular requirements and for the user's particular circumstances. However, this has historically been an area of confusion for implementers, web developers, and users alike, so we've given some "should" suggestions above.

How user selections of suggestions are handled depends on whether the element is a control accepting a single value only, or whether it accepts multiple values:

## $\Rightarrow$ If the element does not have a <u>multiple<sup>p549</sup></u> attribute specified or if the <u>multiple<sup>p549</sup></u> attribute <u>does not apply<sup>p520</sup></u>

When the user selects a suggestion, the <u>input<sup>p517</sup></u> element's <u>value<sup>p593</sup></u> must be set to the selected suggestion's <u>value<sup>p573</sup></u>, as if the user had written that value themself.

### $\rightarrow$ If the element's type<sup>p519</sup> attribute is in the Email<sup>p526</sup> state and the element has a multiple<sup>p549</sup> attribute specified

When the user selects a suggestion, the user agent must either add a new entry to the <u>input<sup>p517</sup></u> element's <u>values<sup>p593</sup></u>, whose value is the selected suggestion's <u>value<sup>p573</sup></u>, or change an existing entry in the <u>input<sup>p517</sup></u> element's <u>values<sup>p593</sup></u> to have the value given by the selected suggestion's <u>value<sup>p573</sup></u>, as if the user had themself added an entry with that value, or edited an existing entry to be that value. Which behavior is to be applied depends on the user interface in an <u>implementation-defined</u> manner.

If the <u>list<sup>p553</sup></u> attribute <u>does not apply<sup>p520</sup></u>, there is no <u>suggestions source element<sup>p553</sup></u>.

### Example

This URL field offers some suggestions.

```
<label>Homepage: <input name=hp type=url list=hpurls></label></label></labelatalist id=hpurls></label="Google"></label="Google"></label="Google"></label="Google"></label="Google"></label="Google"></label="Google"></label="Google"></label="Google"></label="Google"></label="Google"></label="Google"></label="Google"></label="Google"></label="Google"></label="Google"></label="Google"></label="Google"></label="Google"></label="Google"></label="Google"></label="Google"></label="Google"></label="Google"></label="Google"></label="Google"></label="Google"></label="Google"></label="Google"></label="Google"></label="Google"></label="Google"></label="Google"></label="Google"></label="Google"></label="Google"></label="Google"></label="Google"></label="Google"></label="Google"></label="Google"></label="Google"></label="Google"></label="Google"></label="Google"></label="Google"></label="Google"></label="Google"></label="Google"></label="Google"></label="Google"></label="Google"></label="Google"></label="Google"></label="Google"></label="Google"></label="Google"></label="Google"></label="Google"></label="Google"></label="Google"></label="Google"></label="Google"></label="Google"></label="Google"></label="Google"></label="Google"></label="Google"></label="Google"></label="Google"></label="Google"></label="Google"></label="Google"></label="Google"></label="Google"></label="Google"></label="Google"</labelation"></label="Google"</labelation"></label="Google"</labelation"></labelation"</labelation"</labelation"></labelation"</labelation"</labelation"></labelation"</labelation"</labelation"></labelation"</labelation"</labelation"</labelation"></labelation"</labelation"</labelation"</labelation"></labelation"</labelation"</labelation"</labelation"</labelation"></labelation"</labelation"</labelation"</labelation"</labelation"></labelation"</labelation"</labelation"</labelation"</labelation"</labelation</libelation"</libelation"></labelation"</labelation"</labelation"</libelation"</libelation"</li>
```

Other URLs from the user's history might show also; this is up to the user agent.

#### Example

This example demonstrates how to design a form that uses the autocompletion list feature while still degrading usefully in legacy user agents.

If the autocompletion list is merely an aid, and is not important to the content, then simply using a <u>datalist<sup>p570</sup></u> element with children <u>option<sup>p572</sup></u> elements is enough. To prevent the values from being rendered in legacy user agents, they need to be placed inside the <u>value<sup>p573</sup></u> attribute instead of inline.

```
<label>
Enter a breed:
cinput type="text" name="breed" list="breeds">
<datalist id="breeds">
<option value="Abyssinian">
<option value="Alpaca">
```

However, if the values need to be shown in legacy UAs, then fallback content can be placed inside the <u>datalist<sup>p570</sup></u> element, as follows:

```
<label>
label>
Enter a breed:
<input type="text" name="breed" list="breeds">
</label>
<datalist id="breeds">
<label>
or select one from the list:
<select name="breed">
<option value="">
(none selected)
<option>Abyssinian
<option>Alpaca
```

```
<!-- ... -->
</select>
</label>
</datalist>
```

The fallback content will only be shown in UAs that don't support  $datalist^{p570}$ . The options, on the other hand, will be detected by all UAs, even though they are not children of the  $datalist^{p570}$  element.

Note that if an <u>option<sup>p572</sup></u> element used in a <u>datalist<sup>p570</sup></u> is <u>selected <sup>p573</sup></u>, it will be selected by default by legacy UAs (because it affects the <u>select<sup>p564</sup></u> element), but it will not have any effect on the <u>input<sup>p517</sup></u> element in UAs that support <u>datalist<sup>p570</sup></u>.

## 4.10.5.3.10 The placeholder<sup>p555</sup> attribute §<sup>p55</sup>

The **placeholder** attribute represents a *short* hint (a word or short phrase) intended to aid the user with data entry when the control has no value. A hint could be a sample value or a brief description of the expected format. The attribute, if specified, must have a value that contains no U+000A LINE FEED (LF) or U+000D CARRIAGE RETURN (CR) characters.

The placeholder<sup>p555</sup> attribute should not be used as an alternative to a label<sup>p514</sup>. For a longer hint or other advisory text, the title<sup>p155</sup> attribute is more appropriate.

#### Note

These mechanisms are very similar but subtly different: the hint given by the control's <u>label<sup>p514</sup></u> is shown at all times; the short hint given in the <u>placeholder<sup>p555</sup></u> attribute is shown before the user enters a value; and the hint in the <u>title<sup>p155</sup></u> attribute is shown when the user requests further help.

User agents should present this hint to the user, after having stripped newlines from it, when the element's value<sup>p593</sup> is the empty string, especially if the control is not focused<sup>p830</sup>.

If a user agent normally doesn't show this hint to the user when the control is <u>focused</u><sup>p830</sup>, then the user agent should nonetheless show the hint for the control if it was focused as a result of the <u>autofocus</u><sup>p842</sup> attribute, since in that case the user will not have had an opportunity to examine the control before focusing it.

#### Example

Here is an example of a mail configuration user interface that uses the placeholder<sup>p555</sup> attribute:

```
<fieldset>
<legend>Mail Account</legend>
<label>Name: <input type="text" name="fullname" placeholder="John Ratzenberger"></label>
<label>Address: <input type="email" name="address" placeholder="john@example.net"></label>
<label>Password: <input type="password" name="password"></label>
<label>Password: <input type="text" name="desc" placeholder="My Email Account"></label>
</fieldset>
```

#### Example

In situations where the control's content has one directionality but the placeholder needs to have a different directionality, Unicode's bidirectional-algorithm formatting characters can be used in the attribute value:

```
<input name=t1 type=tel placeholder="&#x202B;1 رقم الها تف x202E;"></input name=t2 type=tel placeholder="&#x202B;2 <="<#x202B;% رقم الها تف x202B;2 **
```

For slightly more clarity, here's the same example using numeric character references instead of inline Arabic:

```
<input name=t1 type=tel
placeholder="&#x202B;&#1585;&#1602;&#1605; &#1575;&#1604;&#1607;&#1575;&#1578;&#1601; 1&#x202E;">
```

## 4.10.5.4 Common input<sup>p517</sup> element APIs §<sup>p55</sup>

## For web developers (non-normative)

## input.value<sup>p556</sup> [ = value ]

Returns the current <u>value<sup>p593</sup></u> of the form control.

Can be set, to change the value.

Throws an <u>"InvalidStateError</u>" <u>DOMException</u> if it is set to any value other than the empty string when the control is a file upload control.

## input.checked<sup>p557</sup> [ = value ]

Returns the current <u>checkedness<sup>p593</sup></u> of the form control.

Can be set, to change the <u>checkedness<sup>p593</sup></u>.

## input.files<sup>p557</sup> [ = files ]

Returns a **FileList** object listing the selected files<sup>p540</sup> of the form control.

Returns null if the control isn't a file control.

Can be set to a **FileList** object to change the selected files<sup>p540</sup> of the form control. For instance, as the result of a drag-anddrop operation.

## input.valueAsDate<sup>p557</sup> [ = value ]

Returns a Date object representing the form control's value<sup>p593</sup>, if applicable; otherwise, returns null.

Can be set, to change the value.

Throws an <u>"InvalidStateError" DOMException</u> if the control isn't date- or time-based.

### input.valueAsNumber<sup>p558</sup> [ = value ]

Returns a number representing the form control's value<sup>,593</sup>, if applicable; otherwise, returns NaN.

Can be set, to change the value. Setting this to NaN will set the underlying value to the empty string.

Throws an "InvalidStateError" DOMException if the control is neither date- or time-based nor numeric.

## input.stepUp<sup>p558</sup>([ n ])

### input.stepDown<sup>p558</sup>([ n ])

Changes the form control's <u>value<sup>p593</sup></u> by the value given in the <u>step<sup>p552</sup></u> attribute, multiplied by *n*. The default value for *n* is 1. Throws <u>"InvalidStateError" DOMException</u> if the control is neither date- or time-based nor numeric, or if the <u>step<sup>p552</sup></u> attribute's value is "any".

### input.list<sup>p559</sup>

Returns the  $datalist^{p570}$  element indicated by the  $list^{p553}$  attribute.

### input.showPicker<sup>p559</sup>()

Shows any applicable picker UI for *input*, so that the user can select a value. (If no picker UI is implemented for the given control, then this method does nothing.)

Throws an <u>"InvalidStateError" DOMException</u> if input is not mutable<sup>p593</sup>.

Throws a <u>"NotAllowedError" DOMException</u> if called without transient user activation<sup>p824</sup>.

Throws a <u>"SecurityError" DOMException</u> if *input* is inside a cross-origin <u>iframe<sup>p387</sup></u>, unless *input* is in the <u>File Upload <sup>p540</sup></u> or <u>Color<sup>p537</sup></u> states.

The **value** IDL attribute allows scripts to manipulate the <u>value<sup>p593</sup></u> of an <u>input<sup><math>p517</sup></u> element. The attribute is in one of the following modes, which define its behavior:</u></sup></u></sup>

#### value

On getting, return the current value<sup>p593</sup> of the element.

- 1. Let *oldValue* be the element's <u>value  $p^{593}$ </u>.
- 2. Set the element's <u>value  $p^{593}$ </u> to the new value.
- 3. Set the element's <u>dirty value flag<sup>p593</sup></u> to true.
- 4. Invoke the <u>value sanitization algorithm<sup>p521</sup></u>, if the element's <u>type<sup>p519</sup></u> attribute's current state defines one.
- 5. If the element's <u>value<sup>p593</sup></u> (after applying the <u>value sanitization algorithm<sup>p521</sup></u>) is different from *oldValue*, and the element has a <u>text entry cursor position<sup>p613</sup></u>, move the <u>text entry cursor position<sup>p613</sup></u> to the end of the text control, unselecting any selected text and <u>resetting the selection direction<sup>p614</sup></u> to "none".

### default

On getting, if the element has a value<sup>p521</sup> content attribute, return that attribute's value; otherwise, return the empty string.

On setting, set the value of the element's value<sup>p521</sup> content attribute to the new value.

### default/on

On getting, if the element has a value<sup>p521</sup> content attribute, return that attribute's value; otherwise, return the string "on".

On setting, set the value of the element's  $value^{p521}$  content attribute to the new value.

### filename

On getting, return the string "C:\fakepath\" followed by the name of the first file in the list of selected files<sup>p540</sup>, if any, or the empty string if the list is empty.

On setting, if the new value is the empty string, empty the list of <u>selected files<sup>p540</sup></u>; otherwise, throw an <u>"InvalidStateError"</u> <u>DOMException</u>.

## Note

*This "fakepath" requirement is a sad accident of history. See <u>the example in the File Upload state section<sup>p541</sup></u> for more <i>information.* 

## Note

Since path components<sup>p540</sup> are not permitted in filenames in the list of selected files<sup>p540</sup>, the "\fakepath\" cannot be mistaken for a path component.

The **checked** IDL attribute allows scripts to manipulate the <u>checkedness<sup>p593</sup></u> of an <u>input<sup>p517</sup></u> element. On getting, it must return the current <u>checkedness<sup>p593</sup></u> of the element; and on setting, it must set the element's <u>checkedness<sup>p593</sup></u> to the new value and set the element's <u>dirty checkedness flag<sup>p521</sup></u> to true.

The **files** IDL attribute allows scripts to access the element's <u>selected files</u><sup>p540</sup>.

On getting, if the IDL attribute  $applies^{p520}$ , it must return a <u>FileList</u> object that represents the current <u>selected files^{p540}</u>. The same object must be returned until the list of <u>selected files^{p540}</u> changes. If the IDL attribute <u>does not apply^{p520}</u>, then it must instead return null. [FILEAPI]<sup>p1458</sup>

On setting, it must run these steps:

- 1. If the IDL attribute does not apply<sup>p520</sup> or the given value is null, then return.
- 2. Replace the element's <u>selected files  $p^{540}$ </u> with the given value.

The valueAsDate IDL attribute represents the value  $p^{593}$  of the element, interpreted as a date.

On getting, if the <u>valueAsDate<sup>p557</sup></u> attribute <u>does not apply<sup>p520</sup></u>, as defined for the <u>input<sup>p517</sup></u> element's <u>type<sup>p519</sup></u> attribute's current state, then return null. Otherwise, run the <u>algorithm to convert a string to a Date object<sup>p521</sup></u> defined for that state to the element's <u>value<sup>p593</sup></u>; if the algorithm returned a <u>Date</u> object, then return it, otherwise, return null.

On setting, if the <u>valueAsDate<sup>p557</sup></u> attribute <u>does not apply<sup>p520</sup></u>, as defined for the <u>input<sup>p517</sup></u> element's <u>type<sup>p519</sup></u> attribute's current state, then throw an <u>"InvalidStateError" DOMException</u>; otherwise, if the new value is not null and not a <u>Date</u> object throw a <u>TypeError</u> exception; otherwise, if the new value is null or a <u>Date</u> object representing the NaN time value, then set the <u>value<sup>p593</sup></u> of the element to the empty string; otherwise, run the algorithm to convert a <u>Date</u> object to a string<sup>p521</sup>, as defined for that state, on the new value, and set the <u>value<sup>p593</sup></u> of the element to the resulting string.

The valueAsNumber IDL attribute represents the value $p^{593}$  of the element, interpreted as a number.

On getting, if the <u>valueAsNumber<sup>p558</sup></u> attribute <u>does not apply<sup>p520</sup></u>, as defined for the <u>input<sup>p517</sup></u> element's <u>type<sup>p519</sup></u> attribute's current state, then return a Not-a-Number (NaN) value. Otherwise, run the <u>algorithm to convert a string to a number<sup>p521</sup></u> defined for that state to the element's <u>value<sup>p593</sup></u>; if the algorithm returned a number, then return it, otherwise, return a Not-a-Number (NaN) value.

On setting, if the new value is infinite, then throw a <u>TypeError</u> exception. Otherwise, if the <u>valueAsNumber<sup>p558</sup></u> attribute <u>does not</u> apply<sup>p520</sup>, as defined for the <u>input<sup>p517</sup></u> element's <u>type<sup>p519</sup></u> attribute's current state, then throw an <u>"InvalidStateError" DOMException</u>. Otherwise, if the new value is a Not-a-Number (NaN) value, then set the <u>value<sup>p593</sup></u> of the element to the empty string. Otherwise, run the <u>algorithm to convert a number to a string<sup>p521</sup></u>, as defined for that state, on the new value, and set the <u>value<sup>p593</sup></u> of the element to the resulting string.

The **stepDown**(*n*) and **stepUp**(*n*) methods, when invoked, must run the following algorithm:

- If the <u>stepDown()<sup>p558</sup></u> and <u>stepUp()<sup>p558</sup></u> methods <u>do not apply<sup>p520</sup></u>, as defined for the <u>input<sup>p517</sup></u> element's <u>type<sup>p519</sup></u> attribute's current state, then throw an <u>"InvalidStateError" DOMException</u>.
- 2. If the element has no allowed value step<sup>p552</sup>, then throw an <u>"InvalidStateError" DOMException</u>.
- 3. If the element has a minimum<sup>p551</sup></sup> and a maximum<sup><math>p551</sup></sup> and the minimum<sup><math>p551</sup></sup> is greater than the maximum<sup><math>p551</sup>, then return.</sup></sup></sup></sup>
- 4. If the element has a <u>minimum<sup>p551</sup></u> and a <u>maximum<sup>p551</sup></u> and there is no value greater than or equal to the element's <u>minimum<sup>p551</sup></u> and less than or equal to the element's <u>maximum<sup>p551</sup></u> that, when subtracted from the <u>step base<sup>p552</sup></u>, is an integral multiple of the <u>allowed value step<sup>p552</sup></u>, then return.
- If applying the <u>algorithm to convert a string to a number<sup>p521</sup></u> to the string given by the element's <u>value<sup>p593</sup></u> does not result in an error, then let *value* be the result of that algorithm. Otherwise, let *value* be zero.
- 6. Let *valueBeforeStepping* be *value*.
- 7. If value subtracted from the <u>step base<sup>p552</sup></u> is not an integral multiple of the <u>allowed value step<sup>p552</sup></u>, then set value to the nearest value that, when subtracted from the <u>step base<sup>p552</sup></u>, is an integral multiple of the <u>allowed value step<sup>p552</sup></u>, and that is less than value if the method invoked was the <u>stepDown()<sup>p558</sup></u> method, and more than value otherwise.

Otherwise (value subtracted from the step base<sup>p552</sup> is an integral multiple of the allowed value step<sup>p552</sup>):

- 1. Let *n* be the argument.
- 2. Let *delta* be the <u>allowed value step<sup>p552</sup></u> multiplied by*n*.</u></sup>
- 3. If the method invoked was the <u>stepDown()</u><sup>p558</sup> method, negate *delta*.
- 4. Let *value* be the result of adding *delta* to *value*.
- If the element has a <u>minimum<sup>p551</sup></u>, and *value* is less than that <u>minimum<sup>p551</sup></u>, then set *value* to the smallest value that, when subtracted from the <u>step base<sup>p552</sup></u>, is an integral multiple of the <u>allowed value step<sup>p552</sup></u>, and that is more than or equal to *minimum*.
- If the element has a maximum<sup>p551</sup>, and value is greater than that maximum<sup>p551</sup>, then set value to the largest value that, when subtracted from the <u>step base<sup>p552</sup></u>, is an integral multiple of the <u>allowed value step<sup>p552</sup></u>, and that is less than or equal to maximum.
- 10. If either the method invoked was the <u>stepDown()</u><sup>p558</sup> method and *value* is greater than *valueBeforeStepping*, or the method invoked was the <u>stepUp()</u><sup>p558</sup> method and *value* is less than *valueBeforeStepping*, then return.

### Example

This ensures that invoking the stepUp()<sup>p558</sup> method on the input<sup>p517</sup> element in the following example does not change

the <u>value<sup>p593</sup></u> of that element:</u></sup>

<input type=number value=1 max=0>

- Let value as string be the result of running the <u>algorithm to convert a number to a string <sup>p521</sup></u>, as defined for the <u>input <sup>p517</sup></u> element's <u>type <sup>p519</sup></u> attribute's current state, on value.
- 12. Set the <u>value  $p^{593}$ </u> of the element to value as string.

The **list** IDL attribute must return the current <u>suggestions source element<sup>p553</sup></u>, if any, or null otherwise.

The <u>HTMLInputElement<sup>p518</sup></u> **showPicker()** and <u>HTMLSelectElement<sup>p564</sup></u> **showPicker()** method steps are:

- 1. If this is not mutable<sup>p593</sup>, then throw an "InvalidStateError" DOMException.
- If this's relevant settings object<sup>p1071</sup>'s origin<sup>p1064</sup> is not same origin<sup>p891</sup> with this's relevant settings object<sup>p1071</sup>'s top-level origin<sup>p1064</sup>, and this is a select<sup>p564</sup> element, or this's type<sup>p519</sup> attribute is not in the File Upload<sup>p540</sup> state or Color<sup>p537</sup> state, then throw a "SecurityError" DOMException.

#### Note

*Eile<sup>p540</sup>* and *Color<sup>p537</sup>* inputs are exempted from this check for historical reason: their input activation behavior<sup>p522</sup> also shows their pickers, and has never been guarded by an origin check.

- 3. If this's relevant global object<sup>p1071</sup> does not have transient activation<sup>p824</sup>, then throw a "NotAllowedError" DOMException.
- 4. If this is a <u>select<sup>p564</sup></u> element, and this is not <u>being rendered<sup>p1369</sup></u>, then throw a <u>"NotSupportedError" DOMException</u>.
- 5. Show the picker, if applicable<sup>p559</sup>, for this.

To **show the picker, if applicable** for an <u>input<sup>p517</sup></u> or <u>select<sup>p564</sup></u> element *element*:

- 1. If *element*'s <u>relevant global object<sup>p1071</sup></u> does not have <u>transient activation<sup>p824</sup></u>, then return.
- 2. If *element* is not *mutable*<sup>*p593</sup>, then return*.</sup>
- 3. <u>Consume user activation<sup>p825</sup></u> given <u>element's relevant global object<sup>p1071</sup></u>.
- If *element* is an <u>input<sup>p517</sup></u> element and *element*'s <u>type<sup>p519</sup></u> attribute is in the <u>File Upload<sup>p540</sup></u> state, then run these steps in <u>parallel<sup>p43</sup></u>:
  - 1. Optionally, wait until any prior execution of this algorithm has terminated.
  - Display a prompt to the user requesting that the user specify some files. If the <u>multiple<sup>p549</sup></u> attribute is not set on *element*, there must be no more than one file selected; otherwise, any number may be selected. Files can be from the filesystem or created on the fly, e.g., a picture taken from a camera connected to the user's device.
  - 3. Wait for the user to have made their selection.
  - 4. If the user dismissed the prompt without changing their selection, then <u>queue an element task plinor</u> on the <u>user</u> interaction task source plinon element to fire an event named <u>cancel plass</u> at element, with the <u>bubbles</u> attribute initialized to true.
  - 5. Otherwise, <u>update the file selection<sup>p540</sup></u> for *element*.

### Note

As with all user interface specifications, user agents have a good deal of freedom in how they interpret these requirements. The above text implies that a user either dismisses the prompt or changes their selection; exactly one of these will be true. But the mapping of these possibilities to specific user interface elements is not mandated by the standard. For example, a user agent might interpret clicking the "Cancel" button when files were previously selected as a change of selection to select zero files, thus firing input and change<sup>p1451</sup>. Or it might interpret such a click as a dismissal that leaves the selection unchanged, thus firing cancel<sup>p1451</sup>. Similarly, it's up to the user agent whether re-selecting the same files counts as were previously selected counts as a dismissal, or as a change of selection.

5. Otherwise, the user agent should show any relevant user interface for selecting a value for *element*, in the way it normally would when the user interacts with the control. (If no such UI applies to *element*, then this step does nothing.)

If such a user interface is shown, it must respect the requirements stated in the relevant parts of the specification for how *element* behaves given its <u>type<sup>p519</sup></u> attribute state. (For example, various sections describe restrictions on the resulting <u>value<sup>p593</sup></u> string.)

This step can have side effects, such as closing other pickers that were previously shown by this algorithm. (If this closes a file selection picker, then per the above that will lead to firing either <u>input</u> and <u>change<sup>p1451</sup></u> events, or a <u>cancel<sup>p1451</sup></u> event.)

### Note

As of the time of this writing, typical browser implementations show such picker UI for:

- input<sup>p517</sup> elements whose type<sup>p519</sup> attributes are in the Date<sup>p528</sup>, Month<sup>p529</sup>, Week<sup>p530</sup>, Time<sup>p531</sup>, Local Date and Time<sup>p532</sup>, and Color<sup>p537</sup> states;
- **input**<sup>p517</sup> elements in various states that have a <u>suggestions source element</u><sup>p553</sup>;
- **input**<sup>p517</sup> elements whose **type**<sup>p519</sup> attribute is in the <u>File Upload</u><sup>p540</sup> state (although those are handled via the special case above, instead of by this step); and
- select<sup>p564</sup> elements.

However, the intent of this step is to trigger any picker UI implementation. So for example, if a user agent implemented a password picker UI for the <u>Password</u><sup>p528</sup> state, then this method would be expected to show that picker UI when called on a password input.

### 4.10.5.5 Common event behaviors $\delta^{p56}$

When the <u>input</u> and <u>change<sup>p1451</sup></u> events <u>apply<sup>p520</sup></u> (which is the case for all <u>input<sup>p517</sup></u> controls other than <u>buttons<sup>p510</sup></u> and those with the <u>type<sup>p519</sup></u> attribute in the <u>Hidden<sup>p523</sup></u> state), the events are fired to indicate that the user has interacted with the control. The <u>input</u> event fires whenever the user has modified the data of the control. The <u>change<sup>p1451</sup></u> event fires when the value is committed, if that makes sense for the control, or else when the control <u>loses focus<sup>p837</sup></u>. In all cases, the <u>input</u> event comes before the corresponding <u>change<sup>p1451</sup></u> event (if any).

When an input<sup>p517</sup> element has a defined input activation behavior<sup>p522</sup>, the rules for dispatching these events, if they apply<sup>p520</sup>, are given in the section above that defines the type<sup>p519</sup> attribute's state. (This is the case for all input<sup>p517</sup> controls with the type<sup>p519</sup> attribute in the Checkbox<sup>p538</sup> state, the Radio Button<sup>p539</sup> state, or the File Upload<sup>p540</sup> state.)

For input<sup>p517</sup> elements without a defined input activation behavior.<sup>p522</sup>, but to which these events apply.<sup>p520</sup>, and for which the user interface involves both interactive manipulation and an explicit commit action, then when the user changes the element's value.<sup>p593</sup>, the user agent must queue an element task.<sup>p1107</sup> on the user interaction task source.<sup>p1115</sup> given the input.<sup>p517</sup> element to fire an event named input at the input.<sup>p517</sup> element, with the bubbles and composed attributes initialized to true, and any time the user commits the change, the user agent must queue an element task.<sup>p1107</sup> on the user interaction task source.<sup>p1115</sup> given the input.<sup>p517</sup> element to set its user validity.<sup>p593</sup> to true and fire an event named change.<sup>p1451</sup> at the input.<sup>p517</sup> element, with the bubbles attribute initialized to true.

### Example

An example of a user interface involving both interactive manipulation and a commit action would be a Range<sup>p535</sup> controls that use a slider, when manipulated using a pointing device. While the user is dragging the control's knob, <u>input</u> events would fire whenever the position changed, whereas the <u>change<sup>p1451</sup></u> event would only fire when the user let go of the knob, committing to a specific value.

For input<sup>p517</sup> elements without a defined input activation behavior<sup>p522</sup>, but to which these events apply<sup>p520</sup>, and for which the user interface involves an explicit commit action but no intermediate manipulation, then any time the user commits a change to the element's value<sup>p593</sup>, the user agent must queue an element task<sup>p1107</sup> on the user interaction task source<sup>p1115</sup> given the input<sup>p517</sup> element to first fire an event named input at the input<sup>p517</sup> element, with the bubbles and composed attributes initialized to true, and then fire an event named change<sup>p1451</sup> at the input<sup>p517</sup> element, with the bubbles attribute initialized to true.

### Example

An example of a user interface with a commit action would be a Color<sup>p537</sup> control that consists of a single button that brings up a

color wheel: if the <u>value<sup>p593</sup></u> only changes when the dialog is closed, then that would be the explicit commit action. On the other hand, if manipulating the control changes the color interactively, then there might be no commit action.

#### Example

Another example of a user interface with a commit action would be a Date<sup>p528</sup> control that allows both text-based user input and user selection from a drop-down calendar: while text input might not have an explicit commit step, selecting a date from the drop down calendar and then dismissing the drop down would be a commit action.

For  $input^{p517}$  elements without a defined input activation behavior  $^{p522}$ , but to which these events  $apply^{p520}$ , any time the user causes the element's  $value^{p593}$  to change without an explicit commit action, the user agent must <u>queue an element task  $^{p1107}$ </u> on the user interaction task source  $^{p1115}$  given the input  $^{p517}$  element to fire an event named input at the input  $^{p517}$  element, with the <u>bubbles</u> and <u>composed</u> attributes initialized to true. The corresponding <u>change  $^{p1451}$ </u> event, if any, will be fired when the control loses focus  $^{p837}$ .

### Example

Examples of a user changing the element's <u>value<sup>p593</sup></u> would include the user typing into a text control, pasting a new value into the control, or undoing an edit in that control. Some user interactions do not cause changes to the value, e.g., hitting the "delete" key in an empty text control, or replacing some text in the control with text from the clipboard that happens to be exactly the same text.

#### Example

A <u>Range<sup>p535</sup></u> control in the form of a slider that the user has <u>focused<sup>p830</sup></u> and is interacting with using a keyboard would be another example of the user changing the element's <u>value<sup>p593</sup></u> without a commit step.

In the case of tasks<sup>p1105</sup> that just fire an input event, user agents may wait for a suitable break in the user's interaction before queuing<sup>p1107</sup> the tasks; for example, a user agent could wait for the user to have not hit a key for 100ms, so as to only fire the event when the user pauses, instead of continuously for each keystroke.

When the user agent is to change an  $input^{p517}$  element's value<sup>p593</sup> on behalf of the user (e.g. as part of a form prefilling feature), the user agent must <u>queue an element task p1107</u> on the user interaction task source<sup>p1115</sup> given the <u>input<sup>p517</sup></u> element to first update the value<sup>p593</sup> accordingly, then fire an event named <u>input</u> at the <u>input<sup>p517</sup></u> element, with the <u>bubbles</u> and <u>composed</u> attributes initialized to true, then fire an event named <u>change<sup>p1451</sup></u> at the <u>input<sup>p517</sup></u> element, with the <u>bubbles</u> attribute initialized to true.

### Note

These events are not fired in response to changes made to the values of form controls by scripts. (This is to make it easier to update the values of form controls in response to the user manipulating the controls, without having to then filter out the script's own changes to avoid an infinite loop.)

### Note

These events are also not fired when the browser changes the values of form controls as part of <u>state restoration during</u> <u>navigation</u><sup>p1043</sup>.

## 4.10.6 The button element §p56

### Categories<sup>p144</sup>:

Elow content<sup>p147</sup>. Phrasing content<sup>p148</sup>. Interactive content<sup>p148</sup>. Listed<sup>p510</sup>, labelable<sup>p510</sup>, submittable<sup>p510</sup>, and autocapitalize-inheriting<sup>p510</sup> form-associated element<sup>p510</sup>. Palpable content<sup>p148</sup>.

#### Contexts in which this element can be used<sup>p144</sup>:

Where <u>phrasing content</u><sup>p148</sup> is expected.

### Content model<sup>p144</sup>:

Phrasing content<sup>p148</sup>, but there must be no interactive content<sup>p148</sup> descendant and no descendant with the tabindex<sup>p832</sup>

#### Tag omission in text/html<sup>p144</sup>:

Neither tag is omissible.

### Content attributes<sup>p144</sup>:

<u>Global attributes</u><sup>p152</sup>

disabled<sup>p597</sup> — Whether the form control is disabled

 $form^{p593}$  — Associates the element with a  $form^{p510}$  element

<u>formaction<sup>p598</sup></u> – <u>URL</u> to use for <u>form submission<sup>p623</sup></u>

<u>formenctype<sup>p599</sup></u> – Entry list<sup>p627</sup> encoding type to use for <u>form submission<sup>p623</sup></u>

formmethod<sup>p598</sup> — Variant to use for form submission<sup>p623</sup>

 $\frac{formnovalidate^{p599}}{100}$  — Bypass form control validation for  $\frac{form \ submission^{p623}}{100}$ 

<u>formtarget<sup>p599</sup></u> — <u>Navigable<sup>p978</sup></u> for <u>form submission<sup>p623</sup></u>

 $name^{p595}$  — Name of the element to use for form submission <sup>p623</sup> and in the form.elements <sup>p513</sup> API

popovertarget P886 — Targets a popover element to toggle, show, or hide

<u>popovertargetaction<sup>p887</sup></u> — Indicates whether a targeted popover element is to be toggled, shown, or hidden  $type^{p562}$  — Type of button

<u>value  $p^{563}$ </u> — Value to be used for <u>form submission</u>  $p^{623}$ 

### Accessibility considerations<sup>p145</sup>:

For authors. For implementers.

### DOM interface<sup>p145</sup>:

```
(IDL
     [Exposed=Window]
     interface HTMLButtonElement : HTMLElement {
       [HTMLConstructor] constructor();
       [CEReactions] attribute boolean disabled;
       readonly attribute HTMLFormElement? form;
       [CEReactions] attribute USVString formAction;
       [CEReactions] attribute DOMString formEnctype;
       [CEReactions] attribute DOMString formMethod;
       [CEReactions] attribute boolean formNoValidate;
       [CEReactions] attribute DOMString formTarget;
       [CEReactions] attribute DOMString name;
       [CEReactions] attribute DOMString type;
       [CEReactions] attribute DOMString value;
       readonly attribute boolean willValidate;
       readonly attribute ValidityState validity;
       readonly attribute DOMString validationMessage;
       boolean checkValidity();
       boolean reportValidity();
       undefined setCustomValidity(DOMString error);
       readonly attribute NodeList labels;
     }:
     HTMLButtonElement includes PopoverInvokerElement;
```

The <u>button<sup>p561</sup></u> element <u>represents<sup>p139</sup></u> a button labeled by its contents.

The element is a <u>button  $p^{510}$ </u>.

The **type** attribute controls the behavior of the button when it is activated. It is an <u>enumerated attribute<sup>p74</sup></u> with the following keywords and states:</u></sup>

Keyword	State	Brief description
submit	Submit Button	Submits the form.
reset	Reset Button <sup>p563</sup>	Resets the form.
button	Button <sup>p563</sup>	Does nothing.

The attribute's missing value default<sup>p74</sup> and invalid value default<sup>p74</sup> are both the Submit Button<sup>p563</sup> state.

If the type  $p^{562}$  attribute is in the Submit Button  $p^{563}$  state, the element is specifically a submit button  $p^{510}$ .

**Constraint validation**: If the <u>type<sup>p562</sup></u> attribute is in the <u>Reset Button<sup>p563</sup></u> state or the <u>Button<sup>p563</sup></u> state, the element is <u>barred from</u> constraint validation<sup>p617</sup>.

A <u>button</u><sup>p561</sup> element element's <u>activation behavior</u> given event is:

- 1. If *element* is <u>disabled</u><sup>p597</sup>, then return.
- 2. If *element*'s <u>node document</u> is not <u>fully active<sup>p992</sup></u>, then return.
- 3. If *element* has a <u>form owner<sup>p593</sup></u> then switch on *element*'s <u>type<sup>p562</sup></u> attribute's state, then:

#### Submit Button

Submit<sup>p624</sup> element's form owner<sup>p593</sup> from element with <u>userInvolvement<sup>p624</sup></u> set to event's user navigation involvement<sup><math>p1003</sup>.</u></sup>

### **Reset Button**

Reset<sup>p632</sup> element's form owner<sup>p593</sup>.

### Button

Do nothing.

4. Run the popover target attribute activation behavior<sup>p887</sup> given *element*.

The form<sup>p593</sup> attribute is used to explicitly associate the button<sup>p561</sup> element with its form owner<sup>p593</sup>. The name<sup>p595</sup> attribute represents the element's name. The disabled<sup>p597</sup> attribute is used to make the control non-interactive and to prevent its value from being submitted. The formaction<sup>p598</sup>, formenctype<sup>p599</sup>, formmethod<sup>p598</sup>, formnovalidate<sup>p599</sup>, and formtarget<sup>p599</sup> attributes are attributes for form submission<sup>p597</sup>.

## Note

The formnovalidate<sup>p599</sup> attribute can be used to make submit buttons that do not trigger the constraint validation.

The <u>formaction<sup>p598</sup></u>, <u>formenctype<sup>p599</sup></u>, <u>formmethod<sup>p598</sup></u>, <u>formnovalidate<sup>p599</sup></u>, and <u>formtarget<sup>p599</sup></u> must not be specified if the element's <u>type<sup>p562</sup></u> attribute is not in the <u>Submit Button<sup>p563</sup></u> state.

The **value** attribute gives the element's value for the purposes of form submission. The element's <u>value<sup>p593</sup></u> is the value of the element's <u>value<sup><math>p563</sup></u> attribute, if there is one, or the empty string otherwise.</u></sup></u></sup>

#### Note

A button (and its value) is only included in the form submission if the button itself was used to initiate the form submission.

The **value** IDL attribute must  $reflect^{p102}$  the content attribute of the same name.

The type IDL attribute must reflect<sup>p102</sup> the content attribute of the same name, limited to only known values<sup>p103</sup>.

The willValidate<sup>p620</sup>, validity<sup>621</sup>, and validationMessage<sup>p623</sup> IDL attributes, and the checkValidity()<sup>p622</sup>, reportValidity()<sup>p622</sup>, and setCustomValidity()<sup>p620</sup> methods, are part of the constraint validation API<sup>p620</sup>. The labels<sup>p516</sup> IDL attribute provides a list of the element's label<sup>p514</sup>s. The disabled<sup>p597</sup>, form<sup>p595</sup>, and name<sup>p595</sup> IDL attributes are part of the element's forms API.

#### Example

The following button is labeled "Show hint" and pops up a dialog box when activated:

```
<button type=button
onclick="alert('This 15-20 minute piece was composed by George Gershwin.')">
Show hint
</button>
```

### 4.10.7 The select element §p56

# MDN

## Categories<sup>p144</sup>:

Elow content<sup>p147</sup>. Phrasing content<sup>p148</sup>. Interactive content<sup>p148</sup>. Listed<sup>p510</sup>, labelable<sup>p510</sup>, submittable<sup>p510</sup>, resettable<sup>p510</sup>, and autocapitalize-inheriting<sup>p510</sup> form-associated element<sup>p510</sup>. Palpable content<sup>p148</sup>.

## Contexts in which this element can be used<sup>p144</sup>:

Where phrasing content<sup>p148</sup> is expected.

### Content model<sup>p144</sup>:

Zero or more option<sup>p572</sup>, optgroup<sup>p571</sup>, hr<sup>p228</sup>, and script-supporting<sup>p149</sup> elements.

### Tag omission in text/html<sup>p144</sup>:

Neither tag is omissible.

## Content attributes<sup>p144</sup>:

Global attributes<sup>p152</sup> autocomplete<sup>p600</sup> — Hint for form autofill feature disabled<sup>p597</sup> — Whether the form control is disabled form<sup>p593</sup> — Associates the element with a form<sup>p510</sup> element multiple<sup>p565</sup> — Whether to allow multiple values name<sup>p595</sup> — Name of the element to use for form submission<sup>p623</sup> and in the form.elements<sup>p513</sup> API required<sup>p565</sup> — Whether the control is required for form submission<sup>p623</sup> size<sup>p565</sup> — Size of the control

### Accessibility considerations p145:

If the element has a <u>multiple<sup>p565</sup></u> attribute or a <u>size<sup>p565</sup></u> attribute with a value > 1: <u>for authors</u>; <u>for implementers</u>. Otherwise: <u>for authors</u>; <u>for implementers</u>.

### DOM interface<sup>p145</sup>:

```
( IDL
     [Exposed=Window]
     interface HTMLSelectElement : HTMLElement {
       [HTMLConstructor] constructor();
       [CEReactions] attribute DOMString autocomplete;
       [CEReactions] attribute boolean disabled;
       readonly attribute HTMLFormElement? form;
       [CEReactions] attribute boolean multiple;
       [CEReactions] attribute DOMString name;
       [CEReactions] attribute boolean required;
       [CEReactions] attribute unsigned long size;
       readonly attribute DOMString type;
       [SameObject] readonly attribute HTMLOptionsCollection options;
       [CEReactions] attribute unsigned long length;
       getter HTMLOptionElement? item(unsigned long index);
       HTMLOptionElement? namedItem(DOMString name);
       [CEReactions] undefined add((HTMLOptionElement or HTMLOptGroupElement) element, optional
     (<u>HTMLElement</u> or long)? before = null);
       [CEReactions] undefined remove(); // ChildNode overload
       [CEReactions] undefined remove(long index);
       [CEReactions] setter undefined (unsigned long index, HTMLOptionElement? option);
       [SameObject] readonly attribute HTMLCollection selectedOptions;
       attribute long selectedIndex;
       attribute DOMString value;
       readonly attribute boolean willValidate;
```

```
readonly attribute ValidityState validity;
readonly attribute DOMString validationMessage;
boolean checkValidity();
boolean reportValidity();
undefined setCustomValidity(DOMString error);
undefined showPicker();
readonly attribute NodeList labels;
};
```

The select<sup>p564</sup> element represents a control for selecting amongst a set of options.

The **multiple** attribute is a <u>boolean attribute<sup>p73</sup></u>. If the attribute is present, then the <u>select<sup>p564</sup></u> element <u>represents<sup>p139</sup></u> a control for selecting zero or more options from the <u>list of options<sup>p565</sup></u>. If the attribute is absent, then the <u>select<sup>p564</sup></u> element <u>represents<sup>p139</sup></u> a <u>mon</u> control for selecting a single option from the <u>list of options<sup>p565</sup></u>.

The **size** attribute gives the number of options to show to the user. The **size**<sup>p565</sup></sup> attribute, if specified, must have a value that is a <u>valid non-negative integer</u><sup><math>p75</sup></sup> greater than zero.</sup></sup>

The **display size** of a <u>select<sup>p564</sup></u> element is the result of applying the <u>rules for parsing non-negative integers<sup>p75</sup></u> to the value of element's <u>size<sup>p565</sup></u> attribute, if it has one and parsing it is successful. If applying those rules to the attribute's value is not successful, or if the <u>size<sup>p565</sup></u> attribute is absent, then the element's <u>display size<sup>p565</sup></u> is 4 if the element's <u>multiple<sup>p565</sup></u> content attribute is present, and 1 otherwise.

The **list of options** for a <u>select<sup>p564</sup></u> element consists of all the <u>option<sup>p572</sup></u> element children of the <u>select<sup>p564</sup></u> element, and all the <u>option<sup>p572</sup></u> element children of all the <u>optgroup<sup>p571</sup></u> element children of the <u>select<sup>p564</sup></u> element, in <u>tree order</u>.

The **required** attribute is a <u>boolean attribute<sup>p73</sup></u>. When specified, the user will be required to select a value before submitting the form.

If a <u>select<sup>p564</sup></u> element has a <u>required<sup>p565</sup></u> attribute specified, does not have a <u>multiple<sup>p565</sup></u> attribute specified, and has a <u>display</u> <u>size<sup>p565</sup></u> of 1; and if the <u>value<sup>p573</sup></u> of the first <u>option<sup>p572</sup></u> element in the <u>select<sup>p564</sup></u> element's <u>list of options<sup>p565</sup></u> (if any) is the empty string, and that <u>option<sup>p572</sup></u> element's parent node is the <u>select<sup>p564</sup></u> element (and not an <u>optgroup<sup>p571</sup></u> element), then that <u>option<sup>p572</sup></u> is the <u>select<sup>p564</sup></u> element's **placeholder label option**.

If a select <sup>p564</sup> element has a required <sup>p565</sup> attribute specified, does not have a multiple <sup>p565</sup> attribute specified, and has a display size <sup>p565</sup> of 1, then the select <sup>p564</sup> element must have a placeholder label option <sup>p565</sup>.

### Note

In practice, the requirement stated in the paragraph above can only apply when a <u>select<sup>p564</sup></u> element does not have a <u>size<sup>p565</sup></u> attribute with a value greater than 1.

**Constraint validation**: If the element has its <u>required<sup>p565</sup></u> attribute specified, and either none of the <u>option<sup>p572</sup></u> elements in the <u>select<sup>p564</sup></u> element's list of options<sup>p565</sup> have their <u>selectedness<sup>p574</sup></u> set to true, or the only <u>option<sup>p572</sup></u> element in the <u>select<sup>p564</sup></u> element's list of options<sup>p565</sup> with its <u>selectedness<sup>p574</sup></u> set to true is the <u>placeholder label option<sup>p565</sup></u>, then the element is <u>suffering from</u> being missing<sup>p618</sup>.

If the <u>multiple<sup>p565</sup></u> attribute is absent, and the element is not <u>disabled<sup>p573</sup></u>, then the user agent should allow the user to pick an <u>option<sup>p572</sup></u> element in its <u>list of options<sup>p565</sup></u> that is itself not <u>disabled<sup>p573</sup></u>. Upon this <u>option<sup>p572</sup></u> element being **picked** (either through a click, or through unfocusing the element after changing its value, or through a <u>menu command<sup>p641</sup></u>, or through any other mechanism), and before the relevant user interaction event is queued (e.g. before the <u>click</u> event), the user agent must set the <u>selectedness<sup>p574</sup></u> of the picked <u>option<sup>p572</sup></u> element to true, set its <u>dirtiness<sup>p573</sup></u> to true, and then <u>send select update notifications<sup>p566</sup>.</u>

If the multiple<sup>p565</sup> attribute is absent, whenever an option<sup>p572</sup> element in the select<sup>p564</sup> element's list of options<sup>p565</sup> has its selectedness<sup>p574</sup> set to true, and whenever an option<sup>p572</sup> element with its selectedness<sup>p574</sup> set to true is added to the select<sup>p564</sup> element's list of options<sup>p565</sup>, the user agent must set the selectedness<sup>p574</sup> of all the other option<sup>p572</sup> elements in its list of options<sup>p565</sup> to false.

If the <u>multiple<sup>p565</sup></u> attribute is absent and the element's <u>display size<sup>p565</sup></u> is greater than 1, then the user agent should also allow the user to request that the <u>option<sup>p572</sup></u> whose <u>selectedness<sup>p574</sup></u> is true, if any, be unselected. Upon this request being conveyed to the user agent, and before the relevant user interaction event is queued (e.g. before the <u>click</u> event), the user agent must set the

selectedness  $p^{574}$  of that option  $p^{572}$  element to false, set its dirtiness  $p^{573}$  to true, and then send select update notifications  $p^{566}$ .

The **selectedness setting algorithm**, given a <u>select<sup>p564</sup></u> element *element*, is to run the following steps:

- If element's multiple<sup>p565</sup> attribute is absent, and element's display size<sup>p565</sup> is 1, and no option<sup>p572</sup> elements in the element's list of options<sup>p565</sup> have their selectedness<sup>p574</sup> set to true, then set the selectedness<sup>p574</sup> of the first option<sup>p572</sup> element in the list of options<sup>p565</sup> in tree order that is not disabled<sup>p573</sup>, if any, to true, and return.
- 2. If element's <u>multiple<sup>p565</sup></u> attribute is absent, and two or more <u>option<sup>p572</sup></u> elements in <u>element's list of options<sup>p565</sup></u> have their <u>selectedness<sup>p574</sup></u> set to true, then set the <u>selectedness<sup>p574</sup></u> of all but the last <u>option<sup>p572</sup></u> element with its <u>selectedness<sup>p574</sup></u> set to true in the <u>list of options<sup>p565</sup></u> in <u>tree order</u> to false.

The option<sup>p572</sup> HTML element insertion steps<sup>p45</sup>, given *insertedNode*, are:

 If insertedNode's parent is a <u>select<sup>p564</sup></u> element, or insertedNode's parent is a <u>optgroup<sup>p571</sup></u> element whose parent is a <u>select<sup>p564</sup></u> element, then run that <u>select<sup>p564</sup></u> element's <u>selectedness setting algorithm<sup>p566</sup></u>.

The option<sup>p572</sup> HTML element removing steps<sup>p45</sup>, given *removedNode* and *oldParent*, are:

 If oldParent is a <u>select<sup>p564</sup></u> element, or oldParent is an <u>optgroup<sup>p571</sup></u> element whose parent is a <u>select<sup>p564</sup></u> element, then run that <u>select<sup>p564</sup></u> element's <u>selectedness setting algorithm<sup>p566</sup></u>.

The optgroup<sup>p571</sup> HTML element removing steps<sup>p45</sup>, given *removedNode* and *oldParent*, are:

 If oldParent is a <u>select<sup>p564</sup></u> element and removedNode has an option child, then run oldParent's <u>selectedness setting</u> algorithm<sup>p566</sup>.

If an <u>option<sup>p572</sup></u> element in the <u>list of options<sup>p565</sup></u> **asks for a reset**, then run that <u>select<sup>p564</sup></u> element's <u>selectedness setting</u> algorithm<sup>p566</sup>.

If the multiple<sup>p565</sup> attribute is present, and the element is not disabled<sup>p597</sup>, then the user agent should allow the user to **toggle** the selectedness<sup>p574</sup> of the option<sup>p572</sup> elements in its list of options<sup>p565</sup> that are themselves not disabled<sup>p573</sup>. Upon such an element being toggled<sup>p566</sup> (either through a click, or through a menu command<sup>p641</sup>, or any other mechanism), and before the relevant user interaction event is queued (e.g. before a related click event), the selectedness<sup>p574</sup> of the option<sup>p572</sup> element must be changed (from true to false or false to true), the dirtiness<sup>p573</sup> of the element must be set to true, and the user agent must <u>send select update</u> notifications<sup>p566</sup>.

When the user agent is to **send select update notifications**, <u>queue an element task<sup>p1107</sup></u> on the <u>user interaction task source<sup>p1115</sup></u> given the <u>select<sup>p564</sup></u> element to run these steps:

- 1. Set the <u>select  $p^{564}$ </u> element's <u>user validity</u> to true.
- 2. <u>Fire an event named input</u> at the <u>select<sup>p564</sup></u> element, with the <u>bubbles</u> and <u>composed</u> attributes initialized to true.
- 3. <u>Fire an event named change<sup>p1451</sup></u> at the <u>select<sup>p564</sup></u> element, with the <u>bubbles</u> attribute initialized to true.

The reset algorithm  $p_{632}^{p_{632}}$  for a select  $p_{564}^{p_{564}}$  element select Element is:

- 1. Set *selectElement*'s <u>user validity</u><sup>p593</sup> to false.
- 2. For each optionElement of selectElement's list of options<sup>p565</sup>:
  - If optionElement has a <u>selected<sup>p573</sup></u> attribute, then set optionElement's <u>selectedness<sup>p574</sup></u> to true; otherwise set it to false.
  - 2. Set *optionElement*'s <u>dirtiness<sup>p573</sup></u> to false.
- 3. Run the <u>selectedness setting algorithm</u><sup>p566</sup> given *selectElement*.

The <u>form<sup>p593</sup></u> attribute is used to explicitly associate the <u>select<sup>p564</sup></u> element with its <u>form owner<sup>p593</sup></u>. The <u>name<sup>p595</sup></u> attribute represents the element's name. The <u>disabled<sup>p597</sup></u> attribute is used to make the control non-interactive and to prevent its value from being submitted. The <u>autocomplete<sup>p600</sup></u> attribute controls how the user agent provides autofill behavior.

A <u>select  $p^{564}$ </u> element that is not <u>disabled  $p^{597}$ </u> is <u>mutable  $p^{593}$ </u>.

### select.type<sup>p567</sup>

Returns "select-multiple" if the element has a multiple<sup>p565</sup> attribute, and "select-one" otherwise.

### select.options<sup>p567</sup>

Returns an <u>HTMLOptionsCollection<sup>p113</sup></u> of the <u>list of options<sup>p565</sup></u>.

## select.length<sup>p567</sup> [ = value ]

Returns the number of elements in the list of options  $p^{565}$ .

When set to a smaller number, truncates the number of option<sup>6572</sup> elements in the select<sup>p564</sup>.

When set to a greater number, adds new blank option<sup>p572</sup> elements to the select<sup>p564</sup>.

## element = select.item<sup>p567</sup>(index)

### select[index]

Returns the item with index index from the list of options<sup>p565</sup>. The items are sorted in tree order.

### element = select.namedItem<sup>p568</sup>(name)

Returns the first item with ID or name  $p^{1407}$  name from the list of options  $p^{565}$ .

Returns null if no element with that ID could be found.

## select.add<sup>p568</sup>(element [, before ])

Inserts *element* before the node given by *before*.

The *before* argument can be a number, in which case *element* is inserted before the item with that number, or an element from the <u>list of options<sup>p565</sup></u>, in which case *element* is inserted before that element.

If before is omitted, null, or a number out of range, then element will be added at the end of the list.

This method will throw a <u>"HierarchyRequestError</u>" <u>DOMException</u> if *element* is an ancestor of the element into which it is to be inserted.

### select.selected0ptions<sup>p568</sup>

Returns an <u>HTMLCollection</u> of the <u>list of options</u> <sup>p565</sup> that are selected.

## select.selectedIndex<sup>p568</sup> [ = value ]

Returns the index of the first selected item, if any, or -1 if there is no selected item.

Can be set, to change the selection.

## select.value<sup>p568</sup> [ = value ]

Returns the value<sup>p573</sup> of the first selected item, if any, or the empty string if there is no selected item.

Can be set, to change the selection.

### select.showPicker<sup>p559</sup>()

Shows any applicable picker UI for *select*, so that the user can select a value.

Throws an <u>"InvalidStateError" DOMException</u> if select is not <u>mutable<sup>p593</sup></u>.

Throws a <u>"NotAllowedError"</u> DOMException if called without transient user activation<sup>p824</sup>.

Throws a <u>"SecurityError</u> <u>DOMException</u> if *select* is inside a cross-origin <u>iframe</u><sup>p387</sup>.

Throws a <u>"NotSupportedError</u>" <u>DOMException</u> if select is not being rendered<sup>p1369</sup>.

The **type** IDL attribute, on getting, must return the string "select-one" if the <u>multiple<sup>565</sup></u> attribute is absent, and the string "selectmultiple" if the <u>multiple<sup>565</sup></u> attribute is present.

The **options** IDL attribute must return an HTMLOptionsCollection<sup>p113</sup> rooted at the select  $p^{564}$  node, whose filter matches the elements in the list of options  $p^{565}$ .

The options<sup>p567</sup> collection is also mirrored on the HTMLSelectElement<sup>p564</sup> object. The supported property indices at any instant are the indices supported by the object returned by the options<sup>p567</sup> attribute at that instant.

The **length** IDL attribute must return the number of nodes represented by the options<sup>p567</sup> collection. On setting, it must act like the attribute of the same name on the options<sup>p567</sup> collection.

The **item**(*index*) method must return the value returned by <u>the method of the same name</u> on the <u>options</u><sup>p567</sup> collection, when invoked with the same argument.

The **namedItem**(*name*) method must return the value returned by <u>the method of the same name</u> on the <u>options</u> collection, when invoked with the same argument.

When the user agent is to <u>set the value of a new indexed property</u> or <u>set the value of an existing indexed property</u> for a <u>select<sup>p564</sup></u> element, it must instead run the <u>corresponding algorithm</u><sup>p114</sup> on the <u>select<sup>p564</sup></u> element's <u>options</u><sup>p567</sup> collection.

Similarly, the add (element, before) method must act like its namesake method on that same options<sup>p567</sup> collection.

The **remove()** method must act like its namesake method on that same <u>options<sup>p567</sup></u> collection when it has arguments, and like its namesake method on the <u>ChildNode</u> interface implemented by the <u>HTMLSelectElement<sup>p564</sup></u> ancestor interface <u>Element</u> when it has no arguments.

The **selectedOptions** IDL attribute must return an HTMLCollection rooted at the <u>select<sup>p564</sup></u> node, whose filter matches the elements in the list of options<sup>p565</sup> that have their selectedness<sup>p574</sup> set to true.

The **selectedIndex** IDL attribute, on getting, must return the index  $p^{574}$  of the first option  $p^{572}$  element in the list of options  $p^{565}$  in tree order that has its selectedness  $p^{574}$  set to true, if any. If there isn't one, then it must return -1.

On setting, the <u>selectedIndex<sup>p568</sup></u> attribute must set the <u>selectedness<sup>p574</sup></u> of all the <u>option<sup>p572</sup></u> elements in the <u>list of options<sup>p565</sup></u> to false, and then the <u>option<sup>p572</sup></u> element in the <u>list of options<sup>p565</sup></u> whose <u>index<sup>p574</sup></u> is the given new value, if any, must have its <u>selectedness<sup>p574</sup></u> set to true and its <u>dirtiness<sup>p573</sup></u> set to true.

### Note

This can result in no element having a <u>selectedness<sup>p574</sup></u> set to true even in the case of the <u>select<sup>p564</sup></u> element having no <u>multiple<sup>p565</sup></u> attribute and a <u>display size<sup>p565</sup></u> of 1.

The value IDL attribute, on getting, must return the value  $p^{573}$  of the first option  $p^{572}$  element in the list of options  $p^{565}$  in tree order that has its selectedness  $p^{574}$  set to true, if any. If there isn't one, then it must return the empty string.

On setting, the <u>value<sup>p568</sup></u> attribute must set the <u>selectedness<sup>p574</sup></u> of all the <u>option<sup>p572</sup></u> elements in the <u>list of options<sup>p565</sup></u> to false, and then the first <u>option<sup>p572</sup></u> element in the <u>list of options<sup>p565</sup></u>, in <u>tree order</u>, whose <u>value<sup>p573</sup></u> is equal to the given new value, if any, must have its <u>selectedness<sup>p574</sup></u> set to true and its <u>dirtiness<sup>p573</sup></u> set to true.

### Note

This can result in no element having a <u>selectedness<sup>p574</sup></u> set to true even in the case of the <u>select<sup><math>p564</sup></u> element having no multiple<sup><math>p565</sup></sup> attribute and a <u>display size<sup>p565</sup></u> of 1.</u></sup></u></sup></u></sup>

The **multiple**, **required**, and **size** IDL attributes must  $reflect^{p102}$  the respective content attributes of the same name. The size<sup>p568</sup> IDL attribute has a <u>default value<sup>p105</sup></u> of 0.

### Note

For historical reasons, the default value of the <u>size<sup>p568</sup></u> IDL attribute does not return the actual size used, which, in the absence of the <u>size<sup>p565</sup></u> content attribute, is either 1 or 4 depending on the presence of the <u>multiple<sup>p565</sup></u> attribute.

The willValidate<sup>p620</sup>, validity<sup>p621</sup>, and validationMessage<sup>p623</sup> IDL attributes, and the checkValidity()<sup>p622</sup>, reportValidity()<sup>p622</sup>, and setCustomValidity()<sup>p620</sup> methods, are part of the constraint validation API<sup>p620</sup>. The labels<sup>p516</sup> IDL attribute provides a list of the element's label<sup>p514</sup>s. The disabled<sup>p597</sup>, form<sup>p595</sup>, and name<sup>p595</sup> IDL attributes are part of the element's forms API.

### Example

The following example shows how a <u>select<sup>p564</sup></u> element can be used to offer the user with a set of options from which the user can select a single option. The default option is preselected.

```
<label for="unittype">Select unit type:</label><select id="unittype" name="unittype"><select id="unittype"</li><select id="unittype"><select id="unittype"><select id="unittype"><select id="unittype"></select id="unittype"</li><select id="unittype"></select id="unittype"></select id="unittype"</select id="unittype"</select id="unittype"></select id="unittype"</select id="unittype"></select id="unittype"</select id="unittype"></select id="unittype"</select id="unittype"</select id="unittype"</select id="unittype"></select id="unittype"</select id="unittype"</select id="unittype"</select id="unittype"></select id="unittype"</select id="unittype"</s
```

```
<option value="5"> Firebot </option>
</select>
```

When there is no default option, a placeholder can be used instead:

```
<select name="unittype" required>
<option value="">Select unit type </option>
<option value="1"> Miner </option>
<option value="2">Puffer </option>
<option value="3">Snipey </option>
<option value="4">Max </option>
<option value="5">Firebot </option>
</select>
```

### Example

Here, the user is offered a set of options from which they can select any number. By default, all five options are selected.

```
<label for="allowedunits">Select unit types to enable on this map:</label>
<select id="allowedunits" name="allowedunits" multiple>
<option value="1" selected> Miner </option>
<option value="2" selected> Puffer </option>
<option value="3" selected> Snipey </option>
<option value="4" selected> Max </option>
<option value="5" selected> Firebot </option>
</select>
```

### Example

Sometimes, a user has to select one or more items. This example shows such an interface.

```
<lahel>
Select the songs from that you would like on your Act II Mix Tape:
<select multiple required name="act2">
 <option value="s1">It Sucks to Be Me (Reprise)
 <option value="s2">There is Life Outside Your Apartment
 <option value="s3">The More You Ruv Someone
 <option value="s4">Schadenfreude
 <option value="s5">I Wish I Could Go Back to College
 <option value="s6">The Money Song
 <option value="s7">School for Monsters
 <option value="s8">The Money Song (Reprise)
 <option value="s9">There's a Fine, Fine Line (Reprise)
 <option value="s10">What Do You Do With a B.A. in English? (Reprise)
 <option value="s11">For Now
</select>
</label>
```

### Example

Occasionally it can be useful to have a separator:

```
<lpre><label>
Select the song to play next:
<select required name="next">
<option value="sr">Random
```

```
<hr>
<option value="s1">It Sucks to Be Me (Reprise)
<option value="s2">There is Life Outside Your Apartment
```

4.10.8 The datalist element § <sup>p57</sup>	
Categories <sup>p144</sup> :	
Flow content <sup>p147</sup> .	
Phrasing content <sup>p148</sup> .	
Contexts in which this element can be used <sup>p144</sup> :	
Where phrasing content <sup>p148</sup> is expected.	
Content model <sup>p144</sup> :	
Either: phrasing content <sup>p148</sup> .	
Or: Zero or more option <sup>p572</sup> and script-supporting <sup>p149</sup> elements.	
Tag omission in text/html <sup>p144</sup> :	
Neither tag is omissible.	
Content attributes <sup>p144</sup> :	
Global attributes <sup>p152</sup>	
Accessibility considerations <sup>p145</sup> :	
For authors.	
For implementers.	
DOM interface <sup>p145</sup> :	
(IDL [Exposed=Window]	
interface HTMLDataListElement : HTMLElement {	
[HTMLConstructor] constructor();	
[SameObject] readonly attribute HTMLCollection options;	

};

The <u>datalist<sup>p570</sup></u> element represents a set of <u>option<sup>p572</sup></u> elements that represent predefined options for other controls. In the rendering, the <u>datalist<sup>p570</sup></u> element represents<sup>p139</sup> nothing and it, along with its children, should be hidden.

The <u>datalist<sup>p570</sup></u> element can be used in two ways. In the simplest case, the <u>datalist<sup>p570</sup></u> element has just <u>option<sup>p572</sup></u> element children.

### Example

```
<label>
Animal:
<input name=animal list=animals>
<datalist id=animals>
<option value="Cat">
<option value="Dog">
</datalist>
</label>
```

In the more elaborate case, the  $datalist^{p570}$  element can be given contents that are to be displayed for down-level clients that don't support  $datalist^{p570}$ . In this case, the option<sup>p572</sup> elements are provided inside a select<sup>p564</sup> element inside the  $datalist^{p570}$  element.

## Example

```
<label>
Animal:

input name=animal list=animals>
</label>
<datalist id=animals>
<label>
or select from the list:
<select name=animal>
<option value="">
<option value="">
<option>Cat
<option>Cat
<option>Dog
</select>
</label>
</datalist>
```

The <u>datalist<sup>p570</sup></u> element is hooked up to an <u>input<sup>p517</sup></u> element using the <u>list<sup>p553</sup></u> attribute on the <u>input<sup>p517</sup></u> element.

Each option<sup>p572</sup> element that is a descendant of the datalist<sup>p570</sup> element, that is not disabled<sup>p573</sup>, and whose value<sup>p573</sup> is a string that isn't the empty string, represents a suggestion. Each suggestion has a value<sup>p573</sup> and a label<sup>p573</sup>.

	· · · · · · · · · · · · · · · · · · ·
For web develope	rs (non-normative)

## datalist.options<sup>p571</sup>

Returns an <u>HTMLCollection</u> of the option<sup>p572</sup> elements of the datalist<sup>p570</sup> element.

The **options** IDL attribute must return an <u>HTMLCollection</u> rooted at the <u>datalist<sup>p570</sup></u> node, whose filter matches <u>option<sup>p572</sup></u> elements.

**Constraint validation**: If an element has a <u>datalist<sup>p570</sup></u> element ancestor, it is <u>barred from constraint validation<sup>p617</sup></u>.

# 4.10.9 The optgroup element §p57 Categories<sup>p144</sup>: None. Contexts in which this element can be used<sup>p144</sup>: As a child of a <u>select<sup>p564</sup></u> element. Content model<sup>p144</sup>: Zero or more option<sup>p572</sup> and script-supporting<sup>p149</sup> elements. Tag omission in text/html<sup>p144</sup>: An optgroup<sup>p571</sup> element's end tag<sup>p1243</sup> can be omitted if the optgroup<sup>p571</sup> element is immediately followed by another optgroup<sup>p571</sup> element, if it is immediately followed by an hr<sup>p228</sup> element, or if there is no more content in the parent element. Content attributes<sup>p144</sup>: Global attributes<sup>p152</sup> disabled $p^{572}$ — Whether the form control is disabled label<sup>p572</sup> — User-visible label Accessibility considerations<sup>p145</sup>: For authors. For implementers. DOM interface<sup>p145</sup>: ( IDL [Exposed=Window] interface HTMLOptGroupElement : HTMLElement { [HTMLConstructor] constructor(); [CEReactions] attribute boolean disabled;

The optgroup <sup>p571</sup> element represents <sup>p139</sup> a group of option <sup>p572</sup> elements with a common label.

The element's group of option<sup>p572</sup> elements consists of the option<sup>p572</sup> elements that are children of the optgroup<sup>p571</sup> element.

When showing  $option^{p572}$  elements in select<sup>p564</sup> elements, user agents should show the  $option^{p572}$  elements of such groups as being related to each other and separate from other <u>option<sup>p572</sup></u> elements.

The **disabled** attribute is a <u>boolean attribute<sup>p73</sup></u> and can be used to <u>disable<sup>p573</sup></u> a group of <u>option<sup>p572</sup></u> elements together.

The **label** attribute must be specified. Its value gives the name of the group, for the purposes of the user interface. User agents should use this attribute's value when labeling the group of  $option^{p572}$  elements in a select<sup>p564</sup> element.

The **disabled** and **label** attributes must reflect<sup>p102</sup> the respective content attributes of the same name.

## Note

There is no way to select an  $optgroup^{p571}$  element. Only  $option^{p572}$  elements can be selected. An  $optgroup^{p571}$  element merely provides a label for a group of  $option^{p572}$  elements.

### Example

The following snippet shows how a set of lessons from three courses could be offered in a select <sup>p564</sup> drop-down widget:

```
<form action="courseselector.dll" method="get">
Which course would you like to watch today?
<label>Course:
 <select name="c">
  <optgroup label="8.01 Physics I: Classical Mechanics">
   <option value="8.01.1">Lecture 01: Powers of Ten
   <option value="8.01.2">Lecture 02: 1D Kinematics
   <option value="8.01.3">Lecture 03: Vectors
  <optgroup label="8.02 Electricity and Magnetism">
   <option value="8.02.1">Lecture 01: What holds our world together?
   <option value="8.02.2">Lecture 02: Electric Field
   <option value="8.02.3">Lecture 03: Electric Flux
  <optgroup label="8.03 Physics III: Vibrations and Waves">
   <option value="8.03.1">Lecture 01: Periodic Phenomenon
   <option value="8.03.2">Lecture 02: Beats
   <option value="8.03.3">Lecture 03: Forced Oscillations with Damping
 </select>
</label>
<input type=submit value="> Play">
</form>
```

4.10.10 The option element $S_2^{p57}$	
Categories <sup>p144</sup> :	
None.	
Contexts in which this element can be used <sup>p144</sup> :	
As a child of a <u>select<sup>p564</sup></u> element.	
As a child of a <u>datalist<sup>p570</sup></u> element.	
As a child of an optgroup <sup>p571</sup> element.	
Content model <sup>p144</sup> :	
If the element has a <u>label<sup>p573</sup></u> attribute and a <u>value<sup>p573</sup></u> attribute: <u>Nothing<sup>p146</sup></u> . If the element has a <u>label<sup>p573</sup></u> attribute but no <u>value<sup>p573</sup></u> attribute: <u>Text<sup>p148</sup></u> .	

If the element has no <u>label<sup>p573</sup></u> attribute and is not a child of a <u>datalist<sup>p570</sup></u> element:  $\underline{\text{Text}^{p148}}$  that is not <u>inter-element</u> whitespace<sup>p145</sup>.

If the element has no <u>label<sup>p573</sup></u> attribute and is a child of a <u>datalist<sup>p570</sup></u> element: <u>Text<sup>p148</sup></u>.

### Tag omission in text/html<sup>p144</sup>:

An <u>option<sup>p572</sup></u> element's <u>end tag<sup>p1243</sup></u> can be omitted if the <u>option<sup>p572</sup></u> element is immediately followed by another <u>option<sup>p572</sup></u> element, if it is immediately followed by an <u>optgroup<sup>p571</sup></u> element, if it is immediately followed by an <u>hr<sup>p228</sup></u> element, or if there is no more content in the parent element.

### Content attributes<sup>p144</sup>:

Global attributes<sup>p152</sup> disabled<sup>p573</sup> — Whether the form control is disabled label<sup>p573</sup> — User-visible label selected<sup>p573</sup> — Whether the option is selected by default value<sup>p573</sup> — Value to be used for form submission<sup>p623</sup>

## Accessibility considerations<sup>p145</sup>:

For authors. For implementers.

#### DOM interface<sup>p145</sup>:

```
(DL [Exposed=Window,
LegacyEactoryFunction=Option(optional DOMString text = "", optional DOMString value, optional
boolean defaultSelected = false, optional boolean selected = false)]
interface HTMLOptionElement : HTMLElement {
   [HTMLConstructor] constructor();
   [CEReactions] attribute boolean disabled;
   readonly attribute HTMLEormElement? form;
   [CEReactions] attribute DOMString label;
   [CEReactions] attribute boolean defaultSelected;
   attribute boolean selected;
   [CEReactions] attribute DOMString value;
   [CEReactions] attribute DOMString text;
   readonly attribute long index;
};
```

The option<sup>p572</sup> element represents<sup>p139</sup> an option in a select<sup>p564</sup> element or as part of a list of suggestions in a datalist<sup>p570</sup> element.

In certain circumstances described in the definition of the <u>select<sup>p564</sup></u> element, an <u>option<sup>p572</sup></u> element can be a <u>select<sup>p564</sup></u> element's <u>placeholder label option<sup>p565</sup></u>. A <u>placeholder label option<sup>p565</sup></u> does not represent an actual option, but instead represents a label for the <u>select<sup>p564</sup></u> control.

The **disabled** attribute is a <u>boolean attribute<sup>p73</sup></u>. An <u>option<sup>p572</sup></u> element is **disabled** if its <u>disabled<sup>p573</sup></u> attribute is present or if it is a child of an <u>optgroup<sup>p571</sup></u> element whose <u>disabled<sup>p572</sup></u> attribute is present.

An <u>option<sup>p572</sup></u> element that is <u>disabled<sup>p573</sup></u> must prevent any <u>click</u> events that are <u>queued<sup>p1106</sup></u> on the <u>user interaction task source<sup>p1115</sup></u> from being dispatched on the element.

The **label** attribute provides a label for element. The **label** of an <u>option<sup>p572</sup></u> element is the value of the <u>label<sup>p573</sup></u> content attribute, if there is one and its value is not the empty string, or, otherwise, the value of the element's <u>text<sup>p574</sup></u> IDL attribute.

The <u>label<sup>p573</sup></u> content attribute, if specified, must not be empty.

The **value** attribute provides a value for element. The **value** of an <u>option<sup>p572</sup></u> element is the value of the <u>value<sup>p573</sup></u> content attribute, if there is one, or, if there is not, the value of the element's <u>text<sup>p574</sup></u> IDL attribute.

The **selected** attribute is a <u>boolean attribute<sup>p73</sup></u>. It represents the default <u>selectedness<sup>p574</sup></u> of the element.

The **dirtiness** of an option<sup>p572</sup> element is a boolean state, initially false. It controls whether adding or removing the <u>selected<sup>p573</sup></u> content attribute has any effect.

The **selectedness** of an <u>option<sup>p572</sup></u> element is a boolean state, initially false. Except where otherwise specified, when the element is created, its <u>selectedness<sup>p574</sup></u> must be set to true if the element has a <u>selected<sup>p573</sup></u> attribute. Whenever an <u>option<sup>p572</sup></u> element's <u>selected<sup>p573</sup></u> attribute is added, if its <u>dirtiness<sup>p573</sup></u> is false, its <u>selectedness<sup>p574</sup></u> must be set to true. Whenever an <u>option<sup>p572</sup></u> element's <u>selected<sup>p573</sup></u> attribute is *removed*, if its <u>dirtiness<sup>p573</sup></u> is false, its <u>selectedness<sup>p574</sup></u> must be set to false.

## Note

The  $Option()^{p575}$  constructor, when called with three or fewer arguments, overrides the initial state of the selectedness<sup>p574</sup> state to always be false even if the third argument is true (implying that a selected <sup>p573</sup> attribute is to be set). The fourth argument can be used to explicitly set the initial selectedness<sup>p574</sup> state when using the constructor.

A <u>select<sup>p564</sup></u> element whose <u>multiple<sup>p565</sup></u> attribute is not specified must not have more than one descendant <u>option<sup>p572</sup></u> element with its <u>selected<sup>p573</sup></u> attribute set.

An <u>option<sup>p572</sup></u> element's **index** is the number of <u>option<sup>p572</sup></u> elements that are in the same <u>list of options<sup>p565</sup></u> but that come before it in tree order. If the <u>option<sup>p572</sup></u> element is not in a <u>list of options<sup>p565</sup></u>, then the <u>option<sup>p572</sup></u> element's <u>index<sup>p574</sup></u> is zero.

### For web developers (non-normative)

## option.selected<sup>p574</sup>

Returns true if the element is selected, and false otherwise.

Can be set, to override the current state of the element.

## option.index<sup>p574</sup>

Returns the index of the element in its <u>select<sup>p564</sup></u> element's <u>options<sup>p567</sup></u> list.

### option.form<sup>p574</sup>

Returns the element's  $form^{p510}$  element, if any, or null otherwise.

### option.<u>text<sup>p574</sup></u>

Same as <u>textContent</u>, except that spaces are collapsed and <u>script<sup>p648</sup></u> elements are skipped.

### option = new Option<sup>p575</sup>([ text [, value [, defaultSelected [, selected ] ] ] ])

Returns a new option<sup>p572</sup> element.

The *text* argument sets the contents of the element.

The value argument sets the <u>value<sup>p573</sup></u> attribute.</u></sup>

The *defaultSelected* argument sets the <u>selected</u><sup>p573</sup> attribute.

The *selected* argument sets whether or not the element is selected. If it is omitted, even if the *defaultSelected* argument is true, the element is not selected.

The **disabled** IDL attribute must reflect<sup>p102</sup> the content attribute of the same name. The **defaultSelected** IDL attribute must reflect<sup>p102</sup> the selected  $p^{573}$  content attribute.

The **label** IDL attribute, on getting, if there is a <u>label<sup>p573</sup></u> content attribute, must return that attribute's value; otherwise, it must return the element's <u>label<sup>p573</sup></u>. On setting, the element's <u>label<sup>p573</sup></u> content attribute must be set to the new value.

The **value** IDL attribute, on getting, must return the element's <u>value<sup>p573</sup></u>. On setting, the element's <u>value<sup><math>p573</sup></u> content attribute must be set to the new value.</u></sup></u></sup>

The **selected** IDL attribute, on getting, must return true if the element's <u>selectedness<sup>p574</sup></u> is true, and false otherwise. On setting, it must set the element's <u>selectedness<sup>p574</sup></u> to the new value, set its <u>dirtiness<sup>p573</sup></u> to true, and then cause the element to <u>ask for a reset<sup>p566</sup></u>.

The **index** IDL attribute must return the element's index<sup>p574</sup>.

The **text** IDL attribute, on getting, must return the result of <u>stripping and collapsing ASCII whitespace</u> from the concatenation of <u>data</u> of all the <u>Text</u> node descendants of the <u>option<sup>p572</sup></u> element, in <u>tree order</u>, excluding any that are descendants of descendants of the <u>option<sup>p572</sup></u> element that are themselves <u>script<sup>p648</sup></u> or <u>SVG script</u> elements.

The <u>text<sup>p574</sup></u> attribute's setter must <u>string replace all</u> with the given value within this element.

The **form** IDL attribute's behavior depends on whether the <u>option</u><sup>p572</sup> element is in a <u>select</u><sup>p564</sup> element or not. If the <u>option</u><sup>p572</sup> has a <u>select</u><sup>p564</sup> element as its parent, or has an <u>optgroup</u><sup>p571</sup> element as its parent and that <u>optgroup</u><sup>p571</sup> element has a <u>select</u><sup>p564</sup> element as its parent, then the <u>form</u><sup>p574</sup> IDL attribute must return the same value as the <u>form</u><sup>p595</sup> IDL attribute on that <u>select</u><sup>p564</sup> element.

Otherwise, it must return null.

A legacy factory function is provided for creating <u>HTMLOptionElement<sup>p573</sup></u> objects (in addition to the factory methods from DOM such as <u>createElement()</u>): **Option(text, value, defaultSelected, selected)**. When invoked, the legacy factory function must perform the following steps:

- 1. Let *document* be the <u>current global object<sup>p1070</sup>'s associated Document<sup>p915</sup></u>.
- 2. Let *option* be the result of <u>creating an element</u> given *document*, <u>option</u><sup>p572</sup>, and the <u>HTML namespace</u>.
- 3. If text is not the empty string, then append to option a new Text node whose data is text.
- 4. If value is given, then <u>set an attribute value</u> for option using "<u>value</u><sup>p573</sup>" and value.
- 5. If *defaultSelected* is true, then <u>set an attribute value</u> for *option* using "<u>selected</u><sup>p573</sup>" and the empty string.
- If selected is true, then set option's <u>selectedness<sup>p574</sup></u> to true; otherwise set its <u>selectedness<sup>p574</sup></u> to false (even if *defaultSelected* is true).
- 7. Return option.

4.10.11 The textarea element § <sup>p57</sup>	
5	
Categories <sup>p144</sup> :	
Flow content <sup>p147</sup> .	
Phrasing content <sup>p148</sup> .	
Interactive content <sup>p148</sup> . Listed <sup><math>p510</math></sup> , labelable <sup><math>p510</math>, submittable<sup><math>p510, resettable<math>p510</math>, and autocapitalize-inheriting<sup><math>p510</math> form-associated element<sup><math>p510</math>.</sup></sup></math></sup></sup>	
Palpable content <sup>p148</sup> .	
Contexts in which this element can be used <sup>p144</sup> :	
Where <u>phrasing content<sup>p148</sup></u> is expected.	
Content model <sup>p144</sup> :	
$\operatorname{Text}^{\mathrm{p148}}$ .	
Tag omission in text/html <sup>p144</sup> :	
Neither tag is omissible.	
Content attributes <sup>p144</sup> :	
<u>Global attributes<sup>p152</sup></u>	
autocomplete <sup>p600</sup> — Hint for form autofill feature	
<u>cols</u> <sup>p577</sup> — Maximum number of characters per line	
dirname <sup>p596</sup> — Name of form control to use for sending the element's <u>directionality<sup>p158</sup></u> in <u>form submission<sup>p623</sup></u>	
disabled <sup>p597</sup> — Whether the form control is disabled	
<u>form<sup>p593</sup></u> — Associates the element with a <u>form<sup>p510</sup></u> element <u>maxlength<sup>p578</sup></u> — Maximum <u>length</u> of value	
minlength <sup>p578</sup> — Minimum length of value	
name <sup>p595</sup> — Name of the element to use for form submission <sup>p623</sup> and in the form.elements <sup>p513</sup> API	
placeholder <sup>p578</sup> — User-visible label to be placed within the form control	
<u>readonly <math>p^{576}</math></u> — Whether to allow the value to be edited by the user	
required p578 — Whether the control is required for form submission p623	
<u>rows</u> <sup>p577</sup> — Number of lines to show	
$wrap^{p577}$ — How the value of the form control is to be wrapped for form submission p623	
Accessibility considerations <sup>p145</sup> :	
For authors.	
For implementers.	
DOM interface <sup>p145</sup> :	

<sup>(</sup>IDL [Exposed=Window]
 interface HTMLTextAreaElement : HTMLElement {

```
[HTMLConstructor] constructor();
  [CEReactions] attribute DOMString autocomplete;
  [CEReactions] attribute unsigned long cols;
  [<u>CEReactions</u>] attribute DOMString <u>dirName</u>;
  [CEReactions] attribute boolean disabled;
  readonly attribute HTMLFormElement? form;
  [CEReactions] attribute long maxLength;
  [CEReactions] attribute long minLength;
  [CEReactions] attribute DOMString name;
  [CEReactions] attribute DOMString placeholder;
  [CEReactions] attribute boolean readOnly;
  [CEReactions] attribute boolean required;
  [CEReactions] attribute unsigned long rows;
  [CEReactions] attribute DOMString wrap;
  readonly attribute DOMString type;
  [CEReactions] attribute DOMString defaultValue;
  attribute [LegacyNullToEmptyString] DOMString value;
  readonly attribute unsigned long textLength;
  readonly attribute boolean willValidate;
  readonly attribute ValidityState validity;
  readonly attribute DOMString validationMessage;
  boolean checkValidity();
  boolean reportValidity();
  undefined setCustomValidity(DOMString error);
  readonly attribute NodeList labels;
  undefined select();
  attribute unsigned long selectionStart;
  attribute unsigned long selectionEnd;
  attribute DOMString selectionDirection;
  undefined setRangeText(DOMString replacement);
  undefined setRangeText(DOMString replacement, unsigned long start, unsigned long end, optional
SelectionMode = "preserve");
  undefined setSelectionRange(unsigned long start, unsigned long end, optional DOMString
direction);
};
```

The <u>textarea<sup>p575</sup></u> element <u>represents<sup>p139</sup></u> a multiline plain text edit control for the element's **raw value**. The contents of the control represent the control's default value.

The <u>raw value<sup>p576</sup></u> of a <u>textarea<sup><math>p575</sup></u> control must be initially the empty string.</u></sup></u></sup>

## Note

This element has rendering requirements involving the bidirectional algorithm<sup>p167</sup>.

The **readonly** attribute is a <u>boolean attribute<sup>p73</sup></u> used to control whether the text can be edited by the user or not.

### Example

In this example, a text control is marked read-only because it represents a read-only file:

```
Filename: <code>/etc/bash.bashrc</code>
  <textarea name="buffer" readonly>
  # System-wide .bashrc file for interactive bash(1) shells.
```

# To enable the settings / commands in this file for login shells as well,

```
# this file has to be sourced in /etc/profile.
# If not running interactively, don't do anything
[ -z "$PS1" ] && return
...</textarea>
```

**Constraint validation**: If the <u>readonly<sup>p576</sup></u> attribute is specified on a <u>textarea<sup>p575</sup></u> element, the element is <u>barred from constraint</u> validation<sup>p617</sup>.

A <u>textarea</u><sup>p575</sup> element is <u>mutable</u><sup>p593</sup> if it is neither <u>disabled</u><sup>p597</sup> nor has a <u>readonly</u><sup>p576</sup> attribute specified.

When a <u>textarea<sup>p575</sup></u> is <u>mutable<sup>p593</sup></u>, its <u>raw value<sup>p576</sup></u> should be editable by the user: the user agent should allow the user to edit, insert, and remove text, and to insert and remove line breaks in the form of U+000A LINE FEED (LF) characters. Any time the user causes the element's <u>raw value<sup>p576</sup></u> to change, the user agent must <u>queue an element task <sup>p1107</sup></u> on the <u>user interaction task source<sup>p1115</sup></u> given the <u>textarea<sup>p575</sup></u> element to fire an event named <u>input</u> at the <u>textarea<sup>p575</sup></u> element, with the <u>bubbles</u> and <u>composed</u> attributes initialized to true. User agents may wait for a suitable break in the user's interaction before queuing the task; for example, a user agent could wait for the user to have not hit a key for 100ms, so as to only fire the event when the user pauses, instead of continuously for each keystroke.

A <u>textarea<sup>p575</sup></u> element's <u>dirty value flag<sup>p593</sup></u> must be set to true whenever the user interacts with the control in a way that changes the raw value<sup>p576</sup>.</sup>

The <u>cloning steps</u> for <u>textarea<sup>p575</sup></u> elements must propagate the <u>raw value<sup>p576</sup></u> and <u>dirty value flag<sup>p593</sup></u> from the node being cloned to the copy.

The children changed steps for textarea<sup>p575</sup> elements must, if the element's dirty value flag<sup>p593</sup> is false, set the element's raw value<sup>p576</sup> to its child text content.</sup>

The reset algorithm  $p^{632}$  for textarea  $p^{575}$  elements is to set the user validity  $p^{593}$  to false, dirty value flag  $p^{593}$  back to false, and set the raw value  $p^{576}$  of element to its child text content.

When a <u>textarea<sup>p575</sup></u> element is popped off the <u>stack of open elements<sup>p1267</sup></u> of an <u>HTML parser<sup>p1252</sup></u> or <u>XML parser<sup>p1365</sup></u>, then the user agent must invoke the element's <u>reset algorithm<sup>p632</sup></u>.

If the element is <u>mutable<sup>593</sup></u>, the user agent should allow the user to change the writing direction of the element, setting it either to a left-to-right writing direction or a right-to-left writing direction. If the user does so, the user agent must then run the following steps:

- Set the element's <u>dir<sup>p158</sup></u> attribute to "<u>ltr<sup>p158</sup></u>" if the user selected a left-to-right writing direction, and "<u>rtl<sup>p158</sup></u>" if the user selected a right-to-left writing direction.
- Queue an element task <sup>p1107</sup> on the user interaction task source<sup>p1115</sup> given the textarea<sup>p575</sup> element to fire an event named input at the textarea<sup>p575</sup> element, with the bubbles and composed attributes initialized to true.

The **cols** attribute specifies the expected maximum number of characters per line. If the <u>cols<sup>p577</sup></u> attribute is specified, its value must be a <u>valid non-negative integer<sup>p75</sup></u> greater than zero. If applying the <u>rules for parsing non-negative integers<sup>p75</sup></u> to the attribute's value results in a number greater than zero, then the element's **character width** is that value; otherwise, it is 20.

The user agent may use the <u>textarea<sup>p575</sup></u> element's <u>character width<sup>p577</sup></u> as a hint to the user as to how many characters the server prefers per line (e.g. for visual user agents by making the width of the control be that many characters). In visual renderings, the user agent should wrap the user's input in the rendering so that each line is no wider than this number of characters.

The **rows** attribute specifies the number of lines to show. If the <u>rows</u><sup>p577</sup> attribute is specified, its value must be a <u>valid non-negative</u> integer<sup>p75</sup> greater than zero. If applying the <u>rules for parsing non-negative integers</u><sup>p75</sup> to the attribute's value results in a number greater than zero, then the element's **character height** is that value; otherwise, it is 2.

Visual user agents should set the height of the control to the number of lines given by character height<sup>p577</sup>.

The **wrap** attribute is an <u>enumerated attribute<sup>p74</sup></u> with the following keywords and states:

Keyword	State	Brief description
oft	Soft	Text is not to be wrapped when submitted (though can still be wrapped in the rendering).

The attribute's missing value default<sup>p74</sup> and invalid value default<sup>p74</sup> are both the <u>Soft<sup>p577</sup></u> state.

If the element's wrap<sup>p577</sup> attribute is in the Hard<sup>p578</sup> state, the cols<sup>p577</sup> attribute must be specified.

For historical reasons, the element's value is normalized in three different ways for three different purposes. The <u>raw value<sup>p576</sup></u> is the value as it was originally set. It is not normalized. The <u>API value<sup>p593</sup></u> is the value used in the <u>value<sup>p579</sup></u> IDL attribute, <u>textLength<sup>p579</sup></u> IDL attribute, attribute, and by the <u>maxlength<sup>p596</sup></u> and <u>minlength<sup>p596</sup></u> content attributes. It is normalized so that line breaks use U+000A LINE FEED (LF) characters. Finally, there is the <u>value<sup>p593</sup></u>, as used in form submission and other processing models in this specification. It is normalized as for the <u>API value<sup>p593</sup></u>, and in addition, if necessary given the element's <u>wrap<sup>p577</sup></u> attribute, additional line breaks are inserted to wrap the text at the given width.

The algorithm for obtaining the element's <u>API value<sup>p593</sup></u> is to return the element's <u>raw value<sup>p576</sup></u>, with <u>newlines normalized</u>.</u></sup></u></sup>

The element's <u>value<sup>p593</sup></u> is defined to be the element's <u>API value<sup>p576</sup></u> with the <u>textarea wrapping transformation<sup>p578</sup></u> applied. The **textarea wrapping transformation** is the following algorithm, as applied to a string:

If the element's wrap<sup>p577</sup> attribute is in the Hard<sup>p578</sup> state, insert U+000A LINE FEED (LF) characters into the string using an implementation-defined algorithm so that each line has no more than <u>character width<sup>p577</sup></u> characters. For the purposes of this requirement, lines are delimited by the start of the string, the end of the string, and U+000A LINE FEED (LF) characters.

The **maxlength** attribute is a <u>form control maxlength attribute</u><sup>p596</sup>.

If the <u>textarea<sup>p575</sup></u> element has a <u>maximum allowed value length<sup>p596</sup></u>, then the element's children must be such that the <u>length</u> of the value of the element's <u>descendant text content</u> with <u>newlines normalized</u> is less than or equal to the element's <u>maximum allowed</u> value length<sup>p596</sup>.

The **minlength** attribute is a <u>form control minlength attribute</u><sup>p596</sup>.

The **required** attribute is a <u>boolean attribute<sup>p73</sup></u>. When specified, the user will be required to enter a value before submitting the form.

**Constraint validation**: If the element has its <u>required<sup>p578</sup></u> attribute specified, and the element is <u>mutable<sup>p593</sup></u>, and the element's <u>value<sup>p593</sup></u> is the empty string, then the element is <u>suffering from being missing<sup>p618</sup></u>.

The **placeholder** attribute represents a *short* hint (a word or short phrase) intended to aid the user with data entry when the control has no value. A hint could be a sample value or a brief description of the expected format.

The <u>placeholder<sup>p578</sup></u> attribute should not be used as an alternative to a <u>label<sup>p514</sup></u>. For a longer hint or other advisory text, the <u>title<sup>p155</sup></u> attribute is more appropriate.

# Note

These mechanisms are very similar but subtly different: the hint given by the control's <u>label<sup>p514</sup></u> is shown at all times; the short hint given in the <u>placeholder<sup>p578</sup></u> attribute is shown before the user enters a value; and the hint in the <u>title<sup>p155</sup></u> attribute is shown when the user requests further help.

User agents should present this hint to the user when the element's <u>value<sup>p593</sup></u></sub> is the empty string and the control is not <u>focused<sup><math>p830</sup></u> (e.g. by displaying it inside a blank unfocused control). All U+000D CARRIAGE RETURN U+000A LINE FEED character pairs (CRLF) in the hint, as well as all other U+000D CARRIAGE RETURN (CR) and U+000A LINE FEED (LF) characters in the hint, must be treated as line breaks when rendering the hint.</u></sup></u></sup>

The <u>name<sup>p595</sup></u> attribute represents the element's name. The <u>dirname<sup>p596</sup></u> attribute controls how the element's <u>directionality<sup>p159</sup></u> is submitted. The <u>disabled<sup>p597</sup></u> attribute is used to make the control non-interactive and to prevent its value from being submitted. The <u>form<sup>p593</sup></u> attribute is used to explicitly associate the <u>textarea<sup>p575</sup></u> element with its <u>form owner<sup>p593</sup></u>. The <u>autocomplete<sup>p600</sup></u> attribute controls how the user agent provides autofill behavior.

# textarea.<u>type<sup>p579</sup></u>

Returns the string "textarea".

# textarea.value<sup>p579</sup>

Returns the current value of the element.

Can be set, to change the value.

The **cols**, **placeholder**, **required**, **rows**, and **wrap** IDL attributes must <u>reflect<sup>p102</sup></u> the respective content attributes of the same name. The <u>cols</u><sup>p579</sup> and <u>rows</u><sup>p579</sup> attributes are limited to only positive numbers with fallback<sup>p105</sup>. The <u>cols</u><sup>p579</sup> IDL attribute's <u>default value</u><sup>p105</sup> is 20. The <u>rows</u><sup>p579</sup> IDL attribute's <u>default value</u><sup>p105</sup> is 2. The <u>dirName</u> IDL attribute must <u>reflect<sup>p102</sup></u> the <u>dirname</u><sup>p596</sup> content attribute. The <u>maxLength</u> IDL attribute must <u>reflect<sup>p102</sup></u> the <u>maxlength</u><sup>p578</sup> content attribute, <u>limited to only non-negative numbers</u><sup>p105</sup>. The <u>minLength</u> IDL attribute must <u>reflect<sup>p102</sup></u> the <u>minlength</u><sup>p578</sup> content attribute, <u>limited to only non-negative numbers</u><sup>p105</sup>. The <u>readOnly</u> IDL attribute must <u>reflect<sup>p102</sup></u> the <u>readonly</u><sup>p576</sup> content attribute.

The type IDL attribute must return the value "textarea".

The **defaultValue** attribute's getter must return the element's <u>child text content</u>.

The <u>defaultValue<sup>p579</sup></u> attribute's setter must <u>string replace all</u> with the given value within this element.

The **value** IDL attribute must, on getting, return the element's <u>API value<sup>p593</sup></u>. On setting, it must perform the following steps:

- 1. Let *oldAPIValue* be this element's <u>API value<sup>p593</sup></u>.
- 2. Set this element's <u>raw value<sup>p576</sup></u> to the new value.
- 3. Set this element's <u>dirty value flag</u><sup>p593</sup> to true.
- 4. If the new <u>API value<sup>p593</sup></u> is different from *oldAPIValue*, then move the <u>text entry cursor position<sup>p613</sup></u> to the end of the text control, unselecting any selected text and <u>resetting the selection direction<sup>p614</sup></u> to "none".

The **textLength** IDL attribute must return the <u>length</u> of the element's <u>API value<sup>p593</sup></u>.

The willValidate<sup>p620</sup>, validity<sup>p621</sup>, and validationMessage<sup>p623</sup> IDL attributes, and the checkValidity()<sup>p622</sup>, reportValidity()<sup>p622</sup>, and setCustomValidity()<sup>p620</sup> methods, are part of the constraint validation API<sup>p620</sup>. The labels<sup>p516</sup> IDL attribute provides a list of the element's label<sup>p514</sup>s. The select()<sup>p615</sup>, selectionStart<sup>p615</sup>, selectionEnd<sup>p615</sup>, selectionDirection<sup>p615</sup>, setRangeText()<sup>p616</sup>, and setSelectionRange()<sup>p615</sup> methods and IDL attributes expose the element's text selection. The disabled<sup>p597</sup>, form<sup>p595</sup>, and name<sup>p595</sup> IDL attributes are part of the element's forms API.

#### Example

Here is an example of a <u>textarea<sup>p575</sup></u> being used for unrestricted free-form text input in a form:

If you have any comments, please let us know: <textarea cols=80 name=comments></textarea>

To specify a maximum length for the comments, one can use the maxlength<sup>p578</sup> attribute:

If you have any short comments, please let us know: <textarea cols=80 name=comments maxlength=200></textarea>

To give a default value, text can be included inside the element:

If you have any comments, please let us know: <textarea cols=80 name=comments>You rock!</textarea>

You can also give a minimum length. Here, a letter needs to be filled out by the user; a template (which is shorter than the minimum length) is provided, but is insufficient to submit the form:

<textarea required minlength="500">Dear Madam Speaker,

```
Regarding your letter dated ...
```

```
...
Yours Sincerely,
...</textarea>
```

A placeholder can be given as well, to suggest the basic form to the user, without providing an explicit template:

```
<textarea placeholder="Dear Francine,
They closed the parks this week, so we won't be able to
meet your there. Should we just have dinner?
Love,
```

Daddy"></textarea>

To have the browser submit <u>the directionality <sup>p158</sup></u> of the element along with the value, the <u>dirname <sup>p596</sup></u> attribute can be specified:

```
If you have any comments, please let us know (you may use either English or Hebrew for your comments):
<textarea cols=80 name=comments dirname=comments.dir></textarea>
```

4.10.12 The output element $S_0^{p58}$	
Categories <sup>p144</sup> : <u>Flow content<sup>p147</sup></u> .	
Phrasing content <sup>p148</sup> . Listed <sup>p510</sup> , labelable <sup>p510</sup> , resettable <sup>p510</sup> , and autocapitalize-inheriting <sup>p510</sup> form-associated element <sup>p510</sup> . Palpable content <sup>p148</sup> .	
Contexts in which this element can be used <sup>p144</sup> :	
Where <u>phrasing content<sup>p148</sup></u> is expected.	
Content model <sup>p144</sup> :	
Phrasing content <sup>p148</sup> .	
Tag omission in text/html <sup>p144</sup> :	
Neither tag is omissible.	
Content attributes <sup>p144</sup> :	
Global attributes <sup>p152</sup>	
$for^{p581}$ — Specifies controls from which the output was calculated	
<u>form<sup>p593</sup></u> — Associates the element with a <u>form<sup>p510</sup></u> element <u>name<sup>p595</sup></u> — Name of the element to use in the <u>form.elements<sup>p513</sup></u> API.	
Accessibility considerations <sup>p145</sup> :	
For authors.	
For implementers.	
DOM interface <sup>p145</sup> :	
<pre>IDL [Exposed=Window] interface HTMLOutputElement : HTMLElement {     [HTMLConstructor] constructor();</pre>	
<pre>[SameObject, PutForwards=value] readonly attribute DOMTokenList htmlFor; readonly attribute HTMLFormElement? form;</pre>	

```
[CEReactions] attribute DOMString name;
readonly attribute DOMString type;
[CEReactions] attribute DOMString defaultValue;
[CEReactions] attribute DOMString value;
readonly attribute boolean willValidate;
readonly attribute ValidityState validity;
readonly attribute DOMString validationMessage;
boolean checkValidity();
boolean reportValidity();
undefined setCustomValidity(DOMString error);
readonly attribute NodeList labels;
};
```

The output p580 element represents p139 the result of a calculation performed by the application, or the result of a user action.

# Note

This element can be contrasted with the samp<sup>p285</sup> element, which is the appropriate element for quoting the output of other programs run previously.

The **for** content attribute allows an explicit relationship to be made between the result of a calculation and the elements that represent the values that went into the calculation or that otherwise influenced the calculation. The **for**<sup>p581</sup> attribute, if specified, must contain a string consisting of an <u>unordered set of unique space-separated tokens</u><sup>p93</sup>, none of which are <u>identical to</u> another token and each of which must have the value of an ID of an element in the same <u>tree</u>.

The <u>form<sup>p593</sup></u> attribute is used to explicitly associate the <u>output<sup>p580</sup></u> element with its <u>form owner<sup>p593</sup></u>. The <u>name<sup>p595</sup></u> attribute represents the element's name. The <u>output<sup>p580</sup></u> element is associated with a form so that it can be easily <u>referenced<sup>p139</sup></u> from the event handlers of form controls; the element's value itself is not submitted when the form is submitted.

The element has a **default value override** (null or a string). Initially it must be null.

The element's **default value** is determined by the following steps:

- 1. If this element's <u>default value override<sup>p581</sup></u> is non-null, then return it.
- 2. Return this element's descendant text content.

The <u>reset algorithm</u><sup>p632</sup> for <u>output</u><sup>p580</sup> elements is to run these steps:

- 1. <u>String replace all</u> with this element's <u>default value p581</u> within this element.
- 2. Set this element's <u>default value override<sup>p581</sup></u> to null.

## For web developers (non-normative)

#### output.value<sup>p581</sup> [ = value ]

Returns the element's current value.

Can be set, to change the value.

### output.defaultValue<sup>p582</sup> [ = value ]

Returns the element's current default value.

Can be set, to change the default value.

```
output.type<sup>p582</sup>
```

Returns the string "output".

The value getter steps are to return this's descendant text content.

The value<sup>p581</sup> setter steps are:

- 1. Set this's default value override<sup>p581</sup> to its default value<sup>p581</sup>.
- 2. <u>String replace all</u> with the given value within this.

The defaultValue getter steps are to return the result of running this's default value<sup>p581</sup>.

The <u>defaultValue<sup>p582</sup></u> setter steps are:

- 1. If this's default value override<sup>p581</sup> is null, then string replace all with the given value within this and return.
- 2. Set this's default value override<sup>p581</sup> to the given value.

The type getter steps are to return "output".

The **htmlFor** IDL attribute must reflect<sup>p102</sup> the for<sup>p581</sup> content attribute.

The willValidate<sup>p620</sup>, validity<sup>621</sup>, and validationMessage<sup>p623</sup> IDL attributes, and the checkValidity()<sup>p622</sup>, reportValidity()<sup>p622</sup>, and setCustomValidity()<sup>p620</sup> methods, are part of the constraint validation API<sup>p620</sup>. The labels<sup>p516</sup> IDL attribute provides a list of the element's label<sup>p514</sup>s. The form<sup>p595</sup> and name<sup>p595</sup> IDL attributes are part of the element's forms API.

#### Example

A simple calculator could use output<sup>p580</sup> for its display of calculated results:

```
<form onsubmit="return false" oninput="o.value = a.valueAsNumber + b.valueAsNumber">
<input id=a type=number step=any> +
<input id=b type=number step=any> =
<output id=o for="a b"></output>
</form>
```

### Example

In this example, an output p580 element is used to report the results of a calculation performed by a remote server, as they come in:

```
<output id="result"></output>
<script>
var primeSource = new WebSocket('ws://primes.example.net/');
primeSource.onmessage = function (event) {
    document.getElementById('result').value = event.data;
}
</script>
```

# 4.10.13 The progress element §<sup>p58</sup>

2	
Categories <sup>p144</sup> :	
Flow content <sup>p147</sup> .	
Phrasing content <sup>p148</sup> .	
Labelable element <sup>p510</sup> .	
Palpable content <sup>p148</sup> .	
Contexts in which this element can be used <sup>p144</sup> :	
Where <u>phrasing content<sup>p148</sup></u> is expected.	
Content model <sup>p144</sup> :	
Phrasing content <sup>p148</sup> , but there must be no progress <sup>p582</sup> element descendants.	
Tag omission in text/html <sup>p144</sup> :	
Neither tag is omissible.	
Content attributes <sup>p144</sup> :	
Global attributes <sup>p152</sup>	
value <sup>p583</sup> — Current value of the element	

# Accessibility considerations<sup>p145</sup>:

For authors. For implementers.

#### DOM interface<sup>p145</sup>:

# (IDL [Exposed=Window]

```
interface HTMLProgressElement : HTMLElement {
   [HTMLConstructor] constructor();
   [CEReactions] attribute double value;
   [CEReactions] attribute double max;
   readonly attribute double position;
   readonly attribute NodeList labels;
};
```

The progress.<sup>p582</sup> element represents.<sup>p139</sup> the completion progress of a task. The progress is either indeterminate, indicating that progress is being made but that it is not clear how much more work remains to be done before the task is complete (e.g. because the task is waiting for a remote host to respond), or the progress is a number in the range zero to a maximum, giving the fraction of work that has so far been completed.

There are two attributes that determine the current task completion represented by the element. The **value** attribute specifies how much of the task has been completed, and the **max** attribute specifies how much work the task requires in total. The units are arbitrary and not specified.

# Note

To make a determinate progress bar, add a value<sup>p583</sup> attribute with the current progress (either a number from 0.0 to 1.0, or, if the max<sup>p583</sup> attribute is specified, a number from 0 to the value of the max<sup>p583</sup> attribute). To make an indeterminate progress bar, remove the value<sup>p583</sup> attribute.

Authors are encouraged to also include the current value and the maximum value inline as text inside the element, so that the progress is made available to users of legacy user agents.

#### Example

Here is a snippet of a web application that shows the progress of some automated task:

```
<section>
<h2>Task Progress</h2>
Progress: <progress id=p max=100><span>0</span>%</progress>
<script>
var progressBar = document.getElementById('p');
function updateProgress(newValue) {
    progressBar.value = newValue;
    progressBar.getElementsByTagName('span')[0].textContent = newValue;
}
</script>
</section>
```

(The updateProgress() method in this example would be called by some other code on the page to update the actual progress bar as the task progressed.)

The <u>value<sup>p583</sup></u> and <u>max<sup>p583</sup></u> attributes, when present, must have values that are <u>valid floating-point numbers<sup>p75</sup></u>. The <u>value<sup>p583</sup></u> attribute, if present, must have a value greater than or equal to zero, and less than or equal to the value of the <u>max<sup>p583</sup></u> attribute, if present, or 1.0, otherwise. The <u>max<sup>p583</sup></u> attribute, if present, must have a value greater than zero.

## Note

The progress<sup>p582</sup> element is the wrong element to use for something that is just a gauge, as opposed to task progress. For instance, indicating disk space usage using progress<sup>p582</sup> would be inappropriate. Instead, the meter<sup>p584</sup> element is available for

**User agent requirements**: If the <u>value<sup>p583</sup></u> attribute is omitted, then the progress bar is an indeterminate progress bar. Otherwise, it is a determinate progress bar.

If the progress bar is a determinate progress bar and the element has a  $\max^{p583}$  attribute, the user agent must parse the  $\max^{p583}$  attribute's value according to the <u>rules for parsing floating-point number values<sup>p76</sup></u>. If this does not result in an error, and if the parsed value is greater than zero, then the **maximum value** of the progress bar is that value. Otherwise, if the element has no  $\max^{p583}$  attribute, or if it has one but parsing it resulted in an error, or if the parsed value was less than or equal to zero, then the maximum value<sup>p584</sup> of the progress bar is 1.0.

If the progress bar is a determinate progress bar, user agents must parse the <u>value<sup>p583</sup></u> attribute's value according to the <u>rules for</u> <u>parsing floating-point number values<sup>p76</sup></u>. If this does not result in an error and the parsed value is greater than zero, then the **value** of the progress bar is that parsed value. Otherwise, if parsing the <u>value<sup>p583</sup></sub> attribute's value resulted in an error or a number less than or equal to zero, then the <u>value<sup>p583</sup></u> of the progress bar is zero.</u></sup></u></sup></u></sup></u></sup>

If the progress bar is a determinate progress bar, then the **current value** is the maximum value<sup>p584</sup>, if value<sup>p584</sup> is greater than the maximum value<sup>p584</sup></sup>, and value<sup>p584</sup> otherwise.</sup>

**UA requirements for showing the progress bar**: When representing a <u>progress</u><sup>p582</sup> element to the user, the UA should indicate whether it is a determinate or indeterminate progress bar, and in the former case, should indicate the relative position of the <u>current</u> value<sup>p584</sup> relative to the <u>maximum value<sup>p584</sup></u>.

# For web developers (non-normative)

## progress.position<sup>p584</sup>

For a determinate progress bar (one with known current and maximum values), returns the result of dividing the current value by the maximum value.

For an indeterminate progress bar, returns -1.

If the progress bar is an indeterminate progress bar, then the **position** IDL attribute must return -1. Otherwise, it must return the result of dividing the <u>current value<sup>p584</sup></u> by the <u>maximum value<sup>p584</sup></u>.

If the progress bar is an indeterminate progress bar, then the **value** IDL attribute, on getting, must return 0. Otherwise, it must return the current value<sup>p584</sup>. On setting, the given value must be converted to the <u>best representation of the number as a floating-point</u> number<sup>p76</sup> and then the <u>value<sup>p584</sup></u> content attribute must be set to that string.</u></sup>

#### Note

Setting the value<sup>p584</sup> IDL attribute to itself when the corresponding content attribute is absent would change the progress bar from an indeterminate progress bar to a determinate progress bar with no progress.

The max IDL attribute must reflect<sup>p102</sup> the content attribute of the same name, limited to only positive numbers<sup>p105</sup>. The default value<sup>p105</sup> for max<sup>p584</sup> is 1.0.

The <u>labels<sup>p516</sup></u> IDL attribute provides a list of the element's <u>label<sup><math>p514</sup></u>s.</u></sup>

4.10.14 The meter element $S_4^{P58}$	
Categories <sup>p144</sup> :	
Flow content <sup>p147</sup> .	
Phrasing content <sup>p148</sup> .	
Labelable element <sup>p510</sup> .	
Palpable content <sup>p148</sup> .	
Contexts in which this element can be used <sup>p144</sup> :	
Where <u>phrasing content <sup>p148</sup></u> is expected.	
Content model <sup>p144</sup> :	
Phrasing content <sup>p148</sup> , but there must be no meter <sup>p584</sup> element descendants.	
S94	

## Tag omission in text/html<sup>p144</sup>:

Neither tag is omissible.

#### Content attributes<sup>p144</sup>:

Global attributes<sup>p152</sup>

<u>value<sup>p585</sup></u> — Current value of the element</u></sup>

- min<sup>p585</sup> Lower bound of range
- max<sup>p585</sup> Upper bound of range
- Low<sup>p585</sup> High limit of low range
- high<sup>p585</sup> Low limit of high range

optimum<sup>p585</sup> — Optimum value in gauge

## Accessibility considerations<sup>p145</sup>:

For authors. For implementers.

#### DOM interface<sup>p145</sup>:

```
IDL [Exposed=Window]
interface HTMLMeterElement : HTMLElement {
   [HTMLConstructor] constructor();

   [CEReactions] attribute double value;
   [CEReactions] attribute double max;
   [CEReactions] attribute double low;
   [CEReactions] attribute double low;
   [CEReactions] attribute double high;
   [CEReactions] attribute double optimum;
   readonly attribute NodeList labels;
  };
```

The meter<sup>p584</sup> element represents<sup>p139</sup> a scalar measurement within a known range, or a fractional value; for example disk usage, the relevance of a query result, or the fraction of a voting population to have selected a particular candidate.

This is also known as a gauge.

The <u>meter<sup>p584</sup></u> element should not be used to indicate progress (as in a progress bar). For that role, HTML provides a separate <u>progress<sup>p582</sup></u> element.

### Note

The meter<sup>p584</sup> element also does not represent a scalar value of arbitrary range — for example, it would be wrong to use this to report a weight, or height, unless there is a known maximum value.

There are six attributes that determine the semantics of the gauge represented by the element.

The **min** attribute specifies the lower bound of the range, and the **max** attribute specifies the upper bound. The **value** attribute specifies the value to have the gauge indicate as the "measured" value.

The other three attributes can be used to segment the gauge's range into "low", "medium", and "high" parts, and to indicate which part of the gauge is the "optimum" part. The **low** attribute specifies the range that is considered to be the "low" part, and the **high** attribute specifies the range that is considered to be the "high" part. The **optimum** attribute gives the position that is "optimum"; if that is higher than the "high" value then this indicates that the higher the value, the better; if it's lower than the "low" mark then it indicates that lower values are better, and naturally if it is in between then it indicates that neither high nor low values are good.

**Authoring requirements**: The <u>value<sup>p585</sup></u> attribute must be specified. The <u>value<sup>p585</sup></u>, <u>min<sup>p585</sup></u>, <u>low<sup>p585</sup></u>, <u>high<sup>p585</sup></u>, <u>max<sup>p585</sup></u>, and <u>optimum<sup>p585</sup></u> attributes, when present, must have values that are <u>valid floating-point numbers<sup>p75</sup></u>.

In addition, the attributes' values are further constrained:

Let value be the value<sup>p585</sup> attribute's number.

If the min<sup>p585</sup> attribute is specified, then let minimum be that attribute's value; otherwise, let it be zero.

If the max<sup>p585</sup> attribute is specified, then let maximum be that attribute's value; otherwise, let it be 1.0.

The following inequalities must hold, as applicable:

- minimum ≤ value ≤ maximum
- $minimum \le low^{p585} \le maximum$  (if  $low^{p585}$  is specified)
- minimum ≤ high<sup>p585</sup> ≤ maximum (if high<sup>p585</sup> is specified)
- minimum ≤ optimum<sup>p585</sup> ≤ maximum (if optimum<sup>p585</sup> is specified)
- $low^{p585} \le high^{p585}$  (if both  $low^{p585}$  and  $high^{p585}$  are specified)

## Note

If no minimum or maximum is specified, then the range is assumed to be 0..1, and the value thus has to be within that range.

Authors are encouraged to include a textual representation of the gauge's state in the element's contents, for users of user agents that do not support the meter<sup>p584</sup> element.

When used with microdata<sup>p782</sup>, the meter<sup>p584</sup> element's value<sup>p585</sup> attribute provides the element's machine-readable value.

## Example

The following examples show three gauges that would all be three-quarters full:

Storage space usage: <meter value=6 max=8>6 blocks used (out of 8 total)</meter>

Voter turnout: <meter value=0.75><img alt="75%" src="graph75.png"></meter>

Tickets sold: <meter min="0" max="100" value="75"></meter>

The following example is incorrect use of the element, because it doesn't give a range (and since the default maximum is 1, both of the gauges would end up looking maxed out):

```
The grapefruit pie had a radius of <meter value=12>12cm</meter>
and a height of <meter value=2>2cm</meter>. <!-- BAD! -->
```

Instead, one would either not include the meter element, or use the meter element with a defined range to give the dimensions in context compared to other pies:

```
The grapefruit pie had a radius of 12cm and a height of
2cm.
<dl>
<dt>Radius: <dd> <meter min=0 max=20 value=12>12cm</meter>
<dt>Height: <dd> <meter min=0 max=10 value=2>2cm</meter>
</dl>
```

There is no explicit way to specify units in the meter<sup>p584</sup> element, but the units may be specified in the <u>title<sup>p155</sup></u> attribute in free-form text.</u></sup>

#### Example

The example above could be extended to mention the units:

```
<dl>
  <dl>
  <dl>
  <dl>
  <dd><meter min=0 max=20 value=12 title="centimeters">12cm</meter>
  <dd>Height: <dd> <meter min=0 max=10 value=2 title="centimeters">2cm</meter>
  </dl>
```

**User agent requirements**: User agents must parse the  $\min^{p585}$ ,  $\max^{p585}$ ,  $value^{p585}$ ,  $\log^{p585}$ ,  $high^{p585}$ , and  $optimum^{p585}$  attributes using the rules for parsing floating-point number values  $p^{76}$ .

User agents must then use all these numbers to obtain values for six points on the gauge, as follows. (The order in which these are evaluated is important, as some of the values refer to earlier ones.)

### The minimum value

If the min<sup>p585</sup> attribute is specified and a value could be parsed out of it, then the minimum value is that value. Otherwise, the minimum value is zero.

## The maximum value

If the max<sup>p585</sup> attribute is specified and a value could be parsed out of it, then the candidate maximum value is that value. Otherwise, the candidate maximum value is 1.0.

If the candidate maximum value is greater than or equal to the minimum value, then the maximum value is the candidate maximum value. Otherwise, the maximum value is the same as the minimum value.

### The actual value

If the <u>value<sup>p585</sup></u> attribute is specified and a value could be parsed out of it, then that value is the candidate actual value. Otherwise, the candidate actual value is zero.

If the candidate actual value is less than the minimum value, then the actual value is the minimum value.

Otherwise, if the candidate actual value is greater than the maximum value, then the actual value is the maximum value.

Otherwise, the actual value is the candidate actual value.

## The low boundary

If the <u>low<sup>p585</sup></u> attribute is specified and a value could be parsed out of it, then the candidate low boundary is that value. Otherwise, the candidate low boundary is the same as the minimum value.

If the candidate low boundary is less than the minimum value, then the low boundary is the minimum value.

Otherwise, if the candidate low boundary is greater than the maximum value, then the low boundary is the maximum value.

Otherwise, the low boundary is the candidate low boundary.

### The high boundary

If the high<sup>p585</sup> attribute is specified and a value could be parsed out of it, then the candidate high boundary is that value. Otherwise, the candidate high boundary is the same as the maximum value.

If the candidate high boundary is less than the low boundary, then the high boundary is the low boundary.

Otherwise, if the candidate high boundary is greater than the maximum value, then the high boundary is the maximum value.

Otherwise, the high boundary is the candidate high boundary.

#### The optimum point

If the optimum<sup>p585</sup> attribute is specified and a value could be parsed out of it, then the candidate optimum point is that value. Otherwise, the candidate optimum point is the midpoint between the minimum value and the maximum value.

If the candidate optimum point is less than the minimum value, then the optimum point is the minimum value.

Otherwise, if the candidate optimum point is greater than the maximum value, then the optimum point is the maximum value.

Otherwise, the optimum point is the candidate optimum point.

All of which will result in the following inequalities all being true:

- minimum value ≤ actual value ≤ maximum value
- minimum value ≤ low boundary ≤ high boundary ≤ maximum value
- minimum value ≤ optimum point ≤ maximum value

**UA requirements for regions of the gauge**: If the optimum point is equal to the low boundary or the high boundary, or anywhere in between them, then the region between the low and high boundaries of the gauge must be treated as the optimum region, and the low and high parts, if any, must be treated as suboptimal. Otherwise, if the optimum point is less than the low boundary, then the region

between the minimum value and the low boundary must be treated as the optimum region, the region from the low boundary up to the high boundary must be treated as a suboptimal region, and the remaining region must be treated as an even less good region. Finally, if the optimum point is higher than the high boundary, then the situation is reversed; the region between the high boundary and the maximum value must be treated as the optimum region, the region from the high boundary down to the low boundary must be treated as a suboptimal region, and the remaining region must be treated as an even less good region.

**UA requirements for showing the gauge**: When representing a <u>meter</u><sup>p584</sup> element to the user, the UA should indicate the relative position of the actual value to the minimum and maximum values, and the relationship between the actual value and the three regions of the gauge.

# Example

The following markup:

```
<h3>Suggested groups</h3>
<menu>
<a href="?cmd=hsg" onclick="hideSuggestedGroups()">Hide suggested groups</a>
</menu>
<1i>
 <a href="/group/comp.infosystems.www.authoring.stylesheets/
view">comp.infosystems.www.authoring.stylesheets</a> -
    <a href="/group/comp.infosystems.www.authoring.stylesheets/subscribe">join</a>
 Group description: <strong>Layout/presentation on the WWW.</strong>
 <meter value="0.5">Moderate activity,</meter> Usenet, 618 subscribers
 <1i>
 <a href="/group/netscape.public.mozilla.xpinstall/view">netscape.public.mozilla.xpinstall</a>
    <a href="/group/netscape.public.mozilla.xpinstall/subscribe">join</a>
 Group description: <strong>Mozilla XPInstall discussion.</strong>
 <meter value="0.25">Low activity,</meter> Usenet, 22 subscribers
 <1i>
 <a href="/group/mozilla.dev.general/view">mozilla.dev.general</a> -
    <a href="/group/mozilla.dev.general/subscribe">join</a>
 <meter value="0.25">Low activity,</meter> Usenet, 66 subscribers
```

Might be rendered as follows:

```
Suggested groups - <u>Hide suggested groups</u>

<u>comp.infosystems.www.authoring.stylesheets</u> - join

Group description: Layout/presentation on the WWW.

Usenet, 618 subscribers

<u>netscape.public.mozilla.xpinstall</u> - join

Group description: Mozilla XPInstall discussion.

Usenet, 22 subscribers

<u>mozilla.dev.general</u> - join

Usenet, 66 subscribers
```

User agents may combine the value of the  $\underline{title^{p155}}$  attribute and the other attributes to provide context-sensitive help or inline text detailing the actual values.

#### Example

For example, the following snippet:

#### <meter min=0 max=60 value=23.2 title=seconds></meter>

...might cause the user agent to display a gauge with a tooltip saying "Value: 23.2 out of 60." on one line and "seconds" on a second line.

The **value** IDL attribute, on getting, must return the <u>actual value<sup>p587</sup></u>. On setting, the given value must be converted to the <u>best</u> representation of the number as a floating-point number<sup>p76</sup> and then the <u>value<sup>p585</sup></u> content attribute must be set to that string.

The **min** IDL attribute, on getting, must return the minimum value  $p^{587}$ . On setting, the given value must be converted to the <u>best</u> representation of the number as a floating-point number  $p^{76}$  and then the min  $p^{585}$  content attribute must be set to that string.

The max IDL attribute, on getting, must return the maximum value  $p^{587}$ . On setting, the given value must be converted to the best representation of the number as a floating-point number  $p^{76}$  and then the max  $p^{585}$  content attribute must be set to that string.

The **low** IDL attribute, on getting, must return the <u>low boundary</u><sup>p587</sup>. On setting, the given value must be converted to the <u>best</u> representation of the number as a floating-point number<sup>p76</sup> and then the <u>low</u><sup>p585</sup> content attribute must be set to that string.

The **high** IDL attribute, on getting, must return the <u>high boundary</u><sup>p587</sup></sup>. On setting, the given value must be converted to the <u>best</u> representation of the number as a floating-point number<sup><math>p76</sup></sup> and then the <u>high</u><sup><math>p585</sup> content attribute must be set to that string.</sup></sup></sup>

The **optimum** IDL attribute, on getting, must return the <u>optimum value</u><sup>p587</sup>. On setting, the given value must be converted to the <u>best</u> representation of the number as a floating-point number<sup>p76</sup> and then the <u>optimum</u><sup>p585</sup> content attribute must be set to that string.</sup></sup></sup>

The <u>labels</u>  $p^{516}$  IDL attribute provides a list of the element's <u>label</u>  $p^{514}$ s.

#### Example

The following example shows how a gauge could fall back to localized or pretty-printed text.

Disk usage: <meter min=0 value=170261928 max=233257824>170261928 bytes used out of 233257824 bytes available</meter>

## 4.10.15 The fieldset element § P58

#### Categories<sup>p144</sup>:

Flow content<sup>p147</sup>.

Listed  $p^{510}$  and autocapitalize-inheriting  $p^{510}$  form-associated element  $p^{510}$ . Palpable content  $p^{148}$ .

#### Contexts in which this element can be used<sup>p144</sup>:

Where <u>flow content<sup>p147</sup></u> is expected.

## Content model<sup>p144</sup>:

Optionally a legend<sup>p592</sup> element, followed by flow content<sup>p147</sup>.

### Tag omission in text/html<sup>p144</sup>:

Neither tag is omissible.

### Content attributes<sup>p144</sup>:

Global attributes<sup>p152</sup> disabled<sup>p590</sup> — Whether the descendant form controls, except any inside <u>legend<sup>p592</sup></u>, are disabled form<sup>p593</sup> — Associates the element with a form<sup>p510</sup> element name<sup>p595</sup> — Name of the element to use in the form.elements<sup>p513</sup> API.

#### Accessibility considerations<sup>p145</sup>:

For authors. For implementers.

## DOM interface<sup>p145</sup>:

```
( IDL
    [Exposed=Window]
    interface HTMLFieldSetElement : HTMLElement {
       [HTMLConstructor] constructor();
       [CEReactions] attribute boolean disabled;
       readonly attribute HTMLFormElement? form;
       [CEReactions] attribute DOMString name;
       readonly attribute DOMString type;
       [SameObject] readonly attribute HTMLCollection elements;
       readonly attribute boolean willValidate;
       [SameObject] readonly attribute ValidityState validity;
       readonly attribute DOMString validationMessage;
      boolean checkValidity();
      boolean reportValidity();
      undefined setCustomValidity(DOMString error);
    };
```

The <u>fieldset<sup>p589</sup></u> element represents<sup>p139</sup> a set of form controls (or other content) grouped together, optionally with a caption. The caption is given by the first <u>legend<sup>p592</sup></u> element that is a child of the <u>fieldset<sup>p589</sup></u> element, if any. The remainder of the descendants of the group.

The **disabled** attribute, when specified, causes all the form control descendants of the <u>fieldset<sup>p589</sup></u> element, excluding those that are descendants of the <u>fieldset<sup>p589</sup></u> element's first <u>legend<sup>p592</sup></u> element child, if any, to be <u>disabled<sup>p597</sup></u>.

A fieldset<sup>p589</sup> element is a **disabled fieldset** if it matches any of the following conditions:

- Its <u>disabled<sup>p590</sup></u> attribute is specified
- It is a descendant of another <u>fieldset<sup>p589</sup></u> element whose <u>disabled<sup>p590</sup></u> attribute is specified, and is *not* a descendant of that <u>fieldset<sup>p589</sup></u> element's first <u>legend<sup>p592</sup></u> element child, if any.

The <u>form<sup>p593</sup></u> attribute is used to explicitly associate the <u>fieldset<sup>p589</sup></u> element with its <u>form owner<sup>p593</sup></u>. The <u>name<sup>p595</sup></u> attribute represents the element's name.

#### For web developers (non-normative)

# fieldset.type<sup>p590</sup>

Returns the string "fieldset".

#### fieldset.elements<sup>p590</sup>

Returns an HTMLCollection of the form controls in the element.

The **disabled** IDL attribute must reflect<sup>p102</sup> the content attribute of the same name.

The type IDL attribute must return the string "fieldset".

The **elements** IDL attribute must return an <u>HTMLCollection</u> rooted at the <u>fieldset<sup>p589</sup></u> element, whose filter matches <u>listed</u> elements<sup>p510</sup>.</sup>

The willValidate<sup>p620</sup>, validity<sup>p621</sup>, and validationMessage<sup>p623</sup> attributes, and the checkValidity()<sup>p622</sup>, reportValidity()<sup>p622</sup>, and setCustomValidity()<sup>p620</sup> methods, are part of the constraint validation API<sup>p620</sup>. The form<sup>p595</sup> and name<sup>p595</sup> IDL attributes are part of the element's forms API.

#### Example

This example shows a <u>fieldset<sup>p589</sup></u> element being used to group a set of related controls:

<fieldset>

```
<legend>Display</legend>
<label><input type=radio name=c value=0 checked> Black on White</label>
<label><input type=radio name=c value=1> White on Black</label>
<label><input type=checkbox name=g> Use grayscale</label>
<label>Enhance contrast <input type=range name=e list=contrast min=0 max=100 value=0
step=1></label>
<datalist id=contrast>
<option label=Normal value=0>
<option label=Maximum value=100>
</datalist>
</fieldset>
```

## Example

The following snippet shows a fieldset with a checkbox in the legend that controls whether or not the fieldset is enabled. The contents of the fieldset consist of two required text controls and an optional year/month control.

### Example

You can also nest <u>fieldset <sup>p589</sup> elements</u>. Here is an example expanding on the previous one that does so:

```
<fieldset name="clubfields" disabled>
<legend> <label>
 <input type=checkbox name=club onchange="form.clubfields.disabled = !checked">
 Use Club Card
</label> </legend>
<label>Name on card: <input name=clubname required></label>
<fieldset name="numfields">
 <legend> <label>
  <input type=radio checked name=clubtype onchange="form.numfields.disabled = !checked">
 My card has numbers on it
 </label> </legend>
 <label>Card number: <input name=clubnum required pattern="[-0-9]+"></label>
</fieldset>
<fieldset name="letfields" disabled>
 <legend> <label>
  <input type=radio name=clubtype onchange="form.letfields.disabled = !checked">
  My card has letters on it
 </label> </legend>
 <label>Card code: <input name=clublet required pattern="[A-Za-z]+"></label>
</fieldset>
</fieldset>
```

In this example, if the outer "Use Club Card" checkbox is not checked, everything inside the outer <u>fieldset<sup>p589</sup></u>, including the two radio buttons in the legends of the two nested <u>fieldset<sup>p589</sup></u>s, will be disabled. However, if the checkbox is checked, then the radio buttons will both be enabled and will let you select which of the two inner <u>fieldset<sup>p589</sup></u>s is to be enabled.

This example shows a grouping of controls where the <u>legend<sup>p592</sup></u> element both labels the grouping, and the nested heading element surfaces the grouping in the document outline:

```
<fieldset>
<legend> <h2>
 How can we best reach you?
</h2> </legend>
 <label>
<input type=radio checked name=contact_pref>
 Phone
</label> 
 <label>
 <input type=radio name=contact_pref>
 Text
</label> 
 <label>
 <input type=radio name=contact_pref>
 Email
</label> 
</fieldset>
```

<b>4.10.16 The legend element</b> $S_2^{p59}$				
Categories <sup>p144</sup> :				
None.				
Contexts in which this element can be used <sup>p144</sup> :				
As the first child of a fieldset p589 element.				

## Content model<sup>p144</sup>:

Phrasing content<sup>p148</sup>, optionally intermixed with <u>heading content<sup>p147</sup></u>.

# Tag omission in text/html<sup>p144</sup>:

Neither tag is omissible.

## Content attributes<sup>p144</sup>:

Global attributes<sup>p152</sup>

# Accessibility considerations<sup>p145</sup>:

For authors. For implementers.

# DOM interface<sup>p145</sup>:

IDL	<pre>[Exposed=Window] interface HTMLLegendElement : HTMLElement {   [HTMLConstructor] constructor();</pre>	
	readonly attribute	

The <u>legend<sup>p592</sup></u> element <u>represents<sup>p139</sup></u> a caption for the rest of the contents of the <u>legend<sup>p592</sup></u> element's parent <u>fieldset<sup>p589</sup></u> element, if any.

For web developers (non-normative)
legend.form <sup>p593</sup>
Returns the element's <b>form<sup>p510</sup></b> element, if any, or null otherwise.

The **form** IDL attribute's behavior depends on whether the <u>legend<sup>p592</sup></u> element is in a <u>fieldset<sup>p589</sup></u> element or not. If the <u>legend<sup>p592</sup></u> has a <u>fieldset<sup>p589</sup></u> element as its parent, then the <u>form<sup>p593</sup></u> IDL attribute must return the same value as the <u>form<sup>p595</sup></u> IDL attribute on that <u>fieldset<sup>p589</sup></u> element. Otherwise, it must return null.

## 4.10.17 Form control infrastructure §<sup>p59</sup>

# 4.10.17.1 A form control's value §<sup>p59</sup>

Most form controls have a **value** and a **checkedness**. (The latter is only used by  $\underline{input}^{p517}$  elements.) These are used to describe how the user interacts with the control.

A control's value<sup>p593</sup> is its internal state. As such, it might not match the user's current input.

#### Example

For instance, if a user enters the word "three" into a numeric field<sup>p533</sup> that expects digits, the user's input would be the string "three" but the control's <u>value<sup>p593</sup></u> would remain unchanged. Or, if a user enters the email address " awesome@example.com" (with leading whitespace) into an email field<sup>p526</sup>, the user's input would be the string " awesome@example.com" but the browser's UI for email fields might translate that into a <u>value<sup>p593</sup></u> of "awesome@example.com" (without the leading whitespace).

<u>input<sup>p517</sup></u> and <u>textarea<sup>p575</sup></u> elements have a **dirty value flag**. This is used to track the interaction between the <u>value<sup>p593</sup></u> and default value. If it is false, <u>value<sup>p593</sup></u> mirrors the default value. If it is true, the default value is ignored.

input<sup>p517</sup>, textarea<sup>p575</sup> and select<sup>p564</sup> elements have a user validity boolean. It is initially set to false.

To define the behavior of constraint validation in the face of the  $input^{p517}$  element's  $multiple^{p549}$  attribute,  $input^{p517}$  elements can also have separately defined **values**.

To define the behavior of the maxlength<sup>p596</sup> and minlength<sup>p596</sup> attributes, as well as other APIs specific to the <u>textarea<sup>p575</sup></u> element, all form control with a <u>value<sup>p593</sup></u> also have an algorithm for obtaining an **API value**. By default this algorithm is to simply return the control's <u>value<sup>p593</sup></u>.

The <u>select<sup>p564</sup></u> element does not have a <u>value<sup>p593</sup></u>; the <u>selectedness<sup>p574</sup></u> of its <u>option<sup>p572</sup></u> elements is what is used instead.

## 4.10.17.2 Mutability §<sup>p59</sup>

A form control can be designated as *mutable*.

## Note

This determines (by means of definitions and requirements in this specification that rely on whether an element is so designated) whether or not the user can modify the <u>value<sup>p593</sup></u> or <u>checkedness<sup>p593</sup></u> of a form control, or whether or not a control can be automatically prefilled.

### 4.10.17.3 Association of controls and forms § P59

A <u>form-associated element<sup>p510</sup></u> can have a relationship with a <u>form<sup>p510</sup></u> element, which is called the element's **form owner**. If a <u>form-associated element<sup>p510</sup></u> is not associated with a <u>form<sup>p510</sup></u> element, its <u>form owner<sup>p593</sup></u> is said to be null.

A <u>form-associated element<sup>p510</sup></u> has an associated **parser inserted flag**.

A <u>form-associated element<sup>p510</sup></u> is, by default, associated with its nearest ancestor <u>form<sup>p510</sup></u> element (as described below), but, if it is <u>listed<sup>p510</sup></u>, may have a <u>form</u> attribute specified to override this.

#### Note

This feature allows authors to work around the lack of support for nested form<sup>p310</sup> elements.

If a listed<sup>p510</sup> form-associated element<sup>p510</sup> has a form<sup>p593</sup> attribute specified, then that attribute's value must be the ID of a form<sup>p510</sup>

element in the element's tree.

#### Note

The rules in this section are complicated by the fact that although conforming documents or <u>trees</u> will never contain nested form<sup>p510</sup> elements, it is quite possible (e.g., using a script that performs DOM manipulation) to generate <u>trees</u> that have such nested elements. They are also complicated by rules in the HTML parser that, for historical reasons, can result in a <u>form-associated</u> element<sup>p510</sup> being associated with a <u>form<sup>p510</sup></u> element that is not its ancestor.

When a <u>form-associated element<sup>p510</sup></u> is created, its <u>form owner<sup>p593</sup></u> must be initialized to null (no owner).

When a <u>form-associated element<sup>p510</sup></u> is to be **associated** with a form, its <u>form owner<sup>p593</sup></u> must be set to that form.

When a listed  $p^{510}$  form-associated element  $p^{510}$ 's form  $p^{593}$  attribute is set, changed, or removed, then the user agent must reset the form owner  $p^{594}$  of that element.

When a listed  $p^{510}$  form-associated element  $p^{510}$  has a form  $p^{593}$  attribute and the ID of any of the elements in the tree changes, then the user agent must reset the form owner  $p^{594}$  of that form-associated element  $p^{510}$ .

When a listed  $p^{510}$  form-associated element  $p^{510}$  has a form  $p^{593}$  attribute and an element with an ID is inserted into  $p^{46}$  or removed from  $p^{46}$  the Document  $p^{128}$ , then the user agent must reset the form owner  $p^{594}$  of that form-associated element  $p^{510}$ .

## Note

The form owner is also reset by the HTML Standard's insertion steps and removing steps.

To **reset the form owner** of a <u>form-associated element</u><sup>p510</sup> *element*:

- 1. Unset *element*'s parser inserted flag<sup>p593</sup>.
- 2. If all of the following are true:
  - *element*'s <u>form owner</u><sup>p593</sup> is not null;
  - *element* is not listed<sup>p510</sup> or its <u>form<sup>p593</sup></u> content attribute is not present; and
  - element's form owner<sup>p593</sup> is its nearest form<sup>p510</sup> element ancestor after the change to the ancestor chain,

then return.

- 3. Set *element*'s <u>form owner<sup>p593</sup></u> to null.
- 4. If *element* is <u>listed<sup>p510</sup></u>, has a <u>form<sup>p593</sup></u> content attribute, and is <u>connected</u>, then:
  - If the first element in *element*'s tree, in tree order, to have an ID that is identical to *element*'s form<sup>p593</sup> content attribute's value, is a form<sup>p510</sup> element, then associate<sup>p594</sup> the *element* with that form<sup>p510</sup> element.
- Otherwise, if *element* has an ancestor <u>form<sup>p510</sup></u> element, then <u>associate<sup>p594</sup></u> element with the nearest such ancestor <u>form<sup>p510</sup></u> element.

#### Example

In the following non-conforming snippet

the form owner<sup>p593</sup> of "d" would be the inner nested form "c", while the form owner<sup>p593</sup> of "e" would be the outer form "a".

This happens as follows: First, the "e" node gets associated with "c" in the <u>HTML parser<sup>p1252</sup></u>. Then, the <u>innerHTML<sup>p1139</sup></u> algorithm moves the nodes from the temporary document to the "b" element. At this point, the nodes see their ancestor chain change, and thus all the "magic" associations done by the parser are reset to normal ancestor associations.

This example is a non-conforming document, though, as it is a violation of the content models to nest <u>form<sup>p510</sup></u> elements, and there is a <u>parse error<sup>p1254</sup></u> for the </ form> tag.

#### For web developers (non-normative)

element.<u>form<sup>p595</sup></u>

Returns the element's form owner<sup>p593</sup>.

Returns null if there isn't one.

Listed<sup>p510</sup> form-associated elements<sup>p510</sup> except for form-associated custom elements<sup>p755</sup> have a form IDL attribute, which, on getting, must return the element's form owner<sup>p593</sup>, or null if there isn't one.

<u>Form-associated custom elements<sup>p755</sup></u> don't have <u>form<sup>p595</sup></u> IDL attribute. Instead, their <u>ElementInternals<sup>p766</sup></u> object has a **form** IDL attribute. On getting, it must throw a <u>"NotSupportedError" DOMException</u> if the <u>target element<sup>p766</sup></u> is not a <u>form-associated custom</u> element<sup>p755</sup>. Otherwise, it must return the element's <u>form owner<sup>p593</sup></u>, or null if there isn't one.

# 4.10.18 Attributes common to form controls §P59

# 4.10.18.1 Naming form controls: the name<sup>p595</sup> attribute §<sup>p59</sup>

The **name** content attribute gives the name of the form control, as used in <u>form submission<sup>p623</sup></u> and in the <u>form<sup>p510</sup></u> element's <u>elements<sup>p513</sup></u> object. If the attribute is specified, its value must not be the empty string or isindex.

### Note

A number of user agents historically implemented special support for first-in-form text controls with the name isindex, and this specification previously defined related user agent requirements for it. However, some user agents subsequently dropped that special support, and the related requirements were removed from this specification. So, to avoid problematic reinterpretations in legacy user agents, the name isindex is no longer allowed.

Other than isindex, any non-empty value for name<sup>p511</sup> is allowed. An ASCIL case-insensitive match for the name **\_charset\_** is special: if used as the name of a Hidden<sup>p523</sup> control with no value<sup>p521</sup> attribute, then during submission the value<sup>p521</sup> attribute is automatically given a value consisting of the submission character encoding.

The **name** IDL attribute must **reflect**<sup>p102</sup> the **name**<sup>p595</sup> content attribute.

### Note

DOM clobbering is a common cause of security issues. Avoid using the names of built-in form properties with the name  $p^{595}$  content attribute.

In this example, the  $input^{p517}$  element overrides the built-in method p598 property:

```
let form = document.createElement("form");
let input = document.createElement("input");
form.appendChild(input);
form.method; // => "get"
```

input.name = "method"; // DOM clobbering occurs here
form.method === input; // => true

Since the input name takes precedence over built-in form properties, the JavaScript reference form.method will point to the  $input^{p517}$  element named "method" instead of the built-in method<sup>p598</sup> property.

# 4.10.18.2 Submitting element directionality: the dirname<sup>p596</sup> attribute §<sup>p59</sup>

The **dirname** attribute on a form control element enables the submission of <u>the directionality</u><sup>p158</sup> of the element, and gives the name of the control that contains this value during <u>form submission</u><sup>p623</sup>. If such an attribute is specified, its value must not be the empty string.

#### Example

```
In this example, a form contains a text control and a submission button:
```

```
<form action="addcomment.cgi" method=post>
<label>Comment: <input type=text name="comment" dirname="comment.dir" required></label>
<button name="mode" type=submit value="add">Post Comment</button>
</form>
```

When the user submits the form, the user agent includes three fields, one called "comment", one called "comment.dir", and one called "mode"; so if the user types "Hello", the submission body might be something like:

```
comment=Hello&comment.dir=ltr&mode=add
```

If the user manually switches to a right-to-left writing direction and enters "مرحبا", the submission body might be something like:

comment=%D9%85%D8%B1%D8%AD%D8%A8%D8%A7&comment.dir=rtl&mode=add

# 4.10.18.3 Limiting user input length: the maxlength<sup>p596</sup> attribute §<sup>p59</sup>

A **form control maxlength attribute**, controlled by the <u>dirty value flag <sup>p593</sup></u>, declares a limit on the number of characters a user can input. The number of characters is measured using <u>length</u> and, in the case of <u>textarea <sup>p575</sup></u> elements, with all newlines normalized to a single character (as opposed to CRLF pairs).

If an element has its <u>form control maxlength attribute<sup>p596</sup></u> specified, the attribute's value must be a <u>valid non-negative integer<sup>p75</sup></u>. If the attribute is specified and applying the <u>rules for parsing non-negative integers<sup>p75</sup></u> to its value results in a number, then that number is the element's **maximum allowed value length**. If the attribute is omitted or parsing its value results in an error, then there is no maximum allowed value length<sup>p596</sup>.

**Constraint validation**: If an element has a maximum allowed value length  $p^{596}$ , its dirty value flag  $p^{593}$  is true, its value  $p^{593}$  was last changed by a user edit (as opposed to a change made by a script), and the length of the element's <u>API value  $p^{593}$ </u> is greater than the element's maximum allowed value length  $p^{596}$ , then the element is <u>suffering from being too long  $p^{618}$ </u>.

User agents may prevent the user from causing the element's <u>API value<sup>p593</sup></u> to be set to a value whose <u>length</u> is greater than the element's <u>maximum allowed value length<sup>p596</sup></u>.</u></sup></u></sup>

#### Note

In the case of  $textarea^{p575}$  elements, the <u>API value<sup>p593</sup></u> and <u>value<sup>p593</sup></u> differ. In particular, <u>newline normalization</u> is applied before the <u>maximum allowed value length<sup>p596</sup></u> is checked (whereas the <u>textarea wrapping transformation<sup>p578</sup></u> is not applied).

# 4.10.18.4 Setting minimum input length requirements: the minlength<sup>p596</sup> attribute §<sup>p59</sup>

A **form control minlength attribute**, controlled by the <u>dirty value flag<sup>p593</sup></u>, declares a lower bound on the number of characters a user can input. The "number of characters" is measured using <u>length</u> and, in the case of <u>textarea<sup>p575</sup></u> elements, with all newlines normalized to a single character (as opposed to CRLF pairs).

#### Note

The minlength<sup>p596</sup> attribute does not imply the required attribute. If the form control has no required attribute, then the value can still be omitted; the minlength<sup>p596</sup> attribute only kicks in once the user has entered a value at all. If the empty string is not allowed, then the required attribute also needs to be set.

If an element has its <u>form control minlength attribute<sup>p596</sup></u> specified, the attribute's value must be a <u>valid non-negative integer</u><sup>p75</sup>. If the attribute is specified and applying the <u>rules for parsing non-negative integer</u><sup>p75</sup> to its value results in a number, then that number is

the element's **minimum allowed value length**. If the attribute is omitted or parsing its value results in an error, then there is no minimum allowed value length<sup>p597</sup>.

If an element has both a maximum allowed value length<sup>p596</sup> and a minimum allowed value length<sup>p597</sup>, the minimum allowed value length<sup>p596</sup>.

**Constraint validation**: If an element has a minimum allowed value length  $p^{597}$ , its dirty value flag  $p^{593}$  is true, its value  $p^{593}$  was last changed by a user edit (as opposed to a change made by a script), its value  $p^{593}$  is not the empty string, and the length of the element's <u>API value  $p^{593}$ </u> is less than the element's minimum allowed value length  $p^{597}$ , then the element is suffering from being too short  $p^{618}$ .

## Example

In this example, there are four text controls. The first is required, and has to be at least 5 characters long. The other three are optional, but if the user fills one in, the user has to enter at least 10 characters.

## 4.10.18.5 Enabling and disabling form controls: the disabled p597 attribute Sp59

The **disabled** content attribute is a <u>boolean attribute<sup>p73</sup></u>.

#### Note

The disabled  $p^{573}$  attribute for option  $p^{572}$  elements and the disabled  $p^{572}$  attribute for optgroup  $p^{571}$  elements are defined separately.

A form control is **disabled** if any of the following are true:

- the element is a <u>button<sup>p561</sup></u>, <u>input<sup>p517</sup></u>, <u>select<sup>p564</sup></u>, <u>textarea<sup>p575</sup></u>, or <u>form-associated custom element<sup>p755</sup></u>, and the <u>disabled<sup>p597</sup></u> attribute is specified on this element (regardless of its value); or
- the element is a descendant of a <u>fieldset<sup>p589</sup></u> element whose <u>disabled<sup>p590</sup></u> attribute is specified, and is *not* a descendant of that <u>fieldset<sup>p589</sup></u> element's first <u>legend<sup>p592</sup></u> element child, if any.

A form control that is disabled<sup>p597</sup> must prevent any <u>click</u> events that are <u>queued<sup>p1106</sup></u> on the <u>user interaction task source<sup><math>p1115</sup></u> from being dispatched on the element.</u></sup></u></sup>

**Constraint validation**: If an element is <u>disabled<sup>p597</sup></u>, it is <u>barred from constraint validation<sup>p617</sup></u>.

The **disabled** IDL attribute must <u>reflect<sup>p102</sup></u> the <u>disabled</u><sup>p597</sup> content attribute.

## 4.10.18.6 Form submission attributes §P59

**Attributes for form submission** can be specified both on form<sup>p510</sup> elements and on submit buttons<sup>p510</sup> (elements that represent MDN buttons that submit forms, e.g. an input<sup>p517</sup> element whose type<sup>p519</sup> attribute is in the Submit Button<sup>p542</sup> state).

The <u>attributes for form submission<sup>p597</sup></u> that may be specified on <u>form<sup>p510</sup></u> elements are <u>action<sup>p598</sup></u>, <u>enctype<sup>p599</sup></u>, <u>method<sup>p598</sup></u>, <u>novalidate<sup>p599</sup></u>, and <u>target<sup>p599</sup></u>.

The corresponding <u>attributes for form submission<sup>p597</sup></u> that may be specified on <u>submit buttons<sup>p510</sup></u> are <u>formaction<sup>p598</sup></u>, <u>formenctype<sup>p599</sup></u>, <u>formenctype<sup>p599</sup></u>, <u>formethod<sup>p598</sup></u>, <u>formnovalidate<sup>p599</sup></u>, and <u>formtarget<sup>p599</sup></u>. When omitted, they default to the values given on the corresponding

The **action** and **formaction** content attributes, if specified, must have a value that is a <u>valid non-empty URL potentially surrounded by</u> spaces<sup>p95</sup>.

The **action** of an element is the value of the element's <u>formaction<sup>p598</sup></u> attribute, if the element is a <u>submit button<sup>p510</sup></u> and has such an attribute, or the value of its <u>form owner<sup>p593</sup></u>'s <u>action<sup>p598</sup></u> attribute, if *it* has one, or else the empty string.

The **method** and **formmethod** content attributes are <u>enumerated attributes</u><sup>p74</sup> with the following keywords and states:

Keyword	State	Brief description	
get	GET	ndicates the <u>form<sup>p510</sup></u> will use the HTTP GET method.	
post	POST	Indicates the form <sup>p510</sup> will use the HTTP POST method.	
dialog	Dialog	Indicates the <u>form<sup>p510</sup></u> is intended to close the <u>dialog<sup>p642</sup></u> box in which the form finds itself, if any, and otherwise not submit.	

The method <sup>p598</sup> attribute's missing value default<sup>p74</sup> and invalid value default<sup>p74</sup> are both the GET <sup>p598</sup> state.

The <u>formmethod</u><sup>p598</sup> attribute has no <u>missing value default</u><sup>p74</sup>, and its <u>invalid value default</u><sup>p74</sup> is the <u>GET</u><sup>p598</sup> state.

The **method** of an element is one of those states. If the element is a <u>submit button  $p^{510}$ </u> and has a <u>formmethod  $p^{598}$ </u> attribute, then the element's <u>method  $p^{598}$ </u> is that attribute's state; otherwise, it is the <u>form owner  $p^{593}$ </u>'s <u>method  $p^{598}$ </u> attribute's state.

#### Example

Here the <u>method <sup>p598</sup></u> attribute is used to explicitly specify the default value, "<u>get <sup>p598</sup></u>", so that the search query is submitted in the URL:

```
<form method="get" action="/search.cgi">
    <label>Search terms: <input type=search name=q></label>
<input type=submit>
</form>
```

#### Example

On the other hand, here the method<sup>p598</sup> attribute is used to specify the value "post<sup>p598</sup>", so that the user's message is submitted in the HTTP request's body:

```
<form method="post" action="/post-message.cgi">
    <label>Message: <input type=text name=m></label>
    <input type=submit value="Submit message">
</form>
```

## Example

In this example, a <u>form<sup>p510</sup></u> is used with a <u>dialog<sup>p642</sup></u>. The <u>method<sup>p598</sup></u> attribute's "<u>dialog<sup>p598</sup></u>" keyword is used to have the dialog automatically close when the form is submitted.

```
<dialog id="ship">
  <form method=dialog>
  A ship has arrived in the harbour.
  <button type=submit value="board">Board the ship</button>
  <button type=submit value="call">Call to the captain</button>
  </form>
  </dialog>
  <script>
  var ship = document.getElementById('ship');
  ship.showModal();
  ship.onclose = function (event) {
    if (ship.returnValue == 'board') {
        // ...
  }
}
```

```
} else {
    // ...
  }
};
</script>
```

The **enctype** and **formenctype** content attributes are <u>enumerated attributes<sup>p74</sup></u> with the following keywords and states:

- The "application/x-www-form-urlencoded" keyword and corresponding state.
- The "multipart/form-data" keyword and corresponding state.
- The "text/plain" keyword and corresponding state.

The attribute's missing value default<sup>p74</sup> and invalid value default<sup>p74</sup> are both the application/x-www-form-urlencoded<sup>p599</sup> state.

The <u>formenctype<sup>p599</sup></u> attribute has no <u>missing value default<sup>p74</sup></u>, and its <u>invalid value default<sup>p74</sup></u> is the <u>application/x-www-form-urlencoded<sup>p599</sup></u> state.

The **enctype** of an element is one of those three states. If the element is a <u>submit button<sup>p510</sup></u> and has a <u>formenctype<sup>p599</sup></u> attribute, then the element's <u>enctype<sup>p599</sup></u> is that attribute's state; otherwise, it is the <u>form owner<sup>p593</sup></u>'s <u>enctype<sup>p599</sup></u> attribute's state.

The target and formtarget content attributes, if specified, must have values that are valid navigable target names or keywords<sup>p985</sup>.

The **novalidate** and **formnovalidate** content attributes are <u>boolean attributes<sup>p73</sup></u>. If present, they indicate that the form is not to be validated during submission.

The **no-validate state** of an element is true if the element is a <u>submit button  $p^{510}$ </u> and the element's <u>formnovalidate  $p^{599}$ </u> attribute is present, or if the element's <u>form owner  $p^{593}$ 's <u>novalidate  $p^{599}$ </u> attribute is present, and false otherwise.</u>

#### Example

This attribute is useful to include "save" buttons on forms that have validation constraints, to allow users to save their progress even though they haven't fully entered the data in the form. The following example shows a simple form that has two required fields. There are three buttons: one to submit the form, which requires both fields to be filled in; one to save the form so that the user can come back and fill it in later; and one to cancel the form altogether.

```
<form action="editor.cgi" method="post">
    <label>Name: <input required name=fn></label>
    <label>Essay: <textarea required name=essay></textarea></label>
    <input type=submit name=submit value="Submit essay">
    <input type=submit formnovalidate name=save value="Save essay">
    <input type=submit formnovalidate name=cancel value="Cancel">
</form>
```

The action IDL attribute must reflect<sup>p102</sup> the content attribute of the same name, except that on getting, when the content attribute is missing or its value is the empty string, the element's node document's URL must be returned instead. The target IDL attribute must reflect<sup>p102</sup> the content attribute of the same name. The method and enctype IDL attributes must reflect<sup>p102</sup> the respective content attributes of the same name, limited to only known values<sup>p103</sup>. The encoding IDL attribute must reflect<sup>p102</sup> the enctype<sup>p599</sup> content attribute, limited to only known values<sup>p103</sup>. The noValidate IDL attribute must reflect<sup>p102</sup> the novalidate<sup>p599</sup> content attribute. The formAction IDL attribute must reflect<sup>p102</sup> the formaction<sup>p598</sup> content attribute, except that on getting, when the content attribute is missing or its value is the empty string, the element's node document's URL must be returned instead. The formEnctype IDL attribute must reflect<sup>p102</sup> the formenctype<sup>p599</sup> content attribute, limited to only known values<sup>p103</sup>. The formMethod IDL attribute must reflect<sup>p102</sup> the formenctype<sup>p599</sup> content attribute, limited to only known values<sup>p103</sup>. The formMethod IDL attribute must reflect<sup>p102</sup> the formenctype<sup>p599</sup> content attribute, limited to only known values<sup>p103</sup>. The formMethod IDL attribute must reflect<sup>p102</sup> the formenctype<sup>p599</sup> content attribute, limited to only known values<sup>p103</sup>. The formMethod IDL attribute must reflect<sup>p102</sup> the formenctype<sup>p599</sup> content attribute, limited to only known values<sup>p103</sup>. The formMethod IDL attribute must reflect<sup>p102</sup> the formenctype<sup>p599</sup> content attribute, limited to only known values<sup>p103</sup>. The formMethod IDL attribute must reflect<sup>p102</sup> the formenctype<sup>p599</sup> content attribute, limited to only known values<sup>p103</sup>. The formMethod IDL attribute must reflect<sup>p102</sup> the formenctype<sup>p599</sup> content attribute, limited to only known values<sup>p103</sup>. The formMethod IDL attribute must reflect<sup>p102</sup> the formenctype<sup>p599</sup> content attribute. The formTarget IDL attribute must re

## 4.10.18.7 Autofill § P60

## 4.10.18.7.1 Autofilling form controls: the autocomplete<sup>p600</sup> attribute §<sup>p60</sup>

User agents sometimes have features for helping users fill forms in, for example prefilling the user's address based on earlier user MDX input. The **autocomplete** content attribute can be used to hint to the user agent how to, or indeed whether to, provide such a feature.

There are two ways this attribute is used. When wearing the **autofill expectation mantle**, the <u>autocomplete<sup>p600</sup></u> attribute describes what input is expected from users. When wearing the **autofill anchor mantle**, the <u>autocomplete<sup>p600</sup></mark> attribute describes the meaning of the given value.</u>

On an <u>input<sup>p517</sup></u> element whose <u>type<sup>p519</sup></u> attribute is in the <u>Hidden<sup>p523</sup></u> state, the <u>autocomplete<sup>p600</sup></u> attribute wears the <u>autofill anchor</u> mantle<sup>p600</sup>. In all other cases, it wears the <u>autofill expectation mantle<sup>p600</sup></u>.

When wearing the <u>autofill expectation mantle<sup>p600</sup></u>, the <u>autocomplete<sup>p600</sup></u> attribute, if specified, must have a value that is an ordered <u>set</u> of <u>space-separated tokens<sup>p93</sup></u> consisting of either a single token that is an <u>ASCII case-insensitive</u> match for the string "<u>off<sup>p601</sup></u>", or a single token that is an <u>ASCII case-insensitive</u> match for the string "<u>off<sup>p601</sup></u>", or a <u>single token that is an <u>ASCII case-insensitive</u> match for the string "<u>off<sup>p601</sup></u>", or a <u>single token that is an <u>ASCII case-insensitive</u> match for the string "<u>off<sup>p601</sup></u>", or <u>autofill detail tokens<sup>p600</sup></u>.</u></u>

When wearing the <u>autofill anchor mantle<sup>p600</sup></u>, the <u>autocomplete<sup>p600</sup></u> attribute, if specified, must have a value that is an ordered <u>set of</u> <u>space-separated tokens<sup>p93</sup></u> consisting of just <u>autofill detail tokens<sup>p600</sup></u> (i.e. the "<u>on <sup>p602</sup></u>" and "<u>off <sup>p601</sup></u>" keywords are not allowed).

Autofill detail tokens are the following, in the order given below:

1. Optionally, a token whose first eight characters are an <u>ASCII case-insensitive</u> match for the string "section-", meaning that the field belongs to the named group.

#### Example

For example, if there are two shipping addresses in the form, then they could be marked up as:

```
<fieldset>
<legend>Ship the blue gift to...</legend>
<label> Address: <textarea name=ba autocomplete="section-blue shipping street-</pre>
address"></textarea> </label>
< <label> City:
                          <input name=bc autocomplete="section-blue shipping address-</pre>
level2"> </label>
<label> Postal Code: <input name=bp autocomplete="section-blue shipping postal-code">
</label>
</fieldset>
<fieldset>
<legend>Ship the red gift to...</legend>
<label> Address: <tabel> Address: <textarea name=ra autocomplete="section-red shipping street-</pre>
address"></textarea> </label>
> <label> City:
                         <input name=rc autocomplete="section-red shipping address-</pre>
level2"> </label>
<label> Postal Code: <input name=rp autocomplete="section-red shipping postal-code">
</label>
</fieldset>
```

- 2. Optionally, a token that is an ASCII case-insensitive match for one of the following strings:
  - "shipping", meaning the field is part of the shipping address or contact information
  - "billing", meaning the field is part of the billing address or contact information
- 3. Either of the following two options:
  - A token that is an <u>ASCII case-insensitive</u> match for one of the following <u>autofill field<sup>p602</sup></u> names, excluding those that are <u>inappropriate for the control<sup>p602</sup></u>:
    - "<u>name</u><sup>p602</sup>"
    - "honorific-prefix"<sup>602</sup>"
    - "given-name<sup>p602</sup>"
    - additional-name<sup>p602</sup>
    - family-name<sup>p602</sup>"
    - "honorific-suffix"
    - "nickname<sup>p603</sup>"
    - "username<sup>p603</sup>"
    - new-password<sup>p603</sup>

```
"<u>current-password<sup>p603</sup></u>"
"one-time-code<sup>p603</sup>"
.
    "organization-title<sup>p603</sup>"
"organization<sup>p603</sup>"
street-address<sup>p603</sup>
address-line1<sup>p603</sup>
"address-line2<sup>p603</sup>"
"address-line3<sup>p603</sup>"
    "address-level4<sup>p603</sup>"
.
"address-level3"
address-level2<sup>p603</sup>
address-level1<sup>p603</sup>
"country<sup>p603</sup>"
country-name<sup>p603</sup>
    "postal-code<sup>p603</sup>"
.
"cc-name<sup>p603</sup>"
"cc-given-name<sup>p603</sup>"
   "cc-additional-name<sup>p603</sup>"
"cc-family-name<sup>p603</sup>"
"cc-number<sup>p603</sup>"
    "<u>cc-exp<sup>p603</sup></u>"
"<u>cc-exp-month<sup>p603</sup></u>"
.
"cc-exp-year"
   "<u>cc-csc</u><sup>p603</sup>"
■ "<u>cc-type<sup>p603</sup></u>"
"transaction-currency<sup>p604</sup>"
     'transaction-amount<sup>p604</sup>"
"language"
   "bday<sup>p604</sup>"
"bday-day<sup>p604</sup>"
"bday-month"604"
"bday-year<sup>p604</sup>"
"sex<sup>p604</sup>"
"url<sup>p604</sup>"
```

"photo<sup>p604</sup>"

(See the table below for descriptions of these values.)

- The following, in the given order:
  - 1. Optionally, a token that is an ASCII case-insensitive match for one of the following strings:
    - "home", meaning the field is for contacting someone at their residence .
    - "work", meaning the field is for contacting someone at their workplace
    - "mobile", meaning the field is for contacting someone regardless of location
    - "fax", meaning the field describes a fax machine's contact details
    - "pager", meaning the field describes a pager's or beeper's contact details
  - 2. A token that is an ASCII case-insensitive match for one of the following autofill field p602 names, excluding those that are inappropriate for the control<sup>p602</sup>:
    - "<u>tel<sup>p604</sup>"</u>
    - <u>tel-country-code<sup>p604</sup></u>
    - "tel-national<sup>p604</sup>"
    - "tel-area-code<sup>p604</sup>"
    - "tel-local<sup>p604</sup>"
    - "tel-local-prefix<sup>p604</sup>"
    - "tel-local-suffix"
    - "tel-extension<sup>p604</sup>"
    - "email<sup>p604</sup>
    - "impp<sup>p604</sup>"

(See the table below for descriptions of these values.)

4. Optionally, a token that is an ASCII case-insensitive match for the string "webauthn", meaning the user agent should show public key credentials available via conditional mediation when the user interacts with the form control. webauthn<sup>p601</sup> is only valid for  $input^{p517}$  and  $textarea^{p575}$  elements.

As noted earlier, the meaning of the attribute and its keywords depends on the mantle that the attribute is wearing.

#### ↔ When wearing the autofill expectation mantle<sup>p600</sup>...

The "off" keyword indicates either that the control's input data is particularly sensitive (for example the activation code for a nuclear weapon); or that it is a value that will never be reused (for example a one-time-key for a bank login) and the user will therefore have to explicitly enter the data each time, instead of being able to rely on the UA to prefill the value for them; or that the document provides its own autocomplete mechanism and does not want the user agent to provide autocompletion values.

The "on" keyword indicates that the user agent is allowed to provide the user with autocompletion values, but does not provide any further information about what kind of data the user might be expected to enter. User agents would have to use heuristics to decide what autocompletion values to suggest.

The <u>autofill field <sup>p602</sup></u> listed above indicate that the user agent is allowed to provide the user with autocompletion values, and specifies what kind of value is expected. The meaning of each such keyword is described in the table below.

If the <u>autocomplete<sup>p600</sup></u> attribute is omitted, the default value corresponding to the state of the element's <u>form owner<sup>p593</sup></u>'s <u>autocomplete<sup>p512</sup></u> attribute is used instead (either "<u>on<sup>p602</sup></u>" or "<u>off<sup>p601</sup></u>"). If there is no <u>form owner<sup>p593</sup></u>, then the value "<u>on<sup>p602</sup></u>" is used.

#### ↔ When wearing the <u>autofill anchor mantle<sup>p600</sup></u>...

The <u>autofill field<sup>p602</sup></u> listed above indicate that the value of the particular kind of value specified is that value provided for this element. The meaning of each such keyword is described in the table below.

#### Example

In this example the page has explicitly specified the currency and amount of the transaction. The form requests a credit card and other billing details. The user agent could use this information to suggest a credit card that it knows has sufficient balance and that supports the relevant currency.

```
<form method=post action="step2.cgi">
    <input type=hidden autocomplete=transaction-currency value="CHF">
    <input type=hidden autocomplete=transaction-amount value="15.00">
    <label>Credit card number: <input type=text inputmode=numeric autocomplete=cc-
number></label>
    <label>Expiry Date: <input type=month autocomplete=cc-exp></label>
    <label>Expiry Date: <input type=month autocomplete=cc-exp></label>
    <label>Expiry Date: <input type=month autocomplete=cc-exp></label>
    <input type=submit value="Continue...">
</form>
```

The **autofill field** keywords relate to each other as described in the table below. Each field name listed on a row of this table corresponds to the meaning given in the cell for that row in the column labeled "Meaning". Some fields correspond to subparts of other fields; for example, a credit card expiry date can be expressed as one field giving both the month and year of expiry ("cc-exp<sup>p603</sup>"), or as two fields, one giving the month ("cc-exp-month<sup>p603</sup>") and one the year ("cc-exp-year<sup>p603</sup>"). In such cases, the names of the broader fields cover multiple rows, in which the narrower fields are defined.

## Note

Generally, authors are encouraged to use the broader fields rather than the narrower fields, as the narrower fields tend to expose Western biases. For example, while it is common in some Western cultures to have a given name and a family name, in that order (and thus often referred to as a first name and a surname), many cultures put the family name first and the given name second, and many others simply have one name (a mononym). Having a single field is therefore more flexible.

Some fields are only appropriate for certain form controls. An <u>autofill field  $p^{602}$ </u> name is **inappropriate for a control** if the control does not belong to the group listed for that <u>autofill field  $p^{602}$ </u> in the fifth column of the first row describing that <u>autofill field  $p^{602}$ </u> in the table below. What controls fall into each group is described below the table.

Field name	Meaning	Canonical Format	Canonical Format Example	Control group
ame"	Full name	Free-form text, no newlines	Sir Timothy John Berners-Lee, OM, KBE, FRS, FREng, FRSA	Text <sup>p604</sup>
"honorific- prefix"	Prefix or title (e.g. "Mr.", "Ms.", "Dr.", "M <sup>lle</sup> ")	Free-form text, no newlines	Sir	Text <sup>p604</sup>
"given-name"	Given name (in some Western cultures, also known as the <i>first name</i> )	Free-form text, no newlines	Timothy	Text <sup>p604</sup>
"additional- name"	Additional names (in some Western cultures, also known as <i>middle names,</i> forenames other than the first name)	Free-form text, no newlines	John	Text <sup>p604</sup>
"family-name"	Family name (in some Western cultures, also known as the <i>last name</i> or <i>surname</i> )	Free-form text, no newlines	Berners-Lee	Text <sup>p604</sup>

Field name	Meaning	Canonical Format	Canonical Format Example	Control group
"honorific- suffix"	Suffix (e.g. "Jr.", "B.Sc.", "MBASW", "II")	Free-form text, no newlines	OM, KBE, FRS, FREng, FRSA	Text <sup>p604</sup>
"nickname"	Nickname, screen name, handle: a typically short name used instead of the full name	Free-form text, no newlines	Tim	Text <sup>p604</sup>
"organization- title"	Job title (e.g. "Software Engineer", "Senior Vice President", "Deputy Managing Director")	Free-form text, no newlines	Professor	Text <sup>p604</sup>
"username"	A username	Free-form text, no newlines	timbl	<u>Username<sup>p605</sup></u>
"new-password"	A new password (e.g. when creating an account or changing a password)	Free-form text, no newlines	GUMFXbadyrS3	Password <sup>p604</sup>
"current- password"	The current password for the account identified by the $\underline{username^{p603}}$ field (e.g. when logging in)	Free-form text, no newlines	qwerty	Password <sup>p604</sup>
"one-time-code"	One-time code used for verifying user identity	Free-form text, no newlines	123456	Password <sup>p604</sup>
"organization"	Company name corresponding to the person, address, or contact information in the other fields associated with this field	Free-form text, no newlines	World Wide Web Consortium	Text <sup>p604</sup>
"street-address"	Street address (multiple lines, newlines preserved)	Free-form text	32 Vassar Street MIT Room 32-G524	Multiline <sup>p604</sup>
"address- linel"	Street address (one line per field)	Free-form text, no newlines	32 Vassar Street	Text <sup>p604</sup>
"address- line2"		Free-form text, no newlines	MIT Room 32-G524	Text <sup>p604</sup>
"address- line3"		Free-form text, no newlines		Text <sup>p604</sup>
"address-level4"	The most fine-grained <u>administrative level<sup>p605</sup></u> , in addresses with four administrative levels	Free-form text, no newlines		Text <sup>p604</sup>
"address-level3"	The <u>third administrative level<sup>p605</sup></u> , in addresses with three or more administrative levels	Free-form text, no newlines		Text <sup>p604</sup>
"address-level2"	The second administrative level <sup>p605</sup> , in addresses with two or more administrative levels; in the countries with two administrative levels, this would typically be the city, town, village, or other locality within which the relevant street address is found	Free-form text, no newlines	Cambridge	Text <sup>p604</sup>
"address-level1"	The broadest <u>administrative level<sup>p605</sup></u> in the address, i.e. the province within which the locality is found; for example, in the US, this would be the state; in Switzerland it would be the canton; in the UK, the post town	Free-form text, no newlines	МА	Text <sup>p604</sup>
"country"	Country code	Valid I <u>SO 3166-1-alpha-2</u> country code [ISO3166] <sup>p1459</sup>	US	Text <sup>p604</sup>
"country-name"	Country name	Free-form text, no newlines; <u>derived from</u> <u>country in some cases<sup>p611</sup></u>	US	Text <sup>p604</sup>
"postal-code"	Postal code, post code, ZIP code, CEDEX code (if CEDEX, append "CEDEX", and the <i>arrondissement</i> , if relevant, to the <u>address-level2<sup>p603</sup></u> field)	Free-form text, no newlines	02139	Text <sup>p604</sup>
"cc-name"	Full name as given on the payment instrument	Free-form text, no newlines	Tim Berners-Lee	Text <sup>p604</sup>
"cc-given- name"	Given name as given on the payment instrument (in some Western cultures, also known as the <i>first name</i> )	Free-form text, no newlines	Tim	Text <sup>p604</sup>
"cc- additional- name"	Additional names given on the payment instrument (in some Western cultures, also known as <i>middle names</i> , forenames other than the first name)	Free-form text, no newlines		Text <sup>p604</sup>
"cc-family- name"	Family name given on the payment instrument (in some Western cultures, also known as the <i>last name</i> or <i>surname</i> )	Free-form text, no newlines	Berners-Lee	Text <sup>p604</sup>
"cc-number"	Code identifying the payment instrument (e.g. the credit card number)	ASCII digits	4114360123456785	Text <sup>p604</sup>
"cc-exp"	Expiration date of the payment instrument	Valid month string <sup>P80</sup>	2014-12	Month <sup>p605</sup>
"cc-exp- month"	Month component of the expiration date of the payment instrument	<u>Valid integer<sup>p74</sup></u> in the range 112	12	Numeric <sup>p605</sup>
"cc-exp-year"	Year component of the expiration date of the payment instrument	<u>Valid integer<sup>p74</sup></u> greater than zero	2014	Numeric <sup>p605</sup>
"cc-csc"	Security code for the payment instrument (also known as the card security code (CSC), card validation code (CVC), card verification value (CVV), signature panel code (SPC), credit card ID (CCID), etc.)	ASCII digits	419	Text <sup>p604</sup>
"cc-type"	Type of payment instrument	Free-form text, no newlines	Visa	Text <sup>p604</sup>

Field name		Meaning	Canonical Format	Canonical Format Example	Control group	
"transa currenc		The currency that the user would prefer the transaction to use	ISO 4217 currency code [ISO4217] <sup>p1459</sup>	GBP	Text <sup>p604</sup>	
"transa amount"	ction-	The amount that the user would like for the transaction (e.g. when entering a bid or sale price)	Valid floating-point number <sup>p75</sup>	401.00	Numeric <sup>p605</sup>	
"langua	ge"	Preferred language	Valid BCP 47 language tag [BCP47] <sup>p1455</sup>	en	Text <sup>p604</sup>	
"bday"		Birthday	Valid date string <sup>p81</sup>	1955-06-08	Date <sup>p605</sup>	
"bda	iy-day"	Day component of birthday	Valid integer <sup>p74</sup> in the range 131	8	Numeric <sup>p605</sup>	
"bda	y-month"	Month component of birthday	Valid integer <sup>p74</sup> in the range 112	6	Numeric <sup>p605</sup>	
"bda	ıy-year"	Year component of birthday	<u>Valid integer<sup>p74</sup></u> greater than zero	1955	Numeric <sup>p605</sup>	
"sex"		Gender identity (e.g. Female, Fa'afafine)	Free-form text, no newlines	Male	Text <sup>p604</sup>	
"url"		Home page or other web page corresponding to the company, person, address, or contact information in the other fields associated with this field	Valid URL string	https://www.w3.org/ People/Berners-Lee/	URL <sup>p605</sup>	
"photo"		Photograph, icon, or other image corresponding to the company, person, address, or contact information in the other fields associated with this field	Valid URL string	https://www.w3.org/ Press/Stock/Berners- Lee/ 2001-europaeum- eighth.jpg	URL <sup>p605</sup>	
"tel"		Full telephone number, including country code	ASCIL digits and U+0020 SPACE characters, prefixed by a U+002B PLUS SIGN character (+)	+1 617 253 5702	<u>Tel<sup>p605</sup></u>	
"tel code	-country- e"	Country code component of the telephone number	ASCII digits prefixed by a U+002B PLUS SIGN character (+)	+1	Text <sup>p604</sup>	
"tel nati	 ional"	Telephone number without the county code component, with a country- internal prefix applied if applicable	ASCII digits and U+0020 SPACE characters	617 253 5702	Text <sup>p604</sup>	
	"tel-area- code"	Area code component of the telephone number, with a country-internal prefix applied if applicable	ASCII digits	617	Text <sup>p604</sup>	
	"tel- local"	Telephone number without the country code and area code components	ASCII digits	2535702	Text <sup>p604</sup>	
	"tel- local- prefix"	First part of the component of the telephone number that follows the area code, when that component is split into two components	ASCII digits	253	Text <sup>p604</sup>	
	"tel- local- suffix"	Second part of the component of the telephone number that follows the area code, when that component is split into two components	ASCII digits	5702	Text <sup>p604</sup>	
tel-ex	tension	Telephone number internal extension code	ASCII digits	1000	Text <sup>p604</sup>	
"email"		Email address	Valid email address <sup>p527</sup>	timbl@w3.org	Username <sup>p605</sup>	
"impp"		URL representing an instant messaging protocol endpoint (for example, "aim:goim?screenname=example" or "xmpp:fred@example.net")	Valid URL string	irc://example.org/ timbl,isuser		

The groups correspond to controls as follows:

#### Text

input<sup>p517</sup> elements with a type<sup>p519</sup> attribute in the Hidden<sup>p523</sup> state input<sup>p517</sup> elements with a type<sup>p519</sup> attribute in the Text<sup>p524</sup> state input<sup>p517</sup> elements with a type<sup>p519</sup> attribute in the Search<sup>p524</sup> state textarea<sup>p575</sup> elements select<sup>p564</sup> elements

# Multiline

 $input^{p517}$  elements with a type<sup>p519</sup> attribute in the Hidden<sup>p523</sup> state textarea<sup>p575</sup> elements select<sup>p564</sup> elements

# Password

 $input^{p517}$  elements with a  $type^{p519}$  attribute in the Hidden<sup>p523</sup> state

```
input<sup>p517</sup> elements with a <u>type<sup>p519</sup></u> attribute in the <u>Text<sup>p524</sup></u> state
input<sup>p517</sup> elements with a <u>type<sup>p519</sup></u> attribute in the <u>Search<sup>p524</sup></u> state
input<sup>p517</sup> elements with a <u>type<sup>p519</sup></u> attribute in the <u>Password<sup>p528</sup></u> state
<u>textarea<sup>p575</sup></u> elements
<u>select<sup>p564</sup></u> elements
```

# URL

```
input<sup>p517</sup> elements with a type<sup>p519</sup> attribute in the Hidden<sup>p523</sup> state
input<sup>p517</sup> elements with a type<sup>p519</sup> attribute in the Text<sup>p524</sup> state
input<sup>p517</sup> elements with a type<sup>p519</sup> attribute in the Search<sup>p524</sup> state
input<sup>p517</sup> elements with a type<sup>p519</sup> attribute in the URL<sup>p525</sup> state
textarea<sup>p575</sup> elements
select<sup>p564</sup> elements
```

## Username

```
input<sup>p517</sup> elements with a <u>type<sup>p519</sup></u> attribute in the <u>Hidden<sup>p523</sup></u> state
input<sup>p517</sup> elements with a <u>type<sup>p519</sup></u> attribute in the <u>Text<sup>p524</sup></u> state
input<sup>p517</sup> elements with a <u>type<sup>p519</sup></u> attribute in the <u>Search<sup>p524</sup></u> state
input<sup>p517</sup> elements with a <u>type<sup>p519</sup></u> attribute in the <u>Email<sup>p526</sup></u> state
<u>textarea<sup>p575</sup></u> elements
<u>select<sup>p564</sup></u> elements
```

## Tel

```
input <sup>p517</sup> elements with a type <sup>p519</sup> attribute in the Hidden <sup>p523</sup> state
input <sup>p517</sup> elements with a type <sup>p519</sup> attribute in the Text <sup>p524</sup> state
input <sup>p517</sup> elements with a type <sup>p519</sup> attribute in the Search <sup>p524</sup> state
input <sup>p517</sup> elements with a type <sup>p519</sup> attribute in the Telephone <sup>p524</sup> state
textarea <sup>p575</sup> elements
select <sup>p564</sup> elements
```

## Numeric

```
input<sup>p517</sup> elements with a type<sup>p519</sup> attribute in the Hidden<sup>p523</sup> state
input<sup>p517</sup> elements with a type<sup>p519</sup> attribute in the Text<sup>p524</sup> state
input<sup>p517</sup> elements with a type<sup>p519</sup> attribute in the Search<sup>p524</sup> state
input<sup>p517</sup> elements with a type<sup>p519</sup> attribute in the Number<sup>p533</sup> state
textarea<sup>p575</sup> elements
select<sup>p564</sup> elements
```

## Month

```
input<sup>p517</sup> elements with a type<sup>p519</sup> attribute in the Hidden<sup>p523</sup> state
input<sup>p517</sup> elements with a type<sup>p519</sup> attribute in the Text<sup>p524</sup> state
input<sup>p517</sup> elements with a type<sup>p519</sup> attribute in the Search<sup>p524</sup> state
input<sup>p517</sup> elements with a type<sup>p519</sup> attribute in the Month<sup>p529</sup> state
textarea<sup>p575</sup> elements
select<sup>p564</sup> elements
```

## Date

```
input<sup>p517</sup> elements with a type<sup>p519</sup> attribute in the Hidden<sup>p523</sup> state
input<sup>p517</sup> elements with a type<sup>p519</sup> attribute in the Text<sup>p524</sup> state
input<sup>p517</sup> elements with a type<sup>p519</sup> attribute in the Search<sup>p524</sup> state
input<sup>p517</sup> elements with a type<sup>p519</sup> attribute in the Date<sup>p528</sup> state
textarea<sup>p575</sup> elements
select<sup>p564</sup> elements
```

**Address levels**: The "address-level1<sup>p603</sup>" - "address-level4<sup>p603</sup>" fields are used to describe the locality of the street address. Different locales have different numbers of levels. For example, the US uses two levels (state and town), the UK uses one or two depending on the address (the post town, and in some cases the locality), and China can use three (province, city, district). The "address-level1<sup>p603</sup>" field represents the widest administrative division. Different locales order the fields in different ways; for example, in the US the town (level 2) precedes the state (level 1); while in Japan the prefecture (level 1) precedes the city (level 2) which precedes the district (level 3). Authors are encouraged to provide forms that are presented in a way that matches the country's conventions (hiding, showing, and rearranging fields accordingly as the user changes the country).

# 4.10.18.7.2 Processing model §p60

Each <u>input<sup>p517</sup></u> element to which the <u>autocomplete<sup>p600</sup></u> attribute <u>applies<sup>p520</sup></u>, each <u>select<sup>p564</sup></u> element, and each <u>textarea<sup>p575</sup></u> element, has an **autofill hint set**, an **autofill scope**, an **autofill field name**, a **non-autofill credential type**, and an **IDL-exposed autofill value**.

The <u>autofill field name<sup>p606</sup></u> specifies the specific kind of data expected in the field, e.g. "<u>street-address<sup>p603</sup></u>" or "<u>cc-exp<sup>p603</sup></u>".

The <u>autofill hint set<sup>p606</sup></u> identifies what address or contact information type the user agent is to look at, e.g. "<u>shipping<sup>p600</sup></u> fax<sup>p601</sup>" or "<u>billing<sup>p600</sup></u>".

The <u>non-autofill credential type p<sup>606</sup></u> identifies a type of <u>credential</u> that may be offered by the user agent when the user interacts with the field alongside other <u>autofill field p<sup>602</sup></u> values. If this value is "webauthn" instead of null, selecting a credential of that type will resolve a pending <u>conditional</u> mediation <u>navigator.credentials.get()</u> request, instead of autofilling the field.

#### Example

For example, a sign-in page could instruct the user agent to either autofill a saved password, or show a <u>public key credential</u> that will resolve a pending <u>navigator.credentials.get()</u> request. A user can select either to sign-in.

<input name=password type=password autocomplete="current-password webauthn">

The <u>autofill scope <sup>p606</sup></u> identifies the group of fields whose information concerns the same subject, and consists of the <u>autofill hint set <sup>p606</sup></u> with, if applicable, the "section-\*" prefix, e.g. "billing", "section-parent shipping", or "section-child shipping home".

These values are defined as the result of running the following algorithm:

- 1. If the element has no <u>autocomplete<sup>p600</sup></u> attribute, then jump to the step labeled *default*.
- 2. Let tokens be the result of splitting the attribute's value on ASCII whitespace.
- 3. If tokens is empty, then jump to the step labeled default.
- 4. Let *index* be the index of the last token in *tokens*.
- 5. Let *field* be the *index*th token in *tokens*.
- 6. Set the *category*, *maximum tokens* pair to the result of <u>determining a field's category</u><sup>p608</sup> given *field*.
- 7. If *category* is null, then jump to the step labeled *default*.
- 8. If the number of tokens in tokens is greater than maximum tokens, then jump to the step labeled default.
- If category is Off or Automatic but the element's <u>autocomplete<sup>p600</sup></u> attribute is wearing the <u>autofill anchor mantle<sup>p600</sup></u>, then jump to the step labeled *default*.
- If category is Off, let the element's <u>autofill field name<sup>p606</sup></u> be the string "off", let its <u>autofill hint set<sup>p606</sup></u> be empty, and let its <u>IDL-exposed autofill value<sup>p606</sup></u> be the string "off". Then, return.
- 11. If *category* is Automatic, let the element's <u>autofill field name<sup>p606</sup></u> be the string "on", let its <u>autofill hint set<sup>p606</sup></u> be empty, and let its <u>IDL-exposed autofill value<sup>p606</sup></u> be the string "on". Then, return.
- 12. Let scope tokens be an empty list.
- 13. Let hint tokens be an empty set.
- 14. Let credential type be null.
- 15. Let *IDL value* have the same value as *field*.
- 16. If *category* is Credential and the *index*th token in *tokens* is an <u>ASCII case-insensitive</u> match for "webauthn<sup>p601</sup>", then run the substeps that follow:
  - 1. Set credential type to "webauthn".
  - 2. If the *index*th token in *tokens* is the first entry, then skip to the step labeled *done*.
  - 3. Decrement *index* by one.

- 4. Set the *category*, *maximum tokens* pair to the result of <u>determining a field's category</u><sup>p608</sup> given the *index*th token in *tokens*.
- 5. If category is not Normal and category is not Contact, then jump to the step labeled default.
- 6. If *index* is greater than *maximum tokens* minus one (i.e. if the number of remaining tokens is greater than *maximum tokens*), then jump to the step labeled *default*.
- 7. Set *IDL value* to the concatenation of the *index*th token in *tokens*, a U+0020 SPACE character, and the previous value of *IDL value*.
- 17. If the *index*th token in *tokens* is the first entry, then skip to the step labeled *done*.
- 18. Decrement *index* by one.
- 19. If *category* is Contact and the *index*th token in *tokens* is an ASCII case-insensitive match for one of the strings in the following list, then run the substeps that follow:
  - "<u>home<sup>p601</sup>"</u>
  - "work<sup>p601</sup>"
  - "mobile<sup>p601</sup>"
  - "<u>fax</u><sup>p601</sup>"
  - "pager<sup>p601</sup>"

The substeps are:

- 1. Let *contact* be the matching string from the list above.
- 2. Insert *contact* at the start of *scope tokens*.
- 3. Add contact to hint tokens.
- 4. Let *IDL value* be the concatenation of *contact*, a U+0020 SPACE character, and the previous value of *IDL value*.
- 5. If the *index*th entry in *tokens* is the first entry, then skip to the step labeled *done*.
- 6. Decrement *index* by one.
- 20. If the *index*th token in *tokens* is an ASCII case-insensitive match for one of the strings in the following list, then run the substeps that follow:
  - "shipping"
  - "billing<sup>p600</sup>"

The substeps are:

- 1. Let *mode* be the matching string from the list above.
- 2. Insert mode at the start of scope tokens.
- 3. Add mode to hint tokens.
- 4. Let *IDL value* be the concatenation of *mode*, a U+0020 SPACE character, and the previous value of *IDL value*.
- 5. If the *index*th entry in *tokens* is the first entry, then skip to the step labeled *done*.
- 6. Decrement *index* by one.
- 21. If the indexth entry in tokens is not the first entry, then jump to the step labeled default.
- 22. If the first eight characters of the *index*th token in *tokens* are not an <u>ASCII case-insensitive</u> match for the string "<u>section-<sup>p600</sup></u>", then jump to the step labeled *default*.
- 23. Let section be the indexth token in tokens, converted to ASCII lowercase.
- 24. Insert *section* at the start of *scope tokens*.
- 25. Let IDL value be the concatenation of section, a U+0020 SPACE character, and the previous value of IDL value.
- 26. Done: Let the element's <u>autofill hint set p606</u> be hint tokens.
- 27. Let the element's <u>non-autofill credential type<sup>p606</sup></u> be *credential type*.
- 28. Let the element's <u>autofill scope  $p^{606}$ </u> be scope tokens.

- 29. Let the element's <u>autofill field name prove</u> be field.
- 30. Let the element's <u>IDL-exposed autofill value</u><sup>p606</sup> be *IDL value*.
- 31. Return.
- Default: Let the element's IDL-exposed autofill value<sup>p606</sup> be the empty string, and its autofill hint set<sup>p606</sup> and autofill scope<sup>p606</sup> be empty.
- 33. If the element's <u>autocomplete<sup>p600</sup></u> attribute is wearing the <u>autofill anchor mantle<sup>p600</sup></u>, then let the element's <u>autofill field</u> <u>name<sup>p606</sup></u> be the empty string and return.
- 34. Let *form* be the element's <u>form owner<sup>p593</sup></u>, if any, or null otherwise.
- 35. If form is not null and form's <u>autocomplete<sup>p512</sup></u> attribute is in the <u>off<sup>p512</sup></u> state, then let the element's <u>autofill field name<sup>p606</sup></u> be "<u>off<sup>p601</sup></u>".

Otherwise, let the element's autofill field name p606 be "on p602".

# To determine a field's category, given field:

1. If the *field* is not an <u>ASCII case-insensitive</u> match for one of the tokens given in the first column of the following table, return the pair (null, null).

Token	Maximum number of tokens	Category
" <u>off</u> <sup>p601</sup> "	1	Off
" <u>on<sup>p602</sup>"</u>	1	Automatic
"name <sup>p602</sup> "	3	Normal
"honorific-prefix <sup>p602</sup> "	3	Normal
"given-name <sup>p602</sup> "	3	Normal
"additional-name <sup>p602</sup> "	3	Normal
"family-name <sup>p602</sup> "	3	Normal
"honorific-suffix <sup>p603</sup> "	3	Normal
"nickname <sup>p603</sup> "	3	Normal
"organization-title <sup>p603</sup> "	3	Normal
"username <sup>p603</sup> "	3	Normal
"new-password <sup>p603</sup> "	3	Normal
"current-password <sup>p603</sup> "	3	Normal
"one-time-code <sup>p603</sup> "	3	Normal
"organization <sup>p603</sup> "	3	Normal
"street-address"	3	Normal
"address-line1 <sup>p603</sup> "	3	Normal
"address-line2 <sup>p603</sup> "	3	Normal
"address-line3 <sup>p603</sup> "	3	Normal
"address-level4"	3	Normal
"address-level3"	3	Normal
"address-level2 <sup>p603</sup> "	3	Normal
"address-level1 <sup>p603</sup> "	3	Normal
"country <sup>p603</sup> "	3	Normal
"country-name <sup>p603</sup> "	3	Normal
"postal-code <sup>p603</sup> "	3	Normal
"cc-name <sup>p603</sup> "	3	Normal
"cc-given-name <sup>p603</sup> "	3	Normal
"cc-additional-name <sup>p603</sup> "	3	Normal
"cc-family-name <sup>p603</sup> "	3	Normal
" <u>cc-number<sup>p603</sup></u> "	3	Normal
" <u>cc-exp<sup>p603</sup></u> "	3	Normal
"cc-exp-month""	3	Normal
"cc-exp-year <sup>p603</sup> "	3	Normal
" <u>CC-CSC<sup>p603</sup>"</u>	3	Normal

Token	Maximum number of tokens	Category
" <u>cc-type<sup>p603</sup></u> "	3	Normal
"transaction-currency <sup>p604</sup> "	3	Normal
"transaction-amount <sup>p604</sup> "	3	Normal
"language <sup>p604</sup> "	3	Normal
"bday <sup>p604</sup> "	3	Normal
"bday-day <sup>p604</sup> "	3	Normal
"bday-month <sup>p604</sup> "	3	Normal
"bday-year <sup>p604</sup> "	3	Normal
"sex <sup>p604</sup> "	3	Normal
"url <sup>p604</sup> "	3	Normal
"photo <sup>p604</sup> "	3	Normal
" <u>tel</u> <sup>p604</sup> "	4	Contact
" <u>tel-country-code</u> "	4	Contact
"tel-national <sup>p604</sup> "	4	Contact
" <u>tel-area-code</u> "	4	Contact
"tel-local <sup>p604</sup> "	4	Contact
"tel-local-prefix <sup>p604</sup> "	4	Contact
" <u>tel-local-suffix<sup>p604</sup>"</u>	4	Contact
"tel-extension <sup>p604</sup> "	4	Contact
" <u>email<sup>p604</sup>"</u>	4	Contact
"impp <sup>p604</sup> "	4	Contact
"webauthn <sup>p601</sup> "	5	Credential

- 2. Otherwise, let maximum tokens and category be the values of the cells in the second and third columns of that row respectively.
- 3. Return the pair (category, maximum tokens).

For the purposes of autofill, a **control's data** depends on the kind of control:

# An input<sup>p517</sup> element with its type<sup>p519</sup> attribute in the Email<sup>p526</sup> state and with the multiple<sup>p549</sup> attribute specified The element's values<sup>p593</sup>.

# Any other <u>input<sup>p517</sup></u> element

# A textarea<sup>p575</sup> element

The element's value<sup>p593</sup>.

# A <u>select<sup>p564</sup></u> element with its <u>multiple<sup>p565</sup></u> attribute specified

The option<sup>p572</sup> elements in the select<sup>p564</sup> element's list of options<sup>p565</sup> that have their selectedness<sup>p574</sup> set to true.

# Any other <u>select<sup>p564</sup></u> element

The option<sup>p572</sup> element in the select<sup>p564</sup> element's list of options<sup>p565</sup> that has its selectedness<sup>p574</sup> set to true.

How to process the autofill hint set p606, autofill scope p606, and autofill field name p606 depends on the mantle that the autocomplete p600 depends on the mantel that the autocomplete p600 depends on the mantle that the autocomplet attribute is wearing.

## ↔ When wearing the <u>autofill expectation mantle<sup>p600</sup></u>...

When an element's autofill field name<sup>p606</sup> is "off<sup>p601</sup>", the user agent should not remember the control's data<sup>p609</sup>, and should not offer past values to the user.

## Note

In addition, when an element's autofill field name p606 is "off p601", values are reset when reactivating a document p1040.

# Example

Banks frequently do not want UAs to prefill login information:

```
<label>Account: <input type="text" name="ac" autocomplete="off"></label><label>PIN: <input type="password" name="pin" autocomplete="off"></label>
```

When an element's <u>autofill field name<sup>p606</sup></u> is not "<u>off<sup>p601</sup></u>", the user agent may store the <u>control's data<sup>p609</sup></u>, and may offer previously stored values to the user.

## Example

For example, suppose a user visits a page with this control:

<select name="country">
 <option>Afghanistan
 <option>Albania
 <option>Algeria
 <option>Andorra
 <option>Angola
 <option>Antigua and Barbuda
 <option>Argentina
 <option>Argentina
 <iption>Armenia
 <!-- ... -->
 <option>Yemen
 <option>Zambia
 <option>Zimbabwe
</select>

This might render as follows:



Suppose that on the first visit to this page, the user selects "Zambia". On the second visit, the user agent could duplicate the entry for Zambia at the top of the list, so that the interface instead looks like this:

1	Afghanistan	
	Albania	
	Algeria	
	Andorra	
	Angola	
	•	

When the <u>autofill field name<sup>p606</sup></u> is "<u>on<sup>p602</sup></u>", the user agent should attempt to use heuristics to determine the most appropriate values to offer the user, e.g. based on the element's <u>name<sup>p595</sup></u> value, the position of the element in its <u>tree</u>, what other fields exist in the form, and so forth.

When the <u>autofill field name p606</u> is one of the names of the <u>autofill fields p602</u> described above, the user agent should provide suggestions that match the meaning of the field name as given in the table earlier in this section. The <u>autofill hint set p606</u> should

be used to select amongst multiple possible suggestions.

#### Example

For example, if a user once entered one address into fields that used the "shipping<sup>p600</sup>" keyword, and another address into fields that used the "billing<sup>p600</sup>" keyword, then in subsequent forms only the first address would be suggested for form controls whose autofill hint set<sup>p606</sup> contains the keyword "shipping<sup>p600</sup>". Both addresses might be suggested, however, for address-related form controls whose autofill hint set<sup>p606</sup> does not contain either keyword.

### ↔ When wearing the <u>autofill anchor mantle<sup>p600</sup></u>...

When the <u>autofill field name p606</u> is not the empty string, then the user agent must act as if the user had specified the <u>control's</u> data p609 for the given <u>autofill hint set p606</u>, <u>autofill scope p606</u>, and <u>autofill field name p606</u> combination.

When the user agent **autofills form controls**, elements with the same <u>form owner<sup>p593</sup></u> and the same <u>autofill scope<sup>p606</sup></u> must use data relating to the same person, address, payment instrument, and contact details. When a user agent autofills "<u>country<sup>p603</sup></u>" and "<u>country-name<sup>p603</sup></u>" fields with the same <u>form owner<sup>p593</sup></u> and <u>autofill scope<sup>p606</sup></u>, and the user agent has a value for the <u>country<sup>p603</sup></u>" field(s), then the "<u>country-name<sup>p603</sup></u>" field(s) must be filled using a human-readable name for the same country. When a user agent fills in multiple fields at once, all fields with the same <u>autofill field name<sup>p606</sup></u>, form <u>owner<sup>p593</sup></u> and <u>autofill scope<sup>p606</sup></u> must be filled with the same value.

#### Example

Suppose a user agent knows of two phone numbers, +1 555 123 1234 and +1 555 666 7777. It would not be conforming for the user agent to fill a field with autocomplete="shipping tel-local-prefix" with the value "123" and another field in the same form with autocomplete="shipping tel-local-suffix" with the value "7777". The only valid prefilled values given the aforementioned information would be "123" and "1234", or "666" and "7777", respectively.

### Example

Similarly, if a form for some reason contained both a "<u>cc-exp<sup>p603</sup></u>" field and a "<u>cc-exp-month<sup>p603</sup></u>" field, and the user agent prefilled the form, then the month component of the former would have to match the latter.

#### Example

This requirement interacts with the <u>autofill anchor mantle<sup>p600</sup></u> also. Consider the following markup snippet:

```
<form>
<input type=hidden autocomplete="nickname" value="TreePlate">
<input type=text autocomplete="nickname">
</form>
```

The only value that a conforming user agent could suggest in the text control is "TreePlate", the value given by the hidden <u>input<sup>p517</sup></u> element.

The "section-\*" tokens in the <u>autofill scope<sup>p606</sup></u> are opaque; user agents must not attempt to derive meaning from the precise values of these tokens.

## Example

For example, it would not be conforming if the user agent decided that it should offer the address it knows to be the user's daughter's address for "section-child" and the addresses it knows to be the user's spouses' addresses for "section-spouse".

The autocompletion mechanism must be implemented by the user agent acting as if the user had modified the control's data<sup>p609</sup>, and must be done at a time where the element is *mutable*<sup>p593</sup> (e.g. just after the element has been inserted into the document, or when the user agent stops parsing<sup>p1339</sup>). User agents must only prefill controls using values that the user could have entered.

#### Example

For example, if a <u>select<sup>p564</sup></u> element only has <u>option<sup>p572</sup></u> elements with values "Steve" and "Rebecca", "Jay", and "Bob", and has an <u>autofill field name<sup>p606</sup></u> "<u>given-name<sup>p602</sup></u>", but the user agent's only idea for what to prefill the field with is "Evan", then the user agent cannot prefill the field. It would not be conforming to somehow set the <u>select<sup>p564</sup></u> element to the value "Evan", since the user could not have done so themselves.

A user agent prefilling a form control must not discriminate between form controls that are <u>in a document tree</u> and those that are <u>connected</u>; that is, it is not conforming to make the decision on whether or not to autofill based on whether the element's <u>root</u> is a <u>shadow root</u> versus a <u>Document</u><sup>p128</sup>.

A user agent prefilling a form control's <u>value<sup>p593</sup></u> must not cause that control to <u>suffer from a type mismatch<sup>p618</sup></u>, <u>suffer from being too</u> long<sup>p618</sup>, <u>suffer from being too short<sup>p618</sup></u>, <u>suffer from an underflow<sup>p618</sup></u>, <u>suffer from an overflow<sup>p618</sup></u>, or <u>suffer from a step mismatch<sup>p618</sup></u>. A user agent prefilling a form control's <u>value<sup>p593</sup></u> must not cause that control to <u>suffer from a pattern mismatch<sup>p618</sup></u> either. Where possible given the control's constraints, user agents must use the format given as canonical in the aforementioned table. Where it's not possible for the canonical format to be used, user agents should use heuristics to attempt to convert values so that they can be used.

## Example

For example, if the user agent knows that the user's middle name is "Ines", and attempts to prefill a form control that looks like this:

<input name=middle-initial maxlength=1 autocomplete="additional-name">

...then the user agent could convert "Ines" to "I" and prefill it that way.

## Example

A more elaborate example would be with month values. If the user agent knows that the user's birthday is the 27th of July 2012, then it might try to prefil all of the following controls with slightly different values, all driven from this information:

<pre><input autocomplete="bday" name="b" type="month"/></pre>	2012-0	<sup>17</sup> The day is dropped since the <u>Month<sup>p529</sup></u> state only accepts a month/year combination. (Note that this examp is non-conforming, because the <u>autofill field name<sup>p606</sup> bday<sup>p604</sup></u> is not allowed with the <u>Month<sup>p529</sup></u> state.)
<pre><select autocomplete="bday" name="c"></select></pre>	July	The user agent picks the month from the listed options, either by noticing there are twelve options and picking the 7th, or by recognizing that one of the strings (three characters "Jul" followed by a newline and a space) is a close match for the name of the month (July) in one of the user agent's supported languages, or through some other similar mechanism.
<pre><input autocomplete="bday- month" max="12" min="1" name="a" type="number"/></pre>	7	User agent converts "July" to a month number in the range 112, like the field.
<pre><input autocomplete="bday- month" max="11" min="0" name="a" type="number"/></pre>	6	User agent converts "July" to a month number in the range 011, like the field.
<input name="a&lt;br"/> type=number min=1 max=11 autocomplete="bday- month">		User agent doesn't fill in the field, since it can't make a good guess as to what the form expects.

A user agent may allow the user to override an element's <u>autofill field name  $p^{606}$ </u>, e.g. to change it from "<u>off  $p^{601}$ </u>" to "<u>on  $p^{602}$ </u>" to allow values to be remembered and prefilled despite the page author's objections, or to always "<u>off  $p^{601}$ </u>", never remembering values.

More specifically, user agents may in particular consider replacing the <u>autofill field name period</u> of form controls that match the description given in the first column of the following table, when their <u>autofill field name period</u> is either "<u>on period</u>" or "<u>off period</u>", with the value given in the second cell of that row. If this table is used, the replacements must be done in tree order, since all but the first row references the <u>autofill field name period</u> of earlier elements. When the descriptions below refer to form controls being preceded or followed by others, they mean in the list of <u>listed elements prode</u> that share the same form owner period.

Form control	New <u>autofill field</u> name <sup>p606</sup>
an $input^{p517}$ element whose $type^{p519}$ attribute is in the $Text^{p524}$ state that is followed by an $input^{p517}$ element whose $type^{p519}$ attribute is in the Password p528 state	"username <sup>p603</sup> "
an <u>input p517</u> element whose <u>type p519</u> attribute is in the <u>Password p528</u> state that is preceded by an <u>input p517</u> element whose <u>autofill field</u> <u>name p606</u> is " <u>username p608</u> "	" <u>current-</u> password <sup>p603</sup> "
an <u>input<sup>p517</sup></u> element whose <u>type<sup>p519</sup></u> attribute is in the <u>Password<sup>p528</sup></u> state that is preceded by an <u>input<sup>p517</sup></u> element whose <u>autofill field</u> name $\frac{p606}{p606}$ is " <u>current-password<sup>p603</sup></u> "	" <u>new-password</u> "
an $input^{p517}$ element whose $type^{p519}$ attribute is in the Password <sup>p528</sup> state that is preceded by an $input^{p517}$ element whose autofill field name <sup>p606</sup> is "new-password <sup>p603</sup> "	"new-password <sup>p603</sup> "

I.

The **autocomplete** IDL attribute, on getting, must return the element's <u>IDL-exposed autofill value<sup>p606</sup></u>, and on setting, must <u>reflect<sup>p102</sup></u> the content attribute of the same name.

# 4.10.19 APIs for the text control selections $S^{p61}$

The input<sup>p517</sup> and textarea<sup>p575</sup> elements define several attributes and methods for handling their selection. Their shared algorithms are defined here.

### For web developers (non-normative)

# element.select<sup>p615</sup>()

Selects everything in the text control.

# element.selectionStart<sup>p615</sup> [ = value ]

Returns the offset to the start of the selection.

Can be set, to change the start of the selection.

# element.selectionEnd<sup>p615</sup> [ = value ]

Returns the offset to the end of the selection.

Can be set, to change the end of the selection.

## element.selectionDirection<sup>p615</sup> [ = value ]

Returns the current direction of the selection.

Can be set, to change the direction of the selection.

The possible values are "forward", "backward", and "none".

# element.setSelectionRange<sup>p615</sup>(start, end [, direction])

Changes the selection to cover the given substring in the given direction. If the direction is omitted, it will be reset to be the platform default (none or forward).

# element.setRangeText<sup>p616</sup>(replacement [, start, end [, selectionMode ] ])

Replaces a range of text with the new text. If the *start* and *end* arguments are not provided, the range is assumed to be the selection.

The final argument determines how the selection will be set after the text has been replaced. The possible values are:

# "select<sup>p616</sup>"

Selects the newly inserted text.

# "<u>start<sup>p617</sup></u>"

Moves the selection to just before the inserted text.

## "<u>end<sup>p617</sup></u>"

Moves the selection to just after the selected text.

## "preserve"

Attempts to preserve the selection. This is the default.

All <u>input<sup>p517</sup></u> elements to which these APIs <u>apply<sup>p520</sup></u>, and all <u>textarea<sup>p575</sup></u> elements, have either a **selection** or a **text entry cursor position** at all times (even for elements that are not <u>being rendered<sup>p1369</sup></u>), measured in offsets into the <u>code units</u> of the control's relevant value<sup>p614</sup>. The initial state must consist of a <u>text entry cursor<sup>p613</sup></u> at the beginning of the control.

For <u>input<sup>p517</sup></u> elements, these APIs must operate on the element's <u>value<sup>p593</sup></u>. For <u>textarea<sup>p575</sup></u> elements, these APIs must operate on

the element's <u>API value<sup>p593</sup></u>. In the below algorithms, we call the value string being operated on the **relevant value**.

#### Example

The use of <u>API value<sup>p593</sup></u> instead of <u>raw value<sup>p576</sup></u> for <u>textarea<sup>p575</sup></u> elements means that U+000D (CR) characters are normalized away. For example,

```
<textarea id="demo"></textarea>
<script>
demo.value = "A\r\nB";
demo.setRangeText("replaced", 0, 2);
assert(demo.value === "replacedB");
</script>
```

If we had operated on the <u>raw value<sup>p576</sup></u> of "A\r\nB", then we would have replaced the characters "A\r", ending up with a result of "replaced\nB". But since we used the <u>API value<sup>p593</sup></u> of "A\nB", we replaced the characters "A\n", giving "replacedB".

#### Note

Characters with no visible rendering, such as U+200D ZERO WIDTH JOINER, still count as characters. Thus, for instance, the selection can include just an invisible character, and the text insertion cursor can be placed to one side or another of such a character.

Whenever the <u>relevant value<sup>p614</sup></u> changes for an element to which these APIs apply, run these steps:

- 1. If the element has a <u>selection <sup>p613</sup></u>:
  - 1. If the start of the selection is now past the end of the relevant value p614, set it to the end of the relevant value p614.
  - 2. If the end of the selection is now past the end of the <u>relevant value<sup>p614</sup></u>, set it to the end of the <u>relevant value<sup><math>p614</sup></u>.</u></sup></u></sup>
  - If the user agent does not support empty selection, and both the start and end of the selection are now pointing to the end of the <u>relevant value<sup>p614</sup></u>, then instead set the element's <u>text entry cursor position<sup>p613</sup></u> to the end of the <u>relevant value<sup>p614</sup></u>, removing any selection.
- Otherwise, the element must have a <u>text entry cursor position<sup>p613</sup></u> position. If it is now past the end of the <u>relevant value<sup>p614</sup></u>, set it to the end of the <u>relevant value<sup>p614</sup></u>.

## Note

In some cases where the <u>relevant value<sup>p614</sup></u> changes, other parts of the specification will also modify the <u>text entry cursor</u> <u>position<sup>p613</sup></u>, beyond just the clamping steps above. For example, see the <u>value<sup>p579</sup></u> setter for <u>textarea<sup>p575</sup></u>.

Where possible, user interface features for changing the <u>text selection  $p^{613}$ </u> in <u>input  $p^{517}$ </u> and <u>textarea  $p^{575}$ </u> elements must be implemented using the <u>set the selection range  $p^{616}$ </u> algorithm so that, e.g., all the same events fire.

The <u>selections<sup>p613</sup></u> of <u>input<sup>p517</sup></u> and <u>textarea<sup>p575</sup></u> elements have a **selection direction**, which is either "forward", "backward", or "none". The exact meaning of the selection direction depends on the platform. This direction is set when the user manipulates the selection. The initial <u>selection direction<sup>p614</sup></u> must be "none" if the platform supports that direction, or "forward" otherwise.

To **set the selection direction** of an element to a given direction, update the element's <u>selection direction<sup>p614</sup></u> to the given direction, unless the direction is "none" and the platform does not support that direction; in that case, update the element's <u>selection</u> <u>direction<sup>p614</sup></u> to "forward".

#### Note

On Windows, the direction indicates the position of the caret relative to the selection: a "forward" selection has the caret at the end of the selection and a "backward" selection has the caret at the start of the selection. Windows has no "none" direction.

On Mac, the direction indicates which end of the selection is affected when the user adjusts the size of the selection using the arrow keys with the Shift modifier: the "forward" direction means the end of the selection is modified, and the "backward" direction means the start of the selection is modified. The "none" direction is the default on Mac, it indicates that no particular direction has yet been selected. The user sets the direction implicitly when first adjusting the selection, based on which directional arrow key was used.

The **select()** method, when invoked, must run the following steps:

1. If this element is an <u>input<sup>p517</sup></u> element, and either <u>select()<sup>p615</sup></u> <u>does not apply<sup>p520</sup></u> to this element or the corresponding control has no selectable text, return.

### Example

For instance, in a user agent where  $\leq input type=color > p^{537}$  is rendered as a color well with a picker, as opposed to a text control accepting a hexadecimal color code, there would be no selectable text, and thus calls to the method are ignored.

2. Set the selection range  $p^{616}$  with 0 and infinity.

The **selectionStart** attribute's getter must run the following steps:

- 1. If this element is an <u>input<sup>p517</sup></u> element, and <u>selectionStart<sup>p615</sup></u> <u>does not apply<sup>p520</sup></u> to this element, return null.
- If there is no selection<sup>p613</sup>, return the code unit offset within the relevant value<sup>p614</sup> to the character that immediately follows the text entry cursor<sup>p613</sup>.
- Return the <u>code unit</u> offset within the <u>relevant value<sup>p614</sup></u> to the character that immediately follows the start of the <u>selection<sup>p613</sup></u>.

The <u>selectionStart<sup>p615</sup></u> attribute's setter must run the following steps:

- If this element is an <u>input<sup>p517</sup></u> element, and <u>selectionStart<sup>p615</sup></u> <u>does not apply<sup>p520</sup></u> to this element, throw an <u>"InvalidStateError" DOMException</u>.
- 2. Let *end* be the value of this element's <u>selectionEnd<sup>p615</sup></u> attribute.
- 3. If *end* is less than the given value, set *end* to the given value.
- 4. <u>Set the selection range<sup>p616</sup></u> with the given value, *end*, and the value of this element's <u>selectionDirection<sup>p615</sup></u> attribute.

The **selectionEnd** attribute's getter must run the following steps:

- 1. If this element is an <u>input<sup>p517</sup></u> element, and <u>selectionEnd<sup>p615</sup></u> <u>does not apply<sup>p520</sup></u> to this element, return null.
- If there is no selection<sup>p613</sup>, return the code unit offset within the relevant value<sup>p614</sup> to the character that immediately follows the text entry cursor<sup>p613</sup>.
- Return the <u>code unit</u> offset within the <u>relevant value <sup>p614</sup></u> to the character that immediately follows the end of the <u>selection <sup>p613</sup></u>.

The <u>selectionEnd</u><sup>p615</sup> attribute's setter must run the following steps:

- If this element is an input<sup>p517</sup> element, and selectionEnd<sup>p615</sup> does not apply<sup>p520</sup> to this element, throw an <u>"InvalidStateError" DOMException</u>.
- Set the selection range<sup>p616</sup> with the value of this element's <u>selectionStart<sup>p615</sup></u> attribute, the given value, and the value of this element's <u>selectionDirection<sup>p615</sup></u> attribute.

The **selectionDirection** attribute's getter must run the following steps:

- 1. If this element is an <u>input<sup>p517</sup></u> element, and <u>selectionDirection<sup>p615</sup> does not apply<sup>p520</sup></u> to this element, return null.
- 2. Return this element's <u>selection direction <sup>p614</sup></u>.

The <u>selectionDirection<sup>p615</sup></u> attribute's setter must run the following steps:

- If this element is an input<sup>p517</sup> element, and selectionDirection<sup>p615</sup> does not apply<sup>p520</sup> to this element, throw an <u>"InvalidStateError" DOMException</u>.
- Set the selection range<sup>p616</sup> with the value of this element's selectionStart<sup>p615</sup> attribute, the value of this element's selectionEnd<sup>p615</sup> attribute, and the given value.

The **setSelectionRange**(*start*, *end*, *direction*) method, when invoked, must run the following steps:

- If this element is an <u>input<sup>p517</sup></u> element, and <u>setSelectionRange()<sup>p615</sup></u> <u>does not apply<sup>p520</sup></u> to this element, throw an <u>"InvalidStateError" DOMException</u>.
- 2. <u>Set the selection range <sup>p616</sup></u> with *start*, *end*, and *direction*.

To **set the selection range** with an integer or null *start*, an integer or null or the special value infinity *end*, and optionally a string *direction*, run the following steps:

- 1. If *start* is null, let *start* be zero.
- 2. If end is null, let end be zero.
- 3. Set the selection<sup>p613</sup> of the text control to the sequence of code units within the relevant value<sup>p614</sup> starting with the code unit at the *start*th position (in logical order) and ending with the code unit at the (*end*-1)th position. Arguments greater than the length of the relevant value<sup>p614</sup> of the text control (including the special value infinity) must be treated as pointing at the end of the text control. If *end* is less than or equal to *start* then the start of the selection and the end of the selection must both be placed immediately before the character with offset *end*. In UAs where there is no concept of an empty selection, this must set the cursor to be just before the character with offset *end*.
- 4. If direction is not identical to either "backward" or "forward", or if the direction argument was not given, set direction to "none".
- 5. <u>Set the selection direction<sup>p614</sup></u> of the text control to *direction*.
- 6. If the previous steps caused the <u>selection <sup>p613</sup></u> of the text control to be modified (in either extent or <u>direction <sup>p614</sup></u>), then <u>queue</u> an element task <sup>p1107</sup> on the <u>user interaction task source <sup>p1115</sup></u> given the element to <u>fire an event</u> named <u>select <sup>p1452</sup></u> at the element, with the <u>bubbles</u> attribute initialized to true.

The **setRangeText**(*replacement*, *start*, *end*, *selectMode*) method, when invoked, must run the following steps:

- If this element is an input<sup>p517</sup> element, and setRangeText()<sup>p616</sup> does not apply<sup>p520</sup> to this element, throw an <u>"InvalidStateError" DOMException</u>.
- 2. Set this element's <u>dirty value flag</u><sup>p593</sup> to true.
- 3. If the method has only one argument, then let *start* and *end* have the values of the <u>selectionStart<sup>p615</sup></u> attribute and the <u>selectionEnd<sup>p615</sup></u> attribute respectively.

Otherwise, let start, end have the values of the second and third arguments respectively.

- 4. If *start* is greater than *end*, then throw an <u>"IndexSizeError" DOMException</u>.
- 5. If *start* is greater than the <u>length</u> of the <u>relevant value</u><sup>p614</sup> of the text control, then set it to the <u>length</u> of the <u>relevant</u> value<sup>p614</sup> of the text control.
- If end is greater than the length of the relevant value<sup>p614</sup> of the text control, then set it to the length of the relevant value<sup>p614</sup> of the text control.
- 7. Let *selection start* be the current value of the <u>selectionStart</u><sup>p615</sup> attribute.
- 8. Let *selection end* be the current value of the <u>selectionEnd<sup>p615</sup></u> attribute.
- If start is less than end, delete the sequence of code units within the element's relevant value<sup>p614</sup> starting with the code unit at the start position and ending with the code unit at the (end-1)th position.
- Insert the value of the first argument into the text of the <u>relevant value<sup>p614</sup></u> of the text control, immediately before the *start*th code unit.
- 11. Let *new length* be the <u>length</u> of the value of the first argument.
- 12. Let new end be the sum of start and new length.
- 13. Run the appropriate set of substeps from the following list:
  - $\hookrightarrow$  If the fourth argument's value is "select"
    - Let selection start be start.

Let selection end be new end.

### ↔ If the fourth argument's value is "start"

Let selection start and selection end be start.

↔ If the fourth argument's value is "end"

Let selection start and selection end be new end.

- ↔ If the fourth argument's value is "preserve"
- ↔ If the method has only one argument
  - 1. Let old length be end minus start.
  - 2. Let delta be new length minus old length.
  - 3. If *selection start* is greater than *end*, then increment it by *delta*. (If *delta* is negative, i.e. the new text is shorter than the old text, then this will *decrease* the value of *selection start*.)

Otherwise: if *selection start* is greater than *start*, then set it to *start*. (This snaps the start of the selection to the start of the new text if it was in the middle of the text that it replaced.)

4. If selection end is greater than end, then increment it by delta in the same way.

Otherwise: if *selection end* is greater than *start*, then set it to *new end*. (This snaps the end of the selection to the end of the new text if it was in the middle of the text that it replaced.)

14. Set the selection range  $p^{616}$  with selection start and selection end.

The <u>setRangeText()</u><sup>p616</sup> method uses the following enumeration:

```
IDL enum SelectionMode {
    "select",
    "start",
    "end",
    "preserve" // default
};
```

### Example

To obtain the currently selected text, the following JavaScript suffices:

```
var selectionText = control.value.substring(control.selectionStart, control.selectionEnd);
```

...where *control* is the <u>input<sup>p517</sup></u> or <u>textarea<sup>p575</sup></u> element.

### Example

To add some text at the start of a text control, while maintaining the text selection, the three attributes must be preserved:

```
var oldStart = control.selectionStart;
var oldEnd = control.selectionEnd;
var oldDirection = control.selectionDirection;
var prefix = "http://";
control.value = prefix + control.value;
control.setSelectionRange(oldStart + prefix.length, oldEnd + prefix.length, oldDirection);
```

...where *control* is the <u>input<sup>p517</sup></u> or <u>textarea<sup>p575</sup></u> element.

# 4.10.20 Constraints §p61



A submittable element<sup>p510</sup> is a candidate for constraint validation except when a condition has barred the element from

constraint validation. (For example, an element is <u>barred from constraint validation<sup>p617</sup></u> if it has a <u>datalist<sup>p570</sup></u> element ancestor.)

An element can have a **custom validity error message** defined. Initially, an element must have its <u>custom validity error message</u><sup>p618</sup> set to the empty string. When its value is not the empty string, the element is <u>suffering from a custom error</u><sup>p618</sup>. It can be set using the <u>setCustomValidity()</u><sup>p629</sup> method, except for form-associated custom elements<sup>p755</sup>. Form-associated custom elements<sup>p755</sup> can have a custom validity error message<sup>p618</sup> set via their <u>ElementInternals<sup>p766</sup></u> object's <u>setValidity()</u><sup>p768</sup> method. The user agent should use the <u>custom validity error message<sup>p618</sup></u> when alerting the user to the problem with the control.

An element can be constrained in various ways. The following is the list of **validity states** that a form control can be in, making the control invalid for the purposes of constraint validation. (The definitions below are non-normative; other parts of this specification define more precisely when each state applies or does not.)

### Suffering from being missing

When a control has no value<sup>p593</sup> but has a required attribute (<u>input<sup>p517</sup> required<sup>p548</sup></u>, <u>textarea<sup>p575</sup> required<sup>p578</sup></u>); or, more complicated rules for <u>select<sup>p564</sup></u> elements and controls in <u>radio button groups<sup>p539</sup></u>, as specified in their sections.

When the <u>setValidity()<sup>p768</sup></u> method sets valueMissing flag to true for a <u>form-associated custom element<sup>p755</sup></u>.

#### Suffering from a type mismatch

When a control that allows arbitrary user input has a value<sup>p593</sup> that is not in the correct syntax (Email<sup>p526</sup>, URL<sup>p525</sup>).

When the setValidity()<sup>p768</sup> method sets typeMismatch flag to true for a form-associated custom element<sup>p755</sup>.

## Suffering from a pattern mismatch

When a control has a value<sup>p593</sup> that doesn't satisfy the pattern<sup>p549</sup> attribute.

When the <u>setValidity()</u><sup>p768</sup> method sets patternMismatch flag to true for a <u>form-associated custom element</u><sup>p755</sup>.

### Suffering from being too long

When a control has a <u>value<sup>p593</sup></u> that is too long for the <u>form control maxlength attribute<sup>p596</sup></u> (<u>input<sup>p517</sup></u> <u>maxlength<sup>p546</sup></u>, <u>textarea<sup>p575</sup></u> <u>maxlength<sup>p576</sup></u>).

When the <u>setValidity()</u><sup>p768</sup> method sets tooLong flag to true for a <u>form-associated custom element</u><sup>p755</sup>.

# Suffering from being too short

When a control has a value  $p^{593}$  that is too short for the form control minlength attribute  $p^{596}$  (input  $p^{576}$ , intersection  $p^{576}$ ,  $p^{578}$ ).

When the <u>setValidity()</u><sup>p768</sup> method sets tooShort flag to true for a <u>form-associated custom element</u><sup>p755</sup>.

### Suffering from an underflow

When a control has a value<sup>p593</sup> that is not the empty string and is too low for the min<sup>p551</sup> attribute.

When the <u>setValidity()<sup>p768</sup></u> method sets rangeUnderflow flag to true for a <u>form-associated custom element<sup>p755</sup></u>.

### Suffering from an overflow

When a control has a value<sup>p593</sup> that is not the empty string and is too high for the max<sup>p551</sup> attribute.

When the setValidity()<sup>p768</sup> method sets rangeOverflow flag to true for a form-associated custom element<sup>p755</sup>.

#### Suffering from a step mismatch

When a control has a value<sup>p593</sup> that doesn't fit the rules given by the step<sup>p552</sup> attribute.

When the <u>setValidity()</u><sup>p768</sup> method sets stepMismatch flag to true for a <u>form-associated custom element</u><sup>p755</sup>.

#### Suffering from bad input

When a control has incomplete input and the user agent does not think the user ought to be able to submit the form in its current state.

When the setValidity()<sup>p768</sup> method sets badInput flag to true for a form-associated custom element<sup>p755</sup>.

#### Suffering from a custom error

When a control's custom validity error message p618 (as set by the element's setCustomValidity() p620 method or

#### Note

An element can still suffer from these states even when the element is <u>disabled<sup>p597</sup></u>; thus these states can be represented in the DOM even if validating the form during submission wouldn't indicate a problem to the user.

An element **satisfies its constraints** if it is not suffering from any of the above validity states <sup>p618</sup>.

# 4.10.20.2 Constraint validation $\delta^{p61}$

When the user agent is required to **statically validate the constraints** of <u>form<sup>p510</sup></u> element *form*, it must run the following steps, which return either a *positive* result (all the controls in the form are valid) or a *negative* result (there are invalid controls) along with a (possibly empty) list of elements that are invalid and for which no script has claimed responsibility:

- 1. Let *controls* be a list of all the <u>submittable elements</u><sup>p510</sup> whose <u>form owner</u><sup>p593</sup> is *form*, in <u>tree order</u>.
- 2. Let invalid controls be an initially empty list of elements.
- 3. For each element *field* in *controls*, in <u>tree order</u>:
  - 1. If field is not a <u>candidate for constraint validation<sup>p617</sup></u>, then move on to the next element.
  - 2. Otherwise, if *field* satisfies its constraints<sup>p619</sup>, then move on to the next element.
  - 3. Otherwise, add field to invalid controls.
- 4. If *invalid controls* is empty, then return a *positive* result.
- 5. Let unhandled invalid controls be an initially empty list of elements.
- 6. For each element *field* in *invalid controls*, if any, in <u>tree order</u>:
  - Let *notCanceled* be the result of <u>firing an event</u> named <u>invalid<sup>p1451</sup></u> at *field*, with the <u>cancelable</u> attribute initialized to true.
  - 2. If notCanceled is true, then add field to unhandled invalid controls.
- 7. Return a negative result with the list of elements in the unhandled invalid controls list.

If a user agent is to **interactively validate the constraints** of <u>form<sup>p510</sup></u> element *form*, then the user agent must run the following steps:

- 1. <u>Statically validate the constraints<sup>p619</sup></u> of *form*, and let *unhandled invalid controls* be the list of elements returned if the result was *negative*.
- 2. If the result was *positive*, then return that result.
- 3. Report the problems with the constraints of at least one of the elements given in unhandled invalid controls to the user.
  - User agents may focus one of those elements in the process, by running the <u>focusing steps p836</u> for that element, and may change the scrolling position of the document, or perform some other action that brings the element to the user's attention. For elements that are <u>form-associated custom elements p755</u>, user agents should use their <u>validation anchor p768</u> instead, for the purposes of these actions.
  - User agents may report more than one constraint violation.
  - User agents may coalesce related constraint violation reports if appropriate (e.g. if multiple radio buttons in a group<sup>p539</sup> are marked as required, only one error need be reported).
  - If one of the controls is not <u>being rendered<sup>p1369</sup></u> (e.g. it has the <u>hidden<sup>p818</sup></u> attribute set) then user agents may report a script error.
- 4. Return a negative result.

## 4.10.20.3 The constraint validation API $\ensuremath{\,\S^{p62}}$

#### For web developers (non-normative)

# element.willValidate<sup>p620</sup>

Returns true if the element will be validated when the form is submitted; false otherwise.

### element.setCustomValidity<sup>p620</sup>(message)

Sets a custom error, so that the element would fail to validate. The given message is the message to be shown to the user when reporting the problem to the user.

If the argument is the empty string, clears the custom error.

### element.validity<sup>p621</sup>.valueMissing<sup>p621</sup>

Returns true if the element has no value but is a required field; false otherwise.

# element.validity<sup>p621</sup>.typeMismatch<sup>p621</sup>

Returns true if the element's value is not in the correct syntax; false otherwise.

# element.validity<sup>p621</sup>.patternMismatch<sup>p621</sup>

Returns true if the element's value doesn't match the provided pattern; false otherwise.

### element.validity<sup>p621</sup>.tooLong<sup>p621</sup>

Returns true if the element's value is longer than the provided maximum length; false otherwise.

# element.validity<sup>p621</sup>.tooShort<sup>p621</sup>

Returns true if the element's value, if it is not the empty string, is shorter than the provided minimum length; false otherwise.

# element.validity<sup>p621</sup>.rangeUnderflow<sup>p622</sup>

Returns true if the element's value is lower than the provided minimum; false otherwise.

### element.validity<sup>p621</sup>.rangeOverflow<sup>p622</sup>

Returns true if the element's value is higher than the provided maximum; false otherwise.

# element.validity<sup>p621</sup>.stepMismatch<sup>p622</sup>

Returns true if the element's value doesn't fit the rules given by the <u>step<sup>p552</sup></u> attribute; false otherwise.

# element.validity<sup>p621</sup>.badInput<sup>p622</sup>

Returns true if the user has provided input in the user interface that the user agent is unable to convert to a value; false otherwise.

### element.validity<sup>p621</sup>.customError<sup>p622</sup>

Returns true if the element has a custom error; false otherwise.

## element.validity<sup>p621</sup>.valid<sup>p622</sup>

Returns true if the element's value has no validity problems; false otherwise.

### valid = element.checkValidity<sup>p622</sup>()

Returns true if the element's value has no validity problems; false otherwise. Fires an <u>invalid<sup>p1451</sup></u> event at the element in the latter case.

### valid = element.reportValidity<sup>p622</sup>()

Returns true if the element's value has no validity problems; otherwise, returns false, fires an <u>invalid<sup>p1451</sup></u> event at the element, and (if the event isn't canceled) reports the problem to the user.

# element.validationMessage<sup>p623</sup>

Returns the error message that would be shown to the user if the element was to be checked for validity.

The **willValidate** attribute's getter must return true, if this element is a <u>candidate for constraint validation<sup>p617</sup></u>, and false otherwise (i.e., false if any conditions are <u>barring it from constraint validation<sup>p617</sup></u>).

The **willValidate** attribute of <u>ElementInternals<sup>p766</sup></u> interface, on getting, must throw a <u>"NotSupportedError" DOMException</u> if the target element<sup>p766</sup> is not a form-associated custom element<sup>p755</sup>. Otherwise, it must return true if the target element<sup>p766</sup> is a candidate for constraint validation<sup>p617</sup>, and false otherwise.

The **setCustomValidity**(*error*) method steps are:

1. Set error to the result of normalizing newlines given error.

2. Set the <u>custom validity error message <sup>p618</sup></u> to error.

#### Example

In the following example, a script checks the value of a form control each time it is edited, and whenever it is not a valid value, uses the <u>setCustomValidity()</u><sup>p620</sup> method to set an appropriate message.

```
<lre><label>Feeling: <input name=f type="text" oninput="check(this)"></label>
<script>
function check(input) {
    if (input.value == "good" ||
        input.value == "fine" ||
        input.value == "tired") {
        input.setCustomValidity('"' + input.value + '" is not a feeling.');
    } else {
      // input is fine -- reset the error message
      input.setCustomValidity('');
    }
  }
  </script>
```

The **validity** attribute's getter must return a <u>ValidityState<sup>p621</sup></u> object that represents the <u>validity states<sup>p618</sup></u> of this element. This object is live<sup>p46</sup>.

The **validity** attribute of <u>ElementInternals<sup>p766</sup></u> interface, on getting, must throw a <u>"NotSupportedError"</u> <u>DOMException</u> if the <u>target</u> <u>element<sup>p766</sup></u> is not a <u>form-associated custom element<sup>p755</sup></u>. Otherwise, it must return a <u>ValidityState<sup>p621</sup></u> object that represents the <u>validity states<sup>p618</sup></u> of the <u>target element<sup>p766</sup></u>. This object is <u>live<sup>p46</sup></u>.

[Exposed=Windo	w]				
<pre>interface ValidityState {</pre>					
readonly att	ribute boolean	valueMissing;			
readonly att	ribute boolean	<pre>typeMismatch;</pre>			
readonly att	ribute boolean	<pre>patternMismatch;</pre>			
readonly att	ribute boolean	<pre>tooLong;</pre>			
readonly att	ribute boolean	<pre>tooShort;</pre>			
readonly att	ribute boolean	<pre>rangeUnderflow;</pre>			
readonly att	ribute boolean	<pre>rangeOverflow;</pre>			
readonly att	ribute boolean	<pre>stepMismatch;</pre>			
readonly att	ribute boolean	<pre>badInput;</pre>			
readonly att	ribute boolean	<pre>customError;</pre>			
readonly att	ribute boolean	valid;			
};					

A <u>ValidityState<sup>p621</sup></u> object has the following attributes. On getting, they must return true if the corresponding condition given in the following list is true, and false otherwise.

# valueMissing

The control is suffering from being missing <sup>p618</sup>.

typeMismatch
The control is suffering from a type mismatch <sup>p618</sup>.

patternMismatch
The control is suffering from a pattern mismatch <sup>p618</sup>.

# tooLong

The control is suffering from being too long <sup>p618</sup>.

### tooShort

The control is <u>suffering from being too short <sup>p618</sup></u>.

### rangeUnderflow

The control is suffering from an underflow p618.

#### rangeOverflow

The control is suffering from an overflow p618.

#### stepMismatch

The control is suffering from a step mismatch<sup>p618</sup>.

#### badInput

The control is suffering from bad input<sup>p618</sup>.

#### customError

The control is <u>suffering from a custom error<sup>p618</sup></u>.

#### valid

None of the other conditions are true.

### The **check validity steps** for an element *element* are:

- 1. If *element* is a <u>candidate for constraint validation <sup>p617</sup></u> and does not <u>satisfy its constraints <sup>p619</sup></u>, then:
  - Fire an event named invalid<sup>p1451</sup> at element, with the <u>cancelable</u> attribute initialized to true (though canceling has no effect).
  - 2. Return false.
- 2. Return true.

The checkValidity() method, when invoked, must run the check validity steps <sup>p622</sup> on this element.

The **checkValidity()** method of the <u>ElementInternals</u><sup>p766</sup> interface must run these steps:

- 1. Let *element* be this <u>ElementInternals</u><sup>p766</sup>'s <u>target element</u><sup>p766</sup>.
- 2. If *element* is not a <u>form-associated custom element<sup>p755</sup></u>, then throw a <u>"NotSupportedError" DOMException</u>.
- 3. Run the <u>check validity steps<sup>p622</sup></u> on *element*.

The **report validity steps** for an element *element* are:

- 1. If *element* is a <u>candidate for constraint validation<sup>p617</sup></u> and does not <u>satisfy its constraints<sup>p619</sup></u>, then:
  - Let *report* be the result of <u>firing an event</u> named <u>invalid<sup>p1451</sup></u> at *element*, with the <u>cancelable</u> attribute initialized to true.
  - 2. If *report* is true, then report the problems with the constraints of this element to the user. When reporting the problem with the constraints to the user, the user agent may run the <u>focusing steps<sup>p836</sup></u> for *element*, and may change the scrolling position of the document, or perform some other action that brings *element* to the user's attention. User agents may report more than one constraint violation, if *element* suffers from multiple problems at once. If *element* is not <u>being rendered<sup>p1369</sup></u>, then the user agent may, instead of notifying the user, <u>report the error<sup>p1085</sup></u> for the running script<sup>p1085</sup>.
  - 3. Return false.
- 2. Return true.

The **reportValidity()** method, when invoked, must run the <u>report validity steps</u><sup>p622</sup> on this element.

The **reportValidity()** method of the <u>ElementInternals</u><sup>p766</sup> interface must run these steps:

- 1. Let *element* be this <u>ElementInternals</u><sup>p766</sup>'s <u>target element</u><sup>p766</sup>.
- 2. If element is not a <u>form-associated custom element<sup>p755</sup></u>, then throw a <u>"NotSupportedError" DOMException</u>.
- 3. Run the report validity steps  $p^{622}$  on element.



MDN

✓ MDN

The **validationMessage** attribute's getter must run these steps:

- If this element is not a <u>candidate for constraint validation<sup>p617</sup></u> or if this element <u>satisfies its constraints<sup>p619</sup></u>, then return the empty string.
- 2. Return a suitably localized message that the user agent would show the user if this were the only form control with a validity constraint problem. If the user agent would not actually show a textual message in such a situation (e.g., it would show a graphical cue instead), then return a suitably localized message that expresses (one or more of) the validity constraint(s) that the control does not satisfy. If the element is a candidate for constraint validation<sup>p617</sup> and is suffering from a custom error<sup>p618</sup>, then the custom validity error message<sup>p618</sup> should be present in the return value.

# 4.10.20.4 Security §<sup>p62</sup>

Servers should not rely on client-side validation. Client-side validation can be intentionally bypassed by hostile users, and unintentionally bypassed by users of older user agents or automated tools that do not implement these features. The constraint validation features are only intended to improve the user experience, not to provide any kind of security mechanism.

# 4.10.21 Form submission § P62

## 4.10.21.1 Introduction $S^{p62}$

This section is non-normative.

When a form is submitted, the data in the form is converted into the structure specified by the  $enctype^{p599}$ , and then sent to the destination specified by the  $action^{p598}$  using the given  $method^{p598}$ .

For example, take the following form:

```
<form action="/find.cgi" method=get>
<input type=text name=t>
<input type=search name=q>
<input type=submit>
</form>
```

If the user types in "cats" in the first field and "fur" in the second, and then hits the submit button, then the user agent will load /find.cgi?t=cats&q=fur.

On the other hand, consider this form:

```
<form action="/find.cgi" method=post enctype="multipart/form-data">
<input type=text name=t>
<input type=search name=q>
<input type=submit>
</form>
```

Given the same user input, the result on submission is quite different: the user agent instead does an HTTP POST to the given URL, with as the entity body something like the following text:

```
-----kYFrd4jNJEgCervE
Content-Disposition: form-data; name="t"
cats
-----kYFrd4jNJEgCervE
Content-Disposition: form-data; name="q"
```

```
fur
----kYFrd4jNJEgCervE--
```

# 4.10.21.2 Implicit submission $\delta^{p62}$

A <u>form<sup>p510</sup></u> element's **default button** is the first <u>submit button<sup>p510</sup></u> in <u>tree order</u> whose <u>form owner<sup>p593</sup></u> is that <u>form<sup>p510</sup></u> element.

If the user agent supports letting the user submit a form implicitly (for example, on some platforms hitting the "enter" key while a text control is <u>focused<sup>p830</sup></u> implicitly submits the form), then doing so for a form, whose <u>default button<sup>p624</sup></u> has <u>activation behavior</u> and is not <u>disabled<sup>p597</sup></u>, must cause the user agent to <u>fire a click event<sup>p1129</sup></u> at that <u>default button<sup>p624</sup></u>.

# Note

There are pages on the web that are only usable if there is a way to implicitly submit forms, so user agents are strongly encouraged to support this.

If the form has no <u>submit button<sup>p510</sup></u>, then the implicit submission mechanism must perform the following steps:

- 1. If the form has more than one field that blocks implicit submission<sup>p624</sup>, then return.
- 2. Submit<sup>p624</sup> the form<sup>p510</sup> element from the form<sup>p510</sup> element itself with <u>userInvolvement<sup>p624</sup></u> set to "activation<sup>p1003</sup>".

For the purpose of the previous paragraph, an element is a **field that blocks implicit submission** of a <u>form<sup>p510</sup></u> element if it is an <u>input<sup>p517</sup></u> element whose <u>form owner<sup>p593</sup></u> is that <u>form<sup>p510</sup></u> element and whose <u>type<sup>p519</sup></u> attribute is in one of the following states: <u>Text<sup>p524</sup></u>, <u>Search<sup>p524</sup></u>, <u>Telephone<sup>p524</sup></u>, <u>URL<sup>p525</sup></u>, <u>Email<sup>p526</sup></u>, <u>Password<sup>p528</sup></u>, <u>Date<sup>p528</sup></u>, <u>Month<sup>p529</sup></u>, <u>Week<sup>p530</sup></u>, <u>Time<sup>p531</sup></u>, <u>Local Date and Time<sup>p532</sup>, <u>Number<sup>p533</sup></u></u>

## 4.10.21.3 Form submission algorithm $\,\S^{\rm p62}$

Each <u>form<sup>p510</sup></u> element has a **constructing entry list** boolean, initially false.

Each <u>form<sup>p510</sup></u> element has a **firing submission events** boolean, initially false.

To **submit** a <u>form<sup>p510</sup></u> element *form* from an element *submitter* (typically a button), given an optional boolean *submitted from* **submit()** *method* (default false) and an optional <u>user navigation involvement<sup>p1003</sup></u> *userInvolvement* (default "none<sup>p1003</sup>"):

- 1. If form cannot navigate <sup>p306</sup>, then return.
- 2. If form's constructing entry list  $\frac{p624}{p624}$  is true, then return.
- 3. Let form document be form's node document.
- 4. If form document's active sandboxing flag set<sup>p908</sup> has its sandboxed forms browsing context flag<sup>p906</sup> set, then return.
- 5. If submitted from submit()p<sup>514</sup> method is false, then:
  - 1. If *form*'s <u>firing submission events<sup>p624</sup></u> is true, then return.
  - 2. Set *form*'s <u>firing submission events</u><sup>p624</sup> to true.
  - For each element *field* in the list of <u>submittable elements<sup>p510</sup></u> whose <u>form owner<sup>p593</sup></u> is *form*, set *field*'s <u>user</u> <u>validity<sup>p593</sup></u> to true.
  - 4. If the *submitter* element's <u>no-validate state</u><sup>p599</sup> is false, then <u>interactively validate the constraints</u><sup>p619</sup> of *form* and examine the result. If the result is negative (i.e., the constraint validation concluded that there were invalid fields and probably informed the user of this), then:
    - 1. Set *form*'s <u>firing submission events</u><sup>p624</sup> to false.
    - 2. Return.
  - 5. Let submitterButton be null if submitter is form. Otherwise, let submitterButton be submitter.
  - Let shouldContinue be the result of firing an event named <u>submit<sup>p1452</sup></u> at form using <u>SubmitEvent<sup>p631</sup></u>, with the <u>submitter<sup>p631</sup></u> attribute initialized to submitterButton, the <u>bubbles</u> attribute initialized to true, and the <u>cancelable</u> attribute initialized to true.
  - 7. Set *form*'s <u>firing submission events</u><sup>p624</sup> to false.
  - 8. If *shouldContinue* is false, then return.

# 9. If form <u>cannot navigate<sup>p306</sup></u>, then return.

Note

<u>Cannot navigate<sup>p306</sup> is run again as dispatching the submit<sup>p1452</sup> event could have changed the outcome.</u>

- 6. Let *encoding* be the result of <u>picking an encoding for the form<sup>p629</sup></u>.
- 7. Let entry list be the result of constructing the entry list p628 with form, submitter, and encoding.
- 8. Assert: entry list is not null.
- 9. If form <u>cannot navigate<sup>p306</sup></u>, then return.

## Note

Cannot navigate<sup>p306</sup> is run again as dispatching the <u>formdata<sup>p1451</sup></u> event in <u>constructing the entry list<sup>p628</sup></u> could have changed the outcome.

- 10. Let *method* be the *submitter* element's <u>method</u><sup>p598</sup>.
- 11. If *method* is <u>dialog</u><sup>p598</sup>, then:
  - 1. If form does not have an ancestor  $\underline{dialog}^{p642}$  element, then return.
  - 2. Let *subject* be *form*'s nearest ancestor <u>dialog<sup>p642</sup></u> element.
  - 3. Let result be null.
  - 4. If submitter is an input<sup>p517</sup> element whose type<sup>p519</sup> attribute is in the Image Button<sup>p543</sup> state, then:
    - 1. Let (x, y) be the selected coordinate  $p^{544}$ .
    - 2. Set *result* to the concatenation of *x*, ", ", and *y*.
  - 5. Otherwise, if *submitter* has a <u>value<sup>p593</sup></u>, then set *result* to that <u>value<sup>p593</sup></u>.
  - 6. <u>Close the dialog  $p^{646}$  subject with result.</u>
  - 7. Return.
- 12. Let action be the submitter element's  $\frac{1}{2}$ .
- 13. If *action* is the empty string, let *action* be the <u>URL</u> of the *form document*.
- 14. Let *parsed action* be the result of <u>encoding-parsing a URL<sup>p96</sup></u> given *action*, relative to *submitter*'s <u>node document</u>.
- 15. If parsed action is failure, then return.
- 16. Let *scheme* be the <u>scheme</u> of *parsed action*.
- 17. Let *enctype* be the *submitter* element's <u>enctype</u><sup>p599</sup>.
- 18. Let formTarget be null.
- If the submitter element is a <u>submit button<sup>p510</sup></u> and it has a <u>formtarget<sup>p599</sup></u> attribute, then set formTarget to the <u>formtarget<sup>p599</sup></u> attribute value.
- 20. Let target be the result of getting an element's target<sup>p173</sup> given submitter's form owner<sup>p593</sup> and formTarget.
- 21. Let noopener be the result of getting an element's noopener<sup>p306</sup> with form and target.
- 22. Let *targetNavigable* be the first return value of applying <u>the rules for choosing a navigable<sup>p986</sup></u> given *target*, *form*'s <u>node</u> <u>navigable<sup>p979</sup></u>, and *noopener*.
- 23. If targetNavigable is null, then return.
- 24. Let historyHandling be "auto<sup>p1003</sup>".
- If form document equals targetNavigable's <u>active document p978</u>, and form document has not yet <u>completely loaded p1052</u>, then set historyHandling to "<u>replace p1003</u>".
- 26. Select the appropriate row in the table below based on scheme as given by the first cell of each row. Then, select the

appropriate cell on that row based on *method* as given in the first cell of each column. Then, jump to the steps named in that cell and defined below the table.

	<b>GET</b> <sup>p598</sup>	POST <sup>p598</sup>
http	Mutate action URL <sup>p626</sup>	Submit as entity body <sup>p626</sup>
https	Mutate action URL <sup>p626</sup>	Submit as entity body <sup>p626</sup>
ftp	Get action URL <sup>p627</sup>	Get action URL <sup>p627</sup>
javascript	Get action URL <sup>p627</sup>	Get action URL <sup>p627</sup>
data	Mutate action URL <sup>p626</sup>	Get action URL <sup>p627</sup>
mailto	Mail with headers <sup>p627</sup>	Mail as body <sup>p627</sup>

If *scheme* is not one of those listed in this table, then the behavior is not defined by this specification. User agents should, in the absence of another specification defining this, act in a manner analogous to that defined in this specification for similar schemes.

Each <u>form<sup>p510</sup></u> element has a **planned navigation**, which is either null or a <u>task<sup>p1105</sup></u>; when the <u>form<sup>p510</sup></u> is first created, its <u>planned navigation<sup>p626</sup></u> must be set to null. In the behaviors described below, when the user agent is required to **plan to navigate** to a <u>URL</u> *url* given an optional <u>POST resource<sup>p996</sup>-or-null</u> *postResource* (default null), it must run the following steps:

- 1. Let *referrerPolicy* be the empty string.
- If the <u>form<sup>p510</sup></u> element's <u>link types<sup>p310</sup></u> include the <u>noreferrer<sup>p322</sup></u> keyword, then set *referrerPolicy* to "no-referrer".
- 3. If the <u>form<sup>p510</sup></u> has a non-null <u>planned navigation<sup>p626</sup></u>, remove it from its <u>task queue<sup>p1105</sup></u>.
- 4. <u>Queue an element task plin</u> on the <u>DOM manipulation task source plin</u> given the <u>form p510</u> element and the following steps:
  - 1. Set the <u>form<sup>p510</sup></u>'s <u>planned navigation<sup>p626</sup></u> to null.
  - Navigate<sup>p1003</sup> targetNavigable to url using the <u>form<sup>p510</sup></u> element's <u>node document</u>, with <u>historyHandling<sup>p1003</sup></u> set to historyHandling, <u>userInvolvement<sup>p1003</sup></u> set to userInvolvement, <u>referrerPolicy<sup>p1003</sup></u> set to referrerPolicy, <u>documentResource<sup>p1003</sup></u> set to postResource, and <u>formDataEntryList<sup>p1003</sup></u> set to entry list.
- 5. Set the form<sup>p510</sup>'s planned navigation<sup>p626</sup> to the just-queued task<sup>p1105</sup>.

The behaviors are as follows:

### Mutate action URL

Let pairs be the result of <u>converting to a list of name-value pairs</u><sup>p630</sup> with entry list.

Let query be the result of running the application/x-www-form-urlencoded serializer with pairs and encoding.

Set *parsed action*'s <u>query</u> component to *query*.

Plan to navigate<sup>p626</sup> to parsed action.

### Submit as entity body

Assert: method is POST<sup>p598</sup>.

Switch on *enctype*:

#### → application/x-www-form-urlencoded<sup>p599</sup>

Let pairs be the result of <u>converting to a list of name-value pairs<sup>p630</sup></u> with *entry list*.

Let body be the result of running the application/x-www-form-urlencoded serializer with pairs and encoding.

Set *body* to the result of <u>encoding</u> *body*.

Let *mimeType* be `application/x-www-form-urlencoded`.

### → multipart/form-data<sup>p599</sup>

Let body be the result of running the multipart/form-data encoding algorithm <sup>p630</sup> with entry list and encoding.

Let *mimeType* be the <u>isomorphic encoding</u> of the concatenation of "multipart/form-data; boundary=" and the <u>multipart/form-data boundary string</u><sup>p631</sup> generated by the <u>multipart/form-data encoding algorithm</u><sup>p630</sup>.

### 

Let pairs be the result of <u>converting to a list of name-value pairs</u><sup>p630</sup> with *entry list*.

Let body be the result of running the  $text/plain encoding algorithm^{p631}$  with pairs.

Set *body* to the result of <u>encoding</u> *body* using *encoding*.

Let *mimeType* be `<u>text/plain</u>`.

<u>Plan to navigate  $p^{626}$ </u> to parsed action given a <u>POST resource  $p^{996}$ </u> whose request body  $p^{996}$  is body and request contenttype  $p^{996}$  is mimeType.

#### Get action URL

<u>Plan to navigate<sup>p626</sup></u> to parsed action.

### Note

entry list is discarded.

### Mail with headers

Let pairs be the result of <u>converting to a list of name-value pairs P630</u> with entry list.

Let headers be the result of running the application/x-www-form-urlencoded serializer with pairs and encoding.

Replace occurrences of U+002B PLUS SIGN characters (+) in *headers* with the string "%20".

Set parsed action's <u>query</u> to headers.

Plan to navigate<sup>p626</sup> to parsed action.

#### Mail as body

Let pairs be the result of <u>converting to a list of name-value pairs</u> with entry list.

Switch on *enctype*:

### → text/plain<sup>p599</sup>

Let body be the result of running the  $text/plain encoding algorithm^{p631}$  with pairs.

Set body to the result of running UTF-8 percent-encode on body using the default encode set. [URL]<sup>p1462</sup>

#### → Otherwise

Let body be the result of running the application/x-www-form-urlencoded serializer with pairs and encoding.

If parsed action's query is null, then set it to the empty string.

If parsed action's query is not the empty string, then append a single U+0026 AMPERSAND character (&) to it.

Append "body=" to parsed action's query.

Append body to parsed action's query.

<u>Plan to navigate<sup>p626</sup></u> to parsed action.

# 4.10.21.4 Constructing the entry list $S^{p62}$

An **entry list** is a list of <u>entries <sup>p627</sup></u>, typically representing the contents of a form. An **entry** is a tuple consisting of a **name** (a <u>scalar</u> <u>value string</u>) and a **value** (either a <u>scalar value string</u> or a <u>File</u> object).

To create an entry given a string name, a string or Blob object value, and optionally a scalar value string filename:

- 1. Set name to the result of converting name into a scalar value string.
- 2. If value is a string, then set value to the result of converting value into a scalar value string.
- 3. Otherwise:
  - 1. If *value* is not a File object, then set *value* to a new File object, representing the same bytes, whose <u>name</u> attribute value is "blob".
  - 2. If *filename* is given, then set *value* to a new **File** object, representing the same bytes, whose <u>name</u> attribute is *filename*.

Note

These operations will create a new File object if either filename is given or the passed Blob is not a File object. In those cases, the identity of the passed Blob object is not kept.

4. Return an entry  $p^{627}$  whose name  $p^{627}$  is name and whose value  $p^{627}$  is value.

To construct the entry list given a form, an optional submitter (default null), and an optional encoding (default UTE-8):

- 1. If form's constructing entry list  $p^{624}$  is true, then return null.
- 2. Set form's constructing entry list  $p^{624}$  to true.
- 3. Let *controls* be a list of all the <u>submittable elements</u><sup>p510</sup> whose <u>form owner</u><sup>p593</sup> is *form*, in tree order.
- 4. Let *entry list* be a new empty <u>entry list p627</u>.
- 5. For each element *field* in *controls*, in <u>tree order</u>:
  - 1. If any of the following are true:
    - field has a datalist<sup>p570</sup> element ancestor;
    - field is disabled<sup>p597</sup>;
    - *field* is a <u>button</u><sup>p510</sup> but it is not *submitter*;
    - field is an input<sup>p517</sup> element whose type<sup>p519</sup> attribute is in the Checkbox<sup>p538</sup> state and whose checkedness<sup>p593</sup> is false; or
    - field is an input<sup>p517</sup> element whose type<sup>p519</sup> attribute is in the Radio Button<sup>p539</sup> state and whose checkedness<sup>p593</sup> is false,

### then continue.

- 2. If the *field* element is an <u>input<sup>p517</sup></u> element whose <u>type<sup>p519</sup></u> attribute is in the <u>Image Button<sup>p543</sup></u> state, then:
  - 1. If the *field* element is not *submitter*, then <u>continue</u>.
  - 2. If the *field* element has a <u>name<sup>p595</sup></u> attribute specified and its value is not the empty string, let *name* be that value followed by U+002E (.). Otherwise, let *name* be the empty string.
  - 3. Let  $name_x$  be the concatenation of name and U+0078 (x).
  - 4. Let *namey* be the concatenation of *name* and U+0079 (y).
  - 5. Let (x, y) be the selected coordinate  $p^{544}$ .
  - 6. <u>Create an entry  $p627}$  with namex and x, and append it to entry list</u>.
  - 7. <u>Create an entry  $p^{627}$  with namey and y, and append it to entry list</u>.
  - 8. <u>Continue</u>.
- 3. If the *field* is a <u>form-associated custom element<sup>p755</sup></u>, then perform the <u>entry construction algorithm<sup>p769</sup></u> given *field* and *entry list*, then <u>continue</u>.
- 4. If either the *field* element does not have a <u>name<sup>p595</sup></u> attribute specified, or its <u>name<sup>p595</sup></u> attribute's value is the empty string, then <u>continue</u>.

- 5. Let *name* be the value of the *field* element's <u>name<sup>p595</sup></u> attribute.
- 6. If the *field* element is a <u>select<sup>p564</sup></u> element, then for each <u>option<sup>p572</sup></u> element in the <u>select<sup>p564</sup></u> element's <u>list of</u> options<sup>p565</sup> whose <u>selectedness<sup>p574</sup></u> is true and that is not <u>disabled<sup>p573</sup></u>, <u>create an entry<sup>p627</sup></u> with name and the <u>value<sup>p573</sup></u> of the <u>option<sup>p572</sup></u> element, and <u>append</u> it to *entry list*.
- Otherwise, if the *field* element is an <u>input<sup>p517</sup></u> element whose <u>type<sup>p519</sup></u> attribute is in the <u>Checkbox<sup>p538</sup></u> state or the <u>Radio Button<sup>p539</sup></u> state, then:
  - 1. If the *field* element has a <u>value<sup>p521</sup></u> attribute specified, then let *value* be the value of that attribute; otherwise, let *value* be the string "on".
  - 2. <u>Create an entry <sup>p627</sup></u> with name and value, and <u>append</u> it to entry list.
- 8. Otherwise, if the *field* element is an <u>input<sup>p517</sup></u> element whose <u>type<sup>p519</sup></u> attribute is in the <u>File Upload<sup>p540</sup></u> state, then:
  - If there are no <u>selected files<sup>p540</sup></u>, then <u>create an entry<sup>p627</sup></u> with *name* and a new <u>File</u> object with an empty name, <u>application/octet-stream</u> as type, and an empty body, and <u>append</u> it to *entry list*.
  - Otherwise, for each file in <u>selected files<sup>p540</sup></u>, <u>create an entry<sup>p627</sup></u> with *name* and a <u>File</u> object representing the file, and <u>append</u> it to *entry list*.
- Otherwise, if the *field* element is an <u>input<sup>p517</sup></u> element whose <u>type<sup>p519</sup></u> attribute is in the <u>Hidden<sup>p523</sup></u> state and *name* is an <u>ASCII case-insensitive</u> match for "<u>charset</u><u>p<sup>595</sup></u>":
  - 1. Let *charset* be the <u>name</u> of *encoding*.
  - 2. <u>Create an entry <sup>p627</sup></u> with name and charset, and <u>append</u> it to entry list.
- 10. Otherwise, create an entry <sup>p627</sup> with name and the value<sup>p593</sup> of the field element, and append it to entry list.
- If the element has a <u>dirname<sup>p596</sup></u> attribute, that attribute's value is not the empty string, and the element is an <u>auto-directionality form-associated element<sup>p159</sup></u>:
  - 1. Let *dirname* be the value of the element's <u>dirname<sup>p596</sup></u> attribute.
  - Let *dir* be the string "ltr" if <u>the directionality<sup>p158</sup></u> of the element is '<u>ltr<sup>p158</sup></u>', and "rtl" otherwise (i.e., when <u>the directionality<sup>p158</sup></u> of the element is '<u>rtl<sup>p158</sup></u>').
  - 3. <u>Create an entry <sup>p627</sup></u> with *dirname* and *dir*, and <u>append</u> it to *entry list*.
- 6. Let form data be a new FormData object associated with entry list.
- Fire an event named <u>formdata<sup>p1451</sup></u> at form using <u>FormDataEvent<sup>p631</sup></u>, with the <u>formData<sup>p632</sup></u> attribute initialized to form data and the <u>bubbles</u> attribute initialized to true.
- 8. Set form's constructing entry list  $p^{624}$  to false.
- 9. Return a <u>clone</u> of *entry list*.

## 4.10.21.5 Selecting a form submission encoding $\, \S^{p62}$

If the user agent is to **pick an encoding for a form**, it must run the following steps:

- 1. Let *encoding* be the <u>document's character encoding</u>.
- 2. If the form<sup>p510</sup> element has an accept-charset<sup>p511</sup> attribute, set encoding to the return value of running these substeps:
  - 1. Let *input* be the value of the <u>form<sup>p510</sup></u> element's <u>accept-charset<sup>p511</sup></u> attribute.
  - 2. Let candidate encoding labels be the result of splitting input on ASCII whitespace.
  - 3. Let *candidate encodings* be an empty list of <u>character encodings</u>.
  - 4. For each token in *candidate encoding labels* in turn (in the order in which they were found in *input*), <u>get an</u> <u>encoding</u> for the token and, if this does not result in failure, append the <u>encoding</u> to *candidate encodings*.
  - 5. If candidate encodings is empty, return UTF-8.

- 6. Return the first encoding in *candidate encodings*.
- 3. Return the result of <u>getting an output encoding</u> from *encoding*.

## 4.10.21.6 Converting an entry list to a list of name-value pairs §P63

The <u>application/x-www-form-urlencoded</u> and <u>text/plain<sup>p631</sup></u> encoding algorithms take a list of name-value pairs, where the values must be strings, rather than an <u>entry list<sup>p627</sup></u> where the value can be a <u>File</u>. The following algorithm performs the conversion.

# To convert to a list of name-value pairs an <u>entry list p627</u> entry list, run these steps:

- 1. Let *list* be an empty list of name-value pairs.
- 2. For each entry of entry list:
  - Let name be entry's name<sup>p627</sup>, with every occurrence of U+000D (CR) not followed by U+000A (LF), and every occurrence of U+000A (LF) not preceded by U+000D (CR), replaced by a string consisting of U+000D (CR) and U+000A (LF).
  - If entry's value<sup>p627</sup> is a File object, then let value be entry's value<sup>p627</sup>'s name. Otherwise, let value be entry's value<sup>p627</sup>.
  - Replace every occurrence of U+000D (CR) not followed by U+000A (LF), and every occurrence of U+000A (LF) not preceded by U+000D (CR), in *value*, by a string consisting of U+000D (CR) and U+000A (LF).
  - 4. <u>Append</u> to *list* a new name-value pair whose name is *name* and whose value is *value*.
- 3. Return list.

### 4.10.21.7 URL-encoded form data § P63

See URL for details on application/x-www-form-urlencoded. [URL]<sup>p1462</sup>

# 4.10.21.8 Multipart form data §P63

The multipart/form-data encoding algorithm, given an entry list per entry list and an encoding encoding, is as follows:

- 1. For each entry of entry list:
  - Replace every occurrence of U+000D (CR) not followed by U+000A (LF), and every occurrence of U+000A (LF) not preceded by U+000D (CR), in *entry*'s <u>name<sup>p627</sup></u>, by a string consisting of a U+000D (CR) and U+000A (LF).
  - If entry's value<sup>p627</sup> is not a File object, then replace every occurrence of U+000D (CR) not followed by U+000A (LF), and every occurrence of U+000A (LF) not preceded by U+000D (CR), in entry's value<sup>p627</sup>, by a string consisting of a U+000D (CR) and U+000A (LF).
- Return the byte sequence resulting from encoding the *entry list* using the rules described by RFC 7578, *Returning Values from Forms:* multipart/form-data, given the following conditions: [RFC7578]<sup>p1462</sup>
  - Each <u>entry <sup>p627</sup></u> in *entry list* is a *field*, the <u>name <sup>p627</sup></u> of the entry is the *field name* and the <u>value <sup>p627</sup></u> of the entry is the *field value*.
  - The order of parts must be the same as the order of fields in *entry list*. Multiple entries with the same name must be treated as distinct fields.
  - Field names, field values for non-file fields, and filenames for file fields, in the generated <u>multipart/form-data<sup>p1453</sup></u> resource must be set to the result of <u>encoding</u> the corresponding entry's name or value with *encoding*, converted to a byte sequence.
  - For field names and filenames for file fields, the result of the encoding in the previous bullet point must be escaped by replacing any 0x0A (LF) bytes with the byte sequence `%0A`, 0x0D (CR) with `%0D` and 0x22 (") with `%22`. The user agent must not perform any other escapes.

- The parts of the generated <u>multipart/form-data<sup>p1453</sup></u> resource that correspond to non-file fields must not have a <u>Content-Type<sup>p97</sup></u> header specified.
- The boundary used by the user agent in generating the return value of this algorithm is the multipart/form-data boundary string. (This value is used to generate the MIME type of the form submission payload generated by this algorithm.)

For details on how to interpret <u>multipart/form-data<sup>p1453</sup></u> payloads, see RFC 7578. [RFC7578]<sup>p1462</sup>

### 4.10.21.9 Plain text form data §P63

The **text/plain encoding algorithm**, given a list of name-value pairs, pairs, is as follows:

- 1. Let *result* be the empty string.
- 2. For each *pair* in *pairs*:
  - 1. Append *pair*'s name to *result*.
  - 2. Append a single U+003D EQUALS SIGN character (=) to result.
  - 3. Append *pair*'s value to *result*.
  - 4. Append a U+000D CARRIAGE RETURN (CR) U+000A LINE FEED (LF) character pair to result.
- 3. Return result.

Payloads using the <u>text/plain</u> format are intended to be human readable. They are not reliably interpretable by computer, as the format is ambiguous (for example, there is no way to distinguish a literal newline in a value from the newline at the end of the value).

# 4.10.21.10 The SubmitEvent<sup>p631</sup> interface §<sup>p63</sup>

```
IDL [Exposed=Window]
interface SubmitEvent : Event {
   constructor(DOMString type, optional SubmitEventInit eventInitDict = {});
   readonly attribute HTMLElement? submitter;
};
dictionary SubmitEventInit : EventInit {
   HTMLElement? submitter = null;
};
```

### For web developers (non-normative)

# event.submitter<sup>p631</sup>

Returns the element representing the <u>submit button  $p^{510}$ </u> that triggered the <u>form submission  $p^{623}$ </u>, or null if the submission was not triggered by a button.

The **submitter** attribute must return the value it was initialized to.

# 4.10.21.11 The FormDataEvent<sup>p631</sup> interface §<sup>p63</sup>

```
(IDL [Exposed=Window]
interface FormDataEvent : Event {
    constructor(DOMString type, FormDataEventInit eventInitDict);
    readonly attribute FormData formData;
};
```

```
dictionary FormDataEventInit : EventInit {
  required FormData formData;
};
```

# For web developers (non-normative)

# event.formData<sup>p632</sup>

Returns a **FormData** object representing names and values of elements associated to the target **form**<sup>p510</sup>. Operations on the **FormData** object will affect form data to be submitted.

The **formData** attribute must return the value it was initialized to. It represents a FormData object associated to the entry list<sup>p627</sup> that is constructed <sup>p628</sup> when the form<sup>p510</sup> is submitted.

# 4.10.22 Resetting a form $S^{p63}$

When a  $form^{p510}$  element form is **reset**, run these steps:

- Let *reset* be the result of <u>firing an event</u> named <u>reset<sup>p1452</sup></u> at *form*, with the <u>bubbles</u> and <u>cancelable</u> attributes initialized to true.
- 2. If reset is true, then invoke the reset algorithm  $p^{632}$  of each resettable element  $p^{510}$  whose form owner  $p^{593}$  is form.

Each <u>resettable element<sup>p510</sup></u> defines its own **reset algorithm**. Changes made to form controls as part of these algorithms do not count as changes caused by the user (and thus, e.g., do not cause <u>input</u> events to fire).

# 4.11 Interactive elements $S^{p63}$

.11.1 The details element § <sup>p63</sup>	
Categories <sup>p144</sup> :	
Flow content <sup>p147</sup> .	
Interactive content <sup>p148</sup> .	
Palpable content <sup>p148</sup> .	
Contexts in which this element can be used <sup>p144</sup> :	
Where <u>flow content<sup>p147</sup></u> is expected.	
Content model <sup>p144</sup> :	
One summary p639 element followed by flow content p147.	
Tag omission in text/html <sup>p144</sup> :	
Neither tag is omissible.	
Content attributes <sup>p144</sup> :	
Global attributes <sup>p152</sup>	
name <sup>p633</sup> — Name of group of mutually-exclusive details <sup>p632</sup> elements	
open <sup>p633</sup> — Whether the details are visible	
Accessibility considerations <sup>p145</sup> :	
For authors.	
For implementers.	
DOM interface <sup>p145</sup> :	
[IDL [Exposed=Window]	
interface HTMLDetailsElement : HTMLElement {	
[HTMLConstructor] constructor();	

The <u>details<sup>p632</sup></u> element <u>represents<sup>p139</sup></u> a disclosure widget from which the user can obtain additional information or controls.

## Note

As with all HTML elements, it is not conforming to use the details<sup>p632</sup> element when attempting to represent another type of control. For example, tab widgets and menu widgets are not disclosure widgets, so abusing the details<sup>p632</sup> element to implement these patterns is incorrect.

### Note

The details<sup>p632</sup> element is not appropriate for footnotes. Please see <u>the section on footnotes</u><sup>p774</sup> for details on how to mark up footnotes.

The first summary  $p^{639}$  element child of the element, if any, represents  $p^{139}$  the summary or legend of the details. If there is no child summary  $p^{639}$  element, the user agent should provide its own legend (e.g. "Details").

The rest of the element's contents represents<sup>p139</sup> the additional information or controls.

The name content attribute gives the name of the group of related <u>details<sup>p632</sup></u> elements that the element is a member of. Opening one member of this group causes other members of the group to close. If the attribute is specified, its value must not be the empty string.

Before using this feature, authors should consider whether this grouping of related <u>details<sup>p632</sup></u> elements into an exclusive accordion is helpful or harmful to to users. While using an exclusive accordion can reduce the maximum amount of space that a set of content can occupy, it can also frustrate users who have to open many items to find what they want or users who want to look at the contents of multiple items at the same time.

A document must not contain more than one <u>details</u><sup>p632</sup> element in the same <u>details name group</u><sup>p634</sup> that has the <u>open</u><sup>p633</sup> attribute present. Authors must not use script to add <u>details</u><sup>p632</sup> elements to a document in a way that would cause a <u>details name group</u><sup>p634</sup> to have more than one <u>details</u><sup>p632</sup> element with the <u>open</u><sup>p633</sup> attribute present.

# Note

The group of elements that is created by a common <u>name<sup>p633</sup></u> attribute is exclusive, meaning that at most one of the <u>details<sup>p632</sup></u> elements can be open at once. While this exclusivity is enforced by user agents, the resulting enforcement immediately changes the <u>open<sup>p633</sup></u> attributes in the markup. This requirement on authors forbids such misleading markup.

A document must not contain a <u>details</u> element that is a descendant of another <u>details</u> element in the same <u>details</u> name group  $p^{634}$ .

Documents that use the name  $p^{633}$  attribute to group multiple related details  $p^{632}$  elements should keep those related elements together in a containing element (such as a section  $p^{206}$  element or article  $p^{203}$  element). When it makes sense for the group to be introduced with a heading, authors should put that heading in a heading  $p^{221}$  element at the start of the containing element.

### Note

Visually and programmatically grouping related elements together can be important for accessible user experiences. This can help users understand the relationship between such elements. When related elements are in disparate sections of a web page rather than being grouped, the elements' relationships to each other can be less discoverable or understandable.

The open content attribute is a <u>boolean attribute<sup>p73</sup></u>. If present, it indicates that both the summary and the additional information is to be shown to the user. If the attribute is absent, only the summary is to be shown.

When the element is created, if the attribute is absent, the additional information should be hidden; if the attribute is present, that information should be shown. Subsequently, if the attribute is removed, then the information should be hidden; if the attribute is added, the information should be shown.

The user agent should allow the user to request that the additional information be shown or hidden. To honor a request for the details to be shown, the user agent must set the open<sup>p633</sup> attribute on the element to the empty string. To honor a request for the information to be hidden, the user agent must remove the open<sup>p633</sup> attribute from the element.

# Note

This ability to request that additional information be shown or hidden may simply be the <u>activation behavior</u> of the appropriate <u>summary<sup>p639</sup></u> element, in the case such an element exists. However, if no such element exists, user agents can still provide this ability through some other user interface affordance.

The **details name group** that contains a <u>details<sup>p632</sup></u> element *a* also contains all the other <u>details<sup>p632</sup></u> elements *b* that fulfill all of the following conditions:

- Both *a* and *b* are in the same tree.
- They both have a <u>name<sup>p633</sup></u> attribute, their <u>name<sup>p633</sup></u> attributes are not the empty string, and the value of *a*'s <u>name<sup>p633</sup></u> attribute equals the value of *b*'s <u>name<sup>p633</sup></u> attribute.

Every details<sup>p632</sup> element has a details toggle task tracker, which is a toggle task tracker<sup>p827</sup> or null, initially null.

The following <u>attribute change steps</u>, given *element*, *localName*, *oldValue*, *value*, and *namespace*, are used for all <u>details</u><sup>p632</sup> elements:

- 1. If *namespace* is not null, then return.
- 2. If localName is name p633, then ensure details exclusivity by closing the given element if needed p635 given element.
- 3. If *localName* is <u>open<sup>p633</sup></u>, then:
  - If one of *oldValue* or *value* is null and the other is not null, run the following steps, which are known as the **details** notification task steps, for this <u>details</u><sup>p632</sup> element:

### Note

When the open<sup>p633</sup> attribute is toggled several times in succession, the resulting tasks essentially get coalesced so that only one event is fired.

- If oldValue is null, <u>queue a details toggle event task<sup>p634</sup></u> given the <u>details<sup>p632</sup></u> element, "closed", and "open".
- 2. Otherwise, <u>queue a details toggle event task <sup>p634</sup></u> given the <u>details <sup>p632</sup></u> element, "open", and "closed".
- If oldValue is null and value is not null, then ensure details exclusivity by closing other elements if needed p635 given element.

The details<sup>p632</sup> HTML element insertion steps<sup>p45</sup>, given *insertedNode*, are:

1. Ensure details exclusivity by closing the given element if needed<sup>p635</sup> given insertedNode.

## Note

To be clear, these attribute change and insertion steps also run when an attribute or element is inserted via the parser.

To **queue a details toggle event task** given a <u>details</u><sup>p632</sup> element *element*, a string *oldState*, and a string *newState*:

- 1. If *element*'s <u>details toggle task tracker<sup>p634</sup></u> is not null, then:
  - 1. Set oldState to element's details toggle task tracker<sup>p634</sup>'s old state<sup>p827</sup>.
  - 2. Remove element's details toggle task tracker<sup>p634</sup>'s task<sup>p827</sup> from its task queue<sup>p1105</sup>.
  - 3. Set *element*'s <u>details toggle task tracker<sup>p634</sup></u> to null.
- 2. <u>Queue an element task <sup>p1107</sup></u> given the <u>DOM manipulation task source <sup>p1115</sup></u> and *element* to run the following steps:
  - 1. <u>Fire an event named toggle<sup>p1452</sup></u> at *element*, using <u>ToggleEvent<sup>p827</sup></u>, with the <u>oldState<sup>p827</sup></u> attribute initialized to *oldState* and the <u>newState<sup>p827</sup></u> attribute initialized to *newState*.
  - 2. Set *element*'s <u>details toggle task tracker<sup>p634</sup></u> to null.
- 3. Set *element*'s <u>details toggle task tracker<sup>p634</sup></u> to a struct with <u>task<sup>p827</sup></u> set to the just-queued <u>task<sup>p1105</sup></u> and <u>old state<sup>p827</sup></u> set to *oldState*.

# To ensure details exclusivity by closing other elements if needed given a details p632 element element:

- 1. Assert: element has an open<sup>p633</sup> attribute.
- 2. If *element* does not have a <u>name<sup>p633</sup></u> attribute, or its <u>name<sup>p633</sup></u> attribute is the empty string, then return.
- 3. Let *document* be *element*'s <u>node document</u>.
- 4. Let *oldFlag* be the value of *document*'s <u>fire mutation events flag</u><sup>p129</sup>.
- 5. Set *document*'s <u>fire mutation events flag</u><sup>p129</sup> to false.
- Let groupMembers be a list of elements, containing all elements in element's <u>details name group<sup>p634</sup></u> except for element, in <u>tree order</u>.
- 7. For each element otherElement of groupMembers:
  - 1. If the <u>open<sup>p633</sup></u> attribute is set on *otherElement*, then:
    - 1. Assert: otherElement is the only element in groupMembers that has the open<sup>p633</sup> attribute set.
    - 2. <u>Remove</u> the <u>open  $p^{633}$  attribute on *otherElement*.</u>
    - 3. Break.
- 8. Set *document*'s <u>fire mutation events flag</u><sup>p129</sup> to *oldFlag*.

# To ensure details exclusivity by closing the given element if needed given a details p632 element element:

- 1. If *element* does not have an <u>open<sup>p633</sup></u> attribute, then return.
- 2. If *element* does not have a <u>name<sup>p633</sup></u> attribute, or its <u>name<sup>p633</sup></u> attribute is the empty string, then return.
- 3. Let *document* be *element*'s <u>node document</u>.
- 4. Let *oldFlag* be the value of *document*'s fire mutation events flag<sup>p129</sup>.
- 5. Set *document*'s <u>fire mutation events flag</u><sup>p129</sup> to false.
- Let groupMembers be a list of elements, containing all elements in element's details name group<sup>p634</sup> except for element, in tree order.
- 7. For each element otherElement of groupMembers:
  - 1. If the open<sup>p633</sup> attribute is set on *otherElement*, then:
    - 1. <u>Remove</u> the <u>open<sup>p633</sup></u> attribute on *element*.
    - 2. Break.
- 8. Set *document*'s <u>fire mutation events flag</u><sup>p129</sup> to *oldFlag*.

The name and open IDL attributes must reflect<sup>p102</sup> the respective content attributes of the same name.

The **ancestor details revealing algorithm** is to run the following steps on *currentNode*:

- 1. While *currentNode* has a parent node within the <u>flat tree</u>:
  - 1. If *currentNode* is slotted into the second slot of a <u>details</u><sup>p632</sup> element:
    - 1. Set *currentNode* to the <u>details<sup>p632</sup></u> element which *currentNode* is slotted into.
    - If the <u>open<sup>p633</sup></u> attribute is not set on *currentNode*, then <u>set</u> the <u>open<sup>p633</sup></u> attribute on *currentNode* to the empty string.
  - 2. Otherwise, set *currentNode* to the parent node of *currentNode* within the <u>flat tree</u>.

### Example

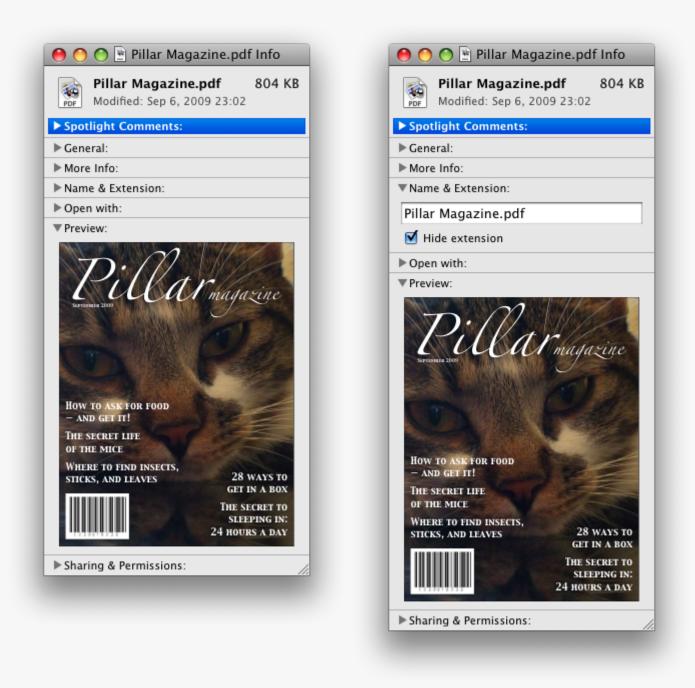
The following example shows the <u>details</u><sup>p632</sup> element being used to hide technical details in a progress report.

## Example

The following shows how a details<sup>p632</sup> element can be used to hide some controls by default:

```
<details>
<summary><label for=fn>Name & Extension:</label></summary>
<input type=text id=fn name=fn value="Pillar Magazine.pdf">
<label><input type=checkbox name=ext checked> Hide extension</label>
</details>
```

One could use this in conjunction with other <u>details<sup>p632</sup></u> in a list to allow the user to collapse a set of fields down to a small set of headings, with the ability to open each one.



In these examples, the summary really just summarizes what the controls can change, and not the actual values, which is less than ideal.

## Example

The following example shows the name<sup>p633</sup> attribute of the details<sup>p632</sup> element being used to create an exclusive accordion, a set of details<sup>p632</sup> elements where a user action to open one details<sup>p632</sup> element causes any open details<sup>p632</sup> to close.

```
<section class="characteristics">
  <details name="frame-characteristics">
    <summary>Material</summary>
    The picture frame is made of solid oak wood.
    </details>
    <details name="frame-characteristics">
        <summary>Size</summary>
        The picture frame fits a photo 40cm tall and 30cm wide.
```

```
The frame is 45cm tall, 35cm wide, and 2cm thick.
</details>
<details name="frame-characteristics">
<summary>Color</summary>
The picture frame is available in its natural wood
color, or with black stain.
</details>
</section>
```

### Example

The following example shows what happens when the <u>open<sup>p633</sup></u> attribute is set on a <u>details<sup>p632</sup></u> element that is part of a set of elements using the <u>name<sup>p633</sup></u> attribute to create an exclusive accordion.

Given the initial markup:

```
<section class="characteristics">
  <details name="frame-characteristics" id="d1" open>...</details>
  <details name="frame-characteristics" id="d2">...</details>
  <details name="frame-characteristics" id="d3">...</details>
  </section>
```

and the script:

document.getElementById("d2").setAttribute("open", "");

then the resulting tree after the script executes will be equivalent to the markup:

```
<section class="characteristics">
  <details name="frame-characteristics" id="d1">...</details>
  <details name="frame-characteristics" id="d2" open>...</details>
  <details name="frame-characteristics" id="d3">...</details>
  </section>
```

because setting the <u>open<sup>p633</sup></u> attribute on d2 removes it from d1.

The same happens when the user activates the summary  $p^{639}$  element inside of d2.

### Example

Because the open<sup>p633</sup> attribute is added and removed automatically as the user interacts with the control, it can be used in CSS to style the element differently based on its state. Here, a style sheet is used to animate the color of the summary when the element is opened or closed:

```
<style>
details > summary { transition: color 1s; color: black; }
details[open] > summary { color: red; }
</style>
<details>
<summary>Automated Status: Operational</summary>
Velocity: 12m/s
Direction: North
</details>
```

## 4.11.2 The summary element §P63

#### Categories<sup>p144</sup>:

None.

#### Contexts in which this element can be used<sup>p144</sup>:

As the <u>first child</u> of a <u>details</u><sup>p632</sup> element.

#### **Content model**<sup>p144</sup>:

Phrasing content<sup>p148</sup>, optionally intermixed with heading content<sup>p147</sup>.

# Tag omission in text/html<sup>p144</sup>:

Neither tag is omissible.

### Content attributes<sup>p144</sup>:

<u>Global attributes</u><sup>p152</sup>

#### Accessibility considerations<sup>p145</sup>:

For authors. For implementers.

# DOM interface<sup>p145</sup>:

Uses <u>HTMLElement<sup>p140</sup></u>.

The <u>summary</u><sup>p639</sup> element <u>represents</u><sup>p139</sup> a summary, caption, or legend for the rest of the contents of the <u>summary</u><sup>p639</sup> element's parent <u>details</u><sup>p632</sup> element, if any.

A summary performance of the second s

- 1. If this <u>summary <sup>p639</sup></u> element has no parent, then return false.
- 2. Let *parent* be this <u>summary</u><sup>p639</sup> element's parent.
- 3. If *parent* is not a <u>details  $p^{632}$  element</u>, then return false.
- 4. If *parent*'s first <u>summary<sup>p639</sup></u> element child is not this <u>summary<sup>p639</sup></u> element, then return false.
- 5. Return true.

The <u>activation behavior</u> of <u>summary</u><sup>p639</sup> elements is to run the following steps:

- 1. If this <u>summary <sup>p639</sup></u> element is not the <u>summary for its parent details <sup>p639</sup></u>, then return.
- 2. Let *parent* be this <u>summary</u><sup>p639</sup> element's parent.
- 3. If the open<sup>p633</sup> attribute is present on parent, then remove it. Otherwise, set parent's open<sup>p633</sup> attribute to the empty string.

## Note

This will then run the details notification task steps<sup>p634</sup>.

# 4.11.3 Commands $S^{p63}$

# 4.11.3.1 Facets §<sup>p63</sup>

A **command** is the abstraction behind menu items, buttons, and links. Once a command is defined, other parts of the interface can refer to the same command, allowing many access points to a single feature to share facets such as the <u>Disabled State <sup>p640</sup></u>.

Commands are defined to have the following facets:

## Label

The name of the command as seen by the user.

### Access Key

A key combination selected by the user agent that triggers the command. A command might not have an Access Key.

### Hidden State

Whether the command is hidden or not (basically, whether it should be shown in menus).

### **Disabled State**

Whether the command is relevant and can be triggered or not.

#### Action

The actual effect that triggering the command will have. This could be a scripted event handler, a <u>URL</u> to which to <u>navigate<sup>p1003</sup></u>, or a form submission.

User agents may expose the <u>commands</u><sup>p639</sup> that match the following criteria:

- The <u>Hidden State <sup>p640</sup></u> facet is false (visible)
- The element is in a document with a non-null browsing context<sup>p988</sup>.
- Neither the element nor any of its ancestors has a hidden p818 attribute specified.

User agents are encouraged to do this especially for commands that have <u>Access Keys<sup>p639</sup></u>, as a way to advertise those keys to the user.

### Example

For example, such commands could be listed in the user agent's menu bar.

### 4.11.3.2 Using the a element to define a command §p64

An  $a^{p254}$  element with an <u>href</u><sup>p299</sup> attribute <u>defines a command</u><sup>p639</sup>.

The Label<sup>p639</sup> of the command is the element's <u>descendant text content</u>.

The Access Key<sup>p845</sup>, if any.

The <u>Hidden State<sup>p640</sup></u> of the command is true (hidden) if the element has a <u>hidden<sup>p818</sup></u> attribute, and false otherwise.

The Disabled State<sup>p640</sup> facet of the command is true if the element or one of its ancestors is inert<sup>p821</sup>, and false otherwise.

The <u>Action <sup>p640</sup></u> of the command is to <u>fire a click event <sup>p1129</sup></u> at the element.

## 4.11.3.3 Using the button element to define a command §P64

A <u>button</u><sup>p561</sup> element always <u>defines a command</u><sup>p639</sup>.

The Label<sup>p639</sup>, Access Key<sup>p639</sup>, Hidden State<sup>p640</sup>, and Action<sup>p640</sup> facets of the command are determined as for a elements<sup>p640</sup> (see the previous section).

The <u>Disabled State<sup>p640</sup></u> of the command is true if the element or one of its ancestors is <u>inert<sup>p821</sup></u>, or if the element's <u>disabled<sup>p597</sup></u> state is set, and false otherwise.

## 4.11.3.4 Using the input element to define a command §P64

An <u>input<sup>p517</sup></u> element whose <u>type<sup>p519</sup></u> attribute is in one of the <u>Submit Button<sup>p542</sup></u>, <u>Reset Button<sup>p545</sup></u>, <u>Image Button<sup>p543</sup></u>, <u>Button<sup>p543</sup></u>, <u>Button<sup>p545</sup></u>, <u>Radio</u> Button<sup>p539</sup>, or <u>Checkbox<sup>p538</sup></u> states defines a command<sup>p639</sup>.

The Label<sup>p639</sup> of the command is determined as follows:

If the type<sup>p519</sup> attribute is in one of the Submit Button<sup>p542</sup>, Reset Button<sup>p545</sup>, Image Button<sup>p543</sup>, or Button<sup>p545</sup> states, then the Label<sup>p639</sup> is the string given by the value<sup>p521</sup> attribute, if any, and a UA-dependent, locale-dependent value that the UA uses to label the button itself if the attribute is absent.

- Otherwise, if the element is a labeled control<sup>p515</sup>, then the Label<sup>p639</sup> is the descendant text content of the first label<sup>p514</sup> element in tree order whose labeled control<sup>p515</sup> is the element in question. (In JavaScript terms, this is given by element.labels[0].textContent.)
- Otherwise, if the <u>value<sup>p521</sup></u> attribute is present, then the <u>Label<sup>p639</sup></u> is the value of that attribute.
- Otherwise, the Label<sup>p639</sup> is the empty string.

### Note

Even though the <u>value<sup>p521</sup></u> attribute on <u>input<sup>p517</sup></u> elements in the <u>Image Button<sup>p543</sup></u> state is non-conformant, the attribute can still contribute to the <u>Label<sup>p639</sup></u> determination, if it is present and the Image Button's <u>alt<sup>p543</sup></u> attribute is missing.

The Access Key<sup>p639</sup> of the command is the element's assigned access key<sup>p845</sup>, if any.

The <u>Hidden State<sup>p640</sup></u> of the command is true (hidden) if the element has a <u>hidden<sup>p818</sup></u> attribute, and false otherwise.

The <u>Disabled State<sup>p640</sup></u> of the command is true if the element or one of its ancestors is <u>inert<sup>p821</sup></u>, or if the element's <u>disabled<sup>p597</sup></u> state is set, and false otherwise.

The <u>Action <sup>p640</sup></u> of the command is to <u>fire a click event <sup>p1129</sup></u> at the element.

# 4.11.3.5 Using the option element to define a command $\, \$^{{}_{P^{64}}}$

An <u>option<sup>p572</sup></u> element with an ancestor <u>select<sup>p564</sup></u> element and either no <u>value<sup>p573</sup></u> attribute or a <u>value<sup>p573</sup></u> attribute that is not the empty string <u>defines a command<sup>p639</sup></u>.

The Label<sup>p639</sup> of the command is the value of the option<sup>p572</sup> element's label<sup>p573</sup> attribute, if there is one, or else the option<sup>p572</sup> element's descendant text content, with ASCII whitespace stripped and collapsed.

The Access Key<sup>p639</sup> of the command is the element's assigned access key<sup>p845</sup>, if any.

The <u>Hidden State<sup>p640</sup></u> of the command is true (hidden) if the element has a <u>hidden<sup>p818</sup></u> attribute, and false otherwise.

The Disabled State  $p^{640}$  of the command is true if the element is disabled  $p^{573}$ , or if its nearest ancestor select  $p^{564}$  element is disabled  $p^{597}$ , or if it or one of its ancestors is inert  $p^{821}$ , and false otherwise.

If the <u>option<sup>p572</sup></u>'s nearest ancestor <u>select<sup>p564</sup></u> element has a <u>multiple<sup>p565</sup></u> attribute, the <u>Action<sup>p640</sup></u> of the command is to <u>toggle<sup>p566</sup></u> the <u>option<sup>p572</sup></u> element. Otherwise, the <u>Action<sup>p640</sup></u> is to <u>pick<sup>p565</sup></u> the <u>option<sup>p572</sup></u> element.

# 4.11.3.6 Using the accesskey attribute on a legend element to define a command Sp64

A <u>legend<sup>p592</sup></u> element <u>defines a command<sup>p639</sup></u> if all of the following are true:

- It has an <u>assigned access key<sup>p845</sup></u>.
- It is a child of a <u>fieldset <sup>p589</sup></u> element.
- Its parent has a descendant that <u>defines a command<sup>p639</sup></u> that is neither a <u>label<sup>p514</sup></u> element nor a <u>legend<sup>p592</sup></u> element. This element, if it exists, is **the legend element's accesskey delegatee**.

The Label<sup>p639</sup> of the command is the element's <u>descendant text content</u>.

The Access Key<sup>p639</sup> of the command is the element's assigned access key<sup>p845</sup>.

The Hidden State<sup>p640</sup>, Disabled State<sup>p640</sup></sup>, and Action<sup>p640</sup> facets of the command are the same as the respective facets of the legend element's accesskey delegatee<sup>p641</sup>.

## Example

In this example, the legend<sup>p592</sup> element specifies an accesskey<sup>p844</sup>, which, when activated, will delegate to the input<sup>p517</sup> element

inside the <u>legend</u><sup>p592</sup> element.

```
<fieldset>
<legend accesskey=p>
<label>I want <input name=pizza type=number step=1 value=1 min=0>
pizza(s) with these toppings</label>
</legend>
<label><input name=pizza-cheese type=checkbox checked> Cheese</label>
<label><input name=pizza-ham type=checkbox checked> Ham</label>
<label><input name=pizza-pineapple type=checkbox> Pineapple</label>
</fieldset>
```

### 4.11.3.7 Using the accesskey attribute to define a command on other elements §P64

An element that has an assigned access key<sup>p845</sup> defines a command<sup>p639</sup>.

If one of the earlier sections that define elements that define commands<sup>p639</sup></sup> define that this element defines a command<sup><math>p639</sup></sup>, then that section applies to this element, and this section does not. Otherwise, this section applies to that element.</sup></sup>

The Label<sup>p639</sup> of the command depends on the element. If the element is a <u>labeled control<sup>p515</sup></u>, the <u>descendant text content</u> of the first <u>label<sup>p514</sup></u> element in <u>tree order</u> whose <u>labeled control<sup>p515</sup></u> is the element in question is the <u>Label<sup>p639</sup></u> (in JavaScript terms, this is given by *element*.labels[0].textContent). Otherwise, the <u>Label<sup>p639</sup></u> is the element's <u>descendant text content</u>.

The Access Key  $p^{039}$  of the command is the element's assigned access key  $p^{045}$ .

The Hidden State<sup>p640</sup> of the command is true (hidden) if the element has a hidden<sup>p818</sup> attribute, and false otherwise.

The <u>Disabled State<sup>p640</sup></u> of the command is true if the element or one of its ancestors is <u>inert<sup>p821</sup></u>, and false otherwise.

The  $Action^{p640}$  of the command is to run the following steps:

- 1. Run the focusing steps  $p^{836}$  for the element.
- 2. Fire a click event<sup>p1129</sup> at the element.

## 4.11.4 The dialog element §<sup>p64</sup>

2	
Categories <sup>p144</sup> :	
Flow content <sup>p147</sup> .	
Contexts in which this element can be used <sup>p144</sup> :	
Where <u>flow content p147</u> is expected.	
Content model <sup>p144</sup> :	
Flow content <sup>p147</sup> .	
Tag omission in text/html <sup>p144</sup> :	
Neither tag is omissible.	
Content attributes <sup>p144</sup> :	
Global attributes <sup>p152</sup>	
open <sup>p644</sup> — Whether the dialog box is showing	
Accessibility considerations <sup>p145</sup> :	
For authors.	
For implementers.	

## DOM interface<sup>p145</sup>:

```
[IDL [Exposed=Window]
interface HTMLDialogElement : HTMLElement {
   [HTMLConstructor] constructor();
   [CEReactions] attribute boolean open;
   attribute DOMString returnValue;
   [CEReactions] undefined show();
   [CEReactions] undefined showModal();
   [CEReactions] undefined close(optional DOMString returnValue);
  };
```

The <u>dialog</u><sup>p642</sup> element represents a transitory part of an application, in the form of a small window ("dialog box"), which the user interacts with to perform a task or gather information. Once the user is done, the dialog can be automatically closed by the application, or manually closed by the user.

Especially for modal dialogs, which are a familiar pattern across all types of applications, authors should work to ensure that dialogs in their web applications behave in a way that is familiar to users of non-web applications.

#### Note

As with all HTML elements, it is not conforming to use the dialog<sup>p642</sup> element when attempting to represent another type of control. For example, context menus, tooltips, and popup listboxes are not dialog boxes, so abusing the dialog<sup>p642</sup> element to implement these patterns is incorrect.

An important part of user-facing dialog behavior is the placement of initial focus. The <u>dialog focusing steps</u><sup>p645</sup> attempt to pick a good candidate for initial focus when a dialog is shown, but might not be a substitute for authors carefully thinking through the correct choice to match user expectations for a specific dialog. As such, authors should use the <u>autofocus</u><sup>p842</sup> attribute on the descendant element of the dialog that the user is expected to immediately interact with after the dialog opens. If there is no such element, then authors should use the <u>autofocus</u><sup>p842</sup> attribute on the <u>dialog</u><sup>p642</sup> element itself.

### Example

In the following example, a dialog is used for editing the details of a product in an inventory management web application.

```
<dialog>
    <label>Product Number <input type="text" readonly></label>
    <label>Product Name <input type="text" autofocus></label>
</dialog>
```

If the <u>autofocus<sup>p842</sup></u> attribute was not present, the Product Number field would have been focused by the dialog focusing steps. Although that is reasonable behavior, the author determined that the more relevant field to focus was the Product Name field, as the Product Number field is readonly and expects no user input. So, the author used autofocus to override the default.

Even if the author wants to focus the Product Number field by default, they are best off explicitly specifying that by using autofocus on that <u>input<sup>p517</sup></u> element. This makes the intent obvious to future readers of the code, and ensures the code stays robust in the face of future updates. (For example, if another developer added a close button, and positioned it in the node tree before the Product Number field).

Another important aspect of user behavior is whether dialogs are scrollable or not. In some cases, overflow (and thus scrollability) cannot be avoided, e.g., when it is caused by the user's high text zoom settings. But in general, scrollable dialogs are not expected by users. Adding large text nodes directly to dialog elements is particularly bad as this is likely to cause the dialog element itself to overflow. Authors are best off avoiding them.

#### Example

The following terms of service dialog respects the above suggestions.

```
<dialog style="height: 80vh;">
    <div style="overflow: auto; height: 60vh;" autofocus>
        By placing an order via this Web site on the first day of the fourth month of the year
```

```
2010 Anno Domini, you agree to grant Us a non-transferable option to claim, for now and for
ever more, your immortal soul.
Should We wish to exercise this option, you agree to surrender your immortal soul,
and any claim you may have on it, within 5 (five) working days of receiving written
notification from this site or one of its duly authorized minions.
<!-- ... etc., with many more <p> elements ... -->
</div>
<form method="dialog">
<button type="submit" value="agree">Agree</button>
<button type="submit" value="agree">Disagree</button>
</form>
</dialog>
```

Note how the <u>dialog focusing steps  $p^{645}$ </u> would have picked the scrollable <u>div  $p^{253}$ </u> element by default, but similarly to the previous example, we have placed <u>autofocus  $p^{842}$ </u> on the <u>div  $p^{253}$ </u> so as to be more explicit and robust against future changes.

In contrast, if the  $p^{p226}$  elements expressing the terms of service did not have such a wrapper div  $p^{p23}$  element, then the dialog  $p^{642}$  itself would become scrollable, violating the above advice. Furthermore, in the absence of any autofocus  $p^{842}$  attribute, such a markup pattern would have violated the above advice and tripped up the dialog focusing steps  $p^{645}$ 's default behavior, and caused focus to jump to the Agree button  $p^{561}$ , which is a bad user experience.

The open attribute is a <u>boolean attribute<sup>p73</sup></u>. When specified, it indicates that the <u>dialog<sup>p642</sup></u> element is active and that the user can interact with it.

A <u>dialog<sup>p642</sup></u> element without an <u>open<sup>p644</sup></u> attribute specified should not be shown to the user. This requirement may be implemented indirectly through the style layer. For example, user agents that <u>support the suggested default rendering<sup>p48</sup></u> implement this requirement using the CSS rules described in the <u>Rendering section<sup>p1369</sup></u>.

#### Note

Removing the open<sup>p644</sup> attribute will usually hide the dialog. However, doing so has a number of strange additional consequences:

- The <u>close<sup>p1451</sup></u> event will not be fired.
- The <u>close()</u><sup>p646</sup> method, and any <u>close requests</u><sup>p856</sup>, will no longer be able to close the dialog.
- If the dialog was shown using its <u>showModal()</u><sup>p645</sup> method, the <u>Document<sup>p128</sup></u> will still be <u>blocked<sup>p822</sup></u>.

For these reasons, it is generally better to never remove the <u>open<sup>p644</sup></u> attribute manually. Instead, use the <u>close()<sup>p646</sup></u> method to close the dialog, or the <u>hidden<sup>p818</sup></u> attribute to hide it.

The <u>tabindex  $p^{832}$ </u> attribute must not be specified on <u>dialog  $p^{642}$ </u> elements.

#### For web developers (non-normative)

# $dialog.\underline{show}^{p644}()$

Displays the **dialog**<sup>p642</sup> element.

# dialog.showModal<sup>p645</sup>()

Displays the dialog<sup>p642</sup> element and makes it the top-most modal dialog.

This method honors the <u>autofocus<sup>p842</sup></u> attribute.

# dialog.close<sup>p646</sup>([ result ])

Closes the <u>dialog <sup>p642</sup></u> element.

The argument, if provided, provides a return value.

# dialog.returnValue<sup>p646</sup> [ = result ]

Returns the  $dialog^{p642}$ 's return value.

Can be set, to update the return value.

The **show()** method steps are:

- 1. If this has an open  $p^{644}$  attribute and the is modal  $p^{647}$  flag of this is false, then return.
- 2. If this has an open p644 attribute, then throw an "InvalidStateError" DOMException.
- 3. Add an <u>open  $p^{644}$  attribute to this</u>, whose value is the empty string.
- 4. Set this's previously focused element<sup>p647</sup> to the focused<sup>p830</sup> element.
- 5. Let *hideUntil* be the result of running topmost popover ancestor<sup>p884</sup> given this, null, and false.
- 6. If *hideUntil* is null, then set *hideUntil* to this's node document.
- 7. Run hide all popovers until<sup>p883</sup> given hideUntil, false, and true.
- 8. Run the <u>dialog focusing steps<sup>p645</sup></u> given this.

### The **showModal()** method steps are:

- 1. If this has an open  $p^{p644}$  attribute and the is modal  $p^{p647}$  flag of this is true, then return.
- 2. If this has an open<sup>p644</sup> attribute, then throw an <u>"InvalidStateError" DOMException</u>.
- 3. If this is not connected, then throw an "InvalidStateError" DOMException.
- 4. If this is in the popover showing state<sup>p880</sup>, then throw an <u>"InvalidStateError" DOMException</u>.
- 5. Add an <u>open  $p^{644}$  attribute to this</u>, whose value is the empty string.
- 6. Set the is modal<sup>p647</sup> flag of this to true.
- 7. Let this's node document be blocked by the modal dialog<sup>p822</sup> this.

### Note

This will cause the <u>focused area of the document<sup>p830</sup></u> to become <u>inert<sup>p821</sup></u> (unless that currently focused area is a <u>shadow-including descendant</u> of subject). In such cases, the <u>focused area of the document<sup>p830</sup></u> will soon be <u>reset<sup>p1111</sup></u> to the <u>viewport</u>. In a couple steps we will attempt to find a better candidate to focus.

- 8. If this's node document's top layer does not already contain this, then add an element to the top layer given this.
- 9. Set this's close watcher  $p^{647}$  to the result of establishing a close watcher  $p^{858}$  given this's relevant global object  $p^{1071}$ , with:
  - cancelAction<sup>p858</sup> given canPreventClose being to return the result of firing an event named cancel<sup>p1451</sup> at this, with the cancelable attribute initialized to canPreventClose.
  - <u>closeAction<sup>p858</sup></u> being to <u>close the dialog<sup>p646</sup></u> given <u>this</u> and null.
- 10. Set this's previously focused element  $p^{647}$  to the focused  $p^{830}$  element.
- 11. Let *hideUntil* be the result of running topmost popover ancestor<sup>p884</sup> given this, null, and false.
- 12. If *hideUntil* is null, then set *hideUntil* to this's node document.
- 13. Run hide all popovers until<sup>p883</sup> given hideUntil, false, and true.
- 14. Run the dialog focusing steps  $p^{645}$  given this.

The **dialog focusing steps**, given a <u>dialog <sup>p642</sup></u> element *subject*, are as follows:

- 1. Let *control* be null.
- 2. If subject has the autofocus <sup>p842</sup> attribute, then set control to subject.
- 3. If *control* is null, then set *control* to the <u>focus delegate <sup>p835</sup></u> of *subject*.
- 4. If *control* is null, then set *control* to *subject*.
- 5. Run the <u>focusing steps  $^{p836}$ </u> for *control*.

Note

If control is not focusable<sup>p831</sup>, this will do nothing. This would only happen if subject had no focus delegate, and the user

agent decided that  $\underline{dialog}^{p642}$  elements were not generally focusable. In that case, any <u>earlier modifications^{p645}</u> to the focused area of the document<sup>p830</sup> will apply.

- 6. Let topDocument be control's node navigable<sup>p979</sup>'s top-level traversable<sup>p980</sup>'s active document<sup>p978</sup>.
- 7. If control's node document's origin is not the same  $p^{891}$  as the origin of topDocument, then return.
- 8. Empty topDocument's autofocus candidates<sup>p842</sup>.
- 9. Set *topDocument*'s <u>autofocus processed flag</u>  $p^{842}$  to true.

The <u>dialog<sup>p642</sup></u> <u>HTML element removing steps<sup>p45</sup></u>, given *removedNode* and *oldParent*, are:

- 1. If *removedNode*'s <u>close watcher<sup>p647</sup></u> is not null, then:
  - 1. <u>Destroy <sup>p859</sup></u> *removedNode*'s <u>close watcher <sup>p647</sup></u>.
  - 2. Set *removedNode*'s <u>close watcher<sup>p647</sup></u> to null.
- 2. If *removedNode*'s <u>node document</u>'s <u>top layer contains</u> *removedNode*, then <u>remove an element from the top layer</u> <u>immediately</u> given *removedNode*.

The close(returnValue) method steps are:

- 1. If *returnValue* is not given, then set it to null.
- 2. <u>Close the dialog  $p^{646}$  this with returnValue</u>.

When a <u>dialog<sup>p642</sup></u> element *subject* is to be **closed**, with null or a string *result*, run these steps:

- 1. If *subject* does not have an <u>open<sup>p644</sup></u> attribute, then return.
- 2. Remove *subject*'s <u>open<sup>p644</sup></u> attribute.
- 3. If the is modal<sup>p647</sup> flag of *subject* is true, then request an element to be removed from the top layer given *subject*.
- 4. Let *wasModal* be the value of *subject*'s <u>is modal<sup>p647</sup></u> flag.
- 5. Set the is modal  $p^{647}$  flag of *subject* to false.
- 6. If *result* is not null, then set the <u>returnValue<sup>p646</sup></u> attribute to *result*.
- 7. If *subject*'s <u>previously focused element<sup>p647</sup></u> is not null, then:
  - 1. Let *element* be *subject*'s <u>previously focused element</u><sup>p647</sup>.
  - 2. Set *subject*'s <u>previously focused element<sup>p647</sup></u> to null.
  - If subject's node document's focused area of the document<sup>p830</sup>'s DOM anchor<sup>p829</sup> is a shadow-including inclusive descendant of element, or wasModal is true, then run the focusing steps<sup>p836</sup> for element; the viewport should not be scrolled by doing this step.
- Queue an element task<sup>p1107</sup> on the user interaction task source<sup>p1115</sup> given the subject element to fire an event named close<sup>p1451</sup> at subject.
- 9. If *subject*'s <u>close watcher<sup>p647</sup></u> is not null, then:
  - 1. Destroy<sup>p859</sup> subject's close watcher<sup>p647</sup>.
  - 2. Set *subject*'s <u>close watcher<sup>p647</sup></u> to null.

The **returnValue** IDL attribute, on getting, must return the last value to which it was set. On setting, it must be set to the new value. When the element is created, it must be set to the empty string.

#### Note

We use show/close as the verbs for dialog<sup>p642</sup> elements, as opposed to verb pairs that are more commonly thought of as antonyms such as show/hide or open/close, due to the following constraints:

- Hiding a dialog is different from closing one. Closing a dialog gives it a return value, fires an event, unblocks the page for other dialogs, and so on. Whereas hiding a dialog is a purely visual property, and is something you can already do with the hidden<sup>p818</sup> attribute or by removing the open<sup>p644</sup> attribute. (See also the note above<sup>p644</sup> about removing the open<sup>p644</sup> attribute, and how hiding the dialog in that way is generally not desired.)
- Showing a dialog is different from opening one. Opening a dialog consists of creating and showing that dialog (similar to how window.open()<sup>p917</sup> both creates and shows a new window). Whereas showing the dialog is the process of taking a dialog<sup>p642</sup> element that is already in the DOM, and making it interactive and visible to the user.
- If we were to have a dialog.open() method despite the above, it would conflict with the dialog.open<sup>647</sup> property.

Furthermore, a <u>survey</u> of many other UI frameworks contemporary to the original design of the <u>dialog</u><sup>p642</sup> element made it clear that the show/close verb pair was reasonably common.

In summary, it turns out that the implications of certain verbs, and how they are used in technology contexts, mean that paired actions such as showing and closing a dialog are not always expressible as antonyms.

Each <u>dialog<sup>p642</sup></u> element has a **close watcher**, which is a <u>close watcher<sup>p857</sup></u> or null, initially null.

Each <u>dialog<sup>p642</sup></u> element has an **is modal** flag. When a <u>dialog<sup>p642</sup></u> element is created, this flag must be set to false.

Each <u>HTML element<sup>p45</sup></u> has a **previously focused element** which is null or an element, and it is initially null. When <u>showModal()</u><sup>p645</sup> and <u>show()</u><sup>p644</sup> are called, this element is set to the currently <u>focused</u><sup>p830</sup> element before running the <u>dialog focusing steps</u><sup>p645</sup>. Elements with the <u>popover</u><sup>p878</sup> attribute set this element to the currently <u>focused</u><sup>p830</sup> element during the <u>show popover algorithm</u><sup>p880</sup>.

The **open** IDL attribute must  $reflect^{p102}$  the **open**<sup>p644</sup> content attribute.

#### Example

This dialog box has some small print. The strong<sup>p258</sup> element is used to draw the user's attention to the more important part.

```
<dialog>
<h1>Add to Wallet</h1>
<strong><label for=amt>How many gold coins do you want to add to your
wallet?</label></strong>
<input id=amt name=amt type=number min=0 step=0.01 value=100>
<small>You add coins at your own risk.</small>
<label><input name=round type=checkbox> Only add perfectly round coins</label>
<input type=button onclick="submit()" value="Add Coins">
</dialog>
```

# 4.12 Scripting §<sup>p64</sup>

Scripts allow authors to add interactivity to their documents.

Authors are encouraged to use declarative alternatives to scripting where possible, as declarative mechanisms are often more maintainable, and many users disable scripting.

#### Example

For example, instead of using a script to show or hide a section to show more details, the details<sup>p632</sup> element could be used.

Authors are also encouraged to make their applications degrade gracefully in the absence of scripting support.

### Example

For example, if an author provides a link in a table header to dynamically resort the table, the link could also be made to function

# 4.12.1 The script element §p64

#### Categories<sup>p144</sup>:

Metadata content<sup>p147</sup>. Flow content<sup>p147</sup>. Phrasing content<sup>p148</sup>. Script-supporting element<sup>p149</sup>.

### Contexts in which this element can be used<sup>p144</sup>:

Where metadata content<sup>p147</sup> is expected. Where phrasing content<sup>p148</sup> is expected. Where script-supporting elements<sup>p149</sup> are expected.

#### Content model<sup>p144</sup>:

If there is no  $\underline{\operatorname{src}}^{p649}$  attribute, depends on the value of the  $\underline{\operatorname{type}}^{p649}$  attribute, but must match  $\underline{\operatorname{script}}$  content restrictions  $\underline{\operatorname{p661}}^{p661}$ . If there *is* a  $\underline{\operatorname{src}}^{p649}$  attribute, the element must be either empty or contain only  $\underline{\operatorname{script}}$  documentation  $\underline{\operatorname{p662}}^{p662}$  that also matches  $\underline{\operatorname{script}}$  content restrictions  $\underline{\operatorname{p661}}^{p661}$ .

### Tag omission in text/html<sup>p144</sup>:

Neither tag is omissible.

### Content attributes<sup>p144</sup>:

Global attributes<sup>p152</sup>

<u>src<sup>p649</sup></u> — Address of the resource

type<sup>p649</sup> — Type of script

nomodule<sup>p649</sup> — Prevents execution in user agents that support module scripts<sup>p1072</sup>

async<sup>p649</sup> — Execute script when available, without blocking while fetching

defer<sup>p649</sup> — Defer script execution

<u>crossorigin<sup>p650</sup></u> — How the element handles crossorigin requests

integrity<sup>p650</sup> — Integrity metadata used in Subresource Integrity checks [SRI]<sup>p1462</sup>

referrer policy <sup>p650</sup> — Referrer policy for fetches initiated by the element

blocking<sup>p651</sup> — Whether the element is potentially render-blocking<sup>p102</sup>

fetchpriority<sup>p651</sup> — Sets the priority for fetches initiated by the element

# Accessibility considerations<sup>p145</sup>:

For authors. For implementers.

# DOM interface<sup>p145</sup>:

```
( IDL
     [Exposed=Window]
     interface HTMLScriptElement : HTMLElement {
       [HTMLConstructor] constructor();
       [CEReactions] attribute USVString src;
       [CEReactions] attribute DOMString type;
       [CEReactions] attribute boolean noModule;
       [CEReactions] attribute boolean async;
       [CEReactions] attribute boolean defer;
       [CEReactions] attribute DOMString? crossOrigin;
       [CEReactions] attribute DOMString text;
       [CEReactions] attribute DOMString integrity;
       [CEReactions] attribute DOMString referrerPolicy;
       [SameObject, PutForwards=<u>value</u>] readonly attribute <u>DOMTokenList</u> <u>blocking</u>;
       [CEReactions] attribute DOMString fetchPriority;
       static boolean supports(DOMString type);
```



MDN

The <u>script<sup>p648</sup></u> element allows authors to include dynamic script and data blocks in their documents. The element does not <u>represent<sup>p139</sup></u> content for the user.

The **type** attribute allows customization of the type of script represented:

- Omitting the attribute, setting it to the empty string, or setting it to a JavaScript MIME type essence match, means that the script is a classic script<sup>p1072</sup>, to be interpreted according to the JavaScript Script top-level production. Classic scripts are affected by the async<sup>p649</sup> and defer<sup>p649</sup> attributes, but only when the src<sup>p649</sup> attribute is set. Authors should omit the type<sup>p649</sup> attribute instead of redundantly setting it.
- Setting the attribute to an ASCII case-insensitive match for "module" means that the script is a JavaScript module script<sup>p1072</sup>, to be interpreted according to the JavaScript Module top-level production. Module scripts are not affected by the <u>defer</u><sup>p649</sup> attribute, but are affected by the <u>async</u><sup>p649</sup> attribute (regardless of the state of the <u>src</u><sup>p649</sup> attribute).
- Setting the attribute to an <u>ASCII case-insensitive</u> match for "importmap" means that the script is an import map<sup>p1094</sup>, containing JSON that will be used to control the behavior of <u>module specifier resolution<sup>p1089</sup></u>. Import maps can only be inline, i.e., the <u>src<sup>p649</sup></u> attribute and most other attributes are meaningless and not to be used with them.
- Setting the attribute to any other value means that the script is a **data block**, which is not processed. None of the <u>script<sup>p648</sup></u> attributes (except <u>type<sup>p649</sup></u> itself) have any effect on data blocks. Authors must use a <u>valid MIME type string</u> that is not a <u>JavaScript MIME type essence match</u> to denote data blocks.

# Note

The requirement that <u>data blocks<sup>p649</sup></u> must be denoted using a <u>valid MIME type string</u> is in place to avoid potential future collisions. If this specification ever adds additional types of <u>script<sup>p1072</sup></u>, they will be triggered by setting the <u>type<sup>p649</sup></u> attribute to something which is not a MIME type, like how the "module" value denotes <u>module scripts<sup>p1072</sup></u>. By using a valid MIME type string now, you ensure that your data block will not ever be reinterpreted as a different script type, even in future user agents.

<u>Classic scripts<sup>p1072</sup></u> and <u>JavaScript module scripts<sup>p1072</sup></u> can be embedded inline, or be imported from an external file using the **src** attribute, which if specified gives the <u>URL</u> of the external script resource to use. If  $src^{p649}$  is specified, it must be a valid non-empty URL potentially surrounded by spaces<sup>p95</sup>.

The contents of inline <u>script<sup>p648</sup></u> elements, or the external script resource, must conform with the requirements of the JavaScript specification's *Script* or *Module* productions, for <u>classic scripts<sup>p1072</sup></u> and <u>JavaScript module scripts<sup>p1072</sup></u> respectively. [JAVASCRIPT]<sup>p1459</sup>

The contents of the external script resource for <u>CSS module scripts<sup>p1072</sup></u> must conform to the requirements of the CSS specification. [CSS]<sup>p1456</sup>

The contents of the external script resource for JSON module scripts  $p^{1072}$  must conform to the requirements of the JSON specification. [JSON]  $p^{1459}$ 

The contents of inline script <sup>p648</sup> elements for import maps <sup>p1094</sup> must conform with the import map authoring requirements <sup>p1093</sup>.

For import map<sup>p1094</sup> script<sup>p648</sup> elements, the src<sup>p649</sup>, async<sup>p649</sup>, nomodule<sup>p649</sup>, defer<sup>p649</sup>, crossorigin<sup>p650</sup>, integrity<sup>p650</sup>, and referrerpolicy<sup>p650</sup> attributes must not be specified.

A document must not have more than one import map<sup>p1094</sup> script<sup>p648</sup> element.

When used to include <u>data blocks<sup>p649</sup></u>, the data must be embedded inline, the format of the data must be given using the <u>type<sup>p649</sup></u> attribute, and the contents of the <u>script<sup>p648</sup></u> element must conform to the requirements defined for the format used. The <u>src<sup>p649</sup></u>, <u>async<sup>p649</sup></u>, <u>nomodule<sup>p649</sup></u>, <u>defer<sup>p649</sup></u>, <u>crossorigin<sup>p650</sup></u>, <u>integrity<sup>p650</sup></u>, <u>referrerpolicy<sup>p650</sup></u>, and <u>fetchpriority<sup>p651</sup></u> attributes must not be specified.

The **nomodule** attribute is a <u>boolean attribute<sup>p73</sup></u> that prevents a script from being executed in user agents that support <u>module</u> scripts<sup>p1072</sup>. This allows selective execution of <u>module scripts<sup>p1072</sup></u> in modern user agents and <u>classic scripts<sup>p1072</sup></u> in older user agents, as <u>shown below<sup>p653</sup></u>. The <u>nomodule<sup>p649</sup></u> attribute must not be specified on <u>module scripts<sup>p1072</sup></u> (and will be ignored if it is).

The **async** and **defer** attributes are <u>boolean attributes<sup>p73</sup></u> that indicate how the script should be evaluated. <u>Classic scripts<sup>p1072</sup></u> may specify <u>defer<sup>p649</sup></u> or <u>async<sup>p649</sup></u>, but must not specify either unless the <u>src<sup>p649</sup></u> attribute is present. <u>Module scripts<sup>p1072</sup></u> may specify the

 $\underline{async}^{p649}$  attribute, but must not specify the  $\underline{defer}^{p649}$  attribute.

There are several possible modes that can be selected using these attributes, and depending on the script's type.

For <u>classic scripts<sup>p1072</sup></u>, if the <u>async<sup>p649</sup></u> attribute is present, then the classic script will be fetched <u>in parallel<sup>p43</sup></u> to parsing and evaluated as soon as it is available (potentially before parsing completes). If the <u>async<sup>p649</sup></u> attribute is not present but the <u>defer<sup>p649</sup></u> attribute is present, then the classic script will be fetched <u>in parallel<sup>p43</sup></u> and evaluated when the page has finished parsing. If neither attribute is present, then the script is fetched and evaluated immediately, blocking parsing until these are both complete.

For module scripts<sup>p1072</sup>, if the async<sup>p649</sup> attribute is present, then the module script and all its dependencies will be fetched in parallel<sup>p43</sup> to parsing, and the module script will be evaluated as soon as it is available (potentially before parsing completes). Otherwise, the module script and its dependencies will be fetched in parallel<sup>p43</sup> to parsing and evaluated when the page has finished parsing. (The defer<sup>p649</sup> attribute has no effect on module scripts.)

This is all summarized in the following schematic diagram:

<script></th><th>Scripting: HTML Parser:</th><th></th><th>-</th></tr><tr><th><script defer></th><th>Scripting: HTML Parser:</th><th>• • • • • • • • • • • • • • • • • • •</th><th></th></tr><tr><th><script async></th><th>Scripting: HTML Parser:</th><th><b>_</b></th><th></th></tr><tr><th><script type="module"></th><th>Scripting: HTML Parser:</th><th></th><th></th></tr><tr><th><script type="module" async></th><th>Scripting: HTML Parser:</th><th></th><th></th></tr><tr><th></th><td></td><td>parser • fetch • execution</td><td>runtime</td></tr></tbody></table></script>
--

#### Note

The exact processing details for these attributes are, for mostly historical reasons, somewhat non-trivial, involving a number of aspects of HTML. The implementation requirements are therefore by necessity scattered throughout the specification. The algorithms below (in this section) describe the core of this processing, but these algorithms reference and are referenced by the parsing rules for script<sup>p648</sup> start<sup>p1310</sup> and end<sup>p1323</sup> tags in HTML, in foreign content<sup>p1339</sup>, and in XML<sup>p1366</sup>, the rules for the document.write()<sup>p1134</sup> method, the handling of scripting<sup>p1060</sup>, etc.

### Note

When inserted using the <u>document.write()</u><sup>p1134</sup> method, <u>script</u><sup>p648</sup> elements <u>usually</u><sup>p1310</sup> execute (typically blocking further script execution or HTML parsing). When inserted using the <u>innerHTML</u><sup>p1139</sup> and <u>outerHTML</u><sup>p1140</sup> attributes, they do not execute at all.

The <u>defer<sup>p649</sup></u> attribute may be specified even if the <u>async<sup>p649</sup></u> attribute is specified, to cause legacy web browsers that only support <u>defer<sup>p649</sup></u> (and not <u>async<sup>p649</sup></u>) to fall back to the <u>defer<sup>p649</sup></u> behavior instead of the blocking behavior that is the default.

The **crossorigin** attribute is a <u>CORS settings attribute<sup>p98</sup></u>. For <u>classic scripts<sup>p1072</sup></u>, it controls whether error information will be exposed, when the script is obtained from other <u>origins<sup>p890</sup></u>. For <u>module scripts<sup>p1072</sup></u>, it controls the <u>credentials mode</u> used for cross-origin requests.

### Note

Unlike <u>classic scripts<sup>p1072</sup></u>, <u>module scripts<sup>p1072</sup></u> require the use of the <u>CORS protocol</u> for cross-origin fetching.

The **integrity** attribute represents the integrity metadata for requests which this element is responsible for. The value is text. The integrity<sup>p650</sup></sup> attribute must not be specified when the src<sup><math>p649</sup></sup> attribute is not specified. [SRI]<sup><math>p1462</sup></sup></sup></sup></sup>

The **referrerpolicy** attribute is a <u>referrer policy attribute</u><sup>p98</sup>. Its purpose is to set the <u>referrer policy</u> used when <u>fetching</u> the script, as well as any scripts imported from it. [<u>REFERRERPOLICY</u>]<sup>p1461</sup>

### Example

An example of a <u>script<sup>p648</sup></u> element's referrer policy being used when fetching imported scripts but not other subresources:

```
<script referrerpolicy="origin">
  fetch('/api/data'); // not fetched with <script>'s referrer policy
  import('./utils.mjs'); // is fetched with <script>'s referrer policy ("origin" in this case)
</script>
```

The **blocking** attribute is a <u>blocking attribute</u><sup>p101</sup>.

The **fetchpriority** attribute is a <u>fetch priority attribute<sup>p102</sup></u>. Its purpose is to set the <u>priority</u> used when <u>fetching</u> the script.

Changing the src<sup>p649</sup>, type<sup>p649</sup>, nomodule<sup>p649</sup>, async<sup>p649</sup>, defer<sup>p649</sup>, crossorigin<sup>p650</sup>, integrity<sup>p650</sup>, referrerpolicy<sup>p650</sup>, and fetchpriority<sup>p651</sup> attributes dynamically has no direct effect; these attributes are only used at specific times described below.

The IDL attributes **src**, **type**, **defer**, **integrity**, and **blocking**, must each <u>reflect<sup>p102</sup></u> the respective content attributes of the same name.

The **referrerPolicy** IDL attribute must <u>reflect<sup>p102</sup></u> the <u>referrerpolicy</u><sup>p650</sup> content attribute, <u>limited to only known values</u><sup>p103</sup>.

The **fetchPriority** IDL attribute must <u>reflect<sup>p102</sup></u> the <u>fetchpriority</u><sup>p651</sup> content attribute, <u>limited to only known values</u><sup>p103</sup>.

The **crossOrigin** IDL attribute must reflect<sup>p102</sup> the crossorigin<sup>p650</sup> content attribute, limited to only known values<sup>p103</sup>.

The **noModule** IDL attribute must <u>reflect<sup>p102</sup></u> the <u>nomodule<sup>p649</sup></u> content attribute.

The **async** getter steps are:

- 1. If this's force async  $\frac{p654}{1}$  is true, then return true.
- 2. If this's async<sup>p649</sup> content attribute is present, then return true.
- 3. Return false.

The  $\underline{async}^{p651}$  setter steps are:

- 1. Set this's force async<sup>p654</sup> to false.
- 2. If the given value is true, then set this's  $async^{p649}$  content attribute to the empty string.
- 3. Otherwise, remove this's async<sup>p649</sup> content attribute.

### For web developers (non-normative)

script.text<sup>p651</sup> [ = value ]

Returns the <u>child text content</u> of the element.

Can be set, to replace the element's children with the given value.

## HTMLScriptElement<sup>p648</sup>.supports<sup>p651</sup>(type)

Returns true if the given *type* is a script type supported by the user agent. The possible script types in this specification are "classic", "module", and "importmap", but others might be added in the future.

The **text** attribute's getter must return this <u>script</u><sup>p648</sup> element's <u>child text content</u>.

The text <sup>p651</sup> attribute's setter must string replace all with the given value within this script <sup>p648</sup> element.

The **supports(***type***)** method steps are:

- 1. If type is "classic", then return true.
- 2. If type is "module", then return true.
- 3. If type is "importmap", then return true.
- 4. Return false.

The type argument has to exactly match these values; we do not perform an <u>ASCII case-insensitive</u> match. This is different from how type<sup>p649</sup> content attribute values are treated, and how <u>DOMTokenList's supports()</u> method works, but it aligns with the <u>WorkerType<sup>p1216</sup></u> enumeration used in the <u>Worker()</u><sup>p1217</sup> constructor.

## Example

In this example, two  $script^{p648}$  elements are used. One embeds an external classic  $script^{p1072}$ , and the other includes some data as a data block <sup>p649</sup>.

The data in this case might be used by the script to generate the map of a video game. The data doesn't have to be used that way, though; maybe the map data is actually embedded in other parts of the page's markup, and the data block here is just used by the site's search engine to help users who are looking for particular features in their game maps.

#### Example

The following sample shows how a script  $p^{648}$  element can be used to define a function that is then used by other parts of the document, as part of a classic script  $p^{1072}$ . It also shows how a script  $p^{648}$  element can be used to invoke script while the document is being parsed, in this case to initialize the form's output.

```
<script>
function calculate(form) {
  var price = 52000;
  if (form.elements.brakes.checked)
    price += 1000;
  if (form.elements.radio.checked)
    price += 2500;
  if (form.elements.turbo.checked)
    price += 5000;
  if (form.elements.sticker.checked)
    price += 250;
  form.elements.result.value = price;
}
</script>
<form name="pricecalc" onsubmit="return false" onchange="calculate(this)">
<fieldset>
 <legend>Work out the price of your car</legend>
 Base cost: £52000.
 Select additional options:
 <label><input type=checkbox name=brakes> Ceramic brakes (f1000)</label>
  <label><input type=checkbox name=radio> Satellite radio (£2500)</label>
  <label><input type=checkbox name=turbo> Turbo charger (£5000)</label>
  <label><input type=checkbox name=sticker> "XZ" sticker (£250)</label>
 Total: f<output name=result></output>
</fieldset>
<script>
 calculate(document.forms.pricecalc);
</script>
</form>
```

The following sample shows how a script <sup>p648</sup> element can be used to include an external JavaScript module script <sup>p1072</sup>.

```
<script type="module" src="app.mjs"></script>
```

This module, and all its dependencies (expressed through JavaScript import statements in the source file), will be fetched. Once the entire resulting module graph has been imported, and the document has finished parsing, the contents of app.mjs will be evaluated.

Additionally, if code from another <u>script<sup>p648</sup></u> element in the same <u>Window<sup>p913</sup></u> imports the module from app.mjs (e.g. via import "./app.mjs";), then the same <u>JavaScript module script<sup>p1072</sup></u> created by the former <u>script<sup>p648</sup></u> element will be imported.

### Example

This example shows how to include a JavaScript module script<sup>p1072</sup> for modern user agents, and a classic script<sup>p1072</sup> for older user agents:

```
<script type="module" src="app.mjs"></script>
<script nomodule defer src="classic-app-bundle.js"></script></script></script></script></script></script></script></script></script></script></script></script></script></script></script></script></script></script></script></script></script></script></script></script></script></script></script></script></script></script></script></script></script></script></script></script></script></script></script></script></script></script></script></script></script></script></script></script></script></script></script></script></script></script></script></script></script></script></script></script></script></script></script></script></script></script></script></script></script></script></script></script></script></script></script></script></script></script></script></script></script></script></script></script></script></script></script></script></script></script></script></script></script></script></script></script></script></script></script></script></script></script></script></script></script></script></script></script></script></script></script></script></script></script></script></script></script></script></script></script></script></script></script></script></script></script></script></script></script></script></script></script></script></script></script></script></script></script></script></script></script></script></script></script></script></script></script></script></script></script></script></script></script></script></script></script></script></script></script></script></script></script></script></script></script></script></script></script></script></script></script></script></script></script></script></script></script></script></script></script></script></script></script></script></script></script></script></script></script></script></script></script></script></script></script></script></script></script></script></script></script></script></script></script></script></script></script></script></script></script></script></script></script></script></script></script>
```

In modern user agents that support JavaScript module scripts<sup>p1072</sup>, the script<sup>p648</sup> element with the nomodule<sup>p649</sup> attribute will be ignored, and the script<sup>p648</sup> element with a type<sup>p649</sup> of "module" will be fetched and evaluated (as a JavaScript module script<sup>p1072</sup>). Conversely, older user agents will ignore the script<sup>p648</sup> element with a type<sup>p649</sup> of "module", as that is an unknown script type for them — but they will have no problem fetching and evaluating the other script<sup>p648</sup> element (as a classic script<sup>p1072</sup>), since they do not implement the nomodule<sup>p649</sup> attribute.

### Example

The following sample shows how a <u>script<sup>p648</sup></u> element can be used to write an inline <u>JavaScript module script<sup>p1072</sup></u> that performs a number of substitutions on the document's text, in order to make for a more interesting reading experience (e.g. on a news site): [XKCD1288]<sup>p1464</sup>

```
<script type="module">
import { walkAllTextNodeDescendants } from "./dom-utils.mjs";
const substitutions = new Map([
   ["witnesses", "these dudes I know"]
  ["allegedly", "kinda probably"]
  ["new study", "Tumblr post"]
  ["rebuild", "avenge"]
   ["space", "spaaace"]
   ["Google glass", "Virtual Boy"]
   ["smartphone", "Pokédex"]
  ["electric", "atomic"]
  ["Senator", "Elf-Lord"]
   ["car", "cat"]
   ["election", "eating contest"]
   ["Congressional leaders", "river spirits"]
   ["homeland security", "Homestar Runner"]
  ["could not be reached for comment", "is guilty and everyone knows it"]
]);
function substitute(textNode) {
  for (const [before, after] of substitutions.entries()) {
     textNode.data = textNode.data.replace(new RegExp(`\\b${before}\\b`, "ig"), after);
  }
}
walkAllTextNodeDescendants(document.body, substitute);
</script>
```

Some notable features gained by using a JavaScript module script include the ability to import functions from other JavaScript

modules, strict mode by default, and how top-level declarations do not introduce new properties onto the <u>global object<sup>p1065</sup></u>. Also note that no matter where this <u>script<sup>p648</sup></u> element appears in the document, it will not be evaluated until both document parsing has complete and its dependency (dom-utils.mjs) has been fetched and evaluated.

## Example

The following sample shows how a JSON module script<sup>p1072</sup> can be imported from inside a JavaScript module script<sup>p1072</sup>:

```
<script type="module">
import peopleInSpace from "http://api.open-notify.org/astros.json" with { type: "json" };
const list = document.querySelector("#people-in-space");
for (const { craft, name } of peopleInSpace.people) {
    const li = document.createElement("li");
    li.textContent = `${name} / ${craft}`;
    list.append(li);
}
</script>
```

MIME type checking for module scripts is strict. In order for the fetch of the JSON module script<sup>p1072</sup> to succeed, the HTTP response must have a JSON MIME type, for example Content-Type: text/json. On the other hand, if the with { type: "json" } part of the statement is omitted, it is assumed that the intent is to import a JavaScript module script<sup>p1072</sup>, and the fetch will fail if the HTTP response has a MIME type that is not a JavaScript MIME type.

# 4.12.1.1 Processing model $S^{p65}$

A <u>script<sup>p648</sup></u> element has several associated pieces of state.

A <u>script<sup>p648</sup></u> element has a **parser document**, which is either null or a <u>Document<sup>p128</sup></u>, initially null. It is set by the <u>HTML parser<sup>p1252</sup></u> and the <u>XML parser<sup>p1365</sup></u> on <u>script<sup>p648</sup></u> elements they insert, and affects the processing of those elements. <u>script<sup>p648</sup></u> elements with non-null <u>parser documents<sup>p654</sup></u> are known as **parser-inserted**.

A <u>script</u><sup>p648</sup> element has a **preparation-time document**, which is either null or a <u>Document</u><sup>p128</sup>, initially null. It is used to prevent scripts that move between documents during <u>preparation</u><sup>p655</sup> from <u>executing</u><sup>p659</sup>.

A <u>script<sup>p648</sup></u> element has a **force async** boolean, initially true. It is set to false by the <u>HTML parser<sup>p1252</sup></u> and the <u>XML parser<sup>p1365</sup></u> on <u>script<sup>p648</sup></u> elements they insert, and when the element gets an <u>async<sup>p649</sup></u> content attribute added.

A <u>script<sup>p648</sup></u> element has a **from an external file** boolean, initially false. It is determined when the script is <u>prepared<sup>p655</sup></u>, based on the <u>src<sup>p649</sup></u> attribute of the element at that time.

A <u>script<sup>p648</sup></u> element has a **ready to be parser-executed** boolean, initially false. This is used only used for elements that are also <u>parser-inserted</u><sup>p654</sup>, to let the parser know when to execute the script.

A script<sup>p648</sup> element has an **already started** boolean, initially false.

A <u>script<sup>p648</sup></u> element has a **delaying the load event** boolean, initially false.

A <u>script<sup>p648</sup></u> element has a **type**, which is either null, "classic", "module", or "importmap", initially null. It is determined when the element is <u>prepared<sup>p655</sup></u>, based on the <u>type<sup>p649</sup></u> attribute of the element at that time.

A <u>script<sup>p648</sup></u> element has a **result**, which is either "uninitialized", null (representing an error), a <u>script<sup>p1072</sup></u>, or an <u>import map parse</u> result<sup>p1088</sup>. It is initially "uninitialized".

A <u>script<sup>p648</sup></u> element has **steps to run when the result is ready**, which are a series of steps or null, initially null. To **mark as ready** a <u>script<sup>p648</sup></u> element *el* given a <u>script<sup>p1072</sup></u>, <u>import map parse result<sup>p1088</sup></u>, or null *result*:

- 1. Set *el*'s <u>result<sup>p654</sup></u> to *result*.
- 2. If *el*'s <u>steps to run when the result is ready <sup>p654</sup></u> are not null, then run them.

- 3. Set *el*'s steps to run when the result is ready <sup>p654</sup> to null.
- 4. Set *el*'s <u>delaying the load event  $p^{654}$ </u> to false.

A <u>script<sup>p648</sup></u> element *el* is implicitly potentially render-blocking<sup>p102</sup> if *el*'s <u>type<sup>p654</sup></u> is "classic", *el* is <u>parser-inserted<sup>p654</sup></u>, and *el* does not have an <u>async<sup>p649</sup></u> or <u>defer<sup>p649</sup></u> attribute.

The <u>cloning steps</u> for a <u>script<sup>p648</sup></u> element *el* being cloned to a copy *copy* are to set *copy*'s <u>already started <sup>p654</sup></u> to *el*'s <u>already</u> <u>started <sup>p654</sup></u>.

When an  $\frac{\text{async}^{p649}}{\text{attribute is added to a script}^{p648}}$  element *el*, the user agent must set *el*'s force async <sup>p654</sup> to false.

Whenever a <u>script<sup>p648</sup></u> element *el*'s <u>delaying the load event<sup>p654</sup></u> is true, the user agent must <u>delay the load event<sup>p1340</sup></u> of *el*'s <u>preparation-time document<sup>p654</sup></u>.

When a <u>script<sup>p648</sup></u> element *el* that is not <u>parser-inserted<sup>p654</sup></u> experiences one of the events listed in the following list, the user agent must <u>immediately<sup>p43</sup></u> prepare the script element<sup>p655</sup> *el*:

- The <u>script<sup>p648</sup></u> element <u>becomes connected<sup>p46</sup></u>.
- The <u>script<sup>p648</sup></u> element is <u>connected</u> and a node or document fragment is <u>inserted</u> into the <u>script<sup>p648</sup></u> element, after any <u>script<sup>p648</sup></u> elements <u>inserted</u> at that time.
- The script<sup>p648</sup> element is connected and has a src<sup>p649</sup> attribute set where previously the element had no such attribute.

To **prepare the script element** given a <u>script</u><sup>p648</sup> element *el*:

- 1. If *el*'s <u>already started  $p^{654}$  is true, then return</u>.
- 2. Let *parser document* be *el*'s <u>parser document</u><sup>p654</sup>.
- 3. Set *el*'s <u>parser document</u><sup>p654</sup> to null.

### Note

This is done so that if parser-inserted script<sup>p648</sup> elements fail to run when the parser tries to run them, e.g. because they are empty or specify an unsupported scripting language, another script can later mutate them and cause them to run again.

4. If parser document is non-null and el does not have an <u>async<sup>p649</sup></u> attribute, then set el's <u>force async<sup>p654</sup></u> to true.

### Note

This is done so that if a parser-inserted script<sup>p648</sup> element fails to run when the parser tries to run it, but it is later executed after a script dynamically updates it, it will execute in an async fashion even if the async<sup>p649</sup> attribute isn't set.

- 5. Let *source text* be *el*'s <u>child text content</u>.
- 6. If *el* has no <u>src<sup>p649</sup></u> attribute, and *source text* is the empty string, then return.
- 7. If *el* is not <u>connected</u>, then return.
- 8. If any of the following are true:
  - *el* has a type<sup>p649</sup> attribute whose value is the empty string;
  - el has no type<sup>p649</sup> attribute but it has a language<sup>p1409</sup> attribute and that attribute's value is the empty string; or
  - *el* has neither a <u>type<sup>p649</sup></u> attribute nor a <u>language<sup>p1409</sup></u> attribute,

then let the script block's type string for this script p648 element be "text/javascript".

Otherwise, if *el* has a type<sup>p649</sup> attribute, then let *the script block's type string* be the value of that attribute with <u>leading and</u> trailing ASCII whitespace stripped.

Otherwise, *el* has a non-empty  $language^{p1409}$  attribute; let *the script block's type string* be the concatenation of "text/" and the value of *el*'s  $language^{p1409}$  attribute.

The language<sup>p1409</sup> attribute is never conforming, and is always ignored if there is a type<sup>p649</sup> attribute present.

- 9. If the script block's type string is a JavaScript MIME type essence match, then set el's type<sup>p654</sup> to "classic".
- Otherwise, if the script block's type string is an ASCII case-insensitive match for the string "module", then set el's type p654 to "module".
- Otherwise, if the script block's type string is an ASCII case-insensitive match for the string "importmap", then set el's type p654 to "importmap".
- 12. Otherwise, return. (No script is executed, and  $e^{1/5}$  type<sup>p654</sup> is left as null.)
- If parser document is non-null, then set el's parser document<sup>p654</sup> back to parser document and set el's force async<sup>p654</sup> to false.
- 14. Set *el*'s <u>already started</u><sup>p654</sup> to true.
- 15. Set *el*'s <u>preparation-time document</u><sup>p654</sup> to its <u>node document</u>.
- 16. If parser document is non-null, and parser document is not equal to el's preparation-time document p654, then return.
- 17. If <u>scripting is disabled p1071</u> for *el*, then return.

## Note

The definition of scripting is disabled<sup>p1071</sup> means that, amongst others, the following scripts will not execute: scripts in XMLHttpRequest's responseXML documents, scripts in DOMParser<sup>p1136</sup>-created documents, scripts in documents created by XSLTProcessor<sup>p51</sup>'s transformToDocument<sup>p51</sup> feature, and scripts that are first inserted by a script into a Document<sup>p128</sup> that was created using the createDocument() API. [XHR]<sup>p1464</sup> [DOMPARSING]<sup>p1458</sup> [XSLTP]<sup>p1464</sup> [DOM]<sup>p1458</sup>

18. If *el* has a <u>nomodule<sup>p649</sup></u> content attribute and its <u>type<sup>p654</sup></u> is "classic", then return.

### Note

This means specifying nomodule<sup>p649</sup> on a module script<sup>p1072</sup> has no effect; the algorithm continues onward.

- If *el* does not have a <u>src<sup>p649</sup></u> content attribute, and the <u>Should element's inline behavior be blocked by Content Security</u> <u>Policy?</u> algorithm returns "Blocked" when given *el*, "script", and *source text*, then return. [CSP]<sup>p1456</sup>
- 20. If el has an event p1499 attribute and a for p1499 attribute, and el's type p654 is "classic", then:
  - 1. Let *for* be the value of *el*'s' <u>for</u><sup>p1409</sup> attribute.
  - 2. Let *event* be the value of *el*'s <u>event</u><sup>p1409</sup> attribute.
  - 3. <u>Strip leading and trailing ASCII whitespace</u> from *event* and *for*.
  - 4. If for is not an ASCII case-insensitive match for the string "window", then return.
  - 5. If event is not an ASCII case-insensitive match for either the string "onload" or the string "onload()", then return.
- If *el* has a <u>charset<sup>p1407</sup></u> attribute, then let *encoding* be the result of <u>getting an encoding</u> from the value of the <u>charset<sup>p1407</sup></u> attribute.

If *el* does not have a <u>charset p1407</u> attribute, or if <u>getting an encoding</u> failed, then let *encoding* be *el*'s <u>node document</u>'s <u>the</u> <u>encoding</u>.

Note

If el's <u>type<sup>p654</sup></u> is "module", this encoding will be ignored.

- 22. Let *classic script CORS setting* be the current state of *el*'s **crossorigin**<sup>p650</sup> content attribute.
- Let module script credentials mode be the CORS settings attribute credentials mode<sup>p98</sup> for el's crossorigin<sup>p650</sup> content attribute.
- 24. Let *cryptographic nonce* be *el*'s [[CryptographicNonce]]<sup>p99</sup> internal slot's value.
- 25. If *el* has an integrity<sup>p650</sup> attribute, then let *integrity metadata* be that attribute's value.

Otherwise, let integrity metadata be the empty string.

- 26. Let *referrer policy* be the current state of *el*'s <u>referrerpolicy</u><sup>p650</sup> content attribute.
- 27. Let *fetch priority* be the current state of *el*'s <u>fetchpriority</u><sup>p651</sup> content attribute.
- 28. Let parser metadata be "parser-inserted" if el is parser-inserted<sup>p654</sup>, and "not-parser-inserted" otherwise.
- 29. Let options be a script fetch options<sup>p1073</sup> whose cryptographic nonce<sup>p1073</sup> is cryptographic nonce, integrity metadata<sup>p1073</sup> is integrity metadata, parser metadata<sup>p1073</sup> is parser metadata, credentials mode<sup>p1073</sup> is module script credentials mode, referrer policy<sup>p1073</sup> is referrer policy, and fetch priority<sup>p1073</sup> is fetch priority.
- 30. Let settings object be el's node document's relevant settings object p1071.
- 31. If *el* has a  $src^{p649}$  content attribute, then:
  - If el's type <sup>p654</sup> is "importmap", then queue an element task <sup>p1107</sup> on the DOM manipulation task source <sup>p1115</sup> given el to fire an event named error <sup>p1451</sup> at el, and return.

#### Note

External import map scripts are not currently supported. See <u>WICG/import-maps issue #235</u> for discussions on adding support.

- 2. Let *src* be the value of *el*'s <u>src<sup>p649</sup></u> attribute.
- If src is the empty string, then <u>queue an element task plin</u> on the <u>DOM manipulation task source plin</u> given el to fire an event named <u>error plas</u> at el, and return.
- 4. Set *el*'s from an external file  $p^{654}$  to true.
- 5. Let *url* be the result of <u>encoding-parsing a URL<sup>p96</sup></u> given *src*, relative to *el*'s <u>node document</u>.
- 6. If *url* is failure, then <u>queue an element task plin</u> on the <u>DOM manipulation task source plin</u> given *el* to fire an event named <u>error plin</u> at *el*, and return.
- 7. If *el* is <u>potentially render-blocking<sup>p102</sup></u>, then <u>block rendering<sup>p133</sup></u> on *el*.
- 8. Set *el*'s <u>delaying the load event<sup>p654</sup></u> to true.
- 9. If *el* is currently <u>render-blocking<sup>p133</sup></u>, then set *options*'s <u>render-blocking<sup>p1073</sup></u> to true.
- 10. Let *onComplete* given *result* be the following steps:
  - 1. Mark as ready  $p^{p654}$  el given result.
- 11. Switch on e/s type<sup>p654</sup>:
  - → "classic"

<u>Fetch a classic script  $p^{1074}$  given *url*, settings object, options, classic script CORS setting, encoding, and onComplete.</u>

→ "module"

If *el* does not have an <u>integrity</u><sup>p650</sup> attribute, then set *options*'s <u>integrity metadata</u><sup>p1073</sup> to the result of <u>resolving a module integrity metadata</u><sup>p1074</sup> with *url* and *settings object*.

Fetch an external module script graph<sup>p1077</sup> given *url*, settings object, options, and onComplete.

For performance reasons, user agents may start fetching the classic script or module graph (as defined above) as soon as the <u>src<sup>p649</sup></u> attribute is set, instead, in the hope that *el* will become connected (and that the <u>crossorigin<sup>p650</sup></u> attribute won't change value in the meantime). Either way, once *el* <u>becomes connected<sup>p46</sup></u>, the load must have started as described in this step. If the UA performs such prefetching, but *el* never becomes connected, or the <u>src<sup>p649</sup></u> attribute is dynamically changed, or the <u>crossorigin<sup>p650</sup></u> attribute is dynamically changed, then the user agent will not execute the script so obtained, and the fetching process will have been effectively wasted.

- 32. If *el* does not have a  $src^{p649}$  content attribute:
  - 1. Let base URL be el's node document's document base URL p95.

- 2. Switch on *el*'s type<sup>p654</sup>:
  - ⇔ "classic"
    - 1. Let *script* be the result of <u>creating a classic script<sup>p1080</sup></u> using *source text*, *settings object*, *base URL*, and *options*.
    - 2. Mark as ready  $p^{654}$  el given script.
  - → "module"
    - 1. Set *el*'s <u>delaying the load event<sup>p654</sup></u> to true.</u></sup>
    - 2. If *el* is <u>potentially render-blocking</u><sup>p102</sup>, then:
      - 1. <u>Block rendering p133</u> on *el*.
      - 2. Set *options*'s <u>render-blocking</u><sup>p1073</sup> to true.
    - 3. Fetch an inline module script graph<sup>p1077</sup>, given source text, base URL, settings object, options, and with the following steps given *result*:
      - Queue an element task <sup>p1107</sup> on the networking task source <sup>p1115</sup> given *el* to perform the following steps:
        - 1. <u>Mark as ready p654</u> el given result.

Queueing a task here means that, even if the inline module script has no dependencies or synchronously results in a parse error, we won't proceed to execute the script element<sup>p659</sup></sup> synchronously.</sup>

- - If *el*'s relevant global object<sup>p1071</sup>'s import maps allowed<sup>p1094</sup> is false, then <u>queue an element</u> task<sup>p1107</sup> on the <u>DOM manipulation task source<sup>p1115</sup></u> given *el* to fire an event named <u>error<sup>p1451</sup></u> at *el*, and return.
  - 2. Set *el*'s <u>relevant global object<sup>p1071</sup></u>'s <u>import maps allowed<sup>p1094</sup></u> to false.
  - Let result be the result of <u>creating an import map parse result<sup>p1088</sup></u> given source text and base URL.
  - 4. <u>Mark as ready <sup>p654</sup></u> *el* given *result*.
- 33. If el's type p654 is "classic" and el has a srcp649 attribute, or el's type p654 is "module":
  - 1. Assert: el's result<sup>p654</sup> is "uninitialized".
  - 2. If *el* has an <u>async<sup>p649</sup></u> attribute or *el*'s <u>force async<sup>p654</sup></u> is true:
    - 1. Let scripts be el's preparation-time document<sup>p654</sup>'s set of scripts that will execute as soon as possible<sup>p659</sup>.
    - 2. Append el to scripts.
    - 3. Set *el*'s steps to run when the result is ready <sup>p654</sup> to the following:
      - 1. Execute the script element<sup>p659</sup> el.
      - 2. <u>Remove</u> *el* from *scripts*.
  - 3. Otherwise, if *el* is not parser-inserted<sup>p654</sup>:
    - Let scripts be el's preparation-time document<sup>p654</sup>'s list of scripts that will execute in order as soon as possible<sup>p659</sup>.
    - 2. Append el to scripts.
    - 3. Set *el*'s steps to run when the result is ready  $p^{654}$  to the following:
      - 1. If *scripts*[0] is not *el*, then abort these steps.

- 2. While *scripts* is not empty, and *scripts*[0]'s <u>result<sup>p654</sup></u> is not "uninitialized":
  - 1. Execute the script element<sup>p659</sup> scripts[0].
  - 2. <u>Remove</u> *scripts*[0].
- 4. Otherwise, if *el* has a <u>defer<sup>p649</sup></u> attribute or *el*'s <u>type<sup>p654</sup></u> is "module":
  - Append *el* to its parser document<sup>p654</sup>'s list of scripts that will execute when the document has finished parsing<sup>p659</sup>.
  - Set *el*'s steps to run when the result is ready<sup>p654</sup> to the following: set *el*'s ready to be parser-executed<sup>p654</sup> to true. (The parser will handle executing the script.)
- 5. Otherwise:
  - 1. Set *el*'s parser document<sup>p654</sup>'s pending parsing-blocking script<sup>p659</sup> to *el*.
  - 2. <u>Block rendering  $p^{133}$  on *el*.</u>
  - Set *el*'s steps to run when the result is ready.<sup>p654</sup> to the following: set *el*'s ready to be parser-executed.<sup>p654</sup> to true. (The parser will handle executing the script.)

### 34. Otherwise:

- 1. Assert: *el*'s result<sup>p654</sup> is *not* "uninitialized".
- 2. If all of the following are true:
  - el's type<sup>p654</sup> is "classic";
  - *el* is <u>parser-inserted</u><sup>p654</sup>;
  - el's parser document<sup>p654</sup> has a style sheet that is blocking scripts<sup>p201</sup>; and
  - either the parser that created *el* is an XML parser<sup>p1365</sup>, or it's an HTML parser<sup>p1252</sup> whose script nesting level<sup>p1254</sup> is not greater than one,

then:

- 1. Set *el*'s <u>parser document<sup>p654</sup></u>'s <u>pending parsing-blocking script<sup>p659</sup></u> to *el*.
- 2. Set *el*'s <u>ready to be parser-executed<sup>p654</sup></u> to true. (The parser will handle executing the script.)
- 3. Otherwise, immediately  $P^{43}$  execute the script element  $P^{659}$  el, even if other scripts are already executing.

Each Document<sup>p128</sup> has a **pending parsing-blocking script**, which is a script<sup>p648</sup> element or null, initially null.

Each <u>Document<sup>p128</sup></u> has a **set of scripts that will execute as soon as possible**, which is a <u>set of script<sup>p648</sup></u> elements, initially empty.

Each <u>Document<sup>p128</sup></u> has a **list of scripts that will execute in order as soon as possible**, which is a <u>list of script<sup>p648</sup></u> elements, initially empty.

Each <u>Document<sup>p128</sup></u> has a **list of scripts that will execute when the document has finished parsing**, which is a <u>list of script<sup>p648</sup></u> elements, initially empty.

## Note

If a script<sup>p648</sup> element that blocks a parser gets moved to another <u>Document<sup>p128</sup></u> before it would normally have stopped blocking that parser, it nonetheless continues blocking that parser until the condition that causes it to be blocking the parser no longer applies (e.g., if the script is a <u>pending parsing-blocking script<sup>p659</sup></u> because the original <u>Document<sup>p128</sup></u> has a style sheet that is <u>blocking scripts<sup>p201</sup></u> when it was parsed, but then the script is moved to another <u>Document<sup>p128</sup></u> before the blocking style sheet(s) loaded, the script still blocks the parser until the style sheets are all loaded, at which time the script executes and the parser is unblocked).

To **execute the script element** given a <u>script<sup>p648</sup></u> element *el*:

1. Let *document* be *el*'s <u>node document</u>.

- 2. If *el*'s <u>preparation-time document</u><sup>p654</sup> is not equal to *document*, then return.
- 3. <u>Unblock rendering  $p^{133}$  on *el*.</u>
- 4. If *el*'s <u>result<sup>p654</sup></u> is null, then <u>fire an event</u> named <u>error<sup>p1451</sup></u> at *el*, and return.
- 5. If *el*'s from an external file<sup>p654</sup> is true, or *el*'s type<sup>p654</sup> is "module", then increment *document*'s ignore-destructive-writes counter<sup>p1134</sup>.
- 6. Switch on el's type<sup>p654</sup>:
  - → "classic"
    - 1. Let *oldCurrentScript* be the value to which *document*'s <u>currentScript</u><sup>p135</sup> object was most recently set.
    - If *el*'s <u>root</u> is <u>not</u> a <u>shadow root</u>, then set <u>document</u>'s <u>currentScript<sup>p135</sup></u> attribute to <u>el</u>. Otherwise, set it to null.

This does not use the <u>in a document tree</u> check, as el could have been removed from the document prior to execution, and in that scenario <u>currentScript<sup>p135</sup></u> still needs to point to it.

- 3. Run the classic script  $p^{1083}$  given by *el*'s result  $p^{654}$ .
- 4. Set *document*'s <u>currentScript</u><sup>p135</sup> attribute to *oldCurrentScript*.

#### ⇔ "module"

- 1. Assert: document's currentScript<sup>p135</sup> attribute is null.
- 2. Run the module script  $p^{1084}$  given by *el*'s result  $p^{654}$ .
- - 1. Register an import map<sup>p1088</sup> given el's relevant global object<sup>p1071</sup> and el's result<sup>p654</sup>.
- 7. Decrement the ignore-destructive-writes counter<sup>p1134</sup> of *document*, if it was incremented in the earlier step.
- 8. If *el*'s from an external file  $p^{p654}$  is true, then fire an event named  $load^{p1451}$  at *el*.

# 4.12.1.2 Scripting languages $S^{p66}$

User agents are not required to support JavaScript. This standard needs to be updated if a language other than JavaScript comes along and gets similar wide adoption by web browsers. Until such a time, implementing other languages is in conflict with this standard, given the processing model defined for the script<sup>P648</sup> element.

Servers should use <u>text/javascript</u><sup>p1454</sup> for JavaScript resources, in accordance with *Updates to ECMAScript Media Types*. Servers should not use other <u>JavaScript MIME types</u> for JavaScript resources, and must not use non-<u>JavaScript MIME types</u>. [RFC9239]<sup>p1461</sup>

For external JavaScript resources, MIME type parameters in <u>Content-Type<sup>p97</sup></u> headers are generally ignored. (In some cases the `charset` parameter has an effect.) However, for the <u>script<sup>p648</sup></u> element's <u>type<sup>p649</sup></u> attribute they are significant; it uses the <u>JavaScript</u> <u>MIME type essence match</u> concept.

#### Note

For example, scripts with their type<sup>p649</sup> attribute set to "text/javascript; charset=utf-8" will not be evaluated, even though that is a valid JavaScript MIME type when parsed.

Furthermore, again for external JavaScript resources, special considerations apply around  $Content-Type^{p97}$  header processing as detailed in the prepare the script element<sup>p655</sup> algorithm and *Fetch*. [FETCH]<sup>p1458</sup>

## 4.12.1.3 Restrictions for contents of script elements §<sup>P66</sup>

#### Note

The easiest and safest way to avoid the rather strange restrictions described in this section is to always escape an ASCII caseinsensitive match for "<!--" as "\x3C!--", "<script" as "\x3Cscript", and "</script" as "\x3C/script" when these sequences appear in literals in scripts (e.g. in strings, regular expressions, or comments), and to avoid writing code that uses such constructs in expressions. Doing so avoids the pitfalls that the restrictions in this section are prone to triggering: namely, that, for historical reasons, parsing of script<sup>p648</sup> blocks in HTML is a strange and exotic practice that acts unintuitively in the face of these sequences.

The <u>script <sup>p648</sup></u> element's <u>descendant text content</u> must match the script production in the following ABNF, the character set for which is Unicode. [ABNE]<sup>p1455</sup>

```
script
             = outer *( comment-open inner comment-close outer )
outer
             = < any string that doesn't contain a substring that matches not-in-outer >
not-in-outer = comment-open
            = < any string that doesn't contain a substring that matches not-in-inner >
inner
not-in-inner = comment-close / script-open
comment-open = "<!--"</pre>
comment-close = "-->"
            = "<" s c r i p t tag-end
script-open
             = %x0053 ; U+0053 LATIN CAPITAL LETTER S
S
             =/ %x0073 ; U+0073 LATIN SMALL LETTER S
S
             = %x0043 ; U+0043 LATIN CAPITAL LETTER C
С
             =/ %x0063 ; U+0063 LATIN SMALL LETTER C
С
             = %x0052 ; U+0052 LATIN CAPITAL LETTER R
r
             =/ %x0072 ; U+0072 LATIN SMALL LETTER R
r
i
             = %x0049 ; U+0049 LATIN CAPITAL LETTER I
i
             =/ %x0069 ; U+0069 LATIN SMALL LETTER I
             = %x0050 ; U+0050 LATIN CAPITAL LETTER P
р
р
             =/ %x0070 ; U+0070 LATIN SMALL LETTER P
t
             = %x0054 ; U+0054 LATIN CAPITAL LETTER T
             =/ %x0074 ; U+0074 LATIN SMALL LETTER T
t
             = %x0009 ; U+0009 CHARACTER TABULATION (tab)
tag-end
tag-end
             =/ %x000A ; U+000A LINE FEED (LF)
tag-end
             =/ %x000C ; U+000C FORM FEED (FF)
             =/ %x0020 ; U+0020 SPACE
tag-end
tag-end
             =/ %x002F ; U+002F SOLIDUS (/)
tag-end
             =/ %x003E ; U+003E GREATER-THAN SIGN (>)
```

When a <u>script<sup>p648</sup></u> element contains <u>script documentation<sup>p662</sup></u>, there are further restrictions on the contents of the element, as described in the section below.

### Example

The following script illustrates this issue. Suppose you have a script that contains a string, as in:

```
const example = 'Consider this string: <!-- <script>';
console.log(example);
```

If one were to put this string directly in a script<sup>p648</sup> block, it would violate the restrictions above:

```
<script>
  const example = 'Consider this string: <!-- <script>';
  console.log(example);
</script>
```

The bigger problem, though, and the reason why it would violate those restrictions, is that actually the script would get parsed weirdly: *the script block above is not terminated*. That is, what looks like a "</script>" end tag in this snippet is actually still part of the <u>script</u><sup>p648</sup> block. The script doesn't execute (since it's not terminated); if it somehow were to execute, as it might if the markup looked as follows, it would fail because the script (highlighted here) is not valid JavaScript:

```
<script>
  const example = 'Consider this string: <!-- <script>';
  console.log(example);
</script>
  <!-- despite appearances, this is actually part of the script still! -->
  <script>
    ... // this is the same script block still...
  </script>
```

What is going on here is that for legacy reasons, "<!--" and "<script" strings in <u>script<sup>p648</sup></u> elements in HTML need to be balanced in order for the parser to consider closing the block.

By escaping the problematic strings as mentioned at the top of this section, the problem is avoided entirely:

```
<script>
// Note: `\x3C` is an escape sequence for `<`.
const example = 'Consider this string: \x3C!-- \x3Cscript>';
console.log(example);
</script>
<!-- this is just a comment between script blocks -->
<script>
... // this is a new script block
</script>
```

It is possible for these sequences to naturally occur in script expressions, as in the following examples:

```
if (x<!--y) { ... }
if ( player<script ) { ... }</pre>
```

In such cases the characters cannot be escaped, but the expressions can be rewritten so that the sequences don't occur, as in:

```
if (x < !--y) { ... }
if (!--y > x) { ... }
if (!(--y) > x) { ... }
if (player < script) { ... }
if (script > player) { ... }
```

Doing this also avoids a different pitfall as well: for related historical reasons, the string "<!--" in <u>classic scripts</u> is actually treated as a line comment start, just like "//".

## 4.12.1.4 Inline documentation for external scripts §P66

If a <u>script</u><sup>p648</sup> element's <u>src</u><sup>p649</sup> attribute is specified, then the contents of the <u>script</u><sup>p648</sup> element, if any, must be such that the value of the <u>text</u><sup>p651</sup> IDL attribute, which is derived from the element's contents, matches the documentation production in the following ABNF, the character set for which is Unicode. [ABNF]<sup>p1455</sup>

```
documentation = *( *( space / tab / comment ) [ line-comment ] newline )
comment = slash star *( not-star / star not-slash ) 1*star slash
line-comment = slash slash *not-newline
; characters
tab = %x0009 ; U+0009 CHARACTER TABULATION (tab)
```

newline	= %x000A ; U+000A LINE FEED (LF)
space	= %x0020 ; U+0020 SPACE
star	= %x002A ; U+002A ASTERISK (*)
slash	= %x002F ; U+002F SOLIDUS (/)
not-newline	= %x0000-0009 / %x000B-10FFFF
	; a <u>scalar value</u> other than U+000A LINE FEED (LF)
not-star	= %x0000-0029 / %x002B-10FFFF
	; a <u>scalar value</u> other than U+002A ASTERISK (*)
not-slash	= %x0000-002E / %x0030-10FFFF
	; a <u>scalar value</u> other than U+002F SOLIDUS (/)

This corresponds to putting the contents of the element in JavaScript comments.

# Note

This requirement is in addition to the earlier restrictions on the syntax of contents of script<sup>p648</sup> elements.

### Example

This allows authors to include documentation, such as license information or API information, inside their documents while still referring to external script files. The syntax is constrained so that authors don't accidentally include what looks like valid script while also providing a src<sup>p649</sup> attribute.

```
<script src="cool-effects.js">
  // create new instances using:
  // var e = new Effect();
  // start the effect using .play, stop using .stop:
  // e.play();
  // e.stop();
</script>
```

# 4.12.1.5 Interaction of script<sup>p648</sup> elements and XSLT §<sup>p66</sup>

### This section is non-normative.

This specification does not define how XSLT interacts with the script<sup>p648</sup> element. However, in the absence of another specification actually defining this, here are some guidelines for implementers, based on existing implementations:

- When an XSLT transformation program is triggered by an <?xml-stylesheet?> processing instruction and the browser implements a direct-to-DOM transformation, <u>script<sup>p648</sup></u> elements created by the XSLT processor need to have its <u>parser</u> <u>document<sup>p654</sup></u> set correctly, and run in document order (modulo scripts marked <u>defer<sup>p649</sup></u> or <u>async<sup>p649</sup></u>), <u>immediately<sup>p43</sup></u>, as the transformation is occurring.
- The XSLTProcessor<sup>p51</sup> transformToDocument()<sup>p51</sup> method adds elements to a Document<sup>p128</sup> object with a null browsing context<sup>p988</sup>, and, accordingly, any script<sup>p648</sup> elements they create need to have their already started<sup>p654</sup> set to true in the prepare the script element<sup>p655</sup> algorithm and never get executed (scripting is disabled<sup>p1071</sup>). Such script<sup>p648</sup> elements still need to have their parser document<sup>p654</sup> set, though, such that their async<sup>p651</sup> IDL attribute will return false in the absence of an async<sup>p649</sup> content attribute.
- The <u>XSLTProcessor<sup>p51</sup> transformToFragment()</u><sup>p51</sup> method needs to create a fragment that is equivalent to one built manually by creating the elements using <u>document.createElementNS()</u>. For instance, it needs to create <u>script<sup>p648</sup></u> elements with null <u>parser document<sup>p654</sup></u> and with their <u>already started<sup>p654</sup></u> set to false, so that they will execute when the fragment is inserted into a document.

The main distinction between the first two cases and the last case is that the first two operate on <u>Document<sup>p128</sup></u>s and the last operates on a fragment.

## 4.12.2 The noscript element §p66

### Categories<sup>p144</sup>:

Metadata content<sup>p147</sup>. Flow content<sup>p147</sup>. Phrasing content<sup>p148</sup>.

### Contexts in which this element can be used p144:

In a head<sup>p170</sup> element of an HTML document, if there are no ancestor noscript p664 elements.

Where <u>phrasing content<sup>p148</sup></u> is expected in <u>HTML documents</u>, if there are no ancestor <u>noscript<sup>p664</sup></u> elements.

### Content model<sup>p144</sup>:

When scripting is disabled  $p^{1071}$ , in a head  $p^{170}$  element: in any order, zero or more link  $p^{174}$  elements, zero or more style  $p^{197}$  elements, and zero or more meta  $p^{186}$  elements.

When scripting is disabled  $p_{1071}$ , not in a head  $p_{170}$  element: transparent  $p_{149}$ , but there must be no noscript element descendants.

Otherwise: text that conforms to the requirements given in the prose.

## Tag omission in text/html<sup>p144</sup>:

Neither tag is omissible.

# Content attributes<sup>p144</sup>:

Global attributes<sup>p152</sup>

#### Accessibility considerations<sup>p145</sup>:

For authors. For implementers.

## DOM interface<sup>p145</sup>:

Uses <u>HTMLElement <sup>p140</sup></u>.

The <u>noscript<sup>p664</sup></u> element <u>represents<sup>p139</sup></u> nothing if <u>scripting is enabled<sup>p1071</sup></u>, and <u>represents<sup>p139</sup></u> its children if <u>scripting is disabled<sup>p1071</sup></u>. It is used to present different markup to user agents that support scripting and those that don't support scripting, by affecting how the document is parsed.

When used in <u>HTML documents</u>, the allowed content model is as follows:

## In a head<sup>p170</sup> element, if scripting is disabled<sup>p1071</sup> for the noscript<sup>p664</sup> element

The <u>noscript<sup>p664</sup></u> element must contain only <u>link<sup>p174</sup></u>, <u>style<sup>p197</sup></u>, and <u>meta<sup>p186</sup></u> elements.

## In a <u>head<sup>p170</sup></u> element, if <u>scripting is enabled<sup>p1071</sup></u> for the <u>noscript<sup>p664</sup></u> element

The <u>noscript</u><sup>p664</sup> element must contain only text, except that invoking the <u>HTML fragment parsing algorithm</u><sup>p1354</sup> with the <u>noscript</u><sup>p664</sup> element as the <u>context</u><sup>p1354</sup> element and the text contents as the <u>input</u> must result in a list of nodes that consists only of <u>link</u><sup>p174</sup>, <u>style</u><sup>p197</sup>, and <u>meta</u><sup>p186</sup> elements that would be conforming if they were children of the <u>noscript</u><sup>p664</sup> element, and no parse errors <sup>p1254</sup>.

### Outside of head<sup>p170</sup> elements, if scripting is disabled<sup>p1071</sup> for the noscript<sup>p664</sup> element

The <u>noscript</u><sup>p664</sup> element's content model is <u>transparent</u><sup>p149</sup>, with the additional restriction that a <u>noscript</u><sup>p664</sup> element must not have a <u>noscript</u><sup>p664</sup> element as an ancestor (that is, <u>noscript</u><sup>p664</sup> can't be nested).

## Outside of head<sup>p170</sup> elements, if scripting is enabled p1071 for the noscript<sup>p664</sup> element

The <u>noscript</u><sup>p664</sup> element must contain only text, except that the text must be such that running the following algorithm results in a conforming document with no <u>noscript</u><sup>p664</sup> elements and no <u>script</u><sup>p648</sup> elements, and such that no step in the algorithm throws an exception or causes an <u>HTML parser</u><sup>p1252</sup> to flag a <u>parse error</u><sup>p1254</sup>:

- 1. Remove every  $\frac{\text{script}^{p648}}{\text{script}}$  element from the document.
- Make a list of every <u>noscript<sup>p664</sup></u> element in the document. For every <u>noscript<sup>p664</sup></u> element in that list, perform the following steps:
  - 1. Let *s* be the <u>child text content</u> of the <u>noscript<sup>p664</sup></u> element.
  - Set the <u>outerHTML<sup>p1140</sup></u> attribute of the <u>noscript<sup>p664</sup></u> element to the value of *s*. (This, as a side-effect, causes the <u>noscript<sup>p664</sup></u> element to be removed from the document.)

664

All these contortions are required because, for historical reasons, the  $noscript^{p664}$  element is handled differently by the <u>HTML</u> parser<sup>p1252</sup> based on whether scripting was enabled or not<sup>p1270</sup> when the parser was invoked.

The **noscript**<sup>p664</sup> element must not be used in <u>XML documents</u>.

### Note

The noscript<sup>p664</sup> element is only effective in the HTML syntax<sup>p1240</sup>, it has no effect in the XML syntax<sup>p1365</sup>. This is because the way it works is by essentially "turning off" the parser when scripts are enabled, so that the contents of the element are treated as pure text and not as real elements. XML does not define a mechanism by which to do this.

The <u>noscript</u><sup>p664</sup> element has no other requirements. In particular, children of the <u>noscript</u><sup>p664</sup> element are not exempt from <u>form</u> submission <sup>p623</sup>, scripting, and so forth, even when <u>scripting is enabled</u><sup>p1071</sup> for the element.

#### Example

In the following example, a <u>noscript<sup>664</sup></u> element is used to provide fallback for a script.

```
<form action="calcSquare.php">
<p>
 <label for=x>Number</label>:
 <input id="x" name="x" type="number">
<script>
 var x = document.getElementById('x');
 var output = document.createElement('p');
 output.textContent = 'Type a number; it will be squared right then!';
 x.form.appendChild(output);
 x.form.onsubmit = function () { return false; }
 x.oninput = function () {
   var v = x.valueAsNumber;
   output.textContent = v + ' squared is ' + v * v;
 };
</script>
<noscript>
 <input type=submit value="Calculate Square">
</noscript>
</form>
```

When script is disabled, a button appears to do the calculation on the server side. When script is enabled, the value is computed on-the-fly instead.

The <u>noscript<sup>p664</sup></u> element is a blunt instrument. Sometimes, scripts might be enabled, but for some reason the page's script might fail. For this reason, it's generally better to avoid using <u>noscript<sup>p664</sup></u>, and to instead design the script to change the page from being a scriptless page to a scripted page on the fly, as in the next example:

```
<form action="calcSquare.php">

<label for=x>Number</label>:
    <input id="x" name="x" type="number">

<input id="submit" type=submit value="Calculate Square">
    <script>
    var x = document.getElementById('x');
    var output = document.createElement('p');
    output.textContent = 'Type a number; it will be squared right then!';
    x.form.appendChild(output);
    x.form.onsubmit = function () { return false; }
    x.oninput = function () {
        var v = x.valueAsNumber;
        output.textContent = v + ' squared is ' + v * v;
    }
}
```

```
};
var submit = document.getElementById('submit');
submit.parentNode.removeChild(submit);
</script>
</form>
```

The above technique is also useful in <u>XML documents</u>, since <u>noscript <sup>p664</sup></u> is not allowed there.

4.12.3 The template element Sp66 6	
Categories <sup>p144</sup> :	
Metadata content <sup>p147</sup> .	
Flow content <sup>p147</sup> .	
Phrasing content <sup>p148</sup> .	
Script-supporting element <sup>p149</sup> .	
Contexts in which this element can be used <sup>p144</sup> :	
Where metadata content <sup>p147</sup> is expected.	
Where <u>phrasing content <sup>p148</sup></u> is expected.	
Where <u>script-supporting elements<sup>p149</sup></u> are expected.	
As a child of a <u>colgroup<sup>p483</sup></u> element that doesn't have a <u>span<sup>p484</sup></u> attribute.	
Content model <sup>p144</sup> :	
Nothing $p^{146}$ (for clarification, see example $p^{667}$ ).	
Tag omission in text/html <sup>p144</sup> :	
Neither tag is omissible.	
Content attributes p144:	
Global attributes <sup>p152</sup>	
shadowrootmode <sup>p666</sup> — Enables streaming declarative shadow roots	
shadowrootdelegatesfocus <sup>p667</sup> — Sets delegates focus on a declarative shadow root	
shadowrootclonable <sup>p667</sup> — Sets clonable on a declarative shadow root	
shadowrootserializable $p^{667}$ — Sets serializable plis on a declarative shadow root	
Accessibility considerations <sup>p145</sup> :	
For authors.	
For implementers.	
DOM interface <sup>p145</sup> :	
(IDL [Exposed=Window]	
<pre>interface HTMLTemplateElement : HTMLElement {</pre>	
[HTMLConstructor] constructor();	
readonly attribute <u>DocumentFragment</u> content;	
[CEReactions] attribute DOMString shadowRootMode;	
[CEReactions] attribute boolean shadowRootDelegatesFocus;	
[CEReactions] attribute boolean shadowRootClonable;	
[CEReactions] attribute boolean shadowRootSerializable;	
};	

The <u>template<sup>p666</sup></u> element is used to declare fragments of HTML that can be cloned and inserted in the document by script.

In a rendering, the <u>template<sup>p666</sup></u> element <u>represents<sup>p139</sup></u> nothing.

The **shadowrootmode** content attribute is an <u>enumerated attribute <sup>p74</sup></u> with the following keywords and states:

Keyword	State	Brief description				
open	open	The template element represents an open declarative shadow root.				
closed	closed	The template element represents a closed declarative shadow root.				

The <u>shadowrootmode<sup>p666</sup></u> attribute's *invalid value default<sup>p74</sup>* and *missing value default<sup>p74</sup>* are both the **none** state.

The **shadowrootdelegatesfocus** content attribute is a <u>boolean attribute<sup>p73</sup></u>.

The **shadowrootclonable** content attribute is a <u>boolean attribute<sup>p73</sup></u>.

The **shadowrootserializable** content attribute is a <u>boolean attribute<sup>p73</sup></u>.

The template contents<sup>p667</sup> of a template<sup>p666</sup> element are not children of the element itself<sup>p1242</sup>.

# Note

It is also possible, as a result of DOM manipulation, for a <u>template<sup>p666</sup></u> element to contain <u>Text</u> nodes and element nodes; however, having any is a violation of the <u>template<sup>p666</sup></u> element's content model, since its content model is defined as <u>nothing<sup>p146</sup></u>.

### Example

For example, consider the following document:

```
<!doctype html>
<html lang="en">
<head>
<title>Homework</title>
<body>
<template id="template">Smile!</template>
<script>
let num = 3;
const fragment = document.getElementById('template').content.cloneNode(true);
while (num--> 1) {
    fragment.firstChild.before(fragment.firstChild.cloneNode(true));
    fragment.firstChild.textContent += fragment.lastChild.textContent;
    }
    document.body.appendChild(fragment);
</script>
</html>
```

The  $p^{p226}$  element in the template<sup>p666</sup> is *not* a child of the template<sup>p666</sup> in the DOM; it is a child of the DocumentFragment returned by the template<sup>p666</sup> element's content<sup>p668</sup> IDL attribute.

If the script were to call <u>appendChild()</u> on the <u>template<sup>p666</sup></u> element, that would add a child to the <u>template<sup>p666</sup></u> element (as for any other element); however, doing so is a violation of the <u>template<sup>p666</sup></u> element's content model.

template	. <u>content<sup>p668</sup></u>				
Returns	s the <u>template co</u>	ntents <sup>p667</sup> (a <u>Docu</u>	<u>mentFragment</u> ).		

Each <u>template<sup>p666</sup></u> element has an associated <u>DocumentFragment</u> object that is its **template contents**. The <u>template contents</u> have <u>no conformance requirements<sup>p138</sup></u>. When a <u>template<sup>p666</sup></u> element is created, the user agent must run the following steps to establish the <u>template contents<sup>p667</sup></u>:

- 1. Let *doc* be the <u>template<sup>p666</sup></u> element's <u>node document's appropriate template contents owner document<sup>p667</sup></u>.
- 2. Create a <u>DocumentFragment</u> object whose <u>node document</u> is *doc* and <u>host</u> is the <u>template</u><sup>p666</sup> element.
- 3. Set the <u>template<sup>p666</sup></u> element's <u>template contents<sup>p667</sup></u> to the newly created <u>DocumentFragment</u> object.

A <u>Document<sup>p128</sup></u> doc's appropriate template contents owner document is the <u>Document<sup>p128</sup></u> returned by the following algorithm:

1. If *doc* is not a <u>Document<sup>p128</sup></u> created by this algorithm, then:

- 1. If doc does not yet have an associated inert template document, then:
  - Let new doc be a new <u>Document<sup>p128</sup></u> (whose <u>browsing context<sup>p988</sup></u> is null). This is "a <u>Document<sup>p128</sup></u> created by this algorithm" for the purposes of the step above.
  - 2. If *doc* is an <u>HTML document</u>, mark *new doc* as an <u>HTML document</u> also.
  - 3. Let *doc*'s <u>associated inert template document <sup>p668</sup></u> be *new doc*.
- 2. Set *doc* to *doc*'s <u>associated inert template document<sup>p668</sup></u>.

Each <u>Document<sup>p128</sup></u> not created by this algorithm thus gets a single <u>Document<sup>p128</sup></u> to act as its proxy for owning the <u>template contents<sup>p667</sup></u> of all its <u>template<sup>p666</sup></u> elements, so that they aren't in a <u>browsing context<sup>p987</sup></u> and thus remain inert (e.g. scripts do not run). Meanwhile, <u>template<sup>p666</sup></u> elements inside <u>Document<sup>p128</sup></u> objects that are created by this algorithm just reuse the same <u>Document<sup>p128</sup></u> owner for their contents.

2. Return doc.

The adopting steps (with node and oldDocument as parameters) for template<sup>p666</sup> elements are the following:

1. Let doc be node's node document's appropriate template contents owner document<sup>667</sup>.

Note

node's <u>node document</u> is the <u>Document</u><sup>p128</sup> object that node was just adopted into.

2. Adopt node's template contents<sup>p667</sup> (a DocumentFragment object) into doc.

The **content** getter steps are to return <u>template<sup>p666</sup></u>'s <u>template contents<sup>p667</sup></u>, if the <u>template contents<sup>p667</sup></u> is not a <u>ShadowRoot</u> node; otherwise null.

The shadowRootMode IDL attribute must reflect<sup>p102</sup> the shadowrootmode<sup>p666</sup> content attribute, limited to only known values<sup>p103</sup>.

The **shadowRootDelegatesFocus** IDL attribute must reflect<sup>p102</sup> the <u>shadowrootdelegatesfocus</u><sup>p667</sup> content attribute.

The **shadowRootClonable** IDL attribute must reflect<sup>p102</sup> the **shadowrootclonable**<sup>p667</sup> content attribute.

The **shadowRootSerializable** IDL attribute must <u>reflect<sup>p102</sup></u> the <u>shadowrootserializable</u><sup>p667</sup> content attribute.

The <u>cloning steps</u> for a <u>template<sup>p666</sup></u> element *node* being cloned to a copy *copy* must run the following steps:

- 1. If the *clone children flag* is not set in the calling <u>clone</u> algorithm, return.
- Let copied contents be the result of cloning all the children of node's template contents<sup>p667</sup>, with document set to copy's template contents<sup>p667</sup>'s node document, and with the clone children flag set.
- 3. Append *copied contents* to *copy*'s template contents<sup>p667</sup>.

#### Example

In this example, a script populates a table four-column with data from a data structure, using a <u>template<sup>p666</sup></u> to provide the element structure instead of manually generating the structure from markup.

```
<!DOCTYPE html>
<html lang='en'>
<title>Cat data</title>
<script>
// Data is hard-coded here, but could come from the server
var data = [
    { name: 'Pillar', color: 'Ticked Tabby', sex: 'Female (neutered)', legs: 3 },
    { name: 'Hedral', color: 'Tuxedo', sex: 'Male (neutered)', legs: 4 },
];
</script>
```

```
<thead>
 <tr>
  Name Color Sex Legs
<template id="row">
  </template>
<script>
var template = document.querySelector('#row');
for (var i = 0; i < data.length; i += 1) {</pre>
  var cat = data[i];
  var clone = template.content.cloneNode(true);
  var cells = clone.querySelectorAll('td');
  cells[0].textContent = cat.name;
  cells[1].textContent = cat.color;
  cells[2].textContent = cat.sex;
  cells[3].textContent = cat.legs;
  template.parentNode.appendChild(clone);
}
</script>
```

This example uses <u>cloneNode()</u> on the <u>template<sup>p666</sup></u>'s contents; it could equivalently have used <u>document.importNode()</u>, which does the same thing. The only difference between these two APIs is when the <u>node document</u> is updated: with <u>cloneNode()</u> it is updated when the nodes are appended with <u>appendChild()</u>, with <u>document.importNode()</u> it is updated when the nodes are cloned.

# 4.12.3.1 Interaction of template<sup>p666</sup> elements with XSLT and XPath §<sup>p66</sup>

#### This section is non-normative.

This specification does not define how XSLT and XPath interact with the <u>template<sup>p666</sup></u> element. However, in the absence of another specification actually defining this, here are some guidelines for implementers, which are intended to be consistent with other processing described in this specification:

- An XSLT processor based on an XML parser that acts as described in this specification<sup>p1365</sup> needs to act as if <u>template <sup>p666</sup></u> elements contain as descendants their <u>template contents <sup>p667</sup></u> for the purposes of the transform.
- An XSLT processor that outputs a DOM needs to ensure that nodes that would go into a <u>template<sup>p666</sup></u> element are instead placed into the element's <u>template contents<sup>p667</sup></u>.
- XPath evaluation using the XPath DOM API when applied to a <u>Document<sup>p128</sup></u> parsed using the <u>HTML parser<sup>p1252</sup></u> or the <u>XML</u> parser<sup>p1365</sup> described in this specification needs to ignore <u>template contents<sup>p667</sup></u>.

4.12.4 The slot element § <sup>p66</sup>	
Categories <sup>p144</sup> :	
<u>Flow content<sup>p147</sup></u> .	
Phrasing content <sup>p148</sup> .	
Contexts in which this element can be used <sup>p144</sup> :	
Where phrasing content <sup>p148</sup> is expected.	
Content model <sup>p144</sup> :	
Transparent <sup>p149</sup>	

## Tag omission in text/html<sup>p144</sup>:

Neither tag is omissible.

# Content attributes p144:

<u>Global attributes<sup>p152</sup></u> <u>name<sup>p670</sup></u> — Name of shadow tree slot

# Accessibility considerations<sup>p145</sup>:

For authors. For implementers.

## DOM interface<sup>p145</sup>:

```
IDL [Exposed=Window]
interface HTMLSlotElement : HTMLElement {
   [HTMLConstructor] constructor();

   [CEReactions] attribute DOMString name;
   sequence<Node> assignedNodes(optional AssignedNodesOptions options = {});
   sequence<Element> assignedElements(optional AssignedNodesOptions options = {});
   undefined assign((Element or Text)... nodes);
  };

  dictionary AssignedNodesOptions {
   boolean flatten = false;
  };
```

The <u>slot</u><sup>p669</sup> element defines a <u>slot</u>. It is typically used in a <u>shadow tree</u>. A <u>slot</u><sup>p669</sup> element <u>represents</u><sup>p139</sup> its <u>assigned nodes</u>, if any, and its contents otherwise.

The name content attribute may contain any string value. It represents a slot's name.

## Note

The name<sup>p670</sup> attribute is used to assign slots to other elements: a  $slot^{p669}$  element with a name<sup>p670</sup> attribute creates a named <u>slot</u> to which any element is assigned if that element has a  $slot^{p152}$  attribute whose value matches that name<sup>p670</sup> attribute's value, and the  $slot^{p669}$  element is a child of the <u>shadow tree</u> whose <u>root</u>'s <u>host</u> has that corresponding  $slot^{p152}$  attribute value.

### For web developers (non-normative)

# slot.name<sup>p670</sup>

Can be used to get and set *slot*'s name.

### slot.assignedNodes<sup>p671</sup>()

Returns slot's assigned nodes.

# slot.assignedNodes<sup>p671</sup>({ flatten: true })

Returns *slot*'s <u>assigned nodes</u>, if any, and *slot*'s children otherwise, and does the same for any <u>slot</u><sup>p669</sup> elements encountered therein, recursively, until there are no <u>slot</u><sup>p669</sup> elements left.

# slot.assignedElements<sup>p671</sup>()

Returns *slot*'s assigned nodes, limited to elements.

# slot.assignedElements<sup>p671</sup>({ flatten: true })

Returns the same as <u>assignedNodes({ flatten: true })<sup>p671</sup></u>, limited to elements.

# slot.assign<sup>p671</sup>(...nodes)

Sets *slot*'s manually assigned nodes  $p^{670}$  to the given *nodes*.

The **name** IDL attribute must reflect<sup>p102</sup> the content attribute of the same name.

The <u>slot<sup>p669</sup></u> element has **manually assigned nodes**, which is an <u>ordered set</u> of <u>slottables</u> set by <u>assign()<sup>p671</sup></u>. This set is initially empty.

The manually assigned nodes  $p^{670}$  set can be implemented using weak references to the <u>slottables</u>, because this set is not directly accessible from script.

The **assignedNodes**(options) method steps are:

- 1. If options["<u>flatten</u><sup>p670</sup>"] is false, then return <u>this</u>'s <u>assigned nodes</u>.
- 2. Return the result of finding flattened slottables with this.

The **assignedElements**(options) method steps are:

- 1. If options["flatten<sup>p670</sup>"] is false, then return this's assigned nodes, filtered to contain only Element nodes.
- 2. Return the result of finding flattened slottables with this, filtered to contain only Element nodes.

The **assign(...nodes)** method steps are:

- 1. For each node of this's manually assigned nodes p670, set node's manual slot assignment to null.
- 2. Let *nodesSet* be a new <u>ordered set</u>.
- 3. For each node of nodes:
  - If node's manual slot assignment refers to a slot<sup>p669</sup>, then remove node from that slot<sup>p669</sup>'s manually assigned nodes<sup>p670</sup>.
  - 2. Set node's manual slot assignment to this.
  - 3. Append node to nodesSet.
- 4. Set this's manually assigned nodes<sup>p670</sup> to nodesSet.
- 5. Run assign slottables for a tree for this's root.

# 4.12.5 The canvas element §P67

# Categories<sup>p144</sup>:

Elow content<sup>p147</sup>. Phrasing content<sup>p148</sup>. Embedded content<sup>p148</sup> Palpable content<sup>p148</sup>.

### Contexts in which this element can be used<sup>p144</sup>:

Where embedded content<sup>p148</sup> is expected.

## Content model<sup>p144</sup>:

 $\frac{\text{Transparent}^{p149}}{\text{number of the second s$ 

#### Tag omission in text/html<sup>p144</sup>:

Neither tag is omissible.

#### **Content attributes**<sup>p144</sup>:

Global attributes<sup>p152</sup> width<sup>p672</sup> — Horizontal dimension height<sup>p672</sup> — Vertical dimension

## Accessibility considerations<sup>p145</sup>:

For authors. For implementers.

## DOM interface<sup>p145</sup>:

```
(DL typedef (CanvasRenderingContext2D or ImageBitmapRenderingContext or WebGLRenderingContext or GPUCanvasContext) RenderingContext;
[Exposed=Window]
interface HTMLCanvasElement : HTMLElement {
 [HTMLConstructor] constructor();
 [CEReactions] attribute unsigned long width;
 [CEReactions] attribute unsigned long height;
 RenderingContext? getContext(DOMString contextId, optional any options = null);
 USVString toDataURL(optional DOMString type = "image/png", optional any quality);
 undefined toBlob(BlobCallback _callback, optional DOMString type = "image/png", optional any
 quality);
 OffscreenCanvas transferControlToOffscreen();
 };
 callback BlobCallback = undefined (Blob? blob);
```

The <u>canvas</u><sup>p671</sup> element provides scripts with a resolution-dependent bitmap canvas, which can be used for rendering graphs, game graphics, art, or other visual images on the fly.

Authors should not use the <u>canvas<sup>p671</sup></u> element in a document when a more suitable element is available. For example, it is inappropriate to use a <u>canvas<sup>p671</sup></u> element to render a page heading: if the desired presentation of the heading is graphically intense, it should be marked up using appropriate elements (typically  $h1^{p213}$ ) and then styled using CSS and supporting technologies such as <u>shadow trees</u>.

When authors use the <u>canvas<sup>p671</sup></u> element, they must also provide content that, when presented to the user, conveys essentially the same function or purpose as the <u>canvas<sup>p671</sup></u>'s bitmap. This content may be placed as content of the <u>canvas<sup>p671</sup></u> element. The contents of the <u>canvas<sup>p671</sup></u> element, if any, are the element's <u>fallback content<sup>p148</sup></u>.

In interactive visual media, if <u>scripting is enabled plo71</u> for the <u>canvas pro11</u> element, and if support for <u>canvas pro11</u> elements has been enabled, then the <u>canvas pro11</u> element <u>represents plo90</u> embedded content plo00 consisting of a dynamically created image, the element's bitmap.

In non-interactive, static, visual media, if the <u>canvas<sup>p671</sup></u> element has been previously associated with a rendering context (e.g. if the page was viewed in an interactive visual medium and is now being printed, or if some script that ran during the page layout process painted on the element), then the <u>canvas<sup>p671</sup></u> element represents<sup>p139</sup> <u>embedded content<sup>p148</sup></u> with the element's current bitmap and size. Otherwise, the element represents its <u>fallback content<sup>p148</sup></u> instead.

In non-visual media, and in visual media if <u>scripting is disabled<sup>p1071</sup></u> for the <u>canvas<sup>p671</sup></u> element or if support for <u>canvas<sup>p671</sup></u> elements has been disabled, the <u>canvas<sup>p671</sup></u> element <u>represents<sup>p139</sup></u> its <u>fallback content<sup>p148</sup></u> instead.

When a <u>canvas<sup>p671</sup></u> element <u>represents<sup>p139</sup></u> <u>embedded content<sup>p148</sup></u>, the user can still focus descendants of the <u>canvas<sup>p671</sup></u> element (in the <u>fallback content<sup>p148</sup></u>). When an element is <u>focused<sup>p830</sup></u>, it is the target of keyboard interaction events (even though the element itself is not visible). This allows authors to make an interactive canvas keyboard-accessible: authors should have a one-to-one mapping of interactive regions to <u>focusable areas<sup>p829</sup></u> in the <u>fallback content<sup>p148</sup></u>. (Focus has no effect on mouse interaction events.) [UIEVENTS]<sup>p1462</sup>

An element whose nearest canvas  $p^{p671}$  element ancestor is <u>being rendered</u> and <u>represents p139</u> embedded content is an element that is **being used as relevant canvas fallback content**.

The <u>canvas<sup>p671</sup></u> element has two attributes to control the size of the element's bitmap: **width** and **height**. These attributes, when specified, must have values that are <u>valid non-negative integers<sup>p75</sup></u>. The <u>rules for parsing non-negative integers<sup>p75</sup></u> must be used to **obtain their numeric values**. If an attribute is missing, or if parsing its value returns an error, then the default value must be used instead. The <u>width<sup>p672</sup></u> attribute defaults to 300, and the <u>height<sup>p672</sup></u> attribute defaults to 150.

When setting the value of the width<sup>p672</sup> or height<sup>p672</sup> attribute, if the context mode<sup>p673</sup> of the canvas<sup>p671</sup> element is set to

placeholder<sup>p673</sup>, the user agent must throw an "InvalidStateError" DOMException and leave the attribute's value unchanged.

The <u>natural dimensions</u> of the <u>canvas<sup>p671</sup></u> element when it <u>represents<sup>p139</sup></u> <u>embedded content<sup>p148</sup></u> are equal to the dimensions of the element's bitmap.

The user agent must use a square pixel density consisting of one pixel of image data per coordinate space unit for the bitmaps of a canvas<sup>p671</sup> and its rendering contexts.

## Note

A canvas<sup>p671</sup> element can be sized arbitrarily by a style sheet, its bitmap is then subject to the <u>'object-fit'</u> CSS property.

The bitmaps of  $canvas^{p671}$  elements, the bitmaps of  $ImageBitmap^{p1161}$  objects, as well as some of the bitmaps of rendering contexts, such as those described in the sections on the <u>CanvasRenderingContext2D<sup>p676</sup></u> and <u>ImageBitmapRenderingContext<sup>p734</sup></u> objects below, have an **origin-clean** flag, which can be set to true or false. Initially, when the <u>canvas<sup>p671</sup></u> element or <u>ImageBitmap<sup>p1161</sup></u> object is created, its bitmap's <u>origin-clean<sup>p673</sup></u> flag must be set to true.

A <u>canvas<sup>p671</sup></u> element can have a rendering context bound to it. Initially, it does not have a bound rendering context. To keep track of whether it has a rendering context or not, and what kind of rendering context it is, a <u>canvas<sup>p671</sup></u> also has a **canvas context mode**, which is initially **none** but can be changed to either **placeholder**, **2d**, **bitmaprenderer**, **webgl**, **webgl2**, or **webgpu** by algorithms defined in this specification.

When its <u>canvas context mode<sup>p673</sup></u> is <u>none<sup>p673</sup></u>, a <u>canvas<sup>p671</sup></u> element has no rendering context, and its bitmap must be <u>transparent</u> black with a <u>natural width</u> equal to the <u>numeric value<sup>p672</sup></u> of the element's <u>width<sup>p672</sup></u> attribute and a <u>natural height</u> equal to the <u>numeric value<sup>p672</sup></u> of the element's <u>width<sup>p672</sup></u> attribute and a <u>natural height</u> equal to the <u>numeric value<sup>p672</sup></u> of the element's <u>height<sup>p672</sup></u> attribute, those values being interpreted in <u>CSS pixels</u>, and being updated as the attributes are set, changed, or removed.

When its <u>canvas context mode<sup>p673</sup></u> is <u>placeholder<sup>p673</sup></u>, a <u>canvas<sup>p671</sup></u> element has no rendering context. It serves as a placeholder for an <u>OffscreenCanvas<sup>p736</sup></u> object, and the content of the <u>canvas<sup>p671</sup></u> element is updated by the <u>OffscreenCanvas<sup>p736</sup></u> object's rendering context.

When a <u>canvas<sup>p671</sup></u> element represents <u>embedded content<sup>p148</sup></u>, it provides a <u>paint source</u> whose width is the element's <u>natural width</u>, whose height is the element's <u>natural height</u>, and whose appearance is the element's bitmap.

Whenever the width<sup>p672</sup> and height<sup>p672</sup> content attributes are set, removed, changed, or redundantly set to the value they already have, then the user agent must perform the action from the row of the following table that corresponds to the canvas<sup>p671</sup> element's context mode<sup>p673</sup>.

Context Mode <sup>p673</sup>	Action
2d <sup>p673</sup>	Follow the steps to set bitmap dimensions <sup>p683</sup> to the numeric values <sup>p672</sup> of the width <sup>p672</sup> and height <sup>p672</sup> content attributes.
webgl <sup>p673</sup> or webgl2 <sup>p673</sup>	Follow the behavior defined in the WebGL specifications. [WEBGL] <sup>p1463</sup>
webgpu <sup>p673</sup>	Follow the behavior defined in WebGPU. [WEBGPU] <sup>p1463</sup>
bitmaprenderer <sup>p673</sup>	If the context's <u>bitmap mode<sup>p735</sup></u> is set to <u>blank<sup>p735</sup></u> , run the steps to <u>set an ImageBitmapRenderingContext's output bitmap<sup>p735</sup></u> , passing the <u>canvas<sup>p671</sup></u> element's rendering context.
placeholder <sup>p673</sup>	Do nothing.
none <sup>p673</sup>	Do nothing.

The width and height IDL attributes must reflect<sup>p102</sup> the respective content attributes of the same name, with the same defaults. MDN

# For web developers (non-normative)

# context = canvas.getContext<sup>p674</sup>(contextId [, options ])

Returns an object that exposes an API for drawing on the canvas. *contextld* specifies the desired API: "2d<sup>p674</sup>", "<u>bitmaprenderer<sup>p674</sup></u>", "<u>webgl2<sup>p674</sup></u>", or "<u>webgpu<sup>p674</sup></u>". *options* is handled by that API.

This specification defines the " $2d^{p674}$ " and "bitmaprenderer<sup>p674</sup>" contexts below. The WebGL specifications define the "webgl<sup>p674</sup>" and "webgl<sup>p674</sup>" contexts. WebGPU defines the "webgpu<sup>p674</sup>" context. [WEBGL]<sup>p1463</sup> [WEBGPU]<sup>p1463</sup>

Returns null if *contextId* is not supported, or if the canvas has already been initialized with another context type (e.g., trying to get a " $2d^{p674}$ " context after getting a "webgl<sup>p674</sup>" context).

The **getContext(***contextId*, *options*) method of the <u>canvas</u><sup>p671</sup> element, when invoked, must run these steps:

- 1. If options is not an object, then set options to null.
- 2. Set *options* to the result of <u>converting</u> *options* to a JavaScript value.
- 3. Run the steps in the cell of the following table whose column header matches this  $\frac{p^{671}}{2}$  element's  $\frac{p^{671}}{2}$  and whose row header matches *contextId*:

	none <sup>p673</sup>	2d <sup>p673</sup>	bitmaprenderer <sup>p673</sup>	webgl <sup>p673</sup> or	webgpu <sup>p673</sup>	placeholder <sup>p673</sup>
"2d"	<ol> <li>Let <i>context</i> be the result of running the 2D context creation algorithm<sup>p602</sup> given this and <i>options</i>.</li> <li>Set this's context mode<sup>p673</sup> to 2d<sup>p673</sup>.</li> <li>Return <i>context</i>.</li> </ol>	Return the same object as was returned the last time the method was invoked with this same first argument.	Return null.	webgl2 <sup>p673</sup> Return null.	Return null.	Throw an "InvalidStateError" DOMException.
"bitmaprenderer"	<ol> <li>Let <i>context</i> be the result of running the <u>ImageBitmapRenderingContext</u> creation algorithm<sup>p736</sup> given this and <i>options</i>.</li> <li>Set this's context mode<sup>p673</sup> to <u>bitmaprenderer<sup>p673</sup></u>.</li> <li>Return <i>context</i>.</li> </ol>	Return null.	Return the same object as was returned the last time the method was invoked with this same first argument.	Return null.	Return null.	Throw an "InvalidStateError" DOMException.
"webgl" or "webgl2", if the user agent supports the WebGL feature in its current configuration	<ol> <li>Let <i>context</i> be the result of following the instructions given in the WebGL specifications' <i>Context Creation</i> sections. [WEBGL]<sup>p1463</sup></li> <li>If <i>context</i> is null, then return null; otherwise set this's context mode<sup>p673</sup> to webgl<sup>p673</sup> or webgl2<sup>p673</sup>.</li> <li>Return <i>context</i>.</li> </ol>	Return null.	Return null.	Return the same object as was returned the last time the method was invoked with this same first argument.	Return null.	Throw an "InvalidStateError" DOMException.
"webgpu", if the user agent supports the WebGPU feature in its current configuration	<ol> <li>Let <i>context</i> be the result of following the instructions given in <i>WebGPU</i>'s Canvas Rendering section. [WEBGPU]<sup>p1463</sup></li> <li>If <i>context</i> is null, then return null; otherwise set this's context mode<sup>p673</sup> to webgpu<sup>p673</sup>.</li> </ol>	Return null.	Return null.	Return null.	Return the same object as was returned the last time the method was invoked with this same first argument.	Throw an "InvalidStateError" DOMException.

	none <sup>p673</sup>	2d <sup>p673</sup>	bitmaprenderer <sup>p673</sup>	webgl <sup>p673</sup> or webgl2 <sup>p673</sup>	webgpu <sup>p673</sup>	placeholder <sup>p673</sup>
	3. Return <i>context</i> .					
An unsupported value*	Return null.	Return null.	Return null.	Return null.	Return null.	Throw an "InvalidStateError" DOMException.

\* For example, the "webgl<sup>p674</sup>" or "webgl2<sup>p674</sup>" value in the case of a user agent having exhausted the graphics hardware's abilities and having no software fallback implementation.

### For web developers (non-normative)

# url = canvas.toDataURL<sup>p675</sup>([ type [, quality ] ])

Returns a data: URL for the image in the canvas.

The first argument, if provided, controls the type of the image to be returned (e.g. PNG or JPEG). The default is "<u>image/png<sup>p1453</sup></u>"; that type is also used if the given type isn't supported. The second argument applies if the type is an image format that supports variable quality (such as "<u>image/jpeg<sup>p1453</sup></u>"), and is a number in the range 0.0 to 1.0 inclusive indicating the desired quality level for the resulting image.

When trying to use types other than "image/png<sup>p1453</sup>", authors can check if the image was really returned in the requested format by checking to see if the returned string starts with one of the exact strings "data:image/png," or "data:image/png;". If it does, the image is PNG, and thus the requested type was not supported. (The one exception to this is if the canvas has either no height or no width, in which case the result might simply be "data: ".)

# canvas.toBlob<sup>p675</sup>(callback [, type [, quality ] ])

Creates a **Blob** object representing a file containing the image in the canvas, and invokes a callback with a handle to that object.

The second argument, if provided, controls the type of the image to be returned (e.g. PNG or JPEG). The default is "image/ png<sup>p1453</sup>"; that type is also used if the given type isn't supported. The third argument applies if the type is an image format that supports variable quality (such as "image/jpeg<sup>p1453</sup>"), and is a number in the range 0.0 to 1.0 inclusive indicating the desired quality level for the resulting image.

## canvas.transferControlToOffscreen<sup>p676</sup>()

Returns a newly created <u>OffscreenCanvas<sup>p736</sup></u> object that uses the <u>canvas<sup>p671</sup></u> element as a placeholder. Once the <u>canvas<sup>p671</sup></u> element has become a placeholder for an <u>OffscreenCanvas<sup>p736</sup></u> object, its natural size can no longer be changed, and it cannot have a rendering context. The content of the placeholder canvas is updated on the <u>OffscreenCanvas<sup>p736</sup></u>'s <u>relevant agent<sup>p1061</sup></u>'s <u>event loop<sup>p1104</sup></u>'s <u>update the rendering<sup>p1109</sup></u> steps.

The **toDataURL(***type*, *quality*) method, when invoked, must run these steps:

- 1. If this <u>canvas<sup>p671</sup></u> element's bitmap's <u>origin-clean<sup>p673</sup></u> flag is set to false, then throw a <u>"SecurityError" DOMException</u>.
- 2. If this <u>canvas<sup>p671</sup></u> element's bitmap has no pixels (i.e. either its horizontal dimension or its vertical dimension is zero) then return the string "data: ,". (This is the shortest <u>data: URL</u>; it represents the empty string in a text/plain resource.)
- 3. Let file be a serialization of this canvas element's bitmap as a file  $p^{742}$ , passing type and quality if given.
- 4. If file is null then return "data:,".
- 5. Return a data: URL representing file. [RFC2397]<sup>p1461</sup>

The toBlob(callback, type, quality) method, when invoked, must run these steps:

- 1. If this <u>canvas<sup>p671</sup></u> element's bitmap's <u>origin-clean<sup>p673</sup></u> flag is set to false, then throw a <u>"SecurityError" DOMException</u>.
- 2. Let *result* be null.
- If this <u>canvas<sup>p671</sup></u> element's bitmap has pixels (i.e., neither its horizontal dimension nor its vertical dimension is zero), then set *result* to a copy of this <u>canvas<sup>p671</sup></u> element's bitmap.
- 4. Run these steps in parallel<sup>p43</sup>:
  - 1. If result is non-null, then set result to a serialization of result as a file<sup>p742</sup> with type and quality if given.

- Queue an element task<sup>p1107</sup> on the canvas blob serialization task source given the <u>canvas<sup>p671</sup></u> element to run these steps:
  - If *result* is non-null, then set *result* to a new <u>Blob</u> object, created in the <u>relevant realm<sup>p1071</sup></u> of this <u>canvas<sup>p671</sup></u> element, representing *result*. [FILEAPI]<sup>p1458</sup>
  - 2. Invoke callback with « result ».

The transferControlToOffscreen() method, when invoked, must run these steps:

- 1. If this <u>canvas<sup>p671</sup></u> element's <u>context mode<sup>p673</sup></u> is not set to <u>none<sup>p673</sup></u>, throw an <u>"InvalidStateError" DOMException</u>.
- Let offscreenCanvas be a new OffscreenCanvas<sup>p736</sup> object with its width and height equal to the values of the width<sup>p672</sup> and height<sup>p672</sup> content attributes of this canvas<sup>p671</sup> element.
- 3. Set the <u>placeholder canvas element<sup>p737</sup></u> of *offscreenCanvas* to a weak reference to this <u>canvas<sup>p671</sup></u> element.
- 4. Set this <u>canvas<sup>p671</sup></u> element's <u>context mode<sup>p673</sup></u> to <u>placeholder<sup>p673</sup></u>.
- 5. Return offscreenCanvas.

## 4.12.5.1 The 2D rendering context $S^{p67}$

```
( IDL
    typedef (HTMLImageElement or
              SVGImageElement) HTMLOrSVGImageElement;
     typedef (HTMLOrSVGImageElement or
              HTMLVideoElement or
             HTMLCanvasElement or
              ImageBitmap or
              OffscreenCanvas or
             VideoFrame) CanvasImageSource;
    enum PredefinedColorSpace { "srgb", "display-p3" };
     enum CanvasFillRule { "nonzero", "evenodd" };
    dictionary CanvasRenderingContext2DSettings {
      boolean alpha = true;
      boolean desynchronized = false;
      PredefinedColorSpace colorSpace = "srgb";
      boolean willReadFrequently = false;
    };
     enum ImageSmoothingQuality { "low", "medium", "high" };
     [Exposed=Window]
     interface CanvasRenderingContext2D {
      // back-reference to the canvas
      readonly attribute HTMLCanvasElement canvas;
      CanvasRenderingContext2DSettings getContextAttributes();
    };
    CanvasRenderingContext2D includes CanvasState;
     CanvasRenderingContext2D includes CanvasTransform;
     CanvasRenderingContext2D includes CanvasCompositing;
     CanvasRenderingContext2D includes CanvasImageSmoothing;
     CanvasRenderingContext2D includes CanvasFillStrokeStyles;
     CanvasRenderingContext2D includes CanvasShadowStyles;
     CanvasRenderingContext2D includes CanvasFilters;
     CanvasRenderingContext2D includes CanvasRect;
     CanvasRenderingContext2D includes CanvasDrawPath;
```

```
CanvasRenderingContext2D includes CanvasUserInterface;
CanvasRenderingContext2D includes CanvasText;
CanvasRenderingContext2D includes CanvasDrawImage;
CanvasRenderingContext2D includes CanvasImageData;
CanvasRenderingContext2D includes CanvasPathDrawingStyles;
CanvasRenderingContext2D includes CanvasTextDrawingStyles;
CanvasRenderingContext2D includes CanvasPath;
interface mixin CanvasState {
 // state
 undefined save(); // push state on state stack
 undefined restore(); // pop state stack and restore state
 undefined reset(); // reset the rendering context to its default state
 boolean isContextLost(); // return whether context is lost
};
interface mixin CanvasTransform {
 // transformations (default transform is the identity matrix)
 undefined scale(unrestricted double x, unrestricted double y);
 undefined rotate(unrestricted double angle);
  undefined translate(unrestricted double x, unrestricted double y);
 undefined transform(unrestricted double a, unrestricted double b, unrestricted double c, unrestricted
double d, unrestricted double e, unrestricted double f);
  [NewObject] DOMMatrix getTransform();
 undefined setTransform(unrestricted double a, unrestricted double b, unrestricted double c,
unrestricted double d, unrestricted double e, unrestricted double f);
 undefined setTransform(optional DOMMatrix2DInit transform = {});
 undefined resetTransform();
};
interface mixin CanvasCompositing {
 // compositing
 attribute unrestricted double globalAlpha; // (default 1.0)
 attribute DOMString globalCompositeOperation; // (default "source-over")
};
interface mixin CanvasImageSmoothing {
 // image smoothing
 attribute boolean imageSmoothingEnabled; // (default true)
 attribute ImageSmoothingQuality imageSmoothingQuality; // (default low)
};
interface mixin CanvasFillStrokeStyles {
 // colors and styles (see also the CanvasPathDrawingStyles and CanvasTextDrawingStyles interfaces)
 attribute (DOMString or CanvasGradient or CanvasPattern) strokeStyle; // (default black)
 attribute (DOMString or CanvasGradient or CanvasPattern) fillStyle; // (default black)
 CanvasGradient createLinearGradient(double x0, double y0, double x1, double y1);
 CanvasGradient createRadialGradient(double x0, double y0, double r0, double x1, double y1, double r1);
  CanvasGradient createConicGradient(double startAngle, double x, double y);
 CanvasPattern? createPattern(CanvasImageSource image, [LegacyNullToEmptyString] DOMString repetition);
};
interface mixin CanvasShadowStyles {
 // shadows
 attribute unrestricted double shadowOffsetX; // (default 0)
 attribute unrestricted double shadowOffsetY; // (default 0)
 attribute unrestricted double shadowBlur; // (default 0)
```

```
attribute DOMString shadowColor; // (default transparent black)
};
interface mixin CanvasFilters {
  // filters
  attribute DOMString filter; // (default "none")
};
interface mixin CanvasRect {
  // rects
  undefined <u>clearRect(unrestricted</u> double x, unrestricted double y, unrestricted double w, unrestricted
double h);
  undefined fillRect(unrestricted double x, unrestricted double y, unrestricted double w, unrestricted
double h):
  undefined strokeRect(unrestricted double x, unrestricted double y, unrestricted double w,
unrestricted double h);
};
interface mixin CanvasDrawPath {
  // path API (see also <u>CanvasPath</u>)
  undefined beginPath();
  undefined fill(optional CanvasFillRule fillRule = "nonzero");
  undefined fill(Path2D path, optional CanvasFillRule fillRule = "nonzero");
  undefined stroke();
  undefined stroke(Path2D path);
  undefined clip(optional CanvasFillRule fillRule = "nonzero");
  undefined clip(Path2D path, optional CanvasFillRule fillRule = "nonzero");
  boolean isPointInPath(unrestricted double x, unrestricted double y, optional CanvasFillRule =
"nonzero");
  boolean isPointInPath(Path2D path, unrestricted double x, unrestricted double y, optional
CanvasFillRule fillRule = "nonzero");
  boolean isPointInStroke(unrestricted double x, unrestricted double y);
  boolean isPointInStroke(Path2D path, unrestricted double x, unrestricted double y);
};
interface mixin CanvasUserInterface {
  undefined drawFocusIfNeeded(Element element);
  undefined drawFocusIfNeeded(Path2D path, Element element);
  undefined scrollPathIntoView();
  undefined scrollPathIntoView(Path2D path);
};
interface mixin CanvasText {
  // text (see also the <u>CanvasPathDrawingStyles</u> and <u>CanvasTextDrawingStyles</u> interfaces)
  undefined fillText(DOMString text, unrestricted double x, unrestricted double y, optional
unrestricted double maxWidth);
  undefined strokeText(DOMString text, unrestricted double x, unrestricted double y, optional
unrestricted double maxWidth);
 TextMetrics measureText(DOMString text);
};
interface mixin CanvasDrawImage {
  // drawing images
  undefined <u>drawImage(CanvasImageSource</u> image, unrestricted double dx, unrestricted double dy);
  undefined <u>drawImage(CanvasImageSource</u> image, unrestricted double dx, unrestricted double dy,
unrestricted double dw, unrestricted double dh);
  undefined <u>drawImage(CanvasImageSource</u> image, unrestricted double sx, unrestricted double sy,
unrestricted double sw, unrestricted double sh, unrestricted double dx, unrestricted double dy,
unrestricted double dw, unrestricted double dh);
};
```

```
interface mixin CanvasImageData {
 // pixel manipulation
 ImageData createImageData([EnforceRange] long sw, [EnforceRange] long sh, optional ImageDataSettings
settings = {});
 ImageData createImageData(ImageData imagedata);
 ImageData getImageData([EnforceRange] long sx, [EnforceRange] long sw,
[EnforceRange] long sh, optional ImageDataSettings settings = {});
 undefined putImageData(ImageData imagedata, [EnforceRange] long dx, [EnforceRange] long dy);
 undefined putImageData(ImageData imagedata, [EnforceRange] long dx, [EnforceRange] long dy,
[EnforceRange] long dirtyX, [EnforceRange] long dirtyY, [EnforceRange] long dirtyWidth, [EnforceRange]
long dirtyHeight);
};
enum CanvasLineCap { "butt", "round", "square" };
enum CanvasLineJoin { "round", "bevel", "miter" };
enum CanvasTextAlign {    "start", "end", "left", "right", "center" };
enum CanvasTextBaseline { "top", "hanging", "middle", "alphabetic", "ideographic", "bottom" };
enum CanvasDirection { "<u>ltr</u>", "<u>rtl</u>", "<u>inherit</u>" };
enum CanvasFontKerning { "auto", "normal", "none" };
enum CanvasFontStretch { "ultra-condensed", "extra-condensed", "condensed", "semi-condensed", "normal",
"<u>semi-expanded</u>", "<u>expanded</u>", "<u>extra-expanded</u>", "<u>ultra-expanded</u>" };
enum CanvasFontVariantCaps { "<u>normal</u>", "<u>small-caps</u>", "<u>all-small-caps</u>", "<u>petite-caps</u>", "<u>all-petite-caps</u>",
"<u>unicase</u>", "<u>titling-caps</u>" };
enum CanvasTextRendering { "auto", "optimizeSpeed", "optimizeLegibility", "geometricPrecision" };
interface mixin CanvasPathDrawingStyles {
 // line caps/joins
 attribute unrestricted double lineWidth; // (default 1)
 attribute CanvasLineCap lineCap; // (default "butt")
 attribute CanvasLineJoin lineJoin; // (default "miter")
 attribute unrestricted double miterLimit; // (default 10)
 // dashed lines
 undefined setLineDash(sequence<unrestricted double> segments); // default empty
 sequence<unrestricted double> getLineDash();
 attribute unrestricted double lineDashOffset;
};
interface mixin CanvasTextDrawingStyles {
 // text
 attribute DOMString font; // (default 10px sans-serif)
 attribute CanvasTextAlign textAlign; // (default: "start")
 attribute <u>CanvasTextBaseline</u> textBaseline; // (default: "alphabetic")
 attribute CanvasDirection direction; // (default: "inherit")
 attribute DOMString letterSpacing; // (default: "0px")
 attribute CanvasFontKerning fontKerning; // (default: "auto")
 attribute CanvasFontStretch fontStretch; // (default: "normal")
 attribute CanvasFontVariantCaps fontVariantCaps; // (default: "normal")
 attribute <u>CanvasTextRendering</u> textRendering; // (default: "auto")
 attribute DOMString wordSpacing; // (default: "0px")
};
interface mixin CanvasPath {
 // shared path API methods
 undefined closePath();
 undefined moveTo(unrestricted double x, unrestricted double y);
 undefined lineTo(unrestricted double x, unrestricted double y);
 undefined quadraticCurveTo(unrestricted double cpx, unrestricted double cpy, unrestricted double x,
unrestricted double y);
 undefined <u>bezierCurveTo</u>(unrestricted double cp1x, unrestricted double cp1y, unrestricted double cp2x,
unrestricted double cp2y, unrestricted double x, unrestricted double y);
```

```
undefined arcTo(unrestricted double x1, unrestricted double y1, unrestricted double x2, unrestricted
double y2, unrestricted double radius);
 undefined rect(unrestricted double x, unrestricted double y, unrestricted double w, unrestricted
double h);
 undefined roundRect(unrestricted double x, unrestricted double y, unrestricted double w, unrestricted
double h, optional (unrestricted double or <u>DOMPointInit</u> or sequence<(unrestricted double or
DOMPointInit()>) radii = 0);
  undefined arc(unrestricted double x, unrestricted double y, unrestricted double radius, unrestricted
double startAngle, unrestricted double endAngle, optional boolean counterclockwise = false);
 undefined ellipse(unrestricted double x, unrestricted double y, unrestricted double radiusX,
unrestricted double radiusY, unrestricted double rotation, unrestricted double startAngle, unrestricted
double endAngle, optional boolean counterclockwise = false);
};
[Exposed=(Window,Worker)]
interface CanvasGradient {
 // opaque object
 undefined addColorStop(double offset, DOMString color);
};
[Exposed=(Window,Worker)]
interface CanvasPattern {
 // opaque object
 undefined setTransform(optional DOMMatrix2DInit transform = {});
};
[Exposed=(Window,Worker)]
interface TextMetrics {
 // x-direction
 readonly attribute double width; // advance width
 readonly attribute double actualBoundingBoxLeft;
  readonly attribute double actualBoundingBoxRight;
 // y-direction
  readonly attribute double fontBoundingBoxAscent;
  readonly attribute double fontBoundingBoxDescent;
  readonly attribute double actualBoundingBoxAscent;
  readonly attribute double actualBoundingBoxDescent;
  readonly attribute double emHeightAscent;
  readonly attribute double emHeightDescent;
  readonly attribute double hangingBaseline;
  readonly attribute double <u>alphabeticBaseline;</u>
  readonly attribute double ideographicBaseline;
};
dictionary ImageDataSettings {
 PredefinedColorSpace colorSpace;
};
[Exposed=(Window,Worker),
Serializable]
interface ImageData {
 constructor(unsigned long sw, unsigned long sh, optional ImageDataSettings settings = {});
  constructor(Uint8ClampedArray data, unsigned long sw, optional unsigned long sh, optional
ImageDataSettings settings = {});
  readonly attribute unsigned long width;
  readonly attribute unsigned long height;
  readonly attribute Uint8ClampedArray data;
  readonly attribute PredefinedColorSpace colorSpace;
```

```
};
```

```
[Exposed=(Window,Worker)]
interface Path2D {
    constructor(optional (Path2D or DOMString) path);
    undefined addPath(Path2D path, optional DOMMatrix2DInit transform = {});
};
Path2D includes CanvasPath;
```

To maintain compatibility with existing web content, user agents need to enumerate methods defined in <u>CanvasUserInterface<sup>p678</sup></u> immediately after the <u>stroke()</u><sup>p715</sup> method on <u>CanvasRenderingContext2D</u><sup>p676</sup> objects.

### For web developers (non-normative)

context = canvas.getContext<sup>p674</sup>('2d' [, { [ alpha<sup>p683</sup>: true ] [, desynchronized<sup>p683</sup>: false ] [, colorSpace<sup>p683</sup>: 'srgb'] [, willReadFrequently<sup>p683</sup>: false ]} ])

Returns a <u>CanvasRenderingContext2D<sup>p676</sup></u> object that is permanently bound to a particular <u>canvas<sup>p671</sup></u> element.

If the <u>alpha<sup>p683</sup></u> member is false, then the context is forced to always be opaque.

If the <u>desynchronized<sup>p683</sup></u> member is true, then the context might be <u>desynchronized<sup>p681</sup></u>.

The <u>colorSpace<sup>p683</sup></u> member specifies the <u>color space<sup>p682</sup></u> of the rendering context.

If the willReadFrequently<sup>p683</sup> member is true, then the context is marked for readback optimization<sup>p682</sup>.

### context.canvas<sup>p683</sup>

Returns the  $canvas^{p671}$  element.

## attributes = context.getContextAttributes<sup>p682</sup>()

Returns an object whose:

- alpha<sup>p681</sup> member is true if the context has an alpha channel, or false if it was forced to be opaque.
- <u>desynchronized<sup>p683</sup></u> member is true if the context can be <u>desynchronized<sup>p681</sup></u>.
- <u>colorSpace<sup>p683</sup></u> member is a string indicating the context's <u>color space<sup>p682</sup></u>.
- willReadFrequently<sup>p683</sup> member is true if the context is marked for readback optimization<sup>p682</sup>.

A <u>CanvasRenderingContext2D<sup>p676</sup></u> object has an **output bitmap** that is initialized when the object is created.

The <u>output bitmap  $^{p681}$ </u> has an <u>origin-clean  $^{p673}$ </u> flag, which can be set to true or false. Initially, when one of these bitmaps is created, its <u>origin-clean  $^{p673}$ </u> flag must be set to true.

The <u>CanvasRenderingContext2D<sup>p676</sup></u> object also has an **alpha** boolean. When a <u>CanvasRenderingContext2D<sup>p676</sup></u> object's <u>alpha<sup>p681</sup></u> is false, then its alpha channel must be fixed to 1.0 (fully opaque) for all pixels, and attempts to change the alpha component of any pixel must be silently ignored.

## Note

Thus, the bitmap of such a context starts off as <u>opaque black</u> instead of <u>transparent black</u>; <u>clearRect()</u><sup>p711</sup> always results in <u>opaque black</u> pixels, every fourth byte from <u>getImageData()</u><sup>p722</sup> is always 255, the <u>putImageData()</u><sup>p723</sup> method effectively ignores every fourth byte in its input, and so on. However, the alpha component of styles and images drawn onto the canvas are still honoured up to the point where they would impact the <u>output bitmap</u><sup>p681</sup>'s alpha channel; for instance, drawing a 50% transparent white square on a freshly created <u>output bitmap</u><sup>p681</sup> with its <u>alpha</u><sup>p681</sup> set to false will result in a fully-opaque gray square.

The <u>CanvasRenderingContext2D<sup>p676</sup></u> object also has a **desynchronized** boolean. When a <u>CanvasRenderingContext2D<sup>p676</sup></u> object's <u>desynchronized<sup>p681</sup></u> is true, then the user agent may optimize the rendering of the canvas to reduce the latency, as measured from input events to rasterization, by desynchronizing the canvas paint cycle from the event loop, bypassing the ordinary user agent rendering algorithm, or both. Insofar as this mode involves bypassing the usual paint mechanisms, rasterization, or both, it might introduce visible tearing artifacts.

The user agent usually renders on a buffer which is not being displayed, quickly swapping it and the one being scanned out for presentation; the former buffer is called back buffer and the latter front buffer. A popular technique for reducing latency is called front buffer rendering, also known as single buffer rendering, where rendering happens in parallel and racily with the scanning out process. This technique reduces the latency at the price of potentially introducing tearing artifacts and can be used to implement in total or part of the desynchronized<sup>p681</sup> boolean. [MULTIPLEBUFFERING]<sup>p1460</sup>

### Note

The <u>desynchronized<sup>p681</sup></u> boolean can be useful when implementing certain kinds of applications, such as drawing applications, where the latency between input and rasterization is critical.

The <u>CanvasRenderingContext2D<sup>p676</sup></u> object also has a **will read frequently** boolean. When a <u>CanvasRenderingContext2D<sup>p676</sup></u> object's <u>will read frequently<sup>p682</sup></u> is true, the user agent may optimize the canvas for readback operations.

## Note

On most devices the user agent needs to decide whether to store the canvas's <u>output bitmap<sup>p681</sup></u> on the GPU (this is also called "hardware accelerated"), or on the CPU (also called "software"). Most rendering operations are more performant for accelerated canvases, with the major exception being readback with <u>getImageData()<sup>p722</sup></u>, <u>toDataURL()<sup>p675</sup></u>, or <u>toBlob()<sup>p675</sup></u>. <u>CanvasRenderingContext2D<sup>p676</sup></u> objects with <u>will read frequently<sup>p682</sup></u> equal to true tell the user agent that the webpage is likely to perform many readback operations and that it is advantageous to use a software canvas.

The <u>CanvasRenderingContext2D<sup>p676</sup></u> object also has a **color space** setting of type <u>PredefinedColorSpace<sup>p676</sup></u>. The <u>CanvasRenderingContext2D<sup>p676</sup></u> object's <u>color space<sup>p682</sup></u> indicates the color space for the <u>output bitmap<sup>p681</sup></u>.

The **getContextAttributes()** method steps are to return «[ "alpha<sup>p683</sup>"  $\rightarrow$  this's alpha<sup>p683</sup>, "desynchronized<sup>p683</sup>"  $\rightarrow$  this's desynchronized<sup>p683</sup>, "colorSpace<sup>p683</sup>"  $\rightarrow$  this's color space<sup>p682</sup>, "willReadFrequently<sup>p683</sup>"  $\rightarrow$  this's will read frequently<sup>p682</sup>]».

The <u>CanvasRenderingContext2D<sup>p676</sup></u> 2D rendering context represents a flat linear Cartesian surface whose origin (0,0) is at the top left corner, with the coordinate space having x values increasing when going right, and y values increasing when going down. The x-coordinate of the right-most edge is equal to the width of the rendering context's <u>output bitmap<sup>p681</sup></u> in <u>CSS pixels</u>; similarly, the y-coordinate of the bottom-most edge is equal to the height of the rendering context's <u>output bitmap<sup>p681</sup></u> in <u>CSS pixels</u>; similarly, the

The size of the coordinate space does not necessarily represent the size of the actual bitmaps that the user agent will use internally or during rendering. On high-definition displays, for instance, the user agent may internally use bitmaps with four device pixels per unit in the coordinate space, so that the rendering remains at high quality throughout. Anti-aliasing can similarly be implemented using oversampling with bitmaps of a higher resolution than the final image on the display.

#### Example

Using <u>CSS pixels</u> to describe the size of a rendering context's <u>output bitmap<sup>p681</sup></u> does not mean that when rendered the canvas will cover an equivalent area in <u>CSS pixels</u>. <u>CSS pixels</u> are reused for ease of integration with CSS features, such as text layout.

In other words, the <u>canvas<sup>p671</sup></u> element below's rendering context has a 200x200 <u>output bitmap<sup>p681</sup></u> (which internally uses <u>CSS</u> <u>pixels</u> as a unit for ease of integration with CSS) and is rendered as 100x100 <u>CSS pixels</u>:

<canvas width=200 height=200 style=width:100px;height:100px>

The **2D context creation algorithm**, which is passed a *target* (a <u>canvas<sup>p671</sup></u> element) and *options*, consists of running these steps:

- Let settings be the result of <u>converting</u> options to the dictionary type <u>CanvasRenderingContext2DSettings</u><sup>p676</sup>. (This can throw an exception.).
- 2. Let *context* be a new <u>CanvasRenderingContext2D<sup>p676</sup></u> object.
- 3. Initialize *context*'s <u>canvas</u><sup>p683</sup> attribute to point to *target*.
- 4. Set *context*'s <u>output bitmap</u><sup>p681</sup> to the same bitmap as *target*'s bitmap (so that they are shared).
- 5. Set bitmap dimensions<sup>p683</sup> to the numeric values<sup>p672</sup> of target's width<sup>p672</sup> and height<sup>p672</sup> content attributes.

- 6. Set context's <u>alpha</u><sup>p681</sup> to settings["alpha"].
- 7. Set *context*'s <u>desynchronized</u><sup>p681</sup> to *settings*["desynchronized"].
- 8. Set context's <u>color space</u><sup>p682</sup> to settings["colorSpace"].
- 9. Set context's will read frequently<sup>p682</sup> to settings["willReadFrequently"].
- 10. Return context.

When the user agent is to **set bitmap dimensions** to *width* and *height*, it must run these steps:

- 1. Reset the rendering context to its default state <sup>p685</sup>.
- 2. Resize the output bitmap<sup>p681</sup> to the new width and height.
- 3. Let canvas be the canvas<sup>p671</sup> element to which the rendering context's canvas<sup>p683</sup> attribute was initialized.
- 4. If <u>the numeric value<sup>p672</sup></u> of *canvas*'s <u>width<sup>p672</sup></u> content attribute differs from *width*, then set *canvas*'s <u>width<sup>p672</sup></u> content attribute to the shortest possible string representing *width* as a <u>valid non-negative integer<sup>p75</sup></u>.
- If the numeric value<sup>p672</sup> of canvas's height<sup>p672</sup> content attribute differs from height, then set canvas's height<sup>p672</sup> content attribute to the shortest possible string representing height as a valid non-negative integer<sup>p75</sup>.

#### Example

Only one square appears to be drawn in the following example:

```
// canvas is a reference to a <canvas> element
var context = canvas.getContext('2d');
context.fillRect(0,0,50,50);
canvas.setAttribute('width', '300'); // clears the canvas
context.fillRect(0,100,50,50);
canvas.width = canvas.width; // clears the canvas
context.fillRect(100,0,50,50); // only this square remains
```

The canvas attribute must return the value it was initialized to when the object was created.

The <u>PredefinedColorSpace<sup>p676</sup></u> enumeration is used to specify the <u>color space<sup>p682</sup></u> of the canvas's backing store.

The "srgb" value indicates the 'srgb' color space.

The "display-p3" value indicates the <u>'display-p3'</u> color space.

### Note

Algorithms for converting between color spaces are found in the <u>Predefined color spaces</u> section of CSS Color. [CSSCOLOR]<sup>p1456</sup>

The <u>CanvasFillRule<sup>p676</sup></u> enumeration is used to select the **fill rule** algorithm by which to determine if a point is inside or outside a path.

The value "nonzero" value indicates the nonzero winding rule, wherein a point is considered to be outside a shape if the number of times a half-infinite straight line drawn from that point crosses the shape's path going in one direction is equal to the number of times it crosses the path going in the other direction.

The "evenodd" value indicates the even-odd rule, wherein a point is considered to be outside a shape if the number of times a halfinfinite straight line drawn from that point crosses the shape's path is even.

If a point is not outside a shape, it is inside the shape.

The <u>ImageSmoothingQuality</u><sup>p676</sup> enumeration is used to express a preference for the interpolation quality to use when smoothing images.

The "low" value indicates a preference for a low level of image interpolation quality. Low-quality image interpolation may be more computationally efficient than higher settings.

The "medium" value indicates a preference for a medium level of image interpolation quality.

The "high" value indicates a preference for a high level of image interpolation quality. High-quality image interpolation may be more computationally expensive than lower settings.

### Note

Bilinear scaling is an example of a relatively fast, lower-quality image-smoothing algorithm. Bicubic or Lanczos scaling are examples of image-smoothing algorithms that produce higher-quality output. This specification does not mandate that specific interpolation algorithms be used.

### 4.12.5.1.1 Implementation notes §<sup>p68</sup>

### This section is non-normative.

The <u>output bitmap</u><sup>p681</sup>, when it is not directly displayed by the user agent, implementations can, instead of updating this bitmap, merely remember the sequence of drawing operations that have been applied to it until such time as the bitmap's actual data is needed (for example because of a call to <u>drawImage()</u><sup>p718</sup>, or the <u>createImageBitmap()</u><sup>p1163</sup> factory method). In many cases, this will be more memory efficient.

The bitmap of a <u>canvas<sup>p671</sup></u> element is the one bitmap that's pretty much always going to be needed in practice. The <u>output bitmap<sup>p681</sup></u> of a rendering context, when it has one, is always just an alias to a <u>canvas<sup>p671</sup></u> element's bitmap.

Additional bitmaps are sometimes needed, e.g. to enable fast drawing when the canvas is being painted at a different size than its natural size, or to enable double buffering so that graphics updates, like page scrolling for example, can be processed concurrently while canvas draw commands are being executed.

## 4.12.5.1.2 The canvas state §<sup>p68</sup>

Objects that implement the CanvasState<sup>p677</sup> interface maintain a stack of drawing states. Drawing states consist of:

- The current transformation matrix<sup>p703</sup>.
- The current <u>clipping region<sup>p715</sup></u>.
- The current letter spacing<sup>p692</sup>, word spacing<sup>p692</sup>, fill style<sup>p707</sup>, stroke style<sup>p707</sup>, filter<sup>p728</sup>, global alpha<sup>p726</sup>, and compositing and blending operator<sup>p726</sup>.
- The current values of the following attributes: lineWidth<sup>p686</sup>, lineCap<sup>p686</sup>, lineJoin<sup>p686</sup>, miterLimit<sup>p686</sup>, lineDashOffset<sup>p687</sup>, shadowOffsetX<sup>p727</sup>, shadowOffsetX<sup>p727</sup>, shadowBlur<sup>p727</sup>, shadowColor<sup>p727</sup>, font<sup>p691</sup>, textAlign<sup>p691</sup>, textBaseline<sup>p691</sup>, direction<sup>p692</sup>, fontKerning<sup>p692</sup>, fontStretch<sup>p692</sup>, fontVariantCaps<sup>p692</sup>, textRendering<sup>p692</sup>, imageSmoothingEnabled<sup>p726</sup>, imageSmoothingQuality<sup>p726</sup>.
- The current dash list p686.

## Note

The rendering context's bitmaps are not part of the drawing state, as they depend on whether and how the rendering context is bound to a  $canvas^{p671}$  element.

Objects that implement the <u>CanvasState<sup>p677</sup></u> mixin have a **context lost** boolean, that is initialized to false when the object is created. The <u>context lost<sup>p684</sup></u> value is updated in the <u>context lost steps<sup>p1110</sup></u>.

For web developers (non-normative)

## context.save<sup>p685</sup>()

Pushes the current state onto the stack.

## context.restore<sup>p685</sup>()

Pops the top state on the stack, restoring the context to that state.

## context.reset<sup>p685</sup>()

Resets the rendering context, which includes the backing buffer, the drawing state stack, path, and styles.

#### context.isContextLost<sup>p685</sup>()

Returns true if the rendering context was lost. Context loss can occur due to driver crashes, running out of memory, etc. In these cases, the canvas loses its backing storage and takes steps to <u>reset the rendering context to its default state</u><sup>p685</sup>.

The save() method steps are to push a copy of the current drawing state onto the drawing state stack.

The **restore()** method steps are to pop the top entry in the drawing state stack, and reset the drawing state it describes. If there is no saved state, then the method must do nothing.

The **reset()** method steps are to reset the rendering context to its default state<sup>p685</sup>.

## To reset the rendering context to its default state:

- 1. Clear canvas's bitmap to transparent black.
- 2. Empty the list of subpaths in context's <u>current default path p714</u>.
- 3. Clear the context's drawing state stack.
- 4. Reset everything that <u>drawing state<sup>p684</sup></u> consists of to their initial values.

The **isContextLost()** method steps are to return this's context lost<sup>p684</sup>.

#### 4.12.5.1.3 Line styles §<sup>p68</sup>

For web developers (non-normative) <pre>context.lineWidth<sup>p686</sup> [ = value ]</pre>
<pre>styles.lineWidth<sup>p636</sup> [ = value ]</pre>
Returns the current line width.
Can be set, to change the line width. Values that are not finite values greater than zero are ignored.
<pre>context.lineCap<sup>p686</sup> [ = value ]</pre>
<pre>styles.lineCap<sup>p686</sup> [ = value ]</pre>
Returns the current line cap style.
Can be set, to change the line cap style.
The possible line cap styles are "butt", "round", and "square". Other values are ignored.
<pre>context.lineJoin<sup>p686</sup> [ = value ]</pre>
styles. <u>lineJoin<sup>p686</sup> [ = value</u> ]
Returns the current line join style.
Can be set, to change the line join style.
The possible line join styles are "bevel", "round", and "miter". Other values are ignored.
<pre>context.miterLimit<sup>p686</sup> [ = value ]</pre>
<pre>styles.miterLimit<sup>p686</sup> [ = value ]</pre>
Returns the current miter limit ratio.
Can be set, to change the miter limit ratio. Values that are not finite values greater than zero are ignored.

## context.setLineDash<sup>p686</sup>(segments)

## styles.setLineDash<sup>p686</sup>(segments)

Sets the current line dash pattern (as used when stroking). The argument is a list of distances for which to alternately have the line on and the line off.

## segments = context.getLineDash<sup>p687</sup>()

## segments = styles.getLineDash<sup>p687</sup>()

Returns a copy of the current line dash pattern. The array returned will always have an even number of entries (i.e. the pattern is normalized).

#### context.lineDashOffset<sup>p687</sup>

## styles.lineDashOffset<sup>p687</sup>

Returns the phase offset (in the same units as the line dash pattern).

Can be set, to change the phase offset. Values that are not finite values are ignored.

Objects that implement the <u>CanvasPathDrawingStyles<sup>p679</sup></u> interface have attributes and methods (defined in this section) that control how lines are treated by the object.

The **lineWidth** attribute gives the width of lines, in coordinate space units. On getting, it must return the current value. On setting, zero, negative, infinite, and NaN values must be ignored, leaving the value unchanged; other values must change the current value to the new value.

When the object implementing the <u>CanvasPathDrawingStyles<sup>p679</sup></u> interface is created, the <u>lineWidth<sup>p686</sup></u> attribute must initially have the value 1.0.

The **lineCap** attribute defines the type of endings that UAs will place on the end of lines. The three valid values are "butt", "round", and "square".

On getting, it must return the current value. On setting, the current value must be changed to the new value.

When the object implementing the <u>CanvasPathDrawingStyles</u><sup>p679</sup> interface is created, the <u>lineCap</u><sup>p686</sup> attribute must initially have the value "butt".

The **lineJoin** attribute defines the type of corners that UAs will place where two lines meet. The three valid values are "bevel", "round", and "miter".

On getting, it must return the current value. On setting, the current value must be changed to the new value.

When the object implementing the <u>CanvasPathDrawingStyles<sup>p679</sup></u> interface is created, the <u>lineJoin<sup>p686</sup></u> attribute must initially have the value "miter".

When the <u>lineJoin<sup>666</sup></u> attribute has the value "miter", strokes use the miter limit ratio to decide how to render joins. The miter limit ratio can be explicitly set using the **miterLimit** attribute. On getting, it must return the current value. On setting, zero, negative, infinite, and NaN values must be ignored, leaving the value unchanged; other values must change the current value to the new value.

When the object implementing the <u>CanvasPathDrawingStyles<sup>p679</sup></u> interface is created, the <u>miterLimit<sup>p686</sup></u> attribute must initially have the value 10.0.

Each <u>CanvasPathDrawingStyles<sup>p679</sup></u> object has a **dash list**, which is either empty or consists of an even number of non-negative numbers. Initially, the <u>dash list<sup>p686</sup></u> must be empty.

The **setLineDash**(*segments*) method, when invoked, must run these steps:

1. If any value in *segments* is not finite (e.g. an Infinity or a NaN value), or if any value is negative (less than zero), then return (without throwing an exception; user agents could show a message on a developer console, though, as that would be helpful for debugging).

- 2. If the number of elements in *segments* is odd, then let *segments* be the concatenation of two copies of *segments*.
- 3. Let the object's <u>dash list<sup>p686</sup></u> be *segments*.

When the **getLineDash()** method is invoked, it must return a sequence whose values are the values of the object's <u>dash list<sup>p686</sup></u>, in the same order.

It is sometimes useful to change the "phase" of the dash pattern, e.g. to achieve a "marching ants" effect. The phase can be set using the **lineDashOffset** attribute. On getting, it must return the current value. On setting, infinite and NaN values must be ignored, leaving the value unchanged; other values must change the current value to the new value.

When the object implementing the <u>CanvasPathDrawingStyles<sup>p679</sup></u> interface is created, the <u>lineDashOffset<sup>p687</sup></sub> attribute must initially</u> have the value 0.0.</u></sup></u></sup>

When a user agent is to **trace a path**, given an object *style* that implements the <u>CanvasPathDrawingStyles</u><sup>p679</sup> interface, it must run the following algorithm. This algorithm returns a new <u>path</u><sup>p696</sup>.

- 1. Let *path* be a copy of the path being traced.
- 2. Prune all zero-length line segments<sup>p696</sup> from *path*.
- 3. Remove from path any subpaths containing no lines (i.e. subpaths with just one point).
- 4. Replace each point in each subpath of *path* other than the first point and the last point of each subpath by a *join* that joins the line leading to that point to the line leading out of that point, such that the subpaths all consist of two points (a starting point with a line leading out of it, and an ending point with a line leading into it), one or more lines (connecting the points and the joins), and zero or more joins (each connecting one line to another), connected together such that each subpath is a series of one or more lines with a join between each one and a point on each end.
- 5. Add a straight closing line to each closed subpath in *path* connecting the last point and the first point of that subpath; change the last point to a join (from the previously last line to the newly added closing line), and change the first point to a join (from the newly added closing line to the first line).
- 6. If style's dash list<sup>p686</sup> is empty, then jump to the step labeled convert.
- 7. Let *pattern width* be the concatenation of all the entries of *style*'s <u>dash list<sup>p686</sup></u>, in coordinate space units.
- 8. For each subpath subpath in path, run the following substeps. These substeps mutate the subpaths in path in vivo.
  - 1. Let *subpath width* be the length of all the lines of *subpath*, in coordinate space units.
  - 2. Let *offset* be the value of *style*'s <u>lineDashOffset</u><sup>p687</sup>, in coordinate space units.
  - 3. While *offset* is greater than *pattern width*, decrement it by *pattern width*.

While offset is less than zero, increment it by pattern width.

- 4. Define *L* to be a linear coordinate line defined along all lines in *subpath*, such that the start of the first line in the subpath is defined as coordinate 0, and the end of the last line in the subpath is defined as coordinate *subpath width*.
- 5. Let *position* be zero minus *offset*.
- 6. Let *index* be 0.
- 7. Let *current state* be *off* (the other states being *on* and *zero-on*).
- 8. Dash on: Let segment length be the value of style's dash list<sup>p686</sup>'s indexth entry.
- 9. Increment position by segment length.
- 10. If *position* is greater than *subpath width*, then end these substeps for this subpath and start them again for the next subpath; if there are no more subpaths, then jump to the step labeled *convert* instead.
- 11. If segment length is nonzero, then let current state be on.
- 12. Increment *index* by one.
- 13. Dash off: Let segment length be the value of style's dash list p686's indexth entry.

- 14. Let *start* be the offset *position* on *L*.
- 15. Increment position by segment length.
- 16. If *position* is less than zero, then jump to the step labeled *post-cut*.
- 17. If start is less than zero, then let start be zero.
- 18. If *position* is greater than *subpath width*, then let *end* be the offset *subpath width* on *L*. Otherwise, let *end* be the offset *position* on *L*.
- 19. Jump to the first appropriate step:

#### ↔ If segment length is zero and current state is off

Do nothing, just continue to the next step.

#### ⇔ If current state is off

Cut the line on which *end* finds itself short at *end* and place a point there, cutting in two the subpath that it was in; remove all line segments, joins, points, and subpaths that are between *start* and *end*; and finally place a single point at *start* with no lines connecting to it.

The point has a *directionality* for the purposes of drawing line caps (see below). The directionality is the direction that the original line had at that point (i.e. when *L* was defined above).

#### → Otherwise

Cut the line on which *start* finds itself into two at *start* and place a point there, cutting in two the subpath that it was in, and similarly cut the line on which *end* finds itself short at *end* and place a point there, cutting in two the subpath that *it* was in, and then remove all line segments, joins, points, and subpaths that are between *start* and *end*.

If *start* and *end* are the same point, then this results in just the line being cut in two and two points being inserted there, with nothing being removed, unless a join also happens to be at that point, in which case the join must be removed.

- 20. Post-cut: If position is greater than subpath width, then jump to the step labeled convert.
- 21. If segment length is greater than zero, then let positioned-at-on-dash be false.
- 22. Increment *index* by one. If it is equal to the number of entries in *style*'s dash list<sup>p686</sup>, then let *index* be 0.
- 23. Return to the step labeled dash on.
- 9. *Convert*: This is the step that converts the path to a new path that represents its stroke.

Create a new path<sup>p696</sup> that describes the edge of the areas that would be covered if a straight line of length equal to *style*'s <u>lineWidth<sup>p686</sup></u> was swept along each subpath in *path* while being kept at an angle such that the line is orthogonal to the path being swept, replacing each point with the end cap necessary to satisfy *style*'s <u>lineCap<sup>p686</sup></u> attribute as described previously and elaborated below, and replacing each join with the join necessary to satisfy *style*'s <u>lineJoin<sup>p686</sup></u> type, as defined below.

**Caps**: Each point has a flat edge perpendicular to the direction of the line coming out of it. This is then augmented according to the value of *style*'s <u>lineCap<sup>p686</sup></u>. The "butt" value means that no additional line cap is added. The "round" value means that a semi-circle with the diameter equal to *style*'s <u>lineWidth<sup>p686</sup></u> width must additionally be placed on to the line coming out of each point. The "square" value means that a rectangle with the length of *style*'s <u>lineWidth<sup>p686</sup></u> width and the width of half *style*'s <u>lineWidth<sup>p686</sup></u> width, placed flat against the edge perpendicular to the direction of the line coming out of the point, must be added at each point.

Points with no lines coming out of them must have two caps placed back-to-back as if it was really two points connected to each other by an infinitesimally short straight line in the direction of the point's *directionality* (as defined above).

**Joins**: In addition to the point where a join occurs, two additional points are relevant to each join, one for each line: the two corners found half the line width away from the join point, one perpendicular to each line, each on the side furthest from the other line.

A triangle connecting these two opposite corners with a straight line, with the third point of the triangle being the join point, must be added at all joins. The <u>lineJoin<sup>p686</sup></u> attribute controls whether anything else is rendered. The three aforementioned values have the following meanings:

The "bevel" value means that this is all that is rendered at joins.

The "round" value means that an arc connecting the two aforementioned corners of the join, abutting (and not overlapping) the aforementioned triangle, with the diameter equal to the line width and the origin at the point of the join, must be added at joins.

The "miter" value means that a second triangle must (if it can given the miter length) be added at the join, with one line being the line between the two aforementioned corners, abutting the first triangle, and the other two being continuations of the outside edges of the two joining lines, as long as required to intersect without going over the miter length.

The miter length is the distance from the point where the join occurs to the intersection of the line edges on the outside of the join. The miter limit ratio is the maximum allowed ratio of the miter length to half the line width. If the miter length would cause the miter limit ratio (as set by *style*'s <u>miterLimit</u><sup>p686</sup> attribute) to be exceeded, then this second triangle must not be added.

The subpaths in the newly created path must be oriented such that for any point, the number of times a half-infinite straight line drawn from that point crosses a subpath is even if and only if the number of times a half-infinite straight line drawn from that same point crosses a subpath going in one direction is equal to the number of times it crosses a subpath going in the other direction.

10. Return the newly created path.

## 4.12.5.1.4 Text styles § P68

F	or web developers (non-normative)
	$context. \underline{font}^{p691}$ [ = value ]
	<pre>styles.font<sup>p691</sup> [ = value ]</pre>

Returns the current font settings.

Can be set, to change the font. The syntax is the same as for the CSS <u>'font'</u> property; values that cannot be parsed as CSS font values are ignored.

Relative keywords and lengths are computed relative to the font of the <u>canvas</u><sup>p671</sup> element.

## context.textAlign<sup>p691</sup> [ = value ]

#### styles.textAlign<sup>p691</sup> [ = value ]

Returns the current text alignment settings.

Can be set, to change the alignment. The possible values are and their meanings are given below. Other values are ignored. The default is "start".

## context.textBaseline<sup>p691</sup> [ = value ]

## styles.textBaseline<sup>p691</sup> [ = value ]

Returns the current baseline alignment settings.

Can be set, to change the baseline alignment. The possible values and their meanings are given below. Other values are ignored. The default is "alphabetic<sup>p693</sup>".

## context.direction<sup>p692</sup> [ = value ]

#### styles.direction<sup>p692</sup> [ = value ]

Returns the current directionality.

Can be set, to change the directionality. The possible values and their meanings are given below. Other values are ignored. The default is "inherit<sup>p693</sup>".

## context.letterSpacing<sup>p692</sup> [ = value ]

## styles.letterSpacing<sup>p692</sup> [ = value ]

Returns the current spacing between characters in the text.

Can be set, to change spacing between characters. Values that cannot be parsed as a CSS  $\leq$  length $\geq$  are ignored. The default is "0px".

## context.fontKerning<sup>p692</sup> [ = value ]

styles.fontKerning<sup>p692</sup> [ = value ]

Returns the current font kerning settings.

Can be set, to change the font kerning. The possible values and their meanings are given below. Other values are ignored. The default is "auto<sup>p693</sup>".

## context.fontStretch<sup>p692</sup> [ = value ]

## styles.fontStretch<sup>p692</sup> [ = value ]

Returns the current font stretch settings.

Can be set, to change the font stretch. The possible values and their meanings are given below. Other values are ignored. The default is "normal<sup>p694</sup>".

## context.fontVariantCaps<sup>p692</sup> [ = value ]

## styles.fontVariantCaps<sup>p692</sup> [ = value ]

Returns the current font variant caps settings.

Can be set, to change the font variant caps. The possible values and their meanings are given below. Other values are ignored. The default is "normal<sup>p694</sup>".

## context.textRendering<sup>p692</sup> [ = value ]

## styles.textRendering<sup>p692</sup> [ = value ]

Returns the current text rendering settings.

Can be set, to change the text rendering. The possible values and their meanings are given below. Other values are ignored. The default is "auto<sup>p694</sup>".

## context.wordSpacing<sup>p692</sup> [ = value ]

#### styles.wordSpacing<sup>p692</sup> [ = value ]

Returns the current spacing between words in the text.

Can be set, to change spacing between words. Values that cannot be parsed as a CSS  $\leq$  length $\geq$  are ignored. The default is "0px".

Objects that implement the <u>CanvasTextDrawingStyles<sup>p679</sup></u> interface have attributes (defined in this section) that control how text is laid out (rasterized or outlined) by the object. Such objects can also have a **font style source object**. For <u>CanvasRenderingContext2D<sup>p676</sup></u> objects, this is the <u>canvas<sup>p671</sup></u> element given by the value of the context's <u>canvas<sup>p683</sup></u> attribute. For <u>OffscreenCanvasRenderingContext2D<sup>p740</sup></u> objects, this is the <u>associated OffscreenCanvas object<sup>p741</sup></u>.

Font resolution for the <u>font style source object<sup>p690</sup></u> requires a <u>font source</u>. This is determined for a given *object* implementing <u>CanvasTextDrawingStyles<sup>p679</sup></u> by the following steps: <u>[CSSFONTLOAD]<sup>p1456</sup></u>

- 1. If object's font style source object<sup>p690</sup> is a canvas <sup>p671</sup> element, return the element's node document.
- 2. Otherwise, *object*'s <u>font style source object<sup>p690</sup></u> is an <u>OffscreenCanvas<sup>p736</sup></u> object:
  - 1. Let global be object's relevant global object<sup>p1071</sup>.
  - 2. If global is a <u>Window<sup>p913</sup></u> object, then return global's <u>associated Document<sup>p915</sup></u>.
  - 3. Assert: global implements WorkerGlobalScope<sup>p1208</sup>.
  - 4. Return global.

#### Example

This is an example of font resolution with a regular <u>canvas  $p^{671}$ </u> element with ID c1.

```
const font = new FontFace("MyCanvasFont", "url(mycanvasfont.ttf)");
documents.fonts.add(font);
const context = document.getElementById("c1").getContext("2d");
document.fonts.ready.then(function() {
    context.font = "64px MyCanvasFont";
    context.fillText("hello", 0, 0);
});
```

In this example, the canvas will display text using mycanvasfont.ttf as its font.

#### Example

This is an example of how font resolution can happen using <u>OffscreenCanvas<sup>p736</sup></u>. Assuming a <u>canvas<sup>p671</sup></u> element with ID c2 which is transferred to a worker like so:

```
const offscreenCanvas = document.getElementById("c2").transferControlToOffscreen();
worker.postMessage(offscreenCanvas, [offscreenCanvas]);
```

Then, in the worker:

```
self.onmessage = function(ev) {
  const transferredCanvas = ev.data;
  const context = transferredCanvas.getContext("2d");
  const font = new FontFace("MyFont", "url(myfont.ttf)");
  self.fonts.add(font);
  self.fonts.ready.then(function() {
    context.font = "64px MyFont";
    context.fillText("hello", 0, 0);
  });
};
```

In this example, the canvas will display a text using myfont.ttf. Notice that the font is only loaded inside the worker, and not in the document context.

The **font** IDL attribute, on setting, must be <u>parsed as a CSS <'font'> value</u> (but without supporting property-independent style sheet syntax like 'inherit'), and the resulting font must be assigned to the context, with the <u>'line-height'</u> component forced to 'normal', with the <u>'font-size'</u> component converted to <u>CSS pixels</u>, and with system fonts being computed to explicit values. If the new value is syntactically incorrect (including using property-independent style sheet syntax like 'inherit' or 'initial'), then it must be ignored, without assigning a new font value. [CSS]<sup>p1456</sup>

Font family names must be interpreted in the context of the <u>font style source object<sup>p690</sup></u> when the font is to be used; any fonts embedded using @font-face or loaded using <u>FontFace<sup>p66</sup></u> objects that are visible to the <u>font style source object<sup>p690</sup></u> must therefore be available once they are loaded. (Each <u>font style source object<sup>p690</sup></u> has a <u>font source</u>, which determines what fonts are available.) If a font is used before it is fully loaded, or if the <u>font style source object<sup>p690</sup></u> does not have that font in scope at the time the font is to be used, then it must be treated as if it was an unknown font, falling back to another as described by the relevant CSS specifications. [CSSFONTS]<sup>p1456</sup> [CSSFONTLOAD]<sup>p1456</sup>

On getting, the <u>font<sup>p691</sup></u> attribute must return the <u>serialized form</u> of the current font of the context (with no <u>line-height</u> component). [CSSOM]<sup>p1457</sup>

#### Example

For example, after the following statement:

```
context.font = 'italic 400 12px/2 Unknown Font, sans-serif';
```

...the expression context.font would evaluate to the string "italic 12px "Unknown Font", sans-serif". The "400" font-weight doesn't appear because that is the default value. The line-height doesn't appear because it is forced to "normal", the default value.

When the object implementing the <u>CanvasTextDrawingStyles<sup>p679</sup></u> interface is created, the font of the context must be set to 10px sans-serif. When the <u>'font-size'</u> component is set to lengths using percentages, <u>'em'</u> or <u>'ex'</u> units, or the 'larger' or 'smaller' keywords, these must be interpreted relative to the <u>computed value</u> of the <u>'font-size'</u> property of the <u>font style source object<sup>p690</sup></u> at the time that the attribute is set, if it is an element. When the <u>'font-weight'</u> component is set to the relative values 'bolder' and 'lighter', these must be interpreted relative to the <u>computed value</u> of the <u>'font-weight'</u> property of the <u>font style source object<sup>p690</sup></u> at the time that the attribute is set, if it is an element. If the <u>computed values</u> are undefined for a particular case (e.g. because the <u>font style source</u> <u>object<sup>p690</sup></u> is not an element or is not <u>being rendered <sup>p1369</sup></u>), then the relative keywords must be interpreted relative to the normal-weight 10px sans-serif default.

The **textAlign** IDL attribute, on getting, must return the current value. On setting, the current value must be changed to the new value. When the object implementing the <u>CanvasTextDrawingStyles</u><sup>p679</sup> interface is created, the <u>textAlign</u><sup>p691</sup> attribute must initially have the value <u>start</u><sup>p692</sup>.

The **textBaseline** IDL attribute, on getting, must return the current value. On setting, the current value must be changed to the new

value. When the object implementing the <u>CanvasTextDrawingStyles</u> interface is created, the <u>textBaseline</u><sup>p691</sup> attribute must initially have the value <u>alphabetic</u><sup>p693</sup>.</sup>

The **direction** IDL attribute, on getting, must return the current value. On setting, the current value must be changed to the new value. When the object implementing the <u>CanvasTextDrawingStyles</u><sup>p679</sup> interface is created, the <u>direction</u><sup>p692</sup> attribute must initially have the value "<u>inherit</u><sup>p693</sup>".

Objects that implement the <u>CanvasTextDrawingStyles</u><sup>p679</sup> interface have attributes that control the spacing between letters and words. Such objects have associated **letter spacing** and **word spacing** values, which are CSS <u><length></u> values. Initially, both must be the result of parsing "0px" as a CSS <u><length></u>.

The **letterSpacing**<sup>p692</sup> getter steps are to return the serialized form of this's letter spacing<sup>p692</sup>.

The <u>letterSpacing</u><sup>p692</sup> setter steps are:

- 1. Let *parsed* be the result of <u>parsing</u> the given value as a CSS <u><length></u>.
- 2. If *parsed* is failure, then return.
- 3. Set this's letter spacing<sup>p692</sup> to parsed.

The wordSpacing<sup>p692</sup> getter steps are to return the serialized form of this's word spacing<sup>p692</sup>.

▲ MDN

The wordSpacing<sup>p692</sup> setter steps are:

- 1. Let *parsed* be the result of <u>parsing</u> the given value as a CSS <u><length></u>.
- 2. If *parsed* is failure, then return.
- 3. Set this's word spacing  $p^{692}$  to parsed.

The **fontKerning** IDL attribute, on getting, must return the current value. On setting, the current value must be changed to the new value. When the object implementing the <u>CanvasTextDrawingStyles</u><sup>p679</sup> interface is created, the <u>fontKerning</u><sup>p692</sup> attribute must initially have the value "auto<sup>p693</sup>".

The **fontStretch** IDL attribute, on getting, must return the current value. On setting, the current value must be changed to the new value. When the object implementing the <u>CanvasTextDrawingStyles<sup>p679</sup></u> interface is created, the <u>fontStretch<sup>p692</sup></u> attribute must initially have the value "<u>normal<sup>p694</sup></u>".

The **fontVariantCaps** IDL attribute, on getting, must return the current value. On setting, the current value must be changed to the new value. When the object implementing the <u>CanvasTextDrawingStyles</u><sup>p679</sup> interface is created, the <u>fontVariantCaps</u><sup>p692</sup> attribute<sub>N</sub> must initially have the value "<u>normal</u><sup>p694</sup>".

The **textRendering** IDL attribute, on getting, must return the current value. On setting, the current value must be changed to the new value. When the object implementing the <u>CanvasTextDrawingStyles</u><sup>p679</sup> interface is created, the <u>textRendering</u><sup>p692</sup> attribute must initially have the value "auto<sup>p694</sup>".

The **textAlign**<sup>p691</sup> attribute's allowed keywords are as follows:

#### start

Align to the start edge of the text (left side in left-to-right text, right side in right-to-left text).

#### end

Align to the end edge of the text (right side in left-to-right text, left side in right-to-left text).

#### left

Align to the left.

#### right

Align to the right.

#### center

Align to the center.

The textBaseline<sup>p691</sup> attribute's allowed keywords correspond to alignment points in the font:



The keywords map to these alignment points as follows:

#### top

The top of the em square

#### hanging

The hanging baseline

## middle

The middle of the em square

#### alphabetic

The alphabetic baseline

#### ideographic

The ideographic-under baseline

#### bottom

The bottom of the em square

The <u>direction<sup>p692</sup></u> attribute's allowed keywords are as follows:

## ltr

Treat input to the <u>text preparation algorithm<sup>p695</sup></u> as left-to-right text.

#### rtl

Treat input to the text preparation algorithm<sup>p695</sup> as right-to-left text.

#### inherit

Default to the directionality of the <u>canvas p671</u> element or <u>Document p128</u> as appropriate.

The <u>fontKerning</u><sup>p692</sup> attribute's allowed keywords are as follows:

#### auto

Kerning is applied at the discretion of the user agent.

#### normal

Kerning is applied.

#### none

Kerning is not applied.

The <u>fontStretch<sup>p692</sup></u> attribute's allowed keywords are as follows:

#### ultra-condensed

Same as CSS 'font-stretch' 'ultra-condensed' setting.

#### extra-condensed

Same as CSS <u>'font-stretch' 'extra-condensed'</u> setting.

#### condensed

Same as CSS 'font-stretch' 'condensed' setting.

#### semi-condensed

Same as CSS 'font-stretch' 'semi-condensed' setting.

#### normal

The default setting, where width of the glyphs is at 100%.

#### semi-expanded

Same as CSS 'font-stretch' 'semi-expanded' setting.

#### expanded

Same as CSS <u>'font-stretch'</u> 'expanded' setting.

### extra-expanded

Same as CSS 'font-stretch' 'extra-expanded' setting.

#### ultra-expanded

Same as CSS 'font-stretch' 'ultra-expanded' setting.

The <u>fontVariantCaps</u><sup>p692</sup> attribute's allowed keywords are as follows:

#### normal

None of the features listed below are enabled.

#### small-caps

Same as CSS 'font-variant-caps' 'small-caps' setting.

#### all-small-caps

Same as CSS 'font-variant-caps' 'all-small-caps' setting.

#### petite-caps

Same as CSS <u>'font-variant-caps'</u> 'petite-caps' setting.

#### all-petite-caps

Same as CSS 'font-variant-caps' 'all-petite-caps' setting.

#### unicase

Same as CSS <u>'font-variant-caps'</u> <u>'unicase'</u> setting.

#### titling-caps

Same as CSS <u>'font-variant-caps'</u> <u>'titling-caps'</u> setting.

The <u>textRendering<sup>p692</sup></u> attribute's allowed keywords are as follows:

#### auto

Same as 'auto' in SVG text-rendering property.

#### optimizeSpeed

Same as 'optimizeSpeed' in SVG text-rendering property.

#### optimizeLegibility

Same as 'optimizeLegibility' in SVG text-rendering property.

#### geometricPrecision

Same as 'geometricPrecision' in SVG text-rendering property.

The **text preparation algorithm** is as follows. It takes as input a string *text*, a <u>CanvasTextDrawingStyles<sup>p679</sup></u> object *target*, and an optional length *maxWidth*. It returns an array of glyph shapes, each positioned on a common coordinate space, a *physical alignment* whose value is one of *left*, *right*, and *center*, and an <u>inline box</u>. (Most callers of this algorithm ignore the *physical alignment* and the inline box.)

- 1. If maxWidth was provided but is less than or equal to zero or equal to NaN, then return an empty array.
- 2. Replace all ASCII whitespace in text with U+0020 SPACE characters.
- 3. Let *font* be the current font of *target*, as given by that object's <u>font<sup>p691</sup></u> attribute.
- 4. Apply the appropriate step from the following list to determine the value of *direction*:
  - → If the target object's direction<sup>p692</sup> attribute has the value "ltr<sup>p693</sup>" Let direction be 'ltr<sup>p158</sup>.
  - → If the target object's direction<sup>p692</sup> attribute has the value "rtl<sup>p693</sup>" Let direction be 'rtl<sup>p158</sup>.
  - → If the target object's font style source object<sup>p690</sup> is an element
    Let direction be the directionality<sup>p158</sup> of the target object's font style source object<sup>p690</sup>.
  - → If the target object's font style source object<sup>p690</sup> is a Document<sup>p128</sup> with a non-null document element Let direction be the directionality<sup>p158</sup> of the target object's font style source object<sup>p690</sup>'s document element.
  - → Otherwise

Let *direction* be '<u>ltr<sup>p158</sup></u>'.

5. Form a hypothetical infinitely-wide CSS line box containing a single inline box containing the text *text*, with its CSS properties set as follows:

Property	Source
'direction'	direction
<u>'font'</u>	font
<u>'font-kerning'</u>	target's <a href="fontKerning">fontKerning</a> <a href="fontSeries">fontKerning</a> <a href="fontSeries">fontSeries</a> <a <="" a="" href="fontSeries"></a>
'font-stretch'	target's <u>fontStretch<sup>p692</sup></u>
'font-variant-caps'	<pre>target's fontVariantCaps<sup>p692</sup></pre>
'letter-spacing'	target's letter spacing <sup>p692</sup>
SVG text-rendering	<i>target</i> 's <u>textRendering</u> <sup>p692</sup>
'white-space'	'pre'
<u>'word-spacing'</u>	target's word spacing <sup>p692</sup>

and with all other properties set to their initial values.

- 6. If *maxWidth* was provided and the hypothetical width of the inline box in the hypothetical line box is greater than *maxWidth* CSS pixels, then change *font* to have a more condensed font (if one is available or if a reasonably readable one can be synthesized by applying a horizontal scale factor to the font) or a smaller font, and return to the previous step.
- 7. The anchor point is a point on the inline box, and the physical alignment is one of the values left, right, and center. These variables are determined by the textAlign<sup>p691</sup> and textBaseline<sup>p691</sup> values as follows:

Horizontal position:

If <u>textAlign<sup>p691</sup></u> is <u>left<sup>p692</sup></u>

- If <u>textAlign<sup>p691</sup></u> is <u>start<sup>p692</sup></u> and *direction* is 'ltr'
- If textAlign<sup>p691</sup> is end<sup>p692</sup> and direction is 'rtl'

Let the anchor point's horizontal position be the left edge of the inline box, and let physical alignment be left.

- If <u>textAlign<sup>p691</sup></u> is <u>right<sup>p692</sup></u>
- If <u>textAlign<sup>p691</sup></u> is <u>end<sup>p692</sup></u> and *direction* is 'ltr'
- If <u>textAlign<sup>p691</sup></u> is <u>start<sup>p692</sup></u> and *direction* is 'rtl'

Let the anchor point's horizontal position be the right edge of the inline box, and let physical alignment be right.

#### If <u>textAlign<sup>p691</sup></u> is <u>center<sup>p692</sup></u>

Let the *anchor point*'s horizontal position be half way between the left and right edges of the *inline box*, and let *physical alignment* be *center*.

Vertical position:

#### If textBaseline<sup>p691</sup> is top<sup>p693</sup>

Let the anchor point's vertical position be the top of the em box of the first available font of the inline box.

## If <u>textBaseline<sup>p691</sup></u> is hanging<sup>p693</sup>

Let the anchor point's vertical position be the hanging baseline of the first available font of the inline box.

#### If textBaseline<sup>p691</sup> is middle<sup>p693</sup>

Let the *anchor point*'s vertical position be half way between the bottom and the top of the em box of the <u>first available</u> font of the <u>inline box</u>.

## If textBaseline<sup>p691</sup> is alphabetic<sup>p693</sup>

Let the anchor point's vertical position be the alphabetic baseline of the first available font of the inline box.

#### If <u>textBaseline<sup>p691</sup></u> is <u>ideographic<sup>p693</sup></u>

Let the anchor point's vertical position be the ideographic-under baseline of the first available font of the inline box.

#### If <u>textBaseline<sup>p691</sup></u> is <u>bottom<sup>p693</sup></u>

Let the anchor point's vertical position be the bottom of the em box of the first available font of the inline box.

- Let *result* be an array constructed by iterating over each glyph in the <u>inline box</u> from left to right (if any), adding to the array, for each glyph, the shape of the glyph as it is in the <u>inline box</u>, positioned on a coordinate space using <u>CSS pixels</u> with its origin is at the *anchor point*.
- 9. Return result, physical alignment, and the inline box.

#### 4.12.5.1.5 Building paths §P69

Objects that implement the <u>CanvasPath<sup>p679</sup></u> interface have a <u>path<sup>p696</sup></u>. A **path** has a list of zero or more subpaths. Each subpath consists of a list of one or more points, connected by straight or curved **line segments**, and a flag indicating whether the subpath is closed or not. A closed subpath is one where the last point of the subpath is connected to the first point of the subpath by a straight line. Subpaths with only one point are ignored when painting the path.

Paths<sup>p696</sup> have a **need new subpath** flag. When this flag is set, certain APIs create a new subpath rather than extending the previous one. When a path<sup>p696</sup> is created, its need new subpath<sup>p696</sup> flag must be set.

When an object implementing the CanvasPath<sup>p679</sup> interface is created, its path<sup>p696</sup> must be initialized to zero subpaths.

## For web developers (non-normative)

## $context.moveTo^{p699}(x, y)$

## path.moveTo<sup>p699</sup>(x, y)

Creates a new subpath with the given point.

## context.closePath<sup>p699</sup>()

## path.closePath<sup>p699</sup>()

Marks the current subpath as closed, and starts a new subpath with a point the same as the start and end of the newly closed subpath.

#### context.lineTo<sup>p699</sup>(x, y)

## path.lineTo<sup>p699</sup>(x, y)

Adds the given point to the current subpath, connected to the previous one by a straight line.

## context.quadraticCurveTo<sup>p699</sup>(cpx, cpy, x, y)

## path.quadraticCurveTo<sup>p699</sup>(cpx, cpy, x, y)

Adds the given point to the current subpath, connected to the previous one by a quadratic Bézier curve with the given control point.

## context.bezierCurveTo<sup>p700</sup>(cp1x, cp1y, cp2x, cp2y, x, y)

## path.bezierCurveTo<sup>p700</sup>(cplx, cply, cp2x, cp2y, x, y)

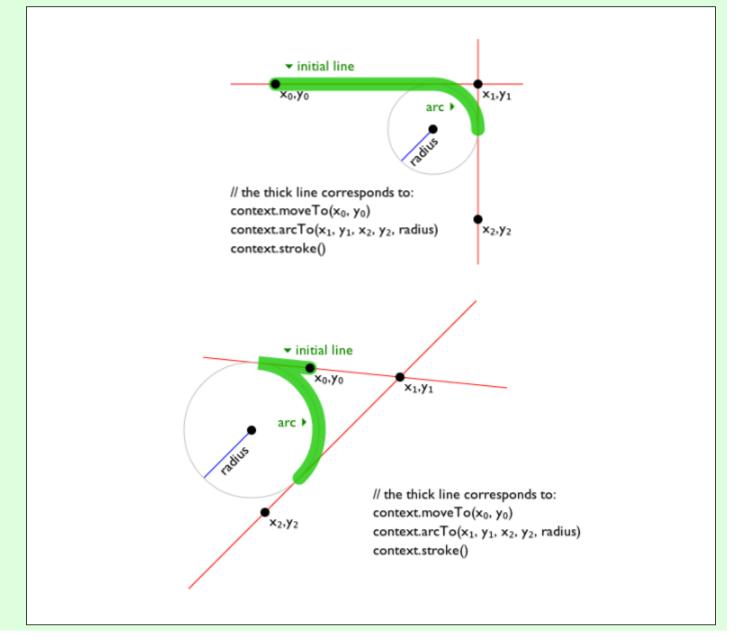
Adds the given point to the current subpath, connected to the previous one by a cubic Bézier curve with the given control points.

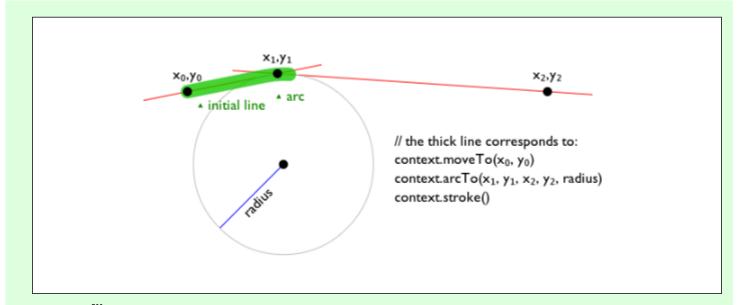
## context.arcTo<sup>p700</sup>(x1, y1, x2, y2, radius)

## path.arcTo<sup>p700</sup>(x1, y1, x2, y2, radius)

Adds an arc with the given control points and radius to the current subpath, connected to the previous point by a straight line.

Throws an <u>"IndexSizeError" DOMException</u> if the given radius is negative.



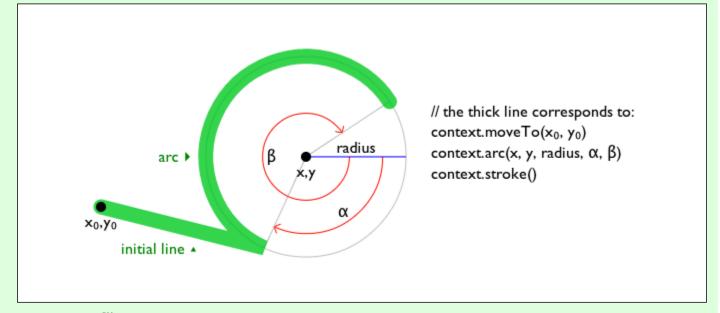


## context.arc<sup>p700</sup>(x, y, radius, startAngle, endAngle [, counterclockwise ])

## path.arc<sup>p700</sup>(x, y, radius, startAngle, endAngle [, counterclockwise ])

Adds points to the subpath such that the arc described by the circumference of the circle described by the arguments, starting at the given start angle and ending at the given end angle, going in the given direction (defaulting to clockwise), is added to the path, connected to the previous point by a straight line.

Throws an <u>"IndexSizeError"</u> <u>DOMException</u> if the given radius is negative.



# context.ellipse<sup>p700</sup>(x, y, radiusX, radiusY, rotation, startAngle, endAngle [, counterclockwise]) path.ellipse<sup>p700</sup>(x, y, radiusX, radiusY, rotation, startAngle, endAngle [, counterclockwise])

Adds points to the subpath such that the arc described by the circumference of the ellipse described by the arguments, starting at the given start angle and ending at the given end angle, going in the given direction (defaulting to clockwise), is added to the path, connected to the previous point by a straight line.

Throws an <u>"IndexSizeError" DOMException</u> if the given radius is negative.

## context. $\underline{rect}^{p701}(x, y, w, h)$

## $path.\underline{rect}^{p701}(x, y, w, h)$

Adds a new closed subpath to the path, representing the given rectangle.

## context.roundRect<sup>p701</sup>(x, y, w, h, radii)

## path.roundRect<sup>p701</sup>(x, y, w, h, radii)

Adds a new closed subpath to the path representing the given rounded rectangle. *radii* is either a list of radii or a single radius representing the corners of the rectangle in pixels. If a list is provided, the number and order of these radii function in the same

way as the CSS 'border-radius' property. A single radius behaves the same way as a list with a single element.

If *w* and *h* are both greater than or equal to 0, or if both are smaller than 0, then the path is drawn clockwise. Otherwise, it is drawn counterclockwise.

When *w* is negative, the rounded rectangle is flipped horizontally, which means that the radius values that normally apply to the left corners are used on the right and vice versa. Similarly, when *h* is negative, the rounded rect is flipped vertically.

When a value r in radii is a number, the corresponding corner(s) are drawn as circular arcs of radius r.

When a value *r* in *radii* is an object with  $\{x, y\}$  properties, the corresponding corner(s) are drawn as elliptical arcs whose *x* and *y* radii are equal to *r.x* and *r.y*, respectively.

When the sum of the *radii* of two corners of the same edge is greater than the length of the edge, all the *radii* of the rounded rectangle are scaled by a factor of length / (r1 + r2). If multiple edges have this property, the scale factor of the edge with the smallest scale factor is used. This is consistent with CSS behavior.

Throws a **RangeError** if *radii* is a list whose size is not one, two, three, or four.

Throws a RangeError if a value in *radii* is a negative number, or is an  $\{x, y\}$  object whose x or y properties are negative numbers.

The following methods allow authors to manipulate the paths p696 of objects implementing the CanvasPath p679 interface.

For objects implementing the <u>CanvasDrawPath<sup>p678</sup></u> and <u>CanvasTransform<sup>p677</sup></u> interfaces, the points passed to the methods, and the resulting lines added to <u>current default path<sup>p714</sup></u> by these methods, must be transformed according to the <u>current transformation</u> matrix<sup>p703</sup> before being added to the path.

The **moveTo**(x, y) method, when invoked, must run these steps:

- 1. If either of the arguments are infinite or NaN, then return.
- 2. Create a new subpath with the specified point as its first (and only) point.

When the user agent is to **ensure there is a subpath** for a coordinate (x, y) on a <u>path<sup>p696</sup></u>, the user agent must check to see if the <u>path<sup>p696</sup></u> has its <u>need new subpath<sup>p696</sup></u> flag set. If it does, then the user agent must create a new subpath with the point (x, y) as its first (and only) point, as if the <u>moveTo()</u><sup>p699</sup> method had been called, and must then unset the <u>path<sup>p696</sup></u>'s <u>need new subpath<sup>p696</sup></u> flag.

The closePath() method, when invoked, must do nothing if the object's path has no subpaths. Otherwise, it must mark the last subpath as closed, create a new subpath whose first point is the same as the previous subpath's first point, and finally add this new subpath to the path.

## Note

If the last subpath had more than one point in its list of points, then this is equivalent to adding a straight line connecting the last point back to the first point of the last subpath, thus "closing" the subpath.

New points and the lines connecting them are added to subpaths using the methods described below. In all cases, the methods only modify the last subpath in the object's path.

The **lineTo**(x, y) method, when invoked, must run these steps:

- 1. If either of the arguments are infinite or NaN, then return.
- 2. If the object's path has no subpaths, then ensure there is a subpath  $p^{699}$  for (x, y).
- 3. Otherwise, connect the last point in the subpath to the given point (*x*, *y*) using a straight line, and then add the given point (*x*, *y*) to the subpath.

The **quadraticCurveTo**(*cpx*, *cpy*, *x*, *y*) method, when invoked, must run these steps:

- 1. If any of the arguments are infinite or NaN, then return.
- 2. Ensure there is a subpath<sup>p699</sup> for (*cpx*, *cpy*)
- 3. Connect the last point in the subpath to the given point (x, y) using a quadratic Bézier curve with control point (cpx, cpy). [BEZIER]<sup>p1455</sup>

4. Add the given point (x, y) to the subpath.

The **bezierCurveTo**(*cp1x*, *cp1y*, *cp2x*, *cp2y*, *x*, *y*) method, when invoked, must run these steps:

- 1. If any of the arguments are infinite or NaN, then return.
- 2. Ensure there is a subpath<sup>p699</sup> for (*cp1x*, *cp1y*).
- Connect the last point in the subpath to the given point (x, y) using a cubic Bézier curve with control points (cp1x, cp1y) and (cp2x, cp2y). [BEZIER]<sup>p1455</sup>
- 4. Add the point (x, y) to the subpath.

The arcTo(x1, y1, x2, y2, radius) method, when invoked, must run these steps:

- 1. If any of the arguments are infinite or NaN, then return.
- 2. Ensure there is a subpath  $p^{699}$  for (x1, y1).
- 3. If *radius* is negative, then throw an <u>"IndexSizeError" DOMException</u>.
- 4. Let the point (*x*0, *y*0) be the last point in the subpath, transformed by the inverse of the <u>current transformation matrix<sup>p703</sup></u> (so that it is in the same coordinate system as the points passed to the method).
- 5. If the point (x0, y0) is equal to the point (x1, y1), or if the point (x1, y1) is equal to the point (x2, y2), or if *radius* is zero, then add the point (x1, y1) to the subpath, and connect that point to the previous point (x0, y0) by a straight line.
- 6. Otherwise, if the points (x0, y0), (x1, y1), and (x2, y2) all lie on a single straight line, then add the point (x1, y1) to the subpath, and connect that point to the previous point (x0, y0) by a straight line.
- 7. Otherwise, let *The Arc* be the shortest arc given by circumference of the circle that has radius *radius*, and that has one point tangent to the half-infinite line that crosses the point (*x*0, *y*0) and ends at the point (*x*1, *y*1), and that has a different point tangent to the half-infinite line that ends at the point (*x*1, *y*1) and crosses the point (*x*2, *y*2). The points at which this circle touches these two lines are called the start and end tangent points respectively. Connect the point (*x*0, *y*0) to the start tangent point by a straight line, adding the start tangent point to the subpath, and then connect the start tangent point to the end tangent point by *The Arc*, adding the end tangent point to the subpath.

The arc(x, y, radius, startAngle, endAngle, counterclockwise) method, when invoked, must run the ellipse method steps  $p^{700}$  with this, x, y, radius, radius, 0, startAngle, endAngle, and counterclockwise.

## Note

This makes it equivalent to <u>ellipse()</u><sup>p700</sup> except that both radii are equal and rotation is 0.

The ellipse(x, y, radiusX, radiusY, rotation, startAngle, endAngle, counterclockwise) method, when invoked, must run the ellipse method steps<sup>p700</sup> with this, x, y, radiusX, radiusY, rotation, startAngle, endAngle, and counterclockwise.

The determine the point on an ellipse steps, given ellipse, and angle, are:

- 1. Let eccentricCircle be the circle that shares its origin with ellipse, with a radius equal to the semi-major axis of ellipse.
- 2. Let *outerPoint* be the point on *eccentricCircle*'s circumference at *angle* measured in radians clockwise from *ellipse*'s semimajor axis.
- 3. Let chord be the line perpendicular to ellipse's major axis between this axis and outerPoint.
- 4. Return the point on *chord* that crosses *ellipse*'s circumference.

The ellipse method steps, given canvasPath, x, y, radiusX, radiusY, rotation, startAngle, endAngle, and counterclockwise, are:

- 1. If any of the arguments are infinite or NaN, then return.
- 2. If either radiusX or radiusY are negative, then throw an "IndexSizeError" DOMException.
- 3. If canvasPath's path has any subpaths, then add a straight line from the last point in the subpath to the start point of the arc.

4. Add the start and end points of the arc to the subpath, and connect them with an arc. The arc and its start and end points are defined as follows:

Consider an ellipse that has its origin at (x, y), that has a major-axis radius *radiusX* and a minor-axis radius *radiusY*, and that is rotated about its origin such that its semi-major axis is inclined *rotation* radians clockwise from the x-axis.

If *counterclockwise* is false and *endAngle* – *startAngle* is greater than or equal to  $2\pi$ , or, if *counterclockwise* is *true* and *startAngle* – *endAngle* is greater than or equal to  $2\pi$ , then the arc is the whole circumference of this ellipse, and both the start point and the end point are the result of running the <u>determine the point on an ellipse steps</u><sup>p700</sup> given this ellipse and *startAngle*.

Otherwise, the start point is the result of running the <u>determine the point on an ellipse steps <sup>p700</sup></u> given this ellipse and *startAngle*, the end point is the result of running the <u>determine the point on an ellipse steps <sup>p700</sup></u> given this ellipse and *endAngle*, and the arc is the path along the circumference of this ellipse from the start point to the end point, going counterclockwise if *counterclockwise* is true, and clockwise otherwise. Since the points are on the ellipse, as opposed to being simply angles from zero, the arc can never cover an angle greater than  $2\pi$  radians.

## Note

Even if the arc covers the entire circumference of the ellipse and there are no other points in the subpath, the path is not closed unless the  $closePath()^{p699}$  method is appropriately invoked.

The **rect**(*x*, *y*, *w*, *h*) method, when invoked, must run these steps:

- 1. If any of the arguments are infinite or NaN, then return.
- Create a new subpath containing just the four points (x, y), (x+w, y), (x+w, y+h), (x, y+h), in that order, with those four points connected by straight lines.
- 3. Mark the subpath as closed.
- 4. Create a new subpath with the point (x, y) as the only point in the subpath.

The roundRect(x, y, w, h, radii) method steps are:

- 1. If any of *x*, *y*, *w*, or *h* are infinite or NaN, then return.
- 2. If radii is an unrestricted double or DOMPointInit, then set radii to « radii ».
- 3. If radii is not a list of size one, two, three, or four, then throw a RangeError.
- 4. Let normalizedRadii be an empty list.
- 5. For each *radius* of *radii*:
  - 1. If *radius* is a <u>DOMPointInit</u>:
    - 1. If  $radius["x^{p66}"]$  or  $radius["y^{p66}"]$  is infinite or NaN, then return.
    - 2. If  $radius["x^{p66}"]$  or  $radius["y^{p66}"]$  is negative, then throw a RangeError.
    - 3. Otherwise, append radius to normalizedRadii.
  - 2. If *radius* is a <u>unrestricted double</u>:
    - 1. If *radius* is infinite or NaN, then return.
    - 2. If *radius* is negative, then throw a <u>RangeError</u>.
    - 3. Otherwise append «[ " $\chi^{p66}$ "  $\rightarrow$  radius, " $\chi^{p66}$ "  $\rightarrow$  radius ]» to normalizedRadii.
- 6. Let upperLeft, upperRight, lowerRight, and lowerLeft be null.
- 7. If normalizedRadii's size is 4, then set upperLeft to normalizedRadii[0], set upperRight to normalizedRadii[1], set lowerRight to normalizedRadii[2], and set lowerLeft to normalizedRadii[3].
- 8. If normalizedRadii's size is 3, then set upperLeft to normalizedRadii[0], set upperRight and lowerLeft to normalizedRadii[1], and set lowerRight to normalizedRadii[2].

- 9. If normalizedRadii's size is 2, then set upperLeft and lowerRight to normalizedRadii[0] and set upperRight and lowerLeft to normalizedRadii[1].
- 10. If normalizedRadii's size is 1, then set upperLeft, upperRight, lowerRight, and lowerLeft to normalizedRadii[0].
- 11. Corner curves must not overlap. Scale all radii to prevent this:
  - 1. Let top be upperLeft[" $x^{p66}$ "] + upperRight[" $x^{p66}$ "].
  - 2. Let right be upperRight[" $y_{\underline{p}}^{\underline{p}\underline{66}}$ "] + lowerRight[" $y_{\underline{p}\underline{66}}^{\underline{p}\underline{66}}$ "].
  - 3. Let bottom be lowerRight[" $x^{p66}$ "] + lowerLeft[" $x^{p66}$ "].
  - 4. Let left be upperLeft[" $y^{p66}$ "] + lowerLeft[" $y^{p66}$ "].
  - 5. Let *scale* be the minimum value of the ratios *w* / *top*, *h* / *right*, *w* / *bottom*, *h* / *left*.
  - 6. If *scale* is less than 1, then set the  $x^{p66}$  and  $y^{p66}$  members of *upperLeft*, *upperRight*, *lowerLeft*, and *lowerRight* to their current values multiplied by *scale*.
- 12. Create a new subpath:
  - 1. Move to the point  $(x + upperLeft["x^{p66}"], y)$ .
  - 2. Draw a straight line to the point  $(x + w upperRight["x^{p66}"], y)$ .
  - 3. Draw an arc to the point (x + w, y + upperRight["y<sup>p66</sup>"]).
  - 4. Draw a straight line to the point (x + w, y + h lowerRight["y<sup>p66</sup>"]).
  - 5. Draw an arc to the point  $(x + w lowerRight["x^{p66}"], y + h)$ .
  - 6. Draw a straight line to the point  $(x + lowerLeft["x^{p66}"], y + h)$ .
  - 7. Draw an arc to the point (x, y + h lowerLeft["y<sup>p66</sup>"]).
  - 8. Draw a straight line to the point  $(x, y + upperLeft["y_{--}^{p66"}"])$ .
  - 9. Draw an arc to the point  $(x + upperLeft["x^{p66}"], y)$ .
- 13. Mark the subpath as closed.
- 14. Create a new subpath with the point (x, y) as the only point in the subpath.

#### Note

This is designed to behave similarly to the CSS 'border-radius' property.

## 4.12.5.1.6 Path2D<sup>p681</sup> objects §<sup>p70</sup>

Path2D<sup>p681</sup> objects can be used to declare paths that are then later used on objects implementing the <u>CanvasDrawPath<sup>p678</sup></u> interface. In addition to many of the APIs described in earlier sections, <u>Path2D<sup>p681</sup></u> objects have methods to combine paths, and to add text to paths.

For web developers (non-normative)
$path = \text{new } \underline{Path2D}^{p^{702}}()$
Creates a new empty Path2D <sup>p681</sup> object.
path = new Path2D <sup>p702</sup> (path)
When <i>path</i> is a <u>Path2D<sup>p681</sup></u> object, returns a copy.
When <i>path</i> is a string, creates the path described by the argument, interpreted as SVG path data. [SVG] <sup>p1462</sup>
path. <u>addPath<sup>p703</sup></u> (path [, transform ])
Adds to the path the path given by the argument.

The Path2D(path) constructor, when invoked, must run these steps:

- 1. Let *output* be a new Path2D<sup>p681</sup> object.
- 2. If *path* is not given, then return *output*.
- If path is a Path2D<sup>p681</sup> object, then add all subpaths of path to output and return output. (In other words, it returns a copy of the argument.)
- 4. Let svgPath be the result of parsing and interpreting path according to SVG 2's rules for path data. [SVG]<sup>p1462</sup>

#### Note

The resulting path could be empty. SVG defines error handling rules for parsing and applying path data.

- 5. Let (*x*, *y*) be the last point in *svgPath*.
- 6. Add all the subpaths, if any, from *svgPath* to *output*.
- 7. Create a new subpath in *output* with (x, y) as the only point in the subpath.
- 8. Return output.

The addPath (path, transform) method, when invoked on a Path2D<sup>p681</sup> object a, must run these steps:

- 1. If the <u>Path2D<sup>p681</sup></u> object *path* has no subpaths, then return.
- 2. Let matrix be the result of creating a DOMMatrix from the 2D dictionary transform.
- 3. If one or more of *matrix*'s <u>m11 element</u>, <u>m12 element</u>, <u>m21 element</u>, <u>m22 element</u>, <u>m41 element</u>, or <u>m42 element</u> are infinite or NaN, then return.
- 4. Create a copy of all the subpaths in *path*. Let this copy be known as *c*.
- 5. Transform all the coordinates and lines in *c* by the transform matrix *matrix*.
- 6. Let (x, y) be the last point in the last subpath of c.
- 7. Add all the subpaths in *c* to *a*.
- 8. Create a new subpath in a with (x, y) as the only point in the subpath.

#### 4.12.5.1.7 Transformations §p70

Objects that implement the <u>CanvasTransform<sup>p677</sup></u> interface have a **current transformation matrix**, as well as methods (described in this section) to manipulate it. When an object implementing the <u>CanvasTransform<sup>p677</sup></u> interface is created, its transformation matrix must be initialized to the identity matrix.

The <u>current transformation matrix<sup>p703</sup></u> is applied to coordinates when creating the <u>current default path<sup>p714</sup></u>, and when painting text, shapes, and <u>Path2D<sup>p681</sup></u> objects, on objects implementing the <u>CanvasTransform<sup>p677</sup></u> interface.

The transformations must be performed in reverse order.

#### Note

For instance, if a scale transformation that doubles the width is applied to the canvas, followed by a rotation transformation that rotates drawing operations by a quarter turn, and a rectangle twice as wide as it is tall is then drawn on the canvas, the actual result will be a square.

## For web developers (non-normative)

## context.scale<sup>p704</sup>(x, y)</sup>

Changes the <u>current transformation matrix<sup>p703</sup></u> to apply a scaling transformation with the given characteristics.

## context.rotate<sup>p704</sup>(angle)

Changes the <u>current transformation matrix<sup>p703</sup></u> to apply a rotation transformation with the given characteristics. The angle is in radians.

## context.translate<sup>p704</sup></sup>(x, y)</sup>

Changes the <u>current transformation matrix<sup>p703</sup></u> to apply a translation transformation with the given characteristics.

## context.transform<sup>p704</sup>(a, b, c, d, e, f)

Changes the current transformation matrix<sup>p703</sup> to apply the matrix given by the arguments as described below.

#### matrix = context.getTransform<sup>p704</sup>()

Returns a copy of the <u>current transformation matrix<sup>p703</sup></u>, as a newly created <u>DOMMatrix</u> object.

## context.setTransform<sup>p705</sup>(a, b, c, d, e, f)

Changes the current transformation matrix p<sup>703</sup> to the matrix given by the arguments as described below.

## context.setTransform<sup>p705</sup>(transform)

Changes the <u>current transformation matrix pros</u> to the matrix represented by the passed <u>DOMMatrix2DInit</u> dictionary.

#### context.resetTransform<sup>p705</sup>()

Changes the <u>current transformation matrix<sup>p703</sup></u> to the identity matrix.

The **scale**(*x*, *y*) method, when invoked, must run these steps:

- 1. If either of the arguments are infinite or NaN, then return.
- Add the scaling transformation described by the arguments to the <u>current transformation matrix<sup>p703</sup></u>. The *x* argument represents the scale factor in the horizontal direction and the *y* argument represents the scale factor in the vertical direction. The factors are multiples.

The rotate(angle) method, when invoked, must run these steps:

- 1. If angle is infinite or NaN, then return.
- Add the rotation transformation described by the argument to the <u>current transformation matrix<sup>p703</sup></u>. The <u>angle</u> argument represents a clockwise rotation angle expressed in radians.

The **translate**(x, y) method, when invoked, must run these steps:

- 1. If either of the arguments are infinite or NaN, then return.
- 2. Add the translation transformation described by the arguments to the <u>current transformation matrix<sup>p703</sup></u>. The *x* argument represents the translation distance in the horizontal direction and the *y* argument represents the translation distance in the vertical direction. The arguments are in coordinate space units.

The transform(a, b, c, d, e, f) method, when invoked, must run these steps:

- 1. If any of the arguments are infinite or NaN, then return.
- Replace the <u>current transformation matrix<sup>p703</sup></u> with the result of <u>multiplying</u> the <u>current transformation matrix<sup>p703</sup></u> with the matrix described by:
  - асе bdf 001

#### Note

The arguments a, b, c, d, e, and f are sometimes called m11, m12, m21, m22, dx, and dy or m11, m21, m12, m22, dx, and dy. Care ought to be taken in particular with the order of the second and third arguments (b and c) as their order varies from API to API and APIs sometimes use the notation m12/m21 and sometimes m21/m12 for those positions.

The **getTransform()** method, when invoked, must return a newly created <u>DOMMatrix</u> representing a copy of the <u>current transformation</u> matrix<sup>p703</sup> matrix of the context.

## Note

This returned object is not live, so updating it will not affect the <u>current transformation matrix<sup>p703</sup></u>, and updating the <u>current transformation matrix<sup>p703</sup></u> will not affect an already returned <u>DOMMatrix</u>.</u></sup></u></sup>

The **setTransform(***a*, *b*, *c*, *d*, *e*, *f*) method, when invoked, must run these steps:

- 1. If any of the arguments are infinite or NaN, then return.
- 2. Reset the <u>current transformation matrix <sup>p703</sup></u> to the matrix described by:
  - ace bdf
  - 001

The **setTransform(***transform***)** method, when invoked, must run these steps:

- 1. Let *matrix* be the result of <u>creating a DOMMatrix from the 2D dictionary</u> transform.
- 2. If one or more of *matrix*'s <u>m11 element</u>, <u>m12 element</u>, <u>m21 element</u>, <u>m22 element</u>, <u>m41 element</u>, or <u>m42 element</u> are infinite or NaN, then return.
- 3. Reset the <u>current transformation matrix <sup>p703</sup></u> to *matrix*.

The **resetTransform()** method, when invoked, must reset the <u>current transformation matrix<sup>p703</sup></u> to the identity matrix.

Note			
Given a matrix of the form created by the <u>transform()<sup>p704</sup></u> and <u>setTransform()<sup>p705</sup></u> methods, i.e.,			
a c e			
bd f			
001			
the resulting transformed coordinates after transform matrix multiplication will be			
$x_{new} = a x + c y + e$			
$y_{new} = b x + d y + f$			

## 4.12.5.1.8 Image sources for 2D rendering contexts §P70

Some methods on the <u>CanvasDrawImage<sup>p678</sup></u> and <u>CanvasFillStrokeStyles<sup>p677</sup></u> interfaces take the union type <u>CanvasImageSource<sup>p676</sup></u> as an argument.

This union type allows objects implementing any of the following interfaces to be used as image sources:

- <u>HTMLOrSVGImageElement<sup>p676</sup></u> (img<sup>p343</sup> or <u>SVG image</u> elements)
- <u>HTMLVideoElement<sup>p403</sup></u> (video<sup>p403</sup> elements)
- <u>HTMLCanvasElement<sup>p672</sup></u> (canvas<sup>p671</sup> elements)
- OffscreenCanvas<sup>p736</sup>
- ImageBitmap<sup>p1161</sup>
- <u>VideoFrame</u>

## Note

Although not formally specified as such, <u>SVG image</u> elements are expected to be implemented nearly identical to  $\underline{img}^{p343}$  elements. That is, <u>SVG image</u> elements share the fundamental concepts and features of  $\underline{img}^{p343}$  elements.

## Note

The ImageBitmap<sup>p1161</sup> interface can be created from a number of other image-representing types, including ImageData<sup>p680</sup>.

To check the usability of the *image* argument, where *image* is a <u>CanvasImageSource<sup>p676</sup></u> object, run these steps:

1. Switch on image:

#### ↔ HTMLOrSVGImageElement<sup>p676</sup>

If image's <u>current request<sup>p360</sup></u>'s <u>state<sup>p360</sup></u> is <u>broken<sup>p360</sup></u>, then throw an <u>"InvalidStateError"</u> <u>DOMException</u>.

If *image* is not <u>fully decodable<sup>p360</sup></u>, then return *bad*.

If image has a natural width or natural height (or both) equal to zero, then return bad.

#### ↔ HTMLVideoElement<sup>p403</sup>

If image's readyState<sup>p432</sup> attribute is either <u>HAVE\_NOTHING<sup>p430</sup></u> or <u>HAVE\_METADATA<sup>p430</sup></u>, then return bad.

- ↔ HTMLCanvasElement<sup>p672</sup>
- → <u>OffscreenCanvas</u><sup>p736</sup>

If *image* has either a horizontal dimension or a vertical dimension equal to zero, then throw an <u>"InvalidStateError"</u> <u>DOMException</u>.

- → ImageBitmap<sup>p1161</sup>

If *image*'s [[Detached]]<sup>p117</sup> internal slot value is set to true, then throw an "InvalidStateError" DOMException.

2. Return good.

When a <u>CanvasImageSource<sup>p676</sup></u> object represents an <u>HTMLOrSVGImageElement<sup>p676</sup></u>, the element's image must be used as the source image.

Specifically, when a <u>CanvasImageSource<sup>p676</sup></u> object represents an animated image in an <u>HTMLOrSVGImageElement<sup>p676</sup></u>, the user agent must use the default image of the animation (the one that the format defines is to be used when animation is not supported or is disabled), or, if there is no such image, the first frame of the animation, when rendering the image for <u>CanvasRenderingContext2D<sup>p676</sup></u> APIs.

When a <u>CanvasImageSource<sup>p676</sup></u> object represents an <u>HTMLVideoElement<sup>p403</sup></u>, then the frame at the <u>current playback position<sup>p428</sup></u> when the method with the argument is invoked must be used as the source image when rendering the image for <u>CanvasRenderingContext2D<sup>p676</sup></u> APIs, and the source image's dimensions must be the <u>natural width<sup>p405</sup></u> and <u>natural height<sup>p405</sup></u> of the <u>media resource<sup>p412</sup></u> (i.e., after any aspect-ratio correction has been applied).

When a <u>CanvasImageSource<sup>p676</sup></u> object represents an <u>HTMLCanvasElement<sup>p672</sup></u>, the element's bitmap must be used as the source image.

When a <u>CanvasImageSource<sup>p676</sup></u> object represents an element that is <u>being rendered<sup>p1369</sup></u> and that element has been resized, the original image data of the source image must be used, not the image as it is rendered (e.g. <u>width<sup>p474</sup></u> and <u>height<sup>p474</sup></u> attributes on the source element have no effect on how the object is interpreted when rendering the image for <u>CanvasRenderingContext2D<sup>p676</sup></u> APIs).

When a <u>CanvasImageSource<sup>p676</sup></u> object represents an <u>ImageBitmap<sup>p1161</sup></u>, the object's bitmap image data must be used as the source image.

When a <u>CanvasImageSource<sup>p676</sup></u> object represents an <u>OffscreenCanvas<sup>p736</sup></u>, the object's bitmap must be used as the source image.

When a <u>CanvasImageSource<sup>p676</sup></u> object represents a <u>VideoFrame</u>, the object's pixel data must be used as the source image, and the source image's dimensions must be the object's [[display width]] and [[display height]].

An object *image* **is not origin-clean** if, switching on *image*'s type:

↔ HTMLOrSVGImageElement<sup>p676</sup>

*image*'s <u>current request<sup>p360</sup></u>'s <u>image data<sup>p360</sup></u> is <u>CORS-cross-origin<sup>p97</sup></u>.

↔ HTMLVideoElement<sup>p403</sup>

*image*'s media data<sup>p412</sup> is CORS-cross-origin<sup>p97</sup>.

- ↔ HTMLCanvasElement<sup>p672</sup>
- → ImageBitmap<sup>p1161</sup>
- → OffscreenCanvas<sup>p736</sup>

*image*'s bitmap's <u>origin-clean<sup>p673</sup></u> flag is false.

## 4.12.5.1.9 Fill and stroke styles $\delta^{p70}$

#### For web developers (non-normative)

## context.fillStyle<sup>p707</sup> [ = value ]

Returns the current style used for filling shapes.

Can be set, to change the <u>fill style<sup>p707</sup></u>.

The style can be either a string containing a CSS color, or a <u>CanvasGradient<sup>p680</sup></u> or <u>CanvasPattern<sup>p680</sup></u> object. Invalid values are ignored.

## context.strokeStyle<sup>p707</sup> [ = value ]

Returns the current style used for stroking shapes.

Can be set, to change the stroke style.<sup>p707</sup>

The style can be either a string containing a CSS color, or a <u>CanvasGradient<sup>p680</sup></u> or <u>CanvasPattern<sup>p680</sup></u> object. Invalid values are ignored.

Objects that implement the <u>CanvasFillStrokeStyles<sup>p677</sup></u> interface have attributes and methods (defined in this section) that control how shapes are treated by the object.

Such objects have associated **fill style** and **stroke style** values, which are either CSS colors, <u>CanvasPattern<sup>p680</sup></u>s, or <u>CanvasGradient<sup>p680</sup></u>s. Initially, both must be the result of <u>parsing</u> the string "#000000".

When the value is a CSS color, it must not be affected by the transformation matrix when used to draw on bitmaps.

#### Note

When set to a <u>CanvasPattern<sup>p680</sup></u> or <u>CanvasGradient<sup>p680</sup></u> object, changes made to the object after the assignment do affect subsequent stroking or filling of shapes.

#### The **fillStyle** getter steps are:

- 1. If this's fill style<sup>p707</sup> is a CSS color, then return the serialization<sup>p708</sup> of that color.
- 2. Return this's fill style<sup>p707</sup>.

## The <u>fillStyle<sup>p707</sup></u> setter steps are:

- 1. If the given value is a string, then:
  - 1. Let *parsedValue* be the result of <u>parsing</u> the given value with <u>this</u>'s <u>canvas</u><sup>p683</sup> attribute's value.
  - 2. If *parsedValue* is failure, then return.
  - 3. Set this's fill style<sup>p707</sup> to parsedValue.
  - 4. Return.
- If the given value is a <u>CanvasPattern<sup>p680</sup></u> object that is marked as <u>not origin-clean<sup>p710</sup></u>, then set <u>this</u>'s <u>origin-clean<sup>p673</sup></u> flag to false.
- 3. Set this's fill style  $p^{707}$  to the given value.

#### The **strokeStyle** getter steps are:

- 1. If this's stroke style  $p^{707}$  is a CSS color, then return the serialization  $p^{708}$  of that color.
- 2. Return this's stroke style<sup>p707</sup>.

The strokeStyle<sup>p707</sup> setter steps are:

- 1. If the given value is a string, then:
  - 1. Let *parsedValue* be the result of <u>parsing</u> the given value with <u>this</u>'s <u>canvas</u><sup>p683</sup> attribute's value.
  - 2. If *parsedValue* is failure, then return.

- 3. Set this's stroke style<sup>p707</sup> to parsedValue.
- 4. Return.
- If the given value is a <u>CanvasPattern<sup>p680</sup></u> object that is marked as <u>not origin-clean<sup>p710</sup></u>, then set <u>this</u>'s <u>origin-clean<sup>p673</sup></u> flag to false.
- 3. Set <u>this</u>'s <u>stroke style  $p^{707}$ </u> to the given value.

The **serialization of a color** for a color value is a string, computed as follows: if it has alpha equal to 1.0, then the string is a lowercase six-digit hex value, prefixed with a "#" character (U+0023 NUMBER SIGN), with the first two digits representing the red component, the next two digits representing the green component, and the last two digits representing the blue component, the digits being ASCII lower hex digits. Otherwise, the color value has alpha less than 1.0, and the string is the color value in the CSS rgba() functional-notation format: "rgba" (U+0072 U+0067 U+0062 U+0061) followed by a U+0028 LEFT PARENTHESIS, a base-ten integer in the range 0-255 representing the red component, a comma and a space, an integer for the blue component, another comma and space, a U+0030 DIGIT ZERO, if the alpha value is greater than zero then a U+002E FULL STOP (representing the decimal point), if the alpha value is greater than zero then one or more ASCII digits representing the fractional part of the alpha, and finally a U+0029 RIGHT PARENTHESIS. User agents must express the fractional part of the alpha value, if any, with the level of precision necessary for the alpha value, when reparsed, to be interpreted as the same alpha value.

There are three types of gradients, linear gradients, radial gradients, and conic gradients, represented by objects implementing the opaque <u>CanvasGradient<sup>p680</sup></u> interface.

Once a gradient has been created (see below), stops are placed along it to define how the colors are distributed along the gradient. The color of the gradient at each stop is the color specified for that stop. Between each such stop, the colors and the alpha component must be linearly interpolated over the RGBA space without premultiplying the alpha value to find the color to use at that offset. Before the first stop, the color must be the color of the first stop. After the last stop, the color must be the color of the last stop. When there are no stops, the gradient is transparent black.

#### For web developers (non-normative)

## gradient.addColorStop<sup>p708</sup>(offset, color)

Adds a color stop with the given color to the gradient at the given offset. 0.0 is the offset at one end of the gradient, 1.0 is the offset at the other end.

Throws an <u>"IndexSizeError" DOMException</u> if the offset is out of range. Throws a <u>"SyntaxError" DOMException</u> if the color cannot be parsed.

## gradient = context.createLinearGradient<sup>p709</sup>(x0, y0, x1, y1)

Returns a <u>CanvasGradient<sup>p680</sup></u> object that represents a linear gradient that paints along the line given by the coordinates represented by the arguments.

## gradient = context.createRadialGradient<sup>p709</sup>(x0, y0, r0, x1, y1, r1)

Returns a <u>CanvasGradient<sup>p680</sup></u> object that represents a radial gradient that paints along the cone given by the circles represented by the arguments.

If either of the radii are negative, throws an "IndexSizeError" DOMException exception.

#### gradient = context.createConicGradient<sup>p709</sup>(startAngle, x, y)

Returns a <u>CanvasGradient<sup>p680</sup></u> object that represents a conic gradient that paints clockwise along the rotation around the center represented by the arguments.

The addColorStop(offset, color) method on the CanvasGradient<sup>p680</sup>, when invoked, must run these steps:

- 1. If the *offset* is less than 0 or greater than 1, then throw an <u>"IndexSizeError" DOMException</u>.
- 2. Let *parsed color* be the result of <u>parsing</u> color.

## Note

No element is passed to the parser because  $CanvasGradient^{p680}$  objects are  $canvas^{p671}$ -neutral — a  $CanvasGradient^{p680}$  object created by one  $canvas^{p671}$  can be used by another, and there is therefore no way to know which is the "element in question" at the time that the color is specified.

3. If parsed color is failure, throw a "SyntaxError" DOMException.

4. Place a new stop on the gradient, at offset offset relative to the whole gradient, and with the color parsed color.

If multiple stops are added at the same offset on a gradient, then they must be placed in the order added, with the first one closest to the start of the gradient, and each subsequent one infinitesimally further along towards the end point (in effect causing all but the first and last stop added at each point to be ignored).

The **createLinearGradient**( $x\theta$ ,  $y\theta$ , x1, y1) method takes four arguments that represent the start point (x0, y0) and end point (x1, y1) of the gradient. The method, when invoked, must return a linear <u>CanvasGradient<sup>p680</sup></u> initialized with the specified line.

Linear gradients must be rendered such that all points on a line perpendicular to the line that crosses the start and end points have the color at the point where those two lines cross (with the colors coming from the interpolation and extrapolation<sup>p708</sup>/<sub>p703</sub> described above). The points in the linear gradient must be transformed as described by the <u>current transformation matrix<sup>p703</sup></u>/<sub>p703</sub> when rendering.

If x0 = x1 and y0 = y1, then the linear gradient must paint nothing.

The **createRadialGradient**( $x\theta$ ,  $y\theta$ ,  $r\theta$ , x1, y1, r1) method takes six arguments, the first three representing the start circle with origin (x0, y0) and radius r0, and the last three representing the end circle with origin (x1, y1) and radius r1. The values are in coordinate space units. If either of r0 or r1 are negative, then an "IndexSizeError" DOMException must be thrown. Otherwise, the method, when invoked, must return a radial CanvasGradient<sup>p660</sup> initialized with the two specified circles.

Radial gradients must be rendered by following these steps:

- 1. If  $x_0 = x_1$  and  $y_0 = y_1$  and  $r_0 = r_1$ , then the radial gradient must paint nothing. Return.
- 2. Let  $x(\omega) = (x_1 x_0)\omega + x_0$

Let  $y(\omega) = (y_1 - y_0)\omega + y_0$ 

Let  $r(\omega) = (r_1 - r_0)\omega + r_0$ 

Let the color at  $\omega$  be the color at that position on the gradient (with the colors coming from the interpolation and extrapolation<sup>p708</sup> described above).

3. For all values of  $\omega$  where  $r(\omega) > 0$ , starting with the value of  $\omega$  nearest to positive infinity and ending with the value of  $\omega$  nearest to negative infinity, draw the circumference of the circle with radius  $r(\omega)$  at position  $(x(\omega), y(\omega))$ , with the color at  $\omega$ , but only painting on the parts of the bitmap that have not yet been painted on by earlier circles in this step for this rendering of the gradient.

## Note

This effectively creates a cone, touched by the two circles defined in the creation of the gradient, with the part of the cone before the start circle (0.0) using the color of the first offset, the part of the cone after the end circle (1.0) using the color of the last offset, and areas outside the cone untouched by the gradient (transparent black).

The resulting radial gradient must then be transformed as described by the current transformation matrix<sup>p703</sup> when rendering.

The **createConicGradient**(*startAngle*, *x*, *y*) method takes three arguments, the first argument, *startAngle*, represents the angle in radians at which the gradient begins, and the last two arguments, (*x*, *y*), represent the center of the gradient in <u>CSS pixels</u>. The method, when invoked, must return a conic <u>CanvasGradient</u><sup>p680</sup> initialized with the specified center and angle.

It follows the same rendering rule as CSS <u>'conic-gradient'</u> and it is equivalent to CSS 'conic-gradient(from *adjustedStartAnglerad* at xpx ypx, *angularColorStopList*)'. Here:

- adjustedStartAngle is given by startAngle + π/2;
- angularColorStopList is given by the color stops that have been added to the <u>CanvasGradient<sup>p680</sup></u> using <u>addColorStop()<sup>p708</sup></u>, with the color stop offsets interpreted as percentages.

Gradients must be painted only where the relevant stroking or filling effects requires that they be drawn.

Patterns are represented by objects implementing the opaque CanvasPattern<sup>p680</sup> interface.

## pattern = context.createPattern<sup>p710</sup>(image, repetition)

Returns a CanvasPattern<sup>p680</sup> object that uses the given image and repeats in the direction(s) given by the repetition argument.

The allowed values for *repetition* are repeat (both directions), repeat-x (horizontal only), repeat-y (vertical only), and no-repeat (neither). If the *repetition* argument is empty, the value repeat is used.

If the image isn't yet fully decoded, then nothing is drawn. If the image is a canvas with no data, throws an <u>"InvalidStateError" DOMException</u>.

### pattern.setTransform<sup>p710</sup>(transform)

Sets the transformation matrix that will be used when rendering the pattern during a fill or stroke painting operation.

The createPattern(image, repetition) method, when invoked, must run these steps:

- 1. Let usability be the result of checking the usability of  $p^{705}$  image.
- 2. If *usability* is *bad*, then return null.
- 3. Assert: usability is good.
- 4. If repetition is the empty string, then set it to "repeat".
- If repetition is not identical to one of "repeat", "repeat-x", "repeat-y", or "no-repeat", then throw a <u>"SyntaxError"</u> DOMException.
- 6. Let *pattern* be a new <u>CanvasPattern<sup>660</sup></u> object with the image *image* and the repetition behavior given by *repetition*.
- 7. If *image* is not origin-clean<sup>p706</sup>, then mark *pattern* as **not origin-clean**.
- 8. Return pattern.

Modifying the *image* used when creating a <u>CanvasPattern<sup>p680</sup></u> object after calling the <u>createPattern()<sup>p710</sup></u> method must not affect the pattern(s) rendered by the <u>CanvasPattern<sup>p680</sup></u> object.

Patterns have a transformation matrix, which controls how the pattern is used when it is painted. Initially, a pattern's transformation matrix must be the identity matrix.

The **setTransform(***transform***)** method, when invoked, must run these steps:

- 1. Let matrix be the result of creating a DOMMatrix from the 2D dictionary transform.
- 2. If one or more of *matrix*'s <u>m11 element</u>, <u>m12 element</u>, <u>m21 element</u>, <u>m22 element</u>, <u>m41 element</u>, or <u>m42 element</u> are infinite or NaN, then return.
- 3. Reset the pattern's transformation matrix to *matrix*.

When a pattern is to be rendered within an area, the user agent must run the following steps to determine what is rendered:

- 1. Create an infinite transparent black bitmap.
- 2. Place a copy of the image on the bitmap, anchored such that its top left corner is at the origin of the coordinate space, with one coordinate space unit per <u>CSS pixel</u> of the image, then place repeated copies of this image horizontally to the left and right, if the repetition behavior is "repeat-x", or vertically up and down, if the repetition behavior is "repeat-y", or in all four directions all over the bitmap, if the repetition behavior is "repeat".

If the original image data is a bitmap image, then the value painted at a point in the area of the repetitions is computed by filtering the original image data. When scaling up, if the <u>imageSmoothingEnabled<sup>p726</sup></u> attribute is set to false, then the image must be rendered using nearest-neighbor interpolation. Otherwise, the user agent may use any filtering algorithm (for example bilinear interpolation or nearest-neighbor). User agents which support multiple filtering algorithms may use the value of the <u>imageSmoothingQuality<sup>p726</sup></u> attribute to guide the choice of filtering algorithm. When such a filtering algorithm requires a pixel value from outside the original image data, it must instead use the value from wrapping the pixel's coordinates to the original image's dimensions. (That is, the filter uses 'repeat' behavior, regardless of the value of the pattern's repetition behavior.)

- 3. Transform the resulting bitmap according to the pattern's transformation matrix.
- 4. Transform the resulting bitmap again, this time according to the <u>current transformation matrix<sup>p703</sup></u>.

- 5. Replace any part of the image outside the area in which the pattern is to be rendered with transparent black.
- 6. The resulting bitmap is what is to be rendered, with the same origin and same scale.

If a radial gradient or repeated pattern is used when the transformation matrix is singular, then the resulting style must be transparent black (otherwise the gradient or pattern would be collapsed to a point or line, leaving the other pixels undefined). Linear gradients and solid colors always define all points even with singular transformation matrices.

## 4.12.5.1.10 Drawing rectangles to the bitmap §P71

Objects that implement the CanvasRect<sup>p678</sup> interface provide the following methods for immediately drawing rectangles to the bitmap. The methods each take four arguments; the first two give the *x* and *y* coordinates of the top left of the rectangle, and the second two give the width *w* and height *h* of the rectangle, respectively.

The <u>current transformation matrix  $p^{703}$ </u> must be applied to the following four coordinates, which form the path that must then be closed to get the specified rectangle: (x, y), (x+w, y), (x+w, y+h), (x, y+h).

Shapes are painted without affecting the current default path<sup>p714</sup>, and are subject to the <u>clipping region<sup>p715</sup></u>, and, with the exception of <u>clearRect()<sup>p711</sup></u>, also <u>shadow effects<sup>p727</sup></u>, <u>global alpha<sup>p726</sup></u>, and the <u>current compositing and blending operator<sup>p726</sup></u>.

## For web developers (non-normative)

## context.clearRect<sup>p711</sup>(x, y, w, h)

Clears all pixels on the bitmap in the given rectangle to transparent black.

## context.<u>fillRect<sup>p711</sup></u>(x, y, w, h)

Paints the given rectangle onto the bitmap, using the current fill style.

#### context.strokeRect<sup>p711</sup></sup>(x, y, w, h)</sup>

Paints the box that outlines the given rectangle onto the bitmap, using the current stroke style.

The clearRect(x, y, w, h) method, when invoked, must run these steps:

- 1. If any of the arguments are infinite or NaN, then return.
- 2. Let *pixels* be the set of pixels in the specified rectangle that also intersect the current clipping region<sup>p715</sup>.
- 3. Clear the pixels in *pixels* to a transparent black, erasing any previous image.

#### Note

If either height or width are zero, this method has no effect, since the set of pixels would be empty.

The **fillRect**(x, y, w, h) method, when invoked, must run these steps:

- 1. If any of the arguments are infinite or NaN, then return.
- 2. If either *w* or *h* are zero, then return.
- 3. Paint the specified rectangular area using this's fill style<sup>p707</sup>.

The **strokeRect**(*x*, *y*, *w*, *h*) method, when invoked, must run these steps:

- 1. If any of the arguments are infinite or NaN, then return.
- Take the result of tracing the path<sup>p687</sup> described below, using the <u>CanvasPathDrawingStyles<sup>p679</sup></u> interface's line styles, and fill it with this's stroke style<sup>p707</sup>.

If both w and h are zero, the path has a single subpath with just one point (x, y), and no lines, and this method thus has no effect (the trace a path<sup>p687</sup> algorithm returns an empty path in that case).

If just one of either w or h is zero, then the path has a single subpath consisting of two points, with coordinates (x, y) and (x+w, y+h), in that order, connected by a single straight line.

Otherwise, the path has a single subpath consisting of four points, with coordinates (x, y), (x+w, y), (x+w, y+h), and (x, y+h), connected to each other in that order by straight lines.

4.12.5.1.11 Drawing text to the bitmap $\begin{cases} p^{71} \\ 2 \end{cases}$
For web developers (non-normative)
<pre>context.fillText<sup>p712</sup>(text, x, y [, maxWidth ])</pre>
<pre>context.strokeText<sup>p712</sup>(text, x, y [, maxWidth ])</pre>
Fills or strokes (respectively) the given text at the given position. If a maximum width is provided, the text will be scaled to fit that width if necessary.
<pre>metrics = context.measureText<sup>p712</sup>(text)</pre>
Returns a TextMetrics <sup>p680</sup> object with the metrics of the given text in the current font.
metrics.width <sup>p712</sup>
metrics.actualBoundingBoxLeft <sup>p712</sup>
metrics.actualBoundingBoxRight <sup>p713</sup>
metrics. <u>fontBoundingBoxAscent<sup>p713</sup></u>
metrics. <u>fontBoundingBoxDescent<sup>p713</sup></u>
<pre>metrics.actualBoundingBoxAscent<sup>p713</sup></pre>
<pre>metrics.actualBoundingBoxDescent<sup>p713</sup></pre>
<pre>metrics.emHeightAscent<sup>p713</sup></pre>
<pre>metrics.emHeightDescent<sup>p713</sup></pre>
metrics. <u>hangingBaseline<sup>p713</sup></u>
<pre>metrics.alphabeticBaseline<sup>p713</sup></pre>
<i>metrics</i> .ideographicBaseline <sup>p714</sup>
Returns the measurement described below.

Objects that implement the <u>CanvasText<sup>p678</sup></u> interface provide the following methods for rendering text.

The **fillText**(*text*, *x*, *y*, *maxWidth*) and **strokeText**(*text*, *x*, *y*, *maxWidth*) methods render the given *text* at the given (*x*, *y*) coordinates ensuring that the text isn't wider than *maxWidth* if specified, using the current font  $^{p691}$ , textAlign  $^{p691}$ , and textBaseline  $^{p691}$  values. Specifically, when the methods are invoked, the user agent must run these steps:

- 1. If any of the arguments are infinite or NaN, then return.
- Run the text preparation algorithm<sup>p695</sup>, passing it text, the object implementing the CanvasText<sup>p678</sup> interface, and, if the maxWidth argument was provided, that argument. Let glyphs be the result.
- 3. Move all the shapes in *glyphs* to the right by *x* <u>CSS pixels</u> and down by *y* <u>CSS pixels</u>.
- 4. Paint the shapes given in *glyphs*, as transformed by the <u>current transformation matrix<sup>p703</sup></u>, with each <u>CSS pixel</u> in the coordinate space of *glyphs* mapped to one coordinate space unit.

For <u>fillText()</u><sup>p712</sup>, this's fill style<sup>p707</sup> must be applied to the shapes and this's stroke style<sup>p707</sup> must be ignored. For <u>strokeText()</u><sup>p712</sup>, the reverse holds: this's stroke style<sup>p707</sup> must be applied to the result of tracing<sup>p687</sup> the shapes using the object implementing the <u>CanvasText</u><sup>p678</sup> interface for the line styles, and this's fill style<sup>p707</sup> must be ignored.

These shapes are painted without affecting the current path, and are subject to shadow effects  $p^{727}$ , global alpha  $p^{726}$ , the clipping region  $p^{715}$ , and the current compositing and blending operator  $p^{726}$ .

The **measureText(***text***)** method steps are to run the <u>text preparation algorithm</u><sup>p695</sup>, passing it *text* and the object implementing the <u>CanvasText</u><sup>p678</sup> interface, and then using the returned <u>inline box</u> must return a new <u>TextMetrics</u><sup>p680</sup> object with members behaving as described in the following list: [CSS]<sup>p1456</sup>

#### width attribute

The width of that inline box, in CSS pixels. (The text's advance width.)

#### actualBoundingBoxLeft attribute

The distance parallel to the baseline from the alignment point given by the  $textAlign^{p691}$  attribute to the left side of the bounding

rectangle of the given text, in <u>CSS pixels</u>; positive numbers indicating a distance going left from the given alignment point.

#### Note

The sum of this value and the next (actualBoundingBoxRight<sup>p713</sup>) can be wider than the width of the inline box (width<sup>p712</sup>), in particular with slanted fonts where characters overhang their advance width.

#### actualBoundingBoxRight attribute

The distance parallel to the baseline from the alignment point given by the <u>textAlign<sup>p691</sup></u> attribute to the right side of the bounding rectangle of the given text, in <u>CSS pixels</u>; positive numbers indicating a distance going right from the given alignment point.

#### fontBoundingBoxAscent attribute

The distance from the horizontal line indicated by the <u>textBaseline<sup>p691</sup></u> attribute to the <u>ascent metric</u> of the <u>first available font</u>, in <u>CSS pixels</u>; positive numbers indicating a distance going up from the given baseline.

#### Note

This value and the next are useful when rendering a background that have to have a consistent height even if the exact text being rendered changes. The actualBoundingBoxAscent<sup>p713</sup> attribute (and its corresponding attribute for the descent) are useful when drawing a bounding box around specific text.

#### fontBoundingBoxDescent attribute

The distance from the horizontal line indicated by the <u>textBaseline<sup>p691</sup></u> attribute to the <u>descent metric</u> of the <u>first available font</u>, in <u>CSS pixels</u>; positive numbers indicating a distance going down from the given baseline.

#### actualBoundingBoxAscent attribute

The distance from the horizontal line indicated by the <u>textBaseline<sup>p691</sup></u> attribute to the top of the bounding rectangle of the given text, in <u>CSS pixels</u>; positive numbers indicating a distance going up from the given baseline.

#### Note

This number can vary greatly based on the input text, even if the first font specified covers all the characters in the input. For example, the actualBoundingBoxAscent<sup>p713</sup> of a lowercase "o" from an alphabetic baseline would be less than that of an uppercase "F". The value can easily be negative; for example, the distance from the top of the em box (textBaseline<sup>p691</sup> value "top<sup>p693</sup>") to the top of the bounding rectangle when the given text is just a single comma "," would likely (unless the font is quite unusual) be negative.

#### actualBoundingBoxDescent attribute

The distance from the horizontal line indicated by the <u>textBaseline<sup>p691</sup></u> attribute to the bottom of the bounding rectangle of the given text, in <u>CSS pixels</u>; positive numbers indicating a distance going down from the given baseline.

#### emHeightAscent attribute

The distance from the horizontal line indicated by the <u>textBaseline<sup>p691</sup></u> attribute to the highest top of the em squares in the <u>inline</u> <u>box</u>, in <u>CSS pixels</u>; positive numbers indicating that the given baseline is below the top of that em square (so this value will usually be positive). Zero if the given baseline is the top of that em square; half the font size if the given baseline is the middle of that em square.

#### emHeightDescent attribute

The distance from the horizontal line indicated by the <u>textBaseline<sup>p691</sup></u> attribute to the lowest bottom of the em squares in the inline box, in <u>CSS pixels</u>; positive numbers indicating that the given baseline is above the bottom of that em square. (Zero if the given baseline is the bottom of that em square.)

#### hangingBaseline attribute

The distance from the horizontal line indicated by the <u>textBaseline<sup>p691</sup></u> attribute to the <u>hanging baseline</u> of the <u>inline box</u>, in <u>CSS</u> <u>pixels</u>; positive numbers indicating that the given baseline is below the <u>hanging baseline</u>. (Zero if the given baseline is the <u>hanging baseline</u>.)

#### alphabeticBaseline attribute

The distance from the horizontal line indicated by the <u>textBaseline<sup>p691</sup></u> attribute to the <u>alphabetic baseline</u> of the <u>inline box</u>, in <u>CSS</u> <u>pixels</u>; positive numbers indicating that the given baseline is below the <u>alphabetic baseline</u>. (Zero if the given baseline is the <u>alphabetic baseline</u>.)

#### ideographicBaseline attribute

The distance from the horizontal line indicated by the <u>textBaseline<sup>p691</sup></u> attribute to the <u>ideographic-under baseline</u> of the <u>inline</u> <u>box</u>, in <u>CSS pixels</u>; positive numbers indicating that the given baseline is below the <u>ideographic-under baseline</u>. (Zero if the given baseline is the <u>ideographic-under baseline</u>.)

## Note

Glyphs rendered using fillText()<sup>p712</sup> and strokeText()<sup>p712</sup> can spill out of the box given by the font size (the em square size) and the width returned by measureText()<sup>p712</sup> (the text width). Authors are encouraged to use the bounding box values described above if this is an issue.

## Note

A future version of the 2D context API might provide a way to render fragments of documents, rendered using CSS, straight to the canvas. This would be provided in preference to a dedicated way of doing multiline layout.

## 4.12.5.1.12 Drawing paths to the canvas $\delta^{p^{71}}$

Objects that implement the <u>CanvasDrawPath<sup>p678</sup></u> interface have a **current default path**. There is only one <u>current default path<sup>p714</sup></u>, it is not part of the <u>drawing state<sup>p684</sup></u>. The <u>current default path<sup>p714</sup></u> is a <u>path<sup>p696</sup></u>, as described above.

## For web developers (non-normative)

## context.beginPath<sup>p714</sup>()

Resets the <u>current default path<sup>p714</sup></u>.

## context.fill<sup>p714</sup>([ fillRule ])

## context.fill<sup>p714</sup>(path [, fillRule ])

Fills the subpaths of the current default path<sup>p714</sup> or the given path with the current fill style, obeying the given fill rule.

## context.stroke<sup>p715</sup>()

#### context.stroke<sup>p715</sup>(path)

Strokes the subpaths of the current default path<sup>p714</sup> or the given path with the current stroke style.

## context.clip<sup>p715</sup>([ fillRule ])

## context.clip<sup>p715</sup>(path [, fillRule ])

Further constrains the clipping region to the <u>current default path<sup>p714</sup></u> or the given path, using the given fill rule to determine what points are in the path.

## context.isPointInPath<sup>p715</sup>(x, y [, fillRule ])

## context.isPointInPath<sup>p715</sup>(path, x, y [, fillRule ])

Returns true if the given point is in the <u>current default path<sup>p714</sup></u> or the given path, using the given fill rule to determine what points are in the path.

## context.isPointInStroke<sup>p715</sup>(x, y)

## context.isPointInStroke<sup>p715</sup>(path, x, y)

Returns true if the given point would be in the region covered by the stroke of the <u>current default path<sup>p714</sup></u> or the given path, given the current stroke style.</u></sup>

The **beginPath()** method steps are to empty the list of subpaths in <u>this</u>'s <u>current default path<sup>p714</sup></u> so that it once again has zero subpaths.

Where the following method definitions use the term **intended path** for a Path2D<sup>p681</sup>-or-null path, it means path itself if it is a Path2D<sup>p681</sup> object, or the current default path<sup>p714</sup> otherwise.

When the intended path<sup>p714</sup> is a Path2D<sup>p681</sup> object, the coordinates and lines of its subpaths must be transformed according to the current transformation matrix<sup>p703</sup> on the object implementing the CanvasTransform<sup>p677</sup> interface when used by these methods (without affecting the Path2D<sup>p681</sup> object itself). When the intended path is the current default path<sup>p714</sup>, it is not affected by the transform. (This is because transformations already affect the current default path<sup>p714</sup> when it is constructed, so applying it when it is painted as well would result in a double transformation.)

The **fill(fillRule**) method steps are to run the <u>fill steps<sup>p715</sup></u> given <u>this</u>, null, and *fillRule*.

The **fill(***path***,** *fillRule***)** method steps are to run the <u>fill steps <sup>p715</sup></u> given <u>this</u>, *path*, and *fillRule*.

The **fill steps**, given a <u>CanvasDrawPath<sup>p678</sup></u> context, a <u>Path2D<sup>p681</sup></u>-or-null *path*, and a <u>fill rule<sup>p683</sup></u> fillRule, are to fill all the subpaths of the <u>intended path<sup>p714</sup></u> for *path*, using *context*'s <u>fill style<sup>p707</sup></u>, and using the <u>fill rule<sup>p683</sup></u> indicated by *fillRule*. Open subpaths must be implicitly closed when being filled (without affecting the actual subpaths).

The **stroke()** method steps are to run the <u>stroke steps<sup>p715</sup></u> given this and null.

The **stroke**(*path*) method steps are to run the <u>stroke steps<sup>p715</sup></u> given <u>this</u> and *path*.

The **stroke steps**, given a <u>CanvasDrawPath<sup>p678</sup></u> context and a <u>Path2D<sup>p681</sup></u>-or-null *path*, are to <u>trace<sup>p687</sup></u> the <u>intended path<sup>p714</sup></u> for *path*, using *context*'s line styles as set by its <u>CanvasPathDrawingStyles<sup>p679</sup></u> mixin, and then fill the resulting path using *context*'s <u>stroke</u> style<sup>p707</sup>, using the <u>nonzero winding rule<sup>p683</sup></u>.

## Note

As a result of how the algorithm to <u>trace a path<sup>p687</sup></u> is defined, overlapping parts of the paths in one stroke operation are treated as if their union was what was painted.

## Note

The stroke style is affected by the transformation during painting, even if the current default path<sup>p714</sup></sup> is used.</sup>

Paths, when filled or stroked, must be painted without affecting the <u>current default path<sup>p714</sup></u> or any <u>Path2D<sup>p681</sup></u> objects, and must be subject to <u>shadow effects<sup>p727</sup></u>, <u>global alpha<sup>p726</sup></u>, the <u>clipping region<sup>p715</sup></u>, and the <u>current compositing and blending operator<sup>p726</sup></u>. (The effect of transformations is described above and varies based on which path is being used.)

The **clip(fillRule)** method steps are to run the <u>clip steps<sup>p715</sup></u> given this, null, and *fillRule*.

The **clip**(*path*, *fillRule*) method steps are to run the <u>clip steps<sup>p715</sup></u> given <u>this</u>, *path*, and *fillRule*.

The **clip steps**, given a <u>CanvasDrawPath<sup>p678</sup></u> context, a <u>Path2D<sup>p681</sup></u>-or-null *path*, and a <u>fill rule<sup>p683</sup></u> *fillRule*, are to create a new **clipping region** by calculating the intersection of *context*'s current clipping region and the area described by the <u>intended path<sup>p714</sup></u> for *path*, using the <u>fill rule<sup>p683</sup></u> indicated by *fillRule*. Open subpaths must be implicitly closed when computing the clipping region, without affecting the actual subpaths. The new clipping region replaces the current clipping region.

When the context is initialized, its current clipping region must be set to the largest infinite surface (i.e. by default, no clipping occurs).

The **isPointInPath**(x, y, *fillRule*) method steps are to return the result of the <u>is point in path steps</u><sup>p715</sup> given <u>this</u>, null, x, y, and *fillRule*.

The **isPointInPath**(*path*, *x*, *y*, *fillRule*) method steps are to return the result of the <u>is point in path steps</u><sup>p715</sup></sup> given <u>this</u>,*path*,*x*,*y*, and*fillRule*.</sup>

The **is point in path steps**, given a CanvasDrawPath<sup>p678</sup> context, a Path2D<sup>p681</sup>-or-null path, two numbers x and y, and a fill rule<sup>p683</sup> fillRule, are:

- 1. If x or y are infinite or NaN, then return false.
- 2. If the point given by the x and y coordinates, when treated as coordinates in the canvas coordinate space unaffected by the current transformation, is inside the intended path<sup>p714</sup> for path as determined by the fill rule<sup>p683</sup> indicated by fillRule, then return true. Open subpaths must be implicitly closed when computing the area inside the path, without affecting the actual subpaths. Points on the path itself must be considered to be inside the path.
- 3. Return false.

The **isPointInStroke**(x, y) method steps are to return the result of the is point in stroke steps<sup>p715</sup> given this, null, x, and y.

The **isPointInStroke** (*path*, *x*, *y*) method steps are to return the result of the <u>is point in stroke steps<sup>p715</sup></u> given this, path, x, and y.

The **is point in stroke steps**, given a <u>CanvasDrawPath<sup>p678</sup></u> context, a <u>Path2D<sup>p681</sup></u>-or-null path, and two numbers x and y, are:

- 1. If x or y are infinite or NaN, then return false.
- 2. If the point given by the x and y coordinates, when treated as coordinates in the canvas coordinate space unaffected by the current transformation, is inside the path that results from tracing<sup>p687</sup> the intended path<sup>p714</sup> for path, using the nonzero winding rule<sup>p683</sup>, and using context's line styles as set by its CanvasPathDrawingStyles<sup>p679</sup> mixin, then return true. Points on the resulting path must be considered to be inside the path.
- 3. Return false.

## Example

This canvas<sup>p671</sup> element has a couple of checkboxes. The path-related commands are highlighted:

```
<canvas height=400 width=750>
<label><input type=checkbox id=showA> Show As</label>
<label><input type=checkbox id=showB> Show Bs</label>
<!--->
</canvas>
<script>
function drawCheckbox(context, element, x, y, paint) {
  context.save();
  context.font = '10px sans-serif';
  context.textAlign = 'left';
  context.textBaseline = 'middle';
  var metrics = context.measureText(element.labels[0].textContent);
  if (paint) {
 context.beginPath();
context.strokeStyle = 'black';
context.rect(x-5, y-5, 10, 10);
context.stroke();
    if (element.checked) {
 context.fillStyle = 'black';
context.fill();
   }
    context.fillText(element.labels[0].textContent, x+5, y);
  }
context.beginPath();
context.rect(x-7, y-7, 12 + metrics.width+2, 14);
  context.drawFocusIfNeeded(element);
  context.restore();
 }
function drawBase() { /* ... */ }
 function drawAs() { /* ... */ }
function drawBs() { /* ... */ }
 function redraw() {
  var canvas = document.getElementsByTagName('canvas')[0];
  var context = canvas.getContext('2d');
  context.clearRect(0, 0, canvas.width, canvas.height);
   drawCheckbox(context, document.getElementById('showA'), 20, 40, true);
   drawCheckbox(context, document.getElementById('showB'), 20, 60, true);
   drawBase();
  if (document.getElementById('showA').checked)
    drawAs():
  if (document.getElementById('showB').checked)
    drawBs();
function processClick(event) {
  var canvas = document.getElementsByTagName('canvas')[0];
  var context = canvas.getContext('2d');
  var x = event.clientX;
   var y = event.clientY;
```

```
var node = event.target;
  while (node) {
     x -= node.offsetLeft - node.scrollLeft;
    y -= node.offsetTop - node.scrollTop;
    node = node.offsetParent;
  drawCheckbox(context, document.getElementById('showA'), 20, 40, false);
  if (context.isPointInPath(x, y))
    document.getElementById('showA').checked = !(document.getElementById('showA').checked);
  drawCheckbox(context, document.getElementById('showB'), 20, 60, false);
  if (context.isPointInPath(x, y))
     document.getElementById('showB').checked = !(document.getElementById('showB').checked);
  redraw();
}
document.getElementsByTagName('canvas')[0].addEventListener('focus', redraw, true);
document.getElementsByTagName('canvas')[0].addEventListener('blur', redraw, true);
document.getElementsByTagName('canvas')[0].addEventListener('change', redraw, true);
document.getElementsByTagName('canvas')[0].addEventListener('click', processClick, false);
redraw();
</script>
```

## 4.12.5.1.13 Drawing focus rings and scrolling paths into view Sp71

## For web developers (non-normative)

## context.drawFocusIfNeeded<sup>p717</sup>(element)

## context.drawFocusIfNeeded<sup>p717</sup>(path, element)

If the given element is <u>focused<sup>p830</sup></u>, draws a focus ring around the <u>current default path<sup>p714</sup></u> or the given path, following the platform conventions for focus rings.

## context.scrollPathIntoView<sup>p718</sup>()

## context.scrollPathIntoView<sup>p718</sup>(path)

Scrolls the <u>current default path p714</u> or the given path into view. This is especially useful on devices with small screens, where the whole canvas might not be visible at once.

Objects that implement the <u>CanvasUserInterface<sup>p678</sup></u> interface provide the following methods to control drawing focus rings and scrolling paths into view.

The drawFocusIfNeeded(element) method, when invoked, must run these steps:

- 1. If element is not focused p830 or is not a descendant of the element with whose context the method is associated, then return.
- 2. Draw a focus ring of the appropriate style along the intended path, following platform conventions.

#### Note

Some platforms only draw focus rings around elements that have been focused from the keyboard, and not those focused from the mouse. Other platforms simply don't draw focus rings around some elements at all unless relevant accessibility features are enabled. This API is intended to follow these conventions. User agents that implement distinctions based on the manner in which the element was focused are encouraged to classify focus driven by the focus ().<sup>p841</sup> method based on the kind of user interaction event from which the call was triggered (if any).

The focus ring should not be subject to the <u>shadow effects<sup>p727</sup></u>, the <u>global alpha<sup>p726</sup></u>, the <u>current compositing and blending</u> <u>operator<sup>p726</sup></u>, the <u>fill style<sup>p707</sup></u>, the <u>stroke style<sup>p707</sup></u>, or any of the members in the <u>CanvasPathDrawingStyles<sup>p679</sup></u>, <u>CanvasTextDrawingStyles<sup>p679</sup></u> interfaces, but <u>should</u> be subject to the <u>clipping region<sup>p715</sup></u>. (The effect of transformations is described above and varies based on which path is being used.)

Inform the user<sup>p718</sup> that the focus is at the location given by the intended path. User agents may wait until the next time the event loop<sup>p1104</sup> reaches its update the rendering<sup>p1109</sup> step to optionally inform the user.

User agents should not implicitly close open subpaths in the intended path when drawing the focus ring.

#### Note

This might be a moot point, however. For example, if the focus ring is drawn as an axis-aligned bounding rectangle around the points in the intended path, then whether the subpaths are closed or not has no effect. This specification intentionally does not specify precisely how focus rings are to be drawn: user agents are expected to honor their platform's native conventions.

The **scrollPathIntoView()** method, when invoked, must run these steps:

- 1. Let *specifiedRectangle* be the rectangle of the bounding box of the intended path.
- Let notionalChild be a hypothetical element that is a rendered child of the <u>canvas<sup>p671</sup></u> element whose dimensions are those of specifiedRectangle.
- 3. Scroll notionalChild into view with behavior set to "auto", block set to "start", and inline set to "nearest".
- 4. Optionally, inform the user<sup>p718</sup> that the caret or selection (or both) cover *specifiedRectangle* of the canvas. The user agent may wait until the next time the event loop<sup>p1104</sup> reaches its update the rendering<sup>p1109</sup> step to optionally inform the user.

"Inform the user", as used in this section, does not imply any persistent state change. It could mean, for instance, calling a system accessibility API to notify assistive technologies such as magnification tools so that the user's magnifier moves to the given area of the canvas. However, it does not associate the path with the element, or provide a region for tactile feedback, etc.

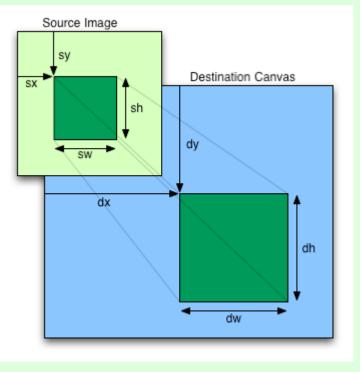
#### 4.12.5.1.14 Drawing images §<sup>p71</sup>

Objects that implement the <u>CanvasDrawImage<sup>p678</sup></u> interface have the **drawImage()** method to draw images.

This method can be invoked with three different sets of arguments:

- drawImage(*image*, *dx*, *dy*)
- drawImage(image, dx, dy, dw, dh)
- drawImage(*image*, *sx*, *sy*, *sw*, *sh*, *dx*, *dy*, *dw*, *dh*)

For web developers (non-normative)
context.drawImage<sup>p718</sup> (image, dx, dy)
context.drawImage<sup>p718</sup> (image, dx, dy, dw, dh)
context.drawImage<sup>p718</sup> (image, sx, sy, sw, sh, dx, dy, dw, dh)
Draws the given image onto the canvas. The arguments are interpreted as follows:



If the image isn't yet fully decoded, then nothing is drawn. If the image is a canvas with no data, throws an "InvalidStateError" DOMException.

When the  $\frac{drawImage()}{r}^{p^{718}}$  method is invoked, the user agent must run these steps:

- 1. If any of the arguments are infinite or NaN, then return.
- 2. Let usability be the result of checking the usability of image<sup>p705</sup>.
- 3. If usability is bad, then return (without drawing anything).
- 4. Establish the source and destination rectangles as follows:

If not specified, the *dw* and *dh* arguments must default to the values of *sw* and *sh*, interpreted such that one CSS pixel in the image is treated as one unit in the <u>output bitmap<sup>p681</sup></u>'s coordinate space. If the *sx*, *sy*, *sw*, and *sh* arguments are omitted, then they must default to 0, 0, the image's <u>natural width</u> in image pixels, and the image's <u>natural height</u> in image pixels, respectively. If the image has no <u>natural dimensions</u>, then the *concrete object size* must be used instead, as determined using the CSS "<u>Concrete Object Size Resolution</u>" algorithm, with the *specified size* having neither a definite width nor height, nor any additional constraints, the object's natural properties being those of the *image* argument, and the <u>default object size</u> being the size of the <u>output bitmap<sup>p681</sup></sub>. [CSSIMAGES]<sup>p1456</sup></u>

The source rectangle is the rectangle whose corners are the four points (sx, sy), (sx+sw, sy), (sx+sw, sy+sh), (sx, sy+sh).

The destination rectangle is the rectangle whose corners are the four points (dx, dy), (dx+dw, dy), (dx+dw, dy+dh), (dx, dy+dh).

When the source rectangle is outside the source image, the source rectangle must be clipped to the source image and the destination rectangle must be clipped in the same proportion.

## Note

When the destination rectangle is outside the destination image (the <u>output bitmap<sup>p681</sup></u>), the pixels that land outside the <u>output bitmap<sup>p681</sup></u> are discarded, as if the destination was an infinite canvas whose rendering was clipped to the dimensions of the <u>output bitmap<sup>p681</sup></u>.

- 5. If one of the *sw* or *sh* arguments is zero, then return. Nothing is painted.
- Paint the region of the *image* argument specified by the source rectangle on the region of the rendering context's <u>output</u> <u>bitmap<sup>p681</sup></u> specified by the destination rectangle, after applying the <u>current transformation matrix<sup>p703</sup></u> to the destination rectangle.

The image data must be processed in the original direction, even if the dimensions given are negative.

When scaling up, if the <u>imageSmoothingEnabled</u><sup>p726</sup> attribute is set to true, the user agent should attempt to apply a smoothing algorithm to the image data when it is scaled. User agents which support multiple filtering algorithms may use the value of the <u>imageSmoothingQuality</u><sup>p726</sup> attribute to guide the choice of filtering algorithm when the <u>imageSmoothingEnabled</u><sup>p726</sup> attribute is set to true. Otherwise, the image must be rendered using nearest-neighbor interpolation.

#### Note

This specification does not define the precise algorithm to use when scaling an image down, or when scaling an image up when the <u>imageSmoothingEnabled</u><sup>p726</sup> attribute is set to true.

## Note

When a <u>canvas<sup>p671</sup></u> element is drawn onto itself, the <u>drawing model<sup>p729</sup></u> requires the source to be copied before the image is drawn, so it is possible to copy parts of a <u>canvas<sup>p671</sup></u> element onto overlapping parts of itself.

If the original image data is a bitmap image, then the value painted at a point in the destination rectangle is computed by filtering the original image data. The user agent may use any filtering algorithm (for example bilinear interpolation or nearest-neighbor). When the filtering algorithm requires a pixel value from outside the original image data, it must instead use the value from the nearest edge pixel. (That is, the filter uses 'clamp-to-edge' behavior.) When the filtering algorithm requires a pixel value from outside the value from outside the source rectangle but inside the original image data, then the value from the original image data must be used.

#### Note

Thus, scaling an image in parts or in whole will have the same effect. This does mean that when sprites coming from a single sprite sheet are to be scaled, adjacent images in the sprite sheet can interfere. This can be avoided by ensuring each sprite in the sheet is surrounded by a border of transparent black, or by copying sprites to be scaled into temporary canvas<sup>p671</sup> elements and drawing the scaled sprites from there.

Images are painted without affecting the current path, and are subject to <u>shadow effects<sup>p727</sup></u>, <u>global alpha<sup>p726</sup></u>, the <u>clipping</u> region<sup>p715</sup>, and the <u>current compositing and blending operator<sup>p726</sup></u>.

7. If *image* is not origin-clean<sup>p706</sup>, then set the <u>CanvasRenderingContext2D<sup>p676</sup>'s origin-clean<sup>p673</sup></u> flag to false.

#### 4.12.5.1.15 Pixel manipulation §p72

## For web developers (non-normative)

## imagedata = new ImageData<sup>p721</sup>(sw, sh [, settings])

Returns an ImageData<sup>p680</sup> object with the given dimensions and the color space indicated by *settings*. All the pixels in the returned object are transparent black.

Throws an "IndexSizeError" DOMException if either of the width or height arguments are zero.

## imagedata = new ImageData<sup>p721</sup>(data, sw [, sh [, settings ] ])

Returns an ImageData<sup>p680</sup> object using the data provided in the <u>Uint8ClampedArray</u> argument, interpreted using the given dimensions and the color space indicated by *settings*.

As each pixel in the data is represented by four numbers, the length of the data needs to be a multiple of four times the given width. If the height is provided as well, then the length needs to be exactly the width times the height times 4.

Throws an <u>"IndexSizeError" DOMException</u> if the given data and dimensions can't be interpreted consistently, or if either dimension is zero.

## imagedata = context.createImageData<sup>p722</sup>(imagedata)

Returns an ImageData<sup>p680</sup> object with the same dimensions and color space as the argument. All the pixels in the returned object are transparent black.

## imagedata = context.createImageData<sup>p721</sup>(sw, sh [, settings])

Returns an ImageData<sup>p680</sup> object with the given dimensions. The color space of the returned object is the <u>color space<sup>p682</sup></u> of context unless overridden by settings. All the pixels in the returned object are <u>transparent black</u>.

Throws an "IndexSizeError" DOMException if either of the width or height arguments are zero.

## imagedata = context.getImageData<sup>p722</sup>(sx, sy, sw, sh [, settings])

Returns an ImageData<sup>p680</sup> object containing the image data for the given rectangle of the bitmap. The color space of the returned object is the color space<sup>p682</sup> of context unless overridden by settings.

Throws an "IndexSizeError" DOMException if the either of the width or height arguments are zero.

#### imagedata.width<sup>p722</sup>

### imagedata.height<sup>p722</sup>

Returns the actual dimensions of the data in the <u>ImageData<sup>p680</sup></u> object, in pixels.

### imagedata.data<sup>p722</sup>

Returns the one-dimensional array containing the data in RGBA order, as integers in the range 0 to 255.

## imagedata.colorSpace<sup>p722</sup>

Returns the color space of the pixels.

### context.putImageData<sup>p723</sup>(imagedata, dx, dy [, dirtyX, dirtyY, dirtyWidth, dirtyHeight ])

Paints the data from the given ImageData<sup>p680</sup> object onto the bitmap. If a dirty rectangle is provided, only the pixels from that rectangle are painted.

The globalAlpha<sup>p726</sup> and globalCompositeOperation<sup>p726</sup> properties, as well as the shadow attributes<sup>p727</sup>, are ignored for the purposes of this method call; pixels in the canvas are replaced wholesale, with no composition, alpha blending, no shadows, etc.

Throws an <u>"InvalidStateError" DOMException</u> if the *imagedata* object's <u>data<sup>p722</sup></u> attribute value's [[ViewedArrayBuffer]] internal slot is detached.

Objects that implement the <u>CanvasImageData<sup>p679</sup></u> interface provide the following methods for reading and writing pixel data to the bitmap.

### The new ImageData(sw, sh, settings) constructor steps are:

- 1. If one or both of *sw* and *sh* are zero, then throw an "IndexSizeError" DOMException.
- 2. Initialize<sup>p722</sup> this given *sw*, *sh*, and *settings*<sup>p722</sup> set to *settings*.
- 3. Initialize the image data of this to transparent black.

The new ImageData(data, sw, sh, settings) constructor steps are:

- 1. Let *length* be the number of bytes in *data*.
- 2. If length is not a nonzero integral multiple of four, then throw an "InvalidStateError" DOMException.
- 3. Let *length* be *length* divided by four.
- 4. If *length* is not an integral multiple of *sw*, then throw an <u>"IndexSizeError" DOMException</u>.

### Note

At this step, the length is guaranteed to be greater than zero (otherwise the second step above would have aborted the steps), so if sw is zero, this step will throw the exception and return.

- 5. Let *height* be *length* divided by *sw*.
- 6. If sh was given and its value is not equal to height, then throw an "IndexSizeError" DOMException.
- 7. Initialize<sup>p722</sup> this given sw, sh, settings<sup>p722</sup> set to settings, and source<sup>p722</sup> set to data.

Note

This step does not set this's data to a copy of data. It sets it to the actual Uint8ClampedArray object passed as data.

#### The createImageData(sw, sh, settings) method steps are:

- 1. If one or both of *sw* and *sh* are zero, then throw an <u>"IndexSizeError" DOMException</u>.
- 2. Let *newImageData* be a <u>new ImageData<sup>p680</sup></u> object.
- 3. Initialize<sup>p722</sup> newImageData given the absolute magnitude of sw, the absolute magnitude of sh, settings<sup>p722</sup> set to settings,

and <u>defaultColorSpace<sup>p722</sup></u> set to this's <u>color space<sup>p682</sup></u>.

- 4. Initialize the image data of *newImageData* to <u>transparent black</u>.
- 5. Return *newImageData*.

The createImageData(imagedata) method steps are:

- 1. Let *newImageData* be a <u>new ImageData<sup>p680</sup></u> object.
- Initialize<sup>p722</sup> newImageData given the value of imagedata's width<sup>p722</sup> attribute, the value of imagedata's height<sup>p722</sup> attribute, and <u>defaultColorSpace<sup>p722</sup></u> set to the value of imagedata's <u>colorSpace<sup>p722</sup></u> attribute.
- 3. Initialize the image data of *newImageData* to <u>transparent black</u>.
- 4. Return newImageData.

The getImageData(sx, sy, sw, sh, settings) method steps are:

- 1. If either the *sw* or *sh* arguments are zero, then throw an "IndexSizeError" DOMException.
- 2. If the <u>CanvasRenderingContext2D<sup>p676</sup>'s origin-clean<sup>p673</sup></u> flag is set to false, then throw a <u>"SecurityError" DOMException</u>.
- 3. Let *imageData* be a <u>new ImageData</u><sup>p680</sup> object.
- 4. Initialize<sup>p722</sup> imageData given sw, sh, settings<sup>p722</sup> set to settings, and defaultColorSpace<sup>p722</sup> set to this's color space<sup>p682</sup>.
- 5. Let the source rectangle be the rectangle whose corners are the four points (*sx*, *sy*), (*sx*+*sw*, *sy*), (*sx*+*sw*, *sy*+*sh*), (*sx*, *sy*+*sh*).
- Set the pixel values of *imageData* to be the pixels of <u>this</u>'s <u>output bitmap<sup>p681</sup></u> in the area specified by the source rectangle in the bitmap's coordinate space units, converted from <u>this</u>'s <u>color space<sup>p682</sup></u> to *imageData*'s <u>colorSpace<sup>p722</sup></u> using <u>'relativecolorimetric'</u> rendering intent.
- Set the pixels values of *imageData* for areas of the source rectangle that are outside of the <u>output bitmap<sup>p681</sup></u> to <u>transparent</u> <u>black</u>.
- 8. Return *imageData*.

To **initialize an ImageData object** *imageData*, given a positive integer number of rows *rows*, a positive integer number of pixels per row *pixelsPerRow*, an optional ImageDataSettings<sup>p680</sup> **settings**, an optional Uint8ClampedArray **source**, and an optional PredefinedColorSpace<sup>p676</sup> **defaultColorSpace**:

- 1. If *source* was given, then initialize the **data** attribute of *imageData* to *source*.
- 2. Otherwise (source was not given), initialize the data<sup>p722</sup> attribute of imageData to a new Uint8ClampedArray object. The Uint8ClampedArray object must use a new Canvas Pixel ArrayBuffer<sup>p723</sup> for its storage, and must have a zero start offset and a length equal to the length of its storage, in bytes. The Canvas Pixel ArrayBuffer<sup>p723</sup> must have the correct size to store rows × pixelsPerRow pixels.

If the Canvas Pixel ArrayBuffer<sup>p723</sup> cannot be allocated, then rethrow the RangeError thrown by JavaScript, and return.

- 3. Initialize the **width** attribute of *imageData* to *pixelsPerRow*.
- 4. Initialize the **height** attribute of *imageData* to *rows*.
- If settings was given and settings["colorSpace<sup>p722</sup>"] exists, then initialize the colorSpace attribute of imageData to settings["colorSpace"].
- 6. Otherwise, if *defaultColorSpace* was given, then initialize the <u>colorSpace<sup>p722</sup></u> attribute of *imageData* to *defaultColorSpace*.
- 7. Otherwise, initialize the <u>colorSpace<sup>p722</sup></u> attribute of *imageData* to "<u>srgb<sup>p683</sup></u>".

ImageData<sup>p680</sup> objects are serializable objects<sup>p115</sup>. Their serialization steps<sup>p116</sup>, given value and serialized, are:

- 1. Set *serialized*.[[Data]] to the <u>sub-serialization</u><sup>p120</sup> of the value of *value*'s <u>data<sup>p722</sup></u> attribute.
- 2. Set *serialized*.[[Width]] to the value of *value*'s <u>width<sup>p722</sup></u> attribute.

- 3. Set *serialized*.[[Height]] to the value of *value*'s <u>height<sup>p722</sup></u> attribute.
- 4. Set *serialized*.[[ColorSpace]] to the value of *value*'s <u>colorSpace<sup>p722</sup></u> attribute.

Their <u>deserialization steps<sup>p116</sup></u>, given *serialized*, *value*, and *targetRealm*, are:

- 1. Initialize value's data<sup>p722</sup> attribute to the sub-deserialization<sup>p124</sup> of serialized.[[Data]].
- 2. Initialize value's width<sup>p722</sup> attribute to serialized.[[Width]].
- 3. Initialize value's height<sup>p722</sup> attribute to serialized.[[Height]].
- 4. Initialize value's colorSpace<sup>p722</sup> attribute to serialized.[[ColorSpace]].

A **Canvas Pixel ArrayBuffer** is an ArrayBuffer whose data is represented in left-to-right order, row by row top to bottom, starting with the top left, with each pixel's red, green, blue, and alpha components being given in that order for each pixel. Each component of each pixel represented in this array must be in the range 0..255, representing the 8 bit value for that component. The components must be assigned consecutive indices starting with 0 for the top left pixel's red component.

The **putImageData()** method writes data from ImageData<sup>p680</sup> structures back to the rendering context's <u>output bitmap<sup>p681</sup></u>. Its arguments are: *imagedata*, *dx*, *dy*, *dirtyX*, *dirtyY*, *dirtyWidth*, and *dirtyHeight*.

When the last four arguments to this method are omitted, they must be assumed to have the values 0, 0, the width<sup>p722</sup> member of the *imagedata* structure, respectively.

The method, when invoked, must act as follows:

- 1. Let *buffer* be *imagedata*'s <u>data<sup>p722</sup></u> attribute value's [[ViewedArrayBuffer]] internal slot.
- 2. If <u>IsDetachedBuffer(buffer</u>) is true, then throw an <u>"InvalidStateError" DOMException</u>.
- 3. If *dirtyWidth* is negative, then let *dirtyX* be *dirtyX*+*dirtyWidth*, and let *dirtyWidth* be equal to the absolute magnitude of *dirtyWidth*.

If *dirtyHeight* is negative, then let *dirtyY* be *dirtyY+dirtyHeight*, and let *dirtyHeight* be equal to the absolute magnitude of *dirtyHeight*.

4. If dirtyX is negative, then let dirtyWidth be dirtyWidth+dirtyX, and let dirtyX be zero.

If dirtyY is negative, then let dirtyHeight be dirtyHeight+dirtyY, and let dirtyY be zero.

If dirtyX+dirtyWidth is greater than the width<sup>p722</sup> attribute of the imagedata argument, then let dirtyWidth be the value of that width<sup>p722</sup> attribute, minus the value of dirtyX.

If dirtyY+dirtyHeight is greater than the height<sup>p722</sup> attribute of the *imagedata* argument, then let dirtyHeight be the value of that height<sup>p722</sup> attribute, minus the value of dirtyY.

- 6. If, after those changes, either *dirtyWidth* or *dirtyHeight* are negative or zero, then return without affecting any bitmaps.
- 7. For all integer values of x and y where  $dirtyX \le x < dirtyX + dirtyWidth$  and  $dirtyY \le y < dirtyY + dirtyHeight$ , copy the four channels of the pixel with coordinate (x, y) in the *imagedata* data structure's <u>Canvas Pixel ArrayBuffer<sup>p723</sup></u> to the pixel with coordinate (dx+x, dy+y) in the rendering context's <u>output bitmap<sup>p681</sup></u>.

### Note

Due to the lossy nature of converting between color spaces and converting to and from <u>premultiplied alpha</u><sup>p743</sup> color values, pixels that have just been set using <u>putImageData()</u><sup>p723</sup>, and are not completely opaque, might be returned to an equivalent getImageData()<sup>p722</sup> as different values.

The current path, <u>transformation matrix<sup>p703</sup></u>, <u>shadow attributes<sup>p727</sup></u>, <u>global alpha<sup>p726</sup></u>, the <u>clipping region<sup>p715</sup></u>, and <u>current compositing</u> and <u>blending operator<sup>p726</sup></u> must not affect the methods described in this section.

#### Example

In the following example, the script generates an <u>ImageData<sup>p680</sup></u> object so that it can draw onto it.

<sup>//</sup> canvas is a reference to a <canvas> element

```
var context = canvas.getContext('2d');
// create a blank slate
var data = context.createImageData(canvas.width, canvas.height);
// create some plasma
FillPlasma(data, 'green'); // green plasma
// add a cloud to the plasma
AddCloud(data, data.width/2, data.height/2); // put a cloud in the middle
// paint the plasma+cloud on the canvas
context.putImageData(data, 0, 0);
// support methods
function FillPlasma(data, color) { ... }
function AddCloud(data, x, y) { ... }
```

### Example

Here is an example of using getImageData()<sup>p722</sup> and putImageData()<sup>p723</sup> to implement an edge detection filter.

```
<!DOCTYPE HTML>
<html lang="en">
<head>
 <title>Edge detection demo</title>
 <script>
  var image = new Image();
  function init() {
    image.onload = demo;
    image.src = "image.jpeg";
  function demo() {
    var canvas = document.getElementsByTagName('canvas')[0];
    var context = canvas.getContext('2d');
    // draw the image onto the canvas
    context.drawImage(image, 0, 0);
    // get the image data to manipulate
    var input = context.getImageData(0, 0, canvas.width, canvas.height);
    // get an empty slate to put the data into
    var output = context.createImageData(canvas.width, canvas.height);
    // alias some variables for convenience
    // In this case input.width and input.height
    // match canvas.width and canvas.height
    // but we'll use the former to keep the code generic.
    var w = input.width, h = input.height;
    var inputData = input.data;
    var outputData = output.data;
     // edge detection
     for (var y = 1; y < h-1; y += 1) {
      for (var x = 1; x < w-1; x += 1) {
        for (var c = 0; c < 3; c += 1) {
          var i = (y^*w + x)^*4 + c;
           outputData[i] = 127 + -inputData[i - w*4 - 4] - inputData[i - w*4] - inputData[i -
w^*4 + 4] +
```

```
-inputData[i - 4] + 8*inputData[i] - inputData[i + 4]
                               -inputData[i + w*4 - 4] - inputData[i + w*4] - inputData[i +
w^*4 + 4];
       }
       outputData[(y*w + x)*4 + 3] = 255; // alpha
      }
    }
    // put the image data back after manipulation
    context.putImageData(output, 0, 0);
  }
 </script>
</head>
<body onload="init()">
 <canvas></canvas>
</body>
</html>
```

### Example

Here is an example of color space conversion applied when drawing a solid color and reading the result back using and getImageData()<sup>p722</sup>.

```
<!DOCTYPE HTML>
<html lang="en">
<title>Color space image data demo</title>
<canvas></canvas>
<script>
const canvas = document.querySelector('canvas');
const context = canvas.getContext('2d', {colorSpace:'display-p3'});
// Draw a red rectangle. Note that the hex color notation
// specifies sRGB colors.
context.fillStyle = "#FF0000";
context.fillRect(0, 0, 64, 64);
// Get the image data.
const pixels = context.getImageData(0, 0, 1, 1);
// This will print 'display-p3', reflecting the default behavior
// of returning image data in the canvas's color space.
console.log(pixels.colorSpace);
// This will print the values 234, 51, and 35, reflecting the
// red fill color, converted to 'display-p3'.
console.log(pixels.data[0]);
console.log(pixels.data[1]);
console.log(pixels.data[2]);
</script>
```

#### 4.12.5.1.16 Compositing §<sup>p72</sup>

# context.globalAlpha<sup>p726</sup> [ = value ]

Returns the current global alpha<sup>p726</sup> value applied to rendering operations.

Can be set, to change the global alpha<sup>p726</sup> value. Values outside of the range 0.0 .. 1.0 are ignored.

## context.globalCompositeOperation<sup>p726</sup> [ = value ]

Returns the <u>current compositing and blending operator<sup>p726</sup></u>, from the values defined in *Compositing and Blending*. [COMPOSITE]<sup>p1455</sup>

Can be set, to change the current compositing and blending operator<sup>p726</sup>. Unknown values are ignored.

Objects that implement the <u>CanvasCompositing<sup>p677</sup></u> interface have a <u>global alpha press</u> value and a <u>current compositing and blending</u> operator  $p^{726}$  value that both affect all the drawing operations on this object.

The **global alpha** value gives an alpha value that is applied to shapes and images before they are composited onto the <u>output</u> <u>bitmap</u><sup>p681</sup>. The value ranges from 0.0 (fully transparent) to 1.0 (no additional transparency). It must initially have the value 1.0.

The **globalAlpha** getter steps are to return <u>this</u>'s <u>global alpha</u><sup>p726</sup>.

The globalAlpha<sup>p726</sup> setter steps are:

- 1. If the given value is either infinite, NaN, or not in the range 0.0 to 1.0, then return.
- 2. Otherwise, set this's global alpha<sup>p726</sup> to the given value.

The **current compositing and blending operator** value controls how shapes and images are drawn onto the <u>output bitmap<sup>p681</sup></u>, once they have had the <u>global alpha<sup>p726</sup></u> and the <u>current transformation matrix<sup>p703</sup></u> applied. Initially, it must be set to "<u>source-over</u>".

The globalCompositeOperation getter steps are to return this's current compositing and blending operator<sup>p726</sup>.

The <u>globalCompositeOperation</u><sup>p726</sup> setter steps are:

- If the given value is not identical to any of the values that the <u><blend-mode></u> or the <u><composite-mode></u> properties are defined to take, then return. [COMPOSITE]<sup>p1455</sup>
- 2. Otherwise, set this's current compositing and blending operator<sup>p726</sup> to the given value.

#### 4.12.5.1.17 Image smoothing $S^{p72}$

### For web developers (non-normative)

### context.imageSmoothingEnabled<sup>p726</sup> [ = value ]

Returns whether pattern fills and the <u>drawImage()</u><sup>p718</sup> method will attempt to smooth images if their pixels don't line up exactly with the display, when scaling images up.

Can be set, to change whether images are smoothed (true) or not (false).

## context.imageSmoothingQuality<sup>p726</sup> [ = value ]

Returns the current image-smoothing-quality preference.

Can be set, to change the preferred quality of image smoothing. The possible values are "low<sup>p684</sup>", "medium<sup>p684</sup>" and "high<sup>p684</sup>". Unknown values are ignored.

Objects that implement the CanvasImageSmoothing<sup>p677</sup> interface have attributes that control how image smoothing is performed.

The **imageSmoothingEnabled** attribute, on getting, must return the last value it was set to. On setting, it must be set to the new value. When the object implementing the <u>CanvasImageSmoothing<sup>P677</sup></u> interface is created, the attribute must be set to true.

The **imageSmoothingQuality** attribute, on getting, must return the last value it was set to. On setting, it must be set to the new value. When the object implementing the <u>CanvasImageSmoothing<sup>p677</sup></u> interface is created, the attribute must be set to "<u>low<sup>p684</sup></u>".

## 4.12.5.1.18 Shadows §<sup>p72</sup>

All drawing operations on an object which implements the <u>CanvasShadowStyles<sup>p677</sup></u> interface are affected by the four global shadow attributes.

#### For web developers (non-normative)

# context.shadowColor<sup>p727</sup> [ = value ]

Returns the current shadow color.

Can be set, to change the shadow color. Values that cannot be parsed as CSS colors are ignored.

# context.shadowOffsetX<sup>p727</sup> [ = value ]

context.shadowOffsetY<sup>p727</sup> [ = value ]

Returns the current shadow offset.

Can be set, to change the shadow offset. Values that are not finite numbers are ignored.

#### context.shadowBlur<sup>p727</sup> [ = value ]

Returns the current level of blur applied to shadows.

Can be set, to change the blur level. Values that are not finite numbers greater than or equal to zero are ignored.

The **shadowColor** attribute sets the color of the shadow.

When the context is created, the <u>shadowColor</u><sup>p727</sup> attribute initially must be <u>transparent black</u>.

On getting, the <u>serialization of the color<sup>p708</sup></u> must be returned.

On setting, the new value must be <u>parsed</u> with this <u>canvas<sup>p671</sup></u> element and the color assigned. If parsing the value results in failure then it must be ignored, and the attribute must retain its previous value. [CSSCOLOR]<sup><math>p1456</sup></sup></u></sup>

The **shadowOffsetX** and **shadowOffsetY** attributes specify the distance that the shadow will be offset in the positive horizontal and positive vertical distance respectively. Their values are in coordinate space units. They are not affected by the current transformation matrix.

When the context is created, the shadow offset attributes must initially have the value 0.

On getting, they must return their current value. On setting, the attribute being set must be set to the new value, except if the value is infinite or NaN, in which case the new value must be ignored.

The **shadowBlur** attribute specifies the level of the blurring effect. (The units do not map to coordinate space units, and are not affected by the current transformation matrix.)

When the context is created, the shadowBlur<sup>p727</sup> attribute must initially have the value 0.

On getting, the attribute must return its current value. On setting the attribute must be set to the new value, except if the value is negative, infinite or NaN, in which case the new value must be ignored.

**Shadows are only drawn if** the opacity component of the alpha component of the color of  $\frac{p^{727}}{shadowColor^{p^{727}}}$  is nonzero and either the shadowOffsetX<sup>p727</sup> is nonzero, or the shadowOffsetX<sup>p727</sup> is nonzero.

When shadows are drawn<sup>p727</sup>, they must be rendered as follows:

- 1. Let *A* be an infinite transparent black bitmap on which the source image for which a shadow is being created has been rendered.
- 2. Let *B* be an infinite transparent black bitmap, with a coordinate space and an origin identical to *A*.
- Copy the alpha channel of A to B, offset by <u>shadow0ffsetX<sup>p727</sup></u> in the positive x direction, and <u>shadow0ffsetY<sup>p727</sup></u> in the positive y direction.
- 4. If <u>shadowBlur<sup>p727</sup></u> is greater than 0:
  - 1. Let  $\sigma$  be half the value of shadowBlur<sup>p727</sup>.
  - 2. Perform a 2D Gaussian Blur on *B*, using  $\sigma$  as the standard deviation.

User agents may limit values of  $\sigma$  to an implementation-specific maximum value to avoid exceeding hardware limitations

during the Gaussian blur operation.

- Set the red, green, and blue components of every pixel in *B* to the red, green, and blue components (respectively) of the color of <u>shadowColor<sup>p727</sup></u>.
- 6. Multiply the alpha component of every pixel in B by the alpha component of the color of  $\frac{\text{shadowColor}^{p727}}{\text{shadowColor}^{p727}}$ .
- 7. The shadow is in the bitmap *B*, and is rendered as part of the drawing model<sup>p729</sup> described below.

If the <u>current compositing and blending operator<sup>p726</sup></u> is "<u>copy</u>", then shadows effectively won't render (since the shape will overwrite the shadow).

### 4.12.5.1.19 Filters § P72

All drawing operations on an object which implements the <u>CanvasFilters<sup>p678</sup></u> interface are affected by the global **filter** attribute.

## For web developers (non-normative)

context.filter<sup>p728</sup> [ = value ]

Returns the current filter.

Can be set, to change the filter. Values can either be the string "none" or a string parseable as a  $\leq$  filter-value-list $\geq$ . Other values are ignored.

Such objects have an associated **current filter**, which is a string. Initially the <u>current filter  $p^{728}$ </u> is set to the string "none". Whenever the value of the <u>current filter  $p^{728}$ </u> is the string "none" filters will be disabled for the context.

The <u>filter<sup>p728</sup></u> getter steps are to return <u>this</u>'s <u>current filter<sup>p728</sup></u>.

### The <u>filter<sup>p728</sup></u> setter steps are:

- 1. If the given value is "none", then set this's current filter<sup>p728</sup> to "none" and return.
- Let parsedValue be the result of parsing the given values as a <filter-value-list>. If any property-independent style sheet syntax like 'inherit' or 'initial' is present, then this parsing must return failure.
- 3. If *parsedValue* is failure, then return.
- 4. Set this's current filter<sup>p728</sup> to the given value.

#### Note

```
Though context.filter<sup>p728</sup> = "none" will disable filters for the context, context.filter<sup>p728</sup> = "", context.filter<sup>p728</sup> = null, and context.filter<sup>p728</sup> = undefined are all treated as unparseable inputs and the value of the current filter<sup>p728</sup> is left unchanged.
```

Coordinates used in the value of the <u>current filter<sup>p728</sup></u> are interpreted such that one pixel is equivalent to one SVG user space unit and to one canvas coordinate space unit. Filter coordinates are not affected by the <u>current transformation matrix<sup>p703</sup></u>. The current transformation matrix affects only the input to the filter. Filters are applied in the <u>output bitmap<sup>p681</sup></u>'s coordinate space.

When the value of the <u>current filter<sup>p728</sup></u> is a string parsable as a <filter-value-list> which defines lengths using percentages or using <u>'em'</u> or <u>'ex'</u> units, these must be interpreted relative to the <u>computed value</u> of the <u>'font-size'</u> property of the <u>font style source object<sup>p690</sup></u> at the time that the attribute is set. If the <u>computed values</u> are undefined for a particular case (e.g. because the <u>font style source</u> <u>object<sup>p690</sup></u> is not an element or is not <u>being rendered <sup>p1369</sup></u>), then the relative keywords must be interpreted relative to the default value of the <u>font <sup>p691</sup></u> attribute. The 'larger' and 'smaller' keywords are not supported.

If the value of the <u>current filter<sup>p728</sup></u> is a string parseable as a  $\leq$  filter-value-list $\geq$  with a reference to an SVG filter in the same document, and this SVG filter changes, then the changed filter is used for the next draw operation.

If the value of the <u>current filter<sup>p728</sup></u> is a string parseable as a <u><filter-value-list></u> with a reference to an SVG filter in an external resource document and that document is not loaded when a drawing operation is invoked, then the drawing operation must proceed with no filtering.

### 4.12.5.1.20 Working with externally-defined SVG filters §P72

#### This section is non-normative.

Since drawing is performed using filter value "none" until an externally-defined filter has finished loading, authors might wish to determine whether such a filter has finished loading before proceeding with a drawing operation. One way to accomplish this is to load the externally-defined filter elsewhere within the same page in some element that sends a load event (for example, an <u>SVG use</u> element), and wait for the load event to be dispatched.

### 4.12.5.1.21 Drawing model §<sup>p72</sup>

When a shape or image is painted, user agents must follow these steps, in the order given (or act as if they do):

- 1. Render the shape or image onto an infinite transparent black bitmap, creating image *A*, as described in the previous sections. For shapes, the current fill, stroke, and line styles must be honored, and the stroke must itself also be subjected to the current transformation matrix.
- 2. When the <u>current filter<sup>p728</sup></u> is set to a value other than "none" and all the externally-defined filters it references, if any, are in documents that are currently loaded, then use image A as the input to the <u>current filter<sup>p728</sup></u>, creating image B. If the <u>current filter<sup>p728</sup></u> is a string parseable as a <u>string parseable</u> as a <u>string parseable</u> as a <u>string parseable</u> as a <u>string parseable</u> as a <u>string parseable</u>.

Otherwise, let B be an alias for A.

- 3. <u>When shadows are drawn<sup>p727</sup></u>, render the shadow from image *B*, using the current shadow styles, creating image *C*.
- 4. When shadows are drawn  $p^{727}$ , multiply the alpha component of every pixel in C by global alpha  $p^{726}$ .
- 5. When shadows are drawn<sup>p727</sup>, composite C within the clipping region<sup>p715</sup> over the current output bitmap<sup>p681</sup> using the current compositing and blending operator<sup>p726</sup>.
- 6. Multiply the alpha component of every pixel in *B* by global alpha  $p^{726}$ .
- Composite *B* within the clipping region<sup>p715</sup> over the current <u>output bitmap<sup>p681</sup></u> using the <u>current compositing and blending</u> operator<sup>p726</sup>.

When compositing onto the <u>output bitmap<sup>p681</sup></u>, pixels that would fall outside of the <u>output bitmap<sup>p681</sup></u> must be discarded.

# 4.12.5.1.22 Best practices §<sup>p72</sup>

When a canvas is interactive, authors should include  $\frac{focusable^{p831}}{focusable^{p831}}$  elements in the element's fallback content corresponding to each  $\frac{focusable^{p831}}{focusable^{p831}}$  part of the canvas, as in the example above  $\frac{p716}{r}$ .

When rendering focus rings, to ensure that focus rings have the appearance of native focus rings, authors should use the <u>drawFocusIfNeeded()<sup>P717</sup></u> method, passing it the element for which a ring is being drawn. This method only draws the focus ring if the element is <u>focused<sup>P830</sup></u>, so that it can simply be called whenever drawing the element, without checking whether the element is focused or not first.

In addition to drawing focus rings, authors should use the <u>scrollPathIntoView()</u><sup>p718</sup> method when an element in the canvas is focused, to make sure it is visible on the screen (if applicable).

Authors should avoid implementing text editing controls using the <u>canvas<sup>p671</sup></u> element. Doing so has a large number of disadvantages:

- Mouse placement of the caret has to be reimplemented.
- Keyboard movement of the caret has to be reimplemented (possibly across lines, for multiline text input).
- Scrolling of the text control has to be implemented (horizontally for long lines, vertically for multiline input).
- Native features such as copy-and-paste have to be reimplemented.
- Native features such as spell-checking have to be reimplemented.
- Native features such as drag-and-drop have to be reimplemented.

- Native features such as page-wide text search have to be reimplemented.
- Native features specific to the user, for example custom text services, have to be reimplemented. This is close to impossible since each user might have different services installed, and there is an unbounded set of possible such services.
- Bidirectional text editing has to be reimplemented.
- For multiline text editing, line wrapping has to be implemented for all relevant languages.
- Text selection has to be reimplemented.
- Dragging of bidirectional text selections has to be reimplemented.
- · Platform-native keyboard shortcuts have to be reimplemented.
- Platform-native input method editors (IMEs) have to be reimplemented.
- Undo and redo functionality has to be reimplemented.
- Accessibility features such as magnification following the caret or selection have to be reimplemented.

This is a huge amount of work, and authors are most strongly encouraged to avoid doing any of it by instead using the  $input^{p517}$  element, the  $textarea^{p575}$  element, or the contenteditable<sup>p846</sup> attribute.

#### 4.12.5.1.23 Examples §<sup>p73</sup>

#### This section is non-normative.

## Example

Here is an example of a script that uses canvas to draw pretty glowing lines.

```
<canvas width="800" height="450"></canvas>
<script>
var context = document.getElementsByTagName('canvas')[0].getContext('2d');
var lastX = context.canvas.width * Math.random();
var lastY = context.canvas.height * Math.random();
var hue = 0;
function line() {
  context.save();
  context.translate(context.canvas.width/2, context.canvas.height/2);
  context.scale(0.9, 0.9);
   context.translate(-context.canvas.width/2, -context.canvas.height/2);
  context.beginPath();
  context.lineWidth = 5 + Math.random() * 10;
  context.moveTo(lastX, lastY);
  lastX = context.canvas.width * Math.random();
   lastY = context.canvas.height * Math.random();
   context.bezierCurveTo(context.canvas.width * Math.random(),
                         context.canvas.height * Math.random(),
                         context.canvas.width * Math.random(),
                         context.canvas.height * Math.random(),
                         lastX, lastY);
   hue = hue + 10 * Math.random();
   context.strokeStyle = 'hsl(' + hue + ', 50%, 50%)';
  context.shadowColor = 'white';
  context.shadowBlur = 10;
  context.stroke();
  context.restore();
}
setInterval(line, 50);
```

```
function blank() {
   context.fillStyle = 'rgba(0,0,0,0.1)';
   context.fillRect(0, 0, context.canvas.width, context.canvas.height);
}
setInterval(blank, 40);
</script>
```

### Example

The 2D rendering context for <u>canvas<sup>p671</sup></u> is often used for sprite-based games. The following example demonstrates this:

Here is the source for this example:

```
<!DOCTYPE HTML>
<html lang="en">
<meta charset="utf-8">
<title>Blue Robot Demo</title>
<style>
 html { overflow: hidden; min-height: 200px; min-width: 380px; }
 body { height: 200px; position: relative; margin: 8px; }
  .buttons { position: absolute; bottom: Opx; left: Opx; margin: 4px; }
</style>
<canvas width="380" height="200"></canvas>
<script>
var Landscape = function (context, width, height) {
  this.offset = 0;
  this.width = width;
  this.advance = function (dx) {
    this.offset += dx;
  };
  this.horizon = height * 0.7;
  // This creates the sky gradient (from a darker blue to white at the bottom)
  this.sky = context.createLinearGradient(0, 0, 0, this.horizon);
   this.sky.addColorStop(0.0, 'rgb(55,121,179)');
   this.sky.addColorStop(0.7, 'rgb(121,194,245)');
   this.sky.addColorStop(1.0, 'rgb(164,200,214)');
   // this creates the grass gradient (from a darker green to a lighter green)
   this.earth = context.createLinearGradient(0, this.horizon, 0, height);
   this.earth.addColorStop(0.0, 'rgb(81,140,20)');
   this.earth.addColorStop(1.0, 'rgb(123,177,57)');
   this.paintBackground = function (context, width, height) {
    // first, paint the sky and grass rectangles
     context.fillStyle = this.sky;
```

```
context.fillRect(0, 0, width, this.horizon);
    context.fillStyle = this.earth;
    context.fillRect(0, this.horizon, width, height-this.horizon);
     // then, draw the cloudy banner
    // we make it cloudy by having the draw text off the top of the
    // canvas, and just having the blurred shadow shown on the canvas
    context.save();
    context.translate(width-((this.offset+(this.width*3.2)) % (this.width*4.0))+0, 0);
     context.shadowColor = 'white';
    context.shadowOffsetY = 30+this.horizon/3; // offset down on canvas
    context.shadowBlur = '5';
    context.fillStyle = 'white';
    context.textAlign = 'left';
     context.textBaseline = 'top';
     context.font = '20px sans-serif';
     context.fillText('WHATWG ROCKS', 10, -30); // text up above canvas
    context.restore();
     // then, draw the background tree
     context.save();
    context.translate(width-((this.offset+(this.width*0.2)) % (this.width*1.5))+30, 0);
    context.beginPath();
    context.fillStyle = 'rgb(143,89,2)';
    context.lineStyle = 'rgb(10,10,10)';
     context.lineWidth = 2;
     context.rect(0, this.horizon+5, 10, -50); // trunk
    context.fill();
    context.stroke();
    context.beginPath();
    context.fillStyle = 'rgb(78,154,6)';
    context.arc(5, this.horizon-60, 30, 0, Math.PI*2); // leaves
    context.fill();
    context.stroke();
    context.restore();
  };
   this.paintForeground = function (context, width, height) {
    // draw the box that goes in front
    context.save();
    context.translate(width-((this.offset+(this.width*0.7)) % (this.width*1.1))+0, 0);
    context.beginPath();
    context.rect(0, this.horizon - 5, 25, 25);
    context.fillStyle = 'rgb(220,154,94)';
    context.lineStyle = 'rgb(10,10,10)';
    context.lineWidth = 2;
    context.fill();
    context.stroke();
    context.restore();
  };
};
</script>
<script>
var BlueRobot = function () {
  this.sprites = new Image();
  this.sprites.src = 'blue-robot.png'; // this sprite sheet has 8 cells
  this.targetMode = 'idle';
   this.walk = function () {
    this.targetMode = 'walk';
  };
  this.stop = function () {
    this.targetMode = 'idle';
  };
```

```
this.frameIndex = {
     'idle': [0], // first cell is the idle frame
     'walk': [1,2,3,4,5,6], // the walking animation is cells 1-6
     'stop': [7], // last cell is the stopping animation
  };
  this.mode = 'idle';
  this.frame = 0; // index into frameIndex
  this.tick = function () {
    // this advances the frame and the robot
    // the return value is how many pixels the robot has moved
    this.frame += 1;
    if (this.frame >= this.frameIndex[this.mode].length) {
      // we've reached the end of this animation cycle
      this.frame = 0;
      if (this.mode != this.targetMode) {
        // switch to next cycle
        if (this.mode == 'walk') {
          // we need to stop walking before we decide what to do next
          this.mode = 'stop';
        } else if (this.mode == 'stop') {
          if (this.targetMode == 'walk')
            this.mode = 'walk';
          else
             this.mode = 'idle';
        } else if (this.mode == 'idle') {
          if (this.targetMode == 'walk')
            this.mode = 'walk';
        }
      }
    if (this.mode == 'walk')
      return 8;
    return 0;
  },
  this.paint = function (context, x, y) {
    if (!this.sprites.complete) return;
    // draw the right frame out of the sprite sheet onto the canvas
    // we assume each frame is as high as the sprite sheet
    // the x,y coordinates give the position of the bottom center of the sprite
     context.drawImage(this.sprites,
                      this.frameIndex[this.mode][this.frame] * this.sprites.height, 0,
this.sprites.height, this.sprites.height,
                       x-this.sprites.height/2, y-this.sprites.height, this.sprites.height,
this.sprites.height);
  };
};
</script>
<script>
var canvas = document.getElementsByTagName('canvas')[0];
var context = canvas.getContext('2d');
var landscape = new Landscape(context, canvas.width, canvas.height);
var blueRobot = new BlueRobot();
// paint when the browser wants us to, using requestAnimationFrame()
function paint() {
  context.clearRect(0, 0, canvas.width, canvas.height);
  landscape.paintBackground(context, canvas.width, canvas.height);
  blueRobot.paint(context, canvas.width/2, landscape.horizon*1.1);
  landscape.paintForeground(context, canvas.width, canvas.height);
  requestAnimationFrame(paint);
```

```
}
```

```
paint();
// but tick every 100ms, so that we don't slow down when we don't paint
setInterval(function () {
  var dx = blueRobot.tick();
  landscape.advance(dx);
}, 100);
</script>
<input type=button value="Walk" onclick="blueRobot.walk()">
<input type=button value="Stop" onclick="blueRobot.stop()">
<footer>
<small> Blue Robot Player Sprite by <a href="https://johncolburn.deviantart.com/">JohnColburn</a>.
Licensed under the terms of the Creative Commons Attribution Share-Alike 3.0 Unported
license.</small>
<small> This work is itself licensed under a <a rel="license" href="https://creativecommons.org/">https://creativecommons.org/
licenses/by-sa/3.0/">Creative
Commons Attribution-ShareAlike 3.0 Unported License</a>.</small>
</footer>
```

## 4.12.5.2 The ImageBitmap<sup>p1161</sup> rendering context §<sup>p73</sup>

### 4.12.5.2.1 Introduction §<sup>p73</sup>

<u>ImageBitmapRenderingContext</u><sup>p734</sup> is a performance-oriented interface that provides a low overhead method for displaying the contents of <u>ImageBitmap</u><sup>p1161</sup> objects. It uses transfer semantics to reduce overall memory consumption. It also streamlines performance by avoiding intermediate compositing, unlike the <u>drawImage()</u><sup>p718</sup> method of <u>CanvasRenderingContext2D</u><sup>p676</sup>.

Using an  $img^{p343}$  element as an intermediate for getting an image resource into a canvas, for example, would result in two copies of the decoded image existing in memory at the same time: the  $img^{p343}$  element's copy, and the one in the canvas's backing store. This memory cost can be prohibitive when dealing with extremely large images. This can be avoided by using ImageBitmapRenderingContext<sup>p734</sup>.

### Example

Using <u>ImageBitmapRenderingContext<sup>p734</sup></u>, here is how to transcode an image to the JPEG format in a memory- and CPU-efficient way:

```
createImageBitmap(inputImageBlob).then(image => {
  const canvas = document.createElement('canvas');
  const context = canvas.getContext('bitmaprenderer');
  context.transferFromImageBitmap(image);
  canvas.toBlob(outputJPEGBlob => {
    // Do something with outputJPEGBlob.
  }, 'image/jpeg');
});
```

### 4.12.5.2.2 The ImageBitmapRenderingContext<sup>p734</sup> interface §<sup>p73</sup>

```
[Exposed=(Window,Worker)]
interface ImageBitmapRenderingContext {
   readonly attribute (HTMLCanvasElement or OffscreenCanvas) canvas;
   undefined transferFromImageBitmap(ImageBitmap? bitmap);
};
dictionary ImageBitmapRenderingContextSettings {
```

MDN

### For web developers (non-normative)

### context = canvas.getContext<sup>p674</sup>('bitmaprenderer' [, { [ alpha<sup>p736</sup>: false ] } ])

Returns an ImageBitmapRenderingContext<sup>p734</sup> object that is permanently bound to a particular canvas<sup>p671</sup> element.

If the <u>alpha<sup>p736</sup></u> setting is provided and set to false, then the canvas is forced to always be opaque.

### context.canvas<sup>p735</sup>

Returns the  $canvas^{p671}$  element that the context is bound to.

### context.transferFromImageBitmap<sup>p736</sup>(imageBitmap)

Transfers the underlying <u>bitmap data  $p^{1162}$ </u> from *imageBitmap* to *context*, and the bitmap becomes the contents of the <u>canvas  $p^{671}$ </u> element to which *context* is bound.

### context.transferFromImageBitmap<sup>p736</sup>(null)

Replaces contents of the canvas<sup>p671</sup> element to which context is bound with a transparent black bitmap whose size corresponds to the width<sup>p672</sup> and height<sup>p672</sup> content attributes of the canvas<sup>p671</sup> element.

The canvas attribute must return the value it was initialized to when the object was created.

An ImageBitmapRenderingContext<sup>p734</sup> object has an **output bitmap**, which is a reference to bitmap data<sup>p1162</sup>.

An <u>ImageBitmapRenderingContext<sup>p734</sup></u> object has a **bitmap mode**, which can be set to **valid** or **blank**. A value of <u>valid<sup>p735</sup></u> indicates that the context's <u>output bitmap<sup>p735</sup></u> refers to <u>bitmap data<sup>p1162</sup></u> that was acquired via <u>transferFromImageBitmap()<sup>p736</sup></u>. A value <u>blank<sup>p735</sup></u> indicates that the context's <u>output bitmap<sup>p735</sup></u> is a default transparent bitmap.

An ImageBitmapRenderingContext<sup>p734</sup> object also has an **alpha** flag, which can be set to true or false. When an ImageBitmapRenderingContext<sup>p734</sup> object has its alpha<sup>p735</sup> flag set to false, the contents of the <u>canvas<sup>p671</sup></u> element to which the context is bound are obtained by compositing the context's <u>output bitmap<sup>p735</sup></u> onto an <u>opaque black</u> bitmap of the same size using the <u>source-over</u> compositing operator. If the alpha<sup>p735</sup> flag is set to true, then the <u>output bitmap<sup>p735</sup></u> is used as the contents of the <u>canvas<sup>p671</sup></u> element to which the context is bound. [COMPOSITE]<sup>p1455</sup>

#### Note

The step of compositing over an <u>opaque black</u> bitmap ought to be elided whenever equivalent results can be obtained more efficiently by other means.

When a user agent is required to **set an ImageBitmapRenderingContext's output bitmap**, with a *context* argument that is an ImageBitmapRenderingContext<sup>p734</sup> object and an optional argument *bitmap* that refers to <u>bitmap data<sup>p1162</sup></u>, it must run these steps:

- 1. If a bitmap argument was not provided, then:
  - 1. Set context's bitmap mode<sup>p735</sup> to blank<sup>p735</sup>.
  - 2. Let *canvas* be the <u>canvas</u><sup>p671</sup> element to which *context* is bound.
  - Set context's output bitmap<sup>p735</sup> to be transparent black with a natural width equal to the numeric value<sup>p672</sup> of canvas's width<sup>p672</sup> attribute and a natural height equal to the numeric value<sup>p672</sup> of canvas's height<sup>p672</sup> attribute, those values being interpreted in CSS pixels.
  - 4. Set the output bitmap<sup>p735</sup>'s origin-clean<sup>p673</sup> flag to true.
- 2. If a *bitmap* argument was provided, then:
  - 1. Set context's bitmap mode<sup>p735</sup> to valid<sup>p735</sup>.
  - 2. Set *context*'s <u>output bitmap<sup>p735</sup></u> to refer to the same underlying bitmap data as *bitmap*, without making a copy.

#### Note

The <u>origin-clean</u>  $p^{673}$  flag of bitmap is included in the bitmap data to be referenced by context's <u>output</u> bitmap  $p^{735}$ .

The ImageBitmapRenderingContext creation algorithm, which is passed a target and options, consists of running these steps:

- Let settings be the result of <u>converting</u> options to the dictionary type <u>ImageBitmapRenderingContextSettings</u><sup>p734</sup>. (This can throw an exception.)
- 2. Let *context* be a new <u>ImageBitmapRenderingContext</u><sup>p734</sup> object.
- 3. Initialize *context*'s <u>canvas</u><sup>p683</sup> attribute to point to *target*.
- 4. Set *context*'s <u>output bitmap</u><sup>p735</sup> to the same bitmap as *target*'s bitmap (so that they are shared).
- 5. Run the steps to <u>set an ImageBitmapRenderingContext's output bitmap<sup>p735</sup></u> with *context*.
- 6. Initialize *context*'s <u>alpha<sup>p735</sup></u> flag to true.
- 7. Process each of the members of *settings* as follows:

### alpha

If false, then set *context*'s  $alpha^{p735}$  flag to false.

8. Return context.

The **transferFromImageBitmap**(*bitmap*) method, when invoked, must run these steps:

- Let bitmapContext be the ImageBitmapRenderingContext<sup>p734</sup> object on which the transferFromImageBitmap()<sup>p736</sup> method was called.
- 2. If *bitmap* is null, then run the steps to <u>set an ImageBitmapRenderingContext's output bitmap<sup>p735</sup></u>, with *bitmapContext* as the *context* argument and no *bitmap* argument, then return.
- 3. If the value of *bitmap*'s [[Detached]]<sup>p117</sup> internal slot is set to true, then throw an "InvalidStateError" DOMException.
- Run the steps to <u>set an ImageBitmapRenderingContext's output bitmap<sup>p735</sup></u>, with the *context* argument equal to *bitmapContext*, and the *bitmap* argument referring to *bitmap*'s underlying <u>bitmap data<sup>p1162</sup></u>.
- 5. Set the value of *bitmap*'s [[Detached]]<sup>p117</sup> internal slot to true.
- 6. Unset *bitmap*'s <u>bitmap data<sup>p1162</sup></u>.

# 4.12.5.3 The OffscreenCanvas<sup>p736</sup> interface §<sup>p73</sup>

```
ÍDL
    typedef (OffscreenCanvasRenderingContext2D or ImageBitmapRenderingContext or WebGLRenderingContext or
    WebGL2RenderingContext or GPUCanvasContext) OffscreenRenderingContext;
    dictionary ImageEncodeOptions {
      DOMString type = "image/png";
      unrestricted double quality;
    };
    enum OffscreenRenderingContextId { "2d", "bitmaprenderer", "webgl", "webgl2", "webgpu" };
    [Exposed=(Window,Worker), Transferable]
    interface OffscreenCanvas : EventTarget {
      constructor([EnforceRange] unsigned long long width, [EnforceRange] unsigned long long height);
      attribute [EnforceRange] unsigned long long width;
      attribute [EnforceRange] unsigned long long height;
      <u>OffscreenRenderingContext? getContext(OffscreenRenderingContextId</u> contextId, optional any options =
    null);
      ImageBitmap transferToImageBitmap();
      Promise<Blob> convertToBlob(optional ImageEncodeOptions options = {});
```

### Note

OffscreenCanvas<sup>p736</sup> is an EventTarget, so both OffscreenCanvasRenderingContext2D<sup>p740</sup> and WebGL can fire events at it. OffscreenCanvasRenderingContext2D<sup>p740</sup> can fire contextlost<sup>p1451</sup> and contextrestored<sup>p1451</sup>, and WebGL can fire webglcontextlost and webglcontextrestored. [WEBGL]<sup>p1463</sup>

<u>OffscreenCanvas <sup>p736</sup></u> objects are used to create rendering contexts, much like an <u>HTMLCanvasElement <sup>p672</sup></u>, but with no connection to the DOM. This makes it possible to use canvas rendering contexts in <u>workers <sup>p1192</sup></u>.

An <u>OffscreenCanvas  $p^{736}$ </u> object may hold a weak reference to a **placeholder canvas element**, which is typically in the DOM, whose embedded content is provided by the <u>OffscreenCanvas  $p^{736}$ </u> object. The bitmap of the <u>OffscreenCanvas  $p^{736}$ </u> object is pushed to the <u>placeholder canvas element</u> as part of the <u>OffscreenCanvas  $p^{736}$ 's relevant agent  $p^{1061}$ 's <u>event loop  $p^{1104}$ 's update the rendering  $p^{1109}$  steps.</u></u>

#### For web developers (non-normative)

### offscreenCanvas = new OffscreenCanvas<sup>p737</sup>(width, height)

Returns a new <u>OffscreenCanvas<sup>p736</sup></u> object that is not linked to a <u>placeholder canvas element<sup>p737</sup></u>, and whose bitmap's size is determined by the *width* and *height* arguments.

### context = offscreenCanvas.getContext<sup>p738</sup>(contextId [, options ])

Returns an object that exposes an API for drawing on the <u>OffscreenCanvas<sup>p736</sup></u> object. *contextId* specifies the desired API: "<u>2d <sup>p738</sup></u>", "<u>bitmaprenderer<sup>p738</sup></u>", "<u>webgl <sup>p738</sup></u>", or "<u>webgpu <sup>p738</sup></u>". *options* is handled by that API.

This specification defines the "2d<sup>p674</sup>" context below, which is similar but distinct from the "2d<sup>p738</sup>" context that is created from a canvas<sup>p671</sup> element. The WebGL specifications define the "webgl<sup>p738</sup>" and "webgl2<sup>p738</sup>" contexts. *WebGPU* defines the "webgu<sup>p738</sup>" context. [WEBGL]<sup>p1463</sup> [WEBGPU]<sup>p1463</sup>

Returns null if the canvas has already been initialized with another context type (e.g., trying to get a "2d<sup>p738</sup>" context after getting a "webgl<sup>p738</sup>" context).

An <u>OffscreenCanvas</u><sup>p736</sup> object has an internal **bitmap** that is initialized when the object is created. The width and height of the <u>bitmap</u><sup>p737</sup> are equal to the values of the <u>width</u><sup>p739</sup> and <u>height</u><sup>p739</sup> attributes of the <u>OffscreenCanvas</u><sup>p736</sup> object. Initially, all the bitmap's pixels are <u>transparent black</u>.

An <u>OffscreenCanvas</u><sup>p736</sup> object can have a rendering context bound to it. Initially, it does not have a bound rendering context. To keep track of whether it has a rendering context or not, and what kind of rendering context it is, an <u>OffscreenCanvas</u><sup>p736</sup> object also has a **context mode**, which is initially **none** but can be changed to either **2d**, **bitmaprenderer**, **webgl**, **webgl2**, **webgpu**, or **detached** by algorithms defined in this specification.

The constructor **OffscreenCanvas**(*width*, *height*), when invoked, must create a new <u>OffscreenCanvas</u><sup>p736</sup> object with its <u>bitmap</u><sup>p737</sup> initialized to a rectangular array of <u>transparent black</u> pixels of the dimensions specified by *width* and *height*; and its <u>width</u><sup>p739</sup> and <u>height</u><sup>p739</sup> attributes initialized to *width* and *height* respectively.

<u>OffscreenCanvas<sup>p736</sup></u> objects are <u>transferable<sup>p117</sup></u>. Their <u>transfer steps<sup>p117</sup></u>, given *value* and *dataHolder*, are as follows:

- 1. If value's context mode<sup>p737</sup> is not equal to none<sup>p737</sup>, then throw an <u>"InvalidStateError" DOMException</u>.
- 2. Set value's context mode<sup>p737</sup> to detached<sup>p737</sup>.
- 3. Let width and height be the dimensions of value's bitmap<sup>p737</sup>.
- 4. Unset *value*'s <u>bitmap<sup>p737</sup></u>.
- 5. Set dataHolder.[[Width]] to width and dataHolder.[[Height]] to height.
- Set dataHolder.[[PlaceholderCanvas]] to be a weak reference to value's placeholder canvas element<sup>p737</sup>, if value has one, or null if it does not.

Their transfer-receiving steps<sup>p117</sup>, given *dataHolder* and *value*, are:

- Initialize value's <u>bitmap<sup>p737</sup></u> to a rectangular array of <u>transparent black</u> pixels with width given by *dataHolder*.[[Width]] and height given by *dataHolder*.[[Height]].
- If dataHolder.[[PlaceholderCanvas]] is not null, set value's placeholder canvas element<sup>p737</sup> to dataHolder.[[PlaceholderCanvas]] (while maintaining the weak reference semantics).

The **getContextId**, **options**) method of an <u>OffscreenCanvas<sup>p736</sup></u> object, when invoked, must run these steps:

- 1. If options is not an object, then set options to null.
- 2. Set *options* to the result of <u>converting</u> *options* to a JavaScript value.
- 3. Run the steps in the cell of the following table whose column header matches this <u>OffscreenCanvas<sup>p736</sup></u> object's <u>context</u> <u>mode<sup>p737</sup></u> and whose row header matches *contextId*:

	none <sup>p737</sup>	<b>2d</b> <sup>p737</sup>	bitmaprenderer <sup>p737</sup>	webgl <sup>p737</sup>	webgpu <sup>p737</sup>	detached <sup>p737</sup>
				or webgl2 <sup>p737</sup>		
"2d"	<ol> <li>Let <i>context</i> be the result of running the <u>offscreen 2D</u> <u>context creation algorithm<sup>p741</sup></u> given this and <i>options</i>.</li> <li>Set this's <u>context mode<sup>p737</sup></u> to <u>2d<sup>p737</sup></u>.</li> <li>Return <i>context</i>.</li> </ol>	Return the same object as was returned the last time the method was invoked with this same first argument.	Return null.	Return null.	Return null.	Throw an <u>"InvalidStateError"</u> DOMException.
"bitmaprenderer"	<ol> <li>Let <i>context</i> be the result of running the <u>ImageBitmapRenderingContext</u> <u>creation algorithm<sup>p736</sup></u> given this and <i>options</i>.</li> <li>Set this's context mode<sup>p737</sup> to <u>bitmaprenderer<sup>p737</sup></u>.</li> <li>Return <i>context</i>.</li> </ol>	Return null.	Return the same object as was returned the last time the method was invoked with this same first argument.	Return null.	Return null.	Throw an "InvalidStateError" DOMException.
"webgl" or "webgl2"	<ol> <li>Let <i>context</i> be the result of following the instructions given in the WebGL specifications' <i>Context Creation</i> sections. [WEBGL]<sup>p1463</sup></li> <li>If <i>context</i> is null, then return null; otherwise set this's context mode<sup>p737</sup> to webgl<sup>p737</sup> or webgl2<sup>p737</sup>.</li> <li>Return <i>context</i>.</li> </ol>	Return null.	Return null.	Return the same value as was returned the last time the method was invoked with this same first argument.	Return null.	Throw an "InvalidStateError" DOMException.
"webgpu"	<ol> <li>Let <i>context</i> be the result of following the instructions given in <i>WebGPU</i>'s Canvas Rendering section. [WEBGPU]<sup>p1463</sup></li> <li>If <i>context</i> is null, then return null; otherwise set this's context mode<sup>p737</sup> to webgpu<sup>p737</sup>.</li> <li>Return <i>context</i>.</li> </ol>	Return null.	Return null.	Return null.	Return the same value as was returned the last time the method was invoked with this same first argument.	Throw an "InvalidStateError" DOMException.

## For web developers (non-normative)

## offscreenCanvas.width<sup>p739</sup> [ = value ]

# offscreenCanvas.height<sup>p739</sup> [ = value ]

These attributes return the dimensions of the <u>OffscreenCanvas<sup>p736</sup></u> object's <u>bitmap<sup>p737</sup></u>.

They can be set, to replace the <u>bitmap<sup>p737</sup></u> with a new, <u>transparent black</u> bitmap of the specified dimensions (effectively resizing it).</u></sup>

If either the **width** or **height** attributes of an <u>OffscreenCanvas<sup>p736</sup></u> object are set (to a new value or to the same value as before) and the <u>OffscreenCanvas<sup>p736</sup></u> object's <u>context mode<sup>p737</sup></u> is  $2d^{p737}$ , then reset the rendering <u>context to its default state<sup>p685</sup></u> and resize the <u>OffscreenCanvas<sup>p736</sup></u> object's <u>bitmap<sup>p737</sup></u> to the new values of the <u>width<sup>p739</sup></u> and <u>height<sup>p739</sup></u> attributes.

The resizing behavior for "webgl<sup>p738</sup>" and "webgl<sup>2</sup>?<sup>38</sup>" contexts is defined in the WebGL specifications. [WEBGL]<sup>p1463</sup>

The resizing behavior for "webgpu<sup>p738</sup>" context is defined in WebGPU. [WEBGPU]<sup>p1463</sup>

### Note

If an <u>OffscreenCanvas<sup>p736</sup></u> object whose dimensions were changed has a <u>placeholder canvas element<sup>p737</sup></u>, then the <u>placeholder</u> <u>canvas element<sup>p737</sup></u>'s <u>natural size</u> will only be updated during the <u>OffscreenCanvas<sup>p736</sup></u>'s <u>relevant agent<sup>p1061</sup></u>'s <u>event loop<sup>p1104</sup></u>'s <u>update the rendering<sup>p1109</sup></u> steps.

#### For web developers (non-normative)

### promise = offscreenCanvas.convertToBlob<sup>p739</sup>([options])

Returns a promise that will fulfill with a new <u>Blob</u> object representing a file containing the image in the <u>OffscreenCanvas</u><sup>p736</sup> object.

The argument, if provided, is a dictionary that controls the encoding options of the image file to be created. The <u>type<sup>p739</sup></u> field specifies the file format and has a default value of "<u>image/png<sup>p1453</sup></u>"; that type is also used if the requested type isn't supported. If the image format supports variable quality (such as "<u>image/jpeg<sup>p1453</sup></u>"), then the <u>quality<sup>p739</sup></u> field is a number in the range 0.0 to 1.0 inclusive indicating the desired quality level for the resulting image.

### canvas.transferToImageBitmap<sup>p739</sup>()

Returns a newly created ImageBitmap<sup>p1161</sup> object with the image in the OffscreenCanvas<sup>p736</sup> object. The image in the OffscreenCanvas<sup>p736</sup> object is replaced with a new blank image.

The **convertToBlob**(*options*) method, when invoked, must run the following steps:

- If the value of this <u>OffscreenCanvas<sup>p736</sup></u> object's [[<u>Detached</u>]]<sup>p117</sup> internal slot is set to true, then return <u>a promise rejected</u> with an <u>"InvalidStateError"</u> <u>DOMException</u>.
- If this <u>OffscreenCanvas<sup>p736</sup></u> object's <u>context mode<sup>p737</sup></u> is <u>2d<sup>p737</sup></u> and the rendering context's <u>bitmap<sup>p740</sup></u>'s <u>origin-clean<sup>p740</sup></u> flag is set to false, then return <u>a promise rejected with a "SecurityError" DOMException</u>.
- If this <u>OffscreenCanvas<sup>p736</sup></u> object's <u>bitmap<sup>p737</sup></u> has no pixels (i.e., either its horizontal dimension or its vertical dimension is zero) then return <u>a promise rejected with an "IndexSizeError" DOMException</u>.
- 4. Let bitmap be a copy of this <u>OffscreenCanvas</u><sup>p736</sup> object's <u>bitmap</u><sup>p737</sup>.
- 5. Let *result* be a new promise object.
- 6. Run these steps in parallel<sup>p43</sup>:
  - 1. Let file be a serialization of bitmap as a file<sup>p742</sup>, with options's type and quality if present.
  - Queue an element task p1107 on the canvas blob serialization task source p676 given the canvas p671 element to run these steps:
    - 1. If file is null, then reject result with an <u>"EncodingError" DOMException</u>.
    - Otherwise, resolve result with a new <u>Blob</u> object, created in the <u>relevant realm</u><sup>p1071</sup> of this <u>OffscreenCanvas</u><sup>p736</sup> object, representing *file*. [FILEAPI]<sup>p1458</sup>
- 7. Return result.

The **transferToImageBitmap()** method, when invoked, must run the following steps:

- If the value of this <u>OffscreenCanvas<sup>p736</sup></u> object's <u>[[Detached]]<sup>p117</sup></u> internal slot is set to true, then throw an <u>"InvalidStateError" DOMException</u>.
- 2. If this <u>OffscreenCanvas<sup>p736</sup></u> object's <u>context mode<sup>p737</sup></u> is set to <u>none<sup>p737</sup></u>, then throw an <u>"InvalidStateError"</u> <u>DOMException</u>.
- Let *image* be a newly created <u>ImageBitmap<sup>p1161</sup></u> object that references the same underlying bitmap data as this <u>OffscreenCanvas<sup>p736</sup></u> object's <u>bitmap<sup>p737</sup></u>.
- Set this <u>OffscreenCanvas<sup>p736</sup></u> object's <u>bitmap<sup>p737</sup></u> to reference a newly created bitmap of the same dimensions and color space as the previous bitmap, and with its pixels initialized to <u>transparent black</u>, or <u>opaque black</u> if the rendering context's <u>alpha<sup>p740</sup></u> flag is set to false.

### Note

This means that if the rendering context of this  $OffscreenCanvas^{p736}$  is a WebGLRenderingContext, the value of preserveDrawingBuffer will have no effect. [WEBGL]<sup>p1463</sup>

5. Return image.

The following are the <u>event handlers<sup>p1117</sup></u> (and their corresponding <u>event handler event types<sup>p1120</sup></u>) that must be supported, as <u>event handler IDL attributes<sup>p1118</sup></u>, by all objects implementing the <u>OffscreenCanvas<sup>p736</sup></u> interface:

Event handler <sup>p1117</sup>	Event handler event type <sup>p1120</sup>		
oncontextlost	<pre>contextlost<sup>p1451</sup></pre>		
oncontextrestored	contextrestored <sup>p1451</sup>		

4.12.5.3.1 The offscreen 2D rendering context §p74

```
IDL
    [Exposed=(Window,Worker)]
    interface OffscreenCanvasRenderingContext2D {
      readonly attribute OffscreenCanvas canvas;
    };
    OffscreenCanvasRenderingContext2D includes CanvasState;
    OffscreenCanvasRenderingContext2D includes CanvasTransform;
    OffscreenCanvasRenderingContext2D includes CanvasCompositing;
    OffscreenCanvasRenderingContext2D includes CanvasImageSmoothing;
    OffscreenCanvasRenderingContext2D includes CanvasFillStrokeStyles;
    OffscreenCanvasRenderingContext2D includes CanvasShadowStyles;
    OffscreenCanvasRenderingContext2D includes CanvasFilters;
    OffscreenCanvasRenderingContext2D includes CanvasRect;
    OffscreenCanvasRenderingContext2D includes CanvasDrawPath;
    OffscreenCanvasRenderingContext2D includes CanvasText;
    OffscreenCanvasRenderingContext2D includes CanvasDrawImage;
    OffscreenCanvasRenderingContext2D includes CanvasImageData;
    OffscreenCanvasRenderingContext2D includes CanvasPathDrawingStyles;
    OffscreenCanvasRenderingContext2D includes CanvasTextDrawingStyles;
    OffscreenCanvasRenderingContext2D includes CanvasPath;
```

The <u>OffscreenCanvasRenderingContext2D</u><sup>p740</sup> object is a rendering context for drawing to the <u>bitmap</u><sup>p737</sup> of an <u>OffscreenCanvas</u><sup>p736</sup> object. It is similar to the <u>CanvasRenderingContext2D</u><sup>p676</sup> object, with the following differences:

- there is no support for <u>user interface<sup>p678</sup></u> features;
- its <u>canvas<sup>p741</sup></u> attribute refers to an <u>OffscreenCanvas<sup>p736</sup></u> object rather than a <u>canvas<sup>p671</sup></u> element;

An <u>OffscreenCanvasRenderingContext2D<sup>p740</sup></u> object has a **bitmap** that is initialized when the object is created.

The bitmap  $p^{p740}$  has an **origin-clean** flag, which can be set to true or false. Initially, when one of these bitmaps is created, its <u>origin-clean</u> flag must be set to true.

An OffscreenCanvasRenderingContext2D<sup>p740</sup> object also has an **alpha** flag, which can be set to true or false. Initially, when the

context is created, its alpha flag must be set to true. When an <u>OffscreenCanvasRenderingContext2D<sup>p740</sup></u> object has its <u>alpha<sup>p740</sup></u> flag set to false, then its alpha channel must be fixed to 1.0 (fully opaque) for all pixels, and attempts to change the alpha component of any pixel must be silently ignored.

An <u>OffscreenCanvasRenderingContext2D<sup>p740</sup></u> object also has a **color space** setting of type <u>PredefinedColorSpace<sup>p676</sup></u>. The color space for the context's <u>bitmap<sup>p740</sup></u> is set to the context's <u>color space<sup>p741</sup></u>.

An <u>OffscreenCanvasRenderingContext2D<sup>p740</sup></u> object has an **associated OffscreenCanvas object**, which is the <u>OffscreenCanvasP<sup>736</sup></u> object from which the <u>OffscreenCanvasRenderingContext2D<sup>p740</sup></u> object was created.

#### For web developers (non-normative)

offscreenCanvas = offscreenCanvasRenderingContext2D.canvas<sup>p741</sup>

Returns the associated OffscreenCanvas object<sup>p741</sup>.

The **offscreen 2D context creation algorithm**, which is passed a *target* (an <u>OffscreenCanvas</u><sup>p736</sup> object) and optionally some arguments, consists of running the following steps:

- 1. If the algorithm was passed some arguments, let arg be the first such argument. Otherwise, let arg be undefined.
- Let settings be the result of <u>converting</u> arg to the dictionary type <u>CanvasRenderingContext2DSettings<sup>p676</sup></u>. (This can throw an exception.).
- 3. Let *context* be a new OffscreenCanvasRenderingContext2D<sup>p740</sup> object.
- 4. Set *context*'s <u>associated OffscreenCanvas object<sup>p741</sup></u> to *target*.
- 5. If *settings*["alpha<sup>p683</sup>"] is false, then set *context*'s alpha<sup>p740</sup> flag to false.
- 6. Set context's color space<sup>p741</sup> to settings["colorSpace<sup>p683</sup>"].
- Set context's <u>bitmap<sup>p740</sup></u> to a newly created bitmap with the dimensions specified by the <u>width<sup>p739</sup></u> and <u>height<sup>p739</sup></u> attributes of *target*, and set *target*'s bitmap to the same bitmap (so that they are shared).
- 8. If *context*'s <u>alpha<sup>p740</sup></u> flag is set to true, initialize all the pixels of *context*'s <u>bitmap<sup>p740</sup></u> to <u>transparent black</u>. Otherwise, initialize the pixels to <u>opaque black</u>.
- 9. Return context.

#### Note

Implementations are encouraged to short-circuit the graphics update steps of the <u>window event loop</u><sup>p1105</sup> for the purposes of updating the contents of a placeholder canvas element<sup>p737</sup> to the display. This could mean, for example, that the bitmap contents are copied directly to a graphics buffer that is mapped to the physical display location of the <u>placeholder canvas element<sup>p737</sup></u>. This or similar short-circuiting approaches can significantly reduce display latency, especially in cases where the <u>OffscreenCanvas</u><sup>p736</sup> is updated from a <u>worker event loop</u><sup>p1105</sup> and the <u>window event loop</u><sup>p1105</sup> of the <u>placeholder canvas element<sup>p737</sup></u> is busy. However, such shortcuts cannot have any script-observable side-effects. This means that the committed bitmap still needs to be sent to the placeholder canvas element<sup>p737</sup>, in case the element is used as a <u>CanvasImageSource<sup>p676</sup></u>, as an <u>ImageBitmapSource<sup>p1161</sup></u>, or in case <u>toDataURL()<sup>p675</sup></u> or <u>toBlob()</u><sup>p675</sup> are called on it.

The canvas attribute, on getting, must return this OffscreenCanvasRenderingContext2D<sup>p740</sup>'s associated OffscreenCanvas object<sup>p741</sup>.

### 4.12.5.4 Color spaces and color space conversion $\,\mathbb{S}^{{}^{p74}}$

The <u>canvas<sup>p671</sup></u> APIs provide mechanisms for specifying the color space of the canvas's backing store. The default backing store color space for all canvas APIs is <u>'srgb'</u>.

Color space conversion must be applied to the canvas's backing store when rendering the canvas to the output device. This color space conversion must be identical to the color space conversion that would be applied to an  $\underline{img}^{p343}$  element with a color profile that specifies the same color space  $\underline{p}^{682}$  as the canvas's backing store.

When drawing content to a 2D context, all inputs must be converted to the <u>context's color space  $p^{682}$ </u> before drawing. Interpolation of gradient color stops must be performed on color values after conversion to the <u>context's color space  $p^{682}$ </u>. Alpha blending must be performed on values after conversion to the <u>context's color space  $p^{682}$ </u>.

### Note

There do not exist any inputs to a 2D context for which the color space is undefined. The color space for CSS colors is defined in CSS Color. The color space for images that specify no color profile information is assumed to be <u>'srgb'</u>, as specified in the <u>Color</u> <u>Spaces of Untagged Colors</u> section of CSS Color. <u>[CSSCOLOR]</u><sup>p1456</sup>

### 4.12.5.5 Serializing bitmaps to a file § p74

When a user agent is to create **a serialization of the bitmap as a file**, given a *type* and an optional *quality*, it must create an image file in the format given by *type*. If an error occurs during the creation of the image file (e.g. an internal encoder error), then the result of the serialization is null. [PNG]<sup>p1460</sup>

The image file's pixel data must be the bitmap's pixel data scaled to one image pixel per coordinate space unit, and if the file format used supports encoding resolution metadata, the resolution must be given as 96dpi (one image pixel per <u>CSS\_pixel</u>).

If type is supplied, then it must be interpreted as a <u>MIME type</u> giving the format to use. If the type has any parameters, then it must be treated as not supported.

#### Example

For example, the value "image/png<sup>p1453</sup>" would mean to generate a PNG image, the value "image/jpeg<sup>p1453</sup>" would mean to generate a JPEG image, and the value "image/svg+xml<sup>p1453</sup>" would mean to generate an SVG image (which would require that the user agent track how the bitmap was generated, an unlikely, though potentially awesome, feature).

User agents must support PNG (" $image/png^{p1453}$ "). User agents may support other types. If the user agent does not support the requested type, then it must create the file using the PNG format. [PNG]<sup>p1460</sup>

User agents must convert the provided type to ASCII lowercase before establishing if they support that type.

For image types that do not support an alpha channel, the serialized image must be the bitmap image composited onto an <u>opaque</u> <u>black</u> background using the <u>source-over</u> compositing operator.

For image types that support color profiles, the serialized image must include a color profile indicating the color space of the underlying bitmap. For image types that do not support color profiles, the serialized image must be converted to the <u>'srgb'</u> color space using <u>'relative-colorimetric'</u> rendering intent.

#### Note

Thus, in the 2D context, calling the drawImage()<sup>p718</sup> method to render the output of the toDataURL()<sup>p675</sup> or toBlob()<sup>p675</sup> method to the canvas, given the appropriate dimensions, has no visible effect beyond, at most, clipping colors of the canvas to a more narrow gamut.

If type is an image format that supports variable quality (such as " $image/jpeg^{p1453}$ "), quality is given, and type is not " $image/png^{p1453}$ ", then, if Type(quality) is Number, and quality is in the range 0.0 to 1.0 inclusive, the user agent must treat quality as the desired quality level. Otherwise, the user agent must use its default quality value, as if the quality argument had not been given.

#### Note

The use of type-testing here, instead of simply declaring quality as a Web IDL double, is a historical artifact.

#### Note

Different implementations can have slightly different interpretations of "quality". When the quality is not specified, an implementation-specific default is used that represents a reasonable compromise between compression ratio, image quality, and encoding time.

#### 4.12.5.6 Security with canvas<sup>p671</sup> elements §<sup>p74</sup>

This section is non-normative.

Information leakage can occur if scripts from one origin p890 can access information (e.g. read pixels) from images from another origin

(one that isn't the same p891).

To mitigate this, bitmaps used with <u>canvas<sup>p671</sup></u> elements, <u>OffscreenCanvas<sup>p736</sup></u> objects, and <u>ImageBitmap<sup>p1161</sup></u> objects are defined to have a flag indicating whether they are <u>origin-clean<sup>p673</sup></u>. All bitmaps start with their <u>origin-clean<sup>p673</sup></u> set to true. The flag is set to false when cross-origin images are used.

The toDataURL()<sup>p675</sup>, toBlob()<sup>p675</sup>, and getImageData()<sup>p722</sup> methods check the flag and will throw a "SecurityError" DOMException rather than leak cross-origin data.

The value of the <u>origin-clean<sup>p673</sup></u> flag is propagated from a source's bitmap to a new <u>ImageBitmap<sup>p1161</sup></u> object by <u>createImageBitmap()<sup>p1163</sup></u>. Conversely, a destination <u>canvas<sup>p671</sup></u> element's bitmap will have its <u>origin-clean<sup>p673</sup></u> flags set to false by <u>drawImage<sup>p718</sup></u> if the source image is an <u>ImageBitmap<sup>p1161</sup></u> object whose bitmap has its <u>origin-clean<sup>p673</sup></u> flag set to false.

The flag can be reset in certain situations; for example, when changing the value of the width<sup>p672</sup> or the height<sup>p672</sup> content attribute of the canvas<sup>p671</sup> element to which a CanvasRenderingContext2D<sup>p676</sup> is bound, the bitmap is cleared and its origin-clean<sup>p673</sup> flag is reset.

When using an ImageBitmapRenderingContext<sup>p734</sup>, the value of the <u>origin-clean<sup>p673</sup></u> flag is propagated from ImageBitmap<sup>p1161</sup> objects when they are transferred to the <u>canvas<sup>p671</sup></u> via transferFromImageBitmap()<sup><math>p736</sup>.</u></sup></u></sup></sup>

## 4.12.5.7 Premultiplied alpha and the 2D rendering context §p74

**Premultiplied alpha** refers to one way of representing transparency in an image, the other being non-premultiplied alpha.

Under non-premultiplied alpha, the red, green, and blue channels of a pixel represent that pixel's color, and its alpha channel represents that pixel's opacity.

Under premultiplied alpha, however, the red, green, and blue channels of a pixel represent the amounts of color that the pixel adds to the image, and its alpha channel represents the amount that the pixel obscures whatever is behind it.

### Example

For instance, assuming the color channels range from 0 (off) to 255 (full intensity), these example colors are represented in the following ways:

CSS color representation	Premultiplied representation	Non-premultiplied representation	Description of color	Image of color blended above other content
rgba(255, 127, 0, 1)	255, 127, 0, 255	255, 127, 0, 255	Completely-opaque orange	ibellas volup lar pra se lu am, no s Dui hinc libe
rgba(255, 255, 0, 0.5)	127, 127, 0, 127	255, 255, 0, 127	Halfway-opaque yellow	ibellas volup lamcorper a semper. Eu u am, nam no s Dui hinc libe
Unrepresentable	255, 127, 0, 127	Unrepresentable	Additive halfway-opaque orange	ibellas volup lamcorper a semper. Eu L am, nam no s Dui hinc libe

CSS color representation	Premultiplied representation	Non-premultiplied representation	Description of color	Image of color blended above other content
Unrepresentable	255, 127, 0, 0	Unrepresentable	Additive fully-transparent orange	ibellas volup lamcorper a semper, Eu u am, nam no s Dui hinc liber
rgba(255, 127, 0, 0)	0, 0, 0, 0	255, 127, 0, 0	Fully-transparent ("invisible") orange	ibellas volup lamcorper a semper. Eu u am, nam no s Dui hinc liber
rgba(0, 127, 255, 0)	0, 0, 0, 0	255, 127, 0, 0	Fully-transparent ("invisible") turquoise	ibellas volup lamcorper a semper. Eu u am, nam no : Dui hinc libe

**Converting a color value from a non-premultiplied representation to a premultiplied one** involves multiplying the color's red, green, and blue channels by its alpha channel (remapping the range of the alpha channel such that "fully transparent" is 0, and "fully opaque" is 1).

**Converting a color value from a premultiplied representation to a non-premultiplied one** involves the inverse: dividing the color's red, green, and blue channels by its alpha channel.

As certain colors can only be represented under premultiplied alpha (for instance, additive colors), and others can only be represented under non-premultiplied alpha (for instance, "invisible" colors which hold certain red, green, and blue values even with no opacity); and division and multiplication on 8-bit integers (which is how canvas's colors are currently stored) entails a loss of precision, converting between premultiplied and non-premultiplied alpha is a lossy operation on colors that are not fully opaque.

A <u>CanvasRenderingContext2D<sup>p676</sup></u>'s <u>output bitmap<sup>p681</sup></u> and an <u>OffscreenCanvasRenderingContext2D<sup>p740</sup></u>'s <u>bitmap<sup>p740</sup></u> must use premultiplied alpha to represent transparent colors.

### Note

It is important for canvas bitmaps to represent colors using premultiplied alpha because it affects the range of representable colors. While additive colors cannot currently be drawn onto canvases directly because CSS colors are non-premultiplied and cannot represent them, it is still possible to, for instance, draw additive colors onto a WebGL canvas and then draw that WebGL canvas onto a 2D canvas via drawImage()<sup>p718</sup>.

# 4.13 Custom elements §<sup>p74</sup>

### ✓ MDN

### 4.13.1 Introduction $S^{p74}$

#### This section is non-normative.

<u>Custom elements<sup>p754</sup></u> provide a way for authors to build their own fully-featured DOM elements. Although authors could always use non-standard elements in their documents, with application-specific behavior added after the fact by scripting or similar, such elements have historically been non-conforming and not very functional. By <u>defining<sup>p757</sup></u> a custom element, authors can inform the parser how to properly construct an element and how elements of that class should react to changes. Custom elements are part of a larger effort to "rationalise the platform", by explaining existing platform features (like the elements of HTML) in terms of lower-level author-exposed extensibility points (like custom element definition). Although today there are many limitations on the capabilities of custom elements—both functionally and semantically—that prevent them from fully explaining the behaviors of HTML's existing elements, we hope to shrink this gap over time.

#### 4.13.1.1 Creating an autonomous custom element §P74

This section is non-normative.

For the purposes of illustrating how to create an <u>autonomous custom element<sup>p754</sup></u>, let's define a custom element that encapsulates rendering a small icon for a country flag. Our goal is to be able to use it like so:

<flag-icon country="nl"></flag-icon>

To do this, we first declare a class for the custom element, extending HTMLElement<sup>p140</sup>:

```
class FlagIcon extends HTMLElement {
 constructor() {
   super();
   this._countryCode = null;
  static observedAttributes = ["country"];
 attributeChangedCallback(name, oldValue, newValue) {
   // name will always be "country" due to observedAttributes
   this._countryCode = newValue;
   this._updateRendering();
  connectedCallback() {
   this._updateRendering();
  }
 get country() {
   return this._countryCode;
  }
 set country(v) {
   this.setAttribute("country", v);
  }
 updateRendering() {
   // Left as an exercise for the reader. But, you'll probably want to
   // check this.ownerDocument.defaultView to see if we've been
   // inserted into a document with a browsing context, and avoid
   // doing any work if not.
  }
}
```

We then need to use this class to define the element:

customElements.define("flag-icon", FlagIcon);

At this point, our above code will work! The parser, whenever it sees the flag-icon tag, will construct a new instance of our FlagIcon class, and tell our code about its new country attribute, which we then use to set the element's internal state and update its rendering (when appropriate).

You can also create flag-icon elements using the DOM API:

```
const flagIcon = document.createElement("flag-icon")
flagIcon.country = "jp"
```

Finally, we can also use the <u>custom element constructor p754</u> itself. That is, the above code is equivalent to:

```
const flagIcon = new FlagIcon()
flagIcon.country = "jp"
document.body.appendChild(flagIcon)
```

### 4.13.1.2 Creating a form-associated custom element §p74

#### This section is non-normative.

Adding a static formAssociated property, with a true value, makes an <u>autonomous custom element<sup>p754</sup></u> a <u>form-associated custom</u> <u>element<sup>p755</sup></u>. The <u>ElementInternals<sup>p766</sup></u> interface helps you to implement functions and properties common to form control elements.

```
class MyCheckbox extends HTMLElement {
 static formAssociated = true;
 static observedAttributes = ['checked'];
  constructor() {
   super();
   this._internals = this.attachInternals();
   this.addEventListener('click', this._onClick.bind(this));
  }
  get form() { return this. internals.form; }
 get name() { return this.getAttribute('name'); }
  get type() { return this.localName; }
  get checked() { return this.hasAttribute('checked'); }
 set checked(flag) { this.toggleAttribute('checked', Boolean(flag)); }
 attributeChangedCallback(name, oldValue, newValue) {
   // name will always be "checked" due to observedAttributes
   this. internals.setFormValue(this.checked ? 'on' : null);
  }
  onClick(event) {
   this.checked = !this.checked;
  3
customElements.define('my-checkbox', MyCheckbox);
```

You can use the custom element my-checkbox like a built-in form-associated element. For example, putting it in  $form^{p510}$  or <u>label<sup>p514</sup></u> associates the my-checkbox element with them, and submitting the  $form^{p510}$  will send data provided by my-checkbox implementation.

```
<form action="..." method="...">
<label><my-checkbox name="agreed"></my-checkbox> I read the agreement.</label>
<input type="submit">
</form>
```

#### 4.13.1.3 Creating a custom element with default accessible roles, states, and properties §P74

#### This section is non-normative.

By using the appropriate properties of <u>ElementInternals</u><sup>p766</sup>, your custom element can have default accessibility semantics. The following code expands our form-associated checkbox from the previous section to properly set its default role and checkedness, as

```
class MyCheckbox extends HTMLElement {
 static formAssociated = true;
  static observedAttributes = ['checked'];
  constructor() {
   super();
   this. internals = this.attachInternals();
   this.addEventListener('click', this._onClick.bind(this));
   this. internals.role = 'checkbox';
   this._internals.ariaChecked = 'false';
  }
  get form() { return this. internals.form; }
  get name() { return this.getAttribute('name'); }
  get type() { return this.localName; }
  get checked() { return this.hasAttribute('checked'); }
  set checked(flag) { this.toggleAttribute('checked', Boolean(flag)); }
 attributeChangedCallback(name, oldValue, newValue) {
   // name will always be "checked" due to observedAttributes
   this. internals.setFormValue(this.checked ? 'on' : null);
   this._internals.ariaChecked = this.checked;
 }
  onClick(event) {
   this.checked = !this.checked;
  }
customElements.define('my-checkbox', MyCheckbox);
```

Note that, like for built-in elements, these are only defaults, and can be overridden by the page author using the <u>role<sup>p67</sup></u> and <u>aria-\*<sup>p67</sup></u> attributes:

```
<!-- This markup is non-conforming -->
<input type="checkbox" checked role="button" aria-checked="false">
<!-- This markup is probably not what the custom element author intended -->
<my-checkbox role="button" checked aria-checked="false">
```

Custom element authors are encouraged to state what aspects of their accessibility semantics are strong native semantics, i.e., should not be overridden by users of the custom element. In our example, the author of the my-checkbox element would state that its <u>role</u> and <u>aria-checked</u> values are strong native semantics, thus discouraging code such as the above.

#### 4.13.1.4 Creating a customized built-in element §p74

This section is non-normative.

Customized built-in elements<sup>p754</sup> are a distinct kind of custom element<sup>p754</sup>, which are defined slightly differently and used very differently compared to <u>autonomous custom elements<sup>p754</sup></u>. They exist to allow reuse of behaviors from the existing elements of HTML, by extending those elements with new custom functionality. This is important since many of the existing behaviors of HTML elements can unfortunately not be duplicated by using purely <u>autonomous custom elements<sup>p754</sup></u>. Instead, <u>customized built-in elements<sup>p754</sup></u> allow the installation of custom construction behavior, lifecycle hooks, and prototype chain onto existing elements, essentially "mixing in" these capabilities on top of the already-existing element.

<u>Customized built-in elements<sup>p754</sup></u> require a distinct syntax from <u>autonomous custom elements<sup>p754</sup></u> because user agents and other software key off an element's local name in order to identify the element's semantics and behavior. That is, the concept of <u>customized</u>

built-in elements<sup>p754</sup> building on top of existing behavior depends crucially on the extended elements retaining their original local name.

In this example, we'll be creating a <u>customized built-in element<sup>p754</sup></u> named plastic-button, which behaves like a normal button but gets fancy animation effects added whenever you click on it. We start by defining a class, just like before, although this time we extend <u>HTMLButtonElement<sup>p562</sup></u> instead of <u>HTMLElement<sup>p140</sup></u>:

```
class PlasticButton extends HTMLButtonElement {
  constructor() {
    super();
    this.addEventListener("click", () => {
        // Draw some fancy animation effects!
      });
  }
}
```

When defining our custom element, we have to also specify the extends option:

customElements.define("plastic-button", PlasticButton, { extends: "button" });

In general, the name of the element being extended cannot be determined simply by looking at what element interface it extends, as many elements share the same interface (such as  $q^{p263}$  and <u>blockquote<sup>p232</sup></u> both sharing <u>HTMLQuoteElement<sup>p232</sup></u>).

To construct our customized built-in element<sup>p754</sup> from parsed HTML source text, we use the is<sup>p754</sup> attribute on a button<sup>p561</sup> element:

```
<button is="plastic-button">Click Me!</button>
```

Trying to use a <u>customized built-in element<sup>p754</sup></u> as an <u>autonomous custom element<sup>p754</sup></u> will *not* work; that is, <plastic-button>Click me?</plastic-button> will simply create an HTMLElement<sup>p140</sup> with no special behavior.

If you need to create a customized built-in element programmatically, you can use the following form of createElement():

const plasticButton = document.createElement("button", { is: "plastic-button" });
plasticButton.textContent = "Click me!";

And as before, the constructor will also work:

```
const plasticButton2 = new PlasticButton();
console.log(plasticButton2.localName); // will output "button"
console.assert(plasticButton2 instanceof PlasticButton);
console.assert(plasticButton2 instanceof HTMLButtonElement);
```

Note that when creating a customized built-in element programmatically, the  $is^{p754}$  attribute will not be present in the DOM, since it was not explicitly set. However, it will be added to the output when serializing <sup>p1353</sup>:

```
console.assert(!plasticButton.hasAttribute("is"));
console.log(plasticButton.outerHTML); // will output '<button is="plastic-button"></button>'
```

Regardless of how it is created, all of the ways in which  $button^{p561}$  is special apply to such "plastic buttons" as well: their focus behavior, ability to participate in form submission p624, the disabled p597 attribute, and so on.

<u>Customized built-in elements<sup>p754</sup></u> are designed to allow extension of existing HTML elements that have useful user-agent supplied behavior or APIs. As such, they can only extend existing HTML elements defined in this specification, and cannot extend legacy elements such as <u>bgsound<sup>p1406</sup></u>, <u>blink<sup>p1407</sup></u>, <u>isindex<sup>p1406</sup></u>, <u>keygen<sup>p1406</sup></u>, <u>multicol<sup>p1407</sup></u>, <u>nextid<sup>p1406</sup></u>, or <u>spacer<sup>p1407</sup></u> that have been defined to use <u>HTMLUnknownElement<sup>p140</sup></u> as their element interface.

One reason for this requirement is future-compatibility: if a <u>customized built-in element<sup>p754</sup></u> was defined that extended a currentlyunknown element, for example combobox, this would prevent this specification from defining a combobox element in the future, as consumers of the derived <u>customized built-in element<sup>p754</sup></u> would have come to depend on their base element having no interesting user-agent-supplied behavior.

### 4.13.1.5 Drawbacks of autonomous custom elements §p74

#### This section is non-normative.

As specified below, and alluded to above, simply defining and using an element called taco-button does not mean that such elements represent<sup>p139</sup> buttons. That is, tools such as web browsers, search engines, or accessibility technology will not automatically treat the resulting element as a button just based on its defined name.

To convey the desired button semantics to a variety of users, while still using an <u>autonomous custom element<sup>p754</sup></u>, a number of techniques would need to be employed:</u></sup>

- The addition of the <u>tabindex<sup>p832</sup></u> attribute would make the taco-button <u>focusable<sup>p831</sup></u>. Note that if the taco-button were to become logically disabled, the <u>tabindex<sup>p832</sup></u> attribute would need to be removed.
- The addition of an ARIA role and various ARIA states and properties helps convey semantics to accessibility technology. For
  example, setting the role to "button" will convey the semantics that this is a button, enabling users to successfully interact
  with the control using usual button-like interactions in their accessibility technology. Setting the aria-label property is
  necessary to give the button an accessible name, instead of having accessibility technology traverse its child text nodes and
  announce them. And setting the aria-disabled state to "true" when the button is logically disabled conveys to accessibility
  technology the button's disabled state.
- The addition of event handlers to handle commonly-expected button behaviors helps convey the semantics of the button to
  web browser users. In this case, the most relevant event handler would be one that proxies appropriate keydown events to
  become click events, so that you can activate the button both with keyboard and by clicking.
- In addition to any default visual styling provided for taco-button elements, the visual styling will also need to be updated to
  reflect changes in logical state, such as becoming disabled; that is, whatever style sheet has rules for taco-button will also
  need to have rules for taco-button[disabled].

With these points in mind, a full-featured taco-button that took on the responsibility of conveying button semantics (including the ability to be disabled) might look something like this:

```
class TacoButton extends HTMLElement {
 static observedAttributes = ["disabled"];
  constructor() {
   super();
   this._internals = this.attachInternals();
   this._internals.role = "button";
   this.addEventListener("keydown", e => {
     if (e.code === "Enter" || e.code === "Space") {
        this.dispatchEvent(new PointerEvent("click", {
         bubbles: true.
          cancelable: true
       }));
     }
   });
   this.addEventListener("click", e => {
     if (this.disabled) {
        e.preventDefault();
        e.stopImmediatePropagation();
     }
   });
   this._observer = new MutationObserver(() => {
     this. internals.ariaLabel = this.textContent;
   });
  }
  connectedCallback() {
   this.setAttribute("tabindex", "0");
```

```
this._observer.observe(this, {
      childList: true,
     characterData: true,
      subtree: true
   });
  }
  disconnectedCallback() {
   this._observer.disconnect();
  }
  get disabled() {
   return this.hasAttribute("disabled");
  }
  set disabled(flag) {
   this.toggleAttribute("disabled", Boolean(flag));
  }
 attributeChangedCallback(name, oldValue, newValue) {
   // name will always be "disabled" due to observedAttributes
   if (this.disabled) {
     this.removeAttribute("tabindex");
     this. internals.ariaDisabled = "true";
   } else {
     this.setAttribute("tabindex", "0");
     this._internals.ariaDisabled = "false";
   }
 }
}
```

Even with this rather-complicated element definition, the element is not a pleasure to use for consumers: it will be continually "sprouting" tabindex<sup>P832</sup> attributes of its own volition, and its choice of tabindex="0" focusability behavior may not match the button<sup>p561</sup> behavior on the current platform. This is because as of now there is no way to specify default focus behavior for custom elements, forcing the use of the tabindex<sup>P832</sup> attribute to do so (even though it is usually reserved for allowing the consumer to override default behavior).

In contrast, a simple <u>customized built-in element<sup>p754</sup></u>, as shown in the previous section, would automatically inherit the semantics and behavior of the <u>button<sup>p561</sup></u> element, with no need to implement these behaviors manually. In general, for any elements with nontrivial behavior and semantics that build on top of existing elements of HTML, <u>customized built-in elements<sup>p754</sup></u> will be easier to develop, maintain, and consume.

## 4.13.1.6 Upgrading elements after their creation $\, \mathbb{S}^{{}^{p75}}$

This section is non-normative.

Because <u>element definition<sup>p757</sup></u> can occur at any time, a non-custom element could be <u>created</u>, and then later become a <u>custom</u> <u>element<sup>p754</sup></u> after an appropriate <u>definition<sup>p756</sup></u> is registered. We call this process "upgrading" the element, from a normal element into a custom element.

<u>Upgrades<sup>p760</sup></u> enable scenarios where it may be preferable for <u>custom element definitions<sup>p756</sup></u> to be registered after relevant elements have been initially created, such as by the parser. They allow progressive enhancement of the content in the custom element. For example, in the following HTML document the element definition for img-viewer is loaded asynchronously:

```
<!DOCTYPE html>
<html lang="en">
<title>Image viewer example</title>
<img-viewer filter="Kelvin">
<img src="images/tree.jpg" alt="A beautiful tree towering over an empty savannah">
</img-viewer>
```

#### <script src="js/elements/img-viewer.js" async></script>

The definition for the img-viewer element here is loaded using a <u>script<sup>p648</sup></u> element marked with the <u>async<sup>p649</sup></u> attribute, placed after the <img-viewer> tag in the markup. While the script is loading, the img-viewer element will be treated as an undefined element, similar to a <u>span<sup>p295</sup></u>. Once the script loads, it will define the img-viewer element, and the existing img-viewer element on the page will be upgraded, applying the custom element's definition (which presumably includes applying an image filter identified by the string "Kelvin", enhancing the image's visual appearance).

Note that <u>upgrades<sup>p760</sup></u> only apply to elements in the document tree. (Formally, elements that are <u>connected</u>.) An element that is not inserted into a document will stay un-upgraded. An example illustrates this point:

```
<!DOCTYPE html>
<html lang="en">
<title>Upgrade edge-cases example</title>
<example-element></example-element>
<script>
 "use strict";
  const inDocument = document.querySelector("example-element");
  const outOfDocument = document.createElement("example-element");
 // Before the element definition, both are HTMLElement:
  console.assert(inDocument instanceof HTMLElement);
  console.assert(outOfDocument instanceof HTMLElement);
  class ExampleElement extends HTMLElement {}
  customElements.define("example-element", ExampleElement);
 // After element definition, the in-document element was upgraded:
  console.assert(inDocument instanceof ExampleElement);
  console.assert(!(outOfDocument instanceof ExampleElement));
 document.body.appendChild(outOfDocument);
 // Now that we've moved the element into the document, it too was upgraded:
  console.assert(outOfDocument instanceof ExampleElement);
</script>
```

### 4.13.1.7 Exposing custom element states §p75

Built-in elements provided by user agents have certain states that can change over time depending on user interaction and other factors, and are exposed to web authors through <u>pseudo-classes</u>. For example, some form controls have the "invalid" state, which is exposed through the <u>:invalid</u><sup>p780</sup> <u>pseudo-class</u>.

Like built-in elements, <u>custom elements</u><sup>p754</sup></sup> can have various states to be in too, and <u>custom element</u><sup><math>p754</sup></sup> authors want to expose these states in a similar fashion as the built-in elements.</sup></sup>

This is done via the  $:state()^{p781}$  pseudo-class. A custom element author can use the  $states^{p770}$  property of ElementInternals<sup>p766</sup> to add and remove such custom states, which are then exposed as arguments to the  $:state()^{p781}$  pseudo-class.

#### Example

The following shows how :state()<sup>p781</sup> can be used to style a custom checkbox element. Assume that LabeledCheckbox doesn't expose its "checked" state via a content attribute.

```
class LabeledCheckbox extends HTMLElement {
 constructor() {
   super();
   this. internals = this.attachInternals();
   this.addEventListener('click', this._onClick.bind(this));
   const shadowRoot = this.attachShadow({mode: 'closed'});
   shadowRoot.innerHTML =
      `<style>
      :host::before {
        content: '[ ]';
        white-space: pre;
        font-family: monospace;
      }
      :host(:state(checked))::before { content: '[x]' }
      </style>
      <slot>Label</slot>`;
  }
 get checked() { return this._internals.states.has('checked'); }
 set checked(flag) {
   if (flag)
      this._internals.states.add('checked');
   else
      this._internals.states.delete('checked');
 }
 _onClick(event) {
   this.checked = !this.checked;
 }
}
customElements.define('labeled-checkbox', LabeledCheckbox);
</script>
<style>
labeled-checkbox { border: dashed red; }
labeled-checkbox:state(checked) { border: solid; }
</style>
<labeled-checkbox>You need to check this</labeled-checkbox>
```

## Example

Custom pseudo-classes can even target shadow parts. An extension of the above example shows this:

```
<script>
class QuestionBox extends HTMLElement {
   constructor() {
      super();
      const shadowRoot = this.attachShadow({mode: 'closed'});
      shadowRoot.innerHTML =
      `<div><slot>Question</slot></div>
      <labeled-checkbox part='checkbox'>Yes</labeled-checkbox>`;
   }
}
customElements.define('question-box', QuestionBox);
</script>
```

```
<style>
question-box::part(checkbox) { color: red; }
question-box::part(checkbox):state(checked) { color: green; }
</style>
```

```
<question-box>Continue?</question-box>
```

## 4.13.2 Requirements for custom element constructors and reactions §<sup>p75</sup>

When authoring <u>custom element constructors</u><sup>p754</sup>, authors are bound by the following conformance requirements:

- A parameter-less call to super() must be the first statement in the constructor body, to establish the correct prototype chain and **this** value before any further code is run.
- A return statement must not appear anywhere inside the constructor body, unless it is a simple early-return (return or return this).
- The constructor must not use the <u>document.write()</u><sup>p1134</sup> or <u>document.open()</u><sup>p1133</sup> methods.
- The element's attributes and children must not be inspected, as in the non-upgrade<sup>p760</sup> case none will be present, and relying
  on upgrades makes the element less usable.
- The element must not gain any attributes or children, as this violates the expectations of consumers who use the createElement or createElementNS methods.
- In general, work should be deferred to connectedCallback as much as possible—especially work involving fetching
  resources or rendering. However, note that connectedCallback can be called more than once, so any initialization work that
  is truly one-time will need a guard to prevent it from running twice.
- In general, the constructor should be used to set up initial state and default values, and to set up event listeners and possibly a <u>shadow root</u>.

Several of these requirements are checked during <u>element creation</u>, either directly or indirectly, and failing to follow them will result in a custom element that cannot be instantiated by the parser or DOM APIs. This is true even if the work is done inside a constructorinitiated <u>microtask <sup>p1106</sup></u>, as a <u>microtask checkpoint <sup>p1112</sup></u> can occur immediately after construction.

When authoring custom element reactions<sup>p763</sup>, authors should avoid manipulating the node tree as this can lead to unexpected results.

### Example

An element's connectedCallback can be queued before the element is disconnected, but as the callback queue is still processed, it results in a connectedCallback for an element that is no longer connected:

```
class CParent extends HTMLElement {
   connectedCallback() {
     this.firstChild.remove();
   }
}
customElements.define("c-parent", CParent);
class CChild extends HTMLElement {
   connectedCallback() {
     console.log("CChild connectedCallback: isConnected =", this.isConnected);
   }
}
customElements.define("c-child", CChild);
const parent = new CParent(),
   child = new CChild();
parent.append(child);
```

```
document.body.append(parent);
```

```
// Logs:
// CChild connectedCallback: isConnected = false
```

## 4.13.3 Core concepts $S^{p75}$

A **custom element** is an element that is <u>custom</u>. Informally, this means that its constructor and prototype are defined by the author, instead of by the user agent. This author-supplied constructor function is called the **custom element constructor**.

Two distinct types of <u>custom elements</u><sup>p754</sup> can be defined:

- An autonomous custom element, which is defined with no extends option. These types of custom elements have a local name equal to their <u>defined name<sup>p756</sup></u>.
- A customized built-in element, which is defined with an extends option. These types of custom elements have a local name equal to the value passed in their extends option, and their <u>defined name<sup>p756</sup></u> is used as the value of the is attribute, which therefore must be a <u>valid custom element name<sup>p755</sup></u>.

After a <u>custom element<sup>p754</sup></u> is <u>created</u>, changing the value of the <u>is<sup>p754</sup></u> attribute does not change the element's behavior, as it is saved on the element as its <u>is value</u>.

<u>Autonomous custom elements <sup>p754</sup></u> have the following element definition:

# Categories<sup>p144</sup>:

Elow content<sup>p147</sup>. Phrasing content<sup>p148</sup>. Palpable content<sup>p148</sup>. For form-associated custom elements<sup>p755</sup>: Listed<sup>p510</sup>, labelable<sup>p510</sup>, submittable<sup>p510</sup>, and resettable<sup>p510</sup> form-associated element<sup>p510</sup>.

#### Contexts in which this element can be used<sup>p144</sup>:

Where phrasing content<sup>p148</sup> is expected.

### Content model<sup>p144</sup>:

Transparent<sup>p149</sup>.

# Content attributes p144:

<u>Global attributes<sup>p152</sup></u>, except the <u>is</u><sup>p754</sup> attribute

form<sup>p593</sup>, for form-associated custom elements<sup>p755</sup> — Associates the element with a form<sup>p510</sup> element

disabled<sup>p597</sup>, for form-associated custom elements<sup>p755</sup> — Whether the form control is disabled

<u>readonly</u><sup>p755</sup>, for <u>form-associated custom elements</u><sup>p755</sup> — Affects <u>willValidate</u><sup>p620</sup>, plus any behavior added by the custom element author

 $name_{p^{595}}$ , for form-associated custom elements  $p^{755}$  — Name of the element to use for form submission  $p^{623}$  and in the form.elements  $p^{513}$  API

Any other attribute that has no namespace (see prose).

#### Accessibility considerations<sup>p145</sup>:

For <u>form-associated custom elements</u><sup>p755</sup>: <u>for authors</u>; <u>for implementers</u>. Otherwise: <u>for authors</u>; <u>for implementers</u>.

#### DOM interface<sup>p145</sup>:

Supplied by the element's author (inherits from HTMLElement<sup>p140</sup>)

An <u>autonomous custom element<sup>p754</sup></u> does not have any special meaning: it <u>represents<sup><math>p139</sup></u> its children. A <u>customized built-in element<sup>p754</sup></u> inherits the semantics of the element that it extends.</u></sup></u></sup></u></sup>

Any namespace-less attribute that is relevant to the element's functioning, as determined by the element's author, may be specified on an <u>autonomous custom element<sup>p754</sup></u>, so long as the attribute name is XML-compatible<sup>p45</sup> and contains no <u>ASCII upper alphas</u>. The exception is the <u>is<sup>p754</sup></u> attribute, which must not be specified on an <u>autonomous custom element<sup>p754</sup></u> (and which will have no effect if it is).

<u>Customized built-in elements</u><sup>p754</sup></sup> follow the normal requirements for attributes, based on the elements they extend. To add custom attribute-based behavior, use <u>data-\*<sup><math>p162</sup></u> attributes.</sup>

An <u>autonomous custom element<sup>p754</sup></u> is called a **form-associated custom element** if the element is associated with a <u>custom element</u> definition<sup>p756</sup> whose <u>form-associated p756</u> field is set to true.

The <u>name<sup>p595</sup></u> attribute represents the <u>form-associated custom element<sup>p755</sup></u>'s name. The <u>disabled<sup>p597</sup></u> attribute is used to make the <u>form-associated custom element<sup>p755</sup></u> non-interactive and to prevent its <u>submission value<sup>p767</sup></u> from being submitted. The <u>form<sup>p593</sup></u> attribute is used to explicitly associate the <u>form-associated custom element<sup>p755</sup></u> with its <u>form owner<sup>p593</sup></u>.

The **readonly** attribute of <u>form-associated custom elements<sup>p755</sup></u> specifies that the element is <u>barred from constraint validation<sup>p617</sup></u>. User agents don't provide any other behavior for the attribute, but custom element authors should, where possible, use its presence to make their control non-editable in some appropriate fashion, similar to the behavior for the <u>readonly<sup>p547</sup></u> attribute on built-in form controls.

**Constraint validation**: If the <u>readonly</u><sup>p755</sup> attribute is specified on a <u>form-associated custom element</u><sup>p755</sup>, the element is <u>barred from</u> constraint validation<sup>p617</sup>.

The reset algorithm<sup>p632</sup> for form-associated custom elements<sup>p755</sup> is to enqueue a custom element callback reaction<sup>p764</sup> with the element, callback name "formResetCallback", and an empty argument list.

A valid custom element name is a sequence of characters name that meets all of the following requirements:

name must match the <u>PotentialCustomElementName<sup>p755</sup></u> production:

```
PotentialCustomElementName ::=
```

```
[a-z] (<u>PCENChar<sup>p755</sup></u>)* '-' (<u>PCENChar<sup>p755</sup></u>)*
```

```
PCENChar ::=
```

```
"-" | "." | [0-9] | "_" | [a-z] | #xB7 | [#xC0-#xD6] | [#xD8-#xF6] | [#xF8-#x37D] | [#x37F-#x1FFF] |
[#x200C-#x200D] | [#x203F-#x2040] | [#x2070-#x218F] | [#x2C00-#x2FEF] | [#x3001-#xD7FF] |
[#xF900-#xFDCF] | [#xFDF0-#xFFFD] | [#x10000-#xEFFFF]
```

This uses the EBNF notation from the XML specification. [XML]<sup>p1464</sup>

- name must not be any of the following:
  - annotation-xml
  - color-profile
  - o font-face
  - o font-face-src
  - o font-face-uri
  - font-face-format
  - font-face-name
  - missing-glyph

## Note

The list of names above is the summary of all hyphen-containing element names from the <u>applicable specifications</u><sup>*p*71</sup>, namely SVG 2 and MathML. [SVG]<sup>*p*1462</sup> [MATHML]<sup>*p*1459</sup>

### Note

These requirements ensure a number of goals for <u>valid custom element names<sup>p755</sup></u>:

- They start with an ASCII lower alpha, ensuring that the HTML parser will treat them as tags instead of as text.
- They do not contain any <u>ASCII upper alphas</u>, ensuring that the user agent can always treat HTML elements ASCII-caseinsensitively.
- They contain a hyphen, used for namespacing and to ensure forward compatibility (since no elements will be added to HTML, SVG, or MathML with hyphen-containing local names in the future).
- They can always be created with createElement() and createElementNS(), which have restrictions that go beyond the

#### parser's.

Apart from these restrictions, a large variety of names is allowed, to give maximum flexibility for use cases like <math- $\alpha$ > or <emotion- $\otimes$ >.

### A **custom element definition** describes a <u>custom element<sup>p754</sup></u> and consists of:

#### A name

A valid custom element name p755

#### A local name

A local name

#### A constructor

A Web IDL <u>CustomElementConstructor<sup>p757</sup></u> callback function type value wrapping the <u>custom element constructor<sup>p754</sup></u>

#### A list of observed attributes

A sequence<DOMString>

### A collection of lifecycle callbacks

A map, whose keys are the strings "connectedCallback", "disconnectedCallback", "adoptedCallback", "attributeChangedCallback", "formAssociatedCallback", "formDisabledCallback", "formResetCallback", and "formStateRestoreCallback". The corresponding values are either a Web IDL <u>Function</u> callback function type value, or null. By default the value of each entry is null.

### A construction stack

A list, initially empty, that is manipulated by the <u>upgrade an element<sup>p760</sup></u> algorithm and the <u>HTML element constructors<sup>p141</sup></u>. Each entry in the list will be either an element or an **already constructed marker**.

#### A form-associated boolean

If this is true, user agent treats elements associated to this <u>custom element definition<sup>p756</sup></u> as <u>form-associated custom elements<sup>p755</sup></u>.

#### A disable internals boolean

Controls <u>attachInternals()</u><sup>p765</sup>.

#### A disable shadow boolean

Controls <u>attachShadow()</u>.

To **look up a custom element definition**, given a *document*, *namespace*, *localName*, and *is*, perform the following steps. They will return either a <u>custom element definition</u><sup>p756</sup> or null:

- 1. If *namespace* is not the <u>HTML namespace</u>, return null.
- 2. If *document*'s <u>browsing context</u><sup>p988</sup> is null, return null.
- 3. Let *registry* be *document*'s <u>relevant global object<sup>p1071</sup></u>'s <u>CustomElementRegistry</u><sup>p757</sup> object.
- If there is <u>custom element definition<sup>p756</sup></u> in *registry* with <u>name<sup>p756</sup></u> and <u>local name<sup>p756</sup></u> both equal to *localName*, return that <u>custom element definition<sup>p756</sup></u>.
- 5. If there is a <u>custom element definition<sup>p756</sup></u> in *registry* with <u>name<sup>p756</sup></u> equal to *is* and <u>local name<sup>p756</sup></u> equal to *localName*, return that <u>custom element definition<sup>p756</sup></u>.
- 6. Return null.

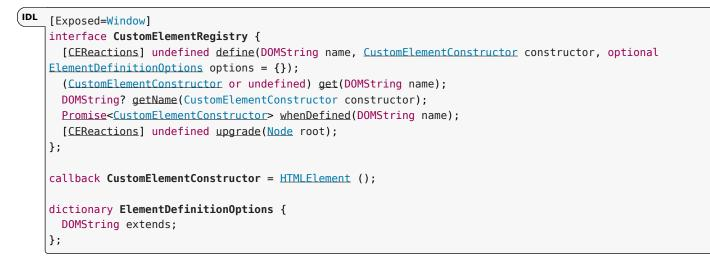
# 4.13.4 The <u>CustomElementRegistry</u><sup>p757</sup> interface §<sup>p75</sup>

Each <u>Window<sup>p913</sup></u> object is associated with a unique instance of a <u>CustomElementRegistry<sup>p757</sup></u> object, allocated when the <u>Window<sup>p913</sup></u> object is created.

Note

<u>constructor<sup>p754</sup></u> inherits from the <u>HTMLElement<sup>p140</sup></u> interface, and there is exactly one <u>HTMLElement<sup>p140</sup></u> interface per <u>Window<sup>p913</sup></u> object.

The **customElements** attribute of the <u>Window<sup>p913</sup></u> interface must return the <u>CustomElementRegistry<sup>p757</sup></u> object for that <u>Window<sup>p913</sup></u> object.



Every <u>CustomElementRegistry</u><sup>p757</sup> has a set of <u>custom element definitions</u><sup>p756</sup>, initially empty. In general, algorithms in this specification look up elements in the registry by any of <u>name</u><sup>p756</sup>, <u>local name</u><sup>p756</sup>, or <u>constructor</u><sup>p756</sup>.

Every <u>CustomElementRegistry</u><sup>p757</sup> also has an **element definition is running** flag which is used to prevent reentrant invocations of <u>element definition</u><sup>p757</sup>. It is initially unset.

Every <u>CustomElementRegistry</u><sup>p757</sup> also has a **when-defined promise map**, mapping <u>valid custom element names</u><sup>p755</sup> to promises. It is used to implement the <u>whenDefined()</u><sup>p759</sup> method.

### For web developers (non-normative)

# window.customElements<sup>p757</sup>.define<sup>p757</sup>(name, constructor)

Defines a new custom element<sup>p754</sup>, mapping the given name to the given constructor as an <u>autonomous custom element<sup>p754</sup></u>.

# window.customElements<sup>p757</sup>.define<sup>p757</sup>(name, constructor, { extends: baseLocalName })

Defines a new <u>custom element<sup>p754</sup></u>, mapping the given name to the given constructor as a <u>customized built-in element<sup>p754</sup></u> for the <u>element type<sup>p45</sup></u> identified by the supplied *baseLocalName*. A <u>"NotSupportedError"</u> <u>DOMException</u> will be thrown upon trying to extend a <u>custom element<sup>p754</sup></u> or an unknown element.

### window.customElements<sup>p757</sup>.get<sup>p759</sup>(name)

Retrieves the <u>custom element constructor<sup>p754</sup></u> defined for the given <u>name<sup><math>p756</sup></u>. Returns undefined if there is no <u>custom element</u> <u>definition<sup><math>p756</sup></u> with the given <u>name<sup>p756</sup></u>.</u></sup></u></sup></u></sup></u></sup>

# window.customElements<sup>p757</sup>.getName<sup>p759</sup>(constructor)

Retrieves the given name for a <u>custom element<sup>p754</sup></u> defined for the given <u>constructor<sup><math>p756</sup></u>. Returns null if there is no <u>custom</u> <u>element definition<sup><math>p756</sup></u> with the given <u>constructor<sup>p756</sup></u>.</u></sup></u></sup></u></sup></u></sup>

# window.customElements<sup>p757</sup>.whenDefined<sup>p759</sup>(name)

Returns a promise that will be fulfilled with the <u>custom element<sup>p754</sup></u>'s constructor when a <u>custom element<sup>p754</sup></u> becomes defined with the given name. (If such a <u>custom element<sup>p754</sup></u> is already defined, the returned promise will be immediately fulfilled.) Returns a promise rejected with a <u>"SyntaxError" DOMException</u> if not given a <u>valid custom element name<sup>p755</sup></u>.

# window.customElements<sup>p757</sup>.upgrade<sup>p760</sup>(root)

Tries to upgrade <sup>p762</sup> all shadow-including inclusive descendant elements of *root*, even if they are not connected.

**Element definition** is a process of adding a <u>custom element definition  $p^{756}$ </u> to the <u>CustomElementRegistry  $p^{757}$ </u>. This is accomplished by the <u>define()  $p^{757}$ </u> method. When invoked, the <u>define(name, constructor, options</u>) method must run these steps:

1. If <u>IsConstructor</u>(*constructor*) is false, then throw a <u>TypeError</u>.

- 2. If name is not a valid custom element name<sup>p755</sup>, then throw a "SyntaxError" DOMException.
- 3. If this <u>CustomElementRegistry<sup>p757</sup></u> contains an entry with <u>name<sup>p756</sup></u> name, then throw a <u>"NotSupportedError"</u> <u>DOMException</u>.
- 4. If this <u>CustomElementRegistry</u><sup>p757</sup> contains an entry with <u>constructor</u><sup>p756</sup> constructor, then throw a <u>"NotSupportedError"</u> <u>DOMException</u>.
- 5. Let *localName* be *name*.
- 6. Let extends be the value of the extends member of options, or null if no such member exists.
- 7. If *extends* is not null, then:
  - 1. If extends is a valid custom element name<sup>p755</sup>, then throw a <u>"NotSupportedError" DOMException</u>.
  - If the <u>element interface</u> for *extends* and the <u>HTML namespace</u> is <u>HTMLUnknownElement<sup>p140</sup></u> (e.g., if *extends* does not indicate an element definition in this specification), then throw a <u>"NotSupportedError" DOMException</u>.
  - 3. Set localName to extends.
- 8. If this <u>CustomElementRegistry<sup>p757</sup></u>'s <u>element definition is running<sup>p757</sup></u> flag is set, then throw a <u>"NotSupportedError"</u> <u>DOMException</u>.
- 9. Set this <u>CustomElementRegistry<sup>p757</sup></u>'s <u>element definition is running<sup>p757</sup></u> flag.
- 10. Let formAssociated be false.
- 11. Let disableInternals be false.
- 12. Let *disableShadow* be false.
- 13. Let observedAttributes be an empty sequence<DOMString>.
- 14. Run the following substeps while catching any exceptions:
  - 1. Let *prototype* be ? Get(constructor, "prototype").
  - 2. If Type(prototype) is not Object, then throw a TypeError exception.
  - Let lifecycleCallbacks be a map with the keys "connectedCallback", "disconnectedCallback", "adoptedCallback", and "attributeChangedCallback", each of which belongs to an entry whose value is null.
  - 4. For each of the keys callbackName in lifecycleCallbacks, in the order listed in the previous step:
    - 1. Let callbackValue be ? Get(prototype, callbackName).
    - 2. If *callbackValue* is not undefined, then set the value of the entry in *lifecycleCallbacks* with key *callbackName* to the result of *converting callbackValue* to the Web IDL <u>Function</u> callback type. Rethrow any exceptions from the conversion.
  - 5. If the value of the entry in *lifecycleCallbacks* with key "attributeChangedCallback" is not null, then:
    - 1. Let observedAttributesIterable be ? Get(constructor, "observedAttributes").
    - 2. If *observedAttributesIterable* is not undefined, then set *observedAttributes* to the result of <u>converting</u> *observedAttributesIterable* to a sequence<DOMString>. Rethrow any exceptions from the conversion.
  - 6. Let disabledFeatures be an empty sequence<DOMString>.
  - 7. Let disabledFeaturesIterable be ? Get(constructor, "disabledFeatures").
  - 8. If *disabledFeaturesIterable* is not undefined, then set *disabledFeatures* to the result of <u>converting</u> *disabledFeaturesIterable* to a sequence<DOMString>. Rethrow any exceptions from the conversion.
  - 9. Set *disableInternals* to true if *disabledFeatures* <u>contains</u> "internals".
  - 10. Set disableShadow to true if disabledFeatures contains "shadow".
  - 11. Let formAssociatedValue be ? Get( constructor, "formAssociated").
  - 12. Set formAssociated to the result of converting formAssociatedValue to a boolean. Rethrow any exceptions from the

conversion.

- 13. If formAssociated is true, for each of "formAssociatedCallback", "formResetCallback", "formDisabledCallback", and "formStateRestoreCallback" callbackName:
  - 1. Let callbackValue be ? Get(prototype, callbackName).
  - If callbackValue is not undefined, then set the value of the entry in *lifecycleCallbacks* with key
    callbackName to the result of converting callbackValue to the Web IDL Function callback type. Rethrow
    any exceptions from the conversion.

Then, perform the following substep, regardless of whether the above steps threw an exception or not:

1. Unset this <u>CustomElementRegistry<sup>p757</sup></u>'s <u>element definition is running<sup>p757</sup></u> flag.

Finally, if the first set of substeps threw an exception, then rethrow that exception (thus terminating this algorithm). Otherwise, continue onward.

- 15. Let definition be a new custom element definition<sup>p756</sup> with name<sup>p756</sup> name, local name<sup>p756</sup> localName, constructor<sup>p756</sup> constructor, observed attributes<sup>p756</sup> observedAttributes, lifecycle callbacks<sup>p756</sup> lifecycleCallbacks, form-associated<sup>p756</sup> formAssociated, disable internals<sup>p756</sup> disableInternals, and disable shadow<sup>p756</sup> disableShadow.
- 16. Add *definition* to this <u>CustomElementRegistry</u><sup>p757</sup>.
- 17. Let document be this <u>CustomElementRegistry<sup>p757</sup>'s relevant global object<sup>p1071</sup>'s associated Document<sup>p915</sup></u>.
- 18. Let upgrade candidates be all elements that are shadow-including descendants of document, whose namespace is the HTML namespace and whose local name is localName, in shadow-including tree order. Additionally, if extends is non-null, only include elements whose is value is equal to name.
- 19. For each element *element* in *upgrade candidates*, <u>enqueue a custom element upgrade reaction<sup>p764</sup></u> given *element* and *definition*.
- 20. If this <u>CustomElementRegistry</u><sup>p757</sup>'s <u>when-defined promise map</u><sup>p757</sup> contains an entry with key name:
  - 1. Let promise be the value of that entry.
  - 2. Resolve promise with constructor.
  - 3. Delete the entry with key name from this <u>CustomElementRegistry <sup>p757</sup></u>'s <u>when-defined promise map <sup>p757</sup></u>.

When invoked, the get(name) method must run these steps:

- 1. If this <u>CustomElementRegistry<sup>p757</sup></u> contains an entry with <u>name<sup>p756</sup></u> name, then return that entry's <u>constructor<sup>p756</sup></u>.
- 2. Otherwise, return undefined.

The getName(constructor) method steps are:

- 1. If this <u>CustomElementRegistry<sup>p757</sup></u> contains an entry with <u>constructor<sup>p756</sup></u> constructor, then return that entry's <u>name<sup>p756</sup></u>.
- 2. Return null.

When invoked, the **whenDefined**(*name*) method must run these steps:

- 1. If name is not a valid custom element name<sup>p755</sup>, then return a promise rejected with a "SyntaxError" DOMException.
- If this <u>CustomElementRegistry</u><sup>p757</sup> contains an entry with <u>name</u><sup>p756</sup> name, then return <u>a promise resolved with</u> that entry's <u>constructor</u><sup>p756</sup>.
- 3. Let *map* be this <u>CustomElementRegistry</u><sup>p757</sup>'s <u>when-defined promise map</u><sup>p757</sup>.
- 4. If map does not contain an entry with key name, create an entry in map with key name and whose value is a new promise.
- 5. Let *promise* be the value of the entry in *map* with key *name*.
- 6. Return promise.

The <u>whenDefined()</u><sup>p759</sup> method can be used to avoid performing an action until all appropriate <u>custom elements</u><sup>p754</sup> are <u>defined</u>. In this example, we combine it with the <u>:defined</u><sup>p777</sup> pseudo-class to hide a dynamically-loaded article's contents until we're sure that all of the <u>autonomous custom elements</u><sup>p754</sup> it uses are defined.</sup></sup>

```
articleContainer.hidden = true;
fetch(articleURL)
  .then(response => response.text())
  .then(text => {
    articleContainer.innerHTML = text;
    return Promise.all(
       [...articleContainer.querySelectorAll(":not(:defined)")]
       .map(el => customElements.whenDefined(el.localName))
    );
  })
  .then(() => {
    articleContainer.hidden = false;
  });
```

When invoked, the upgrade(root) method must run these steps:

- 1. Let candidates be a list of all of root's shadow-including inclusive descendant elements, in shadow-including tree order.
- 2. For each candidate of candidates, try to upgrade<sup>p762</sup> candidate.

### Example

The <u>upgrade()</u><sup>p760</sup> method allows upgrading of elements at will. Normally elements are automatically upgraded when they become <u>connected</u>, but this method can be used if you need to upgrade before you're ready to connect the element.

```
const el = document.createElement("spider-man");
class SpiderMan extends HTMLElement {}
customElements.define("spider-man", SpiderMan);
console.assert(!(el instanceof SpiderMan)); // not yet upgraded
customElements.upgrade(el);
console.assert(el instanceof SpiderMan); // upgraded!
```

# 4.13.5 Upgrades §p76

To **upgrade an element**, given as input a <u>custom element definition p<sup>756</sup></u> definition and an element element, run the following steps:

1. If element's custom element state is not "undefined" or "uncustomized", then return.

#### Example

One scenario where this can occur due to reentrant invocation of this algorithm, as in the following example:

```
<!DOCTYPE html>
<x-foo id="a"></x-foo>
<x-foo id="b"></x-foo>
<script>
// Defining enqueues upgrade reactions for both "a" and "b"
customElements.define("x-foo", class extends HTMLElement {
    constructor() {
```

```
super();
const b = document.querySelector("#b");
b.remove();
// While this constructor is running for "a", "b" is still
// undefined, and so inserting it into the document will enqueue a
// second upgrade reaction for "b" in addition to the one enqueued
// by defining x-foo.
document.body.appendChild(b);
}
})
</script>
```

This step will thus bail out the algorithm early when upgrade an element<sup>p760</sup> is invoked with "b" a second time.

- 2. Set element's custom element definition to definition.
- 3. Set element's custom element state to "failed".

# Note

It will be set to "custom" after the upgrade succeeds<sup>p762</sup>. For now, we set it to "failed" so that any reentrant invocations will hit the above early-exit step<sup>p760</sup>.

- For each attribute in element's attribute list, in order, enqueue a custom element callback reaction <sup>p764</sup> with element, callback name "attributeChangedCallback", and an argument list containing attribute's local name, null, attribute's value, and attribute's namespace.
- If element is <u>connected</u>, then <u>enqueue a custom element callback reaction<sup>p764</sup></u> with <u>element</u>, callback name "connectedCallback", and an empty argument list.
- 6. Add *element* to the end of *definition*'s <u>construction stack</u><sup>p756</sup>.
- 7. Let C be definition's constructor  $p^{756}$ .
- 8. Run the following substeps while catching any exceptions:
  - 1. If definition's disable shadow<sup>p756</sup> is true and element's shadow root is non-null, then throw a "NotSupportedError" DOMException.

#### Note

This is needed as  $\frac{\text{attachShadow}()}{\text{obs}}$  does not use <u>look up a custom element definition</u><sup>p756</sup> while attachInternals()<sup>p765</sup> does.

- 2. Set element's custom element state to "precustomized".
- 3. Let *constructResult* be the result of <u>constructing</u> *C*, with no arguments.

### Note

If C <u>non-conformantly</u><sup>p753</sup> uses an API decorated with the [CEReactions]<sup>p764</sup> extended attribute, then the reactions enqueued at the beginning of this algorithm will execute during this step, before C finishes and control returns to this algorithm. Otherwise, they will execute after C and the rest of the upgrade process finishes.

4. If <u>SameValue</u>(constructResult, element) is false, then throw a <u>TypeError</u>.

### Note

This can occur if C constructs another instance of the same custom element before calling super(), or if C uses JavaScript's return-override feature to return an arbitrary  $\text{HTMLElement}^{p140}$  object from the constructor.

Then, perform the following substep, regardless of whether the above steps threw an exception or not:

1. Remove the last entry from the end of *definition*'s <u>construction stack<sup>p756</sup></u>.

# Note

Assuming C calls super() (as it will if it is <u>conformant<sup>p753</sup></u>), and that the call succeeds, this will be the <u>already</u> constructed marker<sup>p756</sup> that replaced the element we pushed at the beginning of this algorithm. (The <u>HTML</u> element constructor<sup>p141</sup> carries out this replacement.)

If C does not call super() (i.e. it is not conformant<sup>p753</sup>), or if any step in the <u>HTML element constructor<sup>p141</sup></u> throws, then this entry will still be element.</u></sup>

Finally, if the above steps threw an exception, then:

- 1. Set *element*'s <u>custom element definition</u> to null.
- 2. Empty element's custom element reaction queue<sup>p763</sup>.
- 3. Rethrow the exception (thus terminating this algorithm).

### Note

If the above steps threw an exception, then element's custom element state will remain "failed" or "precustomized".

- 9. If *element* is a <u>form-associated custom element<sup>p755</sup></u>, then:
  - <u>Reset the form owner<sup>p594</sup></u> of *element*. If *element* is associated with a <u>form<sup>p510</sup></u> element, then <u>enqueue a custom</u> <u>element</u> callback reaction<sup>p764</sup> with *element*, callback name "formAssociatedCallback", and « the associated <u>form<sup>p519</sup></u> ».
  - If element is <u>disabled<sup>p597</sup></u>, then <u>enqueue a custom element callback reaction<sup>p764</sup></u> with <u>element</u>, callback name "formDisabledCallback" and « true ».
- 10. Set element's custom element state to "custom".

To **try to upgrade an element**, given as input an element *element*, run the following steps:

- Let *definition* be the result of <u>looking up a custom element definition<sup>p756</sup></u> given *element*'s <u>node document</u>, *element*'s namespace, *element*'s local name, and *element*'s <u>is value</u>.
- 2. If definition is not null, then enqueue a custom element upgrade reaction<sup>p764</sup> given element and definition.

# 4.13.6 Custom element reactions § p76

A <u>custom element<sup>p754</sup></u> possesses the ability to respond to certain occurrences by running author code:

- When <u>upgraded <sup>p760</sup></u>, its <u>constructor <sup>p754</sup></u> is run, with no arguments.
- When it becomes connected<sup>p46</sup>, its connectedCallback is called, with no arguments.
- When it becomes disconnected<sup>p46</sup>, its disconnectedCallback is called, with no arguments.
- When it is <u>adopted</u> into a new document, its adoptedCallback is called, given the old document and new document as arguments.
- When any of its attributes are changed, appended, removed, or replaced, its attributeChangedCallback is called, given the attribute's local name, old value, new value, and namespace as arguments. (An attribute's old or new value is considered to be null when the attribute is added or removed, respectively.)
- When the user agent resets the form owner<sup>p594</sup> of a form-associated custom element<sup>p755</sup> and doing so changes the form owner, its formAssociatedCallback is called, given the new form owner (or null if no owner) as an argument.
- When the form owner of a form-associated custom element<sup>p755</sup> is reset<sup>p632</sup>, its formResetCallback is called.
- When the <u>disabled<sup>p597</sup></u> state of a <u>form-associated custom element<sup>p755</sup></u> is changed, its formDisabledCallback is called, given the new state as an argument.
- When user agent updates a form-associated custom element<sup>p755</sup>'s value on behalf of a user or as part of navigation<sup>p1043</sup>, its formStateRestoreCallback is called, given the new state and a string indicating a reason, "autocomplete" or "restore", as arguments.

We call these reactions collectively custom element reactions.

The way in which <u>custom element reactions<sup>p763</sup></u> are invoked is done with special care, to avoid running author code during the middle of delicate operations. Effectively, they are delayed until "just before returning to user script". This means that for most purposes they appear to execute synchronously, but in the case of complicated composite operations (like <u>cloning</u>, or <u>range</u> manipulation), they will instead be delayed until after all the relevant user agent processing steps have completed, and then run together as a batch.

Additionally, the precise ordering of these reactions is managed via a somewhat-complicated stack-of-queues system, described below. The intention behind this system is to guarantee that <u>custom element reactions</u><sup>p763</sup> always are invoked in the same order as their triggering actions, at least within the local context of a single <u>custom element</u><sup>p754</sup>. (Because <u>custom element reaction</u><sup>p763</sup> code can perform its own mutations, it is not possible to give a global ordering guarantee across multiple elements.)

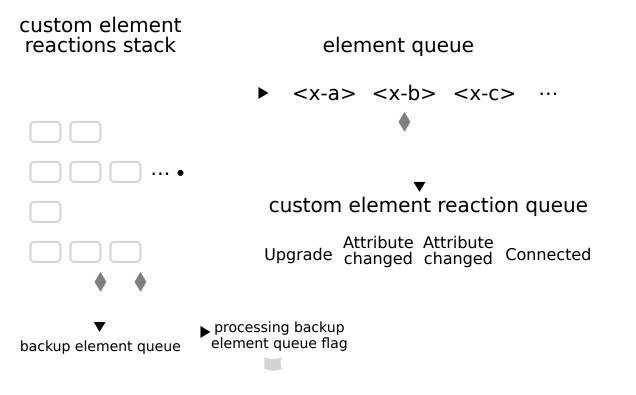
Each similar-origin window  $agent^{p1060}$  has a **custom element reactions stack**, which is initially empty. A similar-origin window  $agent^{p1060}$ 's **current element queue** is the element queue<sup>p763</sup> at the top of its <u>custom element reactions stack<sup>p763</sup></u>. Each item in the stack is an **element queue**, which is initially empty as well. Each item in an <u>element queue<sup>p763</sup></u> is an element. (The elements are not necessarily <u>custom</u> yet, since this queue is used for <u>upgrades<sup>p760</sup></u> as well.)

Each <u>custom element reactions stack</u><sup>p763</sup> has an associated **backup element queue**, which an initially-empty <u>element queue</u><sup>p763</sup>. Elements are pushed onto the <u>backup element queue</u><sup>p763</sup> during operations that affect the DOM without going through an API decorated with <u>[CEReactions]</u><sup>p764</sup>, or through the parser's <u>create an element for the token</u><sup>p1301</sup> algorithm. An example of this is a user-initiated editing operation which modifies the descendants or attributes of an <u>editable</u> element. To prevent reentrancy when processing the <u>backup element queue</u><sup>p763</sup>, each <u>custom element reactions stack</u><sup>p763</sup> also has a **processing the backup element queue** flag, initially unset.

All elements have an associated **custom element reaction queue**, initially empty. Each item in the <u>custom element reaction</u> <u>queue</u><sup>p763</sup> is of one of two types:

- An upgrade reaction, which will upgrade<sup>p760</sup> the custom element and contains a custom element definition<sup>p756</sup>; or
- A callback reaction, which will call a lifecycle callback, and contains a callback function as well as a list of arguments.

This is all summarized in the following schematic diagram:



To enqueue an element on the appropriate element queue, given an element *element*, run the following steps:

1. Let reactionsStack be element's relevant agent<sup>p1061</sup>'s custom element reactions stack<sup>p763</sup>.

- 2. If *reactionsStack* is empty, then:
  - 1. Add element to reactionsStack's backup element queue<sup>p763</sup>.
  - 2. If *reactionsStack*'s processing the backup element queue<sup>p763</sup> flag is set, then return.
  - 3. Set *reactionsStack*'s processing the backup element queue<sup>p763</sup> flag.
  - 4. Queue a microtask<sup>p1107</sup> to perform the following steps:
    - 1. Invoke custom element reactions<sup>p764</sup> in reactionsStack's backup element queue<sup>p763</sup>.
    - 2. Unset *reactionsStack*'s processing the backup element queue<sup>p763</sup> flag.
- 3. Otherwise, add *element* to *element*'s <u>relevant agent<sup>p1061</sup></u>'s <u>current element queue<sup>p763</sup></u>.

To **enqueue a custom element callback reaction**, given a <u>custom element  $p^{754}$  element</u>, a callback name *callbackName*, and a list of arguments *args*, run the following steps:

- 1. Let *definition* be *element*'s <u>custom element definition</u>.
- 2. Let *callback* be the value of the entry in *definition*'s <u>lifecycle callbacks</u><sup>p756</sup> with key *callbackName*.
- 3. If *callback* is null, then return.
- 4. If callbackName is "attributeChangedCallback", then:
  - 1. Let *attributeName* be the first element of *args*.
  - 2. If *definition*'s <u>observed attributes</u><sup>p756</sup> does not contain *attributeName*, then return.
- 5. Add a new <u>callback reaction<sup>p763</sup></u> to *element*'s <u>custom element reaction queue<sup>p763</sup></u>, with callback function *callback* and arguments *args*.
- 6. <u>Enqueue an element on the appropriate element queue<sup>p763</sup></u> given *element*.

To **enqueue a custom element upgrade reaction**, given an element *element* and <u>custom element definition</u><sup>p756</sup> *definition*, run the following steps:

- Add a new upgrade reaction<sup>p763</sup> to element's custom element reaction queue<sup>p763</sup>, with custom element definition<sup>p756</sup> definition.
- 2. Enqueue an element on the appropriate element queue<sup>p763</sup> given element.

To **invoke custom element reactions** in an <u>element queue</u><sup>p763</sup> queue, run the following steps:

- 1. While *queue* is not <u>empty</u>:
  - 1. Let *element* be the result of <u>dequeuing</u> from *queue*.
  - 2. Let reactions be element's custom element reaction queue<sup>p763</sup>.
  - 3. Repeat until *reactions* is empty:
    - 1. Remove the first element of *reactions*, and let *reaction* be that element. Switch on *reaction*'s type:
      - → upgrade reaction<sup>p763</sup>

<u>Upgrade<sup>p760</sup></u> element using reaction's <u>custom element definition<sup>p756</sup></u>.

Gallback reaction<sup>p763</sup>

Invoke reaction's callback function with *reaction*'s arguments, and with *element* as the <u>callback</u> this value.

If this throws an exception, catch it, and report the exception<sup>p1086</sup>.

To ensure <u>custom element reactions<sup>p763</sup></u> are triggered appropriately, we introduce the **[CEReactions]** IDL <u>extended attribute</u>. It indicates that the relevant algorithm is to be supplemented with additional steps in order to appropriately track and invoke <u>custom</u> <u>element reactions<sup>p763</sup></u>.

The [CEReactions]<sup>p764</sup> extended attribute must take no arguments, and must not appear on anything other than an operation, attribute, setter, or deleter. Additionally, it must not appear on readonly attributes.

Operations, attributes, setters, or deleters annotated with the [CEReactions]<sup>p764</sup> extended attribute must run the following steps in place of the ones specified in their description:

- 1. Push a new element queue<sup>p763</sup> onto this object's relevant agent<sup>p1061</sup>'s custom element reactions stack<sup>p763</sup>.
- 2. Run the originally-specified steps for this construct, catching any exceptions. If the steps return a value, let *value* be the returned value. If they throw an exception, let *exception* be the thrown exception.
- 3. Let *queue* be the result of popping from this object's <u>relevant agent<sup>p1061</sup></u>'s <u>custom element reactions stack<sup>p763</sup></u>.
- 4. <u>Invoke custom element reactions<sup>p764</sup></u> in *queue*.
- 5. If an exception exception was thrown by the original steps, rethrow exception.
- 6. If a value value was returned from the original steps, return value.

### Note

The intent behind this extended attribute is somewhat subtle. One way of accomplishing its goals would be to say that every operation, attribute, setter, and deleter on the platform must have these steps inserted, and to allow implementers to optimize away unnecessary cases (where no DOM mutation is possible that could cause <u>custom element reactions<sup>p763</sup></u> to occur).

However, in practice this imprecision could lead to non-interoperable implementations of <u>custom element reactions<sup>p763</sup></u>, as some implementations might forget to invoke these steps in some cases. Instead, we settled on the approach of explicitly annotating all relevant IDL constructs, as a way of ensuring interoperable behavior and helping implementations easily pinpoint all cases where these steps are necessary.

Any nonstandard APIs introduced by the user agent that could modify the DOM in such a way as to cause <u>enqueuing a custom element</u> <u>callback reaction<sup>p764</sup></u> or <u>enqueuing a custom element upgrade reaction<sup>p764</sup></u>, for example by modifying any attributes or child elements, must also be decorated with the [CEReaction]<sup>p764</sup> attribute.

#### Note

As of the time of this writing, the following nonstandard or not-yet-standardized APIs are known to fall into this category:

- <u>HTMLInputElement<sup>p518</sup></u>'s webkitdirectory and incremental IDL attributes
- <u>HTMLLinkElement<sup>p175</sup></u>'s scope *IDL attribute*

### 4.13.7 Element internals § p76

Certain capabilities are meant to be available to a custom element author, but not to a custom element consumer. These are provided by the <u>element.attachInternals()</u><sup>p765</sup> method, which returns an instance of <u>ElementInternals</u><sup>p766</sup>. The properties and methods of <u>ElementInternals</u><sup>p766</sup> allow control over internal features which the user agent provides to all elements.

### For web developers (non-normative)

### element.<u>attachInternals()</u><sup>p765</sup>

Returns an ElementInternals<sup>p766</sup> object targeting the <u>custom element<sup>p754</sup></u> element. Throws an exception if element is not a <u>custom element<sup>p754</sup></u>, if the "internals" feature was disabled as part of the element definition, or if it is called twice on the same element.

Each <u>HTMLElement<sup>p140</sup></u> has an **attached internals** (null or an <u>ElementInternals<sup>p766</sup></u> object), initially null.

### The **attachInternals()** method steps are:

- 1. If this's is value is not null, then throw a "NotSupportedError" DOMException.
- Let *definition* be the result of <u>looking up a custom element definition<sup>p756</sup></u> given this's <u>node document</u>, its namespace, its local name, and null as the <u>is value</u>.

- 3. If *definition* is null, then throw an <u>"NotSupportedError" DOMException</u>.
- 4. If definition's disable internals<sup>p756</sup> is true, then throw a <u>"NotSupportedError"</u> DOMException.
- 5. If this's attached internals<sup>p765</sup> is non-null, then throw an <u>"NotSupportedError" DOMException</u>.
- 6. If this's custom element state is not "precustomized" or "custom", then throw a "NotSupportedError" DOMException.
- 7. Set this's attached internals<sup>p765</sup> to a new ElementInternals<sup>p766</sup> instance whose target element<sup>p766</sup> is this.
- 8. Return this's attached internals<sup>p765</sup>.

# 4.13.7.1 The ElementInternals<sup>p766</sup> interface §<sup>p76</sup>

MDN

The IDL for the <u>ElementInternals</u><sup>p766</sup> interface is as follows, with the various operations and attributes defined in the following sections:

```
[Exposed=Window]
    interface ElementInternals {
      // Shadow root access
      readonly attribute ShadowRoot? shadowRoot;
      // Form-associated custom elements
      undefined setFormValue((File or USVString or FormData)? value,
                              optional (File or USVString or FormData)? state);
      readonly attribute HTMLFormElement? form;
      undefined setValidity(optional ValidityStateFlags flags = {},
                             optional DOMString message,
                             optional HTMLElement anchor);
      readonly attribute boolean willValidate;
      readonly attribute ValidityState validity;
      readonly attribute DOMString validationMessage;
      boolean checkValidity();
      boolean reportValidity();
      readonly attribute NodeList labels;
      // Custom state pseudo-class
      [SameObject] readonly attribute <u>CustomStateSet states;</u>
    };
    // Accessibility semantics
    ElementInternals includes ARIAMixin;
    dictionary ValidityStateFlags {
      boolean valueMissing = false;
      boolean typeMismatch = false;
      boolean patternMismatch = false;
      boolean tooLong = false;
      boolean tooShort = false;
      boolean rangeUnderflow = false;
      boolean rangeOverflow = false;
      boolean stepMismatch = false;
      boolean badInput = false;
      boolean customError = false;
    };
```

Each <u>ElementInternals<sup>p766</sup></u> has a **target element**, which is a <u>custom element<sup>p754</sup></u>.

# 4.13.7.2 Shadow root access $S^{p76}$

### For web developers (non-normative)

# internals.shadowRoot<sup>p767</sup>

Returns the <u>ShadowRoot</u> for *internals*'s <u>target element<sup>p766</sup></u>, if the <u>target element<sup>p766</sup></u> is a <u>shadow host</u>, or null otherwise.

The **shadowRoot** getter steps are:

- 1. Let *target* be this's target element<sup>p766</sup>.
- 2. If target is not a shadow host, then return null.
- 3. Let *shadow* be *target*'s <u>shadow root</u>.
- 4. If *shadow*'s <u>available to element internals</u> is false, then return null.
- 5. Return *shadow*.

### 4.13.7.3 Form-associated custom elements §P76

### For web developers (non-normative)

# internals.<u>setFormValue<sup>p768</sup>(value</u>)

Sets both the state  $p^{768}$  and submission value  $p^{767}$  of internals's target element  $p^{766}$  to value.

If value is null, the element won't participate in form submission.

# internals.setFormValue<sup>p768</sup>(value, state)

Sets the submission value<sup>p767</sup> of internals's target element<sup>p766</sup> to value, and its state<sup>p768</sup> to state.

If value is null, the element won't participate in form submission.

### internals.form<sup>p595</sup>

Returns the form owner<sup>p593</sup> of internals's target element<sup>p766</sup>.

# internals.setValidity<sup>p768</sup>(flags, message [, anchor ])

Marks *internals*'s <u>target element<sup>p766</sup></u> as suffering from the constraints indicated by the *flags* argument, and sets the element's validation message to *message*. If *anchor* is specified, the user agent might use it to indicate problems with the constraints of *internals*'s <u>target element<sup>p766</sup></u> when the <u>form owner<sup>p593</sup></u> is validated interactively or <u>reportValidity()</u><sup>p622</sup> is called.

# internals.setValidity<sup>p768</sup>({})

Marks internals's target element<sup>p766</sup> as satisfying its constraints<sup>p619</sup>.

### internals.willValidate<sup>p620</sup>

Returns true if internals's target element<sup>p766</sup> will be validated when the form is submitted; false otherwise.

# internals.validity<sup>p621</sup>

Returns the ValidityState<sup>p621</sup> object for internals's target element<sup>p766</sup>.

### internals.validationMessage<sup>p769</sup>

Returns the error message that would be shown to the user if *internals*'s target element<sup>p766</sup> was to be checked for validity.

# valid = internals.checkValidity() <sup>p622</sup>

Returns true if *internals*'s <u>target element<sup>p766</sup></u> has no validity problems; false otherwise. Fires an <u>invalid<sup>p1451</sup></u> event at the element in the latter case.

# valid = internals.reportValidity() <sup>p622</sup>

Returns true if *internals*'s <u>target element<sup>p766</sup></u> has no validity problems; otherwise, returns false, fires an <u>invalid<sup>p1451</sup></u> event at the element, and (if the event isn't canceled) reports the problem to the user.

# internals.labels<sup>p516</sup>

Returns a NodeList of all the label<sup>p514</sup> elements that *internals*'s target element<sup>p766</sup> is associated with.

Each <u>form-associated custom element<sup>p755</sup></u> has **submission value**. It is used to provide one or more <u>entries<sup>p627</sup></u> on form submission. The initial value of <u>submission value<sup>p767</sup></u> is null, and <u>submission value<sup>p767</sup></u> can be null, a string, a <u>File</u>, or a <u>list</u> of <u>entries<sup>p627</sup></u>.



Each <u>form-associated custom element<sup>p755</sup></u> has **state**. It is information with which the user agent can restore a user's input for the element. The initial value of <u>state<sup>p768</sup></u> is null, and <u>state<sup>p768</sup></u> can be null, a string, a <u>File</u>, or a <u>list</u> of <u>entries<sup>p627</sup></u>.

The <u>setFormValue()</u><sup>p768</sup></sup> method is used by the custom element author to set the element's <u>submission value</u><sup><math>p767</sup></sup> and <u>state</u><sup><math>p768</sup>, thus communicating these to the user agent.</sup></sup></sup>

When the user agent believes it is a good idea to restore a <u>form-associated custom element<sup>p755</sup></u>'s <u>state<sup>p768</sup></u>, for example <u>after</u> <u>navigation<sup>p1043</sup></u> or restarting the user agent, they may <u>enqueue a custom element callback reaction<sup>p764</sup></u> with that element, callback name "formStateRestoreCallback", an argument list containing the state to be restored, and "restore".

If the user agent has a form-filling assist feature, then when the feature is invoked, it may <u>enqueue a custom element callback</u> reaction<sup>p764</sup> with a <u>form-associated custom element<sup>p755</sup></u>, callback name "formStateRestoreCallback", an argument list containing the state value determined by history of state value and some heuristics, and "autocomplete".

In general, the state<sup>p768</sup> is information specified by a user, and the submission value<sup>p767</sup> is a value after canonicalization or sanitization, suitable for submission to the server. The following examples makes this concrete:

### Example

Suppose that we have a <u>form-associated custom element<sup>p755</sup></u> which asks a user to specify a date. The user specifies "3/15/2019", but the control wishes to submit "2019-03-15" to the server. "3/15/2019" would be a <u>state<sup>p768</sup></u> of the element, and "2019-03-15" would be a <u>submission value<sup>p767</sup></u>.

#### Example

Suppose you develop a custom element emulating a the behavior of the existing <u>checkbox<sup>p538</sup> input<sup>p517</sup></u> type. Its <u>submission</u> <u>value<sup>p767</sup></u> would be the value of its value content attribute, or the string "on". Its <u>state<sup>p768</sup></u> would be one of "checked", "unchecked", "checked/indeterminate", or "unchecked/indeterminate".

### The **setFormValue**(*value*, *state*) method steps are:

- 1. Let *element* be this's target element<sup>p766</sup>.
- 2. If *element* is not a <u>form-associated custom element<sup>p755</sup></u>, then throw a <u>"NotSupportedError" DOMException</u>.
- Set target element<sup>p766</sup>'s submission value<sup>p767</sup> to value if value is not a FormData object, or to a clone of value's entry list otherwise.
- 4. If the state argument of the function is omitted, set *element*'s <u>state<sup>p768</sup></u> to its <u>submission value<sup>p767</sup></u>.
- 5. Otherwise, if state is a FormData object, set element's state<sup>p768</sup> to a clone of state's entry list.
- 6. Otherwise, set *element*'s <u>state<sup>p768</sup></u> to *state*.

Each <u>form-associated custom element<sup>p755</sup></u> has validity flags named valueMissing, typeMismatch, patternMismatch, tooLong, tooShort, rangeUnderflow, rangeOverflow, stepMismatch, and customError. They are false initially.

Each form-associated custom element<sup>p755</sup> has a validation message string. It is the empty string initially.

Each form-associated custom element<sup>p755</sup> has a validation anchor element. It is null initially.

# The **setValidity**(*flags*, *message*, *anchor*) method steps are:

- 1. Let *element* be <u>this</u>'s <u>target element</u><sup>p766</sup>.
- 2. If element is not a form-associated custom element<sup>p755</sup>, then throw a <u>"NotSupportedError" DOMException</u>.
- 3. If flags contains one or more true values and message is not given or is the empty string, then throw a TypeError.
- 4. For each entry flag  $\rightarrow$  value of flags, set element's validity flag with the name flag to value.
- 5. Set *element*'s <u>validation message</u><sup>p768</sup> to the empty string if *message* is not given or all of *element*'s validity flags are false, or to *message* otherwise.
- If element's customError validity flag is true, then set element's custom validity error message<sup>p618</sup>/<sub>p618</sub> to element's validation message<sup>p768</sup>. Otherwise, set element's custom validity error message<sup>p618</sup>/<sub>p618</sub> to the empty string.

Set *element*'s <u>validation anchor<sup>p768</sup></u> to null if *anchor* is not given. Otherwise, if *anchor* is not a <u>shadow-including descendant</u> of *element*, then throw a <u>"NotFoundError" DOMException</u>. Otherwise, set *element*'s <u>validation anchor<sup>p768</sup></u> to *anchor*.

The validationMessage getter steps are:



- 1. Let *element* be this's target element<sup>p766</sup>.</sup>
- 2. If *element* is not a <u>form-associated custom element<sup>p755</sup></u>, then throw a <u>"NotSupportedError" DOMException</u>.
- 3. Return *element*'s <u>validation message<sup>p768</sup></u>.

The **entry construction algorithm** for a <u>form-associated custom element</u>  $p^{755}$ , given an element *element* and an <u>entry list</u>  $p^{627}$  *entry list*, consists of the following steps:

If *element*'s <u>submission value</u><sup>p767</sup> is a list of <u>entries</u><sup>p627</sup>, then <u>append</u> each item of *element*'s <u>submission value</u><sup>p767</sup> to *entry list*, and return.

Note

In this case, user agent does not refer to the name<sup>p595</sup> content attribute value. An implementation of form-associated custom element<sup>p755</sup> is responsible to decide names of entries<sup>p627</sup>. They can be the name<sup>p595</sup> content attribute value, they can be strings based on the name<sup>p595</sup> content attribute value, or they can be unrelated to the name<sup>p595</sup> content attribute.</sup></sup></sup>

- 2. If the element does not have a name<sup>p595</sup> attribute specified, or its name<sup>p595</sup> attribute's value is the empty string, then return.
- If the element's <u>submission value<sup>p767</sup></u> is not null, <u>create an entry<sup>p627</sup></u> with the <u>name<sup>p595</sup></u> attribute value and the <u>submission value<sup>p767</sup></u>, and <u>append</u> it to <u>entry list</u>.

### 4.13.7.4 Accessibility semantics §p76

# For web developers (non-normative)

### internals.role<sup>p0</sup> [ = value ]

Sets or retrieves the default ARIA role for *internals*'s <u>target element<sup>p766</sup></u>, which will be used unless the page author overrides it using the <u>role<sup>p67</sup></u> attribute.

# internals.aria\*<sup>p0</sup> [ = value ]

Sets or retrieves various default ARIA states or property values for *internals*'s <u>target element<sup>p766</sup></u>, which will be used unless the page author overrides them using the <u>aria-\*<sup>p67</sup></u> attributes.

Each <u>custom element<sup>p754</sup></u> has an **internal content attribute map**, which is a <u>map</u>, initially empty. See the <u>Requirements related to</u> <u>ARIA and to platform accessibility APIs<sup>p168</sup></u> section for information on how this impacts platform accessibility APIs.

### 4.13.7.5 Custom state pseudo-class §p76

### For web developers (non-normative)

# internals.states<sup>p770</sup>.add(value)

Adds the string value to the element's states set p770 to be exposed as a pseudo-class.

# internals.states<sup>p770</sup>.has(value)

Returns true if *value* is in the element's <u>states set<sup>p770</sup></u>, otherwise false.

# internals.states<sup>p770</sup>.delete(value)

If the element's states set<sup>p770</sup> has value, then it will be removed and true will be returned. Otherwise, false will be returned.

# internals.states<sup>p770</sup>.clear()

Removes all values from the element's states set<sup>p770</sup>.

```
for (const stateName of internals.states<sup>p770</sup>)
for (const stateName of internals.states<sup>p770</sup>.entries())
for (const stateName of internals.states<sup>p770</sup>.keys())
for (const stateName of internals.states<sup>p770</sup>.values())
Iterates over all values in the element's states set<sup>p770</sup>.
```

### internals.states<sup>p770</sup>.forEach(callback)

Iterates over all values in the element's states set<sup>p770</sup> by calling *callback* once for each value.

# internals.states<sup>p770</sup>.size

Returns the number of values in the element's states set<sup>p770</sup>.

Each <u>custom element<sup>p754</sup></u> has a **states set**, which is a <u>CustomStateSet<sup>p770</sup></u>, initially empty.

```
LDL [Exposed=Window]
interface CustomStateSet {
   setlike<DOMString>;
};
```

The **states** getter steps are to return this's target element<sup>p766</sup>'s states set<sup>p770</sup>.

#### Example

The <u>states set<sup>p770</sup></u> can expose boolean states represented by existence/non-existence of string values. If an author wants to expose a state which can have three values, it can be converted to three exclusive boolean states. For example, a state called readyState with "loading", "interactive", and "complete" values can be mapped to three exclusive boolean states, "loading", "interactive", and "complete":

```
// Change the readyState from anything to "complete".
this._readyState = "complete";
this._internals.states.delete("loading");
this._internals.states.delete("interactive");
this. internals.states.add("complete");
```

# 4.14 Common idioms without dedicated elements §p77

# 4.14.1 Breadcrumb navigation §p77

This specification does not provide a machine-readable way of describing breadcrumb navigation menus. Authors are encouraged to just use a series of links in a paragraph. The  $nav^{p200}$  element can be used to mark the section containing these paragraphs as being navigation blocks.

#### Example

In the following example, the current page can be reached via two paths.

```
<nav><a href="/">Main</a> ><a href="/products/">Products</a> ><a href="/products/dishwashers/">Dishwashers</a> ><a href="/">Main</a> ><a href="/">Main</a> ><a href="/">Second hand</a> >
```

# 4.14.2 Tag clouds § P77

This specification does not define any markup specifically for marking up lists of keywords that apply to a group of pages (also known as *tag clouds*). In general, authors are encouraged to either mark up such lists using  $ul^{p236}$  elements with explicit inline counts that are then hidden and turned into a presentational effect using a style sheet, or to use SVG.

### Example

Here, three tags are included in a short tag cloud:

```
<style>
.tag-cloud > li > span { display: none; }
.tag-cloud > li { display: inline; }
.tag-cloud-1 { font-size: 0.7em; }
.tag-cloud-2 { font-size: 0.9em; }
.tag-cloud-3 { font-size: 1.1em; }
.tag-cloud-4 { font-size: 1.3em; }
.tag-cloud-5 { font-size: 1.5em; }
@media speech {
 .tag-cloud > li > span { display:inline }
}
</style>
. . .
<a title="28 instances" href="/t/apple">apple</a> <span>(popular)</span>
<a title="6 instances" href="/t/kiwi">kiwi</a> <span>(rare)</span>
<a title="41 instances" href="/t/pear">pear</a> <span>(very
popular)</span>
```

The actual frequency of each tag is given using the <u>title<sup>p155</sup></u> attribute. A CSS style sheet is provided to convert the markup into a cloud of differently-sized words, but for user agents that do not support CSS or are not visual, the markup contains annotations like "(popular)" or "(rare)" to categorize the various tags by frequency, thus enabling all users to benefit from the information.

The  $\underline{ul}^{p236}$  element is used (rather than  $\underline{ol}^{p235}$ ) because the order is not particularly important: while the list is in fact ordered alphabetically, it would convey the same information if ordered by, say, the length of the tag.

The  $tag^{p330}$  rel<sup>p300</sup>-keyword is not used on these  $a^{p254}$  elements because they do not represent tags that apply to the page itself; they are just part of an index listing the tags themselves.

# 4.14.3 Conversations §p77

This specification does not define a specific element for marking up conversations, meeting minutes, chat transcripts, dialogues in screenplays, instant message logs, and other situations where different players take turns in discourse.

Instead, authors are encouraged to mark up conversations using  $p^{p226}$  elements and punctuation. Authors who need to mark the speaker for styling purposes are encouraged to use span<sup>p295</sup> or  $b^{p289}$ . Paragraphs with their text wrapped in the  $i^{p288}$  element can be used for marking up stage directions.

### Example

This example demonstrates this using an extract from Abbot and Costello's famous sketch, Who's on first:

```
Costello: Look, you gotta first baseman?
Abbott: Certainly.
Costello: Who's playing first?
Abbott: That's right.
Costello becomes exasperated.
Costello: When you pay off the first baseman every month, who gets the money?
Abbott: Every dollar of it.
```

# Example

The following extract shows how an IM conversation log could be marked up, using the  $data^{p275}$  element to provide Unix timestamps for each line. Note that the timestamps are provided in a format that the time $^{p276}$  element does not support, so the  $data^{p275}$  element is used instead (namely, Unix time\_t timestamps). Had the author wished to mark up the data using one of the date and time formats supported by the time $^{p276}$  element, that element could have been used instead of  $data^{p275}$ . This could be advantageous as it would allow data analysis tools to detect the timestamps unambiguously, without coordination with the page author.

```
<data value="1319898155">14:22</data> <b>egof</b> I'm not that nerdy, I've only seen 30% of the
star trek episodes
 <data value="1319898192">14:23</data> <b>kaj</b> if you know what percentage of the star trek
episodes you have seen, you are inarguably nerdy
 <data value="1319898200">14:23</data> <b>egof</b> it's unarguably
 <data value="1319898228">14:23</data> <b>egof</b> it's unarguably
 <data value="1319898228">14:23</data> <b>egof</b> it's unarguably
 <data value="1319898228">14:23</data> <i>* kaj blinks</i>
 <data value="1319898260">14:24</data> <b>kaj</b> you are not helping your case
```

#### Example

HTML does not have a good way to mark up graphs, so descriptions of interactive conversations from games are more difficult to mark up. This example shows one possible convention using  $dl^{p241}$  elements to list the possible responses at each point in the conversation. Another option to consider is describing the conversation in the form of a DOT file, and outputting the result as an SVG image to place in the document. [DOT]<sup>p1458</sup>

```
> Next, you meet a fisher. You can say one of several greetings:
<dl>
<dt> "Hello there!"
< dd >
  She responds with "Hello, how may I help you?"; you can respond with:
 <dl>
  <dt> "I would like to buy a fish."
  <dd>  She sells you a fish and the conversation finishes.
  <dt> "Can I borrow your boat?"
   < bb >
    She is surprised and asks "What are you offering in return?".
   <dl>
    <dt> "Five gold." (if you have enough)
    <dt> "Ten gold." (if you have enough)
    <dt> "Fifteen gold." (if you have enough)
    <\!\!dd\!\!> <\!\!p\!\!> She lends you her boat. The conversation ends.
    <dt> "A fish." (if you have one)
    <dt> "A newspaper." (if you have one)
    <dt> "A pebble." (if you have one)
    <dd>  "No thanks", she replies. Your conversation options
    at this point are the same as they were after asking to borrow
    her boat, minus any options you've suggested before.
   </dl>
  </dd>
 </dl>
</dd>
<dt> "Vote for me in the next election!"
<dd>  She turns away. The conversation finishes.
```

```
<dt> "Madam, are you aware that your fish are running away?"
<dd>
 She looks at you skeptically and says "Fish cannot run, miss".
<dl>
<dt> "You got me!"
<dd> <q> The fisher sighs and the conversation ends.
<dt> "Only kidding."
<dd> <q> "Good one!" she retorts. Your conversation options at this
point are the same as those following "Hello there!" above.
<dt> "Oh, then what are they doing?"
<dd> <q> She looks at her fish, giving you an opportunity to steal
her boat, which you do. The conversation ends.
</dl>
```

# Example

In some games, conversations are simpler: each character merely has a fixed set of lines that they say. In this example, a game FAQ/walkthrough lists some of the known possible responses for each character:

```
<section>
<h1>Dialogue</h1>
<small>Some characters repeat their lines in order each time you interact
with them, others randomly pick from amongst their lines. Those who respond in
order have numbered entries in the lists below.</small>
<h2>The Shopkeeper</h2>
How may I help you?
 Fresh apples!
 A loaf of bread for madam?
<h2>The pilot</h2>
Before the accident:
I'm about to fly out, sorry!
 Sorry, I'm just waiting for flight clearance and then I'll be off!
After the accident:
<01>
 I'm about to fly out, sorry!
 >0k, I'm not leaving right now, my plane is being cleaned.
 >0k, it's not being cleaned, it needs a minor repair first.
 >0k, ok, stop bothering me! Truth is, I had a crash.
<h2>Clan Leader</h2>
During the first clan meeting:
< 11 >
 Hey, have you seen my daughter? I bet she's up to something nefarious again...
 Nice weather we're having today, eh?
 The name is Bailey, Jeff Bailey. How can I help you today?
 A glass of water? Fresh from the well!
After the earthquake:
<01>
 Everyone is safe in the shelter, we just have to put out the fire!
 I'll go and tell the fire brigade, you keep hosing it down!
</section>
```

# 4.14.4 Footnotes § **P77**

HTML does not have a dedicated mechanism for marking up footnotes. Here are the suggested alternatives.

For short inline annotations, the <u>title<sup>p155</sup></u> attribute could be used.

### Example

In this example, two parts of a dialogue are annotated with footnote-like content using the title<sup>155</sup> attribute.

```
<b>Customer</b>: Hello! I wish to register a complaint. Hello. Miss?
 <b>Shopkeeper</b>: <span title="Colloquial pronunciation of 'What do you'"
>Watcha</span> mean, miss?
 <b>Customer</b>: Uh, I'm sorry, I have a cold. I wish to make a complaint.
 <b>Shopkeeper</b>: Sorry, <span title="This is, of course, a lie.">we're
closing for lunch</span>.
```

### Note

Unfortunately, relying on the title<sup>p155</sup> attribute is currently discouraged as many user agents do not expose the attribute in an accessible manner as required by this specification (e.g. requiring a pointing device such as a mouse to cause a tooltip to appear, which excludes keyboard-only users and touch-only users, such as anyone with a modern phone or tablet).

# Note

If the title<sup>p155</sup> attribute is used, CSS can be used to draw the reader's attention to the elements with the attribute.

#### Example

For example, the following CSS places a dashed line below elements that have a <u>title<sup>p155</sup></u> attribute.

```
(CSS [title] { border-bottom: thin dashed; }
```

For longer annotations, the  $a^{p254}$  element should be used, pointing to an element later in the document. The convention is that the contents of the link be a number in square brackets.

### Example

In this example, a footnote in the dialogue links to a paragraph below the dialogue. The paragraph then reciprocally links back to the dialogue, allowing the user to return to the location of the footnote.

```
 Announcer: Number 16: The <i>hand</i>.
 Interviewer: Good evening. I have with me in the studio tonight
Mr Norman St John Polevaulter, who for the past few years has been
contradicting people. Mr Polevaulter, why <em>do</em> you
contradict people?
 Norman: I don't. <sup><a href="#fn1" id="r1">[1]</a></sup>
 Interviewer: You told me you did!
...
<section>
<a href="#r1">[1]</a> This is, naturally, a lie,
but paradoxically if it were true he could not say so without
contradicting the interviewer and thus making it false.
</section>
```

For side notes, longer annotations that apply to entire sections of the text rather than just specific words or sentences, the <u>aside<sup>p211</sup></u> element should be used.

### Example

In this example, a sidebar is given after a dialogue, giving it some context.

```
 <span class="speaker">Customer</span>: I will not buy this record, it is scratched.
 <span class="speaker">Shopkeeper</span>: I'm sorry?
 <span class="speaker">Customer</span>: I will not buy this record, it is scratched.
 <span class="speaker">Shopkeeper</span>: No no no, this's'a tobacconist's.
<aside>
In 1970, the British Empire lay in ruins, and foreign
nationalists frequented the streets – many of them Hungarians
(not the streets – the foreign nationals). Sadly, Alexander
Yalt has been publishing incompetently-written phrase books.
</aside>
```

For figures or tables, footnotes can be included in the relevant <u>figcaption<sup>p249</sup></u> or <u>caption<sup>p482</sup></u> element, or in surrounding prose.

# Example

In this example, a table has cells with footnotes that are given in prose. A <u>figure p246</u> element is used to give a single legend to the combination of the table and its footnotes.

```
<figure>
<figcaption>Table 1. Alternative activities for knights.</figcaption>
<tr>
 > Activity
 > Location
 > Cost
 Dance
 > Wherever possible
  f0<sup><a href="#fn1">1</a></sup>
  Routines, chorus scenes<sup><a href="#fn2">2</a></sup>
  Undisclosed
  Undisclosed
 <tr>
  Dining<sup><a href="#fn3">3</a></sup>
  Camelot
   Cost of ham, jam, and spam<sup><a href="#fn4">4</a></sup>
1. Assumed.
2. Footwork impeccable.
3. Quality described as "well".
4. A lot.
</figure>
```

# 4.15 Disabled elements §p77

An element is said to be **actually disabled** if it is one of the following:

- a <u>button<sup>p561</sup></u> element that is <u>disabled<sup>p597</sup></u>
- an <u>input<sup>p517</sup></u> element that is <u>disabled<sup>p597</sup></u>
- a <u>select <sup>p564</sup></u> element that is <u>disabled <sup>p597</sup></u>
- a <u>textarea<sup>p575</sup></u> element that is <u>disabled<sup>p597</sup></u>

- an <u>optgroup<sup>p571</sup></u> element that has a <u>disabled<sup>p572</sup></u> attribute
- an <u>option<sup>p572</sup></u> element that is <u>disabled<sup>p573</sup></u>
- a <u>fieldset<sup>p589</sup></u> element that is a <u>disabled fieldset<sup>p590</sup></u>
- a <u>form-associated custom element<sup>p755</sup></u> that is <u>disabled<sup>p597</sup></u>

# Note

This definition is used to determine what elements are <u>focusable<sup>p831</sup></u> and which elements match the <u>:enabled<sup>p779</sup></u> and <u>:disabled<sup>p779</sup></u> pseudo classes.

# 4.16 Matching HTML elements using selectors and CSS §P77

# 4.16.1 Case-sensitivity of the CSS 'attr()' function Sp77

*CSS Values and Units* leaves the case-sensitivity of attribute names for the purpose of the <u>'attr()'</u> function to be defined by the host language. [CSSVALUES]<sup>p1457</sup>

When comparing the attribute name part of a CSS <u>'attr()'</u> function to the names of namespace-less attributes on <u>HTML elements</u><sup>p45</sup> in <u>HTML documents</u>, the name part of the CSS <u>'attr()'</u> function must first be <u>converted to ASCII lowercase</u>. The same function when compared to other attributes must be compared according to its original case. In both cases, to match the values must be <u>identical to</u> each other (and therefore the comparison is case sensitive).

### Note

This is the same as comparing the name part of a CSS attribute selector, specified in the next section.

## 4.16.2 Case-sensitivity of selectors §p77

*Selectors* leaves the case-sensitivity of element names, attribute names, and attribute values to be defined by the host language. [SELECTORS]<sup>p1462</sup>

When comparing a CSS element <u>type selector</u> to the names of <u>HTML elements</u><sup>p45</sup> in <u>HTML documents</u>, the CSS element <u>type selector</u> must first be <u>converted to ASCII lowercase</u>. The same selector when compared to other elements must be compared according to its original case. In both cases, to match the values must be <u>identical to</u> each other (and therefore the comparison is case sensitive).</sup>

When comparing the name part of a CSS <u>attribute selector</u> to the names of attributes on <u>HTML elements<sup>p45</sup></u> in <u>HTML documents</u>, the name part of the CSS <u>attribute selector</u> must first be <u>converted to ASCII lowercase</u>. The same selector when compared to other attributes must be compared according to its original case. In both cases, the comparison is case-sensitive.

<u>Attribute selectors</u> on an <u>HTML element<sup>p45</sup></u> in an <u>HTML document</u> must treat the *values* of attributes with the following names as <u>ASCII</u> case-insensitive:

- accept
- accept-charset
- align
- alink
- axisbgcolor
- charset
- checked
- clear
- codetype
- color
- compact
- declaredefer
- dere
   dir
- direction
- disabled
- enctype
- face
- frame

- hreflang
- http-equiv
- lang
- language
- link
- media
- method
- multiple
- nohref
  noresiz
- noresizenoshade
- nowrap
- readonly
- rel
- rev
- rules
- scope
- scrolling
- selected
  shape
- shapetarget
- targe
   text
- type
- valign
- valuetype
- valuetype
   vlink

## Example

For example, the selector [bgcolor="#ffffff"] will match any HTML element with a bgcolor attribute with values including #ffffff, #FFFFFF and #fffFFF. This happens even if bgcolor has no effect for a given element (e.g.,  $div^{p253}$ ).

The selector [type=a s] will match any HTML element with a type attribute whose value is a, but not whose value is A, due to the s flag.

All other attribute values and everything else must be treated as entirely identical to each other for the purposes of selector matching. This includes:

- IDs and classes in no-quirks mode and limited-quirks mode
- the names of elements not in the HTML namespace
- the names of <u>HTML elements<sup>p45</sup></u> in <u>XML documents</u>
- the names of attributes of elements not in the HTML namespace
- the names of attributes of <u>HTML elements<sup>p45</sup></u> in <u>XML documents</u>
- · the names of attributes that themselves have namespaces

# Note

Selectors defines that ID and class selectors (such as #foo and .bar), when matched against elements in documents that are in *quirks mode*, will be matched in an <u>ASCII case-insensitive</u> manner. However, this does not apply for attribute selectors with "id" or "class" as the name part. The selector [class="foobar"] will treat its value as case-sensitive even in *quirks mode*.

# 4.16.3 Pseudo-classes §p77

There are a number of dynamic selectors that can be used with HTML. This section defines when these selectors match HTML elements. [SELECTORS]<sup>p1462</sup> [CSSUI]<sup>p1457</sup>

# :defined

The <u>:defined prine</u> pseudo-class must match any element that is <u>defined</u>.

# :link

# :visited

All  $a^{p254}$  elements that have an href<sup>p299</sup> attribute, and all area<sup>p468</sup> elements that have an href<sup>p299</sup> attribute, must match one of :link<sup>p777</sup> and :visited<sup>p777</sup>.

Other specifications might apply more specific rules regarding how these elements are to match these <u>pseudo-classes</u>, to mitigate some privacy concerns that apply with straightforward implementations of this requirement.

#### :active

The <u>:active<sup>p778</sup> pseudo-class</u> is defined to match an element "while an element is **being activated** by the user".

To determine whether a particular element is *being activated*<sup>p778</sup> for the purposes of defining the <u>active</u><sup>p778</sup> pseudo-class only, an HTML user agent must use the first relevant entry in the following list.

# If the element is a **button**<sup>p561</sup> element

If the element is an input<sup>p517</sup> element whose type<sup>p519</sup> attribute is in the Submit Button<sup>p542</sup>, Image Button<sup>p543</sup>, Reset Button<sup>p545</sup>, or Button<sup>p545</sup> state

# If the element is an $a^{p254}$ element that has an <u>href<sup>p299</sup></u> attribute

If the element is an area<sup>p468</sup> element that has an href<sup>p299</sup> attribute

### If the element is <u>focusable<sup>p831</sup></u>

The element is *being activated*<sup>p778</sup> if it is in a formal activation state<sup>p778</sup>.

### Example

For example, if the user is using a keyboard to push a <u>button<sup>p561</sup></u> element by pressing the space bar, the element would match this <u>pseudo-class</u> in between the time that the element received the <u>keydown</u> event and the time the element received the <u>keyup</u> event.

### If the element is being actively pointed at p778

The element is *being activated*<sup>p778</sup>.

An element is said to be **in a formal activation state** between the time the user begins to indicate an intent to trigger the element's <u>activation behavior</u> and either the time the user stops indicating an intent to trigger the element's <u>activation behavior</u>, or the time the element's <u>activation behavior</u> has finished running, which ever comes first.

An element is said to be **being actively pointed at** while the user indicates the element using a pointing device while that pointing device is in the "down" state (e.g. for a mouse, between the time the mouse button is pressed and the time it is depressed; for a finger in a multitouch environment, while the finger is touching the display surface).

### Note

Per the definition in Selectors, <u>:active<sup>p778</sup></u> also matches <u>flat tree</u> ancestors of elements that are <u>being activated <sup>p778</sup></u>. [SELECTORS]<sup>p1462</sup>

Additionally, any element that is the <u>labeled control<sup>p515</sup></u> of a <u>label<sup>p514</sup></u> element that is currently matching <u>:active<sup>p778</sup></u>, also matches <u>:active<sup>p778</sup></u>. (But, it does not count as being <u>being activated<sup>p778</sup></u>.)

#### :hover

The :hover<sup>p778</sup> pseudo-class is defined to match an element "while the user **designates** an element with a pointing device". For the purposes of defining the :hover<sup>p778</sup> pseudo-class only, an HTML user agent must consider an element as being one that the user designates<sup>p778</sup> if it is an element that the user indicates using a pointing device.

#### Note

Per the definition in Selectors, :hover<sup>p778</sup> also matches <u>flat tree</u> ancestors of elements that are <u>designated <sup>p778</sup></u>. [SELECTORS]<sup>p1462</sup></u></sup>

Additionally, any element that is the <u>labeled control<sup>p515</sup></u> of a <u>label<sup>p514</sup></u> element that is currently matching :<u>hover<sup>p778</sup></u>, also matches :<u>hover<sup>p778</sup></u>. (But, it does not count as being <u>designated<sup>p778</sup></u>.)

#### Example

Consider in particular a fragment such as:

<label for=c> <input id=a> </label> <span id=b> <input id=c> </span>

If the user designates the element with ID "a" with their pointing device, then the  $p^{p226}$  element (and all its ancestors not shown in the snippet above), the label<sup>p514</sup> element, the element with ID "a", and the element with ID "c" will match the :hover<sup>p778</sup>

pseudo-class. The element with ID "a" matches it by being designated<sup>p778</sup>; the label<sup>p514</sup> and p<sup>p226</sup> elements match it because of the condition in Selectors about flat tree ancestors; and the element with ID "c" matches it through the additional condition above on labeled controls<sup>p515</sup> (i.e., its label<sup>p514</sup> element matches :hover<sup>p778</sup>). However, the element with ID "b" does not match :hover<sup>p778</sup>: its flat tree descendant is not designated, even though that flat tree descendant matches :hover<sup>p778</sup>. : focus For the purposes of the CSS : focus property pseudo-class, an element has the focus when: it is not itself a <u>navigable container<sup>p981</sup></u>; and • any of the following are true: • it is one of the elements listed in the <u>current focus chain of the top-level traversable p830</u>; or • its shadow root shadowRoot is not null and shadowRoot is the root of at least one element that has the focus<sup>p779</sup>. :target For the purposes of the CSS :target<sup>p779</sup> pseudo-class, the Document<sup>p128</sup>'s target elements are a list containing the Document<sup>p128</sup>'s target element<sup>p1043</sup>, if it is not null, or containing no elements, if it is. [SELECTORS]<sup>p1462</sup> :popover-open The <u>:popover-open<sup>p779</sup> pseudo-class</u> is defined to match any <u>HTML element<sup>p45</sup></u> whose <u>popover<sup>p878</sup></u> attribute is not in the <u>no popover</u> state<sup>p880</sup> and whose popover visibility state<sup>p880</sup> is showing<sup>p880</sup>. :enabled The :enabled<sup>p779</sup> pseudo-class must match any button<sup>p561</sup>, input<sup>p517</sup>, select<sup>p564</sup>, textarea<sup>p575</sup>, optgroup<sup>p571</sup>, option<sup>p572</sup>, fieldset<sup>p589</sup> element, or form-associated custom element<sup>p755</sup> that is not actually disabled<sup>p775</sup>. :disabled The <u>:disabled<sup>p779</sup> pseudo-class</u> must match any element that is <u>actually disabled<sup>p775</sup></u>. : checked The :checked<sup>6779</sup> pseudo-class must match any element falling into one of the following categories: • input<sup>p517</sup> elements whose type<sup>p519</sup> attribute is in the <u>Checkbox<sup>p538</sup></u> state and whose <u>checkedness<sup>p593</sup></u> state is true input<sup>p517</sup> elements whose type<sup>p519</sup> attribute is in the Radio Button<sup>p539</sup> state and whose checkedness<sup>p593</sup> state is true

• option<sup>p572</sup> elements whose <u>selectedness<sup>p574</sup></u> is true

## :indeterminate

The <u>:indeterminate<sup>p779</sup> pseudo-class</u> must match any element falling into one of the following categories:

- input<sup>p517</sup> elements whose type<sup>p519</sup> attribute is in the Checkbox<sup>p538</sup> state and whose indeterminate<sup>p523</sup> IDL attribute is set to true
- input<sup>p517</sup> elements whose type<sup>p519</sup> attribute is in the <u>Radio Button<sup>p539</sup></u> state and whose <u>radio button group<sup>p539</sup></u> contains no <u>input<sup>p517</sup></u> elements whose <u>checkedness<sup>p593</sup></u> state is true.
- progress<sup>p582</sup> elements with no value<sup>p583</sup> content attribute

# :default

The <u>:default<sup>p779</sup> pseudo-class</u> must match any element falling into one of the following categories:

- <u>Submit buttons<sup>p510</sup></u> that are <u>default buttons<sup>p624</sup></u> of their <u>form owner<sup>p593</sup></u>.
- $input^{p517}$  elements to which the <u>checked p521</u> attribute applies and that have a <u>checked p521</u> attribute
- <u>option</u><sup>p572</sup> elements that have a <u>selected</u><sup>p573</sup> attribute

# :placeholder-shown

The <u>:placeholder-shown<sup>p779</sup> pseudo-class</u> must match any element falling into one of the following categories:

- <u>input<sup>p517</sup></u> elements that have a <u>placeholder<sup>p555</sup></u> attribute whose value is currently being presented to the user
- textarea<sup>p575</sup> elements that have a placeholder<sup>p578</sup> attribute whose value is currently being presented to the user

### :valid

The <u>:valid predo-class</u> must match any element falling into one of the following categories:

- elements that are candidates for constraint validation<sup>p617</sup> and that satisfy their constraints<sup>p619</sup>
- form<sup>p510</sup> elements that are not the form owner<sup>p593</sup> of any elements that themselves are candidates for constraint validation<sup>p617</sup> but do not satisfy their constraints<sup>p619</sup>
- <u>fieldset<sup>p589</sup></u> elements that have no descendant elements that themselves are <u>candidates for constraint validation<sup>p617</sup></u> but do not <u>satisfy their constraints<sup>p619</sup></u>

### :invalid

The <u>:invalid prediction</u> pseudo-class must match any element falling into one of the following categories:

- elements that are <u>candidates for constraint validation<sup>p617</sup></u> but that do not <u>satisfy their constraints<sup>p619</sup></u>
- <u>form<sup>p510</sup></u> elements that are the <u>form owner<sup>p593</sup></u> of one or more elements that themselves are <u>candidates for constraint</u> validation<sup>p617</sup> but do not <u>satisfy their constraints<sup>p619</sup></u>
- <u>fieldset<sup>p589</sup></u> elements that have of one or more descendant elements that themselves are <u>candidates for constraint</u> validation<sup>p617</sup> but do not <u>satisfy their constraints<sup>p619</sup></u>

### :user-valid

The <u>:user-valid<sup>p780</sup></u> pseudo-class must match <u>input<sup>p517</sup></u>, <u>textarea<sup>p575</sup></u>, and <u>select<sup>p564</sup></u> elements whose <u>user validity<sup>p593</sup></u> is true, are <u>candidates for constraint validation<sup>p617</sup></u>, and that <u>satisfy their constraints<sup>p619</sup></u>.

### :user-invalid

The <u>:user-invalid<sup>p780</sup></u> pseudo-class must match <u>input<sup>p517</sup></u>, <u>textarea<sup>p575</sup></u>, and <u>select<sup>p564</sup></u> elements whose <u>user validity<sup>p593</sup></u> is true, are <u>candidates for constraint validation<sup>p617</sup></u> but do not satisfy their constraints<sup>p619</sup>.

### :in-range

The <u>:in-range<sup>p780</sup></u> pseudo-class must match all elements that are <u>candidates for constraint validation<sup>p617</sup></u>, <u>have range</u> limitations<sup>p551</sup>, and that are neither <u>suffering from an underflow<sup>p618</sup></u> nor <u>suffering from an overflow<sup>p618</sup></u>.

### :out-of-range

The <u>:out-of-range<sup>p780</sup></u> pseudo-class must match all elements that are <u>candidates for constraint validation<sup>p617</sup></u>, have range limitations<sup>p551</sup>, and that are either <u>suffering from an underflow<sup>p618</sup></u> or <u>suffering from an overflow<sup>p618</sup></u>.

#### :required

The :required<sup>p780</sup> pseudo-class must match any element falling into one of the following categories:

- <u>input <sup>p517</sup></u> elements that are <u>required <sup>p548</sup></u>
- <u>select<sup>p564</sup></u> elements that have a <u>required<sup>p565</sup></u> attribute
- <u>textarea<sup>p575</sup></u> elements that have a <u>required<sup>p578</sup></u> attribute

#### :optional

The :optional<sup>p780</sup> pseudo-class must match any element falling into one of the following categories:

- input<sup>p517</sup> elements to which the <u>required<sup>p548</sup></u> attribute applies that are not <u>required<sup>p548</sup></u>
- <u>select<sup>p564</sup></u> elements that do not have a <u>required<sup>p565</sup></u> attribute
- textarea<sup>p575</sup> elements that do not have a required<sup>p578</sup> attribute

## :autofill

# :-webkit-autofill

The <u>:autofill<sup>p780</sup></u> and <u>:-webkit-autofill<sup>p780</sup> pseudo-classes</u> must match <u>input<sup>p517</sup></u> elements which have been autofilled by user agent. These pseudo-classes must stop matching if the user edits the autofilled field.

### Note

One way such autofilling might happen is via the autocomplete<sup>p600</sup> attribute, but user agents could autofill even without that attribute being involved.

#### :read-only

#### :read-write

The <u>:read-write<sup>p781</sup> pseudo-class</u> must match any element falling into one of the following categories, which for the purposes of Selectors are thus considered *user-alterable*: [SELECTORS]<sup>p1462</sup>

- input<sup>p517</sup> elements to which the <u>readonly<sup>p547</sup></u> attribute applies, and that are <u>mutable<sup>p593</sup></u> (i.e. that do not have the <u>readonly<sup>p547</sup></u> attribute specified and that are not <u>disabled<sup>p597</sup></u>)
- textarea<sup>p575</sup> elements that do not have a readonly<sup>p576</sup> attribute, and that are not disabled<sup>p597</sup>
- elements that are editing hosts<sup>p849</sup> or editable and are neither input<sup>p517</sup> elements nor textarea<sup>p575</sup> elements

The <u>:read-only<sup>p781</sup> pseudo-class</u> must match all other <u>HTML elements<sup>p45</sup></u>.

#### :modal

The <u>:modal<sup>p781</sup> pseudo-class</u> must match any element falling into one of the following categories:

- <u>dialog<sup>p642</sup></u> elements whose <u>is modal<sup>p647</sup></u> flag is true
- elements whose fullscreen flag is true

### :dir(ltr)

The :dir(ltr)<sup>p781</sup> pseudo-class must match all elements whose directionality<sup>p158</sup> is 'ltr<sup>p158</sup>'.

#### :dir(rtl)

The :dir(rtl)<sup>p781</sup> pseudo-class must match all elements whose directionality<sup>p158</sup> is 'rtl<sup>p158</sup>'.

### Custom state pseudo-class

The <u>:state(identifier)<sup>p781</sup></u> pseudo-class must match all <u>custom element<sup>p754</sup></u>s whose <u>states set<sup>p770</sup></u>'s <u>set entries</u> contains identifier.

#### :playing

The <u>:playing predectars</u> must match all <u>media elements predectars</u> whose <u>paused predectars</u> attribute is false.

### :paused

The <u>:paused <sup>p781</sup> pseudo-class</u> must match all <u>media elements <sup>p411</sup></u> whose <u>paused <sup>p432</sup></u> attribute is true.

#### :seeking

The <u>seeking<sup>p781</sup> pseudo-class</u> must match all <u>media elements<sup>p411</sup></u> whose <u>seeking<sup>p439</sup></u> attribute is true.

### :buffering

The <u>:buffering<sup>p781</sup> pseudo-class</u> must match all <u>media elements<sup>p411</sup></u> whose <u>paused<sup>p432</sup></u> attribute is false, <u>networkState<sup>p415</sup></u> attribute is <u>NETWORK\_LOADING<sup>p415</sup></u>, and ready state is <u>HAVE\_CURRENT\_DATA<sup>p430</sup></u> or less.

#### :stalled

The :stalled<sup>p781</sup> pseudo-class must match all media elements<sup>p411</sup> that match the :buffering<sup>p781</sup> pseudo-class and whose is currently stalled <sup>p416</sup> is true.

#### :muted

The <u>:muted<sup>p781</sup></u> pseudo-class must match all <u>media elements<sup>p411</sup></u> that are <u>muted<sup>p461</sup></u>.

#### :volume-locked

The <u>:volume-locked<sup>p781</sup></u> pseudo-class must match all <u>media elements<sup>p411</sup></u> when the user agent's <u>volume locked<sup>p461</sup></u> is true.

# Note

This specification does not define when an element matches the :lang() dynamic <u>pseudo-class</u>, as it is defined in sufficient detail in a language-agnostic fashion in Selectors. [SELECTORS]<sup>p1462</sup>



# ----

# **5.1.1 Overview** §<sup>p78</sup><sub>2</sub>

This section is non-normative.

Sometimes, it is desirable to annotate content with specific machine-readable labels, e.g. to allow generic scripts to provide services that are customized to the page, or to enable content from a variety of cooperating authors to be processed by a single script in a consistent manner.

For this purpose, authors can use the microdata features described in this section. Microdata allows nested groups of name-value pairs to be added to documents, in parallel with the existing content.

# 5.1.2 The basic syntax $S^{p78}$

This section is non-normative.

At a high level, microdata consists of a group of name-value pairs. The groups are called <u>items<sup>p787</sup></u>, and each name-value pair is a property. Items and properties are represented by regular elements.

To create an item, the <u>itemscope<sup>p787</sup></u> attribute is used.

To add a property to an item, the <u>itemprop<sup>p789</sup></u> attribute is used on one of the <u>item's<sup>p787</sup></u> descendants.

### Example

Here there are two items, each of which has the property "name":

```
<div itemscope>
  My name is <span itemprop="name">Elizabeth</span>.
  </div>
```

```
<div itemscope>
My name is <span itemprop="name">Daniel</span>.
</div>
```

Markup without the microdata-related attributes does not have any effect on the microdata model.

## Example

These two examples are exactly equivalent, at a microdata level, as the previous two examples respectively:

```
<div itemscope>
Approx < </pre>
```

Properties generally have values that are strings.

#### Example

Here the item has three properties:

```
<div itemscope>
My name is <span itemprop="name">Neil</span>.
My band is called <span itemprop="band">Four Parts Water</span>.
I am <span itemprop="nationality">British</span>.
</div>
```

When a string value is a <u>URL</u>, it is expressed using the  $a^{p254}$  element and its <u>href</u><sup>p299</sup> attribute, the <u>img</u><sup>p343</sup> element and its <u>src</u><sup>p344</sup> attribute, or other elements that link to or embed external resources.

### Example

In this example, the item has one property, "image", whose value is a URL:

```
<div itemscope>
  <img itemprop="image" src="google-logo.png" alt="Google">
  </div>
```

When a string value is in some machine-readable format unsuitable for human consumption, it is expressed using the <u>value<sup>p275</sup></u> attribute of the <u>data<sup>p275</sup></u> element, with the human-readable version given in the element's contents.

### Example

Here, there is an item with a property whose value is a product ID. The ID is not human-friendly, so the product's name is used the human-visible text instead of the ID.

```
<hl itemscope>
<data itemprop="product-id" value="9678A0U879">The Instigator 2000</data>
</hl>
```

For numeric data, the meter<sup>p584</sup> element and its <u>value<sup>p585</sup></u> attribute can be used instead.

### Example

Here a rating is given using a meter<sup>p584</sup> element.

```
<div itemscope itemtype="http://schema.org/Product">
    <span itemprop="name">Panasonic White 60L Refrigerator</span>
    <img src="panasonic-fridge-60l-white.jpg" alt="">
        <div itemprop="aggregateRating"
            itemscope itemtype="http://schema.org/AggregateRating">
            cliv itemprop="ratingValue" min=0 value=3.5 max=5>Rated 3.5/5</meter>
            (based on <span itemprop="reviewCount">11</span> customer reviews)
            </div>
        </div>
    <//div>
```

Similarly, for date- and time-related data, the time p276 element and its datetime p277 attribute can be used instead.

# Example

In this example, the item has one property, "birthday", whose value is a date:

```
<div itemscope>
I was born on <time itemprop="birthday" datetime="2009-05-10">May 10th 2009</time>.
</div>
```

Properties can also themselves be groups of name-value pairs, by putting the <u>itemscope<sup>p787</sup></u> attribute on the element that declares the property.

Items that are not part of others are called top-level microdata items<sup>p792</sup>.

#### Example

In this example, the outer item represents a person, and the inner one represents a band:

```
<div itemscope>
Name: <span itemprop="name">Amanda</span>
Band: <span itemprop="band" itemscope> <span itemprop="name">Jazz Band</span> (<span
itemprop="size">12</span> players)</span>
</div>
```

The outer item here has two properties, "name" and "band". The "name" is "Amanda", and the "band" is an item in its own right, with two properties, "name" and "size". The "name" of the band is "Jazz Band", and the "size" is "12".

The outer item in this example is a top-level microdata item.

Properties that are not descendants of the element with the <u>itemscope<sup>p787</sup></u> attribute can be associated with the <u>item<sup>p787</sup></u> using the <u>itemref<sup>p788</sup></u> attribute. This attribute takes a list of IDs of elements to crawl in addition to crawling the children of the element with the <u>itemscope<sup>p787</sup></u> attribute.

#### Example

This example is the same as the previous one, but all the properties are separated from their items<sup>p787</sup>:

```
<div itemscope id="amanda" itemref="a b"></div>
Name: <span itemprop="name">Amanda</span>
<div id="b" itemprop="band" itemscope itemref="c"></div>
<div id="c">
Band: <span itemprop="name">Jazz Band</span>
Size: <span itemprop="size">12</span> players
</div>
```

This gives the same result as the previous example. The first item has two properties, "name", set to "Amanda", and "band", set to another item. That second item has two further properties, "name", set to "Jazz Band", and "size", set to "12".

An item<sup>p787</sup> can have multiple properties with the same name and different values.

### Example

This example describes an ice cream, with two flavors:

```
<div itemscope>
Flavors in my favorite ice cream:

itemprop="flavor">Lemon sorbet
Apricot sorbet

</div>
```

This thus results in an item with two properties, both "flavor", having the values "Lemon sorbet" and "Apricot sorbet".

An element introducing a property can also introduce multiple properties at once, to avoid duplication when some of the properties have the same value.

#### Example

Here we see an item with two properties, "favorite-color" and "favorite-fruit", both set to the value "orange":

```
<div itemscope>
  <span itemprop="favorite-color favorite-fruit">orange</span>
  </div>
```

It's important to note that there is no relationship between the microdata and the content of the document where the microdata is marked up.

### Example

There is no semantic difference, for instance, between the following two examples:

```
<figure>
<img src="castle.jpeg">
<figcaption><span itemscope><span itemprop="name">The Castle</span></span> (1986)</figcaption>
</figure>
<span itemscope><meta itemprop="name" content="The Castle"></span>
<figure>
<img src="castle.jpeg">
<figcaption>The Castle (1986)</figcaption>
</figure>
```

Both have a figure with a caption, and both, completely unrelated to the figure, have an item with a name-value pair with the name "name" and the value "The Castle". The only difference is that if the user drags the caption out of the document, in the former case, the item will be included in the drag-and-drop data. In neither case is the image in any way associated with the item.

## 5.1.3 Typed items § P78

#### This section is non-normative.

The examples in the previous section show how information could be marked up on a page that doesn't expect its microdata to be reused. Microdata is most useful, though, when it is used in contexts where other authors and readers are able to cooperate to make new uses of the markup.

For this purpose, it is necessary to give each item<sup>p787</sup> a type, such as "https://example.com/person", or "https://example.org/cat", or "https://band.example.net/". Types are identified as <u>URLs</u>.

The type for an item<sup>p787</sup> is given as the value of an itemtype<sup>p787</sup> attribute on the same element as the itemscope<sup>p787</sup> attribute.

### Example

Here, the item's type is "https://example.org/animals#cat":

In this example the "https://example.org/animals#cat" item has three properties, a "name" ("Hedral"), a "desc" ("Hedral is..."), and an "img" ("hedral.jpeg").

The type gives the context for the properties, thus selecting a vocabulary: a property named "class" given for an item with the type "https://census.example/person" might refer to the economic class of an individual, while a property named "class" given for an item with the type "https://example.com/school/teacher" might refer to the classroom a teacher has been assigned. Several types can share a vocabulary. For example, the types "https://example.org/people/teacher" and "https://example.org/people/engineer" could be defined to use the same vocabulary (though maybe some properties would not be especially useful in both cases, e.g. maybe the "https://example.org/people/engineer" type might not typically be used with the "classroom" property). Multiple types defined to use the same vocabulary can be given for a single item by listing the URLs as a space-separated list in the attribute' value. An item cannot be given two types if they do not use the same vocabulary, however.

# 5.1.4 Global identifiers for items §p78

This section is non-normative.

Sometimes, an item<sup>p787</sup> gives information about a topic that has a global identifier. For example, books can be identified by their ISBN number.

Vocabularies (as identified by the <u>itemtype<sup>p787</sup></u> attribute) can be designed such that <u>items<sup>p787</sup></u> get associated with their global identifier in an unambiguous way by expressing the global identifiers as <u>URLs</u> given in an <u>itemid<sup>p788</sup></u> attribute.</u></sup></u></sup>

The exact meaning of the URLs given in itemid<sup>p788</sup> attributes depends on the vocabulary used.

### Example

Here, an item is talking about a particular book:

```
<dl itemscope
    itemtype="https://vocab.example.net/book"
    itemid="urn:isbn:0-330-34032-8">
    <dt>Title
    <dd itemprop="title">The Reality Dysfunction
    <dt>Author
    <dt>Author
    <dd itemprop="author">Peter F. Hamilton
    <dt>Publication date
    <dd><time itemprop="pubdate" datetime="1996-01-26">26 January 1996</time>
</dl>
```

The "https://vocab.example.net/book" vocabulary in this example would define that the <u>itemid<sup>p788</sup></u> attribute takes a <u>urn: URL</u> pointing to the ISBN of the book.

## 5.1.5 Selecting names when defining vocabularies §P78

This section is non-normative.

Using microdata means using a vocabulary. For some purposes, an ad-hoc vocabulary is adequate. For others, a vocabulary will need to be designed. Where possible, authors are encouraged to re-use existing vocabularies, as this makes content re-use easier.

When designing new vocabularies, identifiers can be created either using URLs, or, for properties, as plain words (with no dots or colons). For URLs, conflicts with other vocabularies can be avoided by only using identifiers that correspond to pages that the author has control over.

### Example

```
For instance, if Jon and Adam both write content at example.com, at https://example.com/~jon/... and https://example.com/~adam/... respectively, then they could select identifiers of the form "https://example.com/~jon/name" and "https://example.com/~adam/name" respectively.
```

Properties whose names are just plain words can only be used within the context of the types for which they are intended; properties named using URLs can be reused in items of any type. If an item has no type, and is not part of another item, then if its properties have names that are just plain words, they are not intended to be globally unique, and are instead only intended for limited use. Generally speaking, authors are encouraged to use either properties with globally unique names (URLs) or ensure that their items are typed.

### Example

Here, an item is an "https://example.org/animals#cat", and most of the properties have names that are words defined in the context of that type. There are also a few additional properties whose names come from other vocabularies.

```
shorthair, with a fluffy <span
itemprop="https://example.com/color">black</span> fur with <span
itemprop="https://example.com/color">white</span> paws and belly.
<img itemprop="img" src="hedral.jpeg" alt="" title="Hedral, age 18 months">
</section>
```

This example has one item with the type "https://example.org/animals#cat" and the following properties:

Property	Value
name	Hedral
https://example.com/fn	Hedral
desc	Hedral is a male American domestic shorthair, with a fluffy black fur with white paws and belly.
https://example.com/color	black
https://example.com/color	white
img	/hedral.jpeg

# 5.2 Encoding microdata §<sup>p78</sup>

# 5.2.1 The microdata model $S^{p78}$

The microdata model consists of groups of name-value pairs known as items<sup>p787</sup>.

Each group is known as an item<sup>p787</sup>. Each item<sup>p787</sup> can have item types<sup>p787</sup>, a global identifier<sup>p788</sup> (if the vocabulary specified by the item types<sup>p787</sup> support global identifiers for items<sup>p788</sup>), and a list of name-value pairs. Each name in the name-value pair is known as a property<sup>p792</sup>, and each property<sup>p792</sup> has one or more values<sup>p791</sup>. Each value<sup>p791</sup> is either a string or itself a group of name-value pairs (an item<sup>p787</sup>). The names are unordered relative to each other, but if a particular name has multiple values, they do have a relative order.

# 5.2.2 Items §<sup>p78</sup>

Every <u>HTML element<sup>p45</sup></u> may have an **itemscope** attribute specified. The <u>itemscope<sup>p787</sup></u> attribute is a <u>boolean attribute<sup>p73</sup></u>.

An element with the *itemscope*<sup>p787</sup> attribute specified creates a new **item**, a group of name-value pairs.

Elements with an <u>itemscope<sup>p787</sup></u> attribute may have an **itemtype** attribute specified, to give the <u>item types<sup>p787</sup></u> of the <u>item<sup>p787</sup></u>.

The <u>itemtype<sup>p787</sup></u> attribute, if specified, must have a value that is an <u>unordered set of unique space-separated tokens<sup>p93</sup></u>, none of which are <u>identical to</u> another token and each of which is a <u>valid URL string</u> that is an <u>absolute URL</u>, and all of which are defined to use the same vocabulary. The attribute's value must have at least one token.

The **item types** of an item<sup>p787</sup> are the tokens obtained by splitting the element's itemtype attribute's value on ASCII whitespace. If the itemtype<sup>p787</sup> attribute is missing or parsing it in this way finds no tokens, the item<sup>p787</sup> is said to have no item types<sup>p787</sup>.

The item types p<sup>787</sup> must all be types defined in applicable specifications p<sup>71</sup> and must all be defined to use the same vocabulary.

Except if otherwise specified by that specification, the <u>URLs</u> given as the <u>item types<sup>p787</sup></u> should not be automatically dereferenced.

## Note

A specification could define that its <u>item type<sup>p787</sup></u> can be dereferenced to provide the user with help information, for example. In fact, vocabulary authors are encouraged to provide useful information at the given <u>URL</u>.

Item types<sup>p787</sup> are opaque identifiers, and user agents must not dereference unknown item types<sup>p787</sup>, or otherwise deconstruct them, in order to determine how to process items<sup>p787</sup> that use them.

The <u>itemtype<sup>p787</sup></u> attribute must not be specified on elements that do not have an <u>itemscope<sup>p787</sup></u> attribute specified.

An item<sup>p787</sup> is said to be a **typed item** when either it has an item type<sup>p787</sup>, or it is the value<sup>p791</sup> of a property<sup>p792</sup> of a typed item<sup>p788</sup>. The **relevant types** for a typed item<sup>p788</sup> is the item<sup>p787</sup>'s item types<sup>p787</sup>, if it has any, or else is the relevant types<sup>p788</sup> of the item<sup>p787</sup> for which it is a property<sup>p792</sup>'s value<sup>p791</sup>.

Elements with an <u>itemscope<sup>p787</sup></u> attribute and an <u>itemtype<sup>p787</sup></u> attribute that references a vocabulary that is defined to **support global identifiers for items** may also have an **itemid** attribute specified, to give a global identifier for the <u>item<sup>p787</sup></u>, so that it can be related to other <u>items<sup>p787</sup></u> on pages elsewhere on the web.

The itemid<sup>p788</sup> attribute, if specified, must have a value that is a valid URL potentially surrounded by spaces<sup>p95</sup>.

The **global identifier** of an <u>item<sup>p787</sup></u> is the value of its element's <u>itemid<sup>p788</sup></u> attribute, if it has one, <u>parsed<sup>p96</sup></u> relative to the <u>node</u> <u>document</u> of the element on which the attribute is specified. If the <u>itemid<sup>p788</sup></u> attribute is missing or if parsing it returns failure, it is said to have no <u>global identifier<sup>p788</sup></u>.

The <u>itemid<sup>p788</sup></u> attribute must not be specified on elements that do not have both an <u>itemscope<sup>p787</sup></u> attribute and an <u>itemtype<sup>p787</sup></u> attribute specified, and must not be specified on elements with an <u>itemscope<sup>p787</sup></u> attribute whose <u>itemtype<sup>p787</sup></u> attribute specifies a vocabulary that does not <u>support global identifiers for items<sup>p788</sup></u>, as defined by that vocabulary's specification.

The exact meaning of a <u>global identifier<sup>p788</sup></u> is determined by the vocabulary's specification. It is up to such specifications to define whether multiple items with the same global identifier (whether on the same page or on different pages) are allowed to exist, and what the processing rules for that vocabulary are with respect to handling the case of multiple items with the same ID.

Elements with an <u>itemscope<sup>p787</sup></u> attribute may have an **itemref** attribute specified, to give a list of additional elements to crawl to find the name-value pairs of the <u>item<sup>p787</sup></u>.

The <u>itemref<sup>p788</sup></u> attribute, if specified, must have a value that is an <u>unordered set of unique space-separated tokens<sup>p93</sup></u> none of which are <u>identical to</u> another token and consisting of <u>IDs</u> of elements in the same <u>tree</u>.

The <u>itemref <sup>p788</sup></u> attribute must not be specified on elements that do not have an <u>itemscope <sup>p787</sup></u> attribute specified.

### Note

The <u>itemref</u><sup>p788</sup> attribute is not part of the microdata data model. It is merely a syntactic construct to aid authors in adding annotations to pages where the data to be annotated does not follow a convenient tree structure. For example, it allows authors to mark up data in a table so that each column defines a separate <u>item</u><sup>p787</sup>, while keeping the properties in the cells.

#### Example

This example shows a simple vocabulary used to describe the products of a model railway manufacturer. The vocabulary has just five property names:

### product-code

An integer that names the product in the manufacturer's catalog.

### name

A brief description of the product.

#### scale

One of "HO", "1", or "Z" (potentially with leading or trailing whitespace), indicating the scale of the product.

### digital

If present, one of "Digital", "Delta", or "Systems" (potentially with leading or trailing whitespace) indicating that the product has a digital decoder of the given type.

### track-type

For track-specific products, one of "K", "M", "C" (potentially with leading or trailing whitespace) indicating the type of track for which the product is intended.

This vocabulary has four defined item types<sup>p787</sup>:

#### https://md.example.com/loco

Rolling stock with an engine

### https://md.example.com/passengers

Passenger rolling stock

### https://md.example.com/track

Track pieces

### https://md.example.com/lighting

Equipment with lighting

Each item<sup>p787</sup> that uses this vocabulary can be given one or more of these types, depending on what the product is.

Thus, a locomotive might be marked up as:

A turnout lantern retrofit kit might be marked up as:

A passenger car with no lighting might be marked up as:

```
<dl itemscope itemtype="https://md.example.com/passengers">
        <dt>Name:
        <dd itemprop="name">Express Train Passenger Car (DB Am 203)
        <dt>Product code:
        <dd itemprop="product-code">8710
        <dt>Scale:
        <dd itemprop="scale">Z
        </dl>
```

Great care is necessary when creating new vocabularies. Often, a hierarchical approach to types can be taken that results in a vocabulary where each item only ever has a single type, which is generally much simpler to manage.

# 5.2.3 Names: the itemprop attribute §p78

Every <u>HTML element<sup>p45</sup></u> may have an <u>itemprop<sup>p789</sup></u> attribute specified, if doing so <u>adds one or more properties<sup>p792</sup></u> to one or more items<sup>p787</sup> (as defined below).

The <u>itemprop</u><sup>p789</sup> attribute, if specified, must have a value that is an <u>unordered set of unique space-separated tokens<sup>p93</sup></u> none of which

are identical to another token, representing the names of the name-value pairs that it adds. The attribute's value must have at least one token.

Each token must be either:

- If the item is a typed item<sup>p788</sup>: a defined property name allowed in this situation according to the specification that defines the relevant types<sup>p788</sup> for the item, or
- A valid URL string that is an absolute URL defined as an item property name allowed in this situation by a vocabulary specification, or
- A valid URL string that is an absolute URL, used as a proprietary item property name (i.e. one used by the author for private purposes, not defined in a public specification), or
- If the item is not a typed item<sup>p788</sup>: a string that contains no U+002E FULL STOP characters (.) and no U+003A COLON characters (:), used as a proprietary item property name (i.e. one used by the author for private purposes, not defined in a public specification).

Specifications that introduce <u>defined property names<sup>p790</sup></u> must ensure all such property names contain no U+002E FULL STOP characters (.), no U+003A COLON characters (:), and no <u>ASCII whitespace</u>.

### Note

The rules above disallow U+003A COLON characters (:) in non-URL values because otherwise they could not be distinguished from URLs. Values with U+002E FULL STOP characters (.) are reserved for future extensions. <u>ASCII whitespace</u> are disallowed because otherwise the values would be parsed as multiple tokens.

When an element with an <u>itemprop<sup>p789</sup></u> attribute <u>adds a property<sup>p792</sup></u> to multiple <u>items<sup>p787</sup></u>, the requirement above regarding the tokens applies for each <u>item<sup>p787</sup></u> individually.

The **property names** of an element are the tokens that the element's <u>itemprop</u><sup>p789</sup> attribute is found to contain when its value is <u>split</u> on <u>ASCII whitespace</u>, with the order preserved but with duplicates removed (leaving only the first occurrence of each name).

Within an item  $p^{787}$ , the properties are unordered with respect to each other, except for properties with the same name, which are ordered in the order they are given by the algorithm that defines the properties of an item  $p^{792}$ .

### Example

In the following example, the "a" property has the values "1" and "2", *in that order*, but whether the "a" property comes before the "b" property or not is not important:

```
<div itemscope>
  l
  l
  2
  test
  </div>
```

Thus, the following is equivalent:

```
<div itemscope>
test
1
2
</div>
```

As is the following:

```
<div itemscope>
  l
  test
  2
  </div>
```

And the following:

```
<div id="x">
1
</div>
<div itemscope itemref="x">
test
2
</div>
```

# 5.2.4 Values §p79

The **property value** of a name-value pair added by an element with an <u>itemprop<sup>p789</sup></u> attribute is as given for the first matching case in the following list:

# → If the element also has an <u>itemscope<sup>p787</sup></u> attribute

The value is the  $item^{p787}$  created by the element.

# Generation → If the element is a meta<sup>p186</sup> element

The value is the value of the element's <u>content<sup>p187</sup></u> attribute, if any, or the empty string if there is no such attribute.

# ↔ If the element is an audio<sup>p407</sup>, embed<sup>p396</sup>, iframe<sup>p387</sup>, img<sup>p343</sup>, source<sup>p339</sup>, track<sup>p408</sup>, or video<sup>p403</sup> element

The value is the result of <u>encoding-parsing-and-serializing a URL<sup>p96</sup></u> given the element's src attribute's value, relative to the element's <u>node document</u>, at the time the attribute is set, or the empty string if there is no such attribute or the result is failure.

# $\rightarrow$ If the element is an $a^{p254}$ , area<sup>p468</sup>, or <u>link<sup>p174</sup></u> element

The value is the result of <u>encoding-parsing-and-serializing a URL<sup>p96</sup></u> given the element's href attribute's value, relative to the element's <u>node document</u>, at the time the attribute is set, or the empty string if there is no such attribute or the result is failure.

# → If the element is an <u>object<sup>p398</sup></u> element

The value is the result of <u>encoding-parsing-and-serializing a URL<sup>p96</sup></u> given the element's data attribute's value, relative to the element's <u>node document</u>, at the time the attribute is set, or the empty string if there is no such attribute or the result is failure.

# If the element is a data<sup>p275</sup> element

The value is the value of the element's value<sup>p275</sup> attribute, if it has one, or the empty string otherwise.

# → If the element is a meter<sup>p584</sup> element

The value is the value of the element's value<sup>p585</sup> attribute, if it has one, or the empty string otherwise.

### → If the element is a <u>time<sup>p276</sup></u> element

The value is the element's datetime value p277.

### → Otherwise

The value is the element's descendant text content.

The **URL property elements** are the a<sup>p254</sup>, area<sup>p468</sup>, audio<sup>p407</sup>, embed<sup>p396</sup>, iframe<sup>p387</sup>, img<sup>p343</sup>, link<sup>p174</sup>, object<sup>p398</sup>, source<sup>p339</sup>, track<sup>p408</sup>, and video<sup>p403</sup> elements.

If a property's value<sup>p791</sup>, as defined by the property's definition, is an <u>absolute URL</u>, the property must be specified using a <u>URL</u> property element<sup>p791</sup>.

# Note

These requirements do not apply just because a property value happens to match the syntax for a URL. They only apply if the property is explicitly defined as taking such a value.

### Example

For example, a book about the first moon landing could be called "mission:moon". A "title" property from a vocabulary that defines a title as being a string would not expect the title to be given in an  $a^{p254}$  element, even though it looks like a URL. On the other hand, if there was a (rather narrowly scoped!) vocabulary for "books whose titles look like URLs" which had a "title" property defined to take a URL, then the property *would* expect the title to be given in an  $a^{p254}$  element (or one of the other <u>URL property</u> elements<sup>p791</sup>), because of the requirement above.

# 5.2.5 Associating names with items §P79

To find **the properties of an item** defined by the element *root*, the user agent must run the following steps. These steps are also used to flag microdata errors<sup>p792</sup>.

- 1. Let results, memory, and pending be empty lists of elements.
- 2. Add the element root to memory.
- 3. Add the child elements of root, if any, to pending.
- 4. If *root* has an <u>itemref<sup>p788</sup></u> attribute, <u>split the value of that itemref attribute on ASCII whitespace</u>. For each resulting token *ID*, if there is an element in the <u>tree</u> of *root* with the <u>ID</u> *ID*, then add the first such element to <u>pending</u>.
- 5. While *pending* is not empty:
  - 1. Remove an element from *pending* and let *current* be that element.
  - 2. If *current* is already in *memory*, there is a <u>microdata error<sup>p792</sup></u>; <u>continue</u>.
  - 3. Add current to memory.
  - 4. If current does not have an itemscope<sup>p787</sup> attribute, then: add all the child elements of current to pending.
  - If current has an <u>itemprop<sup>p789</sup></u> attribute specified and has one or more <u>property names<sup>p790</sup></u>, then add current to results.
- 6. Sort results in tree order.
- 7. Return results.

A document must not contain any items<sup>p787</sup> for which the algorithm to find the properties of an item<sup>p792</sup> finds any microdata errors.

An item<sup>p787</sup> is a **top-level microdata item** if its element does not have an itemprop<sup>p789</sup> attribute.

All <u>itemref<sup>p788</sup></u> attributes in a <u>Document<sup>p128</sup></u> must be such that there are no cycles in the graph formed from representing each <u>item<sup>p787</sup></u> in the <u>Document<sup>p128</sup></u> as a node in the graph and each <u>property<sup>p792</sup></u> of an item whose <u>value<sup>p791</sup></u> is another item as an edge in the graph connecting those two items.

A document must not contain any elements that have an <u>itemprop<sup>p789</sup></u> attribute that would not be found to be a property of any of the items<sup>p787</sup> in that document were their properties<sup>p792</sup> all to be determined.

#### Example

In this example, a single license statement is applied to two works, using **itemref**<sup>p788</sup> from the items representing the works:

```
<!DOCTYPE HTML>
<html lang="en">
<head>
    <title>Photo gallery</title>
    </head>
    <body>
    <hl>My photos</hl>
    <figure itemscope itemtype="http://n.whatwg.org/work" itemref="licenses">
        <ing itemprop="work" src="images/house.jpeg" alt="A white house, boarded up, sits in a forest.">
        <figcaption itemprop="title">The house I found.</figcaption>
```

```
</figure>
<figure itemscope itemtype="http://n.whatwg.org/work" itemref="licenses">
<img itemprop="work" src="images/mailbox.jpeg" alt="Outside the house is a mailbox. It has a
leaflet inside.">
<figcaption itemprop="title">The mailbox.</figcaption>
</figure>
<footer>
All images licensed under the <a itemprop="license"
href="http://www.opensource.org/licenses/mit-license.php">MIT
license</a>.
</footer>
</body>
</html>
```

The above results in two items with the type "http://n.whatwg.org/work", one with:

#### work

images/house.jpeg

## title

The house I found.

#### license

http://www.opensource.org/licenses/mit-license.php

#### ...and one with:

#### work

images/mailbox.jpeg

#### title

The mailbox.

#### license

http://www.opensource.org/licenses/mit-license.php

## 5.2.6 Microdata and other namespaces §P79

Currently, the <u>itemscope<sup>p787</sup></u>, <u>itemprop<sup>p789</sup></u>, and other microdata attributes are only defined for <u>HTML elements<sup>p45</sup></u>. This means that attributes with the literal names "itemscope", "itemprop", etc, do not cause microdata processing to occur on elements in other namespaces, such as SVG.

#### Example

Thus, in the following example there is only one item, not two.

```
 <!-- this is an item (with no properties and no type) -->
<svg itemscope></svg> <!-- this is not, it's just an <u>SVG svg</u> element with an invalid unknown
attribute -->
```

## 5.3 Sample microdata vocabularies §<sup>p79</sup>

The vocabularies in this section are primarily intended to demonstrate how a vocabulary is specified, though they are also usable in their own right.

## 5.3.1 vCard §p79

An item with the item type<sup>p787</sup> http://microformats.org/profile/hcard represents a person's or organization's contact information.

This vocabulary does not support global identifiers for items<sup>p788</sup>.

The following are the type's <u>defined property names<sup>p790</sup></u>. They are based on the vocabulary defined in *vCard Format Specification* (*vCard*) and its extensions, where more information on how to interpret the values can be found. [RFC6350]<sup>p1461</sup>

### kind

Describes what kind of contact the item represents.

The value  $p^{p91}$  must be text that is identical to one of the kind strings  $p^{801}$ .

A single property with the name kind  $p^{p794}$  may be present within each item  $p^{787}$  with the type http://microformats.org/profile/ hcard  $p^{794}$ .

#### fn

Gives the formatted text corresponding to the name of the person or organization.

The value<sup>p791</sup> must be text.

Exactly one property with the name  $fn^{p794}$  must be present within each <u>item<sup>p787</sup></u> with the type <u>http://microformats.org/profile/</u> hcard<sup>p794</sup>.

#### n

Gives the structured name of the person or organization.

The <u>value<sup>p791</sup></u> must be an <u>item<sup>p787</sup></u> with zero or more of each of the <u>family-name<sup>p794</sup></u>, <u>given-name<sup>p794</sup></u>, <u>additional-name<sup>p794</sup></u>, <u>honorific-prefix<sup>p794</sup></u>, and <u>honorific-suffix<sup>p795</sup></u> properties.

Exactly one property with the name  $n^{p794}$  must be present within each item<sup>p787</sup> with the type http://microformats.org/profile/ hcard<sup>p794</sup>.

#### family-name (inside n<sup>p794</sup>)

Gives the family name of the person, or the full name of the organization.

The value<sup>p791</sup> must be text.

Any number of properties with the name  $family-name^{p794}$  may be present within the item<sup>p787</sup> that forms the value<sup>p791</sup> of the  $n^{p794}$  property of an item<sup>p787</sup> with the type http://microformats.org/profile/hcard<sup>p794</sup>.

### given-name (inside n<sup>p794</sup>)

Gives the given-name of the person.

The <u>value<sup>p791</sup></u> must be text.</u></sup>

Any number of properties with the name <u>given-name<sup>p794</sup></u> may be present within the <u>item<sup>p787</sup></u> that forms the <u>value<sup>p791</sup></u> of the <u>n<sup>p794</sup></u> property of an <u>item<sup>p787</sup></u> with the type <u>http://microformats.org/profile/hcard<sup>p794</sup></u>.

## additional-name (inside n<sup>p794</sup>)

Gives the any additional names of the person.

The value<sup>p791</sup> must be text.

Any number of properties with the name additional-name<sup>p794</sup> may be present within the item<sup>p787</sup> that forms the value<sup>p791</sup> of the  $n^{p794}$  property of an item<sup>p787</sup> with the type http://microformats.org/profile/hcard<sup>p794</sup>.

## honorific-prefix (inside n<sup>p794</sup>)

Gives the honorific prefix of the person.

The value<sup>p791</sup> must be text.

Any number of properties with the name honorific-prefix<sup>p794</sup> may be present within the item<sup>p787</sup> that forms the value<sup>p791</sup> of the

 $n^{\frac{p^{794}}{2}}$  property of an item <sup>p787</sup> with the type <u>http://microformats.org/profile/hcard<sup>p794</sup></u>.

## honorific-suffix (inside n<sup>p794</sup>)

Gives the honorific suffix of the person.

The <u>value<sup>p791</sup></u> must be text.</u></sup>

Any number of properties with the name <u>honorific-suffix<sup>p795</sup></u> may be present within the <u>item<sup>p787</sup></u> that forms the <u>value<sup>p791</sup></u> of the  $n^{p794}$  property of an <u>item<sup>p787</sup></u> with the type <u>http://microformats.org/profile/hcard<sup>p794</sup></u>.

#### nickname

Gives the nickname of the person or organization.

### Note

The nickname is the descriptive name given instead of or in addition to the one belonging to a person, place, or thing. It can also be used to specify a familiar form of a proper name specified by the  $fn^{p794}$  or  $n^{p794}$  properties.

The value<sup>p791</sup> must be text.

Any number of properties with the name  $nickname^{p795}$  may be present within each  $item^{p787}$  with the type  $http://microformats.org/profile/hcard^{p794}$ .

### photo

Gives a photograph of the person or organization.

The value<sup>p791</sup> must be an absolute URL.

Any number of properties with the name <u>photo<sup>p795</sup></u> may be present within each <u>item<sup>p787</sup></u> with the type <u>http://microformats.org/</u> <u>profile/hcard<sup>p794</sup></u>.

#### bday

Gives the birth date of the person or organization.

The <u>value<sup>p791</sup></u> must be a <u>valid date string<sup><math>p81</sup></u>.</u></sup></u></sup>

A single property with the name <u>bday  $p^{795}$ </u> may be present within each <u>item  $p^{787}$ </u> with the type <u>http://microformats.org/profile/</u><u>hcard  $p^{794}$ </u>.

#### anniversary

Gives the birth date of the person or organization.

The value  $p^{791}$  must be a valid date string  $p^{81}$ .

A single property with the name <u>anniversary<sup>p795</sup></u> may be present within each <u>item<sup>p787</sup></u> with the type <u>http://microformats.org/</u> <u>profile/hcard<sup>p794</sup></u>.

#### sex

Gives the biological sex of the person.

The <u>value<sup>p791</sup></u> must be one of F, meaning "female", M, meaning "male", N, meaning "none or not applicable", 0, meaning "other", or U, meaning "unknown".

A single property with the name  $\frac{\sec^{p795}}{\sec^{p794}}$  may be present within each  $\frac{1}{12} \frac{e^{p787}}{12}$  with the type  $\frac{http://microformats.org/profile/}{hcard^{p794}}$ .

## gender-identity

Gives the gender identity of the person.

The value<sup>p791</sup> must be text.

A single property with the name <u>gender-identity<sup>p795</sup></u> may be present within each <u>item<sup>p787</sup></u> with the type <u>http://microformats.org/profile/hcard<sup>p794</sup></u>.

#### adr

Gives the delivery address of the person or organization.

The <u>value<sup>p791</sup></u> must be an <u>item<sup>p787</sup></u> with zero or more <u>type<sup>p796</sup></u>, <u>post-office-box<sup>p796</sup></u>, <u>extended-address<sup>p796</sup></u>, and <u>street-address<sup>p796</sup></u> properties, and optionally a <u>locality<sup>p796</sup></u> property, optionally a <u>region<sup>p796</sup></u> property, optionally a <u>postal-code<sup>p797</sup></u> property, and optionally a <u>country-name<sup>p797</sup></u> property.

If no <u>type<sup>p796</sup></u> properties are present within an <u>item<sup>p787</sup></u> that forms the <u>value<sup>p791</sup></u> of an <u>adr<sup>p796</sup></u> property of an <u>item<sup>p787</sup></u> with the type <u>http://microformats.org/profile/hcard<sup>p794</sup></u>, then the <u>address type string<sup>p801</sup></u> work<sup>p801</sup> is implied.

Any number of properties with the name  $adr^{p796}$  may be present within each item <sup>p787</sup> with the type <u>http://microformats.org/</u> profile/hcard<sup>p794</sup>.

## type (inside adr<sup>p796</sup>)

Gives the type of delivery address.

The value<sup>p791</sup> must be text that is identical to one of the address type strings<sup>p801</sup>.

Any number of properties with the name  $type^{p796}$  may be present within the item  $p^{787}$  that forms the value  $p^{791}$  of an adr  $p^{796}$  property of an item  $p^{787}$  with the type  $http://microformats.org/profile/hcard <math>p^{794}$ , but within each such adr  $p^{796}$  property item  $p^{787}$  there must only be one  $type^{p^{796}}$  property per distinct value.

## post-office-box (inside adr<sup>p796</sup>)

Gives the post office box component of the delivery address of the person or organization.

The value<sup>p791</sup> must be text.

Any number of properties with the name  $post-office-box^{p796}$  may be present within the item  $p^{787}$  that forms the value  $p^{791}$  of an adr  $p^{796}$  property of an item  $p^{787}$  with the type http://microformats.org/profile/hcard  $p^{794}$ .

## Note

vCard urges authors not to use this field.

## extended-address (inside adr<sup>p796</sup>)

Gives an additional component of the delivery address of the person or organization.

The <u>value<sup>p791</sup></u> must be text.</u></sup>

Any number of properties with the name extended-address<sup>p796</sup> may be present within the item<sup>p787</sup> that forms the value<sup>p791</sup> of an adr<sup>p796</sup> property of an item<sup>p787</sup> with the type http://microformats.org/profile/hcard<sup>p794</sup>.

### Note

vCard urges authors not to use this field.

### street-address (inside adr<sup>p796</sup>)

Gives the street address component of the delivery address of the person or organization.

The value<sup>p791</sup> must be text.

Any number of properties with the name street-address<sup>p796</sup> may be present within the item<sup>p787</sup></sup> that forms the value<sup><math>p791</sup> of an adr<sup>p796</sup></sup> property of an item<sup><math>p787</sup> with the type http://microformats.org/profile/hcard<sup>p794</sup>.</sup></sup></sup>

## locality (inside adr<sup>p796</sup>)

Gives the locality component (e.g. city) of the delivery address of the person or organization.

The value<sup>p791</sup> must be text.

A single property with the name <u>locality<sup>p796</sup></u> may be present within the <u>item<sup>p787</sup></u> that forms the <u>value<sup>p791</sup></u> of an <u>adr<sup>p796</sup></u> property of an <u>item<sup>p787</sup></u> with the type <u>http://microformats.org/profile/hcard<sup>p794</sup></u>.

### region (inside adr<sup>p796</sup>)

Gives the region component (e.g. state or province) of the delivery address of the person or organization.

The value<sup>p791</sup> must be text.

A single property with the name <u>region<sup>p796</sup></u> may be present within the <u>item<sup>p787</sup></u> that forms the <u>value<sup>p791</sup></u> of an <u>adr<sup>p796</sup></u> property of an <u>item<sup>p787</sup></u> with the type <u>http://microformats.org/profile/hcard<sup>p794</sup></u>.

## postal-code (inside adr<sup>p796</sup>)

Gives the postal code component of the delivery address of the person or organization.

The <u>value<sup>p791</sup></u> must be text.</u></sup>

A single property with the name  $postal-code^{p797}$  may be present within the item  $p^{787}$  that forms the value  $p^{791}$  of an adr  $p^{796}$  property of an item  $p^{787}$  with the type  $http://microformats.org/profile/hcard^{p794}$ .

### country-name (inside adr<sup>p796</sup>)

Gives the country name component of the delivery address of the person or organization.

The <u>value<sup>p791</sup></u> must be text.</u></sup>

A single property with the name <u>country-name<sup>p797</sup></u> may be present within the <u>item<sup>p787</sup></u> that forms the <u>value<sup>p791</sup></u> of an <u>adr<sup>p796</sup></u> property of an <u>item<sup>p787</sup></u> with the type <u>http://microformats.org/profile/hcard<sup>p794</sup></u>.

#### tel

Gives the telephone number of the person or organization.

The <u>value<sup>p791</sup></u> must be either text that can be interpreted as a telephone number as defined in the CCITT specifications E.163 and X.121, or an <u>item<sup>p787</sup></u> with zero or more <u>type<sup>p797</sup></u> properties and exactly one <u>value<sup>p797</sup></u> property. [E163]<sup>p1458</sup> [X121]<sup>p1464</sup>

If no type<sup>p797</sup> properties are present within an item<sup>p787</sup> that forms the value<sup>p791</sup> of a tel<sup>p797</sup> property of an item<sup>p787</sup> with the type <u>http://microformats.org/profile/hcard<sup>p794</sup></u>, or if the value<sup>p791</sup> of such a tel<sup>p797</sup> property is text, then the telephone type <u>string<sup>p801</sup> voice<sup>p801</sup></u> is implied.

Any number of properties with the name  $\underline{tel^{p797}}$  may be present within each  $\underline{item^{p787}}$  with the type  $\underline{http://microformats.org/profile/hcard^{p794}}$ .

## type (inside <u>tel<sup>p797</sup></u>)

Gives the type of telephone number.

The value<sup>p791</sup> must be text that is identical to one of the telephone type strings<sup>p801</sup>.

Any number of properties with the name  $\underline{type}^{p797}$  may be present within the  $\underline{item}^{p787}$  that forms the  $\underline{value}^{p791}$  of a  $\underline{tel}^{p797}$  property of an  $\underline{item}^{p787}$  with the type  $\underline{http://microformats.org/profile/hcard}^{p794}$ , but within each such  $\underline{tel}^{p797}$  property  $\underline{item}^{p787}$  there must only be one  $\underline{type}^{p797}$  property per distinct value.

## value (inside <u>tel<sup>p797</sup></u>)

Gives the actual telephone number of the person or organization.

The <u>value<sup>p791</sup></u> must be text that can be interpreted as a telephone number as defined in the CCITT specifications E.163 and X.121. [E163]<sup>p1458</sup> [X121]<sup>p1464</sup>

Exactly one property with the name <u>value<sup>p797</sup></u> must be present within the <u>item<sup>p787</sup></u> that forms the <u>value<sup>p791</sup></u> of a <u>tel<sup>p797</sup></u> property of a <u>item<sup>p787</sup></u> with the type <u>http://microformats.org/profile/hcard<sup>p794</sup></u>.

### email

Gives the email address of the person or organization.

The value<sup>p791</sup> must be text.

Any number of properties with the name <u>email<sup>p797</sup></u> may be present within each <u>item<sup>p787</sup></u> with the type <u>http://microformats.org/</u> <u>profile/hcard<sup>p794</sup></u>.

#### impp

Gives a URL for instant messaging and presence protocol communications with the person or organization.

The value<sup>p791</sup> must be an absolute URL.

Any number of properties with the name  $\underline{impp}^{p797}$  may be present within each  $\underline{item}^{p787}$  with the type  $\underline{http://microformats.org/profile/hcard^{p794}}$ .

#### lang

Gives a language understood by the person or organization.

The value<sup>p791</sup> must be a valid BCP 47 language tag. [BCP47]<sup>p1455</sup>

Any number of properties with the name  $lang^{p798}$  may be present within each <u>item<sup>p787</sup></u> with the type <u>http://microformats.org/</u> profile/hcard<sup>p794</sup>.

#### tz

Gives the time zone of the person or organization.

The <u>value<sup>p791</sup></u> must be text and must match the following syntax:

- 1. Either a U+002B PLUS SIGN character (+) or a U+002D HYPHEN-MINUS character (-).
- 2. A valid non-negative integer<sup>p75</sup> that is exactly two digits long and that represents a number in the range 00..23.
- 3. A U+003A COLON character (:).
- 4. A valid non-negative integer<sup>p75</sup> that is exactly two digits long and that represents a number in the range 00..59.

Any number of properties with the name  $tz^{p798}$  may be present within each <u>item<sup>p787</sup></u> with the type <u>http://microformats.org/</u> profile/hcard<sup>p794</sup>.

#### geo

Gives the geographical position of the person or organization.

The value<sup>p791</sup> must be text and must match the following syntax:

- 1. Optionally, either a U+002B PLUS SIGN character (+) or a U+002D HYPHEN-MINUS character (-).
- 2. One or more ASCII digits.
- 3. Optionally\*, a U+002E FULL STOP character (.) followed by one or more ASCII digits.
- 4. A U+003B SEMICOLON character (;).
- 5. Optionally, either a U+002B PLUS SIGN character (+) or a U+002D HYPHEN-MINUS character (-).
- 6. One or more ASCII digits.
- 7. Optionally\*, a U+002E FULL STOP character (.) followed by one or more ASCII digits.

The optional components marked with an asterisk (\*) should be included, and should have six digits each.

### Note

The value specifies latitude and longitude, in that order (i.e., "LAT LON" ordering), in decimal degrees. The longitude represents the location east and west of the prime meridian as a positive or negative real number, respectively. The latitude represents the location north and south of the equator as a positive or negative real number, respectively.

Any number of properties with the name  $\underline{geo}^{p798}$  may be present within each  $\underline{item}^{p787}$  with the type  $\underline{http://microformats.org/}$ profile/hcard<sup>p794</sup>.

#### title

Gives the job title, functional position or function of the person or organization.

The <u>value<sup>p791</sup></u> must be text.</u></sup>

Any number of properties with the name  $\underline{title^{p^{798}}}$  may be present within each  $\underline{item^{p^{787}}}$  with the type  $\underline{http://microformats.org/}$ 

#### role

Gives the role, occupation, or business category of the person or organization.

The value<sup>p791</sup> must be text.

Any number of properties with the name  $role^{p798}$  may be present within each item p787 with the type  $http://microformats.org/profile/hcard^{p794}$ .

#### logo

Gives the logo of the person or organization.

The value<sup>p791</sup> must be an absolute URL.

Any number of properties with the name  $logo^{p799}$  may be present within each <u>item<sup>p787</sup></u> with the type <u>http://microformats.org/</u> profile/hcard<sup>p794</sup>.

#### agent

Gives the contact information of another person who will act on behalf of the person or organization.

The value<sup>p791</sup> must be either an item<sup>p787</sup> with the type http://microformats.org/profile/hcard<sup>p794</sup>, or an absolute URL, or text.

Any number of properties with the name  $agent^{p799}$  may be present within each item <sup>p787</sup> with the type <u>http://microformats.org/</u> profile/hcard<sup>p794</sup>.

#### org

Gives the name and units of the organization.

The <u>value<sup>p791</sup></u> must be either text or an <u>item<sup>p787</sup></u> with one <u>organization-name<sup>p799</sup></u> property and zero or more <u>organization-unit<sup>p799</sup></u> properties.

Any number of properties with the name  $org^{p799}$  may be present within each item <sup>p787</sup> with the type <u>http://microformats.org/</u> profile/hcard<sup>p794</sup>.

## organization-name (inside org<sup>p799</sup>)

Gives the name of the organization.

The value<sup>p791</sup> must be text.

Exactly one property with the name <u>organization-name<sup>p799</sup></u> must be present within the <u>item<sup>p787</sup></u> that forms the <u>value<sup>p791</sup></u> of an <u>org<sup>p799</sup></u> property of an <u>item<sup>p787</sup></u> with the type <u>http://microformats.org/profile/hcard<sup>p794</sup></u>.

## organization-unit (inside org<sup>p799</sup>)

Gives the name of the organization unit.

The <u>value<sup>p791</sup></u> must be text.</u></sup>

Any number of properties with the name organization-unit<sup>p799</sup> may be present within the item<sup>p787</sup> that forms the value<sup>p791</sup> of the org<sup>p799</sup> property of an item<sup>p787</sup> with the type <u>http://microformats.org/profile/hcard<sup>p794</sup></u>.

#### member

Gives a <u>URL</u> that represents a member of the group.

The value<sup>p791</sup> must be an absolute URL.

Any number of properties with the name <u>member<sup>p799</sup></u> may be present within each <u>item<sup>p787</sup></u> with the type <u>http://microformats.org/</u> <u>profile/hcard<sup>p794</sup></u> if the <u>item<sup>p787</sup></u> also has a property with the name <u>kind<sup>p794</sup></u> whose value is "group<sup>p801</sup>".

### related

Gives a relationship to another entity.

The value<sup>p791</sup> must be an item<sup>p787</sup> with one url<sup>p799</sup> property and one rel<sup>p800</sup> properties.

Any number of properties with the name <u>related  $^{p799}$ </u> may be present within each <u>item  $^{p787}$ </u> with the type <u>http://microformats.org/profile/hcard  $^{p794}$ </u>.

## url (inside <u>related</u><sup>p799</sup>)

Gives the URL for the related entity.

The value<sup>p791</sup> must be an absolute URL.

Exactly one property with the name  $url^{p799}$  must be present within the item  $p^{787}$  that forms the value  $p^{791}$  of a <u>related property</u> property of an item  $p^{787}$  with the type <u>http://microformats.org/profile/hcard property</u>.

## rel (inside related<sup>p799</sup>)

Gives the relationship between the entity and the related entity.

The value<sup>p791</sup> must be text that is identical to one of the relationship strings<sup>p801</sup>.

Exactly one property with the name  $rel^{p800}$  must be present within the item <sup>p787</sup> that forms the value <sup>p791</sup> of a <u>related <sup>p799</sup></u> property of an item <sup>p787</sup> with the type <u>http://microformats.org/profile/hcard <sup>p794</sup></u>.

### categories

Gives the name of a category or tag that the person or organization could be classified as.

The value<sup>p791</sup> must be text.

Any number of properties with the name <u>categories</u><sup>p800</sup></sup> may be present within each <u>item<sup><math>p787</sup></u> with the type <u>http://microformats.org/profile/hcard<sup><math>p794</sup></u>.</sup></u></sup></u></sup>

#### note

Gives supplemental information or a comment about the person or organization.

The <u>value<sup>p791</sup></u> must be text.</u></sup>

Any number of properties with the name <u>note<sup>p800</sup></u> may be present within each <u>item<sup>p787</sup></u> with the type <u>http://microformats.org/</u> <u>profile/hcard<sup>p794</sup></u>.

### rev

Gives the revision date and time of the contact information.

The value<sup>p791</sup> must be text that is a valid global date and time string<sup>p85</sup>.

### Note

The value distinguishes the current revision of the information for other renditions of the information.

Any number of properties with the name  $\underline{rev}^{p800}$  may be present within each  $\underline{item}^{p787}$  with the type  $\underline{http://microformats.org/profile/hcard^{p794}}$ .

#### sound

Gives a sound file relating to the person or organization.

The value<sup>p791</sup> must be an absolute URL.

Any number of properties with the name <u>sound presence</u> may be present within each item  $p^{p787}$  with the type <u>http://microformats.org/</u> profile/hcard<sup>p794</sup>.

#### uid

Gives a globally unique identifier corresponding to the person or organization.

The <u>value<sup>p791</sup></u> must be text.</u></sup>

A single property with the name  $uid^{p800}$  may be present within each item <sup>p787</sup> with the type <u>http://microformats.org/profile/</u> hcard<sup>p794</sup>.

#### url

Gives a URL relating to the person or organization.

The value<sup>p791</sup> must be an absolute URL.

Any number of properties with the name  $url^{p800}$  may be present within each item <sup>p787</sup> with the type <u>http://microformats.org/</u> profile/hcard<sup>p794</sup>.

## The kind strings are:

## individual

Indicates a single entity (e.g. a person).

### group

Indicates multiple entities (e.g. a mailing list).

## org

Indicates a single entity that is not a person (e.g. a company).

## location

Indicates a geographical place (e.g. an office building).

## The address type strings are:

## home

Indicates a delivery address for a residence.

## work

Indicates a delivery address for a place of work.

## The telephone type strings are:

## home

Indicates a residential number.

## work

Indicates a telephone number for a place of work.

## text

Indicates that the telephone number supports text messages (SMS).

## voice

Indicates a voice telephone number.

## fax

Indicates a facsimile telephone number.

## cell

Indicates a cellular telephone number.

### video

Indicates a video conferencing telephone number.

### pager

Indicates a paging device telephone number.

### textphone

Indicates a telecommunication device for people with hearing or speech difficulties.

## The relationship strings are:

### emergency

An emergency contact.

## agent

Another entity that acts on behalf of this entity.

contact acquaintance friend met worker colleague resident neighbor child parent sibling spouse kin muse crush date sweetheart me Has the meaning defined in XFN. [XFN]<sup>p1464</sup>

## 5.3.1.1 Conversion to vCard § $^{\rm p80}$

Given a list of nodes *nodes* in a <u>Document</u><sup>p128</sup>, a user agent must run the following algorithm to **extract any vCard data represented by those nodes** (only the first vCard is returned):

- If none of the nodes in nodes are items<sup>p787</sup> with the item type<sup>p787</sup> http://microformats.org/profile/hcard<sup>p794</sup>, then there
  is no vCard. Abort the algorithm, returning nothing.
- 2. Let node be the first node in nodes that is an item<sup>p787</sup> with the item type<sup>p787</sup> http://microformats.org/profile/hcard<sup>p794</sup>.
- 3. Let *output* be an empty string.
- 4. Add a vCard line P804 with the type "BEGIN" and the value "VCARD" to output.
- 5. Add a vCard line  $^{p804}$  with the type "PROFILE" and the value "VCARD" to *output*.
- 6. Add a vCard line  $^{p804}$  with the type "VERSION" and the value "4.0" to *output*.
- Add a vCard line<sup>p804</sup> with the type "SOURCE" and the result of escaping the vCard text string<sup>p805</sup> that is the document's URL as the value to *output*.
- If the title element<sup>p133</sup> is not null, add a vCard line<sup>p804</sup> with the type "NAME" and with the result of escaping the vCard text string<sup>p805</sup> obtained from the title element<sup>p133</sup>'s descendant text content as the value to *output*.
- 9. Let *sex* be the empty string.
- 10. Let *gender-identity* be the empty string.
- For each element element that is a property of the item <sup>p792</sup> node: for each name name in element's property names <sup>p790</sup>, run the following substeps:
  - 1. Let *parameters* be an empty set of name-value pairs.
  - 2. Run the appropriate set of substeps from the following list. The steps will set a variable *value*, which is used in the next step.

## If the property's value<sup>p791</sup> is an item<sup>p787</sup> subitem and name is n<sup>p794</sup>

- 1. Let *value* be the empty string.
- Append to value the result of <u>collecting the first vCard subproperty<sup>p805</sup></u> named <u>family-name<sup>p794</sup></u> in subitem.

- 3. Append a U+003B SEMICOLON character (;) to value.
- Append to value the result of <u>collecting the first vCard subproperty<sup>p805</sup></u> named <u>given-name<sup>p794</sup></u> in subitem.
- 5. Append a U+003B SEMICOLON character (;) to value.
- Append to value the result of <u>collecting the first vCard subproperty</u><sup>p805</sup> named <u>additional-name</u><sup>p794</sup> in subitem.
- 7. Append a U+003B SEMICOLON character (;) to value.
- Append to value the result of <u>collecting the first vCard subproperty<sup>p805</sup></u> named <u>honorific-prefix<sup>p794</sup></u> in *subitem*.
- 9. Append a U+003B SEMICOLON character (;) to value.
- Append to value the result of <u>collecting the first vCard subproperty</u><sup>p805</sup> named <u>honorific-suffix</u><sup>p795</sup> in <u>subitem</u>.

## If the property's value<sup>p791</sup> is an item<sup>p787</sup> subitem and name is adr<sup>p796</sup>

- 1. Let *value* be the empty string.
- Append to value the result of <u>collecting vCard subproperties<sup>p805</sup></u> named <u>post-office-box<sup>p796</sup></u> in subitem.
- 3. Append a U+003B SEMICOLON character (;) to value.
- Append to value the result of <u>collecting vCard subproperties<sup>p805</sup></u> named <u>extended-address<sup>p796</sup></u> in subitem.
- 5. Append a U+003B SEMICOLON character (;) to value.
- Append to value the result of <u>collecting vCard subproperties<sup>p805</sup></u> named <u>street-address<sup>p796</sup></u> in subitem.
- 7. Append a U+003B SEMICOLON character (;) to value.
- Append to value the result of <u>collecting the first vCard subproperty <sup>p805</sup></u> named <u>locality <sup>p796</sup></u> in subitem.
- 9. Append a U+003B SEMICOLON character (;) to value.
- 10. Append to value the result of <u>collecting the first vCard subproperty</u><sup>p805</sup> named <u>region<sup>p796</sup></u> in *subitem*.
- 11. Append a U+003B SEMICOLON character (;) to value.
- 12. Append to value the result of <u>collecting the first vCard subproperty <sup>p805</sup></u> named <u>postal-code <sup>p797</sup></u> in *subitem*.
- 13. Append a U+003B SEMICOLON character (;) to value.
- Append to value the result of <u>collecting the first vCard subproperty</u> property named <u>country-name</u> property in subitem.
- 15. If there is a property named <u>type<sup>p796</sup></u> in *subitem*, and the first such property has a <u>value<sup>p791</sup></u> that is not an <u>item<sup>p787</sup></u> and whose value consists only of <u>ASCII alphanumerics</u>, then add a parameter named "TYPE" whose value is the <u>value<sup>p791</sup></u> of that property to *parameters*.

## If the property's value<sup>p791</sup> is an item<sup>p787</sup> subitem and name is org<sup>p799</sup>

- 1. Let *value* be the empty string.
- Append to value the result of <u>collecting the first vCard subproperty <sup>p805</sup></u> named <u>organization-name <sup>p799</sup></u> in *subitem*.
- 3. For each property named <u>organization-unit<sup>p799</sup></u> in *subitem*, run the following steps:
  - 1. If the <u>value<sup>p791</sup></u> of the property is an <u>item<sup><math>p787</sup></u>, then skip this property.</u></sup></u></sup>

- 2. Append a U+003B SEMICOLON character (;) to value.
- 3. Append the result of <u>escaping the vCard text string p805</u> given by the <u>value p791</u> of the property to *value*.

## If the property's <u>value<sup>p791</sup></u> is an <u>item<sup>p787</sup></u> subitem with the <u>item type<sup>p787</sup></u> <u>http://microformats.org/</u> <u>profile/hcard<sup>p794</sup></u> and *name* is <u>related<sup>p799</sup></u>

- 1. Let *value* be the empty string.
- If there is a property named url<sup>p799</sup> in subitem, and its element is a URL property element<sup>p791</sup>, then append the result of escaping the vCard text string<sup>p805</sup> given by the value<sup>p791</sup> of the first such property to value, and add a parameter with the name "VALUE" and the value "URI" to parameters.
- 3. If there is a property named <u>rel<sup>p800</sup></u> in *subitem*, and the first such property has a <u>value<sup>p791</sup></u> that is not an <u>item<sup>p787</sup></u> and whose value consists only of <u>ASCII alphanumerics</u>, then add a parameter named "RELATION" whose value is the <u>value<sup>p791</sup></u> of that property to *parameters*.

## If the property's value<sup>p791</sup> is an item<sup>p787</sup> and name is none of the above

- 1. Let value be the result of <u>collecting the first vCard subproperty</u><sup>p805</sup> named value in *subitem*.
- If there is a property named type in *subitem*, and the first such property has a <u>value<sup>p791</sup></u> that is not an <u>item<sup>p787</sup></u> and whose value consists only of <u>ASCII alphanumeric</u>, then add a parameter named "TYPE" whose value is the <u>value<sup>p791</sup></u> of that property to *parameters*.

## If the property's <u>value<sup>p791</sup></u> is not an <u>item<sup>p787</sup></u> and its *name* is <u>sex<sup>p795</sup></u>

If this is the first such property to be found, set *sex* to the property's value<sup>p791</sup>.

## If the property's value<sup>p791</sup> is not an item<sup>p787</sup> and its name is gender-identity<sup>p795</sup>

If this is the first such property to be found, set *gender-identity* to the property's <u>value<sup>p791</sup></u>.</u></sup>

## Otherwise (the property's value<sup>p791</sup> is not an item<sup>p787</sup>)

- 1. Let *value* be the property's <u>value<sup>p791</sup></u>.</u></sup>
- 2. If *element* is one of the <u>URL property elements<sup>p791</sup></u>, add a parameter with the name "VALUE" and the value "URI" to *parameters*.
- 3. Otherwise, if *name* is <u>bday</u><sup>p795</sup> or <u>anniversary</u><sup>p795</sup> and the *value* is a <u>valid date string</u><sup>p81</sup>, add a parameter with the name "VALUE" and the value "DATE" to *parameters*.
- 4. Otherwise, if *name* is <u>rev<sup>p800</sup></u> and the *value* is a <u>valid global date and time string<sup>p85</sup></u>, add a parameter with the name "VALUE" and the value "DATE-TIME" to *parameters*.
- 5. Prefix every U+005C REVERSE SOLIDUS character (\) in *value* with another U+005C REVERSE SOLIDUS character (\).
- 6. Prefix every U+002C COMMA character (,) in value with a U+005C REVERSE SOLIDUS character (\).
- Unless name is geo<sup>p798</sup>, prefix every U+003B SEMICOLON character (;) in value with a U+005C REVERSE SOLIDUS character (\).
- 8. Replace every U+000D CARRIAGE RETURN U+000A LINE FEED character pair (CRLF) in *value* with a U+005C REVERSE SOLIDUS character (\) followed by a U+006E LATIN SMALL LETTER N character (n).
- 9. Replace every remaining U+000D CARRIAGE RETURN (CR) or U+000A LINE FEED (LF) character in *value* with a U+005C REVERSE SOLIDUS character (\) followed by a U+006E LATIN SMALL LETTER N character (n).
- 3. Add a vCard line  $p^{804}$  with the type name, the parameters parameters, and the value value to output.
- 12. If either *sex* or *gender-identity* has a value that is not the empty string, <u>add a vCard line <sup>p804</sup></u> with the type "GENDER" and the value consisting of the concatenation of *sex*, a U+003B SEMICOLON character (;), and *gender-identity* to *output*.
- 13. Add a vCard line  $p^{804}$  with the type "END" and the value "VCARD" to *output*.

When the above algorithm says that the user agent is to **add a vCard line** consisting of a type *type*, optionally some parameters, and a value *value* to a string *output*, it must run the following steps:

- 1. Let line be an empty string.
- 2. Append type, converted to ASCII uppercase, to line.
- 3. If there are any parameters, then for each parameter, in the order that they were added, run these substeps:
  - 1. Append a U+003B SEMICOLON character (;) to line.
  - 2. Append the parameter's name to *line*.
  - 3. Append a U+003D EQUALS SIGN character (=) to line.
  - 4. Append the parameter's value to *line*.
- 4. Append a U+003A COLON character (:) to line.
- 5. Append value to line.
- 6. Let maximum length be 75.
- 7. While *line*'s <u>code point length</u> is greater than *maximum length*:
  - 1. Append the first maximum length code points of line to output.
  - 2. Remove the first maximum length code points from line.
  - 3. Append a U+000D CARRIAGE RETURN character (CR) to *output*.
  - 4. Append a U+000A LINE FEED character (LF) to *output*.
  - 5. Append a U+0020 SPACE character to *output*.
  - 6. Let *maximum length* be 74.
- 8. Append (what remains of) line to output.
- 9. Append a U+000D CARRIAGE RETURN character (CR) to *output*.
- 10. Append a U+000A LINE FEED character (LF) to output.

When the steps above require the user agent to obtain the result of **collecting vCard subproperties** named *subname* in *subitem*, the user agent must run the following steps:

- 1. Let *value* be the empty string.
- 2. For each property named *subname* in the item *subitem*, run the following substeps:
  - 1. If the value<sup>p791</sup> of the property is itself an item<sup>p787</sup>, then skip this property.
  - 2. If this is not the first property named *subname* in *subitem* (ignoring any that were skipped by the previous step), then append a U+002C COMMA character (,) to *value*.
  - 3. Append the result of escaping the vCard text string<sup>p805</sup> given by the value<sup>p791</sup> of the property to value.
- 3. Return value.

When the steps above require the user agent to obtain the result of **collecting the first vCard subproperty** named *subname* in *subitem*, the user agent must run the following steps:

- 1. If there are no properties named subname in subitem, then return the empty string.
- 2. If the <u>value<sup>p791</sup></u> of the first property named*subname*in*subitem*is an <u>item<sup><math>p787</sup></u>, then return the empty string.</u></sup></u></sup>
- 3. Return the result of escaping the vCard text string<sup>p805</sup> given by the value<sup>p791</sup> of the first property named subname in subitem.

When the above algorithms say the user agent is to **escape the vCard text string** *value*, the user agent must use the following steps:

- 1. Prefix every U+005C REVERSE SOLIDUS character (\) in value with another U+005C REVERSE SOLIDUS character (\).
- 2. Prefix every U+002C COMMA character (,) in value with a U+005C REVERSE SOLIDUS character (\).

- 3. Prefix every U+003B SEMICOLON character (;) in value with a U+005C REVERSE SOLIDUS character (\).
- 4. Replace every U+000D CARRIAGE RETURN U+000A LINE FEED character pair (CRLF) in *value* with a U+005C REVERSE SOLIDUS character (\) followed by a U+006E LATIN SMALL LETTER N character (n).
- 5. Replace every remaining U+000D CARRIAGE RETURN (CR) or U+000A LINE FEED (LF) character in *value* with a U+005C REVERSE SOLIDUS character (\) followed by a U+006E LATIN SMALL LETTER N character (n).
- 6. Return the mutated value.

## Note

This algorithm can generate invalid vCard output, if the input does not conform to the rules described for the http://microformats.org/profile/hcard<sup>p794</sup> item type<sup>p787</sup> and defined property names<sup>p790</sup>.

## 5.3.1.2 Examples § P80

This section is non-normative.

## Example

Here is a long example vCard for a fictional character called "Jack Bauer":

```
<section id="jack" itemscope itemtype="http://microformats.org/profile/hcard">
<h1 itemprop="fn">
 <span itemprop="n" itemscope>
  <span itemprop="given-name">Jack</span>
  <span itemprop="family-name">Bauer</span>
 </span>
</h1>
<img itemprop="photo" alt="" src="jack-bauer.jpg">
<span itemprop="organization-name">Counter-Terrorist Unit</span>
 (<span itemprop="organization-unit">Los Angeles Division</span>)
<p>
 <span itemprop="adr" itemscope>
  <span itemprop="street-address">10201 W. Pico Blvd.</span><br>
  <span itemprop="locality">Los Angeles</span>,
  <span itemprop="region">CA</span>
  <span itemprop="postal-code">90064</span><br>
  <span itemprop="country-name">United States</span><br>
 </span>
 <span itemprop="geo">34.052339;-118.410623</span>
<h2>Assorted Contact Methods</h2>
itemprop="tel" itemscope>
  <span itemprop="value">+1 (310) 597 3781</span> <span itemprop="type">work</span>
  <meta itemprop="type" content="voice">
 <a itemprop="url" href="https://en.wikipedia.org/wiki/Jack_Bauer">I'm on Wikipedia</a>
 so you can leave a message on my user talk page.
 <a itemprop="url" href="http://www.jackbauerfacts.com/">Jack Bauer Facts</a>
 itemprop="email"><a</li>
href="mailto:j.bauer@la.ctu.gov.invalid">j.bauer@la.ctu.gov.invalid</a>
 itemprop="tel" itemscope>
  <span itemprop="value">+1 (310) 555 3781</span> <span>
  <meta itemprop="type" content="cell">mobile phone</span>
 <ins datetime="2008-07-20 21:00:00+01:00">
```

```
<meta itemprop="rev" content="2008-07-20 21:00:00+01:00">
    <strong>Update!</strong>
    My new <span itemprop="type">home</span> phone number is
    <span itemprop="value">01632 960 123</span>.
</ins>
</section>
```

The odd line wrapping is needed because newlines are meaningful in microdata: newlines would be preserved in a conversion to, for example, the vCard format.

### Example

This example shows a site's contact details (using the address<sup>p219</sup> element) containing an address with two street components:

```
<address itemscope itemtype="http://microformats.org/profile/hcard">
<strong itemprop="fn"><span itemprop="n" itemscope><span itemprop="given-name">Alfred</span>
<span itemprop="family-name">Person</span></strong> <br>
<span itemprop="adr" itemscope>
<span itemprop="street-address">1600 Amphitheatre Parkway</span> <br>
<span itemprop="street-address">Building 43, Second Floor</span> <br>
<span itemprop="locality">Mountain View</span>,
<span itemprop="locality">Mountain View</span>,
<span itemprop="region">CA</span> <span itemprop="postal-code">94043</span>
</span>
</address>
```

#### Example

The vCard vocabulary can be used to just mark up people's names:

```
<span itemscope itemtype="http://microformats.org/profile/hcard"
><span itemprop=fn><span itemprop="n" itemscope><span itemprop="given-name"
>George</span> <span itemprop="family-name">Washington</span></span
></span></span></span></span></span></span></span></span></span></span></span></span></span></span></span></span></span></span></span></span></span></span></span></span></span></span></span></span></span></span></span></span></span></span></span></span></span></span></span></span></span></span></span></span></span></span></span></span></span></span></span></span></span></span></span></span></span></span></span></span></span></span></span></span></span></span></span></span></span></span></span></span></span></span></span></span></span></span></span></span></span></span></span></span></span></span></span></span></span></span></span></span></span></span></span></span></span></span></span></span></span></span></span></span></span></span></span></span></span></span></span></span></span></span></span></pan>
```

This creates a single item with a two name-value pairs, one with the name "fn" and the value "George Washington", and the other with the name "n" and a second item as its value, the second item having the two name-value pairs "given-name" and "family-name" with the values "George" and "Washington" respectively. This is defined to map to the following vCard:

BEGIN:VCARD
PROFILE:VCARD
VERSION:4.0
SOURCE:document's address
FN:George Washington
N:Washington;George;;;
END:VCARD

## 5.3.2 vEvent §p80

An item with the item type<sup>p787</sup> http://microformats.org/profile/hcalendar#vevent represents an event.

This vocabulary does not support global identifiers for items<sup>p788</sup>.

The following are the type's <u>defined property names<sup>p790</sup></u>. They are based on the vocabulary defined in *Internet Calendaring and Scheduling Core Object Specification (iCalendar)*, where more information on how to interpret the values can be found. [RFC5545]<sup>p1461</sup>

## Note

Only the parts of the iCalendar vocabulary relating to events are used here; this vocabulary cannot express a complete iCalendar instance.

#### attach

Gives the address of an associated document for the event.

The value<sup>p791</sup> must be an absolute URL.

Any number of properties with the name <u>attach<sup>p800</sup></u> may be present within each <u>item<sup>p787</sup></u> with the type <u>http://microformats.org/</u> profile/hcalendar#vevent<sup>p807</sup>.

### categories

Gives the name of a category or tag that the event could be classified as.

The <u>value<sup>p791</sup></u> must be text.</u></sup>

Any number of properties with the name <u>categories<sup>p808</sup></u> may be present within each <u>item<sup>p787</sup></u> with the type <u>http://microformats.org/profile/hcalendar#vevent<sup>p807</sup></u>.

#### class

Gives the access classification of the information regarding the event.

The <u>value<sup>p791</sup></u> must be text with one of the following values:

public

- privateconfidential
- confidential

### **∆Warning**!

This is merely advisory and cannot be considered a confidentiality measure.

A single property with the name <u>class<sup>p808</sup></u> may be present within each <u>item<sup>p787</sup></u> with the type <u>http://microformats.org/profile/</u> <u>hcalendar#vevent<sup>p807</sup></u>.

#### comment

Gives a comment regarding the event.

The value<sup>p791</sup> must be text.

Any number of properties with the name <u>comment<sup>p808</sup></u> may be present within each <u>item<sup>p787</sup></u> with the type <u>http://microformats.org/profile/hcalendar#vevent<sup>p807</sup></u>.

#### description

Gives a detailed description of the event.

The <u>value<sup>p791</sup></u> must be text.</u></sup>

A single property with the name <u>description<sup>p808</sup></u> may be present within each <u>item<sup>p787</sup></u> with the type <u>http://microformats.org/</u> profile/hcalendar#vevent<sup>p807</sup>.

#### geo

Gives the geographical position of the event.

The value<sup>p791</sup> must be text and must match the following syntax:

- 1. Optionally, either a U+002B PLUS SIGN character (+) or a U+002D HYPHEN-MINUS character (-).
- 2. One or more ASCII digits.
- 3. Optionally\*, a U+002E FULL STOP character (.) followed by one or more ASCII digits.
- 4. A U+003B SEMICOLON character (;).
- 5. Optionally, either a U+002B PLUS SIGN character (+) or a U+002D HYPHEN-MINUS character (-).
- 6. One or more ASCII digits.
- 7. Optionally\*, a U+002E FULL STOP character (.) followed by one or more ASCII digits.

The optional components marked with an asterisk (\*) should be included, and should have six digits each.

#### Note

The value specifies latitude and longitude, in that order (i.e., "LAT LON" ordering), in decimal degrees. The longitude represents the location east and west of the prime meridian as a positive or negative real number, respectively. The latitude represents the location north and south of the equator as a positive or negative real number, respectively.

A single property with the name  $geo^{p808}$  may be present within each <u>item p787</u> with the type <u>http://microformats.org/profile/</u> hcalendar#vevent p807.

### location

Gives the location of the event.

The value<sup>p791</sup> must be text.

A single property with the name <u>location<sup>p809</sup></u> may be present within each <u>item<sup>p787</sup></u> with the type <u>http://microformats.org/</u> <u>profile/hcalendar#vevent<sup>p807</sup></u>.

#### resources

Gives a resource that will be needed for the event.

The value<sup>p791</sup> must be text.

Any number of properties with the name <u>resources<sup>p809</sup></u> may be present within each <u>item<sup>p787</sup></u> with the type <u>http://microformats.org/profile/hcalendar#vevent<sup>p807</sup></u>.

#### status

Gives the confirmation status of the event.

The <u>value<sup>p791</sup></u> must be text with one of the following values:

- tentative
- confirmedcanceled

cunceteu

A single property with the name <u>status</u><sup>p809</sup> may be present within each <u>item</u><sup>p787</sup> with the type <u>http://microformats.org/</u> <u>profile/hcalendar#vevent</u><sup>p807</sup>.

#### summary

Gives a short summary of the event.

The value<sup>p791</sup> must be text.

User agents should replace U+000A LINE FEED (LF) characters in the value<sup>p791</sup> by U+0020 SPACE characters when using the value.

A single property with the name <u>summary<sup>p809</sup></u> may be present within each <u>item<sup>p787</sup></u> with the type <u>http://microformats.org/</u> <u>profile/hcalendar#vevent<sup>p807</sup></u>.

#### dtend

Gives the date and time by which the event ends.

If the property with the name <u>dtend<sup>p809</sup></u> is present within an <u>item<sup>p787</sup></u> with the type <u>http://microformats.org/profile/</u> <u>hcalendar#vevent<sup>p807</sup></u> that has a property with the name <u>dtstart<sup>p810</sup></u> whose value is a <u>valid date string<sup>p81</sup></u>, then the <u>value<sup>p791</sup></u> of the property with the name <u>dtend<sup>p809</sup></u> must be text that is a <u>valid date string<sup>p81</sup></u> also. Otherwise, the <u>value<sup>p791</sup></u> of the property must be text that is a <u>valid global date and time string<sup>p85</sup></u>.

In either case, the value  $p^{291}$  be later in time than the value of the dtstart property of the same item  $p^{787}$ .

## Note

The time given by the  $\frac{dtend^{p809}}{property}$  property is not inclusive. For day-long events, therefore, the  $\frac{dtend^{p809}}{property}$  property's <u>value^{p791}</u> will be the day after the end of the event.

A single property with the name dtend<sup>p809</sup> may be present within each item<sup>p787</sup> with the type http://microformats.org/profile/

hcalendar#vevent<sup>p807</sup>, so long as that <a href="http://microformats.org/profile/hcalendar#vevent">http://microformats.org/profile/hcalendar#vevent</a><sup>p807</sup> does not have a property with the name <a href="http://microformats.org/profile/hcalendar#vevent">does not have a property with the name <a href="http://microformats.org/profile/hcalendar#vevent">does not have a property with the name <a href="http://microformats.org/profile/hcalendar#vevent">does not have a property with the name <a href="http://microformats.org/profile/hcalendar#vevent">does not have a property with the name <a href="http://microformats.org/profile/hcalendar#vevent">duration</a><sup>p807</sup>

#### dtstart

Gives the date and time at which the event starts.

The value<sup>p791</sup> must be text that is either a valid date string<sup>p81</sup> or a valid global date and time string<sup>p85</sup>.

Exactly one property with the name  $dtstart^{p810}$  must be present within each <u>item<sup>p787</sup></u> with the type <u>http://microformats.org/</u> profile/hcalendar#vevent<sup>p807</sup>.

### duration

Gives the duration of the event.

The value<sup>p791</sup> must be text that is a valid vevent duration string<sup>p811</sup>.

The duration represented is the sum of all the durations represented by integers in the value.

A single property with the name <u>duration<sup>p810</sup></u> may be present within each <u>item<sup>p787</sup></u> with the type <u>http://microformats.org/</u> <u>profile/hcalendar#vevent<sup>p807</sup></u>, so long as that <u>http://microformats.org/profile/hcalendar#vevent<sup>p807</sup></u> does not have a property with the name <u>dtend<sup>p809</sup></u>.

#### transp

Gives whether the event is to be considered as consuming time on a calendar, for the purpose of free-busy time searches.

The <u>value<sup>p791</sup></u> must be text with one of the following values:</u></sup>

- opaque
- transparent

A single property with the name  $\frac{\text{transp}^{p810}}{\text{profile}/\text{hcalendar#vevent}^{p807}}$  may be present within each  $\frac{1}{1000}$  with the type  $\frac{1}{1000}$  with the type  $\frac{1}{1000}$  may be present within each  $\frac{1}{1000}$  with the type  $\frac{1}{1000}$  may be present within each  $\frac{1}{1000}$  with the type  $\frac{1}{1000}$  may be present within each  $\frac{1}{1000}$  with the type  $\frac{1}{1000}$  may be present within each  $\frac{1}{1000}$  with the type  $\frac{1}{1000}$  may be present within each  $\frac{1}{1000}$  with the type  $\frac{1}{1000}$  may be present within each  $\frac{1}{1000}$  with the type  $\frac{1}{1000}$  may be present within each  $\frac{1}{1000}$  with the type  $\frac{1}{1000}$  may be present within each  $\frac{1}{1000}$  with the type  $\frac{1}{1000}$  may be present within each  $\frac{1}{1000}$  with the type  $\frac{1}{1000}$  may be present within each  $\frac{1}{1000}$  may be present within each  $\frac{1}{1000}$  may be present within each  $\frac{1}{1000}$  may be present  $\frac{1}{1000}$  may be present

#### contact

Gives the contact information for the event.

The value<sup>p791</sup> must be text.

Any number of properties with the name  $contact^{p810}$  may be present within each  $item^{p787}$  with the type  $http://microformats.org/profile/hcalendar#vevent^{p807}$ .

#### url

Gives a <u>URL</u> for the event.

The value<sup>p791</sup> must be an absolute URL.

A single property with the name  $url^{p810}$  may be present within each <u>item<sup>p787</sup></u> with the type <u>http://microformats.org/profile/</u> hcalendar#vevent<sup>p807</sup>.

#### uid

Gives a globally unique identifier corresponding to the event.

The <u>value<sup>p791</sup></u> must be text.

A single property with the name  $uid^{p810}$  may be present within each  $item^{p787}$  with the type  $http://microformats.org/profile/hcalendar#vevent^{p807}$ .

### exdate

Gives a date and time at which the event does not occur despite the recurrence rules.

The value<sup>p791</sup> must be text that is either a valid date string<sup>p81</sup> or a valid global date and time string<sup>p85</sup>.

Any number of properties with the name  $exdate^{p810}$  may be present within each  $item^{p787}$  with the type  $http://microformats.org/profile/hcalendar#vevent^{p807}$ .

### rdate

Gives a date and time at which the event recurs.

The <u>value<sup>p791</sup></u> must be text that is one of the following:

- A valid date string<sup>p81</sup>.
- A valid global date and time string<sup>p85</sup>.
- A <u>valid global date and time string<sup>p85</sup></u> followed by a U+002F SOLIDUS character (/) followed by a second <u>valid global date</u> and time string<sup>p85</sup> representing a later time.
- A valid global date and time string<sup>p85</sup> followed by a U+002F SOLIDUS character (/) followed by a valid vevent duration string<sup>p811</sup>.

Any number of properties with the name  $rdate^{p811}$  may be present within each item <sup>p787</sup> with the type <u>http://microformats.org/</u> profile/hcalendar#vevent<sup>p807</sup>.

## rrule

Gives a rule for finding dates and times at which the event occurs.

The value<sup>p791</sup> must be text that matches the RECUR value type defined in *iCalendar*. [REC5545]<sup>p1461</sup>

A single property with the name <u>rrule<sup>p811</sup></u> may be present within each <u>item<sup>p787</sup></u> with the type <u>http://microformats.org/profile/</u> <u>hcalendar#vevent<sup>p807</sup></u>.

## created

Gives the date and time at which the event information was first created in a calendaring system.

The value<sup>p791</sup> must be text that is a valid global date and time string<sup>p85</sup>.

A single property with the name <u>created<sup>p811</sup></u> may be present within each <u>item<sup>p787</sup></u> with the type <u>http://microformats.org/</u> <u>profile/hcalendar#vevent<sup>p807</sup></u>.

## last-modified

Gives the date and time at which the event information was last modified in a calendaring system.

The value<sup>p791</sup> must be text that is a valid global date and time string<sup>p85</sup>.

A single property with the name <u>last-modified<sup>p811</sup></u> may be present within each <u>item<sup>p787</sup></u> with the type <u>http://microformats.org/</u> profile/hcalendar#vevent<sup>p807</sup>.

### sequence

Gives a revision number for the event information.

The value<sup>p791</sup> must be text that is a valid non-negative integer<sup>p75</sup>.

A single property with the name sequence<sup>p811</sup></sup> may be present within each <u>item<sup>p787</sup></u> with the type <u>http://microformats.org/</u><u>profile/hcalendar#vevent<sup>p807</sup></u>.</u></sup></u></sup>

## A string is a **valid vevent duration string** if it matches the following pattern:

- 1. A U+0050 LATIN CAPITAL LETTER P character (P).
- 2. One of the following:
  - A <u>valid non-negative integer</u><sup>p75</sup> followed by a U+0057 LATIN CAPITAL LETTER W character (W). The integer represents a duration of that number of weeks.
  - At least one, and possible both in this order, of the following:
    - 1. A <u>valid non-negative integer<sup>p75</sup></u> followed by a U+0044 LATIN CAPITAL LETTER D character (D). The integer represents a duration of that number of days.
    - 2. A U+0054 LATIN CAPITAL LETTER T character (T) followed by any one of the following, or the first and second of the following in that order, or the second and third of the following in that order, or all three of

the following in this order:

- 1. A <u>valid non-negative integer</u><sup>p75</sup> followed by a U+0048 LATIN CAPITAL LETTER H character (H). The integer represents a duration of that number of hours.
- 2. A <u>valid non-negative integer<sup>p75</sup></u> followed by a U+004D LATIN CAPITAL LETTER M character (M). The integer represents a duration of that number of minutes.
- A <u>valid non-negative integer<sup>p75</sup></u> followed by a U+0053 LATIN CAPITAL LETTER S character (S). The integer represents a duration of that number of seconds.

## 5.3.2.1 Conversion to iCalendar $\,\S^{\scriptscriptstyle P^{B1}}$

Given a list of nodes *nodes* in a <u>Document<sup>p128</sup></u>, a user agent must run the following algorithm to **extract any vEvent data represented by those nodes**:

- If none of the nodes in *nodes* are items<sup>p787</sup> with the type <u>http://microformats.org/profile/hcalendar#vevent<sup>p887</sup></u>, then there is no vEvent data. Abort the algorithm, returning nothing.
- 2. Let *output* be an empty string.
- 3. Add an iCalendar line<sup>p813</sup> with the type "BEGIN" and the value "VCALENDAR" to *output*.
- 4. Add an iCalendar line<sup>p813</sup> with the type "PRODID" and the value equal to a user-agent-specific string representing the user agent to *output*.
- 5. Add an iCalendar line <sup>p813</sup> with the type "VERSION" and the value "2.0" to *output*.
- 6. For each node *node* in *nodes* that is an <u>item<sup>p787</sup></u> with the type <u>http://microformats.org/profile/hcalendar#vevent<sup>p807</sup></u>, run the following steps:
  - 1. Add an iCalendar line <sup>p813</sup> with the type "BEGIN" and the value "VEVENT" to *output*.
  - Add an iCalendar line<sup>p813</sup> with the type "DTSTAMP" and a value consisting of an iCalendar DATE-TIME string representing the current date and time, with the annotation "VALUE=DATE-TIME", to *output*. [REC5545]<sup>p1461</sup>
  - 3. For each element *element* that is a property of the item<sup>p792</sup> node: for each name name in *element*'s property names<sup>p790</sup>, run the appropriate set of substeps from the following list:

#### If the property's value<sup>p791</sup> is an item<sup>p787</sup>

Skip the property.

If the property is dtend<sup>p809</sup>

- If the property is dtstart<sup>p810</sup>
- If the property is <u>exdate<sup>p810</sup></u>
- If the property is <u>rdate<sup>p811</sup></u>
- If the property is <u>created</u><sup>p811</sup>
- If the property is <u>last-modified</u><sup>p811</sup>

Let *value* be the result of stripping all U+002D HYPHEN-MINUS (-) and U+003A COLON (:) characters from the property's <u>value<sup>p791</sup></u>.

If the property's value  $p^{p91}$  is a valid date string  $p^{p81}$  then add an iCalendar line  $p^{p813}$  with the type name and the value value to output, with the annotation "VALUE=DATE".

Otherwise, if the property's <u>value  $^{p791}$ </u> is a <u>valid global date and time string  $^{p85}$ </u> then <u>add an iCalendar line  $^{p813}$ </u> with the type *name* and the value value to *output*, with the annotation "VALUE=DATE-TIME".

Otherwise skip the property.

#### Otherwise

Add an iCalendar line<sup>p813</sup> with the type name and the property's value<sup>p791</sup> to output.

4. Add an iCalendar line  $p^{R13}$  with the type "END" and the value "VEVENT" to *output*.

7. Add an iCalendar line<sup>p813</sup> with the type "END" and the value "VCALENDAR" to output.

When the above algorithm says that the user agent is to **add an iCalendar line** consisting of a type *type*, a value *value*, and optionally an annotation, to a string *output*, it must run the following steps:

- 1. Let *line* be an empty string.
- 2. Append type, converted to ASCII uppercase, to line.
- 3. If there is an annotation:
  - 1. Append a U+003B SEMICOLON character (;) to *line*.
  - 2. Append the annotation to *line*.
- 4. Append a U+003A COLON character (:) to *line*.
- 5. Prefix every U+005C REVERSE SOLIDUS character (\) in value with another U+005C REVERSE SOLIDUS character (\).
- 6. Prefix every U+002C COMMA character (,) in *value* with a U+005C REVERSE SOLIDUS character (\).
- 7. Prefix every U+003B SEMICOLON character (;) in value with a U+005C REVERSE SOLIDUS character (\).
- 8. Replace every U+000D CARRIAGE RETURN U+000A LINE FEED character pair (CRLF) in *value* with a U+005C REVERSE SOLIDUS character (\) followed by a U+006E LATIN SMALL LETTER N character (n).
- 9. Replace every remaining U+000D CARRIAGE RETURN (CR) or U+000A LINE FEED (LF) character in *value* with a U+005C REVERSE SOLIDUS character (\) followed by a U+006E LATIN SMALL LETTER N character (n).
- 10. Append value to line.
- 11. Let maximum length be 75.
- 12. While *line*'s <u>code point length</u> is greater than *maximum length*:
  - 1. Append the first maximum length code points of line to output.
  - 2. Remove the first maximum length code points from line.
  - 3. Append a U+000D CARRIAGE RETURN character (CR) to *output*.
  - 4. Append a U+000A LINE FEED character (LF) to output.
  - 5. Append a U+0020 SPACE character to *output*.
  - 6. Let maximum length be 74.
- 13. Append (what remains of) line to output.
- 14. Append a U+000D CARRIAGE RETURN character (CR) to *output*.
- 15. Append a U+000A LINE FEED character (LF) to output.

## Note

This algorithm can generate invalid iCalendar output, if the input does not conform to the rules described for the  $http://microformats.org/profile/hcalendar#vevent^{p807}$  item type  $p^{787}$  and defined property names  $p^{790}$ .

## 5.3.2.2 Examples § P81

This section is non-normative.

## Example

Here is an example of a page that uses the vEvent vocabulary to mark up an event:

<body itemscope itemtype="http://microformats.org/profile/hcalendar#vevent">

. . .

```
<hl itemprop="summary">Bluesday Tuesday: Money Road</hl>
...
<time itemprop="dtstart" datetime="2009-05-05T19:00:00Z">May 5th @ 7pm</time>
(until <time itemprop="dtend" datetime="2009-05-05T21:00:00Z">9pm</time>)
...
<a href="http://livebrum.co.uk/2009/05/05/bluesday-tuesday-money-road"
    rel="bookmark" itemprop="url">Link to this page</a>
...
<Location: <span itemprop="location">The RoadHouse</span>
...
<input type=button value="Add to Calendar"
    onclick="location = getCalendar(this)">
...
<meta itemprop="description" content="via livebrum.co.uk">
```

The getCalendar() function is left as an exercise for the reader.

The same page could offer some markup, such as the following, for copy-and-pasting into blogs:

## 5.3.3 Licensing works §P81

An item with the item type<sup>p787</sup> http://n.whatwg.org/work represents a work (e.g. an article, an image, a video, a song, etc.). This type is primarily intended to allow authors to include licensing information for works.

The following are the type's <u>defined property names<sup>p790</sup></u>.

#### work

Identifies the work being described.

The value<sup>p791</sup> must be an absolute URL.

Exactly one property with the name work<sup>p814</sup> must be present within each item<sup>p787</sup> with the type http://n.whatwg.org/work<sup>p814</sup>.

#### title

Gives the name of the work.

A single property with the name title<sup>p814</sup> may be present within each item<sup>p787</sup> with the type http://n.whatwg.org/work<sup>p814</sup>.

#### author

Gives the name or contact information of one of the authors or creators of the work.

The value<sup>p791</sup> must be either an item<sup>p787</sup> with the type <a href="http://microformats.org/profile/hcard">http://microformats.org/profile/hcard</a>, or text.

Any number of properties with the name  $author^{p814}$  may be present within each item <sup>p787</sup> with the type  $http://n.whatwg.org/work^{p814}$ .

## license

Identifies one of the licenses under which the work is available.

The value<sup>p791</sup> must be an absolute URL.

Any number of properties with the name <u>license<sup>p815</sup></u> may be present within each <u>item<sup>p787</sup></u> with the type <u>http://n.whatwg.org/</u> work<sup>p814</sup>.

## 5.3.3.1 Examples § P81

This section is non-normative.

## Example

This example shows an embedded image entitled *My Pond*, licensed under the Creative Commons Attribution-Share Alike 4.0 International License and the MIT license simultaneously.

```
<figure itemscope itemtype="http://n.whatwg.org/work">
<ing itemprop="work" src="mypond.jpeg">
<figcaption>
<cite itemprop="title">My Pond</cite>
<small>Licensed under the <a itemprop="license"
href="https://creativecommons.org/licenses/by-sa/4.0/">Creative
Commons Attribution-Share Alike 4.0 International License</a>
and the <a itemprop="license"
href="http://www.opensource.org/licenses/mit-license.php">MIT
license</a>
</figcaption>
</figcaption>
```

## 5.4 Converting HTML to other formats §P81

## 5.4.1 JSON §P81

Given a list of nodes *nodes* in a <u>Document<sup>p128</sup></u>, a user agent must run the following algorithm to **extract the microdata from those nodes into a JSON form**:

- 1. Let *result* be an empty object.
- 2. Let *items* be an empty array.
- For each node in nodes, check if the element is a top-level microdata item<sup>p792</sup>, and if it is then get the object<sup>p815</sup> for that element and add it to items.
- 4. Add an entry to result called "items" whose value is the array items.
- 5. Return the result of serializing *result* to JSON in the shortest possible way (meaning no whitespace between tokens, no unnecessary zero digits in numbers, and only using Unicode escapes in strings for characters that do not have a dedicated escape sequence), and with a lowercase "e" used, when appropriate, in the representation of any numbers. [JSON]<sup>p1459</sup>

### Note

This algorithm returns an object with a single property that is an array, instead of just returning an array, so that it is possible to extend the algorithm in the future if necessary.

When the user agent is to **get the object** for an item *item*, optionally with a list of elements *memory*, it must run the following substeps:

1. Let result be an empty object.

- 2. If no memory was passed to the algorithm, let memory be an empty list.
- 3. Add item to memory.
- If the *item* has any <u>item types<sup>p787</sup></u>, add an entry to *result* called "type" whose value is an array listing the <u>item types<sup>p787</sup></u> of *item*, in the order they were specified on the <u>itemtype<sup>p787</sup></u> attribute.
- 5. If the *item* has a <u>global identifier<sup>p788</sup></u>, add an entry to *result* called "id" whose value is the <u>global identifier<sup>p788</sup></u> of *item*.
- 6. Let *properties* be an empty object.
- 7. For each element *element* that has one or more property names<sup>p790</sup> and is one of <u>the properties of the item<sup>p792</sup></u> *item*, in the order those elements are given by the algorithm that returns <u>the properties of an item<sup>p792</sup></u>, run the following substeps:
  - 1. Let *value* be the property value<sup>p791</sup> of *element*.
  - If value is an item<sup>p787</sup>, then: If value is in memory, then let value be the string "ERROR". Otherwise, <u>get the</u>
     <u>object<sup>p815</sup></u> for value, passing a copy of memory, and then replace value with the object returned from those steps.
  - 3. For each name *name* in *element*'s <u>property names <sup>p790</sup></u>, run the following substeps:
    - 1. If there is no entry named *name* in *properties*, then add an entry named *name* to *properties* whose value is an empty array.
    - 2. Append value to the entry named name in properties.
- 8. Add an entry to result called "properties" whose value is the object properties.
- 9. Return result.

## Example

For example, take this markup:

```
<!DOCTYPE HTML>
<html lang="en">
<title>My Blog</title>
<article itemscope itemtype="http://schema.org/BlogPosting">
<header>
 <h1 itemprop="headline">Progress report</h1>
 <time itemprop="datePublished" datetime="2013-08-29">today</time>
 k itemprop="url" href="?comments=0">
</header>
 All in all, he's doing well with his swim lessons. The biggest thing was he had trouble
putting his head in, but we got it down.
<section>
 <h1>Comments</h1>
 <article itemprop="comment" itemscope itemtype="http://schema.org/UserComments" id="c1">
  k itemprop="url" href="#c1">
  <footer>
   Posted by: <span itemprop="creator" itemscope itemtype="http://schema.org/Person">
    <span itemprop="name">Greg</span>
   </span>
   <time itemprop="commentTime" datetime="2013-08-29">15 minutes ago</time>
  </footer>
  Ha!
 </article>
 <article itemprop="comment" itemscope itemtype="http://schema.org/UserComments" id="c2">
  k itemprop="url" href="#c2">
  <footer>
   Posted by: <span itemprop="creator" itemscope itemtype="http://schema.org/Person">
    <span itemprop="name">Charlotte</span>
   </span>
   <time itemprop="commentTime" datetime="2013-08-29">5 minutes ago</time>
  </footer>
  When you say "we got it down"...
```

```
</article>
</section>
</article>
```

It would be turned into the following JSON by the algorithm above (supposing that the page's URL was https://blog.example.com/progress-report):

```
{
 "items": [
   {
      "type": [ "http://schema.org/BlogPosting" ],
      "properties": {
        "headline": [ "Progress report" ],
        "datePublished": [ "2013-08-29" ],
        "url": [ "https://blog.example.com/progress-report?comments=0" ],
        "comment": [
         {
            "type": [ "http://schema.org/UserComments" ],
            "properties": {
              "url": [ "https://blog.example.com/progress-report#c1" ],
              "creator": [
               {
                  "type": [ "http://schema.org/Person" ],
                  "properties": {
                    "name": [ "Greg" ]
                  }
                }
              ],
              "commentTime": [ "2013-08-29" ]
            }
          },
          {
            "type": [ "http://schema.org/UserComments" ],
            "properties": {
              "url": [ "https://blog.example.com/progress-report#c2" ],
              "creator": [
               {
                  "type": [ "http://schema.org/Person" ],
                  "properties": {
                   "name": [ "Charlotte" ]
                  }
                }
              ],
              "commentTime": [ "2013-08-29" ]
            }
         }
       ]
     }
   }
 ]
}
```

# 6 User interaction §P81

# 6.1 The hidden<sup>p818</sup> attribute §<sup>p81</sup>

All <u>HTML elements<sup>p45</sup></u> may have the**hidden**content attribute set. The**hidden**attribute is an <u>enumerated attribute</u><sup><math>p74</sup></sup> with the following keywords and states:</u></sup></sup>

Keyword	State	Brief description
hidden	hidden	Will not be rendered.
(the empty string)		
until-found	hidden until found	Will not be rendered, but content inside will be accessible to find-in-page <sup>P854</sup> and fragment navigation <sup>p1010</sup> .

The attribute's *missing value default<sup>p74</sup>*is the**not hidden**state, and its*invalid value default<sup><math>p74</sup></sup>*is the hidden<sup><math>p818</sup></sup> state.</sup></sup></sup>

When an element has the <u>hidden<sup>p818</sup></u> attribute in the <u>hidden<sup>p818</sup></u> state, it indicates that the element is not yet, or is no longer, directly relevant to the page's current state, or that it is being used to declare content to be reused by other parts of the page as opposed to being directly accessed by the user. User agents should not render elements that are in the <u>hidden<sup>p818</sup></u> state. This requirement may be implemented indirectly through the style layer. For example, a web browser could implement these requirements <u>using the rules</u> suggested in the <u>Rendering section<sup>p1371</sup></u>.

When an element has the <u>hidden<sup>p818</sup></u> attribute in the <u>hidden until found<sup>p818</sup></u> state, it indicates that the element is hidden like the <u>hidden<sup>p818</sup></u> state but the content inside the element will be accessible to <u>find-in-page<sup>p854</sup></u> and <u>fragment navigation<sup>p1010</sup></u>. When these features attempt to scroll to a target which is in the element's subtree, the user agent will remove the <u>hidden<sup>p818</sup></u> attribute in order to reveal the content before scrolling to it. In addition to removing the <u>hidden<sup>p818</sup></u> attribute, an event named <u>beforematch<sup>p1450</sup></u> is also fired on the element before the <u>hidden<sup>p818</sup></u> attribute is removed.

Web browsers will use 'content-visibility: hidden' instead of 'display: none' when the <u>hidden<sup>p818</sup></u> attribute is in the <u>hidden until found<sup>p818</sup></u> state, as specified in the <u>Rendering section<sup>p1371</sup></u>.

## Note

Because this attribute is typically implemented using CSS, it's also possible to override it using CSS. For instance, a rule that applies 'display: block' to all elements will cancel the effects of the <u>hidden</u><sup>p818</sup> state. Authors therefore have to take care when writing their style sheets to make sure that the attribute is still styled as expected. In addition, legacy user agents which don't support the <u>hidden</u> until found<sup>p818</sup> state will have 'display: none' instead of 'content-visibility: hidden', so authors are encouraged to make sure that their style sheets don't change the 'display' or 'content-visibility' properties of <u>hidden until found<sup>p818</sup></u> elements.

Since elements with the hidden  $p^{818}$  attribute in the hidden until found  $p^{818}$  state use 'content-visibility: hidden' instead of 'display: none', there are two caveats of the hidden until found  $p^{818}$  state that make it different from the hidden  $p^{818}$  state:

- 1. The element needs to be affected by <u>layout containment</u> in order to be revealed by find-in-page. This means that if the element in the <u>hidden until found<sup>p818</sup></u> state has a 'display' value of 'none', 'contents', or 'inline', then the element will not be revealed by find-in-page.
- 2. The element will still have a generated box when in the hidden until found<sup>p818</sup> state, which means that borders, margin, and padding will still be rendered around the element.

## Example

In the following skeletal example, the attribute is used to hide the web game's main screen until the user logs in:

```
<hl>The Example Game</hl>
<section id="login">
<section id="login"
</section id="login">
<section id="login"
</section id="login"
</sec
```

```
function login() {
    // switch screens
    document.getElementById('login').hidden = true;
    document.getElementById('game').hidden = false;
    }
    </script>
    </script>
    </section>
    <section id="game" hidden>
    ....
</section>
```

The <u>hidden<sup>p818</sup></u> attribute must not be used to hide content that could legitimately be shown in another presentation. For example, it is incorrect to use <u>hidden<sup>p818</sup></u> to hide panels in a tabbed dialog, because the tabbed interface is merely a kind of overflow presentation — one could equally well just show all the form controls in one big page with a scrollbar. It is similarly incorrect to use this attribute to hide content just from one presentation — if something is marked <u>hidden<sup>p818</sup></u>, it is hidden from all presentations, including, for instance, screen readers.

Elements that are not themselves <u>hidden<sup>p818</sup></u> must not <u>hyperlink<sup>p299</sup></u> to elements that are <u>hidden<sup>p818</sup></u>. The for attributes of <u>label<sup>p514</sup></u> and <u>output<sup>p580</sup></u> elements that are not themselves <u>hidden<sup>p818</sup></u> must similarly not refer to elements that are <u>hidden<sup>p818</sup></u>. In both cases, such references would cause user confusion.

Elements and scripts may, however, refer to elements that are <u>hidden<sup>p818</sup></u> in other contexts.

## Example

For example, it would be incorrect to use the <u>href<sup>299</sup></u> attribute to link to a section marked with the <u>hidden<sup>p818</sup></u> attribute. If the content is not applicable or relevant, then there is no reason to link to it.

It would be fine, however, to use the ARIA <u>aria-describedby</u> attribute to refer to descriptions that are themselves <u>hidden<sup>p818</sup></u>. While hiding the descriptions implies that they are not useful alone, they could be written in such a way that they are useful in the specific context of being referenced from the elements that they describe.

Similarly, a <u>canvas<sup>p671</sup></u> element with the <u>hidden<sup>p818</sup></u> attribute could be used by a scripted graphics engine as an off-screen buffer, and a form control could refer to a hidden <u>form<sup>p510</sup></u> element using its <u>form<sup>p593</sup></u> attribute.

Elements in a section hidden by the hidden<sup>p818</sup> attribute are still active, e.g. scripts and form controls in such sections still execute and submit respectively. Only their presentation to the user changes.

The **hidden** getter steps are:

- 1. If the <u>hidden<sup>p818</sup></u> attribute is in the <u>hidden until found<sup>p818</sup></u> state, then return "<u>until-found<sup>p818</sup></u>".
- 2. If the  $hidden^{p818}$  attribute is set, then return true.
- 3. Return false.

The <u>hidden<sup>p819</sup></u> setter steps are:

- If the given value is a string that is an ASCII case-insensitive match for "until-found<sup>p818</sup>", then set the hidden<sup>p818</sup> attribute to "until-found<sup>p818</sup>".
- 2. Otherwise, if the given value is false, then remove the <u>hidden<sup>p818</sup></u> attribute.</u></sup>
- 3. Otherwise, if the given value is the empty string, then remove the hidden<sup>p818</sup> attribute.
- 4. Otherwise, if the given value is null, then remove the hidden p818 attribute.
- 5. Otherwise, if the given value is 0, then remove the <u>hidden<sup>p818</sup></u> attribute.
- 6. Otherwise, if the given value is NaN, then remove the <u>hidden<sup>p818</sup></u> attribute.
- 7. Otherwise, set the hidden  $p^{818}$  attribute to the empty string.

The ancestor hidden-until-found revealing algorithm is to run the following steps on currentNode:

- 1. While *currentNode* has a parent node within the <u>flat tree</u>:
  - 1. If *currentNode* has the <u>hidden p818</u> attribute in the <u>hidden until found p818</u> state, then:
    - 1. <u>Fire an event named beforematch<sup>p1450</sup></u> at *currentNode*.
    - 2. Remove the hidden<sup>p818</sup> attribute from *currentNode*.
  - 2. Set *currentNode* to the parent node of *currentNode* within the <u>flat tree</u>.

# 6.2 Page visibility §<sup>p82</sup>

A <u>traversable navigable<sup>p979</sup></u>'s <u>system visibility state<sup>p979</sup></u>, including its initial value upon creation, is determined by the user agent. It represents, for example, whether the browser window is minimized, a browser tab is currently in the background, or a system element such as a task switcher obscures the page.

When a user-agent determines that the <u>system visibility state<sup>p979</sup></u> for <u>traversable navigable<sup>p979</sup></u> *traversable* has changed to *newState*, it must run the following steps:

- 1. Let navigables be the inclusive descendant navigables<sup>p983</sup> of traversable's active document<sup>p978</sup>.
- 2. For each navigable of navigables in what order? :
  - 1. Let *document* be *navigable*'s <u>active document<sup>p978</sup></u>.
  - Queue a global task<sup>p1106</sup> on the user interaction task source<sup>p1115</sup> given document's relevant global object<sup>p1071</sup> to update the visibility state<sup>p820</sup> of document with newState.

A <u>Document<sup>p128</sup></u> has a **visibility state**, which is either "hidden" or "visible", initially set to "hidden".

The **visibilityState** getter steps are to return <u>this</u>'s <u>visibility state</u><sup>p820</sup>.

The hidden getter steps are to return true if this's visibility state<sup>p820</sup> is "hidden", otherwise false.

To **update the visibility state** of <u>Document <sup>p128</sup></u> *document* to *visibilityState*:

- 1. If *document*'s <u>visibility state</u><sup>p820</sup> equals *visibilityState*, then return.
- 2. Set *document*'s <u>visibility state</u><sup>p820</sup> to *visibilityState*.
- 3. Queue a new VisibilityStateEntry<sup>p821</sup> whose visibility state<sup>p821</sup> is visibilityState and whose timestamp<sup>p821</sup> is the current high resolution time given document's relevant global object<sup>p1071</sup>.
- 4. Run the <u>screen orientation change steps</u> with *document*. [SCREENORIENTATION]<sup>p1462</sup>
- 5. Run the view transition page visibility change steps with *document*.
- 6. Run any **page visibility change steps** which may be defined in other specifications, with visibility state<sup>p820</sup> and document.

It would be better if specification authors sent a pull request to add calls from here into their specifications directly, instead of using the page visibility change steps<sup>p820</sup> hook, to ensure well-defined cross-specification call order. As of the time of this writing the following specifications are known to have page visibility change steps<sup>p820</sup>, which will be run in an unspecified order: *Device Posture API* and *Web NFC*. [DEVICEPOSTURE]<sup>p1457</sup> [WEBNFC]<sup>p1463</sup>

7. Fire an event named visibilitychange<sup>p1452</sup> at *document*, with its <u>bubbles</u> attribute initialized to true.

# 6.2.1 The <u>VisibilityStateEntry</u><sup>p821</sup> interface §<sup>p82</sup>

▲ MDN

The <u>VisibilityStateEntry<sup>p821</sup></u> interface exposes visibility changes to the document, from the moment the document becomes active.

#### Example

For example, this allows JavaScript code in the page to examine correlation between visibility changes and paint timing:

## Note

Since hiding a page can cause throttling of rendering and other user-agent operations, it is common to use visibility changes as an indication that such throttling has occurred. However, other things could also cause throttling in different browsers, such as long periods of inactivity.

_[Exposed=(Window)]						
<pre>interface VisibilityStateEntry : PerformanceEntry {</pre>						
readonly attribute DOMString <pre>name;</pre>	11	shadows	inherited	name		
readonly attribute DOMString <u>entryType;</u>	11	shadows	inherited	entryType		
<pre>readonly attribute DOMHighResTimeStamp startTime;</pre>	11	shadows	inherited	<u>startTime</u>		
readonly attribute unsigned long duration;	11	shadows	inherited	duration		
};						

The <u>VisibilityStateEntry</u><sup>p821</sup> has an associated <u>DOMHighResTimeStamp</u> timestamp.

The <u>VisibilityStateEntry<sup>p821</sup></u> has an associated "visible" or "hidden" visibility state.

The name getter steps are to return this's visibility state<sup>p821</sup>.

The entryType getter steps are to return "visibility-state".

The **startTime** getter steps are to return this's timestamp<sup>p821</sup>.

The duration getter steps are to return zero.

## 6.3 Inert subtrees §P82

## Note

See also **inert**<sup>p822</sup> for an explanation of the attribute of the same name.

A node (in particular elements and text nodes) can be **inert**. When a node is inert<sup>p821</sup>:

- Hit-testing must act as if the 'pointer-events' CSS property were set to 'none'.
- Text selection functionality must act as if the <u>'user-select'</u> CSS property were set to 'none'.
- If it is <u>editable</u>, the node behaves as if it were non-editable.
- The user agent should ignore the node for the purposes of <u>find-in-page<sup>p854</sup></u>.

### Note

Inert nodes generally cannot be focused, and user agents do not expose the inert nodes to accessibility APIs or assistive technologies. Inert nodes that are <u>commands<sup>p639</sup></u> will become inoperable to users, in the manner described above.

User agents may allow the user to override the restrictions on find-in-page<sup>P854</sup> and text selection, however.

By default, a node is not inert<sup>p821</sup>.

## 6.3.1 Modal dialogs and inert subtrees §P82

A <u>Document</u><sup>p128</sup> document is **blocked by a modal dialog** subject if subject is the topmost <u>dialog</u><sup>p642</sup> element in document's top layer. While document is so blocked, every node that is <u>connected</u> to document, with the exception of the subject element and its <u>flat tree</u> descendants, must become inert<sup>p821</sup>.

subject can additionally become inert<sup>p821</sup> via the inert<sup>p822</sup> attribute, but only if specified on subject itself (i.e., subject escapes inertness of ancestors); subject's flat tree descendants can become inert<sup>p821</sup> in a similar fashion.

### Note

The <u>dialog<sup>p642</sup></u> element's <u>showModal()</u><sup>p645</sup> method causes this mechanism to trigger, by <u>adding</u> the <u>dialog<sup>p642</sup></u> element to its <u>node</u> <u>document</u>'s <u>top layer</u>.

## 6.3.2 The inert attribute §P82

✓ MDN

The <u>inert<sup>p822</sup></u> attribute is a <u>boolean attribute<sup>p73</sup></u> that indicates, by its presence, that the element and all its <u>flat tree</u> descendants which don't otherwise escape inertness (such as modal dialogs) are to be made <u>inert<sup>p821</sup></u> by the user agent.

An inert subtree should not contain any content or controls which are critical to understanding or using aspects of the page which are not in the inert state. Content in an inert subtree will not be perceivable by all users, or interactive. Authors should not specify elements as inert unless the content they represent are also visually obscured in some way. In most cases, authors should not specify the <u>inert<sup>p821</sup></u> attribute on individual form controls. In these instances, the <u>disabled<sup>p597</sup></u> attribute is probably more appropriate.

## Example

The following example shows how to mark partially loaded content, visually obscured by a "loading" message, as inert.

```
<section aria-labelledby=s1>
 <h3 id=s1>Population by City</h3>
 <div class=container>
   <div class=loading>Loading...</div>
   <div inert>
     <form>
       <fieldset>
        <legend>Date range</legend>
        < div >
          <label for=start>Start</label>
          <input type=date id=start>
        </div>
        <div>
          <label for=end>End</label>
          <input type=date id=end>
        </div>
        <div>
          <button>Apply</button>
        </div>
       </fieldset>
     </form>
     <caption>From 20-- to 20--</caption>
      <thead>
        City
          State
          >20-- Population
          >20-- Population
          Percentage change
        </thead>
```

```
<!-- ... -->
</div>
</div>
</section>
```

## Population by City

	Loading	

The "loading" overlay obscures the inert content, making it visually apparent that the inert content is not presently accessible. Notice that the heading and "loading" text are not descendants of the element with the <u>inert<sup>p821</sup></u> attribute. This will ensure this text is accessible to all users, while the inert content cannot be interacted with by anyone.

## Note

By default, there is no persistent visual indication of an element or its subtree being inert. Appropriate visual styles for such content is often context-dependent. For instance, an inert off-screen navigation panel would not require a default style, as its off-screen position visually obscures the content. Similarly, a modal dialog<sup>p642</sup> element's backdrop will serve as the means to visually obscure the inert content of the web page, rather than styling the inert content specifically.

However, for many other situations authors are strongly encouraged to clearly mark what parts of their document are active and which are inert, to avoid user confusion. In particular, it is worth remembering that not all users can see all parts of a page at once; for example, users of screen readers, users on small devices or with magnifiers, and even users using particularly small windows might not be able to see the active part of a page and might get frustrated if inert sections are not obviously inert.

The **inert** IDL attribute must  $reflect^{p102}$  the content attribute of the same name.

## 6.4 Tracking user activation §<sup>p82</sup>

To prevent abuse of certain APIs that could be annoying to users (e.g., opening popups or vibrating phones), user agents allow these APIs only when the user is actively interacting with the web page or has interacted with the page at least once. This "active interaction" state is maintained through the mechanisms defined in this section.

## 6.4.1 Data model § P82

For the purpose of tracking user activation, each  $Window^{p913}$  W has two relevant values:

- A **last activation timestamp**, which is either a <u>DOMHighResTimeStamp</u>, positive infinity (indicating that *W* has never been activated), or negative infinity (indicating that the activation has been <u>consumed</u><sup>p825</sup>). Initially positive infinity.
- A last history-action activation timestamp, which is either a <u>DOMHighResTimeStamp</u> or positive infinity, initially positive infinity.

A user agent also defines a **transient activation duration**, which is a constant number indicating how long a user activation is available for certain <u>user activation-gated APIs<sup>p825</sup></u> (e.g., for opening popups).

## Note

The transient activation duration<sup>p823</sup> is expected be at most a few seconds, so that the user can possibly perceive the link between an interaction with the page and the page calling the activation-gated API.

We then have the following boolean user activation states for W:

#### Sticky activation

When the <u>current high resolution time</u> given W is greater than or equal to the <u>last activation timestamp<sup>P823</sup></u> in W, W is said to have <u>sticky activation<sup>P824</sup></u>.

This is W's historical activation state, indicating whether the user has ever interacted in W. It starts false, then changes to true (and never changes back to false) when W gets the very first activation notification  $p^{824}$ .

#### Transient activation

When the <u>current high resolution time</u> given W is greater than or equal to the <u>last activation timestamp<sup>p823</sup></u> in W, and less than the <u>last activation timestamp<sup>p823</sup></u> in W plus the <u>transient activation duration<sup>p823</sup></u>, then W is said to have <u>transient activation<sup>p824</sup></u>.

This is W's current activation state, indicating whether the user has interacted in W recently. This starts with a false value, and remains true for a limited time after every activation notification  $p^{824}$  W gets.

The <u>transient activation<sup>p824</sup></u> state is considered **expired** if it becomes false because the <u>transient activation duration<sup>p823</sup></u> time has elapsed since the last user activation. Note that it can become false even before the expiry time through an <u>activation</u> <u>consumption<sup>p825</sup></u>.

## History-action activation

When the last history-action activation timestamp<sup>p823</sup> of W is not equal to the last activation timestamp<sup>p823</sup> of W, then W is said to have history-action activation<sup>p824</sup>.

This is a special variant of user activation, used to allow access to certain session history APIs which, if used too frequently, would make it harder for the user to traverse back using browser  $UI^{p1058}$ . It starts with a false value, and becomes true whenever the user interacts with *W*, but is reset to false through history-action activation consumption<sup>p825</sup>. This ensures such APIs cannot be used multiple times in a row without an intervening user activation. But unlike transient activation<sup>p824</sup>, there is no time limit within which such APIs must be used.

#### Note

The last activation timestamp<sup>p823</sup> and last history-action activation timestamp<sup>p823</sup> are retained even after the Document<sup>p128</sup> changes its fully active<sup>p992</sup> status (e.g., after navigating away from a Document<sup>p128</sup>, or navigating to a cached Document<sup>p128</sup>). This means sticky activation<sup>p824</sup> state spans multiple navigations as long as the same Document<sup>p128</sup> gets reused. For the transient activation state, the original expiry<sup>p824</sup> time remains unchanged (i.e., the state still expires within the transient activation duration<sup>p823</sup> limit from the original activation triggering input event<sup>p825</sup>). It is important to consider this when deciding whether to base certain things off sticky activation<sup>p824</sup> or transient activation<sup>p824</sup>.

## 6.4.2 Processing model § P82

When a user interaction causes firing of an <u>activation triggering input event</u><sup>p825</sup> in a <u>Document</u><sup><math>p128</sup> document, the user agent must perform the following **activation notification** steps *before* <u>dispatching</u> the event:</sup></sup>

- 1. Assert: document is fully active p992.
- 2. Let windows be « document's relevant global object<sup>p1071</sup> ».
- 3. Extend windows with the active window <sup>p978</sup> of each of document's ancestor navigables <sup>p983</sup>.
- Extend windows with the active window<sup>p978</sup> of each of document's descendant navigables<sup>p983</sup>, filtered to include only those navigables<sup>p978</sup> whose active document<sup>p978</sup>'s origin is same origin<sup>p891</sup> with document's origin.
- 5. For each window in windows:
  - 1. Set *window*'s last activation timestamp<sup>p823</sup> to the <u>current high resolution time</u>.
  - 2. <u>Notify the close watcher manager about user activation<sup>p857</sup> given window</u>.

An activation triggering input event is any event whose isTrusted attribute is true and whose type is one of:

- "keydown", provided the key is neither the Esc key nor a shortcut key reserved by the user agent;
- "mousedown";
- "pointerdown", provided the event's pointerType is "mouse";
- "pointerup", provided the event's pointerType is not "mouse"; or
- "touchend".

Activation consuming APIs<sup>p825</sup> defined in this and other specifications can **consume user activation** by performing the following steps, given a Window<sup>p913</sup> W:

- 1. If W's <u>navigable<sup>p915</sup></u> is null, then return.
- 2. Let top be W's navigable<sup>p915</sup>'s top-level traversable<sup>p980</sup>.
- 3. Let navigables be the inclusive descendant navigables<sup>p983</sup> of top's active document<sup>p978</sup>.
- 4. Let windows be the list of Window<sup>p913</sup> objects constructed by taking the active window<sup>p978</sup> of each item in navigables.
- For each window in windows, if window's last activation timestamp<sup>p823</sup> is not positive infinity, then set window's last activation timestamp<sup>p823</sup> to negative infinity.

History-action activation-consuming APIs<sup>p825</sup> can **consume history-action user activation** by performing the following steps, given a <u>Window<sup>p913</sup></u> W:

- 1. If W's <u>navigable<sup>p915</sup></u> is null, then return.
- 2. Let top be W's navigable<sup>p915</sup>'s top-level traversable<sup>p980</sup>.
- 3. Let navigables be the inclusive descendant navigables<sup>p983</sup> of top's active document<sup>p978</sup>.
- 4. Let windows be the list of Window<sup>p913</sup> objects constructed by taking the active window<sup>p978</sup> of each item in navigables.
- For each window in windows, set window's last history-action activation timestamp<sup>p823</sup> to window's last activation timestamp<sup>p823</sup>.

## Note

Note the asymmetry in the sets of <u>browsing contexts<sup>p987</sup></u> in the page that are affected by an <u>activation notification<sup>p824</sup></u> vs an <u>activation consumption<sup>p825</sup></u>: an activation consumption changes (to false) the <u>transient activation<sup>p824</sup></u> states for all browsing contexts in the page, but an activation notification changes (to true) the states for a subset of those browsing contexts. The exhaustive nature of consumption here is deliberate: it prevents malicious sites from making multiple calls to an <u>activation</u> consuming <u>API<sup>p825</sup></u> from a single user activation (possibly by exploiting a deep hierarchy of <u>iframe<sup>p387</sup></u>s).

### 6.4.3 APIs gated by user activation § P82

APIs that are dependent on user activation are classified into different levels:

#### Sticky activation-gated APIs

These APIs require the sticky activation<sup>p824</sup> state to be true, so they are blocked until the very first user activation.

## Transient activation-gated APIs

These APIs require the transient activation  $p^{1824}$  state to be true, but they don't consume  $p^{1825}$  it, so multiple calls are allowed per user activation until the transient state expires  $p^{1824}$ .

## Transient activation-consuming APIs

These APIs require the transient activation<sup>p824</sup></sup> state to be true, and they consume user activation<sup><math>p825</sup></sup> in each call to prevent multiple calls per user activation.</sup></sup>

#### History-action activation-consuming APIs

These APIs require the history-action activation<sup>p824</sup> state to be true, and they consume history-action user activation<sup>p825</sup> in each call

## 6.4.4 The UserActivation<sup>p826</sup> interface §<sup>p82</sup>

Each <u>Window<sup>p913</sup></u> has an **associated UserActivation**, which is a <u>UserActivation<sup>p826</sup></u> object. Upon creation of the <u>Window<sup>p913</sup></u> object, its <u>associated UserActivation<sup>p826</sup></u> must be set to a <u>new UserActivation<sup>p826</sup></u> object created in the <u>Window<sup>p913</sup></u> object's <u>relevant realm<sup>p1071</sup></u>.

```
[IDL [Exposed=Window]
interface UserActivation {
    readonly attribute boolean hasBeenActive;
    readonly attribute boolean isActive;
};
partial interface Navigator {
    [SameObject] readonly attribute UserActivation userActivation;
};
```

#### For web developers (non-normative)

```
navigator<sup>p1151</sup>.userActivation<sup>p826</sup>.hasBeenActive<sup>p826</sup>
```

Returns whether the window has sticky activation<sup>p824</sup>.

# $\texttt{navigator}^{\texttt{p1151}}.\texttt{userActivation}^{\texttt{p826}}.\texttt{isActive}^{\texttt{p826}}$

Returns whether the window has transient activation p824.

The userActivation getter steps are to return this's relevant global object<sup>p1071</sup>'s associated UserActivation<sup>p826</sup>.

The hasBeenActive getter steps are to return true if this's relevant global object p1071 has sticky activation p824, and false otherwise.

The **isActive** getter steps are to return true if this's relevant global object<sup>p1071</sup> has transient activation<sup>p824</sup>, and false otherwise.

## 6.4.5 User agent automation §P82

For the purposes of user-agent automation and application testing, this specification defines the following <u>extension command</u> for the *Web Driver* specification. It is optional for a user agent to support the following <u>extension command</u>. [WEBDRIVER]<sup>p1463</sup>

HTTP Method	URI Template
`POST`	<pre>/session/{session id}/window/consume-user-activation</pre>

The remote end steps are:

- 1. Let window be current browsing context's active window p987.
- 2. Let consume be true if window has transient activation<sup>p824</sup>; otherwise false.
- 3. If consume is true, then consume user activation<sup>p825</sup> of window.
- 4. Return success with data consume.

## 6.5 Activation behavior of elements § P82

Certain elements in HTML have an <u>activation behavior</u>, which means that the user can activate them. This is always caused by a <u>click</u> event.

The user agent should allow the user to manually trigger elements that have an <u>activation behavior</u>, for instance using keyboard or voice input, or through mouse clicks. When the user triggers an element with a defined <u>activation behavior</u> in a manner other than

clicking it, the default action of the interaction event must be to fire a click event<sup>p1129</sup> at the element.

For web developers (non-normative)

element.<u>click<sup>p827</sup>(</u>)

Acts as if the element was clicked.

Each element has an associated click in progress flag, which is initially unset.

The **click()** method must run the following steps:

- 1. If this element is a form control that is <u>disabled <sup>p597</sup></u>, then return.
- 2. If this element's <u>click in progress flag <sup>p827</sup></u> is set, then return.
- 3. Set this element's <u>click in progress flag p827</u>.
- 4. <u>Fire a synthetic pointer event<sup>p1129</sup></u> named <u>click</u> at this element, with the *not trusted flag* set.
- 5. Unset this element's <u>click in progress flag</u><sup>p827</sup>.

## 6.5.1 The ToggleEvent<sup>p827</sup> interface §<sup>p82</sup>

```
[Exposed=Window]
interface ToggleEvent : Event {
   constructor(DOMString type, optional ToggleEventInit eventInitDict = {});
   readonly attribute DOMString oldState;
   readonly attribute DOMString newState;
};
dictionary ToggleEventInit : EventInit {
   DOMString oldState = "";
   DOMString newState = "";
};
```

#### For web developers (non-normative)

## event.oldState<sup>p827</sup>

Set to "closed" when transitioning from closed to open, or set to "open" when transitioning from open to closed.

## event.newState<sup>p827</sup>

Set to "open" when transitioning from closed to open, or set to "closed" when transitioning from open to closed.

The **oldState** and **newState** attributes must return the values they are initialized to.

A toggle task tracker is a struct which has:

## task

A <u>task pli05</u> which fires a <u>ToggleEvent p827</u>.

### old state

A string which represents the <u>task<sup>p827</sup></u>'s event's value for the <u>oldState<sup>p827</sup></u> attribute.

## 6.6 Focus §<sup>p82</sup>

## 6.6.1 Introduction $S^{p82}$

This section is non-normative.

An HTML user interface typically consists of multiple interactive widgets, such as form controls, scrollable regions, links, dialog boxes,

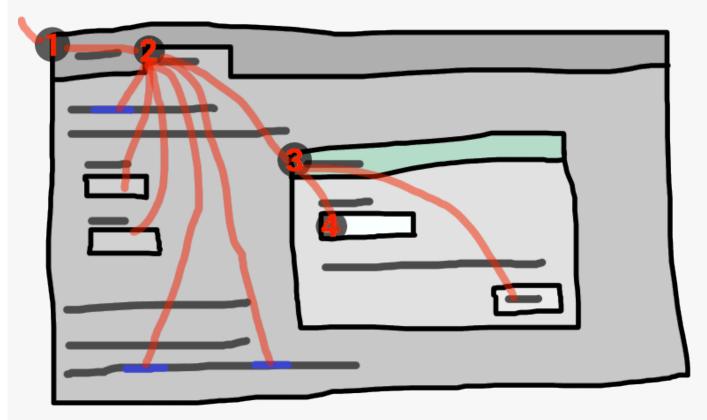
browser tabs, and so forth. These widgets form a hierarchy, with some (e.g. browser tabs, dialog boxes) containing others (e.g. links, form controls).

When interacting with an interface using a keyboard, key input is channeled from the system, through the hierarchy of interactive widgets, to an active widget, which is said to be  $focused^{p830}$ .

### Example

Consider an HTML application running in a browser tab running in a graphical environment. Suppose this application had a page with some text controls and links, and was currently showing a modal dialog, which itself had a text control and a button.

The hierarchy of focusable widgets, in this scenario, would include the browser window, which would have, amongst its children, the browser tab containing the HTML application. The tab itself would have as its children the various links and text controls, as well as the dialog. The dialog itself would have as its children the text control and the button.



If the widget with <u>focus <sup>p830</sup></u> in this example was the text control in the dialog box, then key input would be channeled from the graphical system to ① the web browser, then to ② the tab, then to ③ the dialog, and finally to ④ the text control.

Keyboard *events* are always targeted at this <u>focused<sup>p830</sup></u> element.

## 6.6.2 Data model $S^{p82}$

A <u>top-level traversable<sup>p979</sup></u> has **system focus** when it can receive keyboard input channeled from the operating system, possibly targeted at one of its <u>active document<sup>p978</sup></u>'s <u>descendant navigables<sup>p983</sup></u>.

A <u>top-level traversable<sup>p979</sup></u> has **user attention** when its <u>system visibility state<sup>p979</sup></u> is "visible", and it either has <u>system focus<sup>p828</sup></u> or user agent widgets directly related to it can receive keyboard input channeled from the operating system.

## Note

User attention is lost when a browser window loses focus, whereas system focus might also be lost to other system widgets in the browser window such as a location bar.

A <u>Document<sup>p128</sup></u> d is a **fully active descendant of a top-level traversable with user attention** when d is <u>fully active<sup>p992</sup></u> and d's <u>node navigable<sup>p979</sup></u>'s <u>top-level traversable<sup>p980</sup></u> has <u>user attention<sup>p828</sup></u>.

The term **focusable area** is used to refer to regions of the interface that can further become the target of such keyboard input. Focusable areas can be elements, parts of elements, or other regions managed by the user agent.

Each <u>focusable area<sup>p829</sup></u> has a **DOM anchor**, which is a <u>Node</u> object that represents the position of the <u>focusable area<sup>p829</sup></u> in the DOM. (When the <u>focusable area<sup>p829</sup></u> is itself a <u>Node</u>, it is its own <u>DOM anchor<sup>p829</sup></u>.) The <u>DOM anchor<sup>p829</sup></u> is used in some APIs as a substitute for the <u>focusable area<sup>p829</sup></u> when there is no other DOM object to represent the <u>focusable area<sup>p829</sup></u>.

The following table describes what objects can be <u>focusable areas</u><sup>p829</sup>. The cells in the left column describe objects that can be <u>focusable areas</u><sup>p829</sup>; the cells in the right column describe the <u>DOM anchors</u><sup>p829</sup> for those elements. (The cells that span both columns are non-normative examples.)

Focusable area <sup>p829</sup>	DOM anchor <sup>p829</sup>	
Examples		
Elements that meet all the following criteria:	The element itself.	
<ul> <li>the element's tabindex value<sup>p833</sup> is non-null, or the element is determined by the user agent to be focusable;</li> <li>the element is either not a shadow host, or has a shadow root whose delegates focus is false;</li> <li>the element is not actually disabled<sup>p775</sup>;</li> <li>the element is not inert<sup>p821</sup>;</li> <li>the element is either being rendered<sup>p1369</sup>, delegating its rendering to its children<sup>p1369</sup>, or being used as relevant canvas fallback content<sup>p672</sup>.</li> </ul>		

Example

 $rame^{p_{387}}$ , dialog<sup>p642</sup>, <input type=text><sup>p524</sup>, sometimes <a href="">p254</u> (depending on platform conventions).

The shapes of area <sup>p468</sup> elements in an image_map <sup>p470</sup> associated with an img <sup>p343</sup> element that is being	The ing <sup>p343</sup> element.
rendered <sup>p1369</sup> and is not inert <sup>p821</sup> .	

#### Example

In the following example, the area<sup>p469</sup> element creates two shapes, one on each image. The <u>DOM anchor<sup>p829</sup></u> of the first shape is the first <u>img<sup>p343</sup></u> element, and the <u>DOM anchor<sup><math>p829</sup></u> of the second shape is the second <u>img<sup>p343</sup></u> element.</u></sup></u></sup></u></sup></u></sup>

<map id=wallmap><area alt="Enter Door" coords="10,10,100,200" href="door.html"></map>

<img src="images/innerwall.jpeg" alt="There is a white wall here, with a door." usemap="#wallmap">

<img src="images/outerwall.jpeg" alt="There is a red wall here, with a door." usemap="#wallmap">

The user-agent provided subwidgets of elements that are <u>being rendered plage</u> and are not <u>actually</u>	The element for which the <u>focusable area<sup>p829</sup></u>
disabled <sup>p775</sup> or inert <sup>p821</sup> .	is a subwidget.

#### Example

The controls in the user interface<sup>p460</sup> for a video<sup>p403</sup> element, the up and down buttons in a spin-control version of <<u>input\_type=number><sup>p533</sup></u>, the part of a details<sup>p632</sup> element's rendering that enables the element to be opened or closed using keyboard input.

The scrollable regions of elements that are <u>being rendered<sup>p1369</sup></u> and are not <u>inert<sup>p821</sup></u> .	The element for which the box that the
	scrollable region scrolls was created.

#### Example

he CSS <u>'overflow'</u> property's 'scroll' value typically creates a scrollable region.

The <u>viewport</u> of a <u>Document<sup>p128</sup></u> that has a non-null <u>browsing context<sup>p988</sup></u> and is not <u>inert<sup>p821</sup></u> .	The <u>Document<sup>p128</sup></u> for which the <u>viewport</u> was
	created.

Example

The contents of an <u>iframe<sup>p387</sup></u>.

Any other element or part of an element determined by the user agent to be a focusable area,	The element.
especially to aid with accessibility or to better match platform conventions.	

Focusable area <sup>p829</sup>	DOM anchor <sup>p829</sup>
Examples	

Example A user agent could make all list item bullets sequentially focusable<sup>p831</sup>, so that a user can more easily navigate lists.

# Note

Example

A navigable container<sup>p981</sup> (e.g. an iframe<sup>p387</sup>) is a focusable area<sup>p829</sup>, but key events routed to a navigable container<sup>p981</sup> get immediately routed to its content navigable<sup>p981</sup>'s active document<sup>p978</sup>. Similarly, in sequential focus navigation a navigable container<sup>p981</sup> essentially acts merely as a placeholder for its content navigable<sup>p981</sup>'s active document<sup>p978</sup>.

Similarly, a user agent could make all elements with title<sup>p155</sup> attributes sequentially focusable<sup>0831</sup>, so that their advisory information can be accessed.

One <u>focusable area<sup>p829</sup></u> in each <u>Document<sup>p128</sup></u> is designated the **focused area of the document**. Which control is so designated changes over time, based on algorithms in this specification.

# Note

Even if a document is not <u>fully active</u><sup>p992</sup> and not shown to the user, it can still have a <u>focused area of the document</u><sup>p830</sup>. If a document's <u>fully active</u><sup>p992</sup> state changes, its <u>focused area of the document</u><sup>p830</sup> will stay the same.

The currently focused area of a top-level traversable traversable is the focusable area p829-or-null returned by this algorithm:

- 1. If *traversable* does not have system focus <sup>p828</sup>, then return null.
- 2. Let candidate be traversable's <u>active document<sup>p978</sup></u>.
- While candidate's focused area<sup>p830</sup> is a navigable container<sup>p981</sup> with a non-null content navigable<sup>p981</sup>: set candidate to the active document<sup>p978</sup> of that navigable container<sup>p981</sup>'s content navigable<sup>p981</sup>.
- 4. If candidate's focused area<sup>p830</sup> is non-null, set candidate to candidate's focused area<sup>p830</sup>.
- 5. Return candidate.

The **current focus chain of a top-level traversable** *traversable* is the <u>focus chain<sup>p830</sup></u> of the <u>currently focused area<sup>p830</sup></u> of *traversable*, if *traversable* is non-null, or an empty list otherwise.

An element that is the DOM anchor<sup>p829</sup> of a focusable area<sup>p829</sup> is said to **gain focus** when that focusable area<sup>p829</sup> becomes the currently focused area of a top-level traversable<sup>p830</sup>. When an element is the DOM anchor<sup>p829</sup> of a focusable area<sup>p829</sup> of the currently focused area of a top-level traversable<sup>p830</sup>, it is **focused**.

The **focus chain** of a <u>focusable area<sup>p829</sup></u> subject is the ordered list constructed as follows:

- 1. Let *output* be an empty list.
- 2. Let *currentObject* be *subject*.
- 3. While true:
  - 1. Append currentObject to output.
  - 2. If currentObject is an area<sup>p468</sup> element's shape, then append that area<sup>p468</sup> element to output.

Otherwise, if *currentObject*'s <u>DOM anchor</u><sup>p829</sup> is an element that is not *currentObject* itself, then <u>append</u> *currentObject*'s <u>DOM anchor</u><sup>p829</sup> to *output*.

3. If currentObject is a focusable area<sup>p829</sup>, then set currentObject to currentObject's DOM anchor<sup>p829</sup>'s node document.

Otherwise, if *currentObject* is a <u>Document<sup>p128</sup></u> whose <u>node navigable<sup>p979</sup></u>'s <u>parent<sup>p978</sup></u> is non-null, then set *currentObject* to *currentObject*'s <u>node navigable<sup>p979</sup>'s parent<sup>p978</sup></u>.

Otherwise, break.

4. Return output.

Note

The chain starts with subject and (if subject is or can be the <u>currently focused area of a top-level traversable<sup>p830</sup></u>) continues up the focus hierarchy up to the <u>Document<sup>p128</sup></u> of the <u>top-level traversable<sup><math>p979</sup></u>.</u></sup></u></sup>

All elements that are <u>focusable areas  $p^{829}$ </u> are said to be **focusable**.

There are two special types of focusability for <u>focusable areas</u><sup>p829</sup>:

- A focusable area<sup>p829</sup> is said to be sequentially focusable if it is included in its Document<sup>p128</sup>'s sequential focus navigation order<sup>p838</sup> and the user agent determines that it is sequentially focusable.
- A <u>focusable area<sup>p829</sup></u> is said to be **click focusable** if the user agent determines that it is click focusable. User agents should consider focusable areas with non-null <u>tabindex values<sup>p833</sup></u> to be click focusable.

### Note

Elements which are not <u>focusable</u><sup>p831</sup></sup> are not <u>focusable areas</u><sup><math>p829</sup></sup>, and thus not <u>sequentially focusable</u><sup><math>p831</sup></sup> and not <u>click</u> <u>focusable</u><sup><math>p831</sup>.</sup></sup></sup></sup>

#### Note

Being <u>focusable<sup>p831</sup></u> is a statement about whether an element can be focused programmatically, e.g. via the <u>focus()<sup>p841</sup></u> method or autofocus<sup>p842</sup> attribute. In contrast, <u>sequentially focusable<sup>p831</sup></u> and <u>click focusable<sup>p831</sup></u> govern how the user agent responds to user interaction: respectively, to <u>sequential focus navigation<sup>p838</sup></u> and as <u>activation behavior<sup>p0</sup></u>.

The user agent might determine that an element is not <u>sequentially focusable<sup>p831</sup></u> even if it is <u>focusable<sup>p831</sup></u> and is included in its <u>Document<sup>p128</sup>'s sequential focus navigation order<sup>p838</sup></u>, according to user preferences. For example, macOS users can set the user agent to skip non-form control elements, or can skip links when doing <u>sequential focus navigation<sup>p838</sup></u> with just the Tab key (as opposed to using both the Option and Tab keys).

Similarly, the user agent might determine that an element is not <u>click focusable<sup>p831</sup></u> even if it is <u>focusable<sup>p831</sup></u>. For example, in some user agents, clicking on a non-editable form control does not focus it, i.e. the user agent has determined that such controls are not click focusable.

Thus, an element can be <u>focusable<sup>p831</sup></u>, but neither <u>sequentially focusable<sup>p831</sup></u> nor <u>click focusable<sup>p831</sup></u>. For example, in some user agents, a non-editable form-control with a negative-integer <u>tabindex value<sup>p833</sup></u> would not be focusable via user interaction, only via programmatic APIs.

When a user  $activates^{p826}$  a <u>click focusable</u>  $area^{p829}$ , the user agent must run the <u>focusing steps</u>  $area^{p836}$  on the <u>focusable</u>  $area^{p829}$  with *focus trigger* set to "click".

### Note

Note that focusing is not an <u>activation behavior</u>, i.e. calling the <u>click()</u><sup>p827</sup> method on an element or dispatching a synthetic <u>click</u> event on it won't cause the element to get focused.

A node is a **focus navigation scope owner** if it is a <u>Document<sup>p128</sup></u>, a <u>shadow host</u>, a <u>slot<sup>p669</sup></u>, or an element in the <u>popover showing</u> <u>state<sup>p880</sup></u> which also has a <u>popover invoker<sup>p880</sup></u> set.

Each <u>focus navigation scope owner<sup>p831</sup></u> has a **focus navigation scope**, which is a list of elements. Its contents are determined as follows:

Every element *element* has an **associated focus navigation owner**, which is either null or a <u>focus navigation scope owner<sup>p831</sup></u>. It is determined by the following algorithm:

- 1. If *element*'s parent is null, then return null.
- 2. If element's parent is a shadow host, then return element's assigned slot.
- 3. If *element*'s parent is a <u>shadow root</u>, then return the parent's <u>host</u>.
- 4. If element's parent is the document element, then return the parent's node document.

- 5. If element is in the popover showing state page and has a popover invoker page set, then return element.
- 6. Return *element*'s parent's <u>associated focus navigation owner<sup>p831</sup></u>.

Then, the contents of a given focus navigation scope owner<sup>p831</sup></sup> owner's focus navigation scope<sup><math>p831</sup></sup> are all elements whose associated focus navigation owner<sup><math>p831</sup></sup> is owner.</sup></sup>

# Note

The order of elements within a <u>focus navigation scope<sup>p831</sup></u> does not impact any of the algorithms in this specification. Ordering only becomes important for the <u>tabindex-ordered focus navigation scope<sup>p832</sup></u> and <u>flattened tabindex-ordered focus navigation scope<sup>p832</sup></u> concepts defined below.

A **tabindex-ordered focus navigation scope** is a list of <u>focusable areas<sup>p829</sup></u> and <u>focus navigation scope owners<sup>p831</sup></u>. Every focus <u>navigation scope owner<sup>p831</sup></u> owner has <u>tabindex-ordered focus navigation scope p832</u>, whose contents are determined as follows:

- It contains all elements in *owner*'s focus navigation scope<sup>p831</sup> that are themselves focus navigation scope owners<sup>p831</sup>, except the elements whose tabindex value<sup>p833</sup> is a negative integer.
- It contains all of the <u>focusable areas<sup>p829</sup></u> whose <u>DOM anchor<sup>p829</sup></u> is an element in <u>owner</u>'s <u>focus navigation scope<sup>p831</sup></u>, except the <u>focusable areas<sup>p829</sup></u> whose <u>tabindex value<sup>p833</sup></u> is a negative integer.

The order within a <u>tabindex-ordered focus navigation scope<sup>p832</sup></u> is determined by each element's <u>tabindex value<sup><math>p833</sup></u>, as described in the section below.</u></sup></u></sup>

# Note

The rules there do not give a precise ordering, as they are composed mostly of "should" statements and relative orderings.

A **flattened tabindex-ordered focus navigation scope** is a list of <u>focusable areas<sup>p829</sup></u>. Every <u>focus navigation scope owner<sup>p831</sup></u> *owner* owns a distinct <u>flattened tabindex-ordered focus navigation scope<sup>p832</sup></u>, whose contents are determined by the following algorithm:

- 1. Let *result* be a <u>clone</u> of *owner*'s <u>tabindex-ordered focus navigation scope</u><sup>p832</sup>.
- 2. For each item of result:
  - 1. If *item* is not a <u>focus navigation scope owner<sup>p831</sup></u>, then <u>continue</u>.
  - If *item* is not a <u>focusable area<sup>p829</sup></u>, then replace *item* with all of the items in *item*'s <u>flattened tabindex-ordered focus</u> navigation scope<sup>p832</sup>.
  - 3. Otherwise, insert the contents of *item*'s <u>flattened tabindex-ordered focus navigation scope<sup>p832</sup></u> after *item*.

# 6.6.3 The tabindex P832 attribute § P83

The **tabindex** content attribute allows authors to make an element and regions that have the element as its <u>DOM anchor<sup>p829</sup></u> be  $\sim$  <u>MDN</u> focusable areas<sup>p829</sup>, allow or prevent them from being sequentially focusable<sup>p831</sup>, and determine their relative ordering for sequential focus navigation<sup>p838</sup>.

The name "tab index" comes from the common use of the Tab key to navigate through the focusable elements. The term "tabbing" refers to moving forward through sequentially focusable press focusable areas press.

The <u>tabindex<sup>p832</sup></u> attribute, if specified, must have a value that is a <u>valid integer<sup>p74</sup></u>. Positive numbers specify the relative position of the element's <u>focusable areas<sup>p829</sup></u> in the <u>sequential focus navigation order<sup>p838</sup></u>, and negative numbers indicate that the control is not <u>sequentially focusable<sup>p831</sup></u>.

Developers should use caution when using values other than 0 or -1 for their <u>tabindex<sup>p832</sup></u> attributes as this is complicated to do correctly.

## Note

The following provides a non-normative summary of the behaviors of the possible tabindex<sup>p832</sup> attribute values. The below

#### processing model gives the more precise rules.

#### omitted (or non-integer values)

The user agent will decide whether the element is <u>focusable<sup>p831</sup></u>, and if it is, whether it is <u>sequentially focusable<sup>p831</sup></u> or <u>click</u> <u>focusable<sup>p831</sup></u> (or both).

## -1 (or other negative integer values)

*Causes the element to be <u>focusable<sup>p831</sup></u>, and indicates that the author would prefer the element to be <u>click focusable<sup>p831</sup></u> but not <u>sequentially focusable<sup>p831</sup></u>. The user agent might ignore this preference for click and sequential focusability, e.g., for specific element types according to platform conventions, or for keyboard-only users.* 

0

*Causes the element to be <u>focusable<sup>p831</sup></u>, and indicates that the author would prefer the element to be both <u>click focusable<sup>p831</sup></u> and <u>sequentially focusable<sup>p831</sup></u>. The user agent might ignore this preference for click and sequential focusability.* 

# positive integer values

Behaves the same as 0, but in addition creates a relative ordering within a <u>tabindex-ordered focus navigation scope<sup>p832</sup></u>, so that elements with higher <u>tabindex<sup><math>p832</sup></u> attribute value come later.</u></sup></u></sup>

Note that the <u>tabindex<sup>p832</sup></u> attribute cannot be used to make an element non-focusable. The only way a page author can do that is by <u>disabling<sup>p775</sup></u> the element, or making it <u>inert<sup>p821</sup></u>.

The **tabindex value** of an element is the value of its  $\frac{tabindex^{P832}}{tabindex^{P832}}$  attribute, parsed using the <u>rules for parsing integers^{p74}</u>. If parsing fails or the attribute is not specified, then the <u>tabindex value</u>^{P833} is null.

The tabindex value  $p^{833}$  of a focusable area  $p^{829}$  is the tabindex value  $p^{833}$  of its DOM anchor  $p^{829}$ .

The <u>tabindex value p833</u> of an element must be interpreted as follows:

#### If the value is null

The user agent should follow platform conventions to determine if the element should be considered as a <u>focusable area<sup>p829</sup></u> and if so, whether the element and any <u>focusable areas<sup>p829</sup></u> that have the element as their <u>DOM anchor<sup>p829</sup></u> are <u>sequentially focusable<sup>p831</sup></u>, and if so, what their relative position in their <u>tabindex-ordered focus navigation scope<sup>p832</sup></u> is to be. If the element is a <u>focus</u> <u>navigation scope owner<sup>p831</sup></u>, it must be included in its <u>tabindex-ordered focus navigation scope<sup>p832</sup></u> even if it is not a <u>focusable</u> <u>area<sup>p829</sup></u>.

The relative ordering within a <u>tabindex-ordered focus navigation scope  $^{p832}$ </u> for elements and <u>focusable areas  $^{p829}$ </u> that belong to the same <u>focus navigation scope  $^{p831}$ </u> and whose <u>tabindex value  $^{p833}$ </u> is null should be in <u>shadow-including tree order</u>.

Modulo platform conventions, it is suggested that the following elements should be considered as <u>focusable areas prese</u> and be <u>sequentially focusable prese</u>:

- a<sup>p254</sup> elements that have an href<sup>p299</sup> attribute
- <u>button<sup>p561</sup></u> elements
- input<sup>p517</sup> elements whose type<sup>p519</sup> attribute are not in the Hidden<sup>p523</sup> state
- <u>select<sup>p564</sup></u> elements
- <u>textarea<sup>p575</sup></u> elements
- summary<sup>p639</sup> elements that are the first summary<sup>p639</sup> element child of a details<sup>p632</sup> element
- Elements with a <u>draggable<sup>p877</sup></u> attribute set, if that would enable the user agent to allow the user to begin drag operations for those elements without the use of a pointing device
- Editing hosts<sup>p849</sup>
- Navigable containers<sup>p981</sup>

### If the value is a negative integer

The user agent must consider the element as a <u>focusable area<sup>p829</sup></u>, but should omit the element from any <u>tabindex-ordered focus</u> navigation scope<sup>p832</sup></sup>.</sup>

# Note

One valid reason to ignore the requirement that sequential focus navigation not allow the author to lead to the element would be if the user's only mechanism for moving the focus is sequential focus navigation. For instance, a keyboard-only user would be unable to click on a text control with a negative tabindex<sup>p832</sup>, so that user's user agent would be well justified in allowing the user to tab to the control regardless.

### If the value is a zero

The user agent must allow the element to be considered as a <u>focusable area  $p^{829}$ </u> and should allow the element and any <u>focusable areas  $p^{829}$ </u> that have the element as their <u>DOM anchor  $p^{829}$ </u> to be <u>sequentially focusable  $p^{831}$ </u>.

The relative ordering within a <u>tabindex-ordered focus navigation scope<sup>p832</sup></u> for elements and <u>focusable areas<sup>p829</sup></u> that belong to the same <u>focus navigation scope<sup>p831</sup></u> and whose <u>tabindex value<sup>p833</sup></u> is zero should be in <u>shadow-including tree order</u>.

#### If the value is greater than zero

The user agent must allow the element to be considered as a <u>focusable area<sup>p829</sup></u> and should allow the element and any <u>focusable</u> areas<sup>p829</sup> that have the element as their <u>DOM anchor<sup>p829</sup></u> to be <u>sequentially focusable<sup>p831</sup></u>, and should place the element — referenced as <u>candidate</u> below — and the aforementioned <u>focusable areas<sup>p829</sup></u> in the <u>tabindex-ordered</u> focus <u>navigation scope<sup>p832</sup></u> where the element is a part of so that, relative to other elements and <u>focusable areas<sup>p829</sup></u> that belong to the same <u>focus navigation</u> scope<sup>p831</sup>, they are:

- before any <u>focusable area<sup>p829</sup></u> whose <u>DOM anchor<sup>p829</sup></u> is an element whose <u>tabindex<sup>p832</sup></u> attribute has been omitted or whose value, when parsed, returns an error,
- before any <u>focusable area<sup>p829</sup></u> whose <u>DOM anchor<sup>p829</sup></u> is an element whose <u>tabindex<sup>p832</sup></u> attribute has a value less than or equal to zero,
- after any <u>focusable area<sup>p829</sup></u> whose <u>DOM anchor<sup>p829</sup></u> is an element whose <u>tabindex<sup>p832</sup></u> attribute has a value greater than zero but less than the value of the <u>tabindex<sup>p832</sup></u> attribute on *candidate*,
- after any <u>focusable area<sup>p829</sup></u> whose <u>DOM anchor<sup>p829</sup></u> is an element whose <u>tabindex<sup>p832</sup></u> attribute has a value equal to the value of the <u>tabindex<sup>p832</sup></u> attribute on *candidate* but that is located earlier than *candidate* in <u>shadow-including tree order</u>,
- before any <u>focusable area<sup>p829</sup></u> whose <u>DOM anchor<sup>p829</sup></u> is an element whose <u>tabindex<sup>p832</sup></u> attribute has a value equal to the value of the <u>tabindex<sup>p832</sup></u> attribute on *candidate* but that is located later than *candidate* in <u>shadow-including tree order</u>, and
- before any <u>focusable area<sup>p829</sup></u> whose <u>DOM anchor<sup>p829</sup></u> is an element whose <u>tabindex<sup>p832</sup></u> attribute has a value greater than the value of the <u>tabindex<sup>p832</sup></u> attribute on *candidate*.

The **tabIndex** IDL attribute must reflect<sup>p102</sup> the value of the <u>tabIndex</u><sup>p832</sup> content attribute. The <u>default value</u><sup>p105</sup> is 0 if the element is an  $a^{p254}$ , area<sup>p468</sup>, button<sup>p561</sup>, frame<sup>p1413</sup>, iframe<sup>p387</sup>, input<sup>p517</sup>, object<sup>p398</sup>, select<sup>p564</sup>, textarea<sup>p575</sup>, or SVG a element, or is a summary <sup>p639</sup> element that is a summary for its parent details<sup>p639</sup>. The <u>default value<sup>p105</sup></u> is -1 otherwise.

#### Note

The varying default value based on element type is a historical artifact.

# 6.6.4 Processing model § P83

To **get the focusable area** for a *focus target* that is either an element that is not a <u>focusable area <sup>p829</sup></u>, or is a <u>navigable <sup>p978</sup></u>, given an optional string *focus trigger* (default "other"), run the first matching set of steps from the following list:

↔ If focus target is an area<sup>p468</sup> element with one or more shapes that are focusable areas<sup>p829</sup>

Return the shape corresponding to the first  $\underline{img^{p_{343}}}$  element in <u>tree order</u> that uses the image map to which the <u>area<sup>p\_468</sup></u> element belongs.

→ If focus target is an element with one or more scrollable regions that are focusable areas<sup>p829</sup>

Return the element's first scrollable region, according to a pre-order, depth-first traversal of the flat tree. [CSSSCOPING]<sup>p1457</sup>

→ If focus target is the document element of its Document<sup>p128</sup> Return the Document<sup>p128</sup>'s viewport.

### ↔ If focus target is a navigable<sup>p978</sup>

Return the <u>navigable<sup>p978</sup></u>'s <u>active document<sup>p978</sup></u>.

 $\leftrightarrow$  If focus target is a navigable container<sup>p981</sup> with a non-null content navigable<sup>p981</sup>

Return the navigable container<sup>p981</sup>'s content navigable<sup>p981</sup>'s active document<sup>p978</sup>.

#### → If focus target is a shadow host whose shadow root's delegates focus is true

- 1. Let focusedElement be the currently focused area of a top-level traversable<sup>p830</sup>'s DOM anchor<sup>p829</sup>.
- 2. If focus target is a shadow-including inclusive ancestor of focusedElement, then return focusedElement.
- 3. Return the focus delegate <sup>p835</sup> for focus target given focus trigger.

## Note

For sequential focusability<sup>p831</sup>, the handling of shadow hosts and delegates focus is done when constructing the sequential focus navigation order<sup>p838</sup>. That is, the focusing steps<sup>p836</sup> will never be called on such shadow hosts as part of sequential focus navigation.

#### → Otherwise

Return null.

The focus delegate for a focusTarget, given an optional string focusTrigger (default "other"), is given by the following steps:

- 1. If focusTarget is a shadow host and its shadow root's delegates focus is false, then return null.
- 2. Let whereToLook be focusTarget.
- 3. If whereToLook is a shadow host, then set whereToLook to whereToLook's shadow root.
- 4. Let *autofocusDelegate* be the <u>autofocus delegate</u><sup>p835</sup> for *whereToLook* given *focusTrigger*.
- 5. If *autofocusDelegate* is not null, then return *autofocusDelegate*.
- 6. For each descendant of whereToLook's descendants, in tree order:
  - 1. Let focusableArea be null.
  - If focusTarget is a <u>dialog<sup>p642</sup></u> element and descendant is <u>sequentially focusable<sup>p831</sup></u>, then set focusableArea to descendant.
  - Otherwise, if focusTarget is not a dialog<sup>p642</sup> and descendant is a focusable area<sup>p829</sup>, set focusableArea to descendant.
  - 4. Otherwise, set focusableArea to the result of getting the focusable area past for descendant given focusTrigger.

#### Note

This step can end up recursing, i.e., the <u>get the focusable area<sup>p834</sup></u> steps might return the <u>focus delegate<sup><math>p835</sup></u> of descendant.</u></sup></u></sup>

5. If focusableArea is not null, then return focusableArea.

#### Note

It's important that we are not looking at the <u>shadow-including descendants</u> here, but instead only at the <u>descendants</u>. <u>Shadow hosts</u> are instead handled by the recursive case mentioned above.

7. Return null.

## Note

The above algorithm essentially returns the first suitable <u>focusable area<sup>p829</sup></u> where the path between its <u>DOM anchor<sup>p829</sup></u> and focusTarget delegates focus at any shadow tree boundaries.

The **autofocus delegate** for a *focus target* given a *focus trigger* is given by the following steps:

1. For each descendant descendant of focus target, in tree order:

- 1. If *descendant* does not have an <u>autofocus<sup>p842</sup></u> content attribute, then <u>continue</u>.
- Let focusable area be descendant, if descendant is a focusable area<sup>p829</sup>; otherwise let focusable area be the result of getting the focusable area<sup>p834</sup> for descendant given focus trigger.
- 3. If *focusable area* is null, then <u>continue</u>.
- 4. If focusable area is not <u>click focusable p831</u> and focus trigger is "click", then <u>continue</u>.
- 5. Return *focusable area*.
- 2. Return null.

The **focusing steps** for an object *new focus target* that is either a <u>focusable area<sup>p829</sup></u>, or an element that is not a <u>focusable area<sup>p829</sup></u>, or a <u>navigable<sup>p978</sup></u>, are as follows. They can optionally be run with a *fallback target* and a string *focus trigger*.

- If new focus target is not a focusable area<sup>p829</sup>, then set new focus target to the result of getting the focusable area<sup>p834</sup> for new focus target, given focus trigger if it was passed.
- 2. If new focus target is null, then:
  - 1. If no *fallback target* was specified, then return.
  - 2. Otherwise, set *new focus target* to the *fallback target*.
- If new focus target is a navigable container<sup>p981</sup> with non-null content navigable<sup>p981</sup>, then set new focus target to the content navigable<sup>p981</sup>'s active document<sup>p978</sup>.
- 4. If new focus target is a focusable area<sup>p829</sup> and its DOM anchor<sup>p829</sup> is inert<sup>p821</sup>, then return.
- 5. If new focus target is the currently focused area of a top-level traversable<sup>p830</sup>, then return.
- 6. Let *old chain* be the <u>current focus chain of the top-level traversable<sup>p830</sup></u> in which *new focus target* finds itself.
- 7. Let new chain be the focus chain  $p^{830}$  of new focus target.
- 8. Run the focus update steps<sup>p837</sup> with old chain, new chain, and new focus target respectively.

User agents must immediately <sup>p43</sup> run the focusing steps <sup>p836</sup> for a focusable area <sup>p829</sup> or navigable <sup>p978</sup> candidate whenever the user attempts to move the focus to candidate.

The **unfocusing steps** for an object *old focus target* that is either a <u>focusable area p829</u> or an element that is not a <u>focusable area p829</u> are as follows:

- If old focus target is a shadow host whose shadow root's delegates focus is true, and old focus target's shadow root is a shadow-including inclusive ancestor of the currently focused area of a top-level traversable<sup>p830</sup>'s DOM anchor<sup>p829</sup>, then set old focus target to that <u>currently focused area of a top-level traversable<sup>p830</sup></u>.
- 2. If *old focus target* is <u>inert<sup>p821</sup></u>, then return.
- 3. If old focus target is an area<sup>p468</sup> element and one of its shapes is the <u>currently focused area of a top-level traversable<sup>p830</sup></u>, or, if old focus target is an element with one or more scrollable regions, and one of them is the <u>currently focused area of a top-level traversable<sup>p830</sup></u>, then let old focus target be that <u>currently focused area of a top-level traversable<sup>p830</sup></u>.
- 4. Let old chain be the current focus chain of the top-level traversable<sup>p830</sup> in which old focus target finds itself.
- 5. If *old focus target* is not one of the entries in *old chain*, then return.
- 6. If *old focus target* is not a <u>focusable area<sup>p829</sup></u>, then return.
- 7. Let topDocument be old chain's last entry.
- 8. If topDocument's node navigable  $p^{979}$  has system focus  $p^{828}$ , then run the focusing steps  $p^{836}$  for topDocument's viewport.

Otherwise, apply any relevant platform-specific conventions for removing system focus<sup>p828</sup> from *topDocument*'s node navigable<sup>p979</sup>, and run the focus update steps<sup>p837</sup> given *old chain*, an empty list, and null.

The unfocusing steps<sup>p836</sup> do not always result in the focus changing, even when applied to the currently focused area of a top-level

The focus update steps, given an old chain, a new chain, and a new focus target respectively, are as follows:

- 1. If the last entry in *old chain* and the last entry in *new chain* are the same, pop the last entry from *old chain* and the last entry from *new chain* and redo this step.
- 2. For each entry *entry* in *old chain*, in order, run these substeps:
  - If *entry* is an <u>input<sup>p517</sup></u> element, and the <u>change<sup>p1451</sup></u> event <u>applies<sup>p520</sup></u> to the element, and the element does not have a defined <u>activation behavior</u>, and the user has changed the element's <u>value<sup>p593</sup></u> or its list of <u>selected files<sup>p540</sup></u> while the control was focused without committing that change (such that it is different to what it was when the control was first focused), then:
    - 1. Set *entry*'s <u>user validity</u><sup>p593</sup> to true.
    - 2. <u>Fire an event named change<sup>p1451</sup></u> at the element, with the <u>bubbles</u> attribute initialized to true.
  - 2. If entry is an element, let blur event target be entry.

If entry is a <u>Document<sup>p128</sup></u> object, let blur event target be that <u>Document<sup>p128</sup></u> object's <u>relevant global object<sup>p1071</sup></u>.

Otherwise, let *blur event target* be null.

- 3. If *entry* is the last entry in *old chain*, and *entry* is an **Element**, and the last entry in *new chain* is also an **Element**, then let *related blur target* be the last entry in *new chain*. Otherwise, let *related blur target* be null.
- If blur event target is not null, fire a focus event<sup>p837</sup> named blur<sup>p1451</sup> at blur event target, with related blur target as the related target.

Note

In some cases, e.g., if entry is an area<sup>p468</sup> element's shape, a scrollable region, or a viewport, no event is fired.

- 3. Apply any relevant platform-specific conventions for focusing *new focus target*. (For example, some platforms select the contents of a text control when that control is focused.)
- 4. For each entry *entry* in *new chain*, in reverse order, run these substeps:
  - 1. If *entry* is a <u>focusable area<sup>p829</sup></u>, and the <u>focused area of the document<sup>p830</sup></u> is not *entry*:
    - Set *document*'s relevant global object<sup>p1071</sup>'s navigation API<sup>p944</sup>'s focus changed during ongoing navigation<sup>p955</sup> to true.
    - 2. Designate *entry* as the <u>focused area of the document<sup>p830</sup></u>.
  - 2. If entry is an element, let focus event target be entry.

If entry is a Document<sup>p128</sup> object, let focus event target be that Document<sup>p128</sup> object's relevant global object<sup>p1071</sup>.

Otherwise, let focus event target be null.

- 3. If *entry* is the last entry in *new chain*, and *entry* is an <u>Element</u>, and the last entry in *old chain* is also an <u>Element</u>, then let *related focus target* be the last entry in *old chain*. Otherwise, let *related focus target* be null.
- If focus event target is not null, fire a focus event<sup>p837</sup> named focus<sup>p1451</sup> at focus event target, with related focus target as the related target.

# Note

In some cases, e.g. if entry is an area<sup>p468</sup> element's shape, a scrollable region, or a viewport, no event is fired.

To **fire a focus event** named *e* at an element *t* with a given related target *r*, <u>fire an event</u> named *e* at *t*, using <u>FocusEvent</u>, with the <u>relatedTarget</u> attribute initialized to *r*, the <u>view</u> attribute initialized to *t*'s <u>node document</u>'s <u>relevant global object</u><sup>p1071</sup>, and the <u>composed flag</u> set.

When a key event is to be routed in a top-level traversable<sup>p979</sup>, the user agent must run the following steps:

- 1. Let target area be the currently focused area of the top-level traversable <sup>p830</sup>.
- Assert: target area is not null, since key events are only routed to top-level traversables<sup>p979</sup> that have system focus<sup>p828</sup>. Therefore, target area is a focusable area<sup>p829</sup>.
- 3. Let target node be target area's DOM anchor<sup>p829</sup>.
- If target node is a <u>Document<sup>p128</sup></u> that has a <u>body element<sup>p134</sup></u>, then let target node be <u>the body element<sup>p134</sup></u> of that <u>Document<sup>p128</sup></u>.

Otherwise, if *target node* is a <u>Document</u><sup>p128</sup> object that has a non-null <u>document element</u>, then let *target node* be that <u>document element</u>.

- 5. If *target node* is not <u>inert<sup>p821</sup></u>, then:
  - 1. Let *canHandle* be the result of <u>dispatching</u> the key event at *target node*.
  - 2. If *canHandle* is true, then let *target area* handle the key event. This might include firing a click event<sup>p1129</sup> at *target node*.

The **has focus steps**, given a **Document**<sup>p128</sup> object *target*, are as follows:

- 1. If target's node navigable<sup>p979</sup>'s top-level traversable<sup>p980</sup> does not have system focus<sup>p828</sup>, then return false.
- 2. Let candidate be target's node navigable<sup>p979</sup>'s top-level traversable<sup>p980</sup>'s active document<sup>p987</sup>.
- 3. While true:
  - 1. If candidate is target, then return true.
  - If the <u>focused area<sup>p830</sup></u> of <u>candidate</u> is a <u>navigable container<sup>p981</sup></u> with a non-null <u>content navigable<sup>p981</sup></u>, then set <u>candidate</u> to the <u>active document<sup>p978</sup></u> of that <u>navigable container<sup>p981</sup></u>'s <u>content navigable<sup>p981</sup></u>.
  - 3. Otherwise, return false.

# 6.6.5 Sequential focus navigation §p83

Each <u>Document<sup>p128</sup></u> has a **sequential focus navigation order**, which orders some or all of the <u>focusable areas<sup>p829</sup></u> in the <u>Document<sup>p128</sup></u> relative to each other. Its contents and ordering are given by the <u>flattened tabindex-ordered focus navigation scope<sup>p832</sup></u> of the <u>Document<sup>p128</sup></u>.

### Note

Per the rules defining the flattened tabindex-ordered focus navigation scope<sup>p832</sup>, the ordering is not necessarily related to the tree order of the Document<sup>p128</sup>.

If a <u>focusable area<sup>p829</sup></u> is omitted from the <u>sequential focus navigation order<sup>p838</sup></u> of its <u>Document<sup>p128</sup></u>, then it is unreachable via <u>sequential</u> focus navigation<sup>p838</sup>.

There can also be a **sequential focus navigation starting point**. It is initially unset. The user agent may set it when the user indicates that it should be moved.

#### Example

For example, the user agent could set it to the position of the user's click if the user clicks on the document contents.

# Note

User agents are required to set the <u>sequential focus navigation starting point<sup>p838</sup></u> to the <u>target element<sup><math>p1043</sup></u> when <u>navigating to a</u> fragment<sup>p1010</sup>.</u></sup></u></sup></sup>

When the user requests that focus move from the <u>currently focused area of a top-level traversable<sup>p830</sup></u> to the next or previous <u>focusable</u>

 $\frac{area^{p829}}{traversable^{p979}}$  (e.g. as the default action of pressing the tab key), or when the user requests that focus sequentially move to a <u>top-level</u> traversable<sup>p979</sup> in the first place (e.g. from the browser's location bar), the user agent must use the following algorithm:

- Let starting point be the <u>currently focused area of a top-level traversable<sup>p830</sup></u>, if the user requested to move focus sequentially from there, or else the <u>top-level traversable<sup>p979</sup></u> itself, if the user instead requested to move focus from outside the <u>top-level traversable<sup>p979</sup></u>.
- 2. If there is a <u>sequential focus navigation starting point</u><sup>p838</sup> defined and it is inside *starting point*, then let *starting point* be the <u>sequential focus navigation starting point</u><sup>p838</sup> instead.
- 3. Let direction be forward if the user requested the next control, and backward if the user requested the previous control.

### Note

Typically, pressing tab requests the next control, and pressing shift + tab requests the previous control.

Loop: Let selection mechanism be sequential if the starting point is a <u>navigable<sup>p978</sup></u> or if starting point is in its <u>Document<sup>p128</sup></u>'s sequential focus navigation order<sup>p838</sup>.

Otherwise, starting point is not in its <u>Document<sup>p128</sup>'s sequential focus navigation order<sup>p838</sup></u>; let selection mechanism be DOM.

- 5. Let *candidate* be the result of running the <u>sequential navigation search algorithm</u><sup>p839</sup> with *starting point*, *direction*, and *selection mechanism* as the arguments.
- 6. If *candidate* is not null, then run the <u>focusing steps</u><sup>p836</sup> for *candidate* and return.
- 7. Otherwise, unset the sequential focus navigation starting point<sup>p838</sup>.
- 8. If *starting point* is a <u>top-level traversable<sup>p979</sup></u>, or a <u>focusable area<sup>p829</sup></u> in the <u>top-level traversable<sup>p979</sup></u>, the user agent should transfer focus to its own controls appropriately (if any), honouring *direction*, and then return.

### Example

For example, if *direction* is *backward*, then the last <u>sequentially focusable  $p^{B31}$ </u> control before the browser's rendering area would be the control to focus.

If the user agent has no <u>sequentially focusable<sup>p831</sup></u> controls — a kiosk-mode browser, for instance — then the user agent may instead restart these steps with the *starting point* being the <u>top-level traversable<sup>p979</sup></u> itself.

Otherwise, starting point is a focusable area<sup>p829</sup> in a child navigable<sup>p981</sup>. Set starting point to that child navigable<sup>p981</sup>'s parent<sup>p978</sup> and return to the step labeled *loop*.

The **sequential navigation search algorithm** consists of the following steps. This algorithm takes three arguments: *starting point*, *direction*, and *selection mechanism*.

1. Pick the appropriate cell from the following table, and follow the instructions in that cell.

The appropriate cell is the one that is from the column whose header describes *direction* and from the first row whose header describes *starting point* and *selection mechanism*.

	direction is forward	direction is backward
	Let <i>candidate</i> be the first <u>suitable sequentially focusable area<sup>p839</sup></u> in <i>starting point</i> 's <u>active document<sup>p978</sup></u> , if any; or else null	Let <i>candidate</i> be the last <u>suitable sequentially focusable area<sup>p839</sup></u> in <i>starting point</i> 's <u>active document<sup>p978</sup></u> , if any; or else null
selection	Let <i>candidate</i> be the first <u>suitable sequentially focusable area p839</u>	Let <i>candidate</i> be the last <u>suitable sequentially focusable area<sup>p839</sup></u>
mechanism is	in the <u>home document p839</u> following <i>starting point</i> , if any; or else	in the <u>home document<sup>p839</sup></u> preceding <i>starting point</i> , if any; or else
DOM	null	null
selection	Let <i>candidate</i> be the first <u>suitable sequentially focusable area paga</u>	Let <i>candidate</i> be the last <u>suitable sequentially focusable area p839</u>
mechanism is	in the <u>home sequential focus navigation order paga</u> following	in the <u>home sequential focus navigation order p839</u> preceding
sequential	<i>starting point</i> , if any; or else null	<i>starting point</i> , if any; or else null

A **suitable sequentially focusable area** is a <u>focusable area<sup>p829</sup></u> whose <u>DOM anchor<sup>p829</sup></u> is not <u>inert<sup>p821</sup></u> and is <u>sequentially</u> <u>focusable<sup>p831</sup></u>.

The **home document** is the **Document**<sup>p128</sup> to which *starting point* belongs.

The **home sequential focus navigation order** is the <u>sequential focus navigation order<sup>038</sup></u> to which *starting point* belongs.

# Note

The home sequential focus navigation order<sup>p839</sup> is the home document<sup>p839</sup>'s sequential focus navigation order<sup>p838</sup>, but is only used when the starting point is in that sequential focus navigation order<sup>p838</sup> (when it's not, selection mechanism will be DOM).

 If candidate is a <u>navigable container<sup>p981</sup></u> with a non-null <u>content navigable<sup>p981</sup></u>, then let <u>new candidate</u> be the result of running the <u>sequential navigation search algorithm<sup>p839</sup></u> with <u>candidate</u>'s <u>content navigable<sup>p981</sup></u> as the first argument, <u>direction</u> as the second, and <u>sequential</u> as the third.

If *new candidate* is null, then let *starting point* be *candidate*, and return to the top of this algorithm. Otherwise, let *candidate* be *new candidate*.

3. Return candidate.

# 6.6.6 Focus management APIs §<sup>p84</sup>

```
dictionary FocusOptions {
    boolean preventScroll = false;
    boolean focusVisible;
};
```

### For web developers (non-normative)

### documentOrShadowRoot.activeElement<sup>p841</sup>

Returns the deepest element in the document through which or to which key events are being routed. This is, roughly speaking, the focused element in the document.

For the purposes of this API, when a <u>child navigable<sup>p981</sup></u> is focused, its <u>container<sup>p981</sup></u> is <u>focused<sup>p830</sup></u> within its <u>parent<sup>p978</sup></u>'s <u>active</u> <u>document<sup>p978</sup></u>. For example, if the user moves the focus to a text control in an <u>iframe<sup>p387</sup></u>, the <u>iframe<sup>p387</sup></u> is the element returned by the <u>activeElement<sup>p841</sup></u> API in the <u>iframe<sup>p387</sup></u>'s <u>node document</u>.

Similarly, when the focused element is in a different <u>node tree</u> than *documentOrShadowRoot*, the element returned will be the <u>host</u> that's located in the same <u>node tree</u> as *documentOrShadowRoot* if *documentOrShadowRoot* is a <u>shadow-including inclusive</u> <u>ancestor</u> of the focused element, and null if not.

## document.hasFocus<sup>p841</sup>()

Returns true if key events are being routed through or to the document; otherwise, returns false. Roughly speaking, this corresponds to the document, or a document nested inside this one, being focused.

### window.focus<sup>p841</sup>()

Moves the focus to the window's navigable<sup>p915</sup>, if any.

# element.focus<sup>p841</sup>([ { preventScroll<sup>p841</sup>: true } ])

Moves the focus to the element.

If the element is a <u>navigable container<sup>p981</sup></u>, moves the focus to its <u>content navigable<sup>p981</sup></u> instead.

By default, this method also scrolls the element into view. Providing the preventScroll<sup>p841</sup> option and setting it to true prevents this behavior.

# element.blur<sup>p841</sup>()

Moves the focus to the <u>viewport</u>. Use of this method is discouraged; if you want to focus the <u>viewport</u>, call the <u>focus()</u><sup>p841</sup> method on the <u>Document</u><sup>p128</sup>'s <u>document element</u>.

Do not use this method to hide the focus ring if you find the focus ring unsightly. Instead, use the <u>:focus-visible</u> pseudo-class to override the <u>'outline</u>' property, and provide a different way to show what element is focused. Be aware that if an alternative focusing style isn't made available, the page will be significantly less usable for people who primarily navigate pages using a keyboard, or those with reduced vision who use focus outlines to help them navigate the page.

#### Example

For example, to hide the outline from <u>textarea<sup>p575</sup></u> elements and instead use a yellow background to indicate focus, you could use:

css textarea:focus-visible { outline: none; background: yellow; color: black; }

The **activeElement** attribute's getter must run these steps:

- 1. Let candidate be the DOM anchor<sup>p829</sup> of the focused area<sup>p830</sup> of this DocumentOrShadowRoot<sup>p130</sup>'s node document.
- 2. Set candidate to the result of retargeting candidate against this DocumentOrShadowRoot<sup>p130</sup>.
- 3. If candidate's root is not this DocumentOrShadowRoot<sup>p130</sup>, then return null.
- 4. If *candidate* is not a <u>Document<sup>p128</sup></u> object, then return *candidate*.
- 5. If *candidate* has a <u>body element<sup>p134</sup></u>, then return that <u>body element<sup>p134</sup></u>.
- 6. If candidate's document element is non-null, then return that document element.
- 7. Return null.

The **hasFocus()** method on the <u>Document<sup>p128</sup></u> object, when invoked, must return the result of running the <u>has focus steps<sup>p838</sup></u> with the <u>Document<sup>p128</sup></u> object as the argument.

The **focus()** method, when invoked, must run these steps:

- 1. Let *current* be this <u>Window</u><sup>p913</sup> object's <u>navigable</u><sup>p915</sup>.
- 2. If *current* is null, then return.
- 3. Run the focusing steps  $p^{836}$  with *current*.
- If *current* is a <u>top-level traversable<sup>p979</sup></u>, user agents are encouraged to trigger some sort of notification to indicate to the user that the page is attempting to gain focus.

The **blur()** method steps are to do nothing.

## Note

Historically, the  $focus()^{p841}$  and  $blur()^{p841}$  methods actually affected the system-level focus of the system widget (e.g., tab or window) that contained the <u>navigable<sup>p978</sup></u>, but hostile sites widely abuse this behavior to the user's detriment.

The focus (options) method on elements, when invoked, must run the following steps:

- 1. If the element is marked as *locked for focus*<sup>p841</sup>, then return.
- 2. Mark the element as locked for focus.
- 3. Run the <u>focusing steps  $p^{836}$ </u> for the element.
- 4. If the value of the **focusVisible** dictionary member of *options* is true, or is not present but in an <u>implementation-defined</u> way the user agent determines it would be best to do so, then <u>indicate focus</u>.
- If the value of the preventScroll dictionary member of options is false, then scroll the element into view given "auto", "center", and "center".
- 6. Unmark the element as *locked for focus*<sup>p841</sup>.

The **blur()** method, when invoked, should run the <u>unfocusing steps p836</u> for the element on which the method was called. User agents may selectively or uniformly ignore calls to this method for usability reasons.

### Example

For example, if the <u>blur()</u><sup>p841</sup> method is unwisely being used to remove the focus ring for aesthetics reasons, the page would become unusable by keyboard users. Ignoring calls to this method would thus allow keyboard users to interact with the page.

# 6.6.7 The autofocus<sup>p842</sup> attribute §<sup>p84</sup>

The **autofocus** content attribute allows the author to indicate that an element is to be focused as soon as the page is loaded, allowing the user to just start typing without having to manually focus the main element.

When the <u>autofocus<sup>p842</sup></u> attribute is specified on an element inside <u>dialog<sup>p642</sup></u> elements or <u>HTML elements<sup>p45</sup></u> whose <u>popover<sup>p878</sup></u> attribute is set, then it will be focused when the dialog or popover becomes shown.

The <u>autofocus<sup>p842</sup></u> attribute is a <u>boolean attribute<sup>p73</sup></u>.

To find the **nearest ancestor autofocus scoping root element** given an **Element** element:

- 1. If *element* is a <u>dialog</u><sup>p642</sup> element, then return *element*.
- 2. If *element*'s <u>popover</u><sup>p878</sup> attribute is not in the <u>no popover state</u><sup>p880</sup>, then return *element*.
- 3. Let *ancestor* be *element*.
- 4. While *ancestor* has a <u>parent element</u>:
  - 1. Set ancestor to ancestor's parent element.
  - 2. If ancestor is a dialog<sup>p642</sup> element, then return ancestor.
  - 3. If ancestor's popover presence attribute is not in the no popover state presence the state presence attribute and ancestor.
- 5. Return ancestor.

There must not be two elements with the same <u>nearest ancestor autofocus scoping root element<sup>p842</sup></u> that both have the <u>autofocus<sup><math>p842</sup></u> attribute specified.</u></sup></u></sup>

Each Document<sup>p128</sup> has an **autofocus candidates** list, initially empty.

Each <u>Document<sup>p128</sup></u> has an **autofocus processed flag** boolean, initially false.

When an element with the autofocus<sup>p842</sup> attribute specified is inserted into a document<sup>p46</sup>, run the following steps:

- 1. If the user has indicated (for example, by starting to type in a form control) that they do not wish focus to be changed, then optionally return.
- 2. Let *target* be the element's <u>node document</u>.
- 3. If *target* is not <u>fully active<sup>p992</sup></u>, then return.
- 4. If target's active sandboxing flag set<sup>p908</sup> has the sandboxed automatic features browsing context flag<sup>p906</sup>, then return.
- For each ancestorNavigable of target's ancestor navigables<sup>p983</sup>: if ancestorNavigable's active document<sup>p978</sup>'s origin is not same origin<sup>p891</sup> with target's origin, then return.
- 6. Let topDocument be target's node navigable<sup>p979</sup>'s top-level traversable<sup>p980</sup>'s active document<sup>p978</sup>.
- If topDocument's autofocus processed flag<sup>p842</sup> is false, then remove the element from topDocument's autofocus candidates<sup>p842</sup>, and append the element to topDocument's autofocus candidates<sup>p842</sup>.

### Note

We do not check if an element is a <u>focusable area<sup>p829</sup></u> before storing it in the <u>autofocus candidates<sup>p842</sup></u> list, because even if it is not a focusable area when it is inserted, it could become one by the time <u>flush autofocus candidates<sup>p842</sup></u> sees it.

### To **flush autofocus candidates** for a document *topDocument*, run these steps:

- 1. If *topDocument*'s <u>autofocus processed flag</u><sup>p842</sup> is true, then return.
- 2. Let candidates be topDocument's autofocus candidates<sup>p842</sup>.
- 3. If *candidates* is empty, then return.
- 4. If topDocument's focused area<sup>p830</sup> is not topDocument itself, or topDocument has non-null target element<sup>p1043</sup>, then:

- 1. Empty candidates.
- 2. Set topDocument's autofocus processed flag p842 to true.
- 3. Return.
- 5. While *candidates* is not <u>empty</u>:
  - 1. Let element be candidates[0].
  - 2. Let *doc* be *element*'s <u>node document</u>.
  - 3. If *doc* is not <u>fully active<sup>p992</sup></u>, then <u>remove</u> *element* from *candidates*, and <u>continue</u>.
  - If doc's node navigable<sup>p979</sup>'s top-level traversable<sup>p980</sup> is not the same as topDocument's node navigable<sup>p979</sup>, then remove element from candidates, and continue.
  - 5. If *doc*'s <u>script-blocking style sheet set<sup>p201</sup></u> is not <u>empty</u>, then return.

### Note

In this case, element is the currently-best candidate, but doc is not ready for autofocusing. We'll try again next time <u>flush autofocus candidates</u><sup>p842</sup> is called.

- 6. <u>Remove</u> element from candidates.
- Let inclusiveAncestorDocuments be a list consisting of the active document<sup>p978</sup> of doc's inclusive ancestor navigables<sup>p983</sup>.
- 8. If any <u>Document<sup>p128</sup></u> in *inclusiveAncestorDocuments* has non-null <u>target element<sup>p1043</sup></u>, then <u>continue</u>.
- 9. Let target be element.
- 10. If *target* is not a <u>focusable area<sup>p829</sup></u>, then set *target* to the result of <u>getting the focusable area<sup>p834</sup></u> for *target*.

#### Note

Autofocus candidates<sup>p842</sup> can contain elements which are not focusable areas<sup>p829</sup>. In addition to the special cases handled in the get the focusable area<sup>p834</sup> algorithm, this can happen because a non-focusable area<sup>p829</sup> element with an autofocus<sup>p842</sup> attribute was inserted into a document<sup>p46</sup> and it never became focusable, or because the element was focusable but its status changed while it was stored in <u>autofocus candidates<sup>p842</sup></u>.

- 11. If *target* is not null, then:
  - 1. Empty candidates.
  - 2. Set *topDocument*'s <u>autofocus processed flag</u><sup>p842</sup> to true.
  - 3. Run the <u>focusing steps  $p^{836}$ </u> for target.

#### Note

This handles the automatic focusing during document load. The  $show()^{p644}$  and  $showModal()^{p645}$  methods of dialog<sup>p642</sup> elements also processes the autofocus<sup>p842</sup> attribute.

# Note

Focusing the element does not imply that the user agent has to focus the browser window if it has lost focus.

🔺 MDI

The **autofocus** IDL attribute must reflect<sup>p102</sup> the content attribute of the same name.

#### Example

In the following snippet, the text control would be focused when the document was loaded.

```
<input maxlength="256" name="q" value="" autofocus>
```

```
<input type="submit" value="Search">
```

The <u>autofocus<sup>p842</sup></u> attribute applies to all elements, not just to form controls. This allows examples such as the following:

<div contenteditable autofocus>Edit <strong>me!</strong><div>

# 6.7 Assigning keyboard shortcuts Sp84

### 6.7.1 Introduction § P84

This section is non-normative.

Each element that can be activated or focused can be assigned a single key combination to activate it, using the <u>accesskey</u><sup>p844</sup> attribute.

The exact shortcut is determined by the user agent, based on information about the user's keyboard, what keyboard shortcuts already exist on the platform, and what other shortcuts have been specified on the page, using the information provided in the <u>accesskey<sup>p844</sup></u> attribute as a guide.

In order to ensure that a relevant keyboard shortcut is available on a wide variety of input devices, the author can provide a number of alternatives in the <u>accesskey<sup>p844</sup></u> attribute.

Each alternative consists of a single character, such as a letter or digit.

User agents can provide users with a list of the keyboard shortcuts, but authors are encouraged to do so also. The <u>accessKeyLabel<sup>p846</sup></u> IDL attribute returns a string representing the actual key combination assigned by the user agent.

#### Example

In this example, an author has provided a button that can be invoked using a shortcut key. To support full keyboards, the author has provided "C" as a possible key. To support devices equipped only with numeric keypads, the author has provided "1" as another possible key.

```
<input type=button value=Collect onclick="collect()"
accesskey="C 1" id=c>
```

## Example

To tell the user what the shortcut key is, the author has this script here opted to explicitly add the key combination to the button's label:

```
function addShortcutKeyLabel(button) {
    if (button.accessKeyLabel != '')
        button.value += ' (' + button.accessKeyLabel + ')';
}
addShortcutKeyLabel(document.getElementById('c'));
```

Browsers on different platforms will show different labels, even for the same key combination, based on the convention prevalent on that platform. For example, if the key combination is the Control key, the Shift key, and the letter C, a Windows browser might display "Ctrl+Shift+C", whereas a Mac browser might display "^CC", while an Emacs browser might just display "C-C". Similarly, if the key combination is the Alt key and the Escape key, Windows might use "Alt+Esc", Mac might use "\omega", and an Emacs browser might use "M-ESC" or "ESC ESC".

In general, therefore, it is unwise to attempt to parse the value returned from the <u>accessKeyLabel <sup>p846</sup></u> IDL attribute.

# 6.7.2 The accesskey attribute §P84

MDN

All <u>HTML elements<sup>p45</sup></u> may have the <u>accesskey<sup>p844</sup></u> content attribute set. The <u>accesskey<sup>p844</sup></u> attribute's value is used by the user agent

as a guide for creating a keyboard shortcut that activates or focuses the element.

If specified, the value must be an <u>ordered set of unique space-separated tokens<sup>p93</sup></u> none of which are <u>identical to</u> another token and each of which must be exactly one code point in length.

#### Example

In the following example, a variety of links are given with access keys so that keyboard users familiar with the site can more quickly navigate to the relevant pages:

```
<nav>
<a title="Consortium Activities" accesskey="A" href="/Consortium/activities">Activities</a> |
<a title="Technical Reports and Recommendations" accesskey="T" href="/TR/">Technical Reports</a> |
<a title="Alphabetical Site Index" accesskey="S" href="/Consortium/siteindex">Site Index</a> |
<a title="Alphabetical Site Index" accesskey="S" href="/Consortium/siteindex">Site Index</a> |
<a title="About This Site" accesskey="B" href="/Consortium/">About Consortium</a> |
<a title="Contact Consortium" accesskey="C" href="/Consortium/contact">Contact</a>
```

# Example

In the following example, the search field is given two possible access keys, "s" and "0" (in that order). A user agent on a device with a full keyboard might pick Ctrl + Alt + S as the shortcut key, while a user agent on a small device with just a numeric keypad might pick just the plain unadorned key 0:

```
<form action="/search">
<label>Search: <input type="search" name="q" accesskey="s 0"></label>
<input type="submit">
</form>
```

# Example

In the following example, a button has possible access keys described. A script then tries to update the button's label to advertise the key combination the user agent selected.

```
<input type=submit accesskey="N @ 1" value="Compose">
...
<script>
function labelButton(button) {
    if (button.accessKeyLabel)
        button.value += ' (' + button.accessKeyLabel + ')';
}
var inputs = document.getElementsByTagName('input');
for (var i = 0; i < inputs.length; i += 1) {
    if (inputs[i].type == "submit")
        labelButton(inputs[i]);
}
</script>
```

On one user agent, the button's label might become "Compose ( $\Re N$ )". On another, it might become "Compose ( $Alt+\pm+1$ )". If the user agent doesn't assign a key, it will be just "Compose". The exact string depends on what the <u>assigned access key<sup>p845</sup></u> is, and on how the user agent represents that key combination.

### 6.7.3 Processing model §P84

An element's **assigned access key** is a key combination derived from the element's <u>accesskey<sup>p844</sup></u> content attribute. Initially, an element must not have an <u>assigned access key<sup>p845</sup></u>.

Whenever an element's <u>accesskey<sup>p844</sup></u> attribute is set, changed, or removed, the user agent must update the element's <u>assigned</u> <u>access key<sup>p845</sup></u> by running the following steps:

- 1. If the element has no <u>accesskey  $p^{044}$ </u> attribute, then skip to the *fallback* step below.
- 2. Otherwise, split the attribute's value on ASCII whitespace, and let keys be the resulting tokens.
- 3. For each value in keys in turn, in the order the tokens appeared in the attribute's value, run the following substeps:
  - 1. If the value is not a string exactly one code point in length, then skip the remainder of these steps for this value.
  - If the value does not correspond to a key on the system's keyboard, then skip the remainder of these steps for this value.
  - 3. If the user agent can find a mix of zero or more modifier keys that, combined with the key that corresponds to the value given in the attribute, can be used as the access key, then the user agent may assign that combination of keys as the element's <u>assigned access key</u><sup>p845</sup> and return.
- Fallback: Optionally, the user agent may assign a key combination of its choosing as the element's <u>assigned access</u> key<sup>p845</sup> and then return.
- 5. If this step is reached, the element has no assigned access key<sup>p845</sup>.

Once a user agent has selected and assigned an access key for an element, the user agent should not change the element's <u>assigned</u> access key  $p^{p845}$  unless the <u>access key  $p^{p845}$ </u> content attribute is changed or the element is moved to another <u>Document  $p^{128}$ </u>.

When the user presses the key combination corresponding to the <u>assigned access key<sup>p845</sup></u> for an element, if the element <u>defines a</u> <u>command<sup>p639</sup></u>, the command's <u>Hidden State<sup>p640</sup></u> facet is false (visible), the command's <u>Disabled State<sup>p640</sup></u> facet is also false (enabled), the element is <u>in a document</u> that has a non-null <u>browsing context<sup>p988</sup></u>, and neither the element nor any of its ancestors has a <u>hidden<sup>p818</sup></u> attribute specified, then the user agent must trigger the <u>Action<sup>p640</sup></u> of the command.

#### Note

User agents <u>might expose<sup>p640</sup></u> elements that have an <u>accesskey<sup>p844</sup></u> attribute in other ways as well, e.g. in a menu displayed in response to a specific key combination.

The **accessKey** IDL attribute must reflect<sup>p102</sup> the <u>accesskey</u><sup>p844</sup> content attribute.

The **accessKeyLabel** IDL attribute must return a string that represents the element's <u>assigned access key<sup>p845</sup></u>, if any. If the element does not have one, then the IDL attribute must return the empty string.

# 6.8 Editing §<sup>p84</sup>

6.8.1 Making document regions editable: The contenteditable<sup>p846</sup> content attribute §<sup>p84</sup>

IDL interface mixin ElementContentEditable {
 [CEReactions] attribute DOMString contentEditable;
 [CEReactions] attribute DOMString enterKeyHint;
 readonly attribute boolean isContentEditable;
 [CEReactions] attribute DOMString inputMode;
};

The **contenteditable** content attribute is an <u>enumerated attribute<sup>p74</sup></u> with the following keywords and states:

Keyword	State	Brief description
true	true	The element is editable.
(the empty string)		
false	false	The element is not editable.
plaintext-only	plaintext-only	Only the element's raw text content is editable; rich formatting is disabled.

The attribute's missing value default<sup>p74</sup> and invalid value default<sup>p74</sup> are both the **inherit** state. The inherit state indicates that the <sup>846</sup>





element is editable (or not) based on the parent element's state.

#### Example

For example, consider a page that has a <u>form<sup>p510</sup></u> and a <u>textarea</u><sup><math>p575</sup> to publish a new article, where the user is expected to write the article using HTML:</u></sup></sup>

```
<form method=POST>
<fieldset>
<legend>New article</legend>
<textarea name=article>&lt;p>Hello world.&lt;/p></textarea>
</fieldset>
<button>Publish</button>
</form>
```

When scripting is enabled, the  $textarea^{p575}$  element could be replaced with a rich text control instead, using the <u>contenteditable<sup>p846</sup></u> attribute:

```
<form method=POST>
<fieldset>
 <legend>New article</legend>
 <textarea id=textarea name=article>&lt;p>Hello world.&lt;/p></textarea>
 <div id=div style="white-space: pre-wrap" hidden>Hello world.</div>
 <script>
  let textarea = document.getElementById("textarea");
  let div = document.getElementById("div");
  textarea.hidden = true;
  div.hidden = false;
  div.contentEditable = "true";
  div.oninput = (e) \implies \{
    textarea.value = div.innerHTML;
  };
 </script>
</fieldset>
<button>Publish</button>
</form>
```

Features to enable, e.g., inserting links, can be implemented using the <u>document.execCommand()</u> API, or using <u>Selection</u> APIs and other DOM APIs. [EXECCOMMAND]<sup>p1458</sup> [SELECTION]<sup>p1462</sup> [DOM]<sup>p1458</sup>

#### Example

The <u>contenteditable<sup>p846</sup></u> attribute can also be used to great effect:

```
<!doctype html>
<html lang=en>
<title>Live CSS editing!</title>
<style style=white-space:pre contenteditable>
html { margin:.2em; font-size:2em; color:lime; background:purple }
head, title, style { display:block }
body { display:none }
</style>
```

#### For web developers (non-normative)

# element.contentEditable<sup>p848</sup> [ = value ]

Returns "true", "plaintext-only", "false", or "inherit<sup>p846</sup>", based on the state of the <u>contenteditable<sup>p846</sup></u> attribute.

Can be set, to change that state.

Throws a "SyntaxError" DOMException if the new value isn't one of those strings.

# element.isContentEditable p848

Returns true if the element is editable; otherwise, returns false.

The **contentEditable** IDL attribute, on getting, must return the string "true" if the content attribute is set to the <u>true<sup>p846</sup></u> state, "plaintext-only" if the content attribute is set to the <u>plaintext-only<sup>p846</sup></u> state, "false" if the content attribute is set to the false<sup>p846</sup> state, and "<u>inherit<sup>p846</sup></u>" otherwise. On setting, if the new value is an <u>ASCII case-insensitive</u> match for the string "inherit" then the content attribute must be removed, if the new value is an <u>ASCII case-insensitive</u> match for the string "true" then the content attribute must be set to the string "true", if the new value is an <u>ASCII case-insensitive</u> match for the string "plaintext-only" then the content attribute must be set to the string "plaintext-only", if the new value is an <u>ASCII case-insensitive</u> match for the string "plaintext-only" then the content attribute must be set to the string "false", and otherwise the attribute setter must throw a <u>"SyntaxError" DOMException</u>.

The **isContentEditable** IDL attribute, on getting, must return true if the element is either an <u>editing host<sup>p849</sup></u> or <u>editable</u>, and false otherwise.

# 6.8.2 Making entire documents editable: the designMode<sup>p848</sup> getter and setter §<sup>p84</sup>

### For web developers (non-normative)

## document.designMode<sup>p848</sup> [ = value ]

Returns "on" if the document is editable, and "off" if it isn't.

Can be set, to change the document's current state. This focuses the document and resets the selection in that document.

Document<sup>p128</sup> objects have an associated **design mode enabled**, which is a boolean. It is initially false.

The **designMode** getter steps are to return "on" if <u>this</u>'s <u>design mode enabled</u><sup>p848</sup> is true; otherwise "off".

The designMode<sup>p848</sup> setter steps are:

- 1. Let value be the given value, converted to ASCII lowercase.
- 2. If value is "on" and this's design mode enabled <sup>p848</sup> is false, then:
  - 1. Set this's design mode enabled <sup>p848</sup> to true.
  - 2. Reset this's active range's start and end boundary points to be at the start of this.
  - 3. Run the focusing steps<sup>p836</sup> for this's document element, if non-null.
- 3. If *value* is "off", then set this's design mode enabled <sup>p848</sup> to false.

# 6.8.3 Best practices for in-page editors §P84

Authors are encouraged to set the <u>'white-space'</u> property on <u>editing hosts<sup>p849</sup></u> and on markup that was originally created through these editing mechanisms to the value 'pre-wrap'. Default HTML whitespace handling is not well suited to WYSIWYG editing, and line wrapping will not work correctly in some corner cases if <u>'white-space'</u> is left at its default value.

#### Example

As an example of problems that occur if the default 'normal' value is used instead, consider the case of the user typing "yellow<sub>uu</sub>ball", with two spaces (here represented by "<sub>u</sub>") between the words. With the editing rules in place for the default value of <u>'white-space'</u> ('normal'), the resulting markup will either consist of "yellow&nbsp; ball" or "yellow &nbsp;ball"; i.e., there will be a non-breaking space between the two words in addition to the regular space. This is necessary because the 'normal' value for <u>'white-space'</u> requires adjacent regular spaces to be collapsed together.

In the former case, "yellow," might wrap to the next line (""," being used here to represent a non-breaking space) even though "yellow" alone might fit at the end of the line; in the latter case, "", ball", if wrapped to the start of the line, would have visible indentation from the non-breaking space.

When <u>'white-space'</u> is set to 'pre-wrap', however, the editing rules will instead simply put two regular spaces between the words, and should the two words be split at the end of a line, the spaces would be neatly removed from the rendering.

# 6.8.4 Editing APIs § P84

An **editing host** is either an HTML element<sup>p45</sup> with its <u>contenteditable<sup>p846</sup></u> attribute in the *true* state or *plaintext-only* state, or a <u>child</u> HTML element<sup>p45</sup> of a <u>Document<sup>p128</sup></u> whose <u>design mode enabled<sup>p848</sup></u> is true.

The definition of the terms **active range**, **editing host of**, and **editable**, the user interface requirements of elements that are <u>editing</u> hosts<sup>p849</sup> or <u>editable</u>, the <u>execCommand()</u>, <u>queryCommandEnabled()</u>, <u>queryCommandIndeterm()</u>, <u>queryCommandState()</u>, <u>queryCommandState()</u>, <u>queryCommandSupported()</u>, and <u>queryCommandValue()</u> methods, text selections, and the <u>delete the selection</u> algorithm are defined in *execCommand*. [EXECCOMMAND]<sup>p1458</sup>

# 6.8.5 Spelling and grammar checking Sp84

User agents can support the checking of spelling and grammar of editable text, either in form controls (such as the value of  $\frac{1}{2}$  textarea<sup>p575</sup> elements), or in elements in an <u>editing host<sup>p849</sup></u> (e.g. using <u>contenteditable<sup>p846</sup></u>).

For each element, user agents must establish a **default behavior**, either through defaults or through preferences expressed by the user. There are three possible default behaviors for each element:

#### true-by-default

The element will be checked for spelling and grammar if its contents are editable and spellchecking is not explicitly disabled through the spellcheck<sup>p849</sup> attribute.

### false-by-default

The element will never be checked for spelling and grammar unless spellchecking is explicitly enabled through the spellcheck<sup>p849</sup> attribute.

#### inherit-by-default

The element's default behavior is the same as its parent element's. Elements that have no parent element cannot have this as their default behavior.

The **spellcheck** attribute is an <u>enumerated attribute<sup>p74</sup></u> with the following keywords and states:

MDN

Keyword	State	Brief description
true	true	Spelling and grammar will be checked.
(the empty string)		
false	false	Spelling and grammar will not be checked.

The attribute's *missing value default<sup>p74</sup>* and *invalid value default<sup>p74</sup>* are both the **default** state. The default state indicates that the element is to act according to a default behavior, possibly based on the parent element's own <u>spellcheck<sup>p849</sup></u> state, as defined below.

# For web developers (non-normative)

## element.spellcheck<sup>p849</sup> [ = value ]

Returns true if the element is to have its spelling and grammar checked; otherwise, returns false.

Can be set, to override the default and set the spellcheck<sup>p849</sup> content attribute.

The **spellcheck** IDL attribute, on getting, must return true if the element's **spellcheck**<sup>p849</sup> content attribute is in the <u>true</u><sup>p849</sup> state, or if the element's <u>spellcheck</u><sup>p849</sup> content attribute is in the <u>default</u><sup>p849</sup> state and the element's <u>default behavior</u><sup>p849</sup> is <u>true-by-default</u><sup>p849</sup>, or if the element's <u>spellcheck</u><sup>p849</sup> content attribute is in the <u>default</u><sup>p849</sup> state and the element's <u>default behavior</u><sup>p849</sup> is <u>inherit-by-</u> <u>default</u><sup>p849</sup> and the element's parent element's <u>spellcheck</u><sup>p849</sup> IDL attribute would return true; otherwise, if none of those conditions applies, then the attribute must instead return false. The spellcheck<sup>p849</sup> IDL attribute is not affected by user preferences that override the spellcheck<sup>p849</sup> content attribute, and therefore might not reflect the actual spellchecking state.

On setting, if the new value is true, then the element's <u>spellcheck<sup>p849</sup></u> content attribute must be set to "true", otherwise it must be set to "false".

User agents should only consider the following pieces of text as checkable for the purposes of this feature:

- The value<sup>p593</sup> of input<sup>p517</sup> elements whose type<sup>p519</sup> attributes are in the Text<sup>p524</sup>, Search<sup>p524</sup>, URL<sup>p525</sup>, or Email<sup>p526</sup> states and that are mutable<sup>p593</sup> (i.e. that do not have the readonly<sup>p547</sup> attribute specified and that are not disabled<sup>p597</sup>).
- The value<sup>p593</sup> of textarea<sup>p575</sup> elements that do not have a readonly<sup>p576</sup> attribute and that are not disabled<sup>p597</sup>.
- Text in <u>Text</u> nodes that are children of <u>editing hosts<sup>p849</sup></u> or <u>editable</u> elements.
- Text in attributes of editable elements.

For text that is part of a <u>Text</u> node, the element with which the text is associated is the element that is the immediate parent of the first character of the word, sentence, or other piece of text. For text in attributes, it is the attribute's element. For the values of  $input^{p517}$  and  $textarea^{p575}$  elements, it is the element itself.

To determine if a word, sentence, or other piece of text in an applicable element (as defined above) is to have spelling- and grammarchecking enabled, the UA must use the following algorithm:

- 1. If the user has disabled the checking for this text, then the checking is disabled.
- 2. Otherwise, if the user has forced the checking for this text to always be enabled, then the checking is enabled.
- 3. Otherwise, if the element with which the text is associated has a <u>spellcheck<sup>p849</sup></u> content attribute, then: if that attribute is in the <u>true<sup>p849</sup></u> state, then checking is enabled; otherwise, if that attribute is in the <u>false<sup>p849</sup></u> state, then checking is disabled.
- 4. Otherwise, if there is an ancestor element with a <u>spellcheck<sup>p849</sup></u> content attribute that is not in the <u>default<sup>p849</sup></u> state, then: if the nearest such ancestor's <u>spellcheck<sup>p849</sup></u> content attribute is in the <u>true<sup>p849</sup></u> state, then checking is enabled; otherwise, checking is disabled.
- 5. Otherwise, if the element's default behavior<sup>p849</sup> is true-by-default<sup>p849</sup>, then checking is enabled.
- 6. Otherwise, if the element's default behavior<sup>p849</sup> is false-by-default<sup>p849</sup>, then checking is disabled.
- 7. Otherwise, if the element's parent element has its checking enabled, then checking is enabled.
- 8. Otherwise, checking is disabled.

If the checking is enabled for a word/sentence/text, the user agent should indicate spelling and grammar errors in that text. User agents should take into account the other semantics given in the document when suggesting spelling and grammar corrections. User agents may use the language of the element to determine what spelling and grammar rules to use, or may use the user's preferred language settings. UAs should use <u>input<sup>p517</sup></u> element attributes such as <u>pattern<sup>p549</sup></u> to ensure that the resulting value is valid, where possible.

If checking is disabled, the user agent should not indicate spelling or grammar errors for that text.

#### Example

The element with ID "a" in the following example would be the one used to determine if the word "Hello" is checked for spelling errors. In this example, it would not be.

```
<div contenteditable="true">
    <span spellcheck="false" id="a">Hell</span><em>o!</em>
</div>
```

The element with ID "b" in the following example would have checking enabled (the leading space character in the attribute's value on the <u>input<sup>p517</sup></u> element causes the attribute to be ignored, so the ancestor's value is used instead, regardless of the default).

```
  <label>Name: <input spellcheck=" false" id="b"></label>
```

# Note

This specification does not define the user interface for spelling and grammar checkers. A user agent could offer on-demand checking, could perform continuous checking while the checking is enabled, or could use other interfaces.

# 6.8.6 Writing suggestions §P85

User agents offer writing suggestions as users type into editable regions, either in form controls (e.g., the <u>textarea<sup>p575</sup></u> element) or in elements in an <u>editing host<sup>p849</sup></u>.

The writingsuggestions content attribute is an enumerated attribute<sup>p74</sup> with the following keywords and states:

Keyword	State	Brief description
true	true	Writing suggestions should be offered on this element.
(The empty string)		
false	false	Writing suggestions should not be offered on this element.

The attribute's *missing value default<sup>p74</sup>* is the **default** state. The default state indicates that the element is to act according to a default behavior, possibly based on the parent element's own <u>writingsuggestions<sup>p851</sup></u> state, as defined below.

The attribute's *invalid value default<sup>p74</sup>* is the <u>true<sup>p851</sup></u> state.

### For web developers (non-normative)

element.writingSuggestions<sup>p851</sup> [ = value ]

Returns "true" if the user agent is to offer writing suggestions under the scope of the element; otherwise, returns "false". Can be set, to override the default and set the <u>writingsuggestions</u><sup>p851</sup> content attribute.

The computed writing suggestions value of a given *element* is determined by running the following steps:

- 1. If *element*'s <u>writingsuggestions</u><sup>p851</sup> content attribute is in the <u>false</u><sup>p851</sup> state, return "false".
- If element's <u>writingsuggestions</u><sup>p851</sup> content attribute is in the <u>default</u><sup>p851</sup> state, element has a parent element, and the computed writing suggestions value <sup>p851</sup> of element's parent element is "false", then return "false".
- 3. Return "true".

The writingSuggestions getter steps are:

1. Return this's computed writing suggestions value<sup>p851</sup>.

### Note

The writingSuggestions<sup>p851</sup> IDL attribute is not affected by user preferences that override the writingsuggestions<sup>p851</sup> content attribute, and therefore might not reflect the actual writing suggestions state.

The writingSuggestions<sup>p851</sup> setter steps are:

1. Set this's writingsuggestions<sup>p851</sup> content attribute to the given value.

User agents should only offer suggestions within an element's scope if the result of running the following algorithm given *element* returns true:

1. If the user has disabled writing suggestions, then return false.

- 2. If none of the following conditions are true:
  - element is an <u>input <sup>p517</sup></u> element whose <u>type <sup>p519</sup></u> attribute is in either the <u>Text <sup>p524</sup></u>, <u>Search <sup>p524</sup></u>, <u>Telephone <sup>p524</sup></u>, <u>URL <sup>p525</sup></u>, or <u>Email <sup>p526</sup></u> state and is <u>mutable <sup>p593</sup></u>;
  - *element* is a <u>textarea<sup>p575</sup></u> element that is <u>mutable<sup>p593</sup></u>; or
  - *element* is an <u>editing host<sup>p849</sup></u> or is <u>editable</u>

then return false.

- 3. If *element* has an <u>inclusive ancestor</u> with a <u>writingsuggestions<sup>p851</sup></u> content attribute that's not in the <u>default<sup>p851</sup></u> and the nearest such ancestor's <u>writingsuggestions<sup>p851</sup></u> content attribute is in the <u>false<sup>p851</sup></u> state, then return false.
- 4. Otherwise, return true.

### Note

This specification does not define the user interface for writing suggestions. A user agent could offer on-demand suggestions, continuous suggestions as the user types, inline suggestions, autofill-like suggestions in a popup, or could use other interfaces.

# 6.8.7 Autocapitalization §P85

Some methods of entering text, for example virtual keyboards on mobile devices, and also voice input, often assist users by automatically capitalizing the first letter of sentences (when composing text in a language with this convention). A virtual keyboard that implements autocapitalization might automatically switch to showing uppercase letters (but allow the user to toggle it back to lowercase) when a letter that should be autocapitalized is about to be typed. Other types of input, for example voice input, may perform autocapitalization in a way that does not give users an option to intervene first. The <u>autocapitalize<sup>p852</sup></u> attribute allows authors to control such behavior.

The <u>autocapitalize<sup>p852</sup></u> attribute, as typically implemented, does not affect behavior when typing on a physical keyboard. (For this reason, as well as the ability for users to override the autocapitalization behavior in some cases or edit the text after initial input, the attribute must not be relied on for any sort of input validation.)

The <u>autocapitalize<sup>p852</sup></u> attribute can be used on an <u>editing host<sup>p849</sup></u> to control autocapitalization behavior for the hosted editable region, on an <u>input<sup>p517</sup></u> or <u>textarea<sup>p575</sup></u> element to control the behavior for inputting text into that element, or on a <u>form<sup>p510</sup></u> element to control the default behavior for all <u>autocapitalize-inheriting elements<sup>p510</sup></u> associated with the <u>form<sup>p510</sup></u> element.

The <u>autocapitalize<sup>p852</sup></u> attribute never causes autocapitalization to be enabled for <u>input<sup>p517</sup></u> elements whose <u>type<sup>p519</sup></u> attribute is in one of the <u>URL<sup>p525</sup></u>, <u>Email<sup>p526</sup></u>, or <u>Password<sup>p528</sup></u> states. (This behavior is included in the <u>used autocapitalization hint<sup>p853</sup></u> algorithm below.)

The autocapitalization processing model is based on selecting among five autocapitalization hints, defined as follows:

#### default

The user agent and input method should use make their own determination of whether or not to enable autocapitalization.

# none

No autocapitalization should be applied (all letters should default to lowercase).

# sentences

The first letter of each sentence should default to a capital letter; all other letters should default to lowercase.

# words

The first letter of each word should default to a capital letter; all other letters should default to lowercase.

# characters

All letters should default to uppercase.

The **autocapitalize** attribute is an <u>enumerated attribute<sup>p74</sup></u> whose states are the possible <u>autocapitalization hints<sup>p852</sup></u>. The <u>autocapitalization hint<sup>p852</sup></u> specified by the attribute's state combines with other considerations to form the <u>used autocapitalization</u> <u>hint<sup>p853</sup></u>, which informs the behavior of the user agent. The keywords for this attribute and their state mappings are as follows:

Keyword	State
off	none <sup>p852</sup>
none	
on	sentences <sup>p852</sup>
sentences	
words	words <sup>p852</sup>
characters	characters <sup>p852</sup>

The attribute's <u>missing value default<sup>p74</sup></u> is the <u>default<sup><math>p852</sup></u> state, and its <u>invalid value default<sup><math>p74</sup></u> is the <u>sentences<sup>p852</sup></u> state.</u></sup></u></sup></u></sup></u></sup>

# For web developers (non-normative)

# element.autocapitalize<sup>p853</sup> [ = value ]

Returns the current autocapitalization state for the element, or an empty string if it hasn't been set. Note that for <u>input<sup>p517</sup></u> and <u>textarea<sup>p575</sup></u> elements that inherit their state from a <u>form<sup>p510</sup></u> element, this will return the autocapitalization state of the <u>form<sup>p510</sup></u> element, but for an element in an editable region, this will not return the autocapitalization state of the editing host (unless this element is, in fact, the <u>editing host<sup>p849</sup></u>).

Can be set, to set the <u>autocapitalize<sup>p852</sup></u> content attribute (and thereby change the autocapitalization behavior for the element).

To compute the **own autocapitalization hint** of an element *element*, run the following steps:

- If the <u>autocapitalize<sup>p852</sup></u> content attribute is present on *element*, and its value is not the empty string, return the state of the attribute.
- If *element* is an <u>autocapitalize-inheriting element<sup>p510</sup></u> and has a non-null <u>form owner<sup>p593</sup></u>, return the <u>own autocapitalization</u> <u>hint<sup>p853</sup></u> of *element*'s <u>form owner<sup>p593</sup></u>.
- 3. Return <u>default<sup>p852</sup></u>.

The **autocapitalize** getter steps are to:

- 1. Let *state* be the <u>own autocapitalization hint<sup>p853</sup></u> of <u>this</u>.
- 2. If *state* is <u>default<sup>p852</sup></u>, then return the empty string.</u></sup>
- 3. If *state* is none  $\frac{p^{852}}{p^{852}}$ , then return "none  $\frac{p^{853}}{p^{853}}$ ".
- 4. If state is <u>sentences<sup>p852</sup></u>, then return "<u>sentences<sup>p853</sup></u>".
- 5. Return the keyword value corresponding to *state*.

The <u>autocapitalize<sup>p853</sup></u> setter steps are to set the <u>autocapitalize<sup>p852</sup></u> content attribute to the given value.

User agents that support customizable autocapitalization behavior for a text input method and wish to allow web developers to control this functionality should, during text input into an element, compute the **used autocapitalization hint** for the element. This will be an <u>autocapitalization hint</u><sup>p852</sup> that describes the recommended autocapitalization behavior for text input into the element.

User agents or input methods may choose to ignore or override the <u>used autocapitalization hint<sup>p853</sup></u> in certain circumstances.

The <u>used autocapitalization hint<sup>p853</sup></u> for an element *element* is computed using the following algorithm:

- If *element* is an <u>input<sup>p517</sup></u> element whose <u>type<sup>p519</sup></u> attribute is in one of the <u>URL<sup>p525</sup></u>, <u>Email<sup>p526</sup></u>, or <u>Password<sup>p528</sup></u> states, then return <u>default<sup>p852</sup></u>.
- 2. If *element* is an <u>input<sup>p517</sup></u> element or a <u>textarea<sup>p575</sup></u> element, then return *element*'s <u>own autocapitalization hint<sup>p853</sup></u>.
- 3. If *element* is an <u>editing host<sup>p849</sup></u> or an <u>editable</u> element, then return the <u>own autocapitalization hint<sup>p853</sup></u> of the <u>editing host of</u> *element*.
- 4. Assert: this step is never reached, since text input only occurs in elements that meet one of the above criteria.

# 6.8.8 Input modalities: the inputmode P854 attribute SP85

User agents can support the <u>inputmode<sup>p854</sup></u> attribute on form controls (such as the value of <u>textarea<sup>p575</sup></u> elements), or in elements in an <u>editing host<sup>p849</sup></u> (e.g., using <u>contenteditable<sup>p846</sup></u>).

The **inputmode** content attribute is an <u>enumerated attribute<sup>p74</sup></u> that specifies what kind of input mechanism would be most helpful for users entering content.

Keyword	Description	
none	The user agent should not display a virtual keyboard. This keyword is useful for content that renders its own keyboard control.	
text	The user agent should display a virtual keyboard capable of text input in the user's locale.	
tel	The user agent should display a virtual keyboard capable of telephone number input. This should including keys for the digits 0 to 9, the "#" character, and the "*" character. In some locales, this can also include alphabetic mnemonic labels (e.g., in the US, the key labeled "2" is historically also labeled with the letters A, B, and C).	
url	The user agent should display a virtual keyboard capable of text input in the user's locale, with keys for aiding in the input of URLs, such as that for the "/" and "." characters and for quick input of strings commonly found in domain names such as "www." or ".com".	
email	The user agent should display a virtual keyboard capable of text input in the user's locale, with keys for aiding in the input of email addresses, such as that for the "@" character and the "." character.	
numeric	The user agent should display a virtual keyboard capable of numeric input. This keyword is useful for PIN entry.	
decimal	The user agent should display a virtual keyboard capable of fractional numeric input. Numeric keys and the format separator for the locale should be shown.	
search	The user agent should display a virtual keyboard optimized for search.	

The **inputMode** IDL attribute must reflect<sup>p102</sup> the inputmode<sup>p854</sup> content attribute, limited to only known values<sup>p103</sup>.

When <u>inputmode<sup>p854</sup></u> is unspecified (or is in a state not supported by the user agent), the user agent should determine the default virtual keyboard to be shown. Contextual information such as the input <u>type<sup>p519</sup></u> or <u>pattern<sup>p549</sup></u> attributes should be used to determine which type of virtual keyboard should be presented to the user.

# 6.8.9 Input modalities: the <u>enterkeyhint<sup>p854</sup></u> attribute §<sup>p85</sup>

User agents can support the <u>enterkeyhint<sup>p854</sup></u> attribute on form controls (such as the value of <u>textarea<sup>p575</sup></u> elements), or in elements in an <u>editing host<sup>p849</sup></u> (e.g., using <u>contenteditable<sup>p846</sup></u>).

The **enterkeyhint** content attribute is an <u>enumerated attribute<sup>p74</sup></u> that specifies what action label (or icon) to present for the enter key on virtual keyboards. This allows authors to customize the presentation of the enter key in order to make it more helpful for users.

Keyword	Description	
enter	The user agent should present a cue for the operation 'enter', typically inserting a new line.	
done	The user agent should present a cue for the operation 'done', typically meaning there is nothing more to input and the input method editor (IME) will be closed.	
go	The user agent should present a cue for the operation 'go', typically meaning to take the user to the target of the text they typed.	
next	The user agent should present a cue for the operation 'next', typically taking the user to the next field that will accept text.	
previous	The user agent should present a cue for the operation 'previous', typically taking the user to the previous field that will accept text.	
search	The user agent should present a cue for the operation 'search', typically taking the user to the results of searching for the text they have typed.	
send	The user agent should present a cue for the operation 'send', typically delivering the text to its target.	

The **enterKeyHint** IDL attribute must reflect<sup>p102</sup> the <u>enterkeyhint<sup>p854</sup></u> content attribute, limited to only known values<sup>p103</sup>.

When <u>enterkeyhint<sup>p854</sup></u> is unspecified (or is in a state not supported by the user agent), the user agent should determine the default action label (or icon) to present. Contextual information such as the <u>inputmode<sup>p854</sup></u>, <u>type<sup>p519</sup></u>, or <u>pattern<sup>p549</sup></u> attributes should be used to determine which action label (or icon) to present on the virtual keyboard.



# 6.9.1 Introduction § P85

This section defines **find-in-page** — a common user-agent mechanism which allows users to search through the contents of the page

for particular information.

Access to the <u>find-in-page <sup>p854</sup></u> feature is provided via a **find-in-page interface**. This is a user-agent provided user interface, which allows the user to specify input and the parameters of the search. This interface can appear as a result of a shortcut or a menu selection.

A combination of text input and settings in the <u>find-in-page interface<sup>p855</sup></u> represents the user **query**. This typically includes the text that the user wants to search for, as well as optional settings (e.g., the ability to restrict the search to whole words only).

The user-agent processes page contents for a given  $\underline{query}^{p855}$ , and identifies zero or more **matches**, which are content ranges that satisfy the user  $\underline{query}^{p855}$ .

One of the matches<sup>p855</sup> is identified to the user as the **active match**. It is highlighted and scrolled into view. The user can navigate through the matches<sup>p855</sup> by advancing the active match<sup>p855</sup> using the find-in-page interface<sup>p855</sup>.

Issue #3539 tracks standardizing how find-in-page<sup>p854</sup> underlies the currently-unspecified window.find() API.

# 6.9.2 Interaction with details<sup>p632</sup> and hidden=until-found<sup>p818</sup> §<sup>p85</sup>

When find-in-page begins searching for matches, all details<sup>p632</sup> elements in the page which do not have their open<sup>p633</sup> attribute set should have the <u>skipped contents</u> of their second slot become accessible, without modifying the <u>open<sup>p633</sup></u> attribute, in order to make find-in-page able to search through it. Similarly, all HTML elements with the <u>hidden<sup>p818</sup></u> attribute in the <u>hidden until found<sup>p818</sup></u> state should have their <u>skipped contents</u> become accessible without modifying the <u>hidden<sup>p818</sup></u> attribute in order to make find-in-page able to search through them. After find-in-page finishes searching for matches, the <u>details<sup>p632</sup></u> elements and the elements with the <u>hidden<sup>p818</sup></u> attribute in the <u>hidden<sup>p818</sup></u> state should have their contents become skipped again. This entire process must happen synchronously (and so is not observable to users or to author code). [CSSCONTAIN]<sup>p1456</sup>

When find-in-page chooses a new <u>active match <sup>p855</sup></u>, perform the following steps:

- 1. Let *node* be the first node in the <u>active match</u><sup>p855</sup>.
- Queue a global task<sup>p1106</sup> on the user interaction task source<sup>p1115</sup> given node's relevant global object<sup>p1071</sup> to run the following steps:
  - 1. Run the <u>ancestor details revealing algorithm<sup>p635</sup></u> on *node*.
  - 2. Run the <u>ancestor hidden-until-found revealing algorithm</u><sup>p819</sup> on *node*.

### **∆Warning**!

When find-in-page auto-expands a details<sup>p632</sup> element like this, it will fire a toggle<sup>p1452</sup> event. As with the separate scroll event that find-in-page fires, this event could be used by the page to discover what the user is typing into the find-in-page dialog. If the page creates a tiny scrollable area with the current search term and every possible next character the user could type separated by a gap, and observes which one the browser scrolls to, it can add that character to the search term and update the scrollable area to incrementally build the search term. By wrapping each possible next match in a closed details<sup>p632</sup> element, the p



incrementally build the search term. By wrapping each possible next match in a closed details<sup>p632</sup></sup> element, the page could listen to toggle<sup>p1452</sup> events instead of scroll events. This attack could be addressed for both events by not acting on every character the user types into the find-in-page dialog.

# 6.9.3 Interaction with selection $S^{P85}$

The find-in-page process is invoked in the context of a document, and may have an effect on the <u>selection</u> of that document. Specifically, the range that defines the <u>active match<sup>p855</sup></u> can dictate the current selection. These selection updates, however, can happen at different times during the find-in-page process (e.g. upon the <u>find-in-page interface<sup>p855</sup></u> dismissal or upon a change in the <u>active match<sup>p855</sup></u> range).

# 6.10 Close requests and close watchers §P85

# 6.10.1 Close requests § P85

In an <u>implementation-defined</u> (and likely device-specific) manner, a user can send a **close request** to the user agent. This indicates that the user wishes to close something that is currently being shown on the screen, such as a popover, menu, dialog, picker, or display mode.

#### Example

Some example close requests are:

- The Esc key on desktop platforms.
- The back button or gesture on certain mobile platforms such as Android.
- Any assistive technology's dismiss gesture, such as iOS VoiceOver's two-finger scrub "z" gesture.
- A game controller's canonical "back" button, such as the circle button on a DualShock gamepad.

Whenever the user agent receives a potential close request targeted at a <u>Document</u><sup>p128</sup> document, it must <u>queue a global task</u><sup>p1106</sup> on the <u>user interaction task source</u><sup>p1115</sup> given document's <u>relevant global object</u><sup>p1071</sup> to perform the following **close request steps**:

- 1. If *document*'s <u>fullscreen element</u> is not null, then:
  - 1. Fully exit fullscreen given document's node navigable parts top-level traversable parts active document parts.
  - 2. Return.

# Note

This does not fire any relevant event, such as keydown; it only causes fullscreenchange to be eventually fired.

2. Optionally, skip to the step labeled <u>alternative processing <sup>p857</sup></u>.

### Note

For example, if the user agent detects user frustration at repeated close request interception by the current web page, it might take this path.

3. Fire any relevant events, per UI Events or other relevant specifications. [UIEVENTS] p1462

#### Example

An example of relevant events in the *UI Events* model would be the <u>keydown</u> and <u>keyup</u> sequence that *UI Events* suggests firing when the user presses the Esc key on their keyboard. On most platforms with keyboards, this is treated as a <u>close request</u><sup>p856</sup>, and so would trigger these <u>close request steps</u><sup>p856</sup>.

#### Example

An example of relevant events that are outside of the model given in *UI Events* would be assistive technology synthesizing an Esc keydown and keyup sequence when the user sends a close request<sup>p856</sup> by using a dismiss gesture.

- 4. Let event be null if no such events are fired, or the Event object representing one of the fired events otherwise. If multiple events are fired, which one is chosen is implementation-defined, except that if keydown and keyup events were fired for the Esc key, the user agent must pick the keydown event.
- 5. If *event* is not null, and its <u>canceled flag</u> is set, then return.
- 6. If *document* is not <u>fully active p992</u>, then return.

#### Note

This step is necessary because, if event is not null, then an event listener might have caused document to no longer be fully active<sup>p992</sup>.

- 7. Let *closedSomething* be the result of processing close watchers<sup>p859</sup> on *document*'s relevant global object<sup>p1071</sup>.
- 8. If closedSomething is true, then return.

9. *Alternative processing*: Otherwise, there was nothing watching for a <u>close request</u><sup>p856</sup>. The user agent may instead interpret this interaction as some other action, instead of interpreting it as a close request.

### Example

On platforms where Esc is the <u>close request<sup>p856</sup></u>, the user agent will first fire an appropriately-initialized <u>keydown</u> and <u>keyup</u> event sequence. If the web developer cancels the <u>keyup</u> event by calling <u>preventDefault()</u>, then nothing further happens. But if the event fires without being canceled, then the user agent proceeds to <u>process close watchers</u><sup>p859</sup>.

### Example

On platforms where a back button is a potential <u>close request<sup>p856</sup></u>, no event is involved, so when the back button is pressed, the user agent proceeds directly to <u>process close watchers<sup>p859</sup></u>. If there is an <u>active<sup>p858</sup> close watcher<sup>p857</sup></u>, then that will get triggered. If there is not, then the user agent can interpret the back button press in another way, for example as a request to <u>traverse the history by a delta<sup>p1016</sup></u> of -1.

# 6.10.2 Close watcher infrastructure § P85

Each <u>Window<sup>p913</sup></u> has a **close watcher manager**, which is a <u>struct</u> with the following <u>items</u>:

- Groups, a list of lists of close watchers p857, initially empty.
- Allowed number of groups, a number, initially 1.
- Next user interaction allows a new group, a boolean, initially true.

Most of the complexity of the <u>close watcher manager<sup>p857</sup></u> comes from anti-abuse protections designed to prevent developers from disabling users' history traversal abilities, for platforms where a <u>close request<sup>p856</sup></u>'s <u>fallback action<sup>p857</sup></u> is the main mechanism of history traversal. In particular:

The grouping of <u>close watchers<sup>p857</sup></u> is designed so that if multiple close watchers are created without <u>history-action activation<sup>p824</sup></u>, they are grouped together, so that a user-triggered <u>close request<sup>p856</sup></u> will close all of the close watchers in a group. This ensures that web developers can't intercept an unlimited number of close requests by creating close watchers; instead they can create a number equal to at most 1 + the number of times the <u>user activates the page<sup>p823</sup></u>.

The <u>next user interaction allows a new group <sup>p857</sup></u> boolean encourages web developers to create <u>close watchers <sup>p857</sup></u> in a way that is tied to individual <u>user activations <sup>p823</sup></u>. Without it, each user activation would increase the <u>allowed number of groups <sup>p857</sup></u>, even if the web developer isn't "using" those user activations to create close watchers. In short:

- Allowed: user interaction; create a close watcher in its own group; user interaction; create a close watcher in a second independent group.
- Disallowed: user interaction; user interaction; create a close watcher in its own group; create a close watcher in a second independent group.
- Allowed: user interaction; user interaction; create a close watcher in its own group; create a close watcher grouped with the previous one.

This protection is *not* important for upholding our desired invariant of creating at most (1 + the number of times the <u>user activates the</u> <u>page<sup>p823</sup></u>) groups. A determined abuser will just create one close watcher per user interaction, "banking" them for future abuse. But this system causes more predictable behavior for the normal case, and encourages non-abusive developers to create close watchers directly in response to user interactions.

### To notify the close watcher manager about user activation given a Window<sup>p913</sup> window:

- 1. Let manager be window's close watcher manager<sup>p857</sup>.
- 2. If manager's <u>next user interaction allows a new group p857</u> is true, then increment manager's <u>allowed number of groups p857</u>.
- 3. Set *manager*'s <u>next user interaction allows a new group <sup>p857</sup></u> to false.

- A window, a <u>Window<sup>p913</sup></u>.
- A cancel action, an algorithm accepting a boolean argument and returning a boolean. The argument indicates whether or not the cancel action algorithm can prevent the close request from proceeding via the algorithm's return value. If the boolean argument is true, then the algorithm can return either true to indicate that the caller will proceed to the <u>close</u> action<sup>p858</sup>, or false to indicate that the caller will bail out. If the argument is false, then the return value is always false. This algorithm can never throw an exception.
- A close action, an algorithm accepting no arguments and returning nothing. This algorithm can never throw an exception.
- An is running cancel action boolean.

A <u>close watcher</u><sup>p857</sup> *closeWatcher* **is active** if *closeWatcher*'s <u>window</u><sup>p858</sup>'s <u>close watcher manager</u><sup>p857</sup> <u>contains</u> any list which <u>contains</u> *closeWatcher*.

To establish a close watcher given a Window<sup>p913</sup> window, a list of steps cancelAction, and a list of steps closeAction:

- 1. Assert: window's associated Document<sup>p915</sup> is fully active<sup>p992</sup>.
- 2. Let *closeWatcher* be a new <u>close watcher</u><sup>p857</sup>, with

window <sup>p858</sup>
window
cancel action <sup>p858</sup>
cancelAction
close action <sup>p858</sup>
closeAction
is running cancel action p858
false

- 3. Let manager be window's close watcher manager<sup>p857</sup>.
- If manager's groups<sup>p857</sup>'s size is less than manager's allowed number of groups<sup>p857</sup>, then append « closeWatcher » to manager's groups<sup>p857</sup>.
- 5. Otherwise:
  - 1. Assert: manager's groups<sup>p857</sup>'s size is at least 1 in this branch, since manager's allowed number of groups<sup>p857</sup> is always at least 1.
  - 2. <u>Append</u> closeWatcher to manager's groups<sup>p857</sup>'s last item.
- 6. Set *manager*'s <u>next user interaction allows a new group <sup>p857</sup></u> to true.
- 7. Return closeWatcher.

To **request to close** a <u>close watcher</u><sup>p857</sup> *closeWatcher*:

- 1. If *closeWatcher* is not active<sup>p858</sup>, then return true.
- 2. If *closeWatcher*'s is running cancel action<sup>p858</sup> is true, then return true.
- 3. Let window be closeWatcher's window<sup>p858</sup>.
- 4. If window's associated Document<sup>p915</sup> is not fully active<sup>p992</sup>, then return true.
- Let canPreventClose be true if window's close watcher manager<sup>p857</sup>'s groups<sup>p857</sup>'s size is less than window's close watcher manager<sup>p857</sup>'s allowed number of groups<sup>p857</sup>, and window has history-action activation<sup>p824</sup>; otherwise false.
- 6. Set *closeWatcher*'s is running cancel action<sup>p858</sup> to true.
- 7. Let *shouldContinue* be the result of running *closeWatcher*'s <u>cancel action</u><sup>p858</sup> given *canPreventClose*.
- 8. Set *closeWatcher*'s <u>is running cancel action <sup>p858</sup></u> to false.
- 9. If *shouldContinue* is false, then:
  - 1. <u>Assert</u>: *canPreventClose* is true.

- 2. <u>Consume history-action user activation press</u> given window.
- 3. Return false.

# Note

Note that since these substeps <u>consume history-action user activation</u><sup>p825</sup>, <u>requesting to close</u><sup>p858</sup> a <u>close watcher</u><sup>p857</sup> twice without any intervening <u>user activation</u><sup>p823</sup> will result in canPreventClose being false the second time.

- 10. <u>Close<sup>p859</sup></u> closeWatcher.
- 11. Return true.

To **close** a <u>close watcher</u><sup>p857</sup> *closeWatcher*:

- 1. If *closeWatcher* is not active<sup>p858</sup>, then return.
- 2. If *closeWatcher*'s <u>window</u><sup>p858</sup>'s <u>associated Document</u><sup>p915</sup> is not <u>fully active</u><sup>p992</sup>, then return.
- 3. Destroy<sup>p859</sup> closeWatcher.
- 4. Run *closeWatcher*'s <u>close action</u><sup>p858</sup>.

### To **destroy** a <u>close watcher</u><sup>p857</sup> *closeWatcher*:

- 1. Let manager be closeWatcher's window<sup>p858</sup>'s close watcher manager<sup>p857</sup>.
- 2. For each group of manager's groups<sup>p857</sup>: remove closeWatcher from group.
- 3. <u>Remove</u> any item from *manager*'s <u>groups</u><sup>p857</sup> that <u>is empty</u>.

To **process close watchers** given a <u>Window</u><sup>p913</sup> window:

- 1. Let *processedACloseWatcher* be false.
- 2. If window's close watcher manager<sup>p857</sup>'s groups<sup>p857</sup> is not empty:
  - 1. Let group be the last item in window's close watcher manager.<sup>p857</sup>'s groups.<sup>p857</sup>.
  - 2. For each closeWatcher of group, in reverse order:
    - 1. Set processedACloseWatcher to true.
    - 2. Let *shouldProceed* be the result of <u>requesting to close <sup>p858</sup></u> *closeWatcher*.
    - 3. If *shouldProceed* is false, then break.
- 3. If *window*'s <u>close watcher manager<sup>p857</sup></u>'s <u>allowed number of groups<sup>p857</sup></u> is greater than 1, decrement it by 1.
- 4. Return processedACloseWatcher.

# 6.10.3 The <u>CloseWatcher</u><sup>p859</sup> interface §<sup>p85</sup>

```
[Exposed=Window]
interface CloseWatcher : EventTarget {
   constructor(optional CloseWatcherOptions options = {});
   undefined requestClose();
   undefined close();
   undefined destroy();
   attribute EventHandler oncancel;
   attribute EventHandler onclose;
};
```

## For web developers (non-normative)

watcher = new <u>CloseWatcher</u><sup>p860</sup>()</sup></sup>

### watcher = new CloseWatcher<sup>p860</sup>({ signal<sup>p860</sup> })

Creates a new <u>CloseWatcher<sup>p859</sup></u> instance.

If the signal<sup>p860</sup> option is provided, then *watcher* can be destroyed (as if by <u>watcher.destroy()<sup>p860</sup></u>) by aborting the given <u>AbortSignal</u>.

If any <u>close watcher<sup>p857</sup></u> is already active, and the <u>Window<sup>p913</sup></u> does not have <u>history-action activation<sup>p824</sup></u>, then the resulting <u>CloseWatcher<sup>p859</sup></u> will be closed together with that already-active <u>close watcher<sup>p857</sup></u> in response to any <u>close request<sup>p856</sup></u>. (This already-active <u>close watcher<sup>p857</sup></u> does not necessarily have to be a <u>CloseWatcher<sup>p859</sup></u> object; it could be a modal <u>dialog<sup>p642</sup></u> element, or a popover generated by an element with the <u>popover<sup>p878</sup></u> attribute.)

# watcher.requestClose<sup>p860</sup>()

Acts as if a <u>close request<sup>p856</sup></u> was sent targeting *watcher*, by first firing a <u>cancel<sup>p1451</sup></u> event, and if that event is not canceled with <u>preventDefault()</u>, proceeding to fire a <u>close<sup>p1451</sup></u> event before deactivating the close watcher as if <u>watcher.destroy()<sup>p860</sup></u> was called.

This is a helper utility that can be used to consolidate cancelation and closing logic into the <u>cancel<sup>p1451</sup></u> and <u>close<sup>p1451</sup></u> event handlers, by having all non-<u>close request<sup>p856</sup></u> closing affordances call this method.

### watcher.close<sup>p860</sup>()

Immediately fires the <u>close<sup>p1451</sup></u> event, and then deactivates the close watcher as if <u>watcher.destroy()</u><sup>p860</sup> was called.

This is a helper utility that can be used trigger the closing logic into the  $close^{p1451}$  event handler, skipping any logic in the <u>cancel p1451</u> event handler.

## watcher.destroy<sup>p860</sup>()

Deactivates *watcher*, so that it will no longer receive <u>close<sup>p1451</sup></u> events and so that new independent <u>CloseWatcher<sup>p859</sup></u> instances can be constructed.

This is intended to be called if the relevant UI element is torn down in some other way than being closed.

Each <u>CloseWatcher</u><sup>p859</sup> instance has an **internal close watcher**, which is a <u>close watcher</u><sup>p857</sup>.

The **new CloseWatcher**(options) constructor steps are:

- If this's relevant global object<sup>p1071</sup>'s associated Document<sup>p915</sup> is not fully active<sup>p992</sup>, then throw an "InvalidStateError" DOMException.
- 2. Let *closeWatcher* be the result of <u>establishing a close watcher</u><sup>p858</sup> given <u>this</u>'s <u>relevant global object</u><sup>p1071</sup>, with:
  - <u>cancelAction<sup>p858</sup></u> given canPreventClose being to return the result of <u>firing an event</u> named <u>cancel<sup>p1451</sup></u> at <u>this</u>, with the <u>cancelable</u> attribute initialized to canPreventClose.
  - <u>closeAction<sup>p858</sup></u> being to <u>fire an event</u> named <u>close<sup>p1451</sup></u> at <u>this</u>.
- 3. If options["signal<sup>p860</sup>"] exists, then:
  - 1. If options["signal<sup>p860</sup>"] is <u>aborted</u>, then <u>destroy<sup>p859</sup></u> closeWatcher.
  - Add the following steps to *options*["signal<sup>p860</sup>"]:
    - 1. <u>Destroy<sup>p859</sup></u> closeWatcher.
- 4. Set this's internal close watcher<sup>p860</sup> to closeWatcher.

The **requestClose()** method steps are to request to close<sup>p858</sup> this's internal close watcher<sup>p860</sup>.

The **close()** method steps are to <u>close <sup>p859</sup></u> this's internal close watcher <sup>p860</sup>.

The destroy() method steps are to destroy  $p^{p859}$  this's internal close watcher  $p^{p860}$ .

The following are the <u>event handlers<sup>p1117</sup></u> (and their corresponding <u>event handler event types<sup>p1120</sup></u>) that must be supported, as <u>event</u> <sup>860</sup> handler IDL attributes<sup>p1118</sup>, by all objects implementing the <u>CloseWatcher</u><sup>p859</sup> interface:

Event handler <sup>p1117</sup>	Event handler event type <sup>p1120</sup>
oncancel	cancel <sup>p1451</sup>
onclose	<u>close<sup>p1451</sup></u>

### Example

If one wanted to implement a custom picker control, which closed itself on a user-provided <u>close request  $p^{856}$ </u> as well as when a close button is pressed, the following code shows how one would use the <u>CloseWatcher</u> API to process close requests:

```
const watcher = new CloseWatcher();
const picker = setUpAndShowPickerDOMElement();
let chosenValue = null;
watcher.onclose = () => {
   chosenValue = picker.querySelector('input').value;
   picker.remove();
};
picker.querySelector('.close-button').onclick = () => watcher.requestClose();
```

Note how the logic to gather the chosen value is centralized in the <u>CloseWatcher</u><sup>p859</sup> object's <u>close</u><sup>p1451</sup> event handler, with the <u>click</u> event handler for the close button delegating to that logic by calling <u>requestClose()</u><sup>p860</sup>.

# Example

The <u>cancel<sup>p1451</sup></u> event on <u>CloseWatcher<sup>p859</sup></u> objects can be used to prevent the <u>close<sup>p1451</sup></u> event from firing, and the <u>CloseWatcher<sup>p859</sup></u> from being destroying. A typical use case is as follows:

```
watcher.oncancel = async (e) => {
  if (hasUnsavedData && e.cancelable) {
    e.preventDefault();
    const userReallyWantsToClose = await askForConfirmation("Are you sure you want to close?");
    if (userReallyWantsToClose) {
      hasUnsavedData = false;
      watcher.close();
    }
  };
};
```

For abuse prevention purposes, this event is only <u>cancelable</u> if the page has <u>history-action activation  $p^{824}$ </u>, which will be lost after any given <u>close request  $p^{0856}$ </u>. This ensures that if the user sends a close request twice in a row without any intervening user activation, the request definitely succeeds; the second request ignores any <u>cancel  $p^{1451}$ </u> event handler's attempt to call <u>preventDefault()</u> and proceeds to close the <u>CloseWatcher  $p^{0859}$ </u>.

Combined, the above two examples show how <u>requestClose()</u><sup>p860</sup> and <u>close()</u><sup>p860</sup> differ. Because we used <u>requestClose()</u><sup>p860</sup> in the <u>click</u> event handler for the close button, clicking that button will trigger the <u>CloseWatcher</u><sup>p859</sup>'s <u>cancel</u><sup>p1451</sup> event, and thus potentially ask the user for confirmation if there is unsaved data. If we had used <u>close()</u><sup>p860</sup>, then this check would be skipped. Sometimes that is appropriate, but usually <u>requestClose()</u><sup>p860</sup> is the better option for user-triggered close requests.

### Example

In addition to the <u>user activation<sup>p823</sup></u> restrictions for <u>cancel<sup>p1451</sup></u> events, there is a more subtle form of user activation gating for <u>CloseWatcher<sup>p859</sup></u> construction. If one creates more than one <u>CloseWatcher<sup>p859</sup></u> without user activation, then the newly-created one will get grouped together with the most-recently-created <u>close watcher<sup>p857</sup></u>, so that a single <u>close request<sup>p856</sup></u> will close them both:

window.onload = () => {
 // This will work as normal: it is the first close watcher created without user activation.

```
(new CloseWatcher()).onclose = () => { /* ... */ };
};
button1.onclick = () => {
    // This will work as normal: the button click counts as user activation.
    (new CloseWatcher()).onclose = () => { /* ... */ };
};
button2.onclick = () => {
    // These will be grouped together, and both will close in response to a single close request.
    (new CloseWatcher()).onclose = () => { /* ... */ };
    (new CloseWatcher()).onclose = () => { /* ... */ };
};
```

This means that calling <u>destroy()</u><sup>p860</sup>, <u>close()</u><sup>p860</sup>, or <u>requestClose()</u><sup>p860</sup> properly is important. Doing so is the only way to get back the "free" ungrouped close watcher slot. Such close watchers created without user activation are useful for cases like session inactivity timeout dialogs or urgent notifications of server-triggered events, which are not generated in response to user activation.

# 6.11 Drag and drop $S^{p86}$

MDN

This section defines an event-based drag-and-drop mechanism.

This specification does not define exactly what a drag-and-drop operation actually is.

On a visual medium with a pointing device, a drag operation could be the default action of a <u>mousedown</u> event that is followed by a series of <u>mousemove</u> events, and the drop could be triggered by the mouse being released.

When using an input modality other than a pointing device, users would probably have to explicitly indicate their intention to perform a drag-and-drop operation, stating what they wish to drag and where they wish to drop it, respectively.

However it is implemented, drag-and-drop operations must have a starting point (e.g. where the mouse was clicked, or the start of the selection or element that was selected for the drag), may have any number of intermediate steps (elements that the mouse moves over during a drag, or elements that the user picks as possible drop points as they cycle through possibilities), and must either have an end point (the element above which the mouse button was released, or the element that was finally selected), or be canceled. The end point must be the last element selected as a possible drop point before the drop occurs (so if the operation is not canceled, there must be at least one element in the middle step).

# 6.11.1 Introduction §P86

This section is non-normative.

To make an element draggable, give the element a  $\frac{draggable^{p877}}{data}$  attribute, and set an event listener for  $\frac{dragstart^{p877}}{data}$  that stores the data being dragged.

The event handler typically needs to check that it's not a text selection that is being dragged, and then needs to store data into the <u>DataTransfer</u><sup>p865</sup> object and set the allowed effects (copy, move, link, or some combination).

For example:

```
What fruits do you like?

    Apples
    draggable="true" data-value="fruit-orange">Oranges
    draggable="true" data-value="fruit-pear">Pears
```

```
var internalDNDType = 'text/x-example'; // set this to something specific to your site
function dragStartHandler(event) {
    if (event.target instanceof HTMLLIELement) {
        // use the element's data-value="" attribute as the value to be moving:
        event.dataTransfer.setData(internalDNDType, event.target.dataset.value);
        event.dataTransfer.effectAllowed = 'move'; // only allow moves
    } else {
        event.preventDefault(); // don't allow selection to be dragged
    }
    }
    <//script>
```

To accept a drop, the drop target has to listen to the following events:

- The <u>dragenter<sup>p877</sup></u> event handler reports whether or not the drop target is potentially willing to accept the drop, by canceling the event.
- The <u>dragover<sup>p877</sup></u> event handler specifies what feedback will be shown to the user, by setting the <u>dropEffect<sup>p866</sup></u> attribute of the <u>DataTransfer<sup>p865</sup></u> associated with the event. This event also needs to be canceled.
- 3. The <u>drop<sup>p877</sup></u> event handler has a final chance to accept or reject the drop. If the drop is accepted, the event handler must perform the drop operation on the target. This event needs to be canceled, so that the <u>dropEffect<sup>p866</sup></u> attribute's value can be used by the source. Otherwise, the drop operation is rejected.

For example:

```
Drop your favorite fruits below:
ondrop="dropHandler(event)">
<script>
 var internalDNDType = 'text/x-example'; // set this to something specific to your site
 function dragEnterHandler(event) {
   var items = event.dataTransfer.items;
   for (var i = 0; i < items.length; ++i) {</pre>
     var item = items[i];
     if (item.kind == 'string' && item.type == internalDNDType) {
       event.preventDefault();
       return;
     }
   }
 }
  function dragOverHandler(event) {
   event.dataTransfer.dropEffect = 'move';
   event.preventDefault();
 function dropHandler(event) {
   var li = document.createElement('li');
   var data = event.dataTransfer.getData(internalDNDType);
   if (data == 'fruit-apple') {
     li.textContent = 'Apples';
   } else if (data == 'fruit-orange') {
    li.textContent = 'Oranges';
   } else if (data == 'fruit-pear') {
     li.textContent = 'Pears';
   } else {
     li.textContent = 'Unknown Fruit';
   }
   event.target.appendChild(li);
 }
</script>
```

To remove the original element (the one that was dragged) from the display, the dragend<sup>p877</sup> event can be used.

For our example here, that means updating the original markup to handle that event:

```
What fruits do you like?

...as before...

<script>
function dragStartHandler(event) {
    // ...as before...
}
function dragEndHandler(event) {
    if (event.dataTransfer.dropEffect == 'move') {
        // remove the dragged element
        event.target.parentNode.removeChild(event.target);
    }
    }
<</script>
```

## 6.11.2 The drag data store §p86

The data that underlies a drag-and-drop operation, known as the drag data store, consists of the following information:

 A drag data store item list, which is a list of items representing the dragged data, each consisting of the following information:

#### The drag data item kind

The kind of data:

Text

Text.

File

Binary data with a filename.

#### The drag data item type string

A Unicode string giving the type or format of the data, generally given by a <u>MIME type</u>. Some values that are not <u>MIME</u> types are special-cased for legacy reasons. The API does not enforce the use of <u>MIME types</u>; other values can be used as well. In all cases, however, the values are all <u>converted to ASCII lowercase</u> by the API.

There is a limit of one *text* item per <u>item type string<sup>p864</sup></u>.

### The actual data

A Unicode or binary string, in some cases with a filename (itself a Unicode string), as per the drag data item kind <sup>p864</sup>.

The drag data store item list<sup>p864</sup> is ordered in the order that the items were added to the list; most recently added last.

- The following information, used to generate the UI feedback during the drag:
  - User-agent-defined default feedback information, known as the drag data store default feedback.
  - Optionally, a bitmap image and the coordinate of a point within that image, known as the drag data store bitmap and drag data store hot spot coordinate.
- A drag data store mode, which is one of the following:

#### Read/write mode

For the dragstart<sup>p877</sup> event. New data can be added to the drag data store<sup>p864</sup>.

# Read-only mode

For the <u>drop<sup>p877</sup></u> event. The list of items representing dragged data can be read, including the data. No new data can be

added.

#### Protected mode

For all other events. The formats and kinds in the <u>drag data store p864</u> list of items representing dragged data can be enumerated, but the data itself is unavailable and no new data can be added.

• A drag data store allowed effects state, which is a string.

When a <u>drag data store p<sup>864</sup></u> is **created**, it must be initialized such that its <u>drag data store item list p<sup>864</sup></u> is empty, it has no <u>drag data</u> store default feedback p<sup>864</sup>, it has no <u>drag data store bitmap p<sup>864</sup></u> and <u>drag data store hot spot coordinate p<sup>864</sup></u>, its <u>drag data store</u> <u>mode p<sup>864</sup></u> is <u>protected mode p<sup>865</sup></u>, and its <u>drag data store allowed effects state p<sup>865</sup></u> is the string "<u>uninitialized p<sup>866</sup></u>".

## 6.11.3 The DataTransfer<sup>p865</sup> interface §p86</sup>

MDN

DataTransfer<sup>p865</sup> objects are used to expose the drag data store<sup>p864</sup> that underlies a drag-and-drop operation.

```
(DL [Exposed=Window]
interface DataTransfer {
    constructor();
    attribute DOMString dropEffect;
    attribute DOMString effectAllowed;
    [SameObject] readonly attribute DataTransferItemList items;
    undefined setDragImage(Element image, long x, long y);
    /* old interface */
    readonly attribute FrozenArray<DOMString> types;
    DOMString getData(DOMString format);
    undefined setData(DOMString format, DOMString data);
    undefined clearData(optional DOMString format);
    [SameObject] readonly attribute FileList files;
  };
```

#### For web developers (non-normative)

## dataTransfer = new DataTransfer<sup>p866</sup>()

Creates a new DataTransfer<sup>p865</sup> object with an empty drag data store<sup>p864</sup>.

## dataTransfer.dropEffect<sup>p866</sup> [ = value ]

Returns the kind of operation that is currently selected. If the kind of operation isn't one of those that is allowed by the <u>effectAllowed</u><sup>p866</sup> attribute, then the operation will fail.

Can be set, to change the selected operation.

The possible values are "none<sup>p866</sup>", "copy<sup>p866</sup>", "link<sup>p866</sup>", and "move<sup>p866</sup>".

### dataTransfer.effectAllowed<sup>p866</sup> [ = value ]

Returns the kinds of operations that are to be allowed.

Can be set (during the <u>dragstart<sup>p877</sup></u> event), to change the allowed operations.

The possible values are "none<sup>p866</sup>", "copy<sup>p866</sup>", "copyLink<sup>p866</sup>", "copyMove<sup>p866</sup>", "link<sup>p866</sup>", "linkMove<sup>p866</sup>", "move<sup>p866</sup>", "all<sup>p866</sup>", and "uninitialized<sup>p866</sup>",

#### dataTransfer.items<sup>p866</sup>

Returns a **DataTransferItemList**<sup>p868</sup> object, with the drag data.

## dataTransfer.setDragImage<sup>p866</sup>(element, x, y)

Uses the given element to update the drag feedback, replacing any previously specified feedback.

#### dataTransfer.types<sup>p867</sup>

Returns a frozen array listing the formats that were set in the dragstart<sup>p877</sup> event. In addition, if any files are being dragged,

then one of the types will be the string "Files".

#### data = dataTransfer.getData<sup>p867</sup>(format)

Returns the specified data. If there is no such data, returns the empty string.

## dataTransfer.setData<sup>p867</sup>(format, data)

Adds the specified data.

## dataTransfer.clearData<sup>p867</sup>([ format ])

Removes the data of the specified formats. Removes all data if the argument is omitted.

### dataTransfer.<u>files<sup>p868</sup></u>

Returns a **FileList** of the files being dragged, if any.

DataTransfer<sup>p865</sup> objects that are created as part of drag-and-drop events<sup>p877</sup> are only valid while those events are being fired.

A <u>DataTransfer</u><sup>p865</sup> object is associated with a <u>drag data store</u><sup>p864</sup> while it is valid.

A <u>DataTransfer</u><sup>p865</sup> object has an associated **types array**, which is a <u>FrozenArray<DOMString></u>, initially empty. When the contents of the <u>DataTransfer</u><sup>p865</sup> object's <u>drag data store item list</u><sup>p864</sup> change, or when the <u>DataTransfer</u><sup>p865</sup> object becomes no longer associated with a <u>drag data store</u><sup>p864</sup>, run the following steps:

- 1. Let *L* be an empty sequence.
- 2. If the <u>DataTransfer<sup>p865</sup></u> object is still associated with a <u>drag data store<sup>p864</sup></u>, then:
  - For each item in the <u>DataTransfer<sup>p865</sup></u> object's <u>drag data store item list<sup>p864</sup></u> whose <u>kind<sup>p864</sup></u> is *text*, add an entry to *L* consisting of the item's <u>type string<sup>p864</sup></u>.
  - If there are any items in the <u>DataTransfer<sup>p865</sup></u> object's <u>drag data store item list<sup>p864</sup></u> whose <u>kind<sup>p864</sup></u> is *File*, then add an entry to *L* consisting of the string "Files". (This value can be distinguished from the other values because it is not lowercase.)
- 3. Set the <u>DataTransfer</u><sup>p865</sup> object's types array  $\frac{p866}{2}$  to the result of <u>creating a frozen array</u> from L.

The **DataTransfer()** constructor, when invoked, must return a newly created **DataTransfer**<sup>p865</sup> object initialized as follows:

- 1. Set the drag data store  $\frac{p^{864}}{s}$  is item list  $\frac{p^{864}}{s}$  to be an empty list.
- 2. Set the drag data store  $p^{p864}$ 's mode  $p^{p864}$  to read/write mode  $p^{p864}$ .
- 3. Set the <u>dropEffect<sup>p866</sup></u> and <u>effectAllowed<sup>p866</sup></u> to "none".

The **dropEffect** attribute controls the drag-and-drop feedback that the user is given during a drag-and-drop operation. When the <u>DataTransfer</u><sup>p865</sup> object is created, the <u>dropEffect</u><sup>p866</sup> attribute is set to a string value. On getting, it must return its current value. On setting, if the new value is one of "**none**", "**copy**", "**link**", or "**move**", then the attribute's current value must be set to the new value. Other values must be ignored.

The **effectAllowed** attribute is used in the drag-and-drop processing model to initialize the <u>dropEffect<sup>p866</sup></u> attribute during the <u>dragenter<sup>p877</sup></u> and <u>dragover<sup>p877</sup></u> events. When the <u>DataTransfer<sup>p865</sup></u> object is created, the <u>effectAllowed<sup>p866</sup></u> attribute is set to a string value. On getting, it must return its current value. On setting, if <u>drag data store<sup>p864</sup></u>'s <u>mode<sup>p864</sup></u> is the <u>read/write mode<sup>p864</sup></u> and the new value is one of "**none**", "**copy**", "**copyLink**", "**copyMove**", "**link**", "**linkMove**", "**move**", "**all**", or "**uninitialized**", then the attribute's current value must be set to the new value. Otherwise it must be left unchanged.

The **items** attribute must return a **DataTransferItemList**<sup>p868</sup> object associated with the **DataTransfer**<sup>p865</sup> object.

The **setDragImage**(*image*, *x*, *y*) method must run the following steps:

- 1. If the <u>DataTransfer<sup>p865</sup></u> object is no longer associated with a <u>drag data store<sup>p864</sup></u>, return. Nothing happens.
- 2. If the drag data store  $p^{p864}$ 's mode  $p^{p864}$  is not the read/write mode  $p^{p864}$ , return. Nothing happens.
- If *image* is an <u>img<sup>p343</sup></u> element, then set the <u>drag data store bitmap<sup>p864</sup></u> to the element's image (at its <u>natural size</u>); otherwise, set the <u>drag data store bitmap<sup>p864</sup></u> to an image generated from the given element (the exact mechanism for doing so is not currently specified).

4. Set the drag data store hot spot coordinate  $p^{p864}$  to the given x, y coordinate.

The **types** attribute must return this **DataTransfer**<sup>p865</sup> object's types array<sup>p866</sup>.

The **getData**(*format*) method must run the following steps:

- 1. If the <u>DataTransfer<sup>p865</sup></u> object is no longer associated with a <u>drag data store<sup>p864</sup></u>, then return the empty string.
- 2. If the drag data store  $p^{864}$ 's mode  $p^{864}$  is the protected mode  $p^{865}$ , then return the empty string.
- 3. Let *format* be the first argument, <u>converted to ASCII lowercase</u>.
- 4. Let *convert-to-URL* be false.
- 5. If format equals "text", change it to "text/plain".
- 6. If format equals "url", change it to "text/uri-list" and set convert-to-URL to true.
- If there is no item in the drag data store item list<sup>p864</sup> whose kind<sup>p864</sup> is text and whose type string<sup>p864</sup> is equal to format, return the empty string.
- Let *result* be the data of the item in the <u>drag data store item list<sup>p864</sup></u> whose <u>kind<sup>p864</sup></u> is *Plain Unicode string* and whose <u>type</u> <u>string<sup>p864</sup></u> is equal to *format*.
- 9. If *convert-to-URL* is true, then parse *result* as appropriate for text/uri-list data, and then set *result* to the first URL from the list, if any, or the empty string otherwise. [RFC2483]<sup>p1461</sup>
- 10. Return result.

The **setData**(*format*, *data*) method must run the following steps:

- 1. If the <u>DataTransfer<sup>p865</sup></u> object is no longer associated with a <u>drag data store<sup>p864</sup></u>, return. Nothing happens.
- 2. If the drag data store  $p^{p864}$ 's mode  $p^{p864}$  is not the read/write mode  $p^{p864}$ , return. Nothing happens.
- 3. Let *format* be the first argument, <u>converted to ASCII lowercase</u>.
- 4. If format equals "text", change it to "text/plain".

If format equals "url", change it to "text/uri-list".

- Remove the item in the <u>drag data store item list<sup>p864</sup></u> whose <u>kind<sup>p864</sup></u> is *text* and whose <u>type string<sup>p864</sup></u> is equal to *format*, if there is one.
- Add an item to the drag data store item list<sup>p864</sup> whose kind<sup>p864</sup> is text, whose type string<sup>p864</sup> is equal to format, and whose data is the string given by the method's second argument.

The **clearData**(*format*) method must run the following steps:

- 1. If the <u>DataTransfer<sup>p865</sup></u> object is no longer associated with a <u>drag data store<sup>p864</sup></u>, return. Nothing happens.
- 2. If the drag data store  $p^{864}$ 's mode  $p^{864}$  is not the read/write mode  $p^{864}$ , return. Nothing happens.
- If the method was called with no arguments, remove each item in the <u>drag data store item list<sup>p864</sup></u> whose <u>kind<sup>p864</sup></u> is *Plain* Unicode string, and return.
- 4. Set format to format, converted to ASCII lowercase.
- 5. If format equals "text", change it to "text/plain".

If format equals "url", change it to "text/uri-list".

Remove the item in the <u>drag data store item list<sup>p864</sup></u> whose <u>kind<sup>p864</sup></u> is *text* and whose <u>type string<sup>p864</sup></u> is equal to *format*, if there is one.

## Note

The <u>clearData()<sup>p867</sup></u> method does not affect whether any files were included in the drag, so the <u>types<sup>p867</sup></u> attribute's list might still not be empty after calling <u>clearData()<sup>p867</sup></u> (it would still contain the "Files" string if any files were included in the drag).

The **files** attribute must return a live<sup>p46</sup> FileList sequence consisting of File objects representing the files found by the following steps. Furthermore, for a given FileList object and a given underlying file, the same File object must be used each time.

- 1. Start with an empty list *L*.
- If the <u>DataTransfer<sup>p865</sup></u> object is no longer associated with a <u>drag data store<sup>p864</sup></u>, the <u>FileList</u> is empty. Return the empty list L.
- 3. If the drag data store p864 's mode p864 is the protected mode p865, Return the empty list L.
- For each item in the drag data store item list<sup>p864</sup> whose kind<sup>p864</sup> is *File*, add the item's data (the file, in particular its name and contents, as well as its type<sup>p864</sup>) to the list *L*.
- 5. The files found by these steps are those in the list *L*.

## Note

IDL

This version of the API does not expose the types of the files during the drag.

## 6.11.3.1 The DataTransferItemList<sup>p868</sup> interface §p86

Each <u>DataTransfer<sup>p865</sup></u> object is associated with a <u>DataTransferItemList<sup>p868</sup></u> object.

# interface DataTransferItemList {

[Exposed=Window]

```
readonly attribute unsigned long length;
getter DataTransferItem (unsigned long index);
DataTransferItem? add(DOMString data, DOMString type);
DataTransferItem? add(File data);
undefined remove(unsigned long index);
undefined clear();
};
```

#### For web developers (non-normative)

#### items.length<sup>p868</sup>

Returns the number of items in the drag data store<sup>p864</sup>.

#### items[index]

Returns the DataTransferItem<sup>p869</sup> object representing the *index*th entry in the drag data store<sup>p864</sup>.

#### items.remove<sup>p869</sup>(index)

Removes the *index*th entry in the <u>drag data store  $p^{864}$ </u>.

#### items.clear<sup>p869</sup>()

Removes all the entries in the drag data store p864.

## items.add<sup>p869</sup>(data)

### items.add<sup>p869</sup>(data, type)

Adds a new entry for the given data to the drag data store<sup>p864</sup>. If the data is plain text then a type string has to be provided also.

While the DataTransferItemList<sup>p868</sup> object's DataTransfer<sup>p865</sup> object is associated with a drag data store <sup>p864</sup>, the DataTransferItemList<sup>p868</sup> object's mode is the same as the drag data store mode<sup>p864</sup>. When the DataTransferItemList<sup>p868</sup> object's mode is the same as the drag data store <sup>p864</sup>, the DataTransferItemList<sup>p868</sup> object's mode is the disabled mode. The drag data store<sup>p864</sup> referenced in this section (which is used only when the DataTransferItemList<sup>p868</sup> object is not in the disabled mode) is the drag data store<sup>p864</sup> with which the DataTransferItemList<sup>p868</sup> object's DataTransferItemList<sup>p868</sup> object is not in the disabled mode) is the drag data store<sup>p864</sup> with which the DataTransferItemList<sup>p868</sup> object's DataTransferP865</sup> object is associated.

The **length** attribute must return zero if the object is in the *disabled mode*; otherwise it must return the number of items in the <u>drag</u> data store item list<sup>p864</sup>.

When a <u>DataTransferItemList<sup>p866</sup></u> object is not in the *disabled mode*, its <u>supported property indices</u> are the <u>indices</u> of the <u>drag data</u> <u>store item list<sup>p864</sup></u>.

/ MDN

To <u>determine the value of an indexed property</u> *i* of a <u>DataTransferItemList<sup>p868</sup></u> object, the user agent must return a <u>DataTransferItem<sup>p869</sup></u> object representing the *i*th item in the <u>drag data store<sup>p864</sup></u>. The same object must be returned each time a particular item is obtained from this <u>DataTransferItemList<sup>p868</sup></u> object. The <u>DataTransferItem<sup>p869</sup></u> object must be associated with the same <u>DataTransfer<sup>p865</sup></u> object as the <u>DataTransferItemList<sup>p868</sup></u> object when it is first created.

The add() method must run the following steps:

- 1. If the <u>DataTransferItemList<sup>p868</sup></u> object is not in the <u>read/write mode<sup>p864</sup></u>, return null.
- 2. Jump to the appropriate set of steps from the following list:
  - → If the first argument to the method is a string

If there is already an item in the <u>drag data store item list<sup>p864</sup></u> whose <u>kind<sup>p864</sup></u> is *text* and whose <u>type string<sup>p864</sup></u> is equal to the value of the method's second argument, <u>converted to ASCII lowercase</u>, then throw a <u>"NotSupportedError"</u> <u>DOMException</u>.

Otherwise, add an item to the drag data store item list<sup>p864</sup> whose kind<sup>p864</sup> is *text*, whose type string<sup>p864</sup> is equal to the value of the method's second argument, <u>converted to ASCII lowercase</u>, and whose data is the string given by the method's first argument.

#### ↔ If the first argument to the method is a File

Add an item to the <u>drag data store item list<sup>p864</sup></u> whose <u>kind<sup>p864</sup></u> is *File*, whose <u>type string<sup>p864</sup></u> is the <u>type</u> of the <u>File</u>, <u>converted to ASCII lowercase</u>, and whose data is the same as the <u>File</u>'s data.

3. Determine the value of the indexed property<sup>p869</sup> corresponding to the newly added item, and return that value (a newly created <u>DataTransferItem<sup>p869</sup></u> object).

The **remove(index)** method must run these steps:

- 1. If the <u>DataTransferItemList<sup>p866</sup></u> object is not in the <u>read/write mode<sup>p864</sup></u>, throw an <u>"InvalidStateError" DOMException</u>.
- 2. If the drag data store p864 does not contain an *index*th item, then return.
- 3. Remove the *index*th item from the drag data store  $p^{864}$ .

The **clear()** method, if the **DataTransferItemList**<sup>p868</sup> object is in the <u>read/write mode</u><sup>p864</sup>, must remove all the items from the <u>drag</u> <u>data store</u><sup>p864</sup>. Otherwise, it must do nothing.

## 6.11.3.2 The DataTransferItem<sup>p869</sup> interface §<sup>p86</sup>

MDN

Each <u>DataTransferItem<sup>p869</sup></u> object is associated with a <u>DataTransfer<sup>p865</sup></u> object.

```
[IDL [Exposed=Window]
interface DataTransferItem {
    readonly attribute DOMString kind;
    readonly attribute DOMString type;
    undefined getAsString(EunctionStringCallback? _callback);
    Eile? getAsFile();
};
```

callback FunctionStringCallback = undefined (DOMString data);

### For web developers (non-normative)

## item.kind<sup>p870</sup>

Returns the drag data item kind <sup>p864</sup>, one of: "string", "file".

## item.type<sup>p870</sup>

Returns the drag data item type string p864.

#### item.getAsString<sup>p870</sup>(callback)

Invokes the callback with the string data as the argument, if the drag data item kind  $^{p864}$  is text.

## file = item.getAsFile<sup>p870</sup>()

Returns a **File** object, if the drag data item kind<sup>p864</sup> is *File*.

While the <u>DataTransferItem<sup>p869</sup></u> object's <u>DataTransfer<sup>p865</sup></u> object is associated with a <u>drag data store<sup>p864</sup></u> and that <u>drag data store<sup>p864</sup></u> is <u>drag data store item list<sup>p864</sup></u> still contains the item that the <u>DataTransferItem<sup>p869</sup></u> object represents, the <u>DataTransferItem<sup>p869</sup></u> object's <u>DataTransferItem<sup>p869</sup></u> object's <u>DataTransferItem<sup>p869</sup></u> object's <u>DataTransferItem<sup>p869</sup></u> object is *not* associated with a <u>drag data store p864</u>, or if the item that the <u>DataTransferItem<sup>p869</sup></u> object represents has been removed from the relevant <u>drag data store item list<sup>p864</sup></u>, the <u>DataTransferItem<sup>p869</sup></u> object's <u>mode</u> is the <u>disabled mode</u>. The <u>drag data store <sup>p864</sup></sub> referenced in this section (which is used only when the <u>DataTransferItem<sup>p869</sup></u> object is not in the <u>disabled mode</u>) is the <u>drag data store <sup>p864</sup></sub> with which the <u>DataTransferItem<sup>p869</sup></u> object's <u>DataTransferItem<sup>p869</sup></sub> object is associated</u>.</u></u>

The **kind** attribute must return the empty string if the <u>DataTransferItem<sup>p869</sup></u> object is in the *disabled mode*; otherwise it must return the string given in the cell from the second column of the following table from the row whose cell in the first column contains <u>the drag</u> <u>data item kind <sup>p864</sup></u> of the item represented by the <u>DataTransferItem<sup>p869</sup></u> object:

Kind String	
Text	"string"
File	"file"

The **type** attribute must return the empty string if the DataTransferItem<sup>p869</sup> object is in the *disabled mode*; otherwise it must return the drag data item type string<sup>p864</sup> of the item represented by the DataTransferItem<sup>p869</sup> object.

The getAsString(callback) method must run the following steps:

- 1. If the *callback* is null, return.
- If the <u>DataTransferItem<sup>p869</sup></u> object is not in the <u>read/write mode<sup>p864</sup></u> or the <u>read-only mode<sup>p864</sup></u>, return. The callback is never invoked.
- 3. If the drag data item kind  $p^{p864}$  is not text, then return. The callback is never invoked.
- Otherwise, <u>queue a task pline</u> to invoke *callback*, passing the actual data of the item represented by the <u>DataTransferItem<sup>p869</sup></u> object as the argument.

The getAsFile() method must run the following steps:

- 1. If the <u>DataTransferItem<sup>p869</sup></u> object is not in the <u>read/write mode<sup>p864</sup></u> or the <u>read-only mode<sup>p864</sup></u>, then return null.
- 2. If the drag data item kind<sup>p864</sup> is not *File*, then return null.
- 3. Return a new File object representing the actual data of the item represented by the DataTransferItem<sup>p869</sup> object.

## 6.11.4 The DragEvent<sup>p870</sup> interface §<sup>p87</sup>

M

The drag-and-drop processing model involves several events. They all use the **DragEvent**<sup>p870</sup> interface.

```
[Exposed=Window]
interface DragEvent : MouseEvent {
   constructor(DOMString type, optional DragEventInit eventInitDict = {});
   readonly attribute DataTransfer? dataTransfer;
};
dictionary DragEventInit : MouseEventInit {
   DataTransfer? dataTransfer = null;
};
```

For web developers (non-normative)

#### event.dataTransfer<sup>p871</sup>

Returns the **DataTransfer**<sup>p865</sup> object for the event.

#### Note

Although, for consistency with other event interfaces, the <u>DragEvent<sup>p870</sup></u> interface has a constructor, it is not particularly useful. In particular, there's no way to create a useful <u>DataTransfer<sup>p865</sup></u> object from script, as <u>DataTransfer<sup>p865</sup></u> objects have a processing and security model that is coordinated by the browser during drag-and-drops.

The **dataTransfer** attribute of the <u>DragEvent<sup>p870</sup></u> interface must return the value it was initialized to. It represents the context information for the event.</u></sup>

When a user agent is required to **fire a DND event** named *e* at an element, using a particular <u>drag data store <sup>p864</sup></u>, and optionally with a specific *related target*, the user agent must run the following steps:

- 1. Let *dataDragStoreWasChanged* be false.
- 2. If no specific related target was provided, set related target to null.
- 3. Let window be the relevant global object<sup>p1071</sup> of the Document<sup>p128</sup> object of the specified target element.
- If e is <u>dragstart<sup>p877</sup></u>, then set the <u>drag data store mode<sup>p864</sup></u> to the <u>read/write mode<sup>p864</sup></u> and set *dataDragStoreWasChanged* to true.

If e is drop  $^{p877}$ , set the drag data store mode  $^{p864}$  to the read-only mode  $^{p864}$ .

- 5. Let *dataTransfer* be a newly created <u>DataTransfer</u><sup>p865</sup> object associated with the given <u>drag data store</u><sup>p864</sup>.
- 6. Set the <u>effectAllowed p866</u> attribute to the <u>drag data store p864</u>'s <u>drag data store allowed effects state p865</u>.
- 7. Set the <u>dropEffect<sup>p866</sup></u> attribute to "<u>none<sup>p866</sup></u>" if *e* is <u>dragstart<sup>p877</sup></u>, <u>drag<sup>p877</sup></u>, or <u>dragleave<sup>p877</sup></u>; to the value corresponding to the <u>current drag operation<sup>p874</sup></u> if *e* is <u>drop<sup>p877</sup></u> or <u>dragend<sup>p877</sup></u>; and to a value based on the <u>effectAllowed<sup>p866</sup></u> attribute's value and the drag-and-drop source, as given by the following table, otherwise (i.e. if *e* is <u>dragenter<sup>p877</sup></u> or <u>dragover<sup>p877</sup></u>):

effectAllowed <sup>p866</sup>	dropEffect <sup>p866</sup>
" <u>none <sup>p866</sup> "</u>	"none <sup>p866</sup> "
" <u>copy</u> <sup>p866</sup> "	" <u>copy</u> <sup>p866</sup> "
"copyLink <sup>p866</sup> "	"copy <sup>p866</sup> ", or, <u>if appropriate<sup>p871</sup></u> , "link <sup>p866</sup> "
"copyMove <sup>p866</sup> "	"copy <sup>p866</sup> ", or, <u>if appropriate<sup>p871</sup></u> , "move <sup>p866</sup> "
"all <sup>p866</sup> "	" <u>copy<sup>p866</sup></u> ", or, <u>if appropriate<sup>p871</sup></u> , either " <u>link<sup>p866</sup></u> " or " <u>move<sup>p866</sup></u> "
"link <sup>p866</sup> "	"link <sup>p866</sup> "
"linkMove <sup>p866</sup> "	"link <sup>p866</sup> ", or, <u>if appropriate<sup>p871</sup></u> , "move <sup>p866</sup> "
" <u>move</u> <sup>p866</sup> "	"move <sup>p866</sup> "
"uninitialized <sup>p666</sup> " when what is being dragged is a selection from a text control	" <u>move<sup>p866</sup></u> ", or, <u>if appropriate<sup>p871</sup></u> , either " <u>copy<sup>p866</sup></u> " or " <u>link<sup>p866</sup>"</u>
"uninitialized <sup>p866</sup> " when what is being dragged is a selection	" <u>copy</u> <sup>p866</sup> ", or, <u>if appropriate<sup>p871</sup></u> , either " <u>link</u> <sup>p866</sup> " or " <u>move<sup>p8666</sup></u> "
" <u>uninitialized<sup>p866</sup></u> " when what is being dragged is an <u>a<sup>p254</sup></u> element with an <u>href<sup>p299</sup></u> attribute	" <u>link<sup>p866</sup></u> ", or, <u>if appropriate<sup>p871</sup></u> , either " <u>copy<sup>p866</sup></u> " or " <u>MOVE<sup>p866</sup></u> "
Any other case	" <u>copy</u> <sup>p866</sup> ", or, <u>if appropriate p871</u> , either " <u>link</u> p866" or " <u>Move<sup>8866</sup></u> "

Where the table above provides **possibly appropriate alternatives**, user agents may instead use the listed alternative values if platform conventions dictate that the user has requested those alternate effects.

#### Example

For example, Windows platform conventions are such that dragging while holding the "alt" key indicates a preference for linking the data, rather than moving or copying it. Therefore, on a Windows system, if "link<sup>p866</sup>" is an option according to the table above while the "alt" key is depressed, the user agent could select that instead of "copy<sup>p866</sup>" or "move<sup>p866</sup>".

8. Let event be the result of <u>creating an event</u> using <u>DragEvent<sup>p870</sup></u>.

- Initialize event's type attribute to e, its bubbles attribute to true, its view attribute to window, its relatedTarget attribute to related target, and its dataTransfer<sup>p871</sup> attribute to dataTransfer.
- 10. If e is not <u>dragleave<sup>p877</sup></u> or <u>dragend<sup>p877</sup></u>, then initialize *event*'s <u>cancelable</u> attribute to true.
- 11. Initialize *event*'s mouse and key attributes initialized according to the state of the input devices as they would be for user interaction events.

If there is no relevant pointing device, then initialize *event*'s screenX, screenY, clientX, clientY, and button attributes to 0.

- 12. Dispatch event at the specified target element.
- Set the drag data store allowed effects state <sup>p865</sup> to the current value of dataTransfer's <u>effectAllowed <sup>p866</sup></u> attribute. (It can only have changed value if e is <u>dragstart <sup>p877</sup></u>.)
- 14. If dataDragStoreWasChanged is true, then set the drag data store mode<sup>p864</sup> back to the protected mode<sup>p865</sup>.
- 15. Break the association between *dataTransfer* and the <u>drag data store<sup>p864</sup></u>.

## 6.11.5 Processing model §P87

When the user attempts to begin a drag operation, the user agent must run the following steps. User agents must act as if these steps were run even if the drag actually started in another document or application and the user agent was not aware that the drag was occurring until it intersected with a document under the user agent's purview.

1. Determine what is being dragged, as follows:

If the drag operation was invoked on a selection, then it is the selection that is being dragged.

Otherwise, if the drag operation was invoked on a <u>Document<sup>p128</sup></u>, it is the first element, going up the ancestor chain, starting at the node that the user tried to drag, that has the IDL attribute <u>draggable<sup>p878</sup></u> set to true. If there is no such element, then nothing is being dragged; return, the drag-and-drop operation is never started.

Otherwise, the drag operation was invoked outside the user agent's purview. What is being dragged is defined by the document or application where the drag was started.

#### Note

 $ing^{p343}$  elements and  $a^{p254}$  elements with an href<sup>p299</sup> attribute have their draggable<sup>p878</sup> attribute set to true by default.

- Create a drag data store<sup>p865</sup>. All the DND events fired subsequently by the steps in this section must use this drag data store<sup>p864</sup>.
- 3. Establish which DOM node is the **source node**, as follows:

If it is a selection that is being dragged, then the <u>source node<sup>p872</sup></u> is the <u>Text</u> node that the user started the drag on (typically the <u>Text</u> node that the user originally clicked). If the user did not specify a particular node, for example if the user just told the user agent to begin a drag of "the selection", then the <u>source node<sup>p872</sup></u> is the first <u>Text</u> node containing a part of the selection.

Otherwise, if it is an element that is being dragged, then the source node<sup>p872</sup> is the element that is being dragged.

Otherwise, the <u>source node<sup>p872</sup></u> is part of another document or application. When this specification requires that an event be dispatched at the <u>source node<sup>p872</sup></u> in this case, the user agent must instead follow the platform-specific conventions relevant to that situation.

#### Note

Multiple events are fired on the <u>source node<sup>p872</sup></u> during the course of the drag-and-drop operation.

4. Determine the list of dragged nodes, as follows:

If it is a selection that is being dragged, then the list of dragged nodes<sup>p872</sup> contains, in tree order, every node that is partially or completely included in the selection (including all their ancestors).

Otherwise, the list of dragged nodes p872 contains only the source node p872, if any.

5. If it is a selection that is being dragged, then add an item to the <u>drag data store item list<sup>p864</sup></u>, with its properties set as follows:

## The drag data item type string P864

"<u>text/plain</u>"

#### The drag data item kind<sup>p864</sup>

Text

#### The actual data

The text of the selection

Otherwise, if any files are being dragged, then add one item per file to the <u>drag data store item list<sup>p864</sup></u>, with their properties set as follows:

## The drag data item type string P864

The MIME type of the file, if known, or "application/octet-stream" otherwise.

#### The drag data item kind<sup>p864</sup>

File

#### The actual data

The file's contents and name.

### Note

Dragging files can currently only happen from outside a <u>navigable<sup>p978</sup></u>, for example from a file system manager application.

If the drag initiated outside of the application, the user agent must add items to the <u>drag data store item list<sup>p864</sup></u> as appropriate for the data being dragged, honoring platform conventions where appropriate; however, if the platform conventions do not use <u>MIME types</u> to label dragged data, the user agent must make a best-effort attempt to map the types to MIME types, and, in any case, all the <u>drag data item type strings<sup>p864</sup></u> must be <u>converted to ASCII lowercase</u>.

User agents may also add one or more items representing the selection or dragged element(s) in other forms, e.g. as HTML.

6. If the list of dragged nodes <sup>p872</sup> is not empty, then extract the microdata from those nodes into a JSON form <sup>p815</sup>, and add one item to the drag data store item list <sup>p864</sup>, with its properties set as follows:

#### The drag data item type string p864

application/microdata+json<sup>p1428</sup>

### The drag data item kind <sup>p864</sup>

Text

## The actual data

The resulting JSON string.

- 7. Run the following substeps:
  - 1. Let urls be « ».
  - 2. For each *node* in the list of dragged nodes<sup>p872</sup>:

## If the node is an $a^{p254}$ element with an $href^{p299}$ attribute

Add to *urls* the result of <u>encoding-parsing-and-serializing a URL<sup>p96</sup></u> given element's <u>href<sup>p299</sup></u> content attribute's value, relative to the element's <u>node document</u>.

## If the node is an $img^{p343}$ element with a src<sup>p344</sup> attribute

Add to *urls* the result of <u>encoding-parsing-and-serializing a URL<sup>p96</sup></u> given element's <u>src<sup>p344</sup></u> content attribute's value, relative to the element's <u>node document</u>.

- 3. If *urls* is still empty, then return.
- 4. Let *url string* be the result of concatenating the strings in *urls*, in the order they were added, separated by a U+000D CARRIAGE RETURN U+000A LINE FEED character pair (CRLF).
- 5. Add one item to the <u>drag data store item list<sup>p864</sup></u>, with its properties set as follows:

#### The drag data item type string <sup>p864</sup>

text/uri-list<sup>p1454</sup>

#### The drag data item kind p864

Text

#### The actual data

url string

- 8. Update the drag data store default feedback<sup>p864</sup> as appropriate for the user agent (if the user is dragging the selection, then the selection would likely be the basis for this feedback; if the user is dragging an element, then that element's rendering would be used; if the drag began outside the user agent, then the platform conventions for determining the drag feedback should be used).
- 9. Fire a DND event<sup>p871</sup> named dragstart<sup>p877</sup> at the source node<sup>p872</sup>.

If the event is canceled, then the drag-and-drop operation should not occur; return.

Note

Since events with no event listeners registered are, almost by definition, never canceled, drag-and-drop is always available to the user if the author does not specifically prevent it.

- Fire a pointer event at the source node<sup>p872</sup> named pointercancel, and fire any other follow-up events as required by Pointer Events. [POINTEREVENTS]<sup>p1460</sup>
- 11. <u>Initiate the drag-and-drop operation period</u> in a manner consistent with platform conventions, and as described below.

The drag-and-drop feedback must be generated from the first of the following sources that is available:

- The drag data store bitmap<sup>p864</sup>, if any. In this case, the drag data store hot spot coordinate<sup>p864</sup> should be used as hints for where to put the cursor relative to the resulting image. The values are expressed as distances in CSS pixels from the left side and from the top side of the image respectively. [CSS]<sup>p1456</sup>
- 2. The drag data store default feedback<sup>p864</sup>.

From the moment that the user agent is to **initiate the drag-and-drop operation**, until the end of the drag-and-drop operation, device input events (e.g. mouse and keyboard events) must be suppressed.

During the drag operation, the element directly indicated by the user as the drop target is called the **immediate user selection**. (Only elements can be selected by the user; other nodes must not be made available as drop targets.) However, the <u>immediate user</u> <u>selection <sup>p874</sup></u> is not necessarily the **current target element**, which is the element currently selected for the drop part of the drag-and-drop operation.

The <u>immediate user selection  $p^{874}$ </u> changes as the user selects different elements (either by pointing at them with a pointing device, or by selecting them in some other way). The <u>current target element  $p^{874}$ </u> changes when the <u>immediate user selection  $p^{874}$ </u> changes, based on the results of event listeners in the document, as described below.

Both the <u>current target element<sup>p874</sup></u> and the <u>immediate user selection<sup>p874</sup></u> can be null, which means no target element is selected. They can also both be elements in other (DOM-based) documents, or other (non-web) programs altogether. (For example, a user could drag text to a word-processor.) The <u>current target element<sup>p874</sup></u> is initially null.

In addition, there is also a **current drag operation**, which can take on the values "**none**", "**copy**", "**link**", and "**move**". Initially, it has the value "none<sup>p874</sup>". It is updated by the user agent as described in the steps below.

User agents must, as soon as the drag operation is initiated <sup>p874</sup> and every 350ms ( $\pm$ 200ms) thereafter for as long as the drag operation is ongoing, <u>queue a task</u> <sup>p1106</sup> to perform the following steps in sequence:

- 1. If the user agent is still performing the previous iteration of the sequence (if any) when the next iteration becomes due, return for this iteration (effectively "skipping missed frames" of the drag-and-drop operation).
- Fire a DND event<sup>p871</sup> named drag<sup>p877</sup> at the source node<sup>p872</sup>. If this event is canceled, the user agent must set the <u>current</u> drag operation<sup>p874</sup> to "none<sup>p874</sup>" (no drag operation).
- If the <u>drag<sup>p877</sup></u> event was not canceled and the user has not ended the drag-and-drop operation, check the state of the dragand-drop operation, as follows:
  - 1. If the user is indicating a different immediate user selection p874 than during the last iteration (or if this is the first

iteration), and if this immediate user selection  $p^{p874}$  is not the same as the <u>current target element  $p^{p874}$ </u>, then update the <u>current target element  $p^{p874}$ </u> as follows:

⇔ If the new immediate user selection<sup>p874</sup> is null

Set the <u>current target element<sup>p874</sup></u> to null also.

→ If the new <u>immediate user selection <sup>p874</sup></u> is in a non-DOM document or application Set the <u>current target element <sup>p874</sup></u> to the <u>immediate user selection <sup>p874</sup></u>.

#### → Otherwise

Fire a DND event<sup>p871</sup> named dragenter<sup>p877</sup> at the immediate user selection<sup>p874</sup>.

If the event is canceled, then set the current target element  $p^{874}$  to the immediate user selection  $p^{874}$ .

Otherwise, run the appropriate step from the following list:

→ If the immediate user selection<sup>p874</sup> is a text control (e.g., <u>textarea<sup>p575</sup></u>, or an <u>input<sup>p517</sup></u> element whose <u>type<sup>p519</sup></u> attribute is in the <u>Text<sup>p524</sup></u> state) or an <u>editing host<sup>p849</sup></u> or <u>editable</u> element, and the <u>drag data store item list<sup>p864</sup></u> has an item with <u>the drag data item type string<sup>p864</sup></u> "<u>text/plain</u>" and <u>the drag data item kind <sup>p864</sup></u> text

Set the <u>current target element<sup>p874</sup></u> to the <u>immediate user selection<sup>p874</sup></u> anyway.

- → If the immediate user selection<sup>p874</sup> is the body element<sup>p134</sup> Leave the <u>current target element<sup>p874</sup></u> unchanged.
- → Otherwise

Fire a DND event<sup>p871</sup> named <u>dragenter<sup>p877</sup></u> at <u>the body element<sup>p134</sup></u>, if there is one, or at the <u>Document<sup>p128</sup></u> object, if not. Then, set the <u>current target element<sup>p874</sup></u> to <u>the body element<sup>p134</sup></u>, regardless of whether that event was canceled or not.

- If the previous step caused the <u>current target element<sup>p874</sup></u> to change, and if the previous target element was not null or a part of a non-DOM document, then <u>fire a DND event<sup>p871</sup></u> named <u>dragleave<sup>p877</sup></u> at the previous target element, with the new <u>current target element<sup>p874</sup></u> as the specific *related target*.
- 3. If the <u>current target element<sup>p874</sup></u> is a DOM element, then <u>fire a DND event<sup>p871</sup></u> named <u>dragover<sup>p877</sup></u> at this <u>current</u> <u>target element<sup>p874</sup></u>.

If the <u>dragover<sup>p877</sup></u> event is not canceled, run the appropriate step from the following list:

→ If the current target element<sup>p874</sup> is a text control (e.g., textarea<sup>p575</sup>, or an input<sup>p517</sup> element whose type<sup>p519</sup> attribute is in the Text<sup>p524</sup> state) or an editing host<sup>p849</sup> or editable element, and the drag data store item list<sup>p864</sup> has an item with the drag data item type string<sup>p864</sup> "text/plain" and the drag data item kind<sup>p864</sup> text

Set the <u>current drag operation  $p^{874}$ </u> to either "<u>copy  $p^{874}$ </u>" or "<u>move  $p^{874}$ </u>", as appropriate given the platform conventions.

#### → Otherwise

Reset the current drag operation  $p^{p874}$  to "none  $p^{p874}$ ".

Otherwise (if the <u>dragover<sup>p877</sup></u> event *is* canceled), set the <u>current drag operation<sup>p874</sup></u> based on the values of the <u>effectAllowed<sup>p866</sup></u> and <u>dropEffect<sup>p866</sup></u> attributes of the <u>DragEvent<sup>p870</sup></u> object's <u>dataTransfer<sup>p871</sup></u> object as they stood after the event <u>dispatch</u> finished, as per the following table:

effectAllowed <sup>p866</sup>	dropEffect <sup>p866</sup>	Drag operation
"uninitialized <sup>p866</sup> ", "copy <sup>p866</sup> ", "copyLink <sup>p866</sup> ", "copyMove <sup>p866</sup> ", or "all <sup>p866</sup> "	" <u>copy<sup>p866</sup>"</u>	" <u>copy</u> <sup>p874</sup> "
"uninitialized <sup>p866</sup> ", "link <sup>p866</sup> ", "copyLink <sup>p866</sup> ", "linkMove <sup>p866</sup> ", or "all <sup>p866</sup> "	" <u>link<sup>p866</sup>"</u>	" <u>link<sup>p874</sup>"</u>
"uninitialized <sup>p866</sup> ", "move <sup>p866</sup> ", "copyMove <sup>p866</sup> ", "linkMove <sup>p866</sup> ", or "all <sup>p866</sup> "	" <u>move</u> <sup>p866</sup> "	"move <sup>p874</sup> "
Any other case		" <u>none<sup>p874</sup>"</u>

- Otherwise, if the <u>current target element<sup>p874</sup></u> is not a DOM element, use platform-specific mechanisms to determine what drag operation is being performed (none, copy, link, or move), and set the <u>current drag operation<sup>p874</sup></u> accordingly.
- 5. Update the drag feedback (e.g. the mouse cursor) to match the <u>current drag operation<sup>p874</sup></u>, as follows:

Drag operation	Feedback
" <u>copy<sup>p874</sup></u> "	Data will be copied if dropped here.
" <u>link<sup>p874</sup>"</u>	Data will be linked if dropped here.
"move <sup>p874</sup> "	Data will be moved if dropped here.
" <u>none<sup>p874</sup>"</u>	No operation allowed, dropping here will cancel the drag-and-drop operation.

- 4. Otherwise, if the user ended the drag-and-drop operation (e.g. by releasing the mouse button in a mouse-driven drag-and-drop interface), or if the <u>drag<sup>p877</sup></u> event was canceled, then this will be the last iteration. Run the following steps, then stop the drag-and-drop operation:
  - If the <u>current drag operation <sup>p874</sup></u> is "<u>none<sup>p874</sup></u>" (no drag operation), or, if the user ended the drag-and-drop operation by canceling it (e.g. by hitting the Escape key), or if the <u>current target element<sup>p874</sup></u> is null, then the drag operation failed. Run these substeps:
    - 1. Let *dropped* be false.
    - If the <u>current target element<sup>p874</sup></u> is a DOM element, <u>fire a DND event<sup>p871</sup></u> named <u>dragleave<sup>p877</sup></u> at it; otherwise, if it is not null, use platform-specific conventions for drag cancelation.
    - 3. Set the current drag operation  $p^{874}$  to "none  $p^{874}$ ".

Otherwise, the drag operation might be a success; run these substeps:

- 1. Let dropped be true.
- If the <u>current target element<sup>p874</sup></u> is a DOM element, <u>fire a DND event<sup>p871</sup></u> named <u>drop<sup>p877</sup></u> at it; otherwise, use platform-specific conventions for indicating a drop.
- If the event is canceled, set the <u>current drag operation<sup>p874</sup></u> to the value of the <u>dropEffect<sup>p866</sup></u> attribute of the <u>DragEvent<sup>p870</sup></u> object's <u>dataTransfer<sup>p871</sup></u> object as it stood after the event <u>dispatch</u> finished.

Otherwise, the event is not canceled; perform the event's default action, which depends on the exact target as follows:

→ If the current target element<sup>p874</sup> is a text control (e.g., <u>textarea<sup>p575</sup></u>, or an <u>input<sup>p517</sup></u> element whose <u>type<sup>p519</sup></u> attribute is in the <u>Text<sup>p524</sup></u> state) or an <u>editing host<sup>p849</sup></u> or <u>editable</u> element, and the <u>drag data store item list<sup>p864</sup></u> has an item with <u>the drag data item type</u> string<sup>p864</sup> "text/plain" and the <u>drag data item kind<sup>p864</sup></u> text

Insert the actual data of the first item in the <u>drag data store item list<sup>p864</sup></u> to have <u>a drag data item</u> <u>type string<sup>p864</sup></u> of "<u>text/plain</u>" and <u>a drag data item kind<sup>p864</sup></u> that is *text* into the text control or <u>editing host<sup>p849</sup></u> or <u>editable</u> element in a manner consistent with platform-specific conventions (e.g. inserting it at the current mouse cursor position, or inserting it at the end of the field).

→ Otherwise

Reset the <u>current drag operation  $p^{874}$ </u> to "<u>none  $p^{874}$ </u>".

- 2. Fire a DND event<sup>p871</sup> named dragend<sup>p877</sup> at the source node<sup>p872</sup>.
- 3. Run the appropriate steps from the following list as the default action of the <u>dragend<sup>p877</sup></u> event:
  - → If dropped is true, the current target element<sup>p874</sup> is a text control (see below), the current drag operation<sup>p874</sup> is "move<sup>p874</sup>", and the source of the drag-and-drop operation is a selection in the DOM that is entirely contained within an <u>editing host<sup>p849</sup></u>
     Delete the selection.
  - → If dropped is true, the current target element<sup>p874</sup> is a text control (see below), the current drag operation<sup>p874</sup> is "move<sup>p874</sup>", and the source of the drag-and-drop operation is a selection in a text control

The user agent should delete the dragged selection from the relevant text control.

 $\Rightarrow$  If dropped is false or if the <u>current drag operation pressure</u> is "none pressure" is pressure to the pressure of the pres

The drag was canceled. If the platform conventions dictate that this be represented to the user (e.g. by animating the dragged selection going back to the source of the drag-and-drop operation), then do so.

#### → Otherwise

The event has no default action.

For the purposes of this step, a *text control* is a <u>textarea</u><sup>p575</sup> element or an <u>input</u><sup>p517</sup> element whose <u>type</u><sup>p519</sup> attribute is in one of the <u>Text</u><sup>p524</sup>, <u>Search</u><sup>p524</sup>, <u>Tel</u><sup>p524</sup>, <u>URL</u><sup>p525</sup>, <u>Email</u><sup>p526</sup>, <u>Password</u><sup>p528</sup>, or <u>Number</u><sup>p533</sup> states.

### Note

User agents are encouraged to consider how to react to drags near the edge of scrollable regions. For example, if a user drags a link to the bottom of the <u>viewport</u> on a long page, it might make sense to scroll the page so that the user can drop the link lower on the page.

#### Note

This model is independent of which <u>Document<sup>p128</sup></u> object the nodes involved are from; the events are fired as described above and the rest of the processing model runs as described above, irrespective of how many documents are involved in the operation.

### 6.11.6 Events summary § P87

This section is non-normative.

The following events are involved in the drag-and-drop model.

Event name	Target	Cancelable?	Drag data store mode <sup>p864</sup>	dropEffect <sup>p866</sup>	Default Action
dragstart	Source node <sup>p872</sup>	✓ Cancelable	Read/write mode <sup>p864</sup>	" <u>none<sup>p866</sup>"</u>	Initiate the drag-and-drop operation
drag	Source_node <sup>p872</sup>	✓ Cancelable	Protected mode <sup>p865</sup>	"none <sup>p866</sup> "	Continue the drag-and-drop operation
dragenter	Immediate user selection <sup>p874</sup> or the body element <sup>p134</sup>	✓ Cancelable	Protected mode <sup>p865</sup>	Based on effectAllowed value <sup>p871</sup>	Reject immediate user selection <sup>p874</sup> as potential target element <sup>p874</sup>
dragleave	Previous target element <sup>p874</sup>	-	Protected mode <sup>p865</sup>	"none <sup>p866</sup> "	None
dragover	Current target element p874	✓ Cancelable	Protected mode <sup>p865</sup>	Based on effectAllowed value <sup>p871</sup>	Reset the <u>current drag operation<sup>p874</sup></u> to "none"
drop	Current target element <sup>p874</sup>	✓ Cancelable	Read-only mode <sup>p864</sup>	Current drag operation <sup>p874</sup>	Varies
dragend	Source node <sup>p872</sup>	-	Protected mode <sup>p865</sup>	Current drag operation <sup>p874</sup>	Varies

All of these events bubble, are composed, and the <u>effectAllowed<sup>p866</sup></u> attribute always has the value it had after the <u>dragstart<sup>p877</sup></u> event, defaulting to "<u>uninitialized<sup>p866</sup></u>" in the <u>dragstart<sup>p877</sup></u> event.

# 6.11.7 The draggable<sup>p877</sup> attribute §<sup>p87</sup>

All <u>HTML elements<sup>p45</sup></u> may have the **draggable** content attribute set. The <u>draggable<sup>p877</sup></sup></u> attribute is an <u>enumerated attribute<sup>p74</sup></sup> with the following keywords and states:</u></sup></u>

Keyword	State	Brief description	
true	true	The element will be draggable.	
false	false	The element will not be draggable.	

The attribute's *missing value default<sup>p74</sup>*and*invalid value default<sup><math>p74</sup>*</sup> are both the**auto**state. The auto state uses the default behavior of the user agent.</sup></sup>

An element with a <u>draggable<sup>p877</sup></u> attribute should also have a <u>title<sup>p155</sup></u> attribute that names the element for the purpose of non-visual interactions.

## For web developers (non-normative)

#### element.draggable<sup>p878</sup> [ = value ]

Returns true if the element is draggable; otherwise, returns false.

Can be set, to override the default and set the <u>draggable<sup>p877</sup></u> content attribute.

The **draggable** IDL attribute, whose value depends on the content attribute's in the way described below, controls whether or not the element is draggable. Generally, only text selections are draggable, but elements whose <u>draggable<sup>p878</sup></u> IDL attribute is true become draggable as well.

If an element's <u>draggable<sup>p877</sup></u> content attribute has the state <u>true<sup>p877</sup></u>, the <u>draggable<sup>p878</sup></u> IDL attribute must return true.

Otherwise, if the element's draggable<sup>p877</sup> content attribute has the state false<sup>p877</sup>, the draggable<sup>p878</sup> IDL attribute must return false.

Otherwise, the element's draggable<sup>p877</sup> content attribute has the state auto<sup>p877</sup>. If the element is an img<sup>p343</sup> element, an object<sup>p398</sup> element that represents<sup>p139</sup> an image, or an a<sup>p254</sup> element with an href<sup>p299</sup> content attribute, the draggable<sup>p878</sup> IDL attribute must return true; otherwise, the draggable<sup>p878</sup> IDL attribute must return false.

If the <u>draggable<sup>p878</sup></u> IDL attribute is set to the value false, the <u>draggable<sup>p877</sup></u> content attribute must be set to the literal value "false". If the <u>draggable<sup>p878</sup></u> IDL attribute is set to the value true, the <u>draggable<sup>p877</sup></u> content attribute must be set to the literal value "true".

## 6.11.8 Security risks in the drag-and-drop model §P87

User agents must not make the data added to the DataTransfer<sup>p865</sup> object during the dragstart<sup>p877</sup> event available to scripts until the drop<sup>p877</sup> event, because otherwise, if a user were to drag sensitive information from one document to a second document, crossing a hostile third document in the process, the hostile document could intercept the data.

For the same reason, user agents must consider a drop to be successful only if the user specifically ended the drag operation — if any scripts end the drag operation, it must be considered unsuccessful (canceled) and the  $drop^{p877}$  event must not be fired.

User agents should take care to not start drag-and-drop operations in response to script actions. For example, in a mouse-and-window environment, if a script moves a window while the user has their mouse button depressed, the UA would not consider that to start a drag. This is important because otherwise UAs could cause data to be dragged from sensitive sources and dropped into hostile documents without the user's consent.

User agents should filter potentially active (scripted) content (e.g. HTML) when it is dragged and when it is dropped, using a safelist of known-safe features. Similarly, <u>relative URLs</u> should be turned into absolute URLs to avoid references changing in unexpected ways. This specification does not specify how this is performed.

#### Example

Consider a hostile page providing some content and getting the user to select and drag and drop (or indeed, copy and paste) that content to a victim page's <u>contenteditable<sup>p846</sup></u> region. If the browser does not ensure that only safe content is dragged, potentially unsafe content such as scripts and event handlers in the selection, once dropped (or pasted) into the victim site, get the privileges of the victim site. This would thus enable a cross-site scripting attack.

## 6.12 The popover<sup>p878</sup> attribute §<sup>p87</sup>

All <u>HTML elements<sup>p45</sup></u> may have the **popover** content attribute set. When specified, the element won't be rendered until it becomes shown, at which point it will be rendered on top of other page content.

#### Example

The <u>popover</u><sup>p878</sup> attribute is a global attribute that allows authors flexibility to ensure popover functionality can be applied to elements with the most relevant semantics.

The following demonstrates how one might create a popover sub-navigation list of links, within the global navigation for a website.

```
<a href=...>All Products</a>
<button popovertarget=sub-nav>
<img src=down-arrow.png alt="Product pages">
</button>
<a href=...>Shirts</a>
<a href=...>Shoes</a>
<a href=...>Hats etc.</a>
```

When using <u>popover<sup>p878</sup></u> on elements without accessibility semantics, for instance the  $div^{p253}$  element, authors should use the appropriate ARIA attributes to ensure the popover is accessible.

## Example

The following shows the baseline markup to create a custom menu popover, where the first menuitem will receive keyboard focus when the popover is invoked due to the use of the autofocus attribute. Navigating the menuitems with arrow keys and activation behaviors would still need author scripting. Additional requirements for building custom menus widgets are defined in the <u>WAI-ARIA</u> specification.

```
<br/><button popovertarget=m>Actions</button></button role=menu id=m popover><br/><button role=menuitem tabindex=-1 autofocus>Edit</button><button role=menuitem tabindex=-1>Hide</button><button role=menuitem tabindex=-1>Delete</button></div>
```

A popover can be useful for rendering a status message, confirming the action performed by the user. The following demonstrates how one could reveal a popover in an output<sup>p580</sup> element.

```
<button id=submit>Submit</button>
<output><span popover=manual></span></output>
<script>
const sBtn = document.getElementById("submit");
const outSpan = document.querySelector("output [popover=manual]");
let successMessage;
let errorMessage;
 /* define logic for determining success of action
 and determining the appropriate success or error
 messages to use */
sBtn.addEventListener("click", ()=> {
 if ( success ) {
  outSpan.textContent = successMessage;
 }
 else {
  outSpan.textContent = errorMessage;
 }
 outSpan.showPopover();
 setTimeout(function () {
  outSpan.hidePopover();
 }, 10000);
 });
```

### Note

Inserting a popover element into an <u>output<sup>p580</sup></u> element will generally cause screen readers to announce the content when it becomes visible. Depending on the complexity or frequency of the content, this could be either useful or annoying to users of these assistive technologies. Keep this in mind when using the <u>output<sup>p580</sup></u> element or other ARIA live regions to ensure the best user experience.

The <u>popover<sup>p878</sup></u> attribute is an <u>enumerated attribute<sup>p74</sup></u> with the following keywords and states:

Keyword	State	Brief description
auto	auto	Closes other popovers when opened; has light dismiss <sup>p888</sup> and responds to close requests <sup>p856</sup> .
(the empty string)		
manual	manual	Does not close other popovers; does not light dismiss <sup>p888</sup> or respond to <u>close requests<sup>p856</sup></u> .

The attribute's *missing value default<sup>p74</sup>*is the**no popover**state, and its*invalid value default<sup><math>p74</sup></sup>*is the manual<sup><math>p880</sup></sup> state.</sup></sup></sup>

The **popover** IDL attribute must reflect<sup>p102</sup> the popover<sup>p878</sup></sup> attribute, limited to only known values<sup><math>p103</sup>.</sup>

Every <u>HTML element<sup>p45</sup></u> has a **popover visibility state**, initially <u>hidden<sup>p880</sup></u>, with these potential values:

- hidden
- showing

The <u>Document<sup>p128</sup></u> has a **popover pointerdown target**, which is an <u>HTML element<sup>p45</sup></u> or null, initially null.

Every <u>HTML element<sup>p45</sup></u> has a **popover invoker**, which is an <u>HTML element<sup>p45</sup></u> or null, initially set to null.

Every <u>HTML element<sup>p45</sup></u> has a **popover showing or hiding**, which is a boolean, initially set to false.

Every <u>HTML element<sup>p45</sup></u> popover toggle task tracker, which is a toggle task tracker<sup>p827</sup> or null, initially null.

Every <u>HTML element<sup>p45</sup></u> has a **popover close watcher**, which is a <u>close watcher<sup>p857</sup></u> or null, initially null.

The following attribute change steps, given element, localName, oldValue, value, and namespace, are used for all HTML elements<sup>p45</sup>:

- 1. If *namespace* is not null, then return.
- 2. If *localName* is not popover<sup>p878</sup>, then return.
- If element's popover visibility state<sup>p880</sup> is in the showing state<sup>p880</sup> and oldValue and value are in different states<sup>p878</sup>, then run the hide popover algorithm<sup>p882</sup> given element, true, true, and false.

### For web developers (non-normative)

## element.<u>showPopover<sup>p880</sup></u>()

Shows the popover *element* by adding it to the top layer. If *element*'s <u>popover<sup>p878</sup></u> attribute is in the <u>auto<sup>p880</sup></u> state, then this will also close all other <u>auto<sup>p880</sup></u> popovers unless they are an ancestor of *element* according to the <u>topmost popover ancestor<sup>p884</sup></u> algorithm.

#### element.<u>hidePopover<sup>p882</sup>(</u>)

Hides the popover *element* by removing it from the top layer and applying display: none to it.

#### element.togglePopover<sup>p883</sup>()

If the popover *element* is not showing, then this method shows it. Otherwise, this method hides it. This method returns true if the popover is open after calling it, otherwise false.

The **showPopover()** method steps are to run <u>show popover<sup>p880</sup></u> given <u>this</u>, true, and null.

To **show popover**, given an <u>HTML element<sup>p45</sup></u> element, a boolean *throwExceptions*, and an <u>HTML element<sup>p45</sup></u> or null *invoker*:

- 1. If the result of running <u>check popover validity page</u> given element, false, throwExceptions, and null is false, then return.
- 2. Let document be element's node document.
- 3. Assert: element's popover invoker<sup>p880</sup> is null.
- 4. Assert: element is not in document's top layer.
- 5. Let *nestedShow* be *element*'s <u>popover showing or hiding</u><sup>p880</sup>.
- 6. Set *element*'s popover showing or hiding <sup>p880</sup> to true.
- 7. Let *cleanupShowingFlag* be the following steps:
  - 1. If *nestedShow* is false, then set *element*'s <u>popover showing or hiding</u><sup>p880</sup> to false.
- If the result of firing an event named beforetoggle<sup>p1451</sup>, using ToggleEvent<sup>p827</sup>, with the cancelable attribute initialized to true, the <u>oldState<sup>p827</sup></u> attribute initialized to "closed", and the <u>newState<sup>p827</sup></u> attribute initialized to "open" at *element* is false, then run *cleanupShowingFlag* and return.
- 9. If the result of running <u>check popover validity</u><sup>p886</sup> given *element*, false, *throwExceptions*, and *document* is false, then run *cleanupShowingFlag* and return.

#### Note

<u>Check popover validity  $p^{p886}$ </u> is called again because firing the <u>beforetoggle  $p^{1451}$ </u> event could have disconnected this element or changed its <u>popover  $p^{878}$ </u> attribute.

- 10. Let *shouldRestoreFocus* be false.
- 11. If *element*'s <u>popover<sup>p878</sup></u> attribute is in the <u>auto<sup>p880</sup></u> state, then:
  - 1. Let *originalType* be the value of *element*'s <u>popover<sup>p878</sup></u> attribute.
  - 2. Let ancestor be the result of running the topmost popover ancestor page algorithm given element, invoker, and true.
  - 3. If ancestor is null, then set ancestor to document.
  - 4. Run hide all popovers until p883 given ancestor, false, and not nestedShow.
  - 5. If *originalType* is not equal to the value of *element*'s <u>popover<sup>p878</sup></u> attribute, then throw a <u>"InvalidStateError"</u> <u>DOMException</u>.
  - 6. If the result of running <u>check popover validity</u> given *element*, false, *throwExceptions*, and *document* is false, then run *cleanupShowingFlag* and return.

#### Note

<u>Check popover validity<sup>p886</sup></u> is called again because running <u>hide all popovers until<sup>p883</sup></u> above could have fired the <u>beforetoggle<sup>p1451</sup></u> event, and an event handler could have disconnected this element or changed its <u>popover<sup>p878</sup></u> attribute.

7. If the result of running topmost auto popover<sup>p885</sup> on *document* is null, then set *shouldRestoreFocus* to true.

### Note

This ensures that focus is returned to the previously-focused element only for the first popover in a stack.

- Set *element*'s <u>popover close watcher<sup>p880</sup></u> to the result of <u>establishing a close watcher<sup>p858</sup></u> given *element*'s <u>relevant</u> <u>global object<sup>p1071</sup></u>, with:
  - *cancelAction*<sup>p858</sup> being to return true.
  - <u>closeAction<sup>p858</sup></u> being to <u>hide a popover<sup>p882</sup></u> given*element*, true, true, and false.</u></sup></u></sup>
- 12. Set *element*'s previously focused element<sup>p647</sup> to null.
- 13. Let originallyFocusedElement be document's focused area of the document<sup>p830</sup>'s DOM anchor<sup>p829</sup>.
- 14. Add an element to the top layer given element.
- 15. Set *element*'s popover visibility state<sup>p880</sup> to showing<sup>p880</sup>.

- 16. Set *element*'s popover invoker<sup>p880</sup> to invoker.
- 17. Run the popover focusing steps<sup>p885</sup> given *element*.
- If shouldRestoreFocus is true and element's popover<sup>p878</sup> attribute is not in the <u>no popover<sup>p880</sup></u> state, then set element's previously focused element<sup>p647</sup> to originallyFocusedElement.
- 19. Queue a popover toggle event task p882 given element, "closed", and "open".
- 20. Run *cleanupShowingFlag*.

To queue a popover toggle event task given an element element, a string oldState, and a string newState:

- 1. If *element*'s <u>popover toggle task tracker<sup>p880</sup></u> is not null, then:
  - 1. Set oldState to element's popover toggle task tracker<sup>p880</sup>'s old state<sup>p827</sup>.
  - 2. Remove *element*'s popover toggle task tracker<sup>p880</sup>'s task<sup>p827</sup> from its task queue<sup>p1105</sup>.
  - 3. Set *element*'s popover toggle task tracker<sup>p880</sup> to null.
- 2. <u>Queue an element task plin</u> given the <u>DOM manipulation task source plin</u> and *element* to run the following steps:
  - Fire an event named toggle<sup>p1452</sup> at element, using ToggleEvent<sup>p827</sup>, with the oldState<sup>p827</sup> attribute initialized to oldState and the newState<sup>p827</sup> attribute initialized to newState.
  - 2. Set *element*'s popover toggle task tracker<sup>p880</sup> to null.
- Set *element*'s <u>popover toggle task tracker<sup>p880</sup></u> to a struct with <u>task<sup>p827</sup></u> set to the just-queued <u>task<sup>p1105</sup></u> and <u>old state<sup>p827</sup></u> set to *oldState*.

The **hidePopover()** method steps are:

1. Run the hide popover algorithm<sup>p882</sup> given this, true, true, and true.

To **hide a popover** given an <u>HTML element<sup>P45</sup></u> element, a boolean *focusPreviousElement*, a boolean *fireEvents*, and a boolean *throwExceptions*:

- 1. If the result of running <u>check popover validity</u><sup>p886</sup> given *element*, true, *throwExceptions*, and null is false, then return.
- 2. Let *document* be *element*'s <u>node document</u>.
- 3. Let *nestedHide* be *element*'s <u>popover showing or hiding</u><sup>p880</sup>.
- 4. Set *element*'s <u>popover showing or hiding</u><sup>p880</sup> to true.
- 5. If *nestedHide* is true, then set *fireEvents* to false.
- 6. Let *cleanupSteps* be the following steps:
  - 1. If *nestedHide* is false, then set *element*'s popover showing or hiding <sup>p880</sup> to false.
  - 2. If *element*'s popover close watcher<sup>p880</sup> is not null, then:
    - 1. Destroy<sup>p859</sup> element's popover close watcher<sup>p880</sup>.
    - 2. Set *element*'s popover close watcher<sup>p880</sup> to null.
- 7. If *element*'s **popover**<sup>p878</sup> attribute is in the **auto**<sup>p880</sup> state, then:
  - 1. Run hide all popovers until<sup>p883</sup> given element, focusPreviousElement, and fireEvents.
  - 2. If the result of running <u>check popover validity</u> given *element*, true, and *throwExceptions* is false, then run *cleanupSteps* and return.

Note

<u>Check popover validity<sup>p886</sup></u> is called again because running <u>hide all popovers until<sup>p883</sup></u> could have disconnected element or changed its <u>popover<sup>p878</sup></u> attribute.

8. Let autoPopoverListContainsElement be true if document's showing auto popover list<sup>p886</sup>'s last item is element, otherwise

false.

- 9. Set *element*'s popover invoker<sup>p880</sup> to null.
- 10. If *fireEvents* is true:
  - Fire an event named beforetoggle<sup>p1451</sup>, using ToggleEvent<sup>p827</sup>, with the oldState<sup>p827</sup> attribute initialized to "open" and the newState<sup>p827</sup> attribute initialized to "closed" at *element*.
  - If autoPopoverListContainsElement is true and document's showing auto popover list<sup>p886</sup>'s last item is not element, then run hide all popovers until<sup>p883</sup> given element, focusPreviousElement, and false.
  - 3. If the result of running <u>check popover validity</u> given *element*, true, *throwExceptions*, and null is false, then run *cleanupSteps* and return.

Note

<u>Check popover validity<sup>p886</sup></u> is called again because firing the <u>beforetoggle<sup>p1451</sup></u> event could have disconnected element or changed its <u>popover<sup>p878</sup></u> attribute.

- 4. <u>Request an element to be removed from the top layer</u> given *element*.
- 11. Otherwise, <u>remove an element from the top layer immediately</u> given *element*.
- 12. Set *element*'s popover visibility state<sup>p880</sup> to hidden<sup>p880</sup>.
- 13. If *fireEvents* is true, then <u>queue a popover toggle event task</u> given *element*, "open", and "closed".
- 14. Let previouslyFocusedElement be element's previously focused element<sup>p647</sup>.
- 15. If *previouslyFocusedElement* is not null, then:
  - 1. Set *element*'s <u>previously focused element</u><sup>p647</sup> to null.
  - If focusPreviousElement is true and document's focused area of the document<sup>p830</sup>'s DOM anchor<sup>p829</sup> is a shadowincluding inclusive descendant of element, then run the focusing steps<sup>p836</sup> for previouslyFocusedElement; the viewport should not be scrolled by doing this step.
- 16. Run cleanupSteps.

The **togglePopover**(*force*) method steps are:

- If this's popover visibility state<sup>p880</sup> is showing<sup>p880</sup>, and *force* is not present or false, then run the <u>hide popover algorithm<sup>p882</sup></u> given this, true, true, and true.
- 2. Otherwise, if *force* is not present or true, then run <u>show popover</u><sup>p880</sup> given <u>this</u> true, and null.
- 3. Otherwise:
  - 1. Let *expectedToBeShowing* be true if <u>this</u>'s <u>popover visibility state</u><sup>p880</sup> is <u>showing</u><sup>p880</sup>; otherwise false.
  - 2. Run <u>check popover validity</u><sup>p886</sup> given *expectedToBeShowing*, true, and null.
- 4. Return true if <u>this</u>'s <u>popover visibility state</u><sup>p880</sup> is <u>showing</u><sup>p880</sup>; otherwise false.

To **hide all popovers until**, given an HTML element<sup>p45</sup> or Document<sup>p128</sup> endpoint, a boolean focusPreviousElement, and a boolean fireEvents:

- 1. If *endpoint* is an <u>HTML element<sup>p45</sup></u> and *endpoint* is not in the <u>popover showing state<sup>p880</sup></u>, then return.
- 2. Let *document* be *endpoint*'s <u>node document</u>.
- 3. Let *closeAllOpenPopovers* be an algorithm which performs the following steps:
  - 1. Let *popover* be *document*'s topmost auto popover<sup>p885</sup>.
  - 2. While *popover* is not null:
    - 1. Run the hide popover algorithm<sup>p882</sup> given popover, focusPreviousElement, fireEvents, and false.
    - 2. Set popover to document's topmost auto popover<sup>p885</sup>.

- 4. If *endpoint* is a <u>Document<sup>p128</sup></u>, then run *closeAllOpenPopovers* and return.
- 5. Assert: endpoint's popover<sup>p878</sup> attribute is in the <u>auto<sup>p880</sup></u> state.
- 6. Let *repeatingHide* be false.
- 7. Perform the following steps at least once:
  - 1. Let *lastToHide* be null.
  - 2. Let *foundEndpoint* be false.
  - 3. For each *popover* of *document*'s <u>showing auto popover list<sup>p886</sup></u>:
    - 1. If *popover* is *endpoint*, then set *foundEndpoint* to true.
    - 2. Otherwise, if *foundEndpoint* is true, then set *lastToHide* to *popover* and <u>break</u>.
  - 4. If *foundEndpoint* is false, then run *closeAllOpenPopovers* and return.
  - 5. While *lastToHide* is not null and *lastToHide*'s <u>popover visibility state</u><sup>p880</sup> is <u>showing</u><sup>p880</sup> and *document*'s <u>showing auto</u> <u>popover list</u><sup>p886</sup> is not empty:
    - 1. Run the <u>hide popover algorithm<sup>p882</sup></u> given *document*'s <u>showing auto popover list<sup>p886</sup></u>'s last element, *focusPreviousElement, fireEvents*, and false.
  - Set repeatingHide to true if document's showing auto popover list<sup>p886</sup> contains endpoint and document's showing auto popover list<sup>p886</sup>'s last element is not endpoint, otherwise false.
  - 7. If *repeatingHide* is true, then set *fireEvents* to false.

and keep performing them while repeatingHide is true.

## Note

The <u>hide all popovers until algorithm</u><sup>p883</sup> is used in several cases to hide all popovers that don't stay open when something happens. For example, during light-dismiss of a popover, this algorithm ensures that we close only the popovers that aren't related to the node clicked by the user.

To find the **topmost popover ancestor**, given a <u>Node</u> *newPopoverOrTopLayerElement*, an <u>HTML element<sup>p45</sup></u> or null *invoker*, and a boolean *isPopover*, perform the following steps. They return an <u>HTML element<sup>p45</sup></u> or null.

#### Note

The topmost popover ancestor<sup>p884</sup> algorithm will return the topmost (latest in the showing auto popover list<sup>p886</sup>) ancestor popover for the provided popover or top layer element. Popovers can be related to each other in several ways, creating a tree of popovers. There are two paths through which one popover (call it the "child" popover) can have a topmost ancestor popover (call it the "parent" popover):

- 1. The popovers are nested within each other in the node tree. In this case, the descendant popover is the "child" and its topmost ancestor popover is the "parent".
- 2. An invoking element (e.g., a <u>button<sup>p561</sup></u>) has a <u>popovertarget<sup>p886</sup></u> attribute pointing to a popover. In this case, the popover is the "child", and the popover subtree the invoking element is in is the "parent". The invoker has to be in a popover and reference an open popover.

In each of the relationships formed above, the parent popover has to be strictly earlier in the <u>showing auto popover list<sup>p886</sup></u> than the child popover, or it does not form a valid ancestral relationship. This eliminates non-showing popovers and self-pointers (e.g., a popover containing an invoking element that points back to the containing popover), and it allows for the construction of a wellformed tree from the (possibly cyclic) graph of connections. Only <u>auto<sup>p880</sup></u> popovers are considered.

If the provided element is a top layer element such as a <u>dialog<sup>p642</sup></u> which is not showing as a popover, then <u>topmost popover</u> <u>ancestor<sup>p884</sup></u> will only look in the node tree to find the first popover.

- 1. If isPopover is true:
  - 1. Assert: newPopoverOrTopLayerElement is an HTML element<sup>p45</sup>.

- Assert: newPopoverOrTopLayerElement's popover<sup>p878</sup> attribute is not in the no popover state<sup>p880</sup> or the manual<sup>p880</sup> state.
- 3. Assert: newPopoverOrTopLayerElement's popover visibility state<sup>p880</sup> is not in the popover showing state<sup>p880</sup>.
- 2. Otherwise:
  - 1. Assert: invoker is null.
- 3. Let *popoverPositions* be an empty ordered map.
- 4. Let index be 0.
- 5. Let *document* be *newPopoverOrTopLayerElement*'s <u>node document</u>.
- 6. For each *popover* of *document*'s <u>showing auto popover list<sup>p886</sup></u>:
  - 1. <u>Set</u> popoverPositions[popover] to index.
  - 2. Increment *index* by 1.
- 7. If *isPopover* is true, then <u>set</u> *popoverPositions*[*newPopoverOrTopLayerElement*] to *index*.
- 8. Increment *index* by 1.
- 9. Let topmostPopoverAncestor be null.
- 10. Let *checkAncestor* be an algorithm which performs the following steps given *candidate*:
  - 1. If candidate is null, then return.
  - 2. Let *candidateAncestor* be the result of running <u>nearest inclusive open popover</u><sup>p885</sup> given *candidate*.
  - 3. If candidateAncestor is null, then return.
  - 4. Let candidatePosition be popoverPositions[candidateAncestor].
  - 5. If topmostPopoverAncestor is null or popoverPositions[topmostPopoverAncestor] is less than candidatePosition, then set topmostPopoverAncestor to candidateAncestor.
- 11. Run checkAncestor given newPopoverOrTopLayerElement's parent node within the flat tree.
- 12. Run checkAncestor given invoker.
- 13. Return topmostPopoverAncestor.

To find the **nearest inclusive open popover** given a <u>Node</u> *node*, perform the following steps. They return an <u>HTML element<sup>P45</sup></u> or null.

- 1. Let *currentNode* be *node*.
- 2. While *currentNode* is not null:
  - If currentNode's popover <sup>p878</sup> attribute is in the <u>auto <sup>p880</sup></u> state and currentNode's popover visibility state <sup>p880</sup> is showing <sup>p880</sup>, then return currentNode.
  - 2. Set currentNode to currentNode's parent in the flat tree.
- 3. Return null.

To **find the topmost auto popover** given a <u>Document</u><sup>p128</sup> *document*, perform the following steps. They return an <u>HTML element</u><sup>p45</sup> or null.

- 1. If *document*'s <u>showing auto popover list<sup>p886</sup></u> is not empty, then return *document*'s <u>showing auto popover list<sup>p886</sup></u>'s last element.
- 2. Return null.

To perform the **popover focusing steps** for an <u>HTML element<sup>p45</sup></u> subject:

- 1. If subject is a dialog  $p^{642}$  element, then run the dialog focusing steps  $p^{645}$  given subject and return.
- 2. If subject has the autofocus <sup>p842</sup> attribute, then let control be subject.
- 3. Otherwise, let *control* be the <u>autofocus delegate<sup>p835</sup></u> for *subject* given "other".
- 4. If *control* is null, then return.
- 5. Run the focusing steps  $p^{836}$  given control.
- Let topDocument be the active document<sup>p987</sup> of control's node document's browsing context<sup>p988</sup>'s top-level browsing context<sup>p990</sup>.
- 7. If *control*'s <u>node document</u>'s <u>origin</u> is not the <u>same<sup>p891</sup></u> as the <u>origin</u> of *topDocument*, then return.
- 8. Empty topDocument's autofocus candidates<sup>p842</sup>.
- 9. Set *topDocument*'s <u>autofocus processed flag</u><sup>p842</sup> to true.

To **check popover validity** for an <u>HTML element<sup>p45</sup></u> *element* given a boolean *expectedToBeShowing*, a boolean *throwExceptions*, and a <u>Document</u><sup>p128</sup> or null *expectedDocument* perform the following steps. They throw an exception or return a boolean.

- 1. If *element*'s <u>popover<sup>p878</sup></u> attribute is in the <u>no popover<sup>p880</sup></u> state, then:
  - 1. If *throwExceptions* is true, then throw a <u>"NotSupportedError" DOMException</u>.
  - 2. Return false.
- 2. If any of the following are true:
  - expectedToBeShowing is true and element's popover visibility state<sup>p880</sup> is not showing<sup>p880</sup>; or
  - expectedToBeShowing is false and element's popover visibility state<sup>p880</sup> is not hidden<sup>p880</sup>,

then return false.

- 3. If any of the following are true:
  - *element* is not <u>connected</u>;
  - expectedDocument is not null and element's node\_document is not expectedDocument;
  - element is a dialog<sup>p642</sup> element and its is modal<sup>p647</sup> flag is set to true; or
  - element's fullscreen flag is set,

then:

- 1. If throwExceptions is true, then throw a "InvalidStateError" DOMException.
- 2. Return false.
- 4. Return true.

To get the **showing auto popover list** for a **Document**<sup>p128</sup> *document*:

- 1. Let *popovers* be « ».
- 2. For each Element in document's top layer: if element's popover pare attribute is in the auto state pare and element's popover visibility state pare is showing pare, then append element to popovers.
- 3. Return popovers.

## 6.12.1 The popover target attributes §P88

Buttons<sup>p510</sup> may have the following content attributes:

popovertarget

#### popovertargetaction

If specified, the <u>popovertarget<sup>p886</sup></u> attribute value must be the <u>ID</u> of an element with a <u>popover<sup>p878</sup></u> attribute in the same <u>tree</u> as the <u>button<sup>p510</sup></u> with the <u>popovertarget<sup>p886</sup></u> attribute.

The popovertargetaction<sup>p887</sup> attribute is an <u>enumerated attribute<sup>p74</sup></u> with the following keywords and states:

Keyword	State	Brief description	
toggle	toggle	Shows or hides the targeted popover element.	
show	show	Shows the targeted popover element.	
hide	hide	Hides the targeted popover element.	

The attribute's missing value default<sup>p74</sup> and invalid value default<sup>p74</sup> are both the toggle<sup>p887</sup> state.

### Note

Whenever possible ensure the popover element is placed immediately after its triggering element in the DOM. Doing so will help ensure that the popover is exposed in a logical programmatic reading order for users of assistive technology, such as screen readers.

### Example

The following shows how the <u>popovertarget<sup>p886</sup></u> attribute in combination with the <u>popovertargetaction<sup>p887</sup></u> attribute can be used to show and close a popover:

```
<button popovertarget="foo" popovertargetaction="show">
Show a popover
</button>
<article popover="auto" id="foo">
This is a popover article!
<button popovertarget="foo" popovertargetaction="hide">Close</button>
</article>
```

If a <u>popovertargetaction<sup>p887</sup></u> attribute is not specified, the default action will be to toggle the associated popover. The following shows how only specifying the <u>popovertarget<sup>p886</sup></u> attribute on its invoking button can toggle a manual popover between its opened and closed states. A manual popover will not respond to <u>light dismiss<sup>p888</sup></u> or <u>close requests<sup>p856</sup></u>:

```
<input type="button" popovertarget="foo" value="Toggle the popover">
<div popover=manual id="foo">
This is a popover!
</div>
```

DOM interface<sup>p145</sup>:

```
Interface mixin PopoverInvokerElement {
    [CEReactions] attribute Element? popoverTargetElement;
    [CEReactions] attribute DOMString popoverTargetAction;
};
```

The **popoverTargetElement** IDL attribute must reflect<sup>p102</sup> the popovertarget <sup>p886</sup> attribute.

The popoverTargetAction IDL attribute must reflect<sup>p102</sup> the popovertargetaction<sup>p887</sup> attribute, limited to only known values<sup>p103</sup>.

To run the **popover target attribute activation behavior** given a **Node** node:

- 1. Let *popover* be *node*'s <u>popover target element</u><sup>p888</sup>.
- 2. If *popover* is null, then return.
- If node's popovertargetaction<sup>p887</sup> attribute is in the show <sup>p887</sup> state and popover's popover visibility state <sup>p880</sup> is showing <sup>p880</sup>, then return.

- If node's popovertargetaction<sup>p887</sup> attribute is in the <u>hide<sup>p887</sup></u> state and popover's popover visibility state<sup>p880</sup> is <u>hidden<sup>p880</sup></u>, then return.
- 5. If *popover*'s <u>popover visibility state<sup>p880</sup></u> is <u>showing<sup>p880</sup></u>, then run the <u>hide popover algorithm<sup>p882</sup></u> given *popover*, true, true, and false.
- 6. Otherwise, if *popover*'s <u>popover visibility state</u><sup>p880</sup> is <u>hidden</u><sup>p880</sup> and the result of running <u>check popover validity</u><sup>p886</sup> given *popover*, false, false, and null is true, then run <u>show popover</u><sup>p880</sup> given *popover*, false, and *node*.

To get the **popover target element** given a <u>Node</u> node, perform the following steps. They return an <u>HTML element<sup>p45</sup></u> or null.

- 1. If *node* is not a <u>button<sup>p510</sup></u>, then return null.</u></sup>
- 2. If *node* is disabled  $p^{597}$ , then return null.
- 3. If node has a form owner<sup>p593</sup> and node is a submit button<sup>p510</sup>, then return null.
- 4. Let *popoverElement* be the result of running *node*'s <u>get the popovertarget-associated element</u><sup>p107</sup>.
- 5. If *popoverElement* is null, then return null.
- 6. If *popoverElement*'s <u>popover</u><sup>p878</sup> attribute is in the <u>no popover</u><sup>p880</sup> state, then return null.
- 7. Return popoverElement.

## 6.12.2 Popover light dismiss § P88

## Note

"Light dismiss" means that clicking outside of a popover whose popover<sup>p878</sup> attribute is in the <u>auto<sup>p880</sup></u> state will close the popover. This is in addition to how such popovers respond to <u>close requests<sup>p856</sup></u>.

### To **light dismiss open popovers**, given an **Event** event:

- 1. Assert: event's isTrusted attribute is true.
- 2. Let *target* be *event*'s target.
- 3. Let *document* be *target*'s <u>node document</u>.
- 4. Let *topmostPopover* be the result of running <u>topmost auto popover</u><sup>p885</sup> given *document*.
- 5. If *topmostPopover* is null, then return.
- 6. If event is a <u>PointerEvent</u> and event's <u>type</u> is "<u>pointerdown</u>", then: set *document*'s <u>popover pointerdown target</u><sup>p880</sup> to the result of running <u>topmost clicked popover</u><sup>p888</sup> given *target*.
- 7. If event is a <u>PointerEvent</u> and event's <u>type</u> is "<u>pointerup</u>", then:
  - 1. Let *ancestor* be the result of running <u>topmost clicked popover</u><sup>p888</sup> given *target*.
  - 2. Let sameTarget be true if ancestor is document's popover pointerdown target<sup>p880</sup>.
  - 3. Set *document*'s <u>popover pointerdown target</u><sup>p880</sup> to null.
  - 4. If ancestor is null, then set ancestor to document.
  - 5. If *sameTarget* is true, then run <u>hide all popovers until P883</u> given *ancestor*, false, and true.

Light dismiss open popovers<sup>p888</sup> will be called by the <u>Pointer Events spec</u> when the user clicks or touches anywhere on the page.

#### To find the **topmost clicked popover**, given a <u>Node</u> node:

- 1. Let *clickedPopover* be the result of running <u>nearest inclusive open popover</u><sup>p885</sup> given *node*.
- 2. Let *invokerPopover* be the result of running <u>nearest inclusive target popover for invoker</u><sup>p889</sup> given *node*.

- 3. Let *getStackPosition* be an algorithm which performs the following steps given an <u>HTML element<sup>p45</sup></u> *popover*:
  - 1. Let *popoverList* be *popover*'s <u>node document</u>'s <u>showing auto popover list</u><sup>p886</sup>.
  - 2. If *popover* is in *popoverList*, then return the index of *popover* in *popoverList* + 1.
  - 3. Return 0.
- 4. If the result of running *getStackPosition* given *clickedPopover* is greater than the result of running *getStackPosition* given *invokerPopover*, then return *clickedPopover*.
- 5. Return invokerPopover.

#### To find the **nearest inclusive target popover for invoker** given a <u>Node</u> *node*:

- 1. Let *currentNode* be *node*.
- 2. While *currentNode* is not null:
  - 1. Let *targetPopover* be *currentNode*'s <u>popover target element</u><sup>p888</sup>.
  - 2. If *targetPopover* is not null and *targetPopover*'s <u>popover</u><sup>p878</sup> attribute is in the <u>auto</u><sup>p880</sup> state and *targetPopover*'s <u>popover visibility state</u><sup>p880</sup> is <u>showing</u><sup>p880</sup>, then return *targetPopover*.
  - 3. Set *currentNode* to *currentNode*'s ancestor in the <u>flat tree</u>.

# 7 Loading web pages §<sup>p89</sup>

This section describes features that apply most directly to web browsers. Having said that, except where specified otherwise, the requirements defined in this section *do* apply to all user agents, whether they are web browsers or not.

## 7.1 Supporting concepts § P89

## 7.1.1 Origins §p89

Origins are the fundamental currency of the web's security model. Two actors in the web platform that share an origin are assumed to trust each other and to have the same authority. Actors with differing origins are considered potentially hostile versus each other, and are isolated from each other to varying degrees.

#### Example

For example, if Example Bank's web site, hosted at bank.example.com, tries to examine the DOM of Example Charity's web site, hosted at charity.example.org, a <u>"SecurityError" DOMException</u> will be raised.

#### An **origin** is one of the following:

#### An opaque origin

An internal value, with no serialization it can be recreated from (it is serialized as "null" per serialization of an origin<sup>p890</sup>), for which the only meaningful operation is testing for equality.

#### A tuple origin

A <u>tuple<sup>p890</sup></u> consists of:

- A scheme (an ASCII string).
- A host (a host).
- A **port** (null or a 16-bit unsigned integer).
- A domain (null or a domain). Null unless stated otherwise.

### Note

<u>Origins<sup>p890</sup></u> can be shared, e.g., among multiple <u>Document<sup>p128</sup></u> objects. Furthermore, <u>origins<sup>p890</sup></u> are generally immutable. Only the <u>domain<sup>p890</sup></u> of a <u>tuple origin<sup>p890</sup></u> can be changed, and only through the <u>document.domain<sup>p893</sup></u> API.

The **effective domain** of an <u>origin</u>  $p^{890}$  origin is computed as follows:

- 1. If *origin* is an <u>opaque origin</u><sup>p890</sup>, then return null.
- 2. If origin's domain<sup>p890</sup> is non-null, then return origin's domain<sup>p890</sup>.
- 3. Return *origin*'s host<sup>p890</sup>.

The **serialization of an origin** is the string obtained by applying the following algorithm to the given origin<sup>890</sup> origin:

- 1. If origin is an opaque origin<sup>p890</sup>, then return "null".
- 2. Otherwise, let *result* be *origin*'s scheme<sup>p890</sup>.
- 3. Append "://" to *result*.
- 4. Append *origin*'s <u>host<sup>p890</sup></u>, <u>serialized</u>, to *result*.
- 5. If origin's port<sup>p890</sup> is non-null, append a U+003A COLON character (:), and origin's port<sup>p890</sup>, serialized, to result.
- 6. Return result.

The serialization<sup>p890</sup> of ("https", "xn--maraa-rta.example", null, null) is "https://xn--maraa-rta.example".

#### Note

There used to also be a Unicode serialization of an origin. However, it was never widely adopted.

Two origins  $P^{890}$ , A and B, are said to be **same origin** if the following algorithm returns true:

- 1. If A and B are the same <u>opaque origin<sup>p890</sup></u>, then return true.
- 2. If A and B are both tuple origins<sup>p890</sup> and their schemes<sup>p890</sup>, hosts<sup>p890</sup>, and port<sup>p890</sup> are identical, then return true.
- 3. Return false.

Two origins<sup>pago</sup>, A and B, are said to be **same origin-domain** if the following algorithm returns true:

- 1. If A and B are the same <u>opaque origin<sup>p890</sup></u>, then return true.
- 2. If A and B are both <u>tuple origins  $P^{890}$ </u>, run these substeps:
  - 1. If A and B's schemes<sup>p890</sup> are identical, and their domains<sup>p890</sup> are identical and non-null, then return true.
  - 2. Otherwise, if A and B are same origin<sup>p891</sup> and their domains<sup>p890</sup> are identical and null, then return true.
- 3. Return false.

#### Example

Α	В	same origin <sup>p891</sup>	same origin-domain <sup>p891</sup>
("https", "example.org", null, null)	("https", "example.org", null, null)	С.	Ø
("https", "example.org", 314, null)	("https", "example.org", 420, null)	×	×
("https", "example.org", 314, "example.org")	("https", "example.org", 420, "example.org")	×	Ø
("https", "example.org", null, null)	("https", "example.org", null, "example.org")	V	×
("https", "example.org", null, "example.org")	("http", "example.org", null, "example.org")	×	×

## 7.1.1.1 Sites §<sup>p89</sup>

A scheme-and-host is a tuple of a scheme (an ASCII string) and a host (a host).

A **site** is an <u>opaque origin<sup>p890</sup></u> or a <u>scheme-and-host<sup>p891</sup></u>.

To **obtain a site**, given an origin *origin*, run these steps:

- 1. If *origin* is an <u>opaque origin</u><sup>p890</sup>, then return *origin*.
- 2. If origin's host<sup>p890</sup>'s registrable domain is null, then return (origin's scheme<sup>p890</sup>, origin's host<sup>p890</sup>).
- 3. Return (*origin*'s <u>scheme<sup>p890</sup></u>, *origin*'s <u>host<sup>p890</sup></u>'s <u>registrable domain</u>).

Two sites<sup>p891</sup>, A and B, are said to be **same site** if the following algorithm returns true:

- 1. If A and B are the same <u>opaque origin  $P^{890}$ </u>, the return true.
- 2. If A or B is an <u>opaque origin  $P^{890}$ </u>, then return false.
- 3. If A's and B's <u>scheme<sup>p891</sup></u> values are different, then return false.
- 4. If A's and B's  $host^{p891}$  values are not equal, then return false.
- 5. Return true.

The serialization of a site is the string obtained by applying the following algorithm to the given site<sup>p891</sup> site:

- 1. If *site* is an <u>opaque origin<sup>p890</sup></u>, then return "null".
- 2. Let result be site[0].
- 3. Append "://" to result.
- 4. Append *site*[1], <u>serialized</u>, to *result*.
- 5. Return result.

#### **∆Warning**!

It needs to be clear from context that the serialized value is a site, not an origin, as there is not necessarily a syntactic difference between the two. For example, the origin ("https", "shop.example", null, null) and the site ("https", "shop.example") have the same serialization: "https://shop.example".

Two origins page, A and B, are said to be schemelessly same site if the following algorithm returns true:

- 1. If A and B are the same opaque origin  $P^{890}$ , then return true.
- 2. If A and B are both <u>tuple origins  $P^{890}$ </u>, then:
  - 1. Let *hostA* be A's  $host^{p890}$ , and let *hostB* be B's  $host^{p890}$ .
  - 2. If hostA equals hostB and hostA's registrable domain is null, then return true.
  - 3. If hostA's registrable domain equals hostB's registrable domain and is non-null, then return true.
- 3. Return false.

Two origins  $P^{890}$ , A and B, are said to be **same site** if the following algorithm returns true:

- 1. Let site A be the result of obtaining a site  $p^{891}$  given A.
- 2. Let *siteB* be the result of <u>obtaining a site<sup>p891</sup></u> given *B*.
- 3. If *siteA* is <u>same site<sup>p891</sup></u> with *siteB*, then return true.
- 4. Return false.

### Note

Unlike the same origin<sup>p891</sup> and same origin-domain<sup>p891</sup> concepts, for schemelessly same site<sup>p892</sup> and same site<sup>p892</sup>, the port<sup>p890</sup> and domain<sup>p890</sup> components are ignored.

#### <sup>▲</sup>Warning!

For the reasons <u>explained in URL</u>, the <u>same site<sup>p892</sup></u> and <u>schemelessly same site<sup>p892</sup></u> concepts should be avoided when possible, in favor of <u>same origin<sup>p891</sup></u> checks.

### Example

Given that wildlife.museum, museum, and com are public suffixes and that example.com is not:

А	В	schemelessly same site <sup>p892</sup>	same site <sup>p892</sup>
("https", "example.com")	("https", "sub.example.com")	V	S.
("https", "example.com")	("https", "sub.other.example.com")	Ø	S.
("https", "example.com")	("http", "non-secure.example.com")	V	×
("https", "r.wildlife.museum")	("https", "sub.r.wildlife.museum")	Ø	м.
("https", "r.wildlife.museum")	("https", "sub.other.r.wildlife.museum")	Ø	м.
("https", "r.wildlife.museum")	("https", "other.wildlife.museum")	×	×
("https", "r.wildlife.museum")	("https", "wildlife.museum")	×	×
("https", "wildlife.museum")	("https", "wildlife.museum")	V	си И
("https", "example.com")	("https", "example.com.")	×	×

(Here we have omitted the port<sup>p890</sup> and domain<sup>p890</sup> components since they are not considered.)</sup>

## 7.1.1.2 Relaxing the same-origin restriction $\, {\S}^{{}^{p89}}$

#### For web developers (non-normative)

## document.domain<sup>p893</sup> [ = domain ]

Returns the current domain used for security checks.

Can be set to a value that removes subdomains, to change the <u>origin<sup>p890</sup></u>'s <u>domain<sup>p890</sup></u> to allow pages on other subdomains of the same domain (if they do the same thing) to access each other. This enables pages on different hosts of a domain to synchronously access each other's DOMs.

In sandboxed iframe<sup>p387</sup>s, Document<sup>p128</sup>s with opaque origins<sup>p890</sup>, and Document<sup>p128</sup>s without a browsing context<sup>p988</sup>, the setter will throw a <u>"SecurityError"</u> exception. In cases where <u>crossOriginIsolated<sup>p1130</sup></u> or <u>originAgentCluster<sup>p895</sup></u> return true, the setter will do nothing.

Avoid using the <u>document\_domain<sup>p893</sup></u> setter. It undermines the security protections provided by the same-origin policy. This is especially acute when using shared hosting; for example, if an untrusted third party is able to host an HTTP server at the same IP address but on a different port, then the same-origin protection that normally protects two different sites on the same host will fail, as the ports are ignored when comparing origins after the <u>document\_domain<sup>p893</sup></u> setter has been used.

Because of these security pitfalls, this feature is in the process of being removed from the web platform. (This is a long process that takes many years.)

Instead, use postMessage() p1181 or MessageChannel p1184 objects to communicate across origins in a safe manner.

#### The **domain** getter steps are:

- 1. Let effectiveDomain be this's origin's effective domain<sup>p890</sup>.
- 2. If *effectiveDomain* is null, then return the empty string.
- 3. Return *effectiveDomain*, <u>serialized</u>.

### The <u>domain<sup>p893</sup></u> setter steps are:

- 1. If this's browsing context<sup>p988</sup> is null, then throw a <u>"SecurityError" DOMException</u>.
- If this's active sandboxing flag set<sup>p908</sup> has its sandboxed document.domain browsing context flag<sup>p906</sup> set, then throw a <u>"SecurityError" DOMException</u>.
- 3. Let *effectiveDomain* be this's origin's <u>effective domain<sup>p890</sup></u>.
- 4. If *effectiveDomain* is null, then throw a <u>"SecurityError" DOMException</u>.
- If the given value is not a registrable domain suffix of and is not equal to p893 effectiveDomain, then throw a "SecurityError" DOMException.
- 6. If the <u>surrounding agent's agent cluster's is origin-keyed<sup>p1061</sup></u> is true, then return.
- 7. Set *this*'s <u>origin</u>'s <u>domain<sup>p890</sup></u> to the result of <u>parsing</u> the given value.

To determine if a scalar value string hostSuffixString is a registrable domain suffix of or is equal to a host originalHost:

- 1. If *hostSuffixString* is the empty string, then return false.
- 2. Let *hostSuffix* be the result of *parsing hostSuffixString*.
- 3. If *hostSuffix* is failure, then return false.
- 4. If *hostSuffix* does not <u>equal</u> *originalHost*, then:
  - 1. If *hostSuffix* or *originalHost* is not a <u>domain</u>, then return false.

Note

This excludes hosts that are IP addresses.

2. If *hostSuffix*, prefixed by U+002E (.), does not match the end of *originalHost*, then return false.

- 3. If any of the following are true:
  - hostSuffix equals hostSuffix's public suffix; or
  - hostSuffix, prefixed by U+002E (.), matches the end originalHost's public suffix,

then return false. [URL]<sup>p1462</sup>

- 4. Assert: originalHost's public suffix, prefixed by U+002E (.), matches the end of hostSuffix.
- 5. Return true.

#### Example

hostSuffixString	originalHost	Outcome of <u>is a registrable</u> domain suffix of or is equal to <sup>p893</sup>	Notes
"0.0.0.0"	0.0.0.0	Ś	
"0×10203"	0.1.2.3	Ś	
"[0::1]"	::1	Ś	
"example.com"	example.com	Ś	
"example.com"	example.com.	×	Trailing dot is significant.
"example.com."	example.com	×	1
"example.com"	www.example.com	Ś	
"com"	example.com	×	At the time of writing, com is a public suffix.
"example"	example	S.	
"compute.amazonaws.com"	example.compute.amazonaws.com	×	At the time of writing,
"example.compute.amazonaws.com" www.example.compute.amazonaws.com		×	*.compute.amazonaws.com is a public
"amazonaws.com"	www.example.compute.amazonaws.com	×	suffix.
"amazonaws.com"	test.amazonaws.com	V	At the time of writing, amazonaws.com is a registrable domain.

### 7.1.2 Origin-keyed agent clusters § P89

#### For web developers (non-normative)

### window.originAgentCluster<sup>p895</sup>

Returns true if this Window<sup>p913</sup> belongs to an agent cluster which is origin<sup>p890</sup>-keyed<sup>p1061</sup>, in the manner described in this section.

A <u>Document<sup>p128</sup></u> delivered over a <u>secure context<sup>p1071</sup></u> can request that it be placed in an <u>origin<sup>p890</sup>-keyed<sup>p1061</sup></u> agent cluster, by using the `**Origin-Agent-Cluster**` HTTP response header. This header is a <u>structured header</u> whose value must be a <u>boolean</u>. [<u>STRUCTURED-</u> <u>FIELDS]<sup>p1462</sup></u>

Per the processing model in the create and initialize a new Document object  $p^{1044}$ , values that are not the structured header boolean true value (i.e.,  $?1^{)}$  will be ignored.

The consequences of using this header are that the resulting <u>Document<sup>p128</sup></u>'s <u>agent cluster key<sup>p1061</sup></u> is its <u>origin</u>, instead of the corresponding site<sup>p891</sup>. In terms of observable effects, this means that attempting to <u>relax the same-origin restriction<sup>p893</sup></u> using <u>document\_domain<sup>p893</sup></u> will instead do nothing, and it will not be possible to send <u>WebAssembly\_Module</u> objects to cross-origin <u>Document<sup>p128</sup></u>'s (even if they are <u>same site<sup>p892</sup></u>). Behind the scenes, this isolation can allow user agents to allocate implementation-specific resources corresponding to <u>agent clusters</u>, such as processes or threads, more efficiently.

Note that within a browsing context group  $^{p991}$ , the `Origin-Agent-Cluster<sup>p894</sup>` header can never cause same-origin Document<sup>p128</sup> objects to end up in different agent clusters, even if one sends the header and the other doesn't. This is prevented by means of the historical agent cluster key map<sup>p991</sup>.

#### Note

This means that the originAgentCluster<sup>p895</sup> getter can return false, even if the header is set, if the header was omitted on a previously-loaded same-origin page in the same browsing context group<sup>p991</sup>. Similarly, it can return true even when the header is not set.

The originAgentCluster getter steps are to return the surrounding agent's agent cluster's is origin-keyed <sup>p1061</sup>.

#### Note

Document<sup>p128</sup>s with an opaque origin<sup>p890</sup> can be considered unconditionally origin-keyed; for them the header has no effect, and the originAgentCluster<sup>p895</sup> getter will always return true.

## Note

Similarly, <u>Document<sup>p128</sup></u>s whose <u>agent cluster's cross-origin isolation mode<sup>p1061</sup></u> is not "<u>none<sup>p991</sup></u>" are automatically origin-keyed. The `<u>Origin-Agent-Cluster<sup>p894</sup></u>` header might be useful as an additional hint to implementations about resource allocation, since the `<u>Cross-Origin-Opener-Policy<sup>p896</sup></u>` and `<u>Cross-Origin-Embedder-Policy<sup>p904</sup></u>` headers used to achieve cross-origin isolation are more about ensuring that everything in the same address space opts in to being there. But adding it would have no additional observable effects on author code.

## 7.1.3 Cross-origin opener policies §P89

A **cross-origin opener policy value** allows a document which is navigated to in a <u>top-level browsing context<sup>p990</sup></u> to force the creation of a new <u>top-level browsing context<sup>p990</sup></u>, and a corresponding <u>group<sup>p991</sup></u>. The possible values are:

### "unsafe-none"

This is the (current) default and means that the document will occupy the same top-level browsing context<sup>p990</sup> as its predecessor, unless that document specified a different cross-origin opener policy<sup>p895</sup>.

#### "same-origin-allow-popups"

This forces the creation of a new top-level browsing context<sup>p990</sup> for the document, unless its predecessor specified the same crossorigin opener policy<sup>p895</sup> and they are same origin<sup>p891</sup>.

### "same-origin"

This behaves the same as "<u>same-origin-allow-popups<sup>p895</sup></u>", with the addition that any <u>auxiliary browsing context<sup>p987</sup></u> created needs to contain <u>same origin<sup>p891</sup></u> documents that also have the same <u>cross-origin opener policy<sup>p895</sup></u> or it will appear closed to the opener.

### "same-origin-plus-COEP"

This behaves the same as "same-origin<sup>p895</sup>", with the addition that it sets the (new) top-level browsing context<sup>p990</sup>'s group<sup>p991</sup>'s cross-origin isolation mode<sup>p991</sup> to one of "logical<sup>p91</sup>" or "concrete<sup>p91</sup>".

#### Note

"same-origin-plus-COEP<sup>p895</sup>" cannot be directly set via the `Cross-Origin-Opener-Policy<sup>p896</sup>` header, but results from a combination of setting both `Cross-Origin-Opener-Policy<sup>p896</sup>: same-origin<sup>p895</sup>` and a `Cross-Origin-Embedder-Policy<sup>p994</sup>` header whose value is compatible with cross-origin isolation<sup>p904</sup> together.

#### A cross-origin opener policy consists of:

- A value, which is a cross-origin opener policy value<sup>p895</sup>, initially "unsafe-none<sup>p895</sup>".
- A reporting endpoint, which is string or null, initially null.
- A report-only value, which is a cross-origin opener policy value<sup>p895</sup>, initially "unsafe-none<sup>p895</sup>".
- A report-only reporting endpoint, which is a string or null, initially null.

To **match cross-origin opener policy values**, given a <u>cross-origin opener policy value<sup>p895</sup></u> A, an <u>origin<sup>p890</sup></u> originA, a <u>cross-origin</u> <u>opener policy value<sup>p895</sup></u> B, and an <u>origin<sup>p890</sup></u> originB:

- 1. If A is "unsafe-none<sup>p895</sup>" and B is "unsafe-none<sup>p895</sup>", then return true.
- 2. If A is "unsafe-none<sup>p895</sup>" or B is "unsafe-none<sup>p895</sup>", then return false.
- 3. If A is B and originA is same origin<sup>p891</sup> with originB, then return true.
- 4. Return false.

## 7.1.3.1 The headers $\,\S^{\,{}^{p89}}$

A <u>Document<sup>p128</sup></u>'s <u>cross-origin opener policy<sup>p129</sup></u> is derived from the **`Cross-Origin-Opener-Policy`** and **`Cross-Origin-Opener-Policy-Report-Only`** HTTP response headers. These headers are <u>structured headers</u> whose value must be a <u>token</u>. [<u>STRUCTURED-FIELDS</u>]<sup>p1462</sup>

The valid token values are the opener policy values<sup>p895</sup>. The token may also have attached parameters; of these, the "report-to" parameter can have a valid URL string identifying an appropriate reporting endpoint. [REPORTING]<sup>p1459</sup>

#### Note

Per the processing model described below, user agents will ignore this header if it contains an invalid value. Likewise, user agents will ignore this header if the value cannot be parsed as a <u>token</u>.

To **obtain a cross-origin opener policy** given a <u>response</u> response and an <u>environment<sup>p1063</sup></u> reservedEnvironment:

- 1. Let *policy* be a new <u>cross-origin opener policy</u><sup>p895</sup>.
- 2. If reservedEnvironment is a non-secure context<sup>p1071</sup>, then return policy.
- 3. Let *parsedItem* be the result of <u>getting a structured field value</u> given <u>Cross-Origin-Opener-Policy</u><sup>p896</sup> and "item" from *response*'s <u>header list</u>.
- 4. If *parsedItem* is not null, then:
  - 1. If *parsedItem*[0] is "<u>same-origin<sup>p895</sup></u>", then:
    - 1. Let *coep* be the result of <u>obtaining a cross-origin embedder policy<sup>p904</sup></u> from *response* and *reservedEnvironment*.
    - If coep's value<sup>p904</sup> is compatible with cross-origin isolation<sup>p904</sup>, then set policy's value<sup>p895</sup> to "same-origin-plus-COEP<sup>p895</sup>".
    - 3. Otherwise, set *policy*'s <u>value</u><sup>p895</sup> to "<u>same-origin</u><sup>p895</sup>".
  - If parsedItem[0] is "same-origin-allow-popups<sup>p895</sup>", then set policy's value<sup>p895</sup> to "same-origin-allow-popups<sup>p895</sup>".
  - If parsedItem[1]["report-to<sup>p896</sup>"] exists and it is a string, then set policy's reporting endpoint<sup>p895</sup> to parsedItem[1]["report-to<sup>p896</sup>"].
- Set parsedItem to the result of <u>getting a structured field value</u> given <u>Cross-Origin-Opener-Policy-Report-Only</u><sup>p896</sup> and "item" from response's <u>header list</u>.
- 6. If *parsedItem* is not null, then:
  - 1. If *parsedItem*[0] is "<u>same-origin<sup>p895</sup></u>", then:
    - 1. Let *coep* be the result of <u>obtaining a cross-origin embedder policy<sup>p904</sup></u> from *response* and *reservedEnvironment*.
    - If coep's value<sup>p904</sup> is compatible with cross-origin isolation<sup>p904</sup> or coep's report-only value<sup>p904</sup> is compatible with cross-origin isolation<sup>p904</sup>, then set *policy*'s report-only value<sup>p895</sup> to "same-origin-plus-COEP<sup>p895</sup>".

#### Note

Report only COOP also considers report-only COEP to assign the special "same-origin-plus-<u>COEP</u><sup>p895</sup>" value. This allows developers more freedom in the order of deployment of COOP and COEP.

- 3. Otherwise, set *policy*'s <u>report-only value</u><sup>p895</sup> to "<u>same-origin</u><sup>p895</sup>".
- If parsedItem[0] is "same-origin-allow-popups<sup>p895</sup>", then set policy's report-only value<sup>p895</sup> to "same-originallow-popups<sup>p895</sup>".
- If parsedItem[1]["report-to<sup>p896</sup>"] exists and it is a string, then set policy's report-only reporting endpoint<sup>p895</sup> to parsedItem[1]["report-to<sup>p896</sup>"].

7. Return policy.

### 7.1.3.2 Browsing context group switches due to cross-origin opener policy $S^{P^{89}}$

To **check if COOP values require a browsing context group switch**, given a boolean *isInitialAboutBlank*, two <u>origins<sup>p890</sup></u> *responseOrigin* and *activeDocumentNavigationOrigin*, and two <u>cross-origin opener policy values<sup>p895</sup></u> *responseCOOPValue* and *activeDocumentCOOPValue*:

- 1. If the result of matching<sup>p895</sup> activeDocumentCOOPValue, activeDocumentNavigationOrigin, responseCOOPValue, and responseOrigin is true, return false.
- 2. If all of the following are true:
  - isInitialAboutBlank;
  - activeDocumentCOOPValue's value<sup>p895</sup> is "same-origin-allow-popups<sup>p895</sup>"; and
  - responseCOOPValue is "unsafe-none<sup>p895</sup>",

then return false.

3. Return true.

To **check if enforcing report-only COOP would require a browsing context group switch**, given a boolean *isInitialAboutBlank*, two <u>origins<sup>p890</sup></u> *responseOrigin*, *activeDocumentNavigationOrigin*, and two <u>cross-origin opener policies<sup>p895</sup></u> *responseCOOP* and *activeDocumentCOOP*:

If the result of <u>checking if COOP values require a browsing context group switch<sup>p897</sup></u> given *isInitialAboutBlank*, *responseOrigin*, *activeDocumentNavigationOrigin*, *responseCOOP*'s <u>report-only value<sup>p895</sup></u> and *activeDocumentCOOPReportOnly*'s <u>report-only value<sup>p895</sup></u> is false, then return false.

### Note

Matching report-only policies allows a website to specify the same report-only cross-origin opener policy on all its pages and not receive violation reports for navigations between these pages.

- If the result of <u>checking if COOP values require a browsing context group switch<sup>p897</sup></u> given *isInitialAboutBlank*, *responseOrigin*, *activeDocumentNavigationOrigin*, *responseCOOP*'s <u>value<sup>p895</sup></u> and *activeDocumentCOOPReportOnly*'s <u>report-only value<sup>p895</sup></u> is true, then return true.
- If the result of <u>checking if COOP values require a browsing context group switch<sup>p897</sup></u> given *isInitialAboutBlank*, *responseOrigin*, *activeDocumentNavigationOrigin*, *responseCOOP*'s <u>report-only value<sup>p895</sup></u> and *activeDocumentCOOPReportOnly*'s <u>value<sup>p895</sup></u> is true, then return true.
- 4. Return false.

A cross-origin opener policy enforcement result is a struct with the following items:

- A boolean needs a browsing context group switch, initially false.
- A boolean would need a browsing context group switch due to report-only, initially false.
- A URL url.
- An origin<sup>p890</sup> origin.
- A cross-origin opener policy<sup>p895</sup> cross-origin opener policy.
- A boolean current context is navigation source, initially false.

To **enforce** a **response's cross-origin opener policy**, given a <u>browsing context</u><sup>p987</sup> *browsingContext*, a <u>URL</u> *responseURL*, an <u>origin</u><sup>p890</sup> *responseOrigin*, a <u>cross-origin</u> opener <u>policy</u><sup>p895</sup> *responseCOOP*, a <u>cross-origin</u> opener <u>policy</u> enforcement <u>result</u><sup>p897</sup> *currentCOOPEnforcementResult*, and a <u>referrer</u> *referrer*:

1. Let newCOOPEnforcementResult be a new cross-origin opener policy enforcement result<sup>p897</sup> with

## needs a browsing context group switch<sup>p897</sup> currentCOOPEnforcementResult's needs a browsing context group switch<sup>p897</sup> would need a browsing context group switch due to report-only<sup>p897</sup> currentCOOPEnforcementResult's would need a browsing context group switch due to report-only<sup>p897</sup> url<sup>p897</sup> responseURL origin<sup>p897</sup> responseOrigin cross-origin opener policy<sup>p897</sup> responseCOOP current context is navigation source<sup>p897</sup> true

- 2. Let *isInitialAboutBlank* be *browsingContext*'s <u>active document<sup>p987</sup>'s is initial about:blank<sup>p129</sup></u>.
- 3. If *isInitialAboutBlank* is true and *browsingContext*'s <u>initial URL<sup>p987</sup></u> is null, set *browsingContext*'s <u>initial URL<sup>p987</sup></u> to *responseURL*.
- 4. If the result of <u>checking if COOP values require a browsing context group switch <sup>p897</sup></u> given *isInitialAboutBlank*, currentCOOPEnforcementResult's <u>cross-origin opener policy<sup>p897</sup></u>'s <u>value<sup>p895</sup></u>, currentCOOPEnforcementResult's <u>origin<sup>p897</sup></u>, responseCOOP's <u>value<sup>p895</sup></u>, and responseOrigin is true, then:
  - 1. Set *newCOOPEnforcementResult*'s <u>needs a browsing context group switch<sup>p897</sup></u> to true.
  - 2. If *browsingContext*'s group<sup>p991</sup>'s <u>browsing context set<sup>p991</sup></u>'s <u>size</u> is greater than 1, then:
    - Queue a violation report for browsing context group switch when navigating to a COOP response<sup>p900</sup> with responseCOOP, "enforce", responseURL, currentCOOPEnforcementResult's url<sup>p897</sup>, currentCOOPEnforcementResult's origin<sup>p897</sup>, responseOrigin, and referrer.
    - Queue a violation report for browsing context group switch when navigating away from a COOP response<sup>p900</sup> with currentCOOPEnforcementResult's cross-origin opener policy<sup>p897</sup>, "enforce", currentCOOPEnforcementResult's url<sup>p897</sup>, responseURL, currentCOOPEnforcementResult's origin<sup>p897</sup>, responseOrigin, and currentCOOPEnforcementResult's current context is navigation source<sup>p897</sup>.
- 5. If the result of <u>checking if enforcing report-only COOP would require a browsing context group switch<sup>p897</sup></u> given isInitialAboutBlank, responseOrigin, currentCOOPEnforcementResult's <u>origin<sup>p897</sup></u>, responseCOOP, and currentCOOPEnforcementResult's <u>cross-origin opener policy<sup>p897</sup></u>, is true, then:
  - 1. Set *result*'s <u>would need a browsing context group switch due to report-only P897</u> to true.
  - 2. If *browsingContext*'s group<sup>p991</sup>'s <u>browsing context set<sup>p991</sup></u>'s <u>size</u> is greater than 1, then:
    - Queue a violation report for browsing context group switch when navigating to a COOP response<sup>p900</sup> with responseCOOP, "reporting", responseURL, currentCOOPEnforcementResult's url<sup>p897</sup>, currentCOOPEnforcementResult's origin<sup>p897</sup>, responseOrigin, and referrer.
    - Queue a violation report for browsing context group switch when navigating away from a COOP response<sup>p900</sup> with currentCOOPEnforcementResult's cross-origin opener policy<sup>p897</sup>, "reporting", currentCOOPEnforcementResult's url<sup>p897</sup>, responseURL, currentCOOPEnforcementResult's origin<sup>p897</sup>, responseOrigin, and currentCOOPEnforcementResult's current context is navigation source<sup>p897</sup>.
- 6. Return newCOOPEnforcementResult.

To **obtain a browsing context to use for a navigation response**, given a <u>browsing context</u><sup>p987</sup> *browsingContext*, a <u>sandboxing flag</u> set<sup>p906</sup> *sandboxFlags*, a <u>cross-origin opener policy</u><sup>p895</sup> *navigationCOOP*, and a <u>cross-origin opener policy enforcement result</u><sup>p897</sup> *coopEnforcementResult*:

- 1. If *browsingContext* is not a <u>top-level browsing context</u><sup>p990</sup>, then return *browsingContext*.
- 2. If *coopEnforcementResult*'s <u>needs a browsing context group switch<sup>p897</sup></u> is false, then:
  - If coopEnforcementResult's would need a browsing context group switch due to report-only<sup>p897</sup> is true, set browsing context's virtual browsing context group ID<sup>p987</sup> to a new unique identifier.
  - 2. Return browsingContext.

3. Let *newBrowsingContext* be the first return value of <u>creating a new top-level browsing context and document<sup>p989</sup></u>.

#### Note

In this case we are going to perform a browsing context group swap. browsingContext will not be used by the new Document<sup>p128</sup> that we are about to <u>create<sup>p1044</sup></u>. If it is not used by other Document<sup>p128</sup>s either (such as ones in the back/ forward cache), then the user agent might <u>destroy it<sup>p992</sup></u> at this point.

4. If *navigationCOOP*'s <u>value<sup>p895</sup></u> is "<u>same-origin-plus-COEP<sup>p895</sup></u>", then set *newBrowsingContext*'s <u>group<sup>p991</sup></u>'s <u>cross-origin</u> <u>isolation mode<sup>p991</sup></u> to either "<u>logical<sup>p991</sup></u>" or "<u>concrete<sup>p991</sup></u>". The choice of which is <u>implementation-defined</u>.

### Note

It is difficult on some platforms to provide the security properties required by the <u>cross-origin isolated capability</u><sup>p1064</sup>. "<u>concrete</u><sup>p991</sup>" grants access to it and "<u>logical</u><sup>p991</sup>" does not.

- 5. If *sandboxFlags* is not empty, then:
  - 1. Assert navigationCOOP's value<sup>p895</sup> is "unsafe-none<sup>p895</sup>".
  - 2. Assert: newBrowsingContext's popup sandboxing flag set<sup>p908</sup> is empty.
  - 3. Set *newBrowsingContext*'s <u>popup sandboxing flag set<sup>p908</sup></u> to a <u>clone</u> of *sandboxFlags*.
- 6. Return *newBrowsingContext*.

#### 7.1.3.3 Reporting §<sup>p89</sup>

An **accessor-accessed relationship** is an enum that describes the relationship between two <u>browsing contexts<sup>p987</sup></u> between which an access happened. It can take the following values:

#### accessor is opener

The accessor <u>browsing context<sup>p987</sup></u> or one of its <u>ancestors<sup>p990</sup></u> is the <u>opener browsing context<sup>p987</sup></u> of the accessed <u>browsing</u> <u>context<sup>p987</sup></u>'s <u>top-level browsing context<sup>p990</sup></u>.

#### accessor is openee

The accessed <u>browsing context<sup>p987</sup></u> or one of its <u>ancestors<sup>p990</sup></u> is the <u>opener browsing context<sup>p987</sup></u> of the accessor <u>browsing</u> <u>context<sup>p987</sup></u>'s <u>top-level browsing context<sup>p990</sup></u>.

#### none

There is no opener relationship between the accessor <u>browsing context<sup>p987</sup></u>, the accessor <u>browsing context<sup>p987</sup></u>, or any of their <u>ancestors<sup>p990</sup></u>.

To **check if an access between two browsing contexts should be reported**, given two browsing contexts<sup>p987</sup> accessor and accessed, a JavaScript property name P, and an <u>environment settings object<sup>p1064</sup></u> environment:

- 1. If *P* is not a cross-origin accessible window property name<sup>p911</sup>, then return.
- 2. Assert: accessor's active document<sup>p987</sup> and accessed's active document<sup>p987</sup> are both fully active<sup>p992</sup>.
- 3. Let accessorTopDocument be accessor's top-level browsing context<sup>p990</sup>'s active document<sup>p987</sup>.
- Let accessorInclusiveAncestorOrigins be the list obtained by taking the <u>origin</u> of the <u>active document<sup>p978</sup></u> of each of accessor's <u>active document<sup>p987</sup></u>'s <u>inclusive ancestor navigables<sup>p983</sup></u>.
- 5. Let accessedTopDocument be accessed's top-level browsing context<sup>p990</sup>'s active document<sup>p987</sup>.
- Let accessedInclusiveAncestorOrigins be the list obtained by taking the <u>origin</u> of the <u>active document<sup>p978</sup></u> of each of accessed's <u>active document<sup>p987</sup></u>'s inclusive ancestor navigables<sup>p983</sup>.
- 7. If any of *accessorInclusiveAncestorOrigins* are not <u>same origin<sup>p891</sup></u> with *accessorTopDocument*'s <u>origin</u>, or if any of *accessedInclusiveAncestorOrigins* are not <u>same origin<sup>p891</sup></u> with *accessedTopDocument*'s <u>origin</u>, then return.

Note

This avoids leaking information about cross-origin iframes to a top level frame with cross-origin opener policy reporting.

- If accessor's top-level browsing context<sup>p990</sup>'s virtual browsing context group ID<sup>p987</sup> is accessed's top-level browsing context group ID<sup>p987</sup>, then return.
- 9. Let accessorAccessedRelationship be a new accessor-accessed relationship<sup>p899</sup> with value none<sup>p899</sup>.
- If accessed's top-level browsing context<sup>p990</sup>'s opener browsing context<sup>p987</sup> is accessor or is an ancestor<sup>p990</sup> of accessor, then set accessorAccessedRelationship to accessor is opener<sup>p899</sup>.
- 11. If *accessor*'s <u>top-level browsing context<sup>p990</sup></u>'s <u>opener browsing context<sup>p987</sup></u> is *accessed* or is an <u>ancestor<sup>p990</sup></u> of *accessed*, then set *accessorAccessedRelationship* to <u>accessor is openee<sup>p899</sup></u>.
- 12. Queue violation reports for accesses<sup>p901</sup>, given accessorAccessedRelationship, accessorTopDocument's cross-origin opener policy<sup>p129</sup>, accessedTopDocument's cross-origin opener policy<sup>p129</sup>, accessor's active document<sup>p987</sup>'s URL, accessed's active document<sup>p987</sup>'s URL, accessed's top-level browsing context<sup>p990</sup>'s initial URL<sup>p987</sup>, accessed's top-level browsing context<sup>p990</sup>'s initial URL<sup>p987</sup>, accessor's top-level browsing context<sup>p990</sup>'s origin, accessed's active document<sup>p987</sup>'s origin, accessor's top-level browsing context<sup>p990</sup>'s opener origin at creation<sup>p987</sup>, accessed's top-level browsing context<sup>p990</sup>'s opener origin at creation<sup>p987</sup>, accessed's top-level browsing context<sup>p990</sup>'s opener origin at creation<sup>p987</sup>, accessed's top-level browsing context<sup>p990</sup>'s opener origin at creation<sup>p987</sup>, accessedTopDocument's referrer<sup>p130</sup>, P, and environment.

#### To sanitize a URL to send in a report given a URL url:

- 1. Let *sanitizedURL* be a copy of *url*.
- 2. Set the username given sanitizedURL and the empty string.
- 3. <u>Set the password</u> given *sanitizedURL* and the empty string.
- 4. Return the <u>serialization</u> of *sanitizedURL* with <u>exclude fragment</u> set to true.

To **queue a violation report for browsing context group switch when navigating to a COOP response** given a <u>cross-origin</u> <u>opener policy<sup>p895</sup> coop</u>, a string *disposition*, a <u>URL</u> *coopURL*, a <u>URL</u> *previousResponseURL*, two <u>origins<sup>p890</sup></u> *coopOrigin* and *previousResponseOrigin*, and a <u>referrer</u> *referrer*:

- 1. If *coop*'s <u>reporting endpoint</u><sup>p895</sup> is null, return.
- 2. Let *coopValue* be *coop*'s <u>value</u><sup>p895</sup>.
- 3. If disposition is "reporting", then set coopValue to coop's report-only value<sup>p895</sup>.
- 4. Let *serializedReferrer* be an empty string.
- 5. If referrer is a URL, set serializedReferrer to the serialization of referrer.
- 6. Let *body* be a new object containing the following properties:

key	value
disposition	disposition
effectivePolicy	coopValue
	If <i>coopOrigin</i> and <i>previousResponseOrigin</i> are <u>same origin<sup>p891</sup></u> this is the <u>sanitization<sup>p900</sup></u> of <i>previousResponseURL</i> , null otherwise.
referrer	serializedReferrer
type	"navigation-to-response"

7. Queue body as "coop" for coop's reporting endpoint<sup>p895</sup> with coopURL.

To **queue a violation report for browsing context group switch when navigating away from a COOP response** given a <u>cross-origin opener policy</u><sup>p895</sup> coop, a string disposition, a <u>URL</u> coopURL, a <u>URL</u> nextResponseURL, two <u>origins</u><sup>p890</sup> coopOrigin and nextResponseOrigin, and a boolean *isCOOPResponseNavigationSource*:

- 1. If *coop*'s <u>reporting endpoint</u><sup>p895</sup> is null, return.
- 2. Let *coopValue* be *coop*'s <u>value</u><sup>p895</sup>.
- 3. If disposition is "reporting", then set coopValue to coop's report-only value<sup>p895</sup>.
- 4. Let *body* be a new object containing the following properties:

	key	value
-	disposition	disposition

key	value	
effectivePolicy	coopValue	
	L If coopOrigin and nextResponseOrigin are same origin <sup>p891</sup> or isCOOPResponseNavigationSource is true, this is the sanitization <sup>p900</sup> of previousResponseURL, null otherwise.	
type	"navigation-from-response"	

5. Queue body as "coop" for coop's reporting endpoint<sup>p895</sup> with coopURL.

To **queue violation reports for accesses**, given an <u>accessor-accessed relationship</u><sup>p899</sup> *accessorAccessedRelationship*, two <u>cross-origin opener policies</u><sup>p895</sup> *accessorCOOP* and *accessedCOOP*, four <u>URLs</u> *accessorURL*, *accessedURL*, *accessorInitialURL*, *accessorOrigin*, *accessedOrigin*, *accessorCreatorOrigin* and *accessedCreatorOrigin*, two <u>referrers</u><sup>p130</sup> *accessorReferrer* and *accessedReferrer*, a string *propertyName*, and an <u>environment settings object</u><sup>p1064</sup> *environment*:

- 1. If *coop*'s <u>reporting endpoint</u><sup>p895</sup> is null, return.
- 2. Let coopValue be coop's value<sup>p895</sup>.
- 3. If disposition is "reporting", then set coopValue to coop's report-only value<sup>p895</sup>.
- 4. If accessorAccessedRelationship is accessor is opener<sup>p899</sup>:
  - 1. <u>Queue a violation report for access to an opened window<sup>p902</sup></u>, given accessorCOOP, accessorURL, accessedURL, accessedInitialURL, accessorOrigin, accessedOrigin, accessedCreatorOrigin, propertyName, and environment.
  - 2. <u>Queue a violation report for access from the opener<sup>p902</sup></u>, given accessedCOOP, accessedURL, accessorURL, accessedOrigin, accessorOrigin, propertyName, and accessedReferrer.
- 5. Otherwise, if accessorAccessedRelationship is accessor is openee<sup>p899</sup>:
  - 1. <u>Queue a violation report for access to the opener<sup>p901</sup></u>, given accessorCOOP, accessorURL, accessedURL, accessorOrigin, accessedOrigin, propertyName, accessorReferrer, and environment.
  - 2. <u>Queue a violation report for access from an opened window<sup>p903</sup></u>, given accessedCOOP, accessedURL, accessorURL, accessorInitialURL, accessedOrigin, accessorOrigin, accessorCreatorOrigin, and propertyName.
- 6. Otherwise:
  - 1. <u>Queue a violation report for access to another window<sup>p902</sup></u>, given accessorCOOP, accessorURL, accessedURL, accessorOrigin, accessedOrigin, propertyName, and environment
  - 2. <u>Queue a violation report for access from another window properties</u>, given accessedCOOP, accessedURL, accessorURL, accessedOrigin, accessorOrigin, and propertyName.

To **queue a violation report for access to the opener**, given a <u>cross-origin opener policy<sup>p895</sup></u> *coop*, two <u>URLs</u> *coopURL* and *openerURL*, two <u>origins<sup>p890</sup></u> *coopOrigin* and *openerOrigin*, a string *propertyName*, a <u>referrer</u> *referrer*, and an <u>environment settings</u> <u>object<sup>p1064</sup></u> *environment*:

- 1. Let *sourceFile*, *lineNumber* and *columnNumber* be the relevant script URL and problematic position which triggered this report.
- 2. Let *serializedReferrer* be an empty string.
- 3. If referrer is a URL, set serializedReferrer to the serialization of referrer.
- 4. Let *body* be a new object containing the following properties:

key	value	
disposition	"reporting"	
effectivePolicy	coop's report-only value <sup>p895</sup>	
property	propertyName	
openerURL	If <i>coopOrigin</i> and <i>openerOrigin</i> are <u>same origin<sup>p891</sup></u> , this is the <u>sanitization<sup>p900</sup></u> of <i>openerURL</i> , null otherwise.	
referrer	serializedReferrer	
sourceFile	sourceFile	
lineNumber	lineNumber	
columnNumber	er columnNumber	
type	"access-to-opener"	

5. <u>Queue</u> body as "coop" for coop's <u>reporting endpoint</u><sup>p895</sup> with coopURL and environment.

To **queue a violation report for access to an opened window**, given a <u>cross-origin opener policy</u><sup>p895</sup> *coop*, three <u>URLs</u> *coopURL*, *openedWindowURL* and *initialWindowURL*, three <u>origins</u><sup>p890</sup> *coopOrigin*, *openedWindowOrigin*, and *openerInitialOrigin*, a string *propertyName*, and an <u>environment settings object</u><sup>p1064</sup> *environment*:

- 1. Let *sourceFile*, *lineNumber* and *columnNumber* be the relevant script URL and problematic position which triggered this report.
- 2. Let *body* be a new object containing the following properties:

key	value
disposition	"reporting"
effectivePolicy	coop's report-only value <sup>p895</sup>
property	propertyName
openedWindowURL	If <i>coopOrigin</i> and <i>openedWindowOrigin</i> are <u>same origin<sup>p891</sup></u> , this is the <u>sanitization<sup>p900</sup></u> of <i>openedWindowURL</i> , null otherwise.
openedWindowInitialURL	If <i>coopOrigin</i> and <i>openerInitialOrigin</i> are <u>same origin<sup>p891</sup></u> , this is the <u>sanitization<sup>p900</sup></u> of <i>initialWindowURL</i> , null otherwise.
sourceFile	sourceFile
lineNumber	lineNumber
columnNumber	columnNumber
type	"access-to-opener"

3. Queue body as "coop" for coop's reporting endpoint<sup>p895</sup> with coopURL and environment.

To **queue a violation report for access to another window**, given a <u>cross-origin opener policy<sup>P895</sup></u> *coop*, two <u>URLs</u> *coopURL* and *otherURL*, two <u>origins<sup>P890</sup></u> *coopOrigin* and *otherOrigin*, a string *propertyName*, and an <u>environment settings object<sup>p1064</sup></u> *environment*:

- 1. Let *sourceFile*, *lineNumber* and *columnNumber* be the relevant script URL and problematic position which triggered this report.
- 2. Let *body* be a new object containing the following properties:

key	value	
disposition	"reporting"	
effectivePolicy	coop's report-only value <sup>p895</sup>	
property	propertyName	
otherURL	If <i>coopOrigin</i> and <i>otherOrigin</i> are <u>same origin<sup>p891</sup></u> , this is the <u>sanitization<sup>p900</sup></u> of <i>otherURL</i> , null otherwise.	
sourceFile	sourceFile	
lineNumber	lineNumber	
columnNumber	ber columnNumber	
type	"access-to-opener"	

3. Queue body as "coop" for coop's reporting endpoint<sup>p895</sup> with coopURL and environment.

To **queue a violation report for access from the opener**, given a <u>cross-origin opener policy</u><sup>p895</sup> *coop*, two <u>URLs</u> *coopURL* and *openerURL*, two <u>origins</u><sup>p890</sup> *coopOrigin* and *openerOrigin*, a string *propertyName*, and a <u>referrer</u> *referrer*:

- 1. If *coop*'s <u>reporting endpoint</u><sup>p895</sup> is null, return.
- 2. Let *serializedReferrer* be an empty string.
- 3. If referrer is a URL, set serializedReferrer to the serialization of referrer.
- 4. Let *body* be a new object containing the following properties:

key	value	
disposition	"reporting"	
effectivePolicy	coop's report-only value <sup>p895</sup>	
property	propertyName	
openerURL	If coopOrigin and openerOrigin are same origin <sup>p891</sup> , this is the sanitization <sup>p900</sup> of openerURL, null otherwise	
referrer	serializedReferrer	
type	"access-to-opener"	

5. Queue body as "coop" for coop's reporting endpoint <sup>p895</sup> with coopURL.

To **queue a violation report for access from an opened window**, given a <u>cross-origin opener policy</u><sup>p895</sup> *coop*, three <u>URLs</u> *coopURL*, *openedWindowURL* and *initialWindowURL*, three <u>origins</u><sup>p890</sup> *coopOrigin*, *openedWindowOrigin*, and *openerInitialOrigin*, and a string *propertyName*:

- 1. If *coop*'s <u>reporting endpoint</u><sup>p895</sup> is null, return.
- 2. Let *body* be a new object containing the following properties:

key	value
disposition	"reporting"
effectivePolicy	coopValue
property	coop's report-only value p895
openedWindowURL	If <i>coopOrigin</i> and <i>openedWindowOrigin</i> are <u>same origin<sup>p891</sup></u> , this is the <u>sanitization<sup>p900</sup></u> of <i>openedWindowURL</i> , null otherwise.
openedWindowInitialURL	If <i>coopOrigin</i> and <i>openerInitialOrigin</i> are <u>same origin<sup>p891</sup></u> , this is the <u>sanitization<sup>p900</sup></u> of <i>initialWindowURL</i> , null otherwise.
type	"access-to-opener"

3. Queue body as "coop" for coop's reporting endpoint <sup>p895</sup> with coopURL.

To **queue a violation report for access from another window**, given a <u>cross-origin opener policy</u><sup>p895</sup> *coop*, two <u>URLs</u> *coopURL* and *otherURL*, two <u>origins</u><sup>p890</sup> *coopOrigin* and *otherOrigin*, and a string *propertyName*:

- 1. If *coop*'s <u>reporting endpoint</u><sup>p895</sup> is null, return.
- 2. Let *body* be a new object containing the following properties:

key	value	
disposition	"reporting"	
effectivePolicy	coop's report-only value <sup>p895</sup>	
property	propertyName	
otherURL	If coopOrigin and otherOrigin are same origin <sup>p891</sup> , this is the sanitization <sup>p900</sup> of otherURL, null otherwise	
type	access-to-opener	

3. Queue body as "coop" for coop's reporting endpoint <sup>p895</sup> with coopURL.

## 7.1.4 Cross-origin embedder policies §<sup>p90</sup>

An **embedder policy value** is one of three strings that controls the fetching of cross-origin resources without explicit permission from resource owners.

## "unsafe-none"

This is the default value. When this value is used, cross-origin resources can be fetched without giving explicit permission through the <u>CORS protocol</u> or the <u>Cross-Origin-Resource-Policy</u> header.

## "require-corp"

When this value is used, fetching cross-origin resources requires the server's explicit permission through the <u>CORS protocol</u> or the `<u>Cross-Origin-Resource-Policy</u>` header.

#### "credentialless"

When this value is used, fetching cross-origin no-CORS resources omits credentials. In exchange, an explicit <u>Cross-Origin-</u> <u>Resource-Policy</u> header is not required. Other requests sent with credentials require the server's explicit permission through the <u>CORS protocol</u> or the <u>Cross-Origin-Resource-Policy</u> header.

## ▲Warning!

**Before supporting** "credentialless<sup>p903</sup>", implementers are strongly encouraged to support both:

- Private Network Access
- Opaque Response Blocking

Otherwise, it would allow attackers to leverage the client's network position to read non public resources, using the

## cross-origin isolated capability<sup>p1064</sup>.

### An embedder policy value poir is compatible with cross-origin isolation if it is "credentialless poir" or "require-corp poir".

An embedder policy consists of:

- A value, which is an <u>embedder policy value<sup>p903</sup></u>, initially "<u>unsafe-none<sup>p903</sup></u>".
- A reporting endpoint string, initially the empty string.
- A report only value, which is an <u>embedder policy value<sup>p903</sup></u>, initially "<u>unsafe-none<sup>p903</sup></u>".
- A report only reporting endpoint string, initially the empty string.

The "coep" report type is a report type whose value is "coep". It is visible to Report ingObservers.

### 7.1.4.1 The headers § "90

The `**Cross-Origin-Embedder-Policy**` and `**Cross-Origin-Embedder-Policy-Report-Only**` HTTP response headers allow a server to declare an <u>embedder policy<sup>p904</sup></u> for an <u>environment settings object<sup>p1064</sup></u>. These headers are <u>structured headers</u> whose values must be token. [STRUCTURED-FIELDS]<sup>p1462</sup>

The valid token values are the embedder policy values<sup>p903</sup>. The token may also have attached parameters; of these, the "report-to" parameter can have a valid URL string identifying an appropriate reporting endpoint. [REPORTING]<sup>p1459</sup>

#### Note

The processing model<sup>p904</sup> fails open (by defaulting to "unsafe-none<sup>p903</sup>") in the presence of a header that cannot be parsed as a token. This includes inadvertent lists created by combining multiple instances of the `Cross-Origin-Embedder-Policy<sup>p904</sup>` header present in a given response:

`Cross-Origin-Embedder-Policy <sup>p904</sup> `	Final <u>embedder policy value<sup>p903</sup></u>
No header delivered	"unsafe-none <sup>p903</sup> "
`require-corp`	"require-corp <sup>p903</sup> "
`unknown-value`	"unsafe-none <sup>p903</sup> "
`require-corp, unknown-value`	"unsafe-none <sup>p903</sup> "
`unknown-value, unknown-value`	"unsafe-none <sup>p903</sup> "
`unknown-value, require-corp`	"unsafe-none <sup>p903</sup> "
`require-corp, require-corp`	"unsafe-none <sup>p903</sup> "

(The same applies to `Cross-Origin-Embedder-Policy-Report-Only<sup>p904</sup>`.)

#### To **obtain an embedder policy** from a response response and an environment<sup>p1063</sup> environment:

- 1. Let *policy* be a new <u>embedder policy</u><sup>p904</sup>.
- 2. If *environment* is a <u>non-secure context<sup>p1071</sup></u>, then return *policy*.
- 3. Let *parsedItem* be the result of <u>getting a structured field value</u> with <u>Cross-Origin-Embedder-Policy</u><sup>p904</sup> and "item" from *response*'s <u>header list</u>.
- 4. If parsedItem is non-null and parsedItem[0] is compatible with cross-origin isolation<sup>p904</sup>:
  - 1. Set policy's value  $p^{904}$  to parsedItem[0].
  - If parsedItem[1]["report-to<sup>p904</sup>"] exists, then set policy's endpoint<sup>p904</sup> to parsedItem[1]["report-to<sup>p904</sup>"].
- Set parsedItem to the result of <u>getting a structured field value</u> with <u>Cross-Origin-Embedder-Policy-Report-Only</u><sup>p904</sup> and "item" from response's <u>header list</u>.

- 6. If *parsedItem* is non-null and *parsedItem*[0] is <u>compatible with cross-origin isolation</u><sup>p904</sup>:
  - 1. Set *policy*'s <u>report only value</u><sup>p904</sup> to *parsedItem*[0].
  - 2. If parsedItem[1]["report-to<sup>p904</sup>"] exists, then set policy's endpoint<sup>p904</sup> to parsedItem[1]["report-to<sup>p904</sup>"].
- 7. Return policy.

## 7.1.4.2 Embedder policy checks §<sup>p90</sup>

To **check a navigation response's adherence to its embedder policy** given a <u>response</u> *response*, a <u>navigable</u><sup>p978</sup> *navigable*, and an <u>embedder policy</u><sup>p904</sup> *responsePolicy*:

- 1. If *navigable* is not a <u>child navigable</u><sup>p981</sup>, then return true.
- 2. Let parentPolicy be navigable's container document<sup>p981</sup>'s policy container<sup>p129</sup>'s embedder policy<sup>p909</sup>.
- 3. If parentPolicy's report-only value<sup>p904</sup> is compatible with cross-origin isolation<sup>p904</sup> and responsePolicy's value<sup>p904</sup> is not, then queue a cross-origin embedder policy inheritance violation<sup>p905</sup> with response, "navigation", parentPolicy's report only reporting endpoint<sup>p904</sup>, "reporting", and navigable's container document<sup>p904</sup>'s relevant settings object<sup>p1071</sup>.
- 4. If *parentPolicy*'s <u>value<sup>p904</sup></u> is not <u>compatible with cross-origin isolation<sup>p904</sup></u> or *responsePolicy*'s <u>value<sup>p904</sup></u> is <u>compatible with</u> <u>cross-origin isolation<sup>p904</sup></u>, then return true.
- Queue a cross-origin embedder policy inheritance violation<sup>p905</sup> with response, "navigation", parentPolicy's reporting endpoint<sup>p904</sup>, "enforce", and navigable's container document<sup>p901</sup>'s relevant settings object<sup>p1071</sup>.
- 6. Return false.

To **check a global object's embedder policy** given a <u>WorkerGlobalScope</u><sup>p1208</sup> *workerGlobalScope*, an <u>environment settings</u> <u>object</u><sup>p1064</sup> *owner*, and a <u>response</u> response:

- 1. If *workerGlobalScope* is not a <u>DedicatedWorkerGlobalScope</u><sup>p1210</sup> object, then return true.
- 2. Let policy be workerGlobalScope's embedder policy<sup>p1209</sup>.
- 3. Let ownerPolicy be owner's policy container<sup>p1064</sup>'s embedder policy<sup>p909</sup>.
- 4. If ownerPolicy's report-only value<sup>p904</sup> is compatible with cross-origin isolation<sup>p904</sup> and policy's value<sup>p904</sup> is not, then <u>queue a</u> cross-origin embedder policy inheritance violation<sup>p905</sup> with response, "worker initialization", owner's policy's report only reporting endpoint<sup>p904</sup>, "reporting", and owner.
- If ownerPolicy's value<sup>p904</sup> is not compatible with cross-origin isolation<sup>p904</sup> or policy's value<sup>p904</sup> is compatible with cross-origin isolation<sup>p904</sup>, then return true.
- 6. <u>Queue a cross-origin embedder policy inheritance violation<sup>p905</sup></u> with *response*, "worker initialization", *owner's policy's* reporting endpoint<sup>p904</sup>, "enforce", and *owner*.
- 7. Return false.

To **queue a cross-origin embedder policy inheritance violation** given a <u>response</u> response, a string type, a string endpoint, a string disposition, and an <u>environment settings object</u><sup>p1064</sup> settings:

- 1. Let serialized be the result of serializing a response URL for reporting with response.
- 2. Let *body* be a new object containing the following properties:

key	value
type	type
blockedURL	serialized
disposition	disposition

3. <u>Queue body</u> as the <u>"coep" report type<sup>p904</sup></u> for *endpoint* on *settings*.

## 7.1.5 Sandboxing $S^{p90}$

A **sandboxing flag set** is a set of zero or more of the following flags, which are used to restrict the abilities that potentially untrusted resources have:

## The sandboxed navigation browsing context flag

This flag prevents content from navigating browsing contexts other than the sandboxed browsing context itself<sup>p1004</sup> (or browsing contexts further nested inside it), auxiliary browsing contexts<sup>p987</sup> (which are protected by the sandboxed auxiliary navigation browsing context flag<sup>p906</sup> defined next), and the top-level browsing context<sup>p990</sup> (which is protected by the sandboxed top-level navigation without user activation browsing context flag<sup>p906</sup> and sandboxed top-level navigation with user activation browsing context flag<sup>p906</sup> defined below).

If the <u>sandboxed auxiliary navigation browsing context flag<sup>p906</sup></u> is not set, then in certain cases the restrictions nonetheless allow popups (new <u>top-level browsing contexts<sup>p900</sup></u>) to be opened. These <u>browsing contexts<sup>p987</sup></u> always have **one permitted sandboxed navigator**, set when the browsing context is created, which allows the <u>browsing context<sup>p987</sup></u> that created them to actually navigate them. (Otherwise, the <u>sandboxed navigation browsing context flag<sup>p906</sup></u> would prevent them from being navigated even if they were opened.)

## The sandboxed auxiliary navigation browsing context flag

This flag prevents content from creating new auxiliary browsing contexts<sup>p986</sup>, e.g. using the target<sup>p299</sup> attribute or the window.open()  $p^{917}$  method.

## The sandboxed top-level navigation without user activation browsing context flag

This flag prevents content from navigating their top-level browsing context<sup>p1004</sup> and prevents content from closing their top-level browsing context<sup>p919</sup>. It is consulted only when the sandboxed browsing context's <u>active window<sup>p987</sup></u> does not have transient <u>activation<sup>p824</sup></u>.

When the sandboxed top-level navigation without user activation browsing context flag  $p^{9906}$  is not set, content can navigate its toplevel browsing context  $p^{9900}$ , but other browsing contexts  $p^{987}$  are still protected by the sandboxed navigation browsing context flag  $p^{906}$  and possibly the sandboxed auxiliary navigation browsing context flag  $p^{9906}$ .

## The sandboxed top-level navigation with user activation browsing context flag

This flag prevents content from navigating their top-level browsing context<sup>p1004</sup> and prevents content from closing their top-level browsing context<sup>p1004</sup> and prevents content from closing their top-level browsing context<sup>p1004</sup> and prevents content from closing their top-level browsing context<sup>p1004</sup> and prevents content from closing their top-level browsing context<sup>p1004</sup> and prevents content from closing their top-level browsing context<sup>p1004</sup> and prevents content from closing their top-level browsing context<sup>p1004</sup> and prevents content from closing their top-level browsing context<sup>p1004</sup> and prevents content from closing their top-level browsing context<sup>p1004</sup> and prevents content from closing their top-level browsing context<sup>p1004</sup> and prevents content from closing their top-level browsing context<sup>p1004</sup> and prevents content from closing their top-level browsing context<sup>p1004</sup> and prevents content from closing their top-level browsing context<sup>p1004</sup> and prevents content from closing their top-level browsing context<sup>p1004</sup> and prevents content from closing their top-level browsing context<sup>p1004</sup> and prevents content from closing their top-level browsing context<sup>p1004</sup> and prevents content from closing their top-level browsing context<sup>p1004</sup> and prevents content from closing their top-level browsing context<sup>p1004</sup> and prevents content from closing their top-level browsing context<sup>p1004</sup> and prevents content from closing their top-level browsing context<sup>p1004</sup> and prevents content from closing their top-level browsing context<sup>p1004</sup> and prevents content from closing their top-level browsing context<sup>p1004</sup> and prevents content from closing their top-level browsing context<sup>p1004</sup> and prevents content from closing their top-level browsing context<sup>p10404</sup> and prevents content from closing their top-level browsing context<sup>p104044</sup> and prevents content from closing their top-level browsing context<sup>p104044</sup> and prevents content from closing their top-level brows

As with the <u>sandboxed top-level navigation without user activation browsing context flag<sup>p906</sup></u>, this flag only affects the <u>top-level</u> <u>browsing context<sup>p990</sup></u>; if it is not set, other <u>browsing contexts<sup>p987</sup></u> might still be protected by other flags.

## The sandboxed origin browsing context flag

This flag forces content into an opaque origin<sup>p990</sup>, thus preventing it from accessing other content from the same origin<sup>p890</sup>.

This flag also prevents script from reading from or writing to the document.cookie IDL attribute<sup>p130</sup>, and blocks access to localStorage<sup>p1236</sup>.

## The sandboxed forms browsing context flag

This flag blocks form submission<sup>p624</sup>.

## The sandboxed pointer lock browsing context flag

This flag disables the Pointer Lock API. [POINTERLOCK]<sup>p1460</sup>

## The sandboxed scripts browsing context flag

This flag blocks script execution<sup>p1071</sup>.

## The sandboxed automatic features browsing context flag

This flag blocks features that trigger automatically, such as <u>automatically playing a video  $p^{432}$ </u> or <u>automatically focusing a form</u> <u>control  $p^{842}$ </u>.

## The sandboxed document.domain browsing context flag

This flag prevents content from using the <u>document.domain<sup>p893</sup></u> setter.

## The sandbox propagates to auxiliary browsing contexts flag

This flag prevents content from escaping the sandbox by ensuring that any <u>auxiliary browsing context<sup>p987</sup></u> it creates inherits the content's <u>active sandboxing flag set<sup>p908</sup></u>.

### The sandboxed modals flag

This flag prevents content from using any of the following features to produce modal dialogs:

- window.alert()<sup>p1148</sup>
- window.confirm()<sup>p1148</sup>
- window.print()<sup>p1149</sup>
- window.prompt()<sup>p1148</sup>
- the <u>beforeunload</u><sup>p1451</sup> event

#### The sandboxed orientation lock browsing context flag

This flag disables the ability to lock the screen orientation. [SCREENORIENTATION]<sup>p1462</sup>

#### The sandboxed presentation browsing context flag

This flag disables the Presentation API. [PRESENTATION]<sup>p1461</sup>

#### The sandboxed downloads browsing context flag

This flag prevents content from initiating or instantiating downloads, whether through <u>downloading hyperlinks<sup>p307</sup></u> or through <u>navigation<sup>p1020</sup></u> that gets handled <u>as a download<sup>p307</sup></u>.

### The sandboxed custom protocols navigation browsing context flag

This flag prevents navigations toward non fetch schemes from being handed off to external software plo13.

When the user agent is to **parse a sandboxing directive**, given a string *input*, a <u>sandboxing flag set<sup>p906</sup></u> *output*, it must run the following steps:

- 1. Split input on ASCII whitespace, to obtain tokens.
- 2. Let output be empty.
- 3. Add the following flags to *output*:
  - The sandboxed navigation browsing context flag <sup>p906</sup>.
  - The sandboxed auxiliary navigation browsing context flag<sup>p906</sup>, unless tokens contains the **allow-popups** keyword.
  - The sandboxed top-level navigation without user activation browsing context flag<sup>p906</sup>, unless tokens contains the allow-top-navigation keyword.
  - The sandboxed top-level navigation with user activation browsing context flag<sup>p906</sup>, unless tokens contains either the allow-top-navigation-by-user-activation keyword or the allow-top-navigation<sup>p907</sup> keyword.

#### Note

This means that if the <u>allow-top-navigation<sup>p907</sup></u> is present, the <u>allow-top-navigation-by-user-</u> activation<sup>p907</sup> keyword will have no effect. For this reason, specifying both is a document conformance error.

• The <u>sandboxed origin browsing context flag</u><sup>p906</sup>, unless the *tokens* contains the **allow-same-origin** keyword.

### Note

The <u>allow-same-origin<sup>p907</sup></u> keyword is intended for two cases.

First, it can be used to allow content from the same site to be sandboxed to disable scripting, while still allowing access to the DOM of the sandboxed content.

Second, it can be used to embed content from a third-party site, sandboxed to prevent that site from opening popups, etc, without preventing the embedded page from communicating back to its originating site, using the database APIs to store data, etc.

- The sandboxed forms browsing context flag<sup>p306</sup>, unless tokens contains the **allow-forms** keyword.
- The sandboxed pointer lock browsing context flag<sup>p906</sup>, unless tokens contains the allow-pointer-lock keyword.
- The sandboxed scripts browsing context flag <sup>p906</sup>, unless tokens contains the allow-scripts keyword.

• The <u>sandboxed automatic features browsing context flag<sup>p906</sup></u>, unless *tokens* contains the <u>allow-scripts<sup>p907</sup></u> keyword (defined above).

### Note

This flag is relaxed by the same keyword as scripts, because when scripts are enabled these features are trivially possible anyway, and it would be unfortunate to force authors to use script to do them when sandboxed rather than allowing them to use the declarative features.

- The sandboxed document.domain browsing context flag<sup>p906</sup>.
- The sandbox propagates to auxiliary browsing contexts flag<sup>p906</sup>, unless tokens contains the allow-popups-toescape-sandbox keyword.
- The sandboxed modals flag <sup>p907</sup>, unless tokens contains the **allow-modals** keyword.
- The <u>sandboxed orientation lock browsing context flag</u><sup>p907</sup>, unless *tokens* contains the **allow-orientation-lock** keyword.
- The sandboxed presentation browsing context flag <sup>p907</sup>, unless tokens contains the **allow-presentation** keyword.
- The sandboxed downloads browsing context flag <sup>p907</sup>, unless tokens contains the allow-downloads keyword.
- The sandboxed custom protocols navigation browsing context flag<sup>p907</sup>, unless tokens contains either the allow-top-navigation-to-custom-protocols keyword, the allow-popups<sup>p907</sup> keyword, or the allow-top-navigation<sup>p907</sup> keyword.

Every top-level browsing context<sup>p990</sup> has a **popup sandboxing flag set**, which is a <u>sandboxing flag set<sup>p906</sup></u>. When a <u>browsing</u> context<sup>p987</sup> is created, its <u>popup sandboxing flag set<sup>p908</sup></u> must be empty. It is populated by <u>the rules for choosing a navigable<sup>p986</sup></u> and the <u>obtain a browsing context to use for a navigation response<sup>p898</sup></u> algorithm.

Every <u>iframe p<sup>387</sup></u> element has an **iframe sandboxing flag set**, which is a <u>sandboxing flag set p<sup>906</sup></u>. Which flags in an <u>iframe</u> <u>sandboxing flag set p<sup>908</sup></u> are set at any particular time is determined by the <u>iframe p<sup>387</sup></u> element's <u>sandbox p<sup>392</sup></u> attribute.

Every <u>Document<sup>p128</sup></u> has an **active sandboxing flag set**, which is a <u>sandboxing flag set<sup>p906</sup></u>. When the <u>Document<sup>p128</sup></u> is created, its <u>active sandboxing flag set<sup>p908</sup></u> must be empty. It is populated by the <u>navigation algorithm<sup>p1003</sup></u>.

Every <u>CSP list</u> *cspList* has **CSP-derived sandboxing flags**, which is a <u>sandboxing flag set<sup>p906</sup></u>. It is the return value of the following algorithm:

- 1. Let *directives* be an empty <u>ordered set</u>.
- 2. For each policy in *cspList*:
  - 1. If *policy*'s <u>disposition</u> is not "enforce", then <u>continue</u>.
  - 2. If policy's directive set contains a directive whose name is "sandbox", then append that directive to directives.
- 3. If *directives* is empty, then return an empty <u>sandboxing flag set<sup>p906</sup></u>.
- 4. Let *directive* be *directives*[*directives*'s size − 1].
- 5. Return the result of parsing the sandboxing directive<sup>p907</sup> directive.

To **determine the creation sandboxing flags** for a <u>browsing context</u><sup>p988</sup> *browsing context*, given null or an element *embedder*, return the <u>union</u> of the flags that are present in the following <u>sandboxing flag sets</u><sup>p906</sup>:

- If embedder is null, then: the flags set on browsing context's popup sandboxing flag set<sup>9908</sup>.
- If embedder is an element, then: the flags set on embedder's <u>iframe sandboxing flag set<sup>p908</sup></u>.
- If embedder is an element, then: the flags set on embedder's node document's active sandboxing flag set<sup>p908</sup>.

## 7.1.6 Policy containers § "90

A **policy container** is a <u>struct</u> containing policies that apply to a <u>Document<sup>p128</sup></u>, a <u>WorkerGlobalScope<sup>p1208</sup></u>, or a <u>WorkletGlobalScope<sup>p1226</sup></u>. It has the following <u>items</u>:

- A CSP list, which is a <u>CSP list</u>. It is initially empty.
- An embedder policy, which is an embedder policy<sup>p904</sup>. It is initially a new embedder policy<sup>p904</sup>.
- A referrer policy, which is a referrer policy. It is initially the default referrer policy.

Move other policies into the policy container.

To **clone a policy container** given a <u>policy container</u><sup>p909</sup> *policyContainer*:

- 1. Let *clone* be a new <u>policy container</u><sup>p909</sup>.
- 2. For each policy in policyContainer's CSP list<sup>p909</sup>, append a copy of policy into clone's CSP list<sup>p909</sup>.
- 3. Set *clone*'s <u>embedder policy<sup>p909</sup></u> to a copy of *policyContainer*'s <u>embedder policy<sup>p909</sup></u>.
- 4. Set *clone*'s <u>referrer policy</u><sup>p909</sup> to *policyContainer*'s <u>referrer policy</u><sup>p909</sup>.
- 5. Return clone.

To determine whether a URL *url* requires storing the policy container in history:

- 1. If *url*'s <u>scheme</u> is "blob", then return false.
- 2. If *url* is local, then return true.
- 3. Return false.

To **create a policy container from a fetch response** given a <u>response</u> and an <u>environment<sup>p1063</sup></u>-or-null *environment*:

- 1. If *response*'s <u>URL's scheme</u> is "blob", then return a <u>clone</u><sup>p909</sup> of *response*'s <u>URL's blob URL entry</u>'s <u>environment's policy</u> <u>container</u><sup>p909</sup>.
- 2. Let *result* be a new policy container<sup>p909</sup>.
- 3. Set *result*'s <u>CSP list<sup>p909</sup></u> to the result of <u>parsing a response's Content Security Policies</u> given *response*.
- If environment is non-null, then set result's embedder policy.<sup>p909</sup> to the result of <u>obtaining an embedder policy.<sup>p904</sup></u> given response and environment. Otherwise, set it to "<u>unsafe-none</u>.<sup>p903</sup>".
- 5. Set result's referrer policy parsing the `Referrer-Policy` header given response. [REFERRERPOLICY]<sup>p1461</sup>
- 6. Return *result*.

To **determine navigation params policy container** given a <u>URL</u> *responseURL* and four <u>policy container</u>.<sup>p909</sup>-or-nulls *historyPolicyContainer*, *initiatorPolicyContainer*, *parentPolicyContainer*, and *responsePolicyContainer*:

- 1. If historyPolicyContainer is not null, then:
  - 1. Assert: responseURL requires storing the policy container in history <sup>p909</sup>.
  - 2. Return a <u>clone<sup>p909</sup></u> of *historyPolicyContainer*.
- 2. If *responseURL* is <u>about:srcdoc<sup>p95</sup></u>, then:
  - 1. Assert: parentPolicyContainer is not null.
  - 2. Return a <u>clone<sup>p909</sup></u> of *parentPolicyContainer*.
- 3. If responseURL is local and initiatorPolicyContainer is not null, then return a clone p009 of initiatorPolicyContainer.
- 4. If responsePolicyContainer is not null, then return responsePolicyContainer.
- 5. Return a new policy container<sup>p909</sup>.

To **initialize a worker global scope's policy container** given a <u>WorkerGlobalScope</u><sup>p1208</sup> *workerGlobalScope*, a <u>response</u> *response*, and an <u>environment</u><sup>p1063</sup> *environment*:

- 1. If workerGlobalScope's <u>url<sup>p1209</sup></u> is local but its <u>scheme</u> is not "blob":
  - 1. Assert: workerGlobalScope's owner set<sup>p1208</sup>'s size is 1.
  - Set workerGlobalScope's policy container<sup>p1209</sup> to a clone<sup>p909</sup> of workerGlobalScope's owner set<sup>p1208</sup>[0]'s relevant settings object<sup>p1071</sup>'s policy container<sup>p1064</sup>.
- Otherwise, set workerGlobalScope's policy container<sup>p1209</sup> to the result of creating a policy container from a fetch response <sup>p909</sup> given response and environment.

## 7.2 APIs related to navigation and session history §<sup>p91</sup>

## 7.2.1 Security infrastructure for <u>Window<sup>p913</sup></u>, <u>WindowProxy<sup>p925</sup></u>, and <u>Location<sup>p929</sup></u> objects §<sup>p91</sup>

Although typically objects cannot be accessed across <u>origins<sup>p890</sup></u>, the web platform would not be true to itself if it did not have some legacy exceptions to that rule that the web depends upon.

This section uses the terminology and typographic conventions from the JavaScript specification. [JAVASCRIPT]<sup>p1459</sup>

## 7.2.1.1 Integration with IDL $\, \S^{\rm P91}$

When perform a security check is invoked, with a *platformObject*, *identifier*, and *type*, run these steps:

- 1. If *platformObject* is not a <u>Window<sup>p913</sup></u> or <u>Location<sup>p929</sup></u> object, then return.
- 2. For each *e* of <u>CrossOriginProperties<sup>p911</sup></u>(*platformObject*):
  - 1. If <u>SameValue</u>(e.[[Property]], *identifier*) is true, then:
    - 1. If type is "method" and e has neither [[NeedsGet]] nor [[NeedsSet]], then return.
    - 2. Otherwise, if type is "getter" and e.[[NeedsGet]] is true, then return.
    - 3. Otherwise, if *type* is "setter" and *e*.[[NeedsSet]] is true, then return.
- 3. If <u>IsPlatformObjectSameOrigin<sup>p911</sup></u>(*platformObject*) is false, then throw a <u>"SecurityError" DOMException</u>.

### 7.2.1.2 Shared internal slot: [[CrossOriginPropertyDescriptorMap]] § "91

Window<sup>p913</sup> and Location<sup>p929</sup> objects both have a **[[CrossOriginPropertyDescriptorMap]]** internal slot, whose value is initially an empty map.

The [[CrossOriginPropertyDescriptorMap]]<sup>p910</sup> internal slot contains a map with entries whose keys are (*currentGlobal*, *objectGlobal*, *propertyKey*)-tuples and values are property descriptors, as a memoization of what is visible to scripts when *currentGlobal* inspects a Window<sup>p913</sup> or Location<sup>p929</sup> object from *objectGlobal*. It is filled lazily by CrossOriginGetOwnPropertyHelper<sup>p912</sup>, which consults it on future lookups.

User agents should allow a value held in the map to be garbage collected along with its corresponding key when nothing holds a reference to any part of the value. That is, as long as garbage collection is not observable.

#### Example

For example, with const href = Object.getOwnPropertyDescriptor(crossOriginLocation, "href").set the value and its corresponding key in the map cannot be garbage collected as that would be observable.

User agents may have an optimization whereby they remove key-value pairs from the map when <u>document.domain<sup>p893</sup></u> is set. This is not observable as <u>document.domain<sup>p893</sup></u> cannot revisit an earlier value.

#### Example

For example, setting <u>document.domain<sup>p893</sup></u> to "example.com" on www.example.com means user agents can remove all key-value pairs from the map where part of the key is www.example.com, as that can never be part of the <u>origin<sup>p890</sup></u> again and therefore the corresponding value could never be retrieved from the map.

### 7.2.1.3 Shared abstract operations § p91

## 7.2.1.3.1 CrossOriginProperties ( O ) $S^{P^{91}}$

- 1. Assert: *O* is a Location<sup>p929</sup> or Window<sup>p913</sup> object.
- If O is a Location<sup>p929</sup> object, then return « { [[Property]]: "href", [[NeedsGet]]: false, [[NeedsSet]]: true }, { [[Property]]: "replace" } ».
- 3. Return « { [[Property]]: "window", [[NeedsGet]]: true, [[NeedsSet]]: false }, { [[Property]]: "self", [[NeedsGet]]: true, [[NeedsSet]]: false }, { [[Property]]: "close" }, { [[Property]]: "closed", [[NeedsGet]]: true, [[NeedsSet]]: false }, { [[Property]]: "frames", [[NeedsGet]]: true, [[NeedsSet]]: false }, { [[Property]]: "frames", [[NeedsGet]]: true, [[NeedsSet]]: false }, { [[Property]]: "length", [[NeedsGet]]: true, [[NeedsSet]]: false }, { [[Property]]: "closed", [[NeedsGet]]: true, [[NeedsSet]]: false }, { [[Property]]: "length", [[NeedsGet]]: true, [[NeedsSet]]: false }, { [[Property]]: "closed", [[NeedsGet]]: true, [[NeedsGet]]: true, [[NeedsGet]]: "closed", [[NeedsGet]]: true, [[NeedsGet]]: "closed", [[NeedsGet]]: "

### Note

This abstract operation does not return a <u>Completion Record</u>.

## Note

Indexed properties do not need to be safelisted in this algorithm, as they are handled directly by the WindowProxy.<sup>925</sup> object.

A JavaScript property name *P* is a cross-origin accessible window property name if it is "window", "self", "location", "close", "closed", "focus", "blur", "frames", "length", "top", "opener", "parent", "postMessage", or an array index property name.

## 7.2.1.3.2 CrossOriginPropertyFallback ( P ) $S^{PP1}$

- If P is "then", @@toStringTag<sup>p57</sup>, @@hasInstance<sup>p57</sup>, or @@isConcatSpreadable<sup>p57</sup>, then return PropertyDescriptor{ [[Value]]: undefined, [[Writable]]: false, [[Enumerable]]: false, [[Configurable]]: true }.
- 2. Throw a <u>"SecurityError" DOMException</u>.

#### 7.2.1.3.3 IsPlatformObjectSameOrigin ( O ) $S^{P91}$

Return true if the <u>current settings object<sup>p1070</sup></u>'s <u>origin<sup>p1064</sup></u> is <u>same origin-domain<sup>p891</sup></u> with O's <u>relevant settings object<sup>p1071</sup></u>'s <u>origin<sup>p1064</sup></u>, and false otherwise.

## Note

This abstract operation does not return a Completion Record.

### Note

Here the <u>current settings object<sup>p1070</sup></u> roughly corresponds to the "caller", because this check occurs before the <u>execution context</u> for the getter/setter/method in question makes its way onto the <u>JavaScript execution context stack</u>. For example, in the code w.document, this step is invoked before the <u>document</u><sup>p915</sup> getter is reached as part of the [[Get]]<sup>p927</sup> algorithm for the <u>WindowProxy</u><sup>p925</sup> w.

## 7.2.1.3.4 CrossOriginGetOwnPropertyHelper ( O, P ) §P91

#### Note

If this abstract operation returns undefined and there is no custom behavior, the caller needs to throw a <u>"SecurityError"</u> <u>DOMException</u>. In practice this is handled by the caller calling <u>CrossOriginPropertyFallback</u><sup>p911</sup>.

- 1. Let *crossOriginKey* be a tuple consisting of the <u>current settings object<sup>p1070</sup></u>, *O*'s <u>relevant settings object<sup>p1071</sup></u>, and *P*.
- 2. For each *e* of <u>CrossOriginProperties</u><sup>p911</sup>(*O*):
  - 1. If <u>SameValue</u>(*e*.[[Property]], *P*) is true, then:
    - 1. If the value of the [[CrossOriginPropertyDescriptorMap]]<sup>p910</sup> internal slot of *O* contains an entry whose key is *crossOriginKey*, then return that entry's value.
    - 2. Let originalDesc be OrdinaryGetOwnProperty(O, P).
    - 3. Let *crossOriginDesc* be undefined.
    - 4. If *e*.[[NeedsGet]] and *e*.[[NeedsSet]] are absent, then:
      - 1. Let value be originalDesc.[[Value]].
      - 2. If IsCallable(value) is true, then set value to an anonymous built-in function, created in the current realm, that performs the same steps as the IDL operation *P* on object *O*.
      - Set crossOriginDesc to PropertyDescriptor{ [[Value]]: value, [[Enumerable]]: false, [[Writable]]: false, [[Configurable]]: true }.
    - 5. Otherwise:
      - 1. Let *crossOriginGet* be undefined.
      - If e.[[NeedsGet]] is true, then set *crossOriginGet* to an anonymous built-in function, created in the <u>current realm</u>, that performs the same steps as the getter of the IDL attribute P on object O.
      - 3. Let crossOriginSet be undefined.
      - 4. If e.[[NeedsSet]] is true, then set *crossOriginSet* to an anonymous built-in function, created in the <u>current realm</u>, that performs the same steps as the setter of the IDL attribute *P* on object *O*.
      - 5. Set *crossOriginDesc* to <u>PropertyDescriptor</u>{ [[Get]]: *crossOriginGet*, [[Set]]: *crossOriginSet*, [[Enumerable]]: false, [[Configurable]]: true }.
    - 6. Create an entry in the value of the [[CrossOriginPropertyDescriptorMap]]<sup>p910</sup> internal slot of *O* with key *crossOriginKey* and value *crossOriginDesc*.
    - 7. Return crossOriginDesc.
- 3. Return undefined.

## Note

This abstract operation does not return a Completion Record.

## Note

The reason that the property descriptors produced here are configurable is to preserve the invariants of the essential internal <u>methods</u> required by the JavaScript specification. In particular, since the value of the property can change as a consequence of navigation, it is required that the property be configurable. (However, see <u>tc39/ecma262 issue #672</u> and references to it elsewhere in this specification for cases where we are not able to preserve these invariants, for compatibility with existing web content.) [JAVASCRIPT]<sup>p1459</sup>

#### Note

The reason the property descriptors are non-enumerable, despite this mismatching the same-origin behavior, is for compatibility with existing web content. See <u>issue #3183</u> for details.

## 7.2.1.3.5 CrossOriginGet ( O, P, Receiver ) $S^{P^{g_1}}$

- 1. Let *desc* be ? *O*.[[GetOwnProperty]](*P*).
- 2. Assert: desc is not undefined.
- 3. If IsDataDescriptor(desc) is true, then return desc.[[Value]].
- 4. Assert: IsAccessorDescriptor(desc) is true.
- 5. Let getter be desc.[[Get]].
- 6. If *getter* is undefined, then throw a <u>"SecurityError" DOMException</u>.
- 7. Return ? Call(getter, Receiver).

## 7.2.1.3.6 CrossOriginSet ( O, P, V, Receiver ) $S^{P^{g_1}}$

- 1. Let *desc* be ? *O*.[[GetOwnProperty]](*P*).
- 2. Assert: desc is not undefined.
- 3. If *desc*.[[Set]] is present and its value is not undefined, then:
  - 1. Perform ? Call(setter, Receiver, «V»).
  - 2. Return true.
- 4. Throw a <u>"SecurityError" DOMException</u>.

## 7.2.1.3.7 CrossOriginOwnPropertyKeys ( O ) $\delta^{p91}$

- 1. Let *keys* be a new empty List.
- 2. For each *e* of <u>CrossOriginProperties<sup>p911</sup>(O)</u>, <u>append</u> *e*.[[Property]] to *keys*.
- 3. Return the concatenation of keys and « "then", @@toStringTag<sup>p57</sup>, @@hasInstance<sup>p57</sup>, @@isConcatSpreadable<sup>p57</sup> ».

## Note

This abstract operation does not return a Completion Record.

## 7.2.2 The Window<sup>p913</sup> object §<sup>p91</sup>

[Global=Window, Exposed=Window. LegacyUnenumerableNamedProperties] interface Window : EventTarget { // the current browsing context [LegacyUnforgeable] readonly attribute WindowProxy window; [Replaceable] readonly attribute WindowProxy self; [LegacyUnforgeable] readonly attribute Document document; attribute DOMString name; [PutForwards=href, LegacyUnforgeable] readonly attribute Location location; readonly attribute History history; readonly attribute <u>Navigation</u> navigation; readonly attribute <a>CustomElementRegistry</a> customElements; [Replaceable] readonly attribute BarProp locationbar; [Replaceable] readonly attribute BarProp menubar;

```
[Replaceable] readonly attribute <u>BarProp</u> personalbar;
  [Replaceable] readonly attribute BarProp scrollbars;
  [Replaceable] readonly attribute BarProp statusbar;
  [Replaceable] readonly attribute BarProp toolbar;
  attribute DOMString status;
  undefined close();
  readonly attribute boolean closed;
  undefined stop();
  undefined focus();
  undefined blur();
  // other browsing contexts
  [Replaceable] readonly attribute <u>WindowProxy</u> frames;
  [Replaceable] readonly attribute unsigned long length;
  [LegacyUnforgeable] readonly attribute WindowProxy? top;
  attribute any opener;
  [Replaceable] readonly attribute <u>WindowProxy</u>? parent;
  readonly attribute Element? frameElement;
  WindowProxy? open(optional USVString url = "", optional DOMString target = "_blank", optional
[LegacyNullToEmptyString] DOMString features = "");
  // Since this is the global object, the IDL named getter adds a NamedPropertiesObject exotic
  // object on the prototype chain. Indeed, this does not make the global object an exotic object.
  // Indexed access is taken care of by the WindowProxy exotic object.
  getter object (DOMString name);
  // the user agent
  readonly attribute Navigator navigator;
  [Replaceable] readonly attribute Navigator clientInformation; // legacy alias of .navigator
  readonly attribute boolean originAgentCluster;
  // user prompts
  undefined alert();
  undefined alert(DOMString message);
  boolean confirm(optional DOMString message = "");
  DOMString? prompt(optional DOMString message = "", optional DOMString default = "");
  undefined print();
  undefined postMessage(any message, USVString targetOrigin, optional sequence<<u>object</u>> transfer = []);
  undefined postMessage(any message, optional WindowPostMessageOptions options = {});
 // also has obsolete members
};
Window includes GlobalEventHandlers;
Window includes WindowEventHandlers;
dictionary WindowPostMessageOptions : StructuredSerializeOptions {
  USVString targetOrigin = "/";
};
```

#### For web developers (non-normative)

```
window.window<sup>p915</sup>
window.frames<sup>p915</sup>
```

## window.<u>self</u><sup>p915</sup>

These attributes all return window.

#### window.document<sup>p915</sup>

Returns the **Document**<sup>p128</sup> associated with *window*.

### document.defaultView<sup>p915</sup>

Returns the Window<sup>p913</sup> associated with *document*, if there is one, or null otherwise.

The <u>Window<sup>p913</sup></u> object has an **associated Document**, which is a <u>Document<sup>p128</sup></u> object. It is set when the <u>Window<sup>p913</sup></u> object is created, and only ever changed during <u>navigation<sup>p1003</sup></u> from the <u>initial about:blank<sup>p129</sup></u> <u>Document<sup>p128</sup></u>.

A <u>Window<sup>p913</sup></u>'s **browsing context** is its associated <u>Document<sup>p915</sup></u>'s <u>browsing context<sup>p988</sup></u>. Note It is either null or a <u>browsing</u> <u>context<sup>p987</sup></u>.

A  $Window^{p913}$ 's **navigable** is the <u>navigable^{p978}</u> whose <u>active document^{p978}</u> is the <u>Window^{p913}</u>'s <u>associated Document^{p915}</u>'s, or null if there is no such <u>navigable p978</u>.

The window, frames, and self getter steps are to return this's relevant realm<sup>p1071</sup>.[[GlobalEnv]].[[GlobalThisValue]].

The **document** getter steps are to return this's associated Document<sup>p915</sup>.

#### Note

The <u>Document <sup>p128</sup></u> object associated with a <u>Window<sup>p913</sup></u> object can change in exactly one case: when the <u>navigate<sup>p1003</sup></u> algorithm <u>creates a new Document object<sup>p1044</sup></u> for the first page loaded in a <u>browsing context<sup>p987</sup></u>. In that specific case, the <u>Window<sup>p913</sup></u> object of the <u>initial about:blank<sup>p129</sup></u> page is reused and gets a new <u>Document<sup>p128</sup></u> object.

#### The **defaultView** getter steps are:

- 1. If this's browsing context<sup>p988</sup> is null, then return null.
- 2. Return this's browsing context<sup>p988</sup>'s WindowProxy<sup>p925</sup> object.

For historical reasons, Window<sup>p913</sup> objects must also have a writable, configurable, non-enumerable property named HTMLDocument MDN whose value is the Document<sup>p128</sup> interface object.

## 7.2.2.1 Opening and closing windows $\S^{\tt P91}$

#### For web developers (non-normative)

window = window.open<sup>p917</sup>([ url [, target [, features ] ] ])

Opens a window to show *url* (defaults to "<u>about:blank<sup>p53</sup></u>"), and returns it. *target* (defaults to "\_blank") gives the name of the new window. If a window already exists with that name, it is reused. The *features* argument can contain a <u>set of comma</u>separated tokens<sup>p94</sup>:

#### "noopener"

## "noreferrer"

These behave equivalently to the noopener<sup>p321</sup> and noreferrer<sup>p322</sup> link types on hyperlinks<sup>p299</sup>.

#### "popup"

Encourages user agents to provide a minimal web browser user interface for the new window. (Impacts the visible<sup>p923</sup> getter on all BarProp<sup>p923</sup> objects as well.)

## Example

```
globalThis.open("https://email.example/message/
CA000kFcWW97r8yg=SsWg7GgCmp4suVX9o85y8BvNRqMjuc5PXg", undefined, "noopener,popup");
```

## window.name<sup>p919</sup></sup> [ = value ]</sup>

Returns the name of the window.

Can be set, to change the name.

## window.close<sup>p919</sup>()

Closes the window.

#### window.<u>closed<sup>p919</sup></u>

Returns true if the window has been closed, false otherwise.

## window.stop<sup>p919</sup>()

Cancels the document load.

The **window open steps**, given a string *url*, a string *target*, and a string *features*, are as follows:

- 1. If the <u>event loop  $p^{1104}$ 's termination nesting level  $p^{1052}$  is nonzero, return null.</u>
- Let sourceDocument be the <u>entry global object<sup>p1067</sup></u>'s <u>associated Document<sup>p915</sup></u>.
- 3. If *target* is the empty string, then set *target* to "\_blank".
- 4. Let *tokenizedFeatures* be the result of <u>tokenizing  $p^{917}$ </u> *features*.
- 5. Let noopener and noreferrer be false.
- 6. If *tokenizedFeatures*["noopener"] <u>exists</u>, then:
  - 1. Set *noopener* to the result of <u>parsing tokenizedFeatures["noopener"]</u> as a boolean feature<sup>p918</sup>.
  - 2. Remove tokenizedFeatures["noopener"].
- 7. If tokenizedFeatures["noreferrer"] exists, then:
  - 1. Set *noreferrer* to the result of <u>parsing tokenizedFeatures["noreferrer"]</u> as a boolean feature<sup>p918</sup>.
  - 2. <u>Remove</u> tokenizedFeatures["noreferrer"].
- 8. Let *referrerPolicy* be the empty string.
- 9. If noreferrer is true, then set noopener to true and set referrerPolicy to "no-referrer".
- Let targetNavigable and windowType be the result of applying the rules for choosing a navigable<sup>p986</sup> given target, sourceDocument's node navigable<sup>p979</sup>, and noopener.

## Example

If there is a user agent that supports control-clicking a link to open it in a new tab, and the user control-clicks on an element whose <u>onclick<sup>p1125</sup></u> handler uses the <u>window.open()</u><sup>p917</sup> API to open a page in an <u>iframe<sup>p387</sup></u> element, the user agent could override the selection of the target browsing context to instead target a new tab.

- 11. If *targetNavigable* is null, then return null.
- 12. If windowType is either "new and unrestricted" or "new with no opener", then:
  - Set targetNavigable's active browsing context<sup>p978</sup>'s is popup<sup>p987</sup> to the result of checking if a popup window is requested<sup>p918</sup>, given tokenizedFeatures.
  - Set up browsing context features for targetNavigable's <u>active browsing context<sup>p978</sup></u> given tokenizedFeatures.[CSSOMVIEW]<sup>p1457</sup>
  - 3. Let *urlRecord* be the <u>URL record about:blank<sup>p53</sup></u>.
  - 4. If *url* is not the empty string, then set *urlRecord* to the result of <u>encoding-parsing a URL<sup>p96</sup></u> given *url*, relative to the <u>entry settings object<sup>p1067</sup></u>.
  - 5. If *urlRecord* is failure, then throw a <u>"SyntaxError" DOMException</u>.
  - 6. If *urlRecord* matches about:blank<sup>p95</sup>, then perform the <u>URL and history update steps<sup>p1017</sup></u> given *targetNavigable*'s active document<sup>p978</sup> and *urlRecord*.

## Note

This is necessary in case url is something like about:blank?foo. If url is just plain about:blank, this will do nothing.

7. Otherwise, <u>navigate  $p^{1003}$ </u> targetNavigable to urlRecord using sourceDocument, with <u>referrerPolicy</u> set to

referrerPolicy and exceptionsEnabled<sup>p1003</sup> set to true.

- 13. Otherwise:
  - 1. If *url* is not the empty string, then:
    - 1. Let *urlRecord* be the result of <u>encoding-parsing a URL<sup>p96</sup></u> *url*, relative to the <u>entry settings object<sup>p1067</sup></u>.
    - 2. If *urlRecord* is failure, then throw a <u>"SyntaxError" DOMException</u>.
    - Navigate<sup>p1003</sup> targetNavigable to urlRecord using sourceDocument, with <u>referrerPolicy<sup>p1003</sup></u> set to referrerPolicy and <u>exceptionsEnabled<sup>p1003</sup></u> set to true.
  - 2. If *noopener* is false, then set *targetNavigable*'s <u>active browsing context<sup>p978</sup></u>'s <u>opener browsing context<sup>p987</sup></u> to *sourceDocument*'s <u>browsing context<sup>p988</sup></u>.
- 14. If *noopener* is true or *windowType* is "new with no opener", then return null.
- 15. Return *targetNavigable*'s <u>active WindowProxy<sup>p978</sup></u>.

The **open**(*url*, *target*, *features*) method steps are to run the <u>window open steps<sup>p916</sup></u> with *url*, *target*, and *features*.

## Note

The method provides a mechanism for <u>navigating<sup>p1003</sup></u> an existing <u>browsing context<sup>p987</sup></u> or opening and navigating an <u>auxiliary</u> <u>browsing context<sup>p987</sup></u>.

### To tokenize the *features* argument:

- 1. Let *tokenizedFeatures* be a new <u>ordered map</u>.
- 2. Let *position* point at the first code point of *features*.
- 3. <u>While *position*</u> is not past the end of *features*:
  - 1. Let *name* be the empty string.
  - 2. Let *value* be the empty string.
  - Collect a sequence of code points that are <u>feature separators perform</u> from *features* given *position*. This skips past leading separators before the name.
  - 4. <u>Collect a sequence of code points</u> that are not <u>feature separators</u><sup>p918</sup> from *features* given *position*. Set *name* to the collected characters, <u>converted to ASCII lowercase</u>.
  - 5. Set *name* to the result of <u>normalizing the feature name</u><sup>p918</sup> *name*.
  - 6. While position is not past the end of features and the code point at position in features is not U+003D (=):
    - 1. If the code point at *position* in *features* is U+002C (,), or if it is not a <u>feature separator</u><sup>p918</sup>, then <u>break</u>.
    - 2. Advance *position* by 1.

#### Note

This skips to the first U+003D (=) but does not skip past a U+002C (,) or a non-separator.

- 7. If the code point at *position* in *features* is a <u>feature separator</u><sup>p918</sup>:
  - While *position* is not past the end of *features* and the code point at *position* in *features* is a <u>feature</u> separator<sup>p918</sup>:
    - 1. If the code point at *position* in *features* is U+002C (,), then <u>break</u>.
    - 2. Advance *position* by 1.

Note

This skips to the first non-separator but does not skip past a U+002C (,).

- <u>Collect a sequence of code points</u> that are not <u>feature separators<sup>p918</sup></u> code points from *features* given *position*. Set *value* to the collected code points, <u>converted to ASCII lowercase</u>.
- 8. If *name* is not the empty string, then set *tokenizedFeatures*[*name*] to *value*.
- 4. Return tokenizedFeatures.

To check if a window feature is set, given tokenizedFeatures, featureName, and defaultValue:

- If tokenizedFeatures[featureName] exists, then return the result of parsing tokenizedFeatures[featureName] as a boolean feature<sup>p918</sup>.
- 2. Return *defaultValue*.

To **check if a popup window is requested**, given *tokenizedFeatures*:

- 1. If *tokenizedFeatures* is <u>empty</u>, then return false.
- 2. If tokenizedFeatures["popup"] exists, then return the result of parsing tokenizedFeatures["popup"] as a boolean feature<sup>p918</sup>.
- 3. Let *location* be the result of <u>checking if a window feature is set P918</u>, given *tokenizedFeatures*, "location", and false.
- 4. Let *toolbar* be the result of <u>checking if a window feature is set<sup>p918</sup></u>, given *tokenizedFeatures*, "toolbar", and false.
- 5. If *location* and *toolbar* are both false, then return true.
- 6. Let menubar be the result of <u>checking if a window feature is set<sup>p918</sup></u>, given tokenizedFeatures, menubar", and false.
- 7. If menubar is false, then return true.
- 8. Let *resizable* be the result of <u>checking if a window feature is set<sup>p918</sup></u>, given *tokenizedFeatures*, "resizable", and true.
- 9. If *resizable* is false, then return true.
- 10. Let *scrollbars* be the result of <u>checking if a window feature is set<sup>p918</sup></u>, given *tokenizedFeatures*, "scrollbars", and false.
- 11. If *scrollbars* is false, then return true.
- 12. Let *status* be the result of <u>checking if a window feature is set<sup>p318</sup></u>, given *tokenizedFeatures*, "status", and false.
- 13. If *status* is false, then return true.
- 14. Return false.

A code point is a feature separator if it is ASCII whitespace, U+003D (=), or U+002C (,).

For legacy reasons, there are some aliases of some feature names. To normalize a feature name, switch on name:

⇔ "screenx"

Return "left".

⇔ "screeny"

Return "top".

⇔ "innerwidth"

Return "width".

⇔ "innerheight"

Return "height".

→ Anything else

Return name.

#### To parse a boolean feature given a string value:

- 1. If *value* is the empty string, then return true.
- 2. If value is "yes", then return true.
- 3. If value is "true", then return true.

- 4. Let *parsed* be the result of <u>parsing value as an integer</u><sup>p74</sup>.
- 5. If *parsed* is an error, then set it to 0.
- 6. Return false if *parsed* is 0, and true otherwise.

### The name getter steps are:

- 1. If this's navigable<sup>p915</sup> is null, then return the empty string.
- 2. Return this's navigable p915's target name p979.

### The <u>name $p^{919}$ </u> setter steps are:

- 1. If <u>this</u>'s <u>navigable<sup>p915</sup></u> is null, then return.
- 2. Set this's navigable p915's active session history entry 978's document state 994's navigable target name 9996 to the given value.

### Note

The name gets reset<sup>p1007</sup> when the navigable is <u>navigated<sup>p1003</sup></u> to another <u>origin<sup>p890</sup></u>.</u></sup>

### The **close()** method steps are:

- 1. Let *thisTraversable* be null.
- For each top-level traversable p<sup>979</sup> traversable of the user agent's top-level traversable set p<sup>980</sup>: if traversable's active document p<sup>978</sup>'s relevant global object p<sup>1071</sup> equals this, then set thisTraversable to traversable and break.
- 3. If *thisTraversable* is null, then return.

### Note

In this case the method is being called on a Window<sup>p913</sup> that does not correspond to a <u>top-level traversable<sup>p979</sup></u>, and so closing is not allowed.

- 4. If *thisTraversable*'s is closing<sup>p978</sup> is true, then return.
- 5. Let *browsingContext* be *thisTraversable*'s <u>active browsing context</u><sup>p978</sup>.
- Let sourceSnapshotParams be the result of <u>snapshotting source snapshot params<sup>p1001</sup></u> given thisTraversable's <u>active</u> <u>document<sup>p978</sup></u>.
- 7. If all the following are true:
  - *thisTraversable* is <u>script-closable</u><sup>p919</sup>;
  - the incumbent global object<sup>p1068</sup>'s browsing context<sup>p915</sup> is familiar with<sup>p991</sup> browsingContext; and
  - the incumbent global object<sup>p1068</sup>'s node navigable<sup>p979</sup> is allowed by sandboxing to navigate<sup>p1013</sup> thisTraversable, given sourceSnapshotParams

#### then:

- 1. Set *thisTraversable*'s <u>is closing <sup>p978</sup></u> to true.
- 2. <u>Queue a task<sup>p1106</sup></u> on the <u>DOM manipulation task source<sup>p1115</sup></u> to <u>close<sup>p985</sup></u> thisTraversable.

A <u>navigable<sup>p978</sup></u> is **script-closable** if its <u>active browsing context<sup>p978</sup></u> is an <u>auxiliary browsing context<sup>p987</sup></u> that was created by a script (as opposed to by an action of the user), or if it is a <u>top-level traversable<sup>p979</sup></u> whose <u>session history entries<sup>p979</sup></u>'s <u>size</u> is 1.

The **closed** getter steps are to return true if this's browsing context<sup>p915</sup> is null or its is closing<sup>p978</sup> is true; otherwise false.

The **stop()** method steps are:

1. If <u>this</u>'s <u>navigable<sup>p915</sup></u> is null, then return.

## 2. Stop loading<sup>p1056</sup> this's navigable<sup>p915</sup>.

## 7.2.2.2 Indexed access on the $Window^{p913}$ object $S^{p92}$

### For web developers (non-normative)

## window.length<sup>p920</sup>

Returns the number of <u>document-tree child navigables<sup>p984</sup></u>.

#### window[index]

Returns the <u>WindowProxy</u><sup>p925</sup> corresponding to the indicated <u>document-tree child navigables</u><sup>p984</sup>.

The **length** getter steps are to return this's associated **Document**<sup>p915</sup>'s document-tree child navigables<sup>p984</sup>'s size.

## Note

Indexed access to <u>document-tree child navigables<sup>p984</sup></u> is defined through the [[GetOwnProperty]]<sup>p926</sup> internal method of the WindowProxy<sup>p925</sup> object.

## 7.2.2.3 Named access on the Window<sup>p913</sup> object §<sup>p92</sup>

#### For web developers (non-normative)

#### window[name]

Returns the indicated element or collection of elements.

As a general rule, relying on this will lead to brittle code. Which IDs end up mapping to this API can vary over time, as new features are added to the web platform, for example. Instead of this, use document.getElementById() or document.guerySelector().

The **document-tree child navigable target name property set** of a <u>Window</u><sup>p913</sup> object *window* is the return value of running these steps:

- 1. Let *children* be the <u>document-tree child navigables <sup>p984</sup></u> of *window*'s <u>associated Document <sup>p915</sup></u>.
- 2. Let *firstNamedChildren* be an empty ordered set.
- 3. For each navigable of children:
  - 1. Let name be navigable's target name  $p^{979}$ .
  - 2. If *name* is the empty string, then <u>continue</u>.
  - 3. If firstNamedChildren contains a navigable<sup>p978</sup> whose target name<sup>p979</sup> is name, then continue.
  - 4. Append navigable to firstNamedChildren.
- 4. Let names be an empty ordered set.
- 5. <u>For each</u> *navigable* of *firstNamedChildren*:
  - 1. Let name be navigable's target name<sup>p979</sup>.
  - If navigable's active document<sup>p978</sup>'s origin is same origin<sup>p891</sup> with window's relevant settings object<sup>p1071</sup>'s origin<sup>p1064</sup>, then append name to names.
- 6. Return names.

#### Example

The two seperate iterations mean that in the following example, hosted on https://example.org/, assuming
https://elsewhere.example/ sets window.name<sup>p919</sup> to "spices", evaluating window.spices after everything has loaded will yield
undefined:

<iframe src=https://elsewhere.example.com/></iframe>
<iframe name=spices></iframe>

The <u>Window<sup>p913</sup></u> object <u>supports named properties</u>. The <u>supported property names</u> of a <u>Window<sup>p913</sup></u> object <u>window</u> at any moment consist of the following, in <u>tree order</u> according to the element that contributed them, ignoring later duplicates:

- window's document-tree child navigable target name property set<sup>p920</sup>;
- the value of the name content attribute for all <u>embed <sup>p396</sup></u>, <u>form <sup>p510</sup></u>, <u>img <sup>p343</sup></u>, and <u>object <sup>p398</sup></u> elements that have a non-empty name content attribute and are <u>in a document tree</u> with <u>window's associated Document <sup>p915</sup></u> as their <u>root</u>; and
- the value of the id<sup>p152</sup> content attribute for all HTML elements<sup>p45</sup> that have a non-empty id<sup>p152</sup> content attribute and are in a document tree with window's associated Document<sup>p915</sup> as their root.

To <u>determine the value of a named property</u> name in a <u>Window<sup>p913</sup></u> object window, the user agent must return the value obtained using the following steps:

1. Let *objects* be the list of <u>named objects<sup>p921</sup></u> of *window* with the name *name*.

#### Note

There will be at least one such object, since the algorithm would otherwise not have been invoked by Web IDL.

- 2. If *objects* contains a <u>navigable  $p^{978}$ </u>, then:
  - Let container be the first <u>navigable container<sup>p981</sup></u> in window's <u>associated Document<sup>p915</sup></u>'s <u>descendants</u> whose <u>content</u> <u>navigable<sup>p981</sup></u> is in *objects*.
  - Return container's <u>content navigable<sup>p981</sup>'s active WindowProxy<sup>p978</sup></u>.
- 3. Otherwise, if *objects* has only one element, return that element.
- Otherwise return an <u>HTMLCollection</u> rooted at *window*'s <u>associated Document<sup>p915</sup></u>, whose filter matches only <u>named</u> <u>objects<sup>p921</sup></u> of *window* with the name *name*. (By definition, these will all be elements.)

**Named objects** of <u>Window<sup>p913</sup></u> object window with the name name, for the purposes of the above algorithm, consist of the following:

- document-tree child navigables<sup>p984</sup> of window's associated Document<sup>p915</sup> whose target name<sup>p979</sup> is name;
- embed<sup>p396</sup>, form<sup>p510</sup>, img<sup>p343</sup>, or object<sup>p398</sup> elements that have a name content attribute whose value is name and are in a document tree with window's associated Document<sup>p915</sup> as their root; and
- <u>HTML elements<sup>p45</sup></u> that have an id<sup>p152</sup> content attribute whose value is *name* and are in a document tree with *window*'s associated Document<sup>p915</sup> as their root.

#### Note

Since the Window<sup>p913</sup> interface has the [Global] extended attribute, its named properties follow the rules for <u>named properties</u> objects rather than legacy platform objects.

## 7.2.2.4 Accessing related windows §<sup>p92</sup>

## For web developers (non-normative)

## window.top<sup>p922</sup>

Returns the <u>WindowProxy<sup>p925</sup></u> for the <u>top-level traversable<sup>p979</sup></u>.

## window.opener<sup>p922</sup></sup> [ = value ]</sup>

Returns the WindowProxy<sup>p925</sup> for the opener browsing context<sup>p987</sup>.

Returns null if there isn't one or if it has been set to null.

Can be set to null.

## window.parent<sup>p922</sup>

Returns the WindowProxy<sup>p925</sup> for the parent navigable<sup>p978</sup>.

## window.frameElement<sup>p922</sup>

Returns the <u>navigable container<sup>p981</sup></u> element.

Returns null if there isn't one, and in cross-origin situations.

## The top getter steps are:

- 1. If this's navigable<sup>p915</sup> is null, then return null.
- 2. Return this's navigable<sup>p915</sup>'s top-level traversable<sup>p980</sup>'s active WindowProxy<sup>p978</sup>.

### The **opener** getter steps are:

- 1. Let *current* be <u>this</u>'s <u>browsing context</u><sup>p915</sup>.
- 2. If *current* is null, then return null.
- 3. If *current*'s <u>opener browsing context<sup>p987</sup></u> is null, then return null.
- 4. Return *current*'s <u>opener browsing context</u><sup>p987</sup>'s <u>WindowProxy</u><sup>p925</sup> object.

## The <u>opener<sup>p922</sup></u> setter steps are:

- If the given value is null and this's browsing context<sup>p915</sup> is non-null, then set this's browsing context<sup>p915</sup>'s opener browsing context<sup>p987</sup> to null.
- If the given value is non-null, then perform ? <u>DefinePropertyOrThrow(this</u>, "opener", { [[Value]]: the given value, [[Writable]]: true, [[Enumerable]]: true, [[Configurable]]: true }).

## Note

Setting window.opener<sup>p922</sup> to null clears the opener browsing context<sup>p987</sup> reference. In practice, this prevents future scripts from accessing their opener browsing context<sup>p987</sup>'s Window<sup>p913</sup> object.

By default, scripts can access their <u>opener browsing context<sup>p987</sup></u>'s <u>Window<sup>p913</sup></u> object through the <u>window.opener<sup>p922</sup></u> getter. E.g., a script can set window.opener.location, causing the <u>opener browsing context<sup>p987</sup></u> to navigate.

#### The parent getter steps are:

- 1. Let *navigable* be <u>this</u>'s <u>navigable</u><sup>p915</sup>.
- 2. If *navigable* is null, then return null.
- 3. If navigable's parent<sup>p978</sup> is not null, then set navigable to navigable's parent<sup>p978</sup>.
- 4. Return *navigable*'s <u>active WindowProxy</u><sup>p978</sup>.

#### The **frameElement** getter steps are:

- 1. Let *current* be this's node navigable<sup>p979</sup>.
- 2. If *current* is null, then return null.
- 3. Let *container* be *current*'s <u>container</u><sup>p981</sup>.
- 4. If *container* is null, then return null.
- If container's node document's origin is not same origin-domain<sup>p891</sup> with the current settings object<sup>p1070</sup>'s origin<sup>p1064</sup>, then return null.
- 6. Return *container*.

#### Example

An example of when these properties can return null is as follows:

```
<!DOCTYPE html>
<iframe></iframe>
<script>
"use strict";
const element = document.querySelector("iframe");
const iframeWindow = element.contentWindow;
element.remove();
console.assert(iframeWindow.top === null);
console.assert(iframeWindow.parent === null);
</script>
```

Here the browsing context<sup>p987</sup> corresponding to iframeWindow was nulled out<sup>p1054</sup> when element was removed from the document.

#### 7.2.2.5 Historical browser interface element APIs §P92

For historical reasons, the <u>Window<sup>p913</sup></u> interface had some properties that represented the visibility of certain web browser interface elements.

For privacy and interoperability reasons, those properties now return values that represent whether the  $\frac{Window^{p913}}{y}$ 's browsing context<sup>p915</sup>'s is popup<sup>p987</sup> property is true or false.

Each interface element is represented by a <u>BarProp<sup>p923</sup></u> object:

```
[DL [Exposed=Window]
interface BarProp {
    readonly attribute boolean visible;
};
```

For web developers (non-normative) window.locationbar<sup>p924</sup>.visible<sup>p923</sup> window.menubar<sup>p924</sup>.visible<sup>p923</sup> window.personalbar<sup>p924</sup>.visible<sup>p923</sup> window.scrollbars<sup>p924</sup>.visible<sup>p923</sup> window.statusbar<sup>p924</sup>.visible<sup>p923</sup> window.toolbar<sup>p924</sup>.visible<sup>p923</sup> Returns true if the Window<sup>p913</sup> is not a popup; otherwise, returns false.

The **visible** getter steps are:

- 1. Let *browsingContext* be this's relevant global object<sup>p1071</sup>'s browsing context<sup>p915</sup>.
- 2. If *browsingContext* is null, then return true.
- 3. Return the negation of *browsingContext*'s top-level browsing context<sup>p390</sup>'s is popup<sup>p987</sup>.

The following <u>BarProp<sup>p923</sup></u> objects must exist for each <u>Window<sup>p913</sup></u> object:

#### The location bar BarProp object

Historically represented the user interface element that contains a control that displays the browser's location bar.

#### The menu bar BarProp object

Historically represented the user interface element that contains a list of commands in menu form, or some similar interface concept.

#### The personal bar BarProp object

Historically represented the user interface element that contains links to the user's favorite pages, or some similar interface concept.

### The scrollbar BarProp object

Historically represented the user interface element that contains a scrolling mechanism, or some similar interface concept.

#### The status bar BarProp object

Historically represented a user interface element found immediately below or after the document, as appropriate for the user's media, which typically provides information about ongoing network activity or information about elements that the user's pointing device is currently indicating.

### The toolbar BarProp object

Historically represented the user interface element found immediately above or before the document, as appropriate for the user's media, which typically provides session history traversal<sup>p1029</sup> controls (back and forward buttons, reload buttons, etc.).

The locationbar attribute must return the location bar BarProp object<sup>p923</sup>.

The menubar attribute must return the menu bar BarProp object<sup>p923</sup>.

The **personalbar** attribute must return the personal bar BarProp object<sup>p924</sup>.

The scrollbars attribute must return the scrollbar BarProp object<sup>p924</sup>.

The **statusbar** attribute must return the status bar BarProp object<sup>p924</sup>.

The **toolbar** attribute must return <u>the toolbar BarProp object<sup>p924</sup></u>.

For historical reasons, the **status** attribute on the <u>Window<sup>p913</sup></u> object must, on getting, return the last string it was set to, and on setting, must set itself to the new value. When the <u>Window<sup>p913</sup></u> object is created, the attribute must be set to the empty string. It does not do anything else.

## 7.2.2.6 Script settings for Window<sup>p913</sup> objects §<sup>p92</sup>

To **set up a window environment settings object**, given a <u>URL creationURL</u>, a <u>JavaScript execution context</u> execution context, null or an <u>environment<sup>p1063</sup></u> reservedEnvironment, a <u>URL topLevelCreationURL</u>, and an <u>origin<sup>p890</sup></u> topLevelOrigin, run these steps:

- 1. Let *realm* be the value of *execution context*'s Realm component.
- 2. Let window be realm's global object<sup>p1065</sup>.
- 3. Let settings object be a new environment settings object<sup>p1064</sup> whose algorithms are defined as follows:

### The realm execution context<sup>p1064</sup>

Return execution context.

## The module map<sup>p1064</sup>

Return the module map<sup>p129</sup> of window's associated Document<sup>p915</sup>.

## The API base URL<sup>p1064</sup>

Return the current <u>base URL <sup>p95</sup></u> of *window*'s <u>associated Document <sup>p915</sup></u>.

## The origin<sup>p1064</sup>

Return the origin of window's associated Document<sup>p915</sup>.

### The policy container<sup>p1064</sup>

Return the policy container<sup>p129</sup> of window's associated Document<sup>p915</sup>.

## The cross-origin isolated capability p1064

Return true if both of the following hold, and false otherwise:

1. realm's agent cluster's cross-origin-isolation mode<sup>p1061</sup> is "concrete<sup>p991</sup>", and

2. window's associated Document<sup>p915</sup> is allowed to use<sup>p394</sup> the "cross-origin-isolated<sup>p73</sup>" feature.

### The time origin<sup>p1064</sup>

Return window's associated Document<sup>p915</sup>'s load timing info<sup>p132</sup>'s navigation start time<sup>p132</sup>.

- 4. If reservedEnvironment is non-null, then:
  - Set settings object's id p1063 to reservedEnvironment's id p1063, target browsing context p1064 to reservedEnvironment's target browsing context p1064, and active service worker p1064 to reservedEnvironment's active service worker p1064.
  - 2. Set *reservedEnvironment*'s  $id^{p1063}$  to the empty string.

### Note

The identity of the reserved environment is considered to be fully transferred to the created <u>environment</u> settings object<sup>p1064</sup>. The reserved environment is not searchable by the <u>environment<sup>p1063</sup></u> 's id<sup>p1063</sup> from this point on.

- Otherwise, set settings object's id p1063 to a new unique opaque string, settings object's target browsing context to null, and settings object's active service worker p1064 to null.
- Set settings object's creation URL<sup>p1063</sup> to creationURL, settings object's top-level creation URL<sup>p1063</sup> to topLevelCreationURL, and settings object's top-level origin<sup>p1064</sup> to topLevelOrigin.
- 7. Set *realm*'s [[HostDefined]] field to *settings object*.

# 7.2.3 The <u>WindowProxy</u><sup>p925</sup> exotic object §<sup>p92</sup>

A **WindowProxy** is an exotic object that wraps a <u>Window<sup>p913</sup></u> ordinary object, indirecting most operations through to the wrapped object. Each <u>browsing context<sup>p987</sup></u> has an associated <u>WindowProxy<sup>p925</sup></u> object. When the <u>browsing context<sup>p987</sup></u> is <u>navigated<sup>p1003</sup></u>, the <u>Window<sup>p913</sup></u> object wrapped by the <u>browsing context<sup>p987</sup></u>'s associated <u>WindowProxy<sup>p925</sup></u> object is changed.

The <u>WindowProxy<sup>p925</sup></u> exotic object must use the ordinary internal methods except where it is explicitly specified otherwise below.

There is no <u>WindowProxy</u><sup>p925</sup> interface object.

Every WindowProxy<sup>p925</sup> object has a [[Window]] internal slot representing the wrapped Window<sup>p913</sup> object.

## Note

Although <u>WindowProxy<sup>p925</sup></u> is named as a "proxy", it does not do polymorphic dispatch on its target's internal methods as a real proxy would, due to a desire to reuse machinery between <u>WindowProxy<sup>p925</sup></u> and <u>Location<sup>p929</sup></u> objects. As long as the <u>Window<sup>p913</sup></u> object remains an ordinary object this is unobservable and can be implemented either way.

## 7.2.3.1 [[GetPrototypeOf]] ( ) $S^{p92}$

- 1. Let *W* be the value of the [[Window]]<sup>p925</sup> internal slot of **this**.
- 2. If <u>IsPlatformObjectSameOrigin<sup>p911</sup>(</u>*W*) is true, then return ! <u>OrdinaryGetPrototypeOf(</u>*W*).
- 3. Return null.

## 7.2.3.2 [[SetPrototypeOf]] ( V ) $S^{p92}$

1. Return ! <u>SetImmutablePrototype</u>(**this**, *V*).

## 7.2.3.3 [[IsExtensible]] ( ) $\delta^{p92}$

1. Return true.

## 7.2.3.4 [[PreventExtensions]] ( ) $\delta^{p92}$

1. Return false.

## 7.2.3.5 [[GetOwnProperty]] ( P ) § P92

- 1. Let *W* be the value of the [[Window]]<sup>p925</sup> internal slot of **this**.
- 2. If *P* is an <u>array index property name</u>, then:
  - 1. Let *index* be ! ToUint32(P).
  - 2. Let children be the document-tree child navigables p984 of W's associated Document p915.
  - 3. Let value be undefined.
  - 4. If *index* is less than *children*'s <u>size</u>, then:
    - Sort children in ascending order, with navigableA being less than navigableB if navigableA's container<sup>p981</sup> was inserted into W's associated Document<sup>p915</sup> earlier than navigableB's container<sup>p981</sup> was.
    - 2. Set value to children[index]'s active WindowProxy<sup>p978</sup>.
  - 5. If *value* is undefined, then:
    - 1. If <u>IsPlatformObjectSameOrigin<sup>p911</sup></u>(W) is true, then return undefined.
    - 2. Throw a <u>"SecurityError" DOMException</u>.
  - 6. Return PropertyDescriptor { [[Value]]: value, [[Writable]]: false, [[Enumerable]]: true, [[Configurable]]: true }.
- 3. If <u>IsPlatformObjectSameOrigin<sup>p911</sup></u>(W) is true, then return ! <u>OrdinaryGetOwnProperty</u>(W, P).

## Note

This is a <u>willful violation<sup>p28</sup></u> of the JavaScript specification's <u>invariants of the essential internal methods</u> to maintain compatibility with existing web content. See <u>tc39/ecma262 issue #672</u> for more information. [JAVASCRIPT]<sup>p1459</sup>

- 4. Let property be CrossOriginGetOwnPropertyHelper<sup>p912</sup>(W, P).
- 5. If *property* is not undefined, then return *property*.
- 6. If property is undefined and P is in W's document-tree child navigable target name property set<sup>p920</sup>, then:
  - 1. Let value be the <u>active WindowProxy<sup>p978</sup></u> of the <u>named object<sup>p921</sup></u> of W with the name P.
  - 2. Return PropertyDescriptor { [[Value]]: value, [[Enumerable]]: false, [[Writable]]: false, [[Configurable]]: true }.

## Note

The reason the property descriptors are non-enumerable, despite this mismatching the same-origin behavior, is for compatibility with existing web content. See <u>issue #3183</u> for details.

7. Return ? <u>CrossOriginPropertyFallback <sup>p911</sup>(P)</u>.

## 7.2.3.6 [[DefineOwnProperty]] ( P, Desc ) §P92

1. Let *W* be the value of the [[Window]]<sup>p925</sup> internal slot of **this**.

- 2. If <u>IsPlatformObjectSameOrigin<sup>p911</sup></u>(*W*) is true, then:
  - 1. If *P* is an <u>array index property name</u>, return false.
  - 2. Return ? <u>OrdinaryDefineOwnProperty</u>(*W*, *P*, *Desc*).

## Note

This is a willful violation<sup>p28</sup> of the JavaScript specification's invariants of the essential internal methods to maintain compatibility with existing web content. See <u>tc39/ecma262 issue #672</u> for more information. [JAVASCRIPT]<sup>p1459</sup>

3. Throw a <u>"SecurityError" DOMException</u>.

## 7.2.3.7 [[Get]] ( P, Receiver ) § P92

- 1. Let *W* be the value of the [[Window]]<sup>p925</sup> internal slot of **this**.
- Check if an access between two browsing contexts should be reported<sup>p899</sup>, given the current global object<sup>p1070</sup>'s browsing context<sup>p915</sup>, W's browsing context<sup>p915</sup>, P, and the current settings object<sup>p1070</sup>.
- 3. If <u>IsPlatformObjectSameOrigin<sup>p911</sup></u>(*W*) is true, then return ? <u>OrdinaryGet</u>(**this**, *P*, *Receiver*).
- 4. Return ? CrossOriginGet<sup>p913</sup>(this, P, Receiver).

## Note

this is passed rather than W as <u>OrdinaryGet</u> and <u>CrossOriginGet<sup>p913</sup></u> will invoke the [[GetOwnProperty]]<sup>p926</sup> internal method.

## 7.2.3.8 [[Set]] ( P, V, Receiver ) $S^{p92}$

- 1. Let *W* be the value of the [[Window]]<sup>p925</sup> internal slot of **this**.
- Check if an access between two browsing contexts should be reported<sup>p899</sup>, given the current global object<sup>p1070</sup>'s browsing context<sup>p987</sup>, W's browsing context<sup>p987</sup>, P, and the current settings object<sup>p1070</sup>.
- 3. If <u>IsPlatformObjectSameOrigin<sup>p911</sup></u>(*W*) is true, then:
  - 1. If *P* is an <u>array index property name</u>, then return false.
  - 2. Return ? OrdinarySet(W, P, V, Receiver).
- 4. Return ? <u>CrossOriginSet<sup>p913</sup></u>(**this**, *P*, *V*, *Receiver*).

## Note

**this** is passed rather than W as <u>CrossOriginSet<sup>p913</sup></u> will invoke the [[GetOwnProperty]]<sup>p926</sup> internal method.

## 7.2.3.9 [[Delete]] ( P ) §<sup>p92</sup>

- 1. Let *W* be the value of the [[Window]]<sup>p925</sup> internal slot of **this**.
- 2. If <u>IsPlatformObjectSameOrigin<sup>p911</sup></u>(*W*) is true, then:
  - 1. If *P* is an <u>array index property name</u>, then:
    - 1. Let *desc* be ! **this**.[[GetOwnProperty]](*P*).
    - 2. If *desc* is undefined, then return true.
    - 3. Return false.

- 2. Return ? <u>OrdinaryDelete(W, P)</u>.
- 3. Throw a <u>"SecurityError" DOMException</u>.

## 7.2.3.10 [[OwnPropertyKeys]] ( ) § P92

- 1. Let *W* be the value of the [[Window]]<sup>p925</sup> internal slot of **this**.
- 2. Let maxProperties be W's associated Document<sup>p915</sup>'s document-tree child navigables<sup>p984</sup>'s size.
- 3. Let *keys* be <u>the range</u> 0 to *maxProperties*, exclusive.
- 4. If IsPlatformObjectSameOrigin<sup>p911</sup>(W) is true, then return the concatenation of keys and OrdinaryOwnPropertyKeys(W).
- 5. Return the concatenation of keys and ! CrossOriginOwnPropertyKeys<sup>p913</sup>(W).

## 7.2.4 The Location<sup>p929</sup> interface §<sup>p92</sup>

Each <u>Window<sup>p913</sup></u> object is associated with a unique instance of a <u>Location<sup>p929</sup></u> object, allocated when the <u>Window<sup>p913</sup></u> object is created.

#### <sup>▲</sup>Warning!

The Location<sup>p929</sup> exotic object is defined through a mishmash of IDL, invocation of JavaScript internal methods postcreation, and overridden JavaScript internal methods. Coupled with its scary security policy, please take extra care while implementing this excrescence.

To create a Location<sup>p929</sup> object, run these steps:

- 1. Let *location* be a new <u>Location<sup>p929</sup> platform object</u>.
- 2. Let valueOf be location's relevant realm<sup>p1071</sup>.[[Intrinsics]].[[%Object.prototype.valueOf%]].
- Perform ! location.[[DefineOwnProperty]]("valueOf", { [[Value]]: valueOf, [[Writable]]: false, [[Enumerable]]: false, [[Configurable]]: false }).
- Perform ! location.[[DefineOwnProperty]](@@toPrimitive<sup>p57</sup>, { [[Value]]: undefined, [[Writable]]: false, [[Enumerable]]: false, [[Configurable]]: false }).
- 5. Set the value of the [[DefaultProperties]]<sup>p934</sup> internal slot of *location* to *location*.[[OwnPropertyKeys]]().
- 6. Return location.

### Note

The addition of valueOf and @@toPrimitive<sup>p57</sup> own data properties, as well as the fact that all of Location<sup>p929</sup>'s IDL attributes are marked [LegacyUnforgeable], is required by legacy code that consulted the Location<sup>p929</sup> interface, or stringified it, to determine the document URL, and then used it in a security-sensitive way. In particular, the valueOf, @@toPrimitive<sup>p57</sup>, and [LegacyUnforgeable] stringifier mitigations ensure that code such as foo[location] = bar or location + "" cannot be misdirected.

For web developers (non-normative)

```
document.location<sup>p928</sup> [ = value ]
```

```
window.location<sup>p928</sup> [ = value ]
```

Returns a Location<sup>p929</sup> object with the current page's location.

Can be set, to navigate to another page.

The <u>Document p128</u> object's location getter steps are to return <u>this</u>'s <u>relevant global object p1071</u>'s <u>Location p929</u> object, if <u>this</u> is <u>fully</u> active p992, and null otherwise.

The <u>Window<sup>p913</sup></u> object's **location** getter steps are to return <u>this</u>'s <u>Location<sup>p929</sup></u> object.

<u>Location<sup>p929</sup></u> objects provide a representation of the <u>URL</u> of their associated <u>Document<sup>p128</sup></u>, as well as methods for <u>navigating<sup>p1003</sup></u> and <u>reloading<sup>p1016</sup></u> the associated <u>navigable<sup>p978</sup></u>.

IDL	(IDL [Exposed=Window]			
	<pre>interface Location { // but see also additional c</pre>	interface Location { // but see also additional creation steps and overridden internal methods		
	[LegacyUnforgeable] stringifier attribute USVSt	<pre>[LegacyUnforgeable] stringifier attribute USVString href;</pre>		
	[LegacyUnforgeable] readonly attribute USVStrin	[LegacyUnforgeable] readonly attribute USVString origin;		
	[LegacyUnforgeable] attribute USVString protocol;			
	<pre>[LegacyUnforgeable] attribute USVString host;</pre>			
	[LegacyUnforgeable] attribute USVString hostnam	e;		
	<pre>[LegacyUnforgeable] attribute USVString port;</pre>			
	[LegacyUnforgeable] attribute USVString pathnam	e;		
	[LegacyUnforgeable] attribute USVString search;			
	[LegacyUnforgeable] attribute USVString hash;			
	[LegacyUnforgeable] undefined assign(USVString	url);		
	[LegacyUnforgeable] undefined replace(USVString	url);		
	<pre>[LegacyUnforgeable] undefined reload();</pre>			
	<pre>[LegacyUnforgeable, SameObject] readonly attrib };</pre>	<pre>ute DOMStringList ancestorOrigins;</pre>		

## For web developers (non-normative)

## location.toString()

## location.href<sup>p930</sup>

Returns the Location<sup>p929</sup> object's URL.

Can be set, to navigate to the given URL.

## location.origin<sup>p931</sup>

Returns the Location<sup>p929</sup> object's URL's origin.

## location.protocol<sup>p931</sup>

Returns the Location<sup>p929</sup> object's URL's scheme.

Can be set, to navigate to the same URL with a changed scheme.

## location.host<sup>p931</sup>

Returns the Location<sup>p929</sup> object's URL's host and port (if different from the default port for the scheme).

Can be set, to navigate to the same URL with a changed host and port.

### location.hostname<sup>p931</sup>

Returns the Location<sup>p929</sup> object's URL's host.

Can be set, to navigate to the same URL with a changed host.

## location.port<sup>p932</sup>

Returns the Location<sup>p929</sup> object's URL's port.

Can be set, to navigate to the same URL with a changed port.

## location.pathname<sup>p932</sup>

Returns the Location<sup>p929</sup> object's URL's path.

Can be set, to navigate to the same URL with a changed path.

## location.search<sup>p932</sup>

Returns the Location<sup>p929</sup> object's URL's query (includes leading "?" if non-empty).

Can be set, to navigate to the same URL with a changed query (ignores leading "?").

### location.hash<sup>p933</sup>

Returns the Location<sup>p929</sup> object's URL's fragment (includes leading "#" if non-empty). Can be set, to navigate to the same URL with a changed fragment (ignores leading "#").

## location.assign<sup>p933</sup>(url)

Navigates to the given URL.

## location.replace<sup>p934</sup>(url)

Removes the current page from the session history and navigates to the given URL.

## location.reload<sup>p934</sup>()

Reloads the current page.

## location.ancestorOrigins<sup>p934</sup>

Returns a DOMStringList<sup>p115</sup> object listing the origins of the <u>ancestor navigables<sup>p983</sup></u> active documents<sup>p978</sup>.

A Location<sup>p929</sup> object has an associated **relevant Document**, which is its <u>relevant global object<sup>p1071</sup></u>'s <u>browsing context<sup>p915</sup></u>'s <u>active</u> document<sup>p987</sup>, if this Location<sup>p929</sup> object's <u>relevant global object<sup>p1071</sup></u>'s <u>browsing context<sup>p915</sup></u> is non-null, and null otherwise.

A Location<sup>p929</sup> object has an associated **url**, which is this Location<sup>p929</sup> object's relevant Document<sup>p930</sup>'s URL, if this Location<sup>p929</sup> object's relevant Document<sup>p930</sup> is non-null, and <u>about:blank<sup>p53</sup></u> otherwise.

A Location<sup>p929</sup> object has an associated **ancestor origins list**. When a Location<sup>p929</sup> object is created, its <u>ancestor origins list<sup>p930</sup></u> must be set to a <u>DOMStringList<sup>p115</sup></u> object whose associated list is the <u>list</u> of strings that the following steps would produce:

- 1. Let *output* be a new <u>list</u> of strings.
- 2. Let *current* be the Location<sup>p929</sup> object's relevant Document<sup>p930</sup>.
- 3. While *current*'s <u>container document</u><sup>p981</sup> is non-null:
  - 1. Set *current* to *current*'s <u>container document</u><sup>p981</sup>.
  - 2. <u>Append</u> the <u>serialization</u><sup>p890</sup> of *current*'s <u>origin</u> to *output*.
- 4. Return output.

To **Location-object navigate** a Location<sup>p929</sup> object *location* to a <u>URL</u> *url*, optionally given a <u>NavigationHistoryBehavior<sup>p943</sup></u> *historyHandling* (default "auto<sup>p1003</sup>"):

- 1. Let navigable be location's relevant global object<sup>p1071</sup>'s navigable<sup>p915</sup>.
- 2. Let sourceDocument be the incumbent global object<sup>p1068</sup>'s associated Document<sup>p915</sup>.
- If *location*'s relevant <u>Document</u><sup>p930</sup> is not yet <u>completely loaded</u><sup>p1052</sup>, and the <u>incumbent global object</u><sup>p1068</sup> does not have <u>transient activation</u><sup>p824</sup>, then set *historyHandling* to "<u>replace</u><sup>p1093</sup>".
- 4. Navigate<sup>p1003</sup> navigable to url using sourceDocument, with <u>exceptionsEnabled<sup>p1003</sup></u> set to true and <u>historyHandling<sup>p1003</sup></u> set to historyHandling.

### The **href** getter steps are:

- If this's relevant Document<sup>p930</sup> is non-null and its <u>origin</u> is not <u>same origin-domain<sup>p891</sup></u> with the <u>entry settings object<sup>p1067</sup></u>'s <u>origin<sup>p1064</sup></u>, then throw a <u>"SecurityError" DOMException</u>.
- 2. Return this's url<sup>p930</sup>, serialized.

## The $href^{p930}$ setter steps are:

- 1. If this's relevant Document p930 is null, then return.
- 2. Let *url* be the result of <u>encoding-parsing a URL<sup>p96</sup></u> given the given value, relative to the <u>entry settings object<sup>p1067</sup></u>.
- 3. If *url* is failure, then throw a <u>"SyntaxError" DOMException</u>.
- 4. Location-object navigate<sup>p930</sup> this to url.

## Note

The href<sup>p930</sup> setter intentionally has no security check.

### The **origin** getter steps are:

- If this's relevant Document<sup>p930</sup> is non-null and its origin is not same origin-domain<sup>p891</sup> with the entry settings object<sup>p1067</sup>'s origin<sup>p1064</sup>, then throw a <u>"SecurityError" DOMException</u>.
- 2. Return the serialization <sup>p890</sup> of this's url<sup>p930</sup>'s origin.

## The **protocol** getter steps are:

- If this's relevant Document<sup>p930</sup> is non-null and its origin is not same origin-domain<sup>p891</sup> with the entry settings object<sup>p1067</sup>'s origin<sup>p1064</sup>, then throw a <u>"SecurityError" DOMException</u>.
- 2. Return this's url<sup>p930</sup>'s scheme, followed by ":".

## The **protocol**<sup>p931</sup> setter steps are:

- 1. If this's relevant Document p930 is null, then return.
- If this's relevant Document<sup>p930</sup>'s origin is not same origin-domain<sup>p891</sup> with the entry settings object<sup>p1067</sup>'s origin<sup>p1064</sup>, then throw a "SecurityError" DOMException.
- 3. Let *copyURL* be a copy of this's  $url^{p930}$ .
- 4. Let *possibleFailure* be the result of <u>basic URL parsing</u> the given value, followed by ":", with *copyURL* as <u>url</u> and <u>scheme start</u> <u>state</u> as <u>state override</u>.

## Note

Because the URL parser ignores multiple consecutive colons, providing a value of "https:" (or even "https::::") is the same as providing a value of "https".

- 5. If *possibleFailure* is failure, then throw a <u>"SyntaxError"</u> <u>DOMException</u>.
- 6. If *copyURL*'s <u>scheme</u> is not an <u>HTTP(S) scheme</u>, then terminate these steps.
- 7. Location-object navigate<sup>p930</sup> this to copyURL.

## The **host** getter steps are:

- If this's relevant Document<sup>p930</sup> is non-null and its origin is not same origin-domain<sup>p891</sup> with the entry settings object<sup>p1067</sup>'s origin<sup>p1064</sup>, then throw a "SecurityError" DOMException.
- 2. Let url be this's  $url^{p930}$ .
- 3. If *url*'s host is null, return the empty string.
- 4. If *url*'s port is null, return *url*'s host, serialized.
- 5. Return *url*'s <u>host</u>, <u>serialized</u>, followed by ":" and *url*'s <u>port</u>, <u>serialized</u>.

## The host p931 setter steps are:

- 1. If <u>this</u>'s <u>relevant Document</u><sup>p930</sup> is null, then return.
- If this's relevant Document<sup>p930</sup>'s origin is not same origin-domain<sup>p891</sup> with the entry settings object<sup>p1067</sup>'s origin<sup>p1064</sup>, then throw a "SecurityError" DOMException.
- 3. Let *copyURL* be a copy of this's url<sup>p930</sup>.
- 4. If *copyURL* has an <u>opaque path</u>, then return.
- 5. Basic URL parse the given value, with copyURL as url and host state as state override.
- 6. Location-object navigate<sup>p930</sup> this to copyURL.

#### The **hostname** getter steps are:

If this's relevant Document<sup>p930</sup> is non-null and its origin is not same origin-domain<sup>p891</sup> with the entry settings object<sup>p1067</sup>'s origin<sup>p1064</sup>, then throw a "SecurityError" DOMException.

- 2. If this's  $url^{p930}$ 's host is null, return the empty string.
- 3. Return this's url<sup>p930</sup>'s host, serialized.

The hostname<sup>p931</sup> setter steps are:

- 1. If <u>this</u>'s <u>relevant Document</u><sup>p930</sup> is null, then return.
- If this's relevant Document<sup>p930</sup>'s origin is not same origin-domain<sup>p891</sup> with the entry settings object<sup>p1067</sup>'s origin<sup>p1064</sup>, then throw a "SecurityError" DOMException.
- 3. Let *copyURL* be a copy of this's  $url^{p930}$ .
- 4. If *copyURL* has an <u>opaque path</u>, then return.
- 5. Basic URL parse the given value, with copyURL as url and hostname state as state override.
- 6. Location-object navigate<sup>p930</sup> this to copyURL.

The **port** getter steps are:

- If this's relevant Document<sup>p930</sup> is non-null and its origin is not same origin-domain<sup>p891</sup> with the entry settings object<sup>p1067</sup>'s origin<sup>p1064</sup>, then throw a <u>"SecurityError" DOMException</u>.
- 2. If this's  $url^{p930}$ 's port is null, return the empty string.
- 3. Return this's url<sup>p930</sup>'s port, serialized.

## The **port**<sup>p932</sup> setter steps are:

- 1. If this's relevant Document <sup>p930</sup> is null, then return.
- If this's relevant Document<sup>p930</sup>'s origin is not same origin-domain<sup>p891</sup> with the entry settings object<sup>p1067</sup>'s origin<sup>p1064</sup>, then throw a "SecurityError" DOMException.
- 3. Let *copyURL* be a copy of this's  $url^{p930}$ .
- 4. If *copyURL* <u>cannot have a username/password/port</u>, then return.
- 5. If the given value is the empty string, then set *copyURL*'s port to null.
- 6. Otherwise, basic URL parse the given value, with copyURL as url and port state as state override.
- 7. Location-object navigate<sup>p930</sup> this to copyURL.

### The **pathname** getter steps are:

- If this's relevant Document<sup>p930</sup> is non-null and its origin is not same origin-domain<sup>p891</sup> with the entry settings object<sup>p1067</sup>'s origin<sup>p1064</sup>, then throw a <u>"SecurityError" DOMException</u>.
- 2. Return the result of <u>URL path serializing</u> this <u>Location<sup>p929</sup></u> object's <u>url<sup>p930</sup></u>.

## The pathname p932 setter steps are:

- 1. If this's relevant Document <sup>p930</sup> is null, then return.
- If this's relevant Document<sup>p930</sup>'s origin is not same origin-domain<sup>p891</sup> with the entry settings object<sup>p1067</sup>'s origin<sup>p1064</sup>, then throw a <u>"SecurityError" DOMException</u>.
- 3. Let *copyURL* be a copy of this's  $url^{p930}$ .
- 4. If *copyURL* has an <u>opaque path</u>, then return.
- 5. Set *copyURL*'s path to the empty list.
- 6. Basic URL parse the given value, with copyURL as <u>url</u> and <u>path start state</u> as <u>state override</u>.
- 7. Location-object navigate<sup>p930</sup> this to copyURL.

The **search** getter steps are:

- If this's relevant Document<sup>p930</sup> is non-null and its origin is not same origin-domain<sup>p891</sup> with the entry settings object<sup>p1067</sup>'s origin<sup>p1064</sup>, then throw a <u>"SecurityError" DOMException</u>.
- 2. If <u>this</u>'s <u>url<sup>p930</sup></u>'s <u>query</u> is either null or the empty string, return the empty string.
- 3. Return "?", followed by this's url<sup>p930</sup>'s query.

### The <u>search<sup>p932</sup></u> setter steps are:

- 1. If this's relevant Document<sup>p930</sup> is null, then return.
- If this's relevant Document<sup>p930</sup>'s origin is not same origin-domain<sup>p891</sup> with the entry settings object<sup>p1067</sup>'s origin<sup>p1064</sup>, then throw a "SecurityError" DOMException.
- 3. Let *copyURL* be a copy of this's url<sup>p930</sup>.
- 4. If the given value is the empty string, set *copyURL*'s <u>query</u> to null.
- 5. Otherwise, run these substeps:
  - 1. Let input be the given value with a single leading "?" removed, if any.
  - 2. Set *copyURL*'s <u>query</u> to the empty string.
  - 3. <u>Basic URL parse input</u>, with null, the <u>relevant Document</u><sup>p930</sup>'s <u>document's character encoding</u>, *copyURL* as <u>url</u>, and <u>query state as <u>state override</u>.</u>
- 6. Location-object navigate<sup>p930</sup> this to copyURL.

#### The **hash** getter steps are:

- If this's relevant Document<sup>p930</sup> is non-null and its origin is not same origin-domain<sup>p891</sup> with the entry settings object<sup>p1067</sup>'s origin<sup>p1064</sup>, then throw a <u>"SecurityError" DOMException</u>.
- 2. If this's url<sup>p930</sup>'s fragment is either null or the empty string, return the empty string.
- 3. Return "#", followed by this's url<sup>p930</sup>'s fragment.

### The hash<sup>p933</sup> setter steps are:

- 1. If this's relevant Document p930 is null, then return.
- If this's relevant Document<sup>p930</sup>'s origin is not same origin-domain<sup>p891</sup> with the entry settings object<sup>p1067</sup>'s origin<sup>p1064</sup>, then throw a <u>"SecurityError" DOMException</u>.
- 3. Let *copyURL* be a copy of this's url<sup>p930</sup>.
- 4. Let *input* be the given value with a single leading "#" removed, if any.
- 5. Set *copyURL*'s fragment to the empty string.
- 6. <u>Basic URL parse</u> input, with copyURL as <u>url</u> and <u>fragment state</u> as <u>state override</u>.
- 7. If *copyURL*'s <u>fragment</u> is <u>this</u>'s <u>url<sup>p930</sup></u>'s <u>fragment</u>, then return.

#### Note

This bailout is necessary for compatibility with deployed content, which <u>redundantly sets location.hash on scroll</u>. It does not apply to other mechanisms of fragment navigation, such as the <u>location.href<sup>p930</sup></u> setter or <u>location.assign()<sup>p933</sup></u>.

8. Location-object navigate<sup>p930</sup> this to copyURL.

## Note

Unlike the equivalent API for the  $a^{p254}$  and  $area^{p468}$  elements, the hash  $p^{p33}$  setter does not special case the empty string, to remain compatible with deployed scripts.

- 1. If this's relevant Document <sup>p930</sup> is null, then return.
- If this's relevant Document<sup>p930</sup>'s origin is not same origin-domain<sup>p891</sup> with the entry settings object<sup>p1067</sup>'s origin<sup>p1064</sup>, then throw a "SecurityError" DOMException.
- 3. Let *urlRecord* be the result of <u>encoding-parsing a URL<sup>p96</sup></u> given *url*, relative to the <u>entry settings object<sup>p1067</sup></u>.
- 4. If *urlRecord* is failure, then throw a <u>"SyntaxError" DOMException</u>.
- 5. <u>Location-object navigate<sup>p930</sup> this</u> to *urlRecord*.

#### The **replace**(*url*) method steps are:

- 1. If <u>this</u>'s <u>relevant Document</u> <sup>p930</sup> is null, then return.
- 2. Let *urlRecord* be the result of <u>encoding-parsing a URL<sup>p96</sup></u> given *url*, relative to the <u>entry settings object<sup>p1067</sup></u>.
- 3. If *urlRecord* is failure, then throw a <u>"SyntaxError" DOMException</u>.
- 4. Location-object navigate<sup>p930</sup> this to urlRecord given "replace<sup>p1003</sup>".

### Note

The <u>replace()</u><sup>p934</sup> method intentionally has no security check.

### The **reload()** method steps are:

- 1. Let *document* be <u>this</u>'s <u>relevant Document</u><sup>p930</sup>.
- 2. If *document* is null, then return.
- If document's origin is not same origin-domain<sup>p891</sup> with the entry settings object<sup>p1067</sup>'s origin<sup>p1064</sup>, then throw a <u>"SecurityError" DOMException</u>.
- 4. <u>Reload<sup>p1016</sup></u> document's <u>node navigable<sup>p979</sup></u>.

## The **ancestorOrigins** getter steps are:

- 1. If this's relevant Document <sup>p930</sup> is null, then return an empty list.
- If this's relevant Document<sup>p930</sup>'s origin is not same origin-domain<sup>p891</sup> with the entry settings object<sup>p1067</sup>'s origin<sup>p1064</sup>, then throw a "SecurityError" DOMException.
- 3. Otherwise, return this's ancestor origins list<sup>p930</sup>.

#### <sup>▲</sup>Warning!

The details of how the <u>ancestorOrigins<sup>p934</sup></u> attribute works are still controversial and might change. See <u>issue #1918</u> for more information.

As explained earlier, the Location<sup>p929</sup> exotic object requires additional logic beyond IDL for security purposes. The Location<sup>p929</sup> object must use the ordinary internal methods except where it is explicitly specified otherwise below.

Also, every Location<sup>p929</sup> object has a **[[DefaultProperties]]** internal slot representing its own properties at time of its creation.

## 7.2.4.1 [[GetPrototypeOf]] ( ) § P93

- 1. If <u>IsPlatformObjectSameOrigin<sup>p911</sup></u>(**this**) is true, then return ! <u>OrdinaryGetPrototypeOf</u>(**this**).
- 2. Return null.

# 7.2.4.2 [[SetPrototypeOf]] ( V ) § "93

1. Return ! <u>SetImmutablePrototype</u>(**this**, *V*).

## 7.2.4.3 [[IsExtensible]] ( ) § "93

1. Return true.

## 7.2.4.4 [[PreventExtensions]] ( ) $\S^{p93}$

1. Return false.

# 7.2.4.5 [[GetOwnProperty]] ( P ) § "93

- 1. If <u>IsPlatformObjectSameOrigin<sup>p911</sup></u>(**this**) is true, then:
  - 1. Let *desc* be <u>OrdinaryGetOwnProperty</u>(**this**, *P*).
  - 2. If the value of the [[DefaultProperties]]<sup>p934</sup> internal slot of **this** contains *P*, then set *desc*.[[Configurable]] to true.
  - 3. Return desc.
- 2. Let *property* be <u>CrossOriginGetOwnPropertyHelper</u><sup>p912</sup>(**this**, *P*).
- 3. If *property* is not undefined, then return *property*.
- 4. Return ? <u>CrossOriginPropertyFallback<sup>p911</sup></u>(*P*).

# 7.2.4.6 [[DefineOwnProperty]] ( *P*, *Desc* ) §

- 1. If <u>IsPlatformObjectSameOrigin<sup>p911</sup></u>(**this**) is true, then:
  - 1. If the value of the [[DefaultProperties]]<sup>p934</sup> internal slot of **this** contains *P*, then return false.
  - 2. Return ? OrdinaryDefineOwnProperty(this, P, Desc).
- 2. Throw a "SecurityError" DOMException.

## 7.2.4.7 [[Get]] ( P, Receiver ) § "93

- 1. If <u>IsPlatformObjectSameOrigin<sup>p911</sup></u>(**this**) is true, then return ? <u>OrdinaryGet</u>(**this**, *P*, *Receiver*).
- 2. Return ? CrossOriginGet<sup>p913</sup>(this, P, Receiver).

## 7.2.4.8 [[Set]] ( P, V, Receiver ) § "93

- 1. If <u>IsPlatformObjectSameOrigin<sup>p911</sup></u>(**this**) is true, then return ? <u>OrdinarySet</u>(**this**, *P*, *V*, *Receiver*).
- 2. Return ? CrossOriginSet<sup>p913</sup>(this, P, V, Receiver).

## 7.2.4.9 [[Delete]] ( P ) §<sup>p93</sup>

1. If <u>IsPlatformObjectSameOrigin<sup>p911</sup></u>(**this**) is true, then return ? <u>OrdinaryDelete</u>(**this**, *P*).

## 7.2.4.10 [[OwnPropertyKeys]] ( ) § P93

- 1. If IsPlatformObjectSameOrigin<sup>p911</sup>(this) is true, then return OrdinaryOwnPropertyKeys(this).
- 2. Return <u>CrossOriginOwnPropertyKeys<sup>p913</sup></u>(this).

# **7.2.5 The History**<sup>p936</sup> interface $S_{2}^{p93}$

```
enum ScrollRestoration { "auto", "manual" };
[Exposed=Window]
interface History {
  readonly attribute unsigned long length;
  attribute ScrollRestoration scrollRestoration;
  readonly attribute any state;
  undefined go(optional long delta = 0);
  undefined back();
  undefined forward();
  undefined pushState(any data, DOMString unused, optional USVString? url = null);
  undefined replaceState(any data, DOMString unused, optional USVString? url = null);
 };
```

#### For web developers (non-normative)

## history<sup>p937</sup>.length<sup>p937</sup>

Returns the number of overall session history entries p979 for the current traversable navigable p979.

#### history<sup>p937</sup>.scrollRestoration<sup>p937</sup>

Returns the scroll restoration mode<sup>p994</sup> of the active session history entry<sup>p978</sup>.

## history<sup>p937</sup>.scrollRestoration<sup>p937</sup> = value

Set the scroll restoration mode<sup>p994</sup> of the active session history entry<sup>p978</sup> to value.

## history<sup>p937</sup>.state<sup>p937</sup>

Returns the classic history API state<sup>p994</sup> of the active session history entry<sup>p978</sup>, deserialized into a JavaScript value.

## history<sup>p937</sup>.go<sup>p937</sup>()

Reloads the current page.

## history<sup>p937</sup>.go<sup>p937</sup>(delta)

Goes back or forward the specified number of steps in the overall <u>session history entries<sup>p979</sup></u> list for the current <u>traversable</u> <u>navigable<sup>p979</sup></u>.

A zero delta will reload the current page.

If the delta is out of range, does nothing.

### history<sup>p937</sup>.back<sup>p938</sup>()

Goes back one step in the overall session history entries p979 list for the current traversable navigable p979.

If there is no previous page, does nothing.

## history $p^{p937}$ .forward $p^{p938}$ ()

Goes forward one step in the overall session history entries p979 list for the current traversable navigable p979.

If there is no next page, does nothing.

### history<sup>p937</sup>.pushState<sup>p938</sup>(data, "")

Adds a new entry into session history with its <u>classic history API state<sup>p994</sup></u> set to a serialization of *data*. The <u>active history</u> <u>entry<sup>p978</sup>'s URL<sup>p994</sup></u> will be copied over and used for the new entry's URL.

(The second parameter exists for historical reasons, and cannot be omitted; passing the empty string is traditional.)

## history<sup>p937</sup>.pushState<sup>p938</sup>(data, "", url)

Adds a new entry into session history with its <u>classic history API state<sup>p994</sup></u> set to a serialization of *data*, and with its <u>URL<sup>p994</sup></u> set to *url*.

If the current <u>Document<sup>p128</sup> cannot have its URL rewritten<sup>p38</sup></u> to *url*, a <u>"SecurityError" DOMException</u> will be thrown.

(The second parameter exists for historical reasons, and cannot be omitted; passing the empty string is traditional.)

## history<sup>p937</sup>.replaceState<sup>p938</sup>(data, "")

Updates the <u>classic history API state<sup>p994</sup></u> of the <u>active session history entry<sup>p978</sup></u> to a structured clone of *data*.

(The second parameter exists for historical reasons, and cannot be omitted; passing the empty string is traditional.)

#### history<sup>p937</sup>.replaceState<sup>p938</sup>(data, "", url)

Updates the <u>classic history API state<sup>p994</sup></u> of the <u>active session history entry<sup>p978</sup></u> to a structured clone of *data*, and its <u>URL<sup>p994</sup></u> to *url*.

If the current <u>Document<sup>p128</sup></u> cannot have its URL rewritten<sup>p938</sup> to *url*, a <u>"SecurityError" DOMException</u> will be thrown.

(The second parameter exists for historical reasons, and cannot be omitted; passing the empty string is traditional.)

A <u>Document<sup>p128</sup></u> has a **history object**, a <u>History<sup>p936</sup></u> object.

The **history** getter steps are to return this's associated Document<sup>p915</sup>'s history object<sup>p937</sup>.

Each <u>History <sup>p936</sup></u> object has **state**, initially null.

Each <u>History<sup>p936</sup></u> object has a **length**, a non-negative integer, initially 0.

Each <u>History</u><sup>p936</sup> object has an **index**, a non-negative integer, initially 0.

#### Note

Although the index<sup>p937</sup> is not directly exposed, it can be inferred from changes to the length<sup>p937</sup> during synchronous navigations. In fact, that is what it's used for.

The **length** getter steps are:

- If this's relevant global object<sup>p1071</sup>'s associated Document<sup>p915</sup> is not fully active<sup>p992</sup>, then throw a <u>"SecurityError"</u> DOMException.
- 2. Return this's length<sup>p937</sup>.

#### The **scrollRestoration** getter steps are:

- If this's relevant global object<sup>p1071</sup>'s associated Document<sup>p915</sup> is not fully active<sup>p992</sup>, then throw a <u>"SecurityError"</u> <u>DOMException</u>.
- 2. Return this's node navigable<sup>p979</sup>'s active session history entry<sup>p978</sup>'s scroll restoration mode<sup>p994</sup>.

The <u>scrollRestoration<sup>p937</sup></u> setter steps are:

- If this's relevant global object<sup>p1071</sup>'s associated Document<sup>p915</sup> is not fully active<sup>p992</sup>, then throw a <u>"SecurityError"</u> DOMException.
- 2. Set this's node navigable<sup>p979</sup>'s active session history entry<sup>p978</sup>'s scroll restoration mode<sup>p994</sup> to the given value.

The **state** getter steps are:

- If this's relevant global object<sup>p1071</sup>'s associated Document<sup>p915</sup> is not fully active<sup>p992</sup>, then throw a "SecurityError" DOMException.
- 2. Return this's state<sup>p937</sup>.

The **go**(*delta*) method steps are to <u>delta traverse<sup>p938</sup></u> this given *delta*.

The **back()** method steps are to delta traverse<sup>p938</sup></sup> this given <math>-1.</sup>

The **forward()** method steps are to <u>delta traverse<sup>p938</sup></u> this given +1.

To **delta traverse** a <u>History</u><sup>p936</sup> object *history* given an integer *delta*:

- 1. Let *document* be *history*'s <u>relevant global object</u><sup>p1071</sup>'s <u>associated Document</u><sup>p915</sup>.
- 2. If *document* is not <u>fully active<sup>p992</sup></u>, then throw a <u>"SecurityError" DOMException</u>.
- 3. If *delta* is 0, then <u>reload</u><sup>p1016</sup> *document*'s <u>node navigable</u><sup>p979</sup>, and return.
- 4. <u>Traverse the history by a delta plote</u> given *document*'s <u>node navigable prove</u>'s <u>traversable navigable prove</u>, *delta*, and with <u>sourceDocument</u> set to *document*.

The **pushState**(*data*, *unused*, *url*) method steps are to run the <u>shared history push/replace state steps</u><sup>p938</sup> given <u>this</u>, *data*, *url*, and "<u>push</u><sup>p1003</sup>".

The **replaceState**(*data*, *unused*, *url*) method steps are to run the <u>shared history push/replace state steps</u><sup>p938</sup> given <u>this</u>, *data*, *url*, and "<u>replace</u><sup>p1003</sup>".

The **shared history push/replace state steps**, given a <u>History</u><sup>p936</sup> *history*, a value *data*, a <u>scalar value string</u>-or-null *url*, and a <u>history handling behavior</u><sup>p1003</sup> *historyHandling*, are:

- 1. Let *document* be *history*'s associated <u>Document</u><sup>p128</sup>.
- 2. If *document* is not <u>fully active<sup>p992</sup></u>, then throw a <u>"SecurityError" DOMException</u>.
- 3. Optionally, return. (For example, the user agent might disallow calls to these methods that are invoked on a timer, or from event listeners that are not triggered in response to a clear user action, or that are invoked in rapid succession.)
- 4. Let *serializedData* be <u>StructuredSerializeForStorage<sup>p121</sup></u>(*data*). Rethrow any exceptions.
- 5. Let *newURL* be *document*'s <u>URL</u>.
- 6. If *url* is not null or the empty string, then:
  - Set *newURL* to the result of <u>encoding-parsing a URL<sup>p96</sup></u> given *url*, relative to the <u>relevant settings object<sup>p1071</sup></u> of *history*.
  - 2. If *newURL* is failure, then throw a "SecurityError" DOMException.
  - 3. If document cannot have its URL rewritten<sup>p938</sup> to newURL, then throw a "SecurityError" DOMException.

#### Note

```
The special case for the empty string here is historical, and leads to different resulting URLs when comparing code such as location.href = "" (which performs URL parsing on the empty string) versus history.pushState(null, "", "") (which bypasses it).
```

- 7. Let navigation be history's relevant global object<sup>p1071</sup>'s navigation API<sup>p944</sup>.
- Let continue be the result of firing a push/replace/reload navigate event<sup>p966</sup> at navigation with <u>navigationType<sup>p966</sup></u> set to historyHandling, <u>isSameDocument<sup>p966</sup></u> set to true, <u>destinationURL<sup>p966</sup></u> set to newURL, and <u>classicHistoryAPIState<sup>p966</sup></u> set to serializedData.
- 9. If *continue* is false, then return.
- Run the <u>URL and history update steps <sup>p1017</sup></u> given document and newURL, with <u>serializedData <sup>p1017</sup></u> set to serializedData and <u>historyHandling <sup>p1017</sup></u> set to historyHandling.

User agents may limit the number of state objects added to the session history per page. If a page hits the <u>implementation-defined</u> limit, user agents must remove the entry immediately after the first entry for that <u>Document<sup>p128</sup></u> object in the session history after having added the new entry. (Thus the state history acts as a FIFO buffer for eviction, but as a LIFO buffer for navigation.)

A <u>Document</u><sup>p128</sup> document can have its URL rewritten to a <u>URL</u> targetURL if the following algorithm returns true:

1. Let *documentURL* be *document*'s <u>URL</u>.

- 2. If targetURL and documentURL differ in their scheme, username, password, host, or port components, then return false.
- 3. If *targetURL*'s <u>scheme</u> is an <u>HTTP(S)</u> <u>scheme</u>, then return true. (Differences in <u>path</u>, <u>query</u>, and <u>fragment</u> are allowed for <u>http:</u> and <u>https:</u> URLs.)
- 4. If *targetURL*'s <u>scheme</u> is "file", and *targetURL* and *documentURL* differ in their <u>path</u> component, then return false. (Differences in <u>query</u> and <u>fragment</u> are allowed for file: URLs.)
- 5. If *targetURL* and *documentURL* differ in their <u>path</u> component or <u>query</u> components, then return false. (Only differences in <u>fragment</u> are allowed for other types of URLs.)
- 6. Return true.

#### Example

document's URL	targetURL	can have its URL rewritten <sup>p938</sup>	
https://example.com/home	https://example.com/home#about	V	
https://example.com/home	https://example.com/home?page=shop	V	
https://example.com/home	https://example.com/shop	V	
https://example.com/home	https://user:pass@example.com/home	×	
https://example.com/home	http://example.com/home	×	
file:///path/to/x	file:///path/to/x#hash	V	
file:///path/to/x	file:///path/to/x?search	1	
file:///path/to/x	file:///path/to/y	×	
about:blank	about:blank#hash	1	
about:blank	about:blank?search	×	
about:blank	about:srcdoc	×	
data:text/html,foo	data:text/html,foo#hash	1	
data:text/html,foo	data:text/html,foo?search	×	
data:text/html,foo	data:text/html,bar	×	
data:text/html,foo	data:bar	×	
blob:https://example.com/ 77becafe-657b-4fdc-8bd3-e83aaa5e8f43	blob:https://example.com/ 77becafe-657b-4fdc-8bd3-e83aaa5e8f43#hash	I	
blob:https://example.com/ 77becafe-657b-4fdc-8bd3-e83aaa5e8f43	<pre>blob:https://example.com/ 77becafe-657b-4fdc-8bd3-e83aaa5e8f43?search</pre>	×	
blob:https://example.com/ 77becafe-657b-4fdc-8bd3-e83aaa5e8f43	<pre>blob:https://example.com/anything</pre>	×	
blob:https://example.com/ 77becafe-657b-4fdc-8bd3-e83aaa5e8f43	blob:path	×	

Note how only the <u>URL</u> of the <u>Document<sup>p128</sup></u> matters, and not its <u>origin</u>. They can mismatch in cases like <u>about:blank<sup>p53</sup></u> <u>Document<sup>p128</sup></u>s with inherited origins, in sandboxed <u>iframe<sup>p387</sup></u>s, or when the <u>document.domain<sup>p893</sup></u> setter has been used.

## Example

Consider a game where the user can navigate along a line, such that the user is always at some coordinate, and such that the user can bookmark the page corresponding to a particular coordinate, to return to it later.

A static page implementing the x=5 position in such a game could look like the following:

```
<!DOCTYPE HTML>
<!-- this is https://example.com/line?x=5 -->
<html lang="en">
<title>Line Game - 5</title>
You are at coordinate 5 on the line.

<a href="?x=6">Advance to 6</a> or
<a href="?x=4">retreat to 4</a>?
```

The problem with such a system is that each time the user clicks, the whole page has to be reloaded. Here instead is another way

of doing it, using script:

```
<!DOCTYPE HTML>
<!-- this starts off as https://example.com/line?x=5 -->
<html lang="en">
<title>Line Game - 5</title>
You are at coordinate <span id="coord">5</span> on the line.
<q>
<a href="?x=6" onclick="go(1); return false;">Advance to 6</a> or
<a href="?x=4" onclick="go(-1); return false;">retreat to 4</a>?
<script>
var currentPage = 5; // prefilled by server
function go(d) {
  setupPage(currentPage + d);
  history.pushState(currentPage, "", '?x=' + currentPage);
}
onpopstate = function(event) {
  setupPage(event.state);
}
function setupPage(page) {
  currentPage = page;
   document.title = 'Line Game - ' + currentPage;
   document.getElementById('coord').textContent = currentPage;
   document.links[0].href = '?x=' + (currentPage+1);
   document.links[0].textContent = 'Advance to ' + (currentPage+1);
  document.links[1].href = '?x=' + (currentPage-1);
   document.links[1].textContent = 'retreat to ' + (currentPage-1);
}
</script>
```

In systems without script, this still works like the previous example. However, users that *do* have script support can now navigate much faster, since there is no network access for the same experience. Furthermore, contrary to the experience the user would have with just a naïve script-based approach, bookmarking and navigating the session history still work.

In the example above, the *data* argument to the <u>pushState()</u><sup>p938</sup> method is the same information as would be sent to the server, but in a more convenient form, so that the script doesn't have to parse the URL each time the user navigates.

## Example

Most applications want to use the same <u>scroll restoration mode<sup>p995</sup></u> value for all of their history entries. To achieve this they can set the <u>scrollRestoration<sup>p937</sup></u> attribute as soon as possible (e.g., in the first <u>script<sup>p648</sup></u> element in the document's <u>head<sup>p170</sup></u> element) to ensure that any entry added to the history session gets the desired scroll restoration mode.

```
<head>
<script>
if ('scrollRestoration' in history)
history.scrollRestoration = 'manual';
</script>
</head>
```

# 7.2.6 The navigation API $S^{p94}$

#### 7.2.6.1 Introduction § p94

This section is non-normative.

The navigation API, provided by the global <u>navigation<sup>p944</sup></u> property, provides a modern and web application-focused way of managing navigations and history entries. It is a successor to the classic <u>location<sup>p928</sup></u> and <u>history<sup>p937</sup></u> APIs.

One ability the API provides is inspecting session history entries <sup>p994</sup>. For example, the following will display the entries' URLs in an ordered list:

```
const ol = document.createElement("ol");
ol.start = 0; // so that the list items' ordinal values match up with the entry indices
for (const entry of navigation.entries()) {
    const li = document.createElement("li");
    if (entry.index < navigation.currentEntry.index) {
        li.className = "backward";
    } else if (entry.index > navigation.currentEntry.index) {
        li.className = "forward";
    } else {
        li.className = "current";
    }
    li.textContent = entry.url;
    ol.append(li);
}
```

The <u>navigation.entries()</u><sup>p949</sup> array contains <u>NavigationHistoryEntry</u><sup>p947</sup> instances, which have other useful properties in addition to the <u>url</u><sup>p948</sup> and <u>index</u><sup>p949</sup> properties shown here. Note that the array only contains <u>NavigationHistoryEntry</u><sup>p947</sup> objects that represent the current <u>navigable</u><sup>p978</sup>, and thus its contents are not impacted by navigations inside <u>navigable containers</u><sup>p981</sup> such as <u>iframe</u><sup>p387</sup>s, or by navigations of the <u>parent navigable</u><sup>p978</sup> in cases where the navigation API is itself being used inside an <u>iframe</u><sup>p387</sup>. Additionally, it only contains <u>NavigationHistoryEntry</u><sup>p947</sup> objects representing same-<u>origin</u><sup>p890</sup> <u>session history entries</u><sup>p994</sup>, meaning that if the user has visited other origins before or after the current one, there will not be corresponding <u>NavigationHistoryEntry</u><sup>p947</sup>s.

The navigation API can also be used to navigate, reload, or traverse through the history:

```
<button onclick="navigation.reload()">Reload</button>
<input type="url" id="navigationURL">
<button onclick="navigation.navigate(navigationURL.value)">Navigate</button>
<button id="backButton" onclick="navigation.back()">Back</button>
<button id="backButton" onclick="navigation.back()">Back</button>
<button id="forwardButton" onclick="navigation.forward()">Forward</button>
<select id="traversalDestinations"></select>
<button id="goButton" onclick="navigation.traverseTo(traversalDestinations.value)">Traverse To</button>
<script>
backButton.disabled = !navigation.canGoBack;
forwardButton.disabled = !navigation.canGoForward;

for (const entry of navigation.entries()) {
    traversalDestinations.append(new Option(entry.url, entry.key));
    }
    </script>
</screen="2"></screen="2"></screen="2"></screen="2"></screen="2"></screen="2"></screen="2"></screen="2"></screen="2"></screen="2"></screen="2"></screen="2"></screen="2"></screen="2"></screen="2"></screen="2"></screen="2"></screen="2"></screen="2"></screen="2"></screen="2"></screen="2"></screen="2"></screen="2"></screen="2"></screen="2"></screen="2"></screen="2"></screen="2"></screen="2"></screen="2"></screen="2"></screen="2"></screen="2"></screen="2"></screen="2"></screen="2"></screen="2"></screen="2"></screen="2"></screen="2"></screen="2"></screen="2"></screen="2"></screen="2"></screen="2"></screen="2"></screen="2"></screen="2"></screen="2"></screen="2"></screen="2"></screen="2"></screen="2"></screen="2"></screen="2"></screen="2"></screen="2"></screen="2"></screen="2"></screen="2"></screen="2"></screen="2"></screen="2"></screen="2"></screen="2"></screen="2"></screen="2"></screen="2"></screen="2"></screen="2"></screen="2"></screen="2"></screen="2"></screen="2"></screen="2"></screen="2"></screen="2"></screen="2"></screen="2"></screen="2"></screen="2"></screen="2"></screen="2"></screen="2"</screen="2"></screen="2"</screen="2"</screen="2"</screen="2"</screen="2"</screen="2"</screen="2"</screen="2"</screen="2"</screen="2"</screen="2"</screen="2"</screen="2"</scr
```

Note that traversals are again limited to same-origin<sup>p890</sup> destinations, meaning that, for example, <u>navigation.canGoBack<sup>p950</sup></u> will be false if the previous <u>session history entry<sup>p994</sup></u> is for a page from another origin.</u></sup></u></sup>

The most powerful part of the navigation API is the <u>navigate<sup>p1452</sup></u> event, which fires whenever almost any navigation or traversal occurs in the current <u>navigable<sup>p978</sup></u>:

```
navigation.onnavigate = event => {
  console.log(event.navigationType); // "push", "replace", "reload", or "traverse"
  console.log(event.destination.url);
  console.log(event.userInitiated);
  // ... and other useful properties
};
```

(The event will not fire for location bar-initiated navigations<sup>p1058</sup>, or navigations initiated from other windows, when the destination of the navigation is a new document.)

Much of the time, the event's cancelable property will be true, meaning this event can be canceled using preventDefault():

```
navigation.onnavigate = event => {
  if (event.cancelable && isDisallowedURL(event.destination.url)) {
    alert(`Please don't go to ${event.destination.url}!`);
    event.preventDefault();
  }
};
```

The <u>cancelable</u> property will be false for some "<u>traverse<sup>p945</sup></u>" navigations, such as those taking place inside <u>child navigables<sup>p981</sup></u>, those crossing to new origins, or when the user attempts to traverse again shortly after a previous call to <u>preventDefault()</u> prevented them from doing so.

The <u>NavigateEvent<sup>p961</sup></u>'s <u>intercept()</u><sup>p963</sup> method allows intercepting a navigation and converting it into a same-document navigation:

```
navigation.addEventListener("navigate", e => {
 // Some navigations, e.g. cross-origin navigations, we cannot intercept.
  // Let the browser handle those normally.
 if (!e.canIntercept) {
   return;
 }
 // Similarly, don't intercept fragment navigations or downloads.
 if (e.hashChange || e.downloadRequest !== null) {
   return;
 }
 const url = new URL(event.destination.url);
 if (url.pathname.startsWith("/articles/")) {
   e.intercept({
     async handler() {
        // The URL has already changed, so show a placeholder while
        // fetching the new content, such as a spinner or loading page.
        renderArticlePagePlaceholder();
        // Fetch the new content and display when ready.
        const articleContent = await getArticleContent(url.pathname, { signal: e.signal });
        renderArticlePage(articleContent);
     }
   });
  }
});
```

Note that the <u>handler<sup>p961</sup></u> function can return a promise to represent the asynchronous progress, and success or failure, of the navigation. While the promise is still pending, browser UI can treat the navigation as ongoing (e.g., by presenting a loading spinner). Other parts of the navigation API are also sensitive to these promises, such as the return value of <u>navigation.navigate()</u><sup>p952</sup>:

const { committed, finished } = await navigation.navigate("/articles/the-navigation-api-is-cool");
// The committed promise will fulfill once the URL has changed, which happens

```
// immediately (as long as the NavigateEvent wasn't canceled).
await committed;
// The finished promise will fulfill once the Promise returned by handler() has
// fulfilled, which happens once the article is downloaded and rendered. (Or,
// it will reject, if handler() fails along the way).
await finished;
```

## 7.2.6.2 The Navigation<sup>p943</sup> interface §<sup>p94</sup>

```
[Exposed=Window]
    interface Navigation : EventTarget {
      sequence<<u>NavigationHistoryEntry</u>> entries();
      readonly attribute NavigationHistoryEntry? currentEntry;
      undefined updateCurrentEntry(NavigationUpdateCurrentEntryOptions options);
      readonly attribute NavigationTransition? transition;
      readonly attribute NavigationActivation? activation;
      readonly attribute boolean canGoBack;
      readonly attribute boolean canGoForward;
      NavigationResult navigate(USVString url, optional NavigationNavigateOptions options = {});
      NavigationResult reload(optional NavigationReloadOptions options = {});
      NavigationResult traverseTo(DOMString key, optional NavigationOptions options = {});
      NavigationResult back(optional NavigationOptions options = {});
      NavigationResult forward(optional NavigationOptions options = {});
      attribute EventHandler onnavigate;
      attribute EventHandler onnavigatesuccess;
      attribute EventHandler onnavigateerror;
      attribute EventHandler oncurrententrychange;
    };
    dictionary NavigationUpdateCurrentEntryOptions {
      required any state;
    };
    dictionary NavigationOptions {
      any info;
    };
    dictionary NavigationNavigateOptions : NavigationOptions {
      any state;
      NavigationHistoryBehavior history = "auto";
    };
    dictionary NavigationReloadOptions : NavigationOptions {
      any state;
    };
    dictionary NavigationResult {
      Promise<NavigationHistoryEntry> committed;
      Promise<NavigationHistoryEntry> finished;
    };
    enum NavigationHistoryBehavior {
      "auto",
       "push",
```

```
"<u>replace</u>"
};
```

Each <u>Window<sup>p913</sup></u> has an associated **navigation API**, which is a <u>Navigation<sup>p943</sup></u> object. Upon creation of the <u>Window<sup>p913</sup></u> object, its <u>navigation API<sup>p944</sup></u> must be set to a <u>new Navigation<sup>p943</sup></u> object created in the <u>Window<sup>p913</sup></u> object's <u>relevant realm<sup>p1071</sup></u>.

The **navigation** getter steps are to return this's navigation API<sup>p944</sup>.

The following are the <u>event handlers<sup>p1117</sup></u> (and their corresponding <u>event handler event types<sup>p1120</sup></u>) that must be supported, as <u>event handler IDL attributes<sup>p1118</sup></u>, by all objects implementing the <u>Navigation<sup>p943</sup></u> interface:

Event handler <sup>p1117</sup>	Event handler event type <sup>p1120</sup>
onnavigate	navigate <sup>p1452</sup>
onnavigatesuccess	navigatesuccess <sup>p1452</sup>
onnavigateerror	navigateerror <sup>p1452</sup>
oncurrententrychange	currententrychange <sup>p1451</sup>

# 7.2.6.3 Core infrastructure $S^{p94}$

Each <u>Navigation<sup>p943</sup></u> has an associated **entry list**, a <u>list</u> of <u>NavigationHistoryEntry<sup>p947</sup></u> objects, initially empty.

Each <u>Navigation<sup>p943</sup></u> has an associated **current entry index**, an integer, initially -1.

The **current entry** of a <u>Navigation<sup>p943</sup></u> *navigation* is the result of running the following steps:

- 1. If *navigation* has entries and events disabled<sup>p944</sup>, then return null.
- 2. Assert: navigation's current entry index  $p^{p944}$  is not -1.
- 3. Return *navigation*'s <u>entry list<sup>p944</sup>[navigation</u>'s <u>current entry index<sup>p944</sup>]</u>.

A <u>Navigation p943</u> navigation has entries and events disabled if the following steps return true:

- 1. Let document be navigation's relevant global object<sup>p1071</sup>'s associated Document<sup>p915</sup>.
- 2. If *document* is not <u>fully active<sup>p992</sup></u>, then return true.
- 3. If *document*'s <u>is initial about:blank<sup>p129</sup></u> is true, then return true.
- 4. If *document*'s <u>origin</u> is <u>opaque</u><sup>p890</sup>, then return true.
- 5. Return false.

To get the navigation API entry index of a session history entry <sup>p994</sup> she within a Navigation <sup>p943</sup> navigation:

- 1. Let *index* be 0.
- 2. For each nhe of navigation's entry list <sup>p944</sup>:
  - 1. If *nhe*'s <u>session history entry</u>  $p^{p48}$  is equal to *she*, then return *index*.
  - 2. Increment *index* by 1.
- 3. Return −1.

A key type used throughout the navigation API is the <u>NavigationType<sup>p944</sup></u> enumeration:

```
(IDL enum NavigationType {
    "push",
    "replace",
    "reload",
    "traverse"
```

};

This captures the main web developer-visible types of "navigations", which (as <u>noted elsewhere <sup>p1001</sup></u>) do not exactly correspond to this standard's singular <u>navigate <sup>p1003</sup></u> algorithm. The meaning of each value is the following:

# "push"

Corresponds to calls to <u>navigate  $p^{1003}$ </u> where the <u>history handling behavior  $p^{1003}$ </u> ends up as "<u>push  $p^{1003}$ </u>", or to <u>history.pushState()</u>  $p^{938}$ .

# "replace"

Corresponds to calls to  $navigate^{p1003}$  where the history handling behavior p1003 ends up as "replace p1003", or to history, replaceState() p38.

#### "reload"

Corresponds to calls to reload<sup>p1016</sup>.

## "traverse"

Corresponds to calls to traverse the history by a delta<sup>p1016</sup>.

## Note

The value space of the NavigationType<sup>p944</sup> enumeration is a superset of the value space of the specification-internal history handling behavior<sup>p1003</sup> type. Several parts of this standard make use of this overlap, by passing in a history handling behavior<sup>p1003</sup> to an algorithm that expects a NavigationType<sup>p944</sup>.

# 7.2.6.4 Initializing and updating the entry list $\, \S^{\rm P^{94}}$

To **initialize the navigation API entries for a new document** given a <u>Navigation person navigation</u>, a list of <u>session history entries person new SHEs</u>, and a <u>session history entry person initial SHE</u>:

- 1. Assert: navigation's entry list<sup>p944</sup> is empty.
- 2. Assert: navigation's current entry index  $p^{p944}$  is -1.
- 3. If *navigation* has entries and events disabled<sup>p944</sup>, then return.
- 4. For each newSHE of newSHEs:
  - 1. Let *newNHE* be a <u>new NavigationHistoryEntry<sup>p947</sup></u> created in the <u>relevant realm<sup>p1071</sup></u> of *navigation*.
  - 2. Set *newNHE*'s <u>session history entry</u><sup>p948</sup> to *newSHE*.
  - 3. Append newNHE to navigation's entry list<sup>p944</sup>.

#### Note

newSHEs will have originally come from <u>getting session history entries for the navigation API<sup>p999</sup></u>, and thus each newSHE will be contiguous <u>same<sup>p891</sup></u> <u>origin<sup>p995</sup></u> with initialSHE.

5. Set *navigation*'s <u>current entry index<sup>p944</sup></u> to the result of <u>getting the navigation API entry index<sup>p944</sup></u> of *initialSHE* within *navigation*.

To **update the navigation API entries for reactivation** given a <u>Navigation<sup>p943</sup></u> *navigation*, a list of <u>session history entries<sup>p994</sup></u> *newSHEs*, and a <u>session history entry<sup>p994</sup></u> *reactivatedSHE*:

- 1. If navigation has entries and events disabled <sup>p944</sup>, then return.
- 2. Let *newNHEs* be a new empty list.
- 3. Let *oldNHEs* be a <u>clone</u> of *navigation*'s <u>entry list<sup>p944</sup></u>.
- 4. For each newSHE of newSHEs:
  - 1. Let *newNHE* be null.
  - 2. If oldNHEs contains a NavigationHistoryEntry<sup>p947</sup> matchingOldNHE whose session history entry<sup>p948</sup> is newSHE,

then:

- 1. Set *newNHE* to *matchingOldNHE*.
- 2. <u>Remove</u> matchingOldNHE from oldNHEs.
- 3. Otherwise:
  - 1. Set *newNHE* to a <u>new NavigationHistoryEntry<sup>p947</sup></u> created in the <u>relevant realm<sup>p1071</sup></u> of *navigation*.
  - 2. Set *newNHE*'s <u>session history entry</u><sup>p948</sup> to *newSHE*.
- 4. Append newNHE to newNHEs.

# Note

newSHEs will have originally come from <u>getting session history entries for the navigation API<sup>p999</sup></u>, and thus each newSHE will be contiguous <u>same<sup>p891</sup></u> <u>origin<sup>p995</sup></u> with reactivatedSHE.

# Note

By the end of this loop, all NavigationHistoryEntry<sup>p947</sup>s that remain in oldNHEs represent session history entries<sup>p994</sup> which have been disposed while the Document<sup>p128</sup> was in <u>bfcache<sup>p995</sup></u>.

- 5. Set *navigation*'s <u>entry list<sup>p627</sup></u> to *newNHEs*.
- 6. Set *navigation*'s <u>current entry index <sup>p944</sup></u> to the result of <u>getting the navigation API entry index <sup>p944</sup></u> of *reactivatedSHE* within *navigation*.
- Queue a global task<sup>p1106</sup> on the navigation and traversal task source<sup>p1115</sup> given navigation's relevant global object<sup>p1071</sup> to run the following steps:
  - 1. For each disposedNHE of oldNHEs:
    - 1. Fire an event named dispose<sup>p1451</sup> at disposedNHE.

## Note

We delay these steps by a task to ensure that <u>dispose<sup>p1451</sup></u> events will fire after the <u>pageshow<sup>p1452</sup></u> event. This ensures that <u>pageshow<sup>p1452</sup></u> is the first event a page receives upon <u>reactivation<sup>p1040</sup></u>.

(However, the rest of this algorithm runs before the pageshow<sup>p1452</sup> event fires. This ensures that navigation.entries().<sup>p949</sup> and navigation.currentEntry<sup>p950</sup> will have correctly-updated values during any pageshow<sup>p1452</sup> event handlers.)

To **update the navigation API entries for a same-document navigation** given a <u>Navigation<sup>p943</sup></u> *navigation*, a <u>session history</u> <u>entry<sup>p994</sup></u> *destinationSHE*, and a <u>NavigationType<sup>p944</sup></u> *navigationType*:

- 1. If *navigation* has entries and events disabled<sup>p944</sup>, then return.
- 2. Let *oldCurrentNHE* be the <u>current entry</u><sup>p944</sup></sup> of*navigation*.</sup>
- 3. Let *disposedNHEs* be a new empty <u>list</u>.
- 4. If *navigationType* is "<u>traverse<sup>p945</sup></u>", then:
  - 1. Set *navigation*'s <u>current entry index <sup>p944</sup></u> to the result of <u>getting the navigation API entry index <sup>p944</sup></u> of *destinationSHE* within *navigation*.
  - 2. Assert: navigation's current entry index  $p^{p944}$  is not -1.

## Note

This algorithm is only called for same-document traversals. Cross-document traversals will instead call either <u>initialize</u> the navigation API entries for a new document<sup>p945</sup> or update the navigation API entries for reactivation<sup>p945</sup>.

- 5. Otherwise, if *navigationType* is "push<sup>p945</sup>", then:
  - 1. Set navigation's current entry index  $p^{p944}$  to navigation's current entry index  $p^{p944} + 1$ .
  - 2. Let *i* be *navigation*'s <u>current entry index<sup>p944</sup></u>.

- 3. While  $i < navigation's entry list^{p944}$ 's size:
  - 1. <u>Append</u> navigation's <u>entry list<sup>p944</sup>[i]</u> to disposedNHEs.
  - 2. Set *i* to *i* + 1.
- 4. <u>Remove</u> all items in *disposedNHEs* from *navigation*'s <u>entry list<sup>p944</sup></u>.
- 6. Otherwise, if *navigationType* is "<u>replace<sup>p945</sup></u>", then:
  - 1. Append oldCurrentNHE to disposedNHEs.
- 7. If *navigationType* is "push<sup>p945</sup>" or "replace<sup>p945</sup>", then:
  - 1. Let *newNHE* be a <u>new NavigationHistoryEntry <sup>p947</sup></u> created in the <u>relevant realm <sup>p1071</sup></u> of *navigation*.
  - 2. Set *newNHE*'s <u>session history entry</u><sup>p948</sup> to *destinationSHE*.
  - 3. Set *navigation*'s <u>entry list<sup>p944</sup>[navigation</u>'s <u>current entry index<sup>p944</sup>]</u> to *newNHE*.
- If navigation's ongoing API method tracker<sup>p955</sup> is non-null, then notify about the committed-to entry<sup>p957</sup> given navigation's ongoing API method tracker<sup>p955</sup> and the current entry<sup>p944</sup> of navigation.

#### Note

It is important to do this before firing the <u>dispose<sup>p1451</sup></u> or <u>currententrychange<sup>p1451</sup></u> events, since event handlers could start another navigation, or otherwise change the value of navigation's <u>ongoing API method tracker<sup>p955</sup></u>.

9. Prepare to run script<sup>p1084</sup> given navigation's relevant settings object<sup>p1071</sup>.

#### Note

See the discussion for other navigation API events<sup>p968</sup> to understand why we do this.

- 10. Fire an event named <u>currententrychange<sup>p1451</sup></u> at *navigation* using <u>NavigationCurrentEntryChangeEvent<sup>p971</sup></u>, with its <u>navigationType<sup>p972</sup></u> attribute initialized to *navigationType* and its <u>from<sup>p972</sup></u> initialized to *oldCurrentNHE*.
- 11. For each *disposedNHE* of *disposedNHEs*:
  - 1. <u>Fire an event named dispose<sup>p1451</sup></u> at *disposedNHE*.
- 12. <u>Clean up after running script<sup>p1084</sup></u> given *navigation*'s <u>relevant settings object<sup>p1071</sup></u>.

In implementations, same-document navigations can cause <u>session history entries  $p^{994}$ </u> to be disposed by falling off the back of the session history entry list. This is not yet handled by the above algorithm (or by any other part of this standard). See <u>issue #8620</u> to track progress on defining the correct behavior in such cases.

# 7.2.6.5 The NavigationHistoryEntry<sup>p947</sup> interface §<sup>p94</sup>

```
[Exposed=Window]
interface NavigationHistoryEntry : EventTarget {
  readonly attribute USVString? url;
  readonly attribute DOMString key;
  readonly attribute DOMString id;
  readonly attribute long long index;
  readonly attribute boolean sameDocument;
  any getState();
  attribute EventHandler ondispose;
};
```

# entry.url<sup>p948</sup>

The URL of this navigation history entry.

This can return null if the entry corresponds to a different <u>Document<sup>p128</sup></u> than the current one (i.e., if <u>sameDocument<sup>p349</sup></u> is false), and that <u>Document<sup>p128</sup></u> was fetched with a <u>referrer policy</u> of "no-referrer" or "origin", since that indicates the <u>Document<sup>p128</sup></u> in question is hiding its URL even from other same-origin pages.

#### entry.key<sup>p949</sup>

A user agent-generated random UUID string representing this navigation history entry's place in the navigation history list. This value will be reused by other <u>NavigationHistoryEntry<sup>p947</sup></u> instances that replace this one due to "<u>replace<sup>p945</sup></u>" navigations, and will survive reloads and session restores.

This is useful for navigating back to this entry in the navigation history list, using navigation.traverseTo(key)<sup>p953</sup>.

## entry.id<sup>p949</sup>

A user agent-generated random UUID string representing this specific navigation history entry. This value will *not* be reused by other <u>NavigationHistoryEntry<sup>p947</sup></u> instances. This value will survive reloads and session restores.

This is useful for associating data with this navigation history entry using other storage APIs.

# entry.index<sup>p949</sup>

The index of this NavigationHistoryEntry<sup>p947</sup> within navigation.entries()<sup>p949</sup>, or -1 if the entry is not in the navigation history entry list.

#### entry.sameDocument<sup>p949</sup>

Indicates whether or not this navigation history entry is for the same <u>Document<sup>p128</sup></u> as the current one, or not. This will be true, for example, when the entry represents a fragment navigation or single-page app navigation.

## entry.getState<sup>p949</sup>()

Returns the <u>deserialization<sup>p121</sup></u> of the state stored in this entry, which was added to the entry using <u>navigation.navigate()<sup>p952</sup></u> or <u>navigation.updateCurrentEntry()<sup>p950</sup></u>. This state survives reloads and session restores.

Note that in general, unless the state value is a primitive, entry.getState() !== entry.getState(), since a fresh deserialization is returned each time.

This state is unrelated to the classic history API's history.state<sup>p937</sup>.

Each <u>NavigationHistoryEntry</u><sup>p947</sup> has an associated **session history entry**, which is a <u>session history entry</u><sup>p994</sup>.

The **key** of a <u>NavigationHistoryEntry<sup>p947</sup></u> *nhe* is given by the return value of the following algorithm:

- 1. If nhe's relevant global object<sup>p1071</sup>'s associated Document<sup>p915</sup> is not fully active<sup>p992</sup>, then return the empty string.
- 2. Return *nhe*'s <u>session history entry <sup>p948</sup></u>'s <u>navigation API key <sup>p994</sup></u>.

The **ID** of a <u>NavigationHistoryEntry</u><sup>p947</sup> *nhe* is given by the return value of the following algorithm:

- 1. If nhe's relevant global object<sup>p1071</sup>'s associated Document<sup>p915</sup> is not fully active<sup>p992</sup>, then return the empty string.
- 2. Return *nhe*'s <u>session history entry</u><sup>p948</sup>'s <u>navigation API ID</u><sup>p994</sup>.

The **index** of a <u>NavigationHistoryEntry<sup>p947</sup></u> *nhe* is given by the return value of the following algorithm:

- 1. If nhe's relevant global object<sup>p1071</sup>'s associated Document<sup>p915</sup> is not fully active<sup>p992</sup>, then return −1.
- Return the result of getting the navigation API entry index <sup>p944</sup> of this's session history entry <sup>p948</sup> within this's relevant global object <sup>p1071</sup>'s navigation API <sup>p944</sup>.

The **url** getter steps are:

- 1. Let *document* be this's relevant global object<sup>p1071</sup>'s associated Document<sup>p915</sup>.
- 2. If *document* is not <u>fully active<sup>p992</sup></u>, then return the empty string.
- 3. Let *she* be this's session history entry<sup>p948</sup>.
- If she's <u>document<sup>p994</sup></u> does not equal <u>document</u>, and she's <u>document state<sup>p994</sup></u>'s <u>request referrer policy<sup>p995</sup></u> is "no-referrer" or "origin", then return null.

5. Return *she*'s <u>URL<sup>p994</sup></u>, <u>serialized</u>.

The key getter steps are to return this's key  $p^{948}$ .

The **id** getter steps are to return this's  $ID^{p948}$ .

The **index** getter steps are to return this's index<sup>p948</sup>.

The **sameDocument** getter steps are:

- 1. Let *document* be <u>this</u>'s <u>relevant global object<sup>p1071</sup></u>'s <u>associated Document</u><sup>p915</sup>.
- 2. If *document* is not <u>fully active<sup>p992</sup></u>, then return false.
- 3. Return true if this's session history entry p948's document equals document, and false otherwise.

## The getState() method steps are:

- 1. If this's relevant global object<sup>p1071</sup>'s associated Document<sup>p915</sup> is not fully active<sup>p992</sup>, then return undefined.
- 2. Return <u>StructuredDeserialize<sup>p121</sup>(this's session history entry<sup>p948</sup>'s navigation API state<sup>p994</sup>)</u>. Rethrow any exceptions.

## Note

This can in theory throw an exception, if attempting to deserialize a large <u>ArrayBuffer</u> when not enough memory is available.

The following are the <u>event handlers<sup>p1117</sup></u> (and their corresponding <u>event handler event types<sup>p1120</sup></u>) that must be supported, as <u>event handler IDL attributes<sup>p1118</sup></u>, by all objects implementing the <u>NavigationHistoryEntry<sup>p947</sup></u> interface:

Event handler <sup>p1117</sup>	Event handler event type <sup>p1120</sup>
ondispose	dispose <sup>p1451</sup>

## 7.2.6.6 The history entry list $S^{p94}$

# For web developers (non-normative)

## entries = navigation<sup>p944</sup>.entries()<sup>p949</sup>

Returns an array of <u>NavigationHistoryEntry<sup>p947</sup></u> instances represent the current navigation history entry list, i.e., all <u>session</u> history entries<sup>p994</sup> for this <u>navigable<sup>p978</sup></u> that are <u>same origin<sup>p891</sup></u> and contiguous to the <u>current session history entry<sup>p978</sup></u>.

# navigation<sup>p944</sup>.currentEntry<sup>p950</sup>

Returns the NavigationHistoryEntry<sup>p947</sup> corresponding to the current session history entry<sup>p978</sup>.

# navigation<sup>p944</sup>.updateCurrentEntry<sup>p950</sup>({ state<sup>p943</sup> })

Updates the <u>navigation API state<sup>p994</sup></u> of the <u>current session history entry<sup>p978</sup></u>, without performing a navigation like <u>navigation.reload()<sup>p952</sup></u> would do.

This method is best used to capture updates to the page that have already happened, and need to be reflected into the navigation API state. For cases where the state update is meant to drive a page update, instead use navigation.navigate()<sup>p952</sup> or navigation.reload()<sup>p952</sup>, which will trigger a navigate<sup>p1452</sup> event.

# navigation<sup>p944</sup>.canGoBack<sup>p950</sup>

Returns true if the current <u>current session history entry <sup>p978</sup></u> (i.e., <u>currentEntry <sup>p950</sup></u>) is not the first one in the navigation history entry list (i.e., in <u>entries() <sup>p949</sup></u>). This means that there is a previous <u>session history entry <sup>p994</sup></u> for this <u>navigable <sup>p978</sup></u>, and its <u>document state <sup>p994</sup></u>'s <u>origin <sup>p995</sup></u> is <u>same origin <sup>p891</sup></u> with the current <u>Document <sup>p128</sup></u>'s <u>origin</u>.

# navigation<sup>p944</sup>.canGoForward<sup>p950</sup>

Returns true if the current <u>current session history entry <sup>p978</sup></u> (i.e., <u>currentEntry <sup>p950</sup></u>) is not the last one in the navigation history entry list (i.e., in <u>entries() <sup>p949</sup></u>). This means that there is a next <u>session history entry <sup>p994</sup></u> for this <u>navigable <sup>p978</sup></u>, and its <u>document state <sup>p994</sup></u>'s <u>origin <sup>p995</sup></u> is <u>same origin <sup>p891</sup></u> with the current <u>Document <sup>p128</sup></u>'s <u>origin</u>.

## The **entries()** method steps are:

1. If this has entries and events disabled<sup>p944</sup>, then return the empty list.

2. Return this's entry list<sup>p944</sup>.

#### Note

Recall that because of Web IDL's sequence type conversion rules, this will create a new JavaScript array object on each call. That is, <u>navigation.entries()</u><sup>p949</sup> !== <u>navigation.entries()</u><sup>p949</sup>.

The **currentEntry** getter steps are to return the <u>current entry</u><sup>p944</sup> of <u>this</u>.

The updateCurrentEntry(options) method steps are:

- 1. Let *current* be the <u>current entry</u><sup>p944</sup> of <u>this</u>.</sup>
- 2. If *current* is null, then throw an <u>"InvalidStateError" DOMException</u>.
- 3. Let *serializedState* be <u>StructuredSerializeForStorage<sup>p121</sup></u>(*options*["<u>state<sup>p943</sup></u>"]), rethrowing any exceptions.
- 4. Set *current*'s <u>session history entry <sup>p948</sup></u>'s <u>navigation API state</u> <sup>p994</sup> to *serializedState*.
- 5. Fire an event named <u>currententrychange<sup>p1451</sup></u> at <u>this</u> using <u>NavigationCurrentEntryChangeEvent<sup>p971</sup></u>, with its <u>navigationType<sup>p972</sup></u> attribute initialized to null and its <u>from<sup>p972</sup></u> initialized to *current*.

## The **canGoBack** getter steps are:

- 1. If this has entries and events disabled <sup>p944</sup>, then return false.
- 2. Assert: this's current entry index  $p^{p44}$  is not -1.
- 3. If this's current entry index  $p^{p944}$  is 0, then return false.
- 4. Return true.

## The **canGoForward** getter steps are:

- 1. If this has entries and events disabled <sup>p944</sup>, then return false.
- 2. Assert: this's current entry index  $p^{944}$  is not -1.
- 3. If this's current entry index  $p^{p944}$  is equal to this's entry list  $p^{p944}$ 's size -1, then return false.
- 4. Return true.

# 7.2.6.7 Initiating navigations § P95

#### For web developers (non-normative)

{ committed<sup>p943</sup>, finished<sup>p943</sup> } = navigation<sup>p944</sup>.navigate<sup>p952</sup>(url)

# { committed <sup>p943</sup>, finished <sup>p943</sup> } = navigation <sup>p944</sup>.navigate <sup>p952</sup>(url, options)

<u>Navigates p1003</u> the current page to the given *url. options* can contain the following values:

- history<sup>p943</sup> can be set to "replace<sup>p1003</sup>" to replace the current session history entry, instead of pushing a new one.
- info<sup>p943</sup> can be set to any value; it will populate the info<sup>p963</sup> property of the corresponding NavigateEvent<sup>p961</sup>.
- state<sup>p943</sup> can be set to any serializable<sup>p115</sup> value; it will populate the state retrieved by
   <u>navigation.currentEntry.getState()<sup>p949</sup></u> once the navigation completes, for same-document navigations. (It will
   be ignored for navigations that end up cross-document.)

By default this will perform a full navigation (i.e., a cross-document navigation, unless the given URL differs only in a <u>fragment</u> from the current one). The <u>navigateEvent.intercept()</u><sup>p963</sup> method can be used to convert it into a same-document navigation.

The returned promises will behave as follows:

- For navigations that get aborted, both promises will reject with an "AbortError" DOMException.
- For same-document navigations created by using the <u>navigateEvent.intercept()<sup>p963</sup></u> method, <u>committed<sup>p943</sup></u> will

fulfill immediately, and <u>finished<sup>p943</sup></u> will fulfill or reject according to any promsies returned by handlers passed to <u>intercept()</u><sup>p963</sup>.

- For other same-document navigations (e.g., non-intercepted <u>fragment navigations<sup>p1010</sup></u>), both promises will fulfill immediately.
- For cross-document navigations, or navigations that result in 204 or 205 <u>statuses</u> or <u>Content-Disposition</u>: <u>attachment</u> header fields from the server (and thus do not actually navigate), both promises will never settle.

In all cases, when the returned promises fulfill, it will be with the NavigationHistoryEntry<sup>p947</sup> that was navigated to.

# { committed<sup>p943</sup>, finished<sup>p943</sup> } = navigation<sup>p944</sup>.reload<sup>p952</sup>(options)

<u>Reloads p1016</u> the current page. *options* can contain <u>info</u> p943</sup> and <u>state p943</u>, which behave as described above.

The default behavior of performing a from-network-or-cache reload of the current page can be overriden by the using the <u>navigateEvent.intercept()</u><sup>p963</sup> method. Doing so will mean this call only updates state or passes along the appropriate <u>info</u><sup>p943</sup>, plus performing whater actions the <u>navigate</u><sup>p1452</sup> event handlers see fit to carry out.

The returned promises will behave as follows:

- If the reload is intercepted by using the <u>navigateEvent.intercept()<sup>p963</sup></u> method, <u>committed<sup>p943</sup></u> will fulfill immediately, and <u>finished<sup>p943</sup></u> will fulfill or reject according to any promsies returned by handlers passed to <u>intercept()<sup>p963</sup></u>.
- Otherwise, both promises will never settle.

# { committed <sup>p943</sup>, finished <sup>p943</sup> } = navigation <sup>p944</sup>.traverseTo <sup>p953</sup>(key)

# { committed $p^{p943}$ , finished $p^{p943}$ } = navigation $p^{p944}$ .traverseTo $p^{p953}$ (key, { info $p^{p943}$ })

<u>Traverses  $p^{1029}$ </u> to the closest <u>session history entry  $p^{994}$ </u> that matches the <u>NavigationHistoryEntry  $p^{947}$ </u> with the given key. <u>info  $p^{943}$ </u> can be set to any value; it will populate the <u>info  $p^{963}$ </u> property of the corresponding <u>NavigateEvent  $p^{961}$ </u>.

If a traversal to that session history entry  $p^{p94}$  is already in progress, then this will return the promises for that original traversal, and <u>info</u> will be ignored.

The returned promises will behave as follows:

- If there is no <u>NavigationHistoryEntry<sup>p947</sup></u> in <u>navigation.entries()<sup>p949</sup></u> whose <u>key<sup>p949</sup></u> matches *key*, both promises will reject with an <u>"InvalidStateError"</u> <u>DOMException</u>.
- For same-document traversals intercepted by the <u>navigateEvent.intercept()</u><sup>p963</sup> method, <u>committed</u><sup>p943</sup> will fulfill as soon as the traversal is processed and <u>navigation.currentEntry</u><sup>p950</sup> is updated, and <u>finished</u><sup>p943</sup> will fulfill or reject according to any promsies returned by the handlers passed to <u>intercept()</u><sup>p963</sup>.
- For non-intercepted same-document travesals, both promises will fulfill as soon as the traversal is processed and navigation.currentEntry<sup>p950</sup> is updated.
- For cross-document traversals, including attempted cross-document traversals that end up resulting in a 204 or 205 statuses or <u>Content-Disposition</u>: attachment header fields from the server (and thus do not actually traverse), both promises will never settle.

# { committed $p^{943}$ , finished $p^{943}$ } = navigation $p^{944}$ . back $p^{953}$ (key)

# { committed $p^{p43}$ , finished $p^{p43}$ } = navigation $p^{p44}$ .back $p^{p53}$ (key, { info $p^{p43}$ })

Traverses to the closest previous <u>session history entry <sup>p994</sup></u> which results in this <u>navigable <sup>p978</sup></u> traversing, i.e., which corresponds to a different <u>NavigationHistoryEntry <sup>p947</sup></u> and thus will cause <u>navigation.currentEntry <sup>p950</sup></u> to change. <u>info <sup>p943</sup></u> can be set to any value; it will populate the <u>info <sup>p963</sup></u> property of the corresponding <u>NavigateEvent <sup>p961</sup></u>.

If a traversal to that session history entry  $p^{p994}$  is already in progress, then this will return the promises for that original traversal, and <u>info</u> p963 will be ignored.

The returned promises behave equivalently to those returned by <u>traverseTo()<sup>p953</sup></u>.

# { committed <sup>p943</sup>, finished <sup>p943</sup> } = navigation <sup>p944</sup>.forward <sup>p953</sup>(key)

# { committed $p^{943}$ , finished $p^{943}$ } = navigation $p^{944}$ . forward $p^{953}$ (key, { info $p^{943}$ })

Traverses to the closest forward <u>session history entry<sup>p994</sup></u> which results in this <u>navigable<sup>p978</sup></u> traversing, i.e., which corresponds to a different <u>NavigationHistoryEntry<sup>p947</sup></u> and thus will cause <u>navigation.currentEntry<sup>p950</sup></u> to change. <u>info<sup>p943</sup></u> can be set to any value; it will populate the <u>info<sup>p963</sup></u> property of the corresponding <u>NavigateEvent<sup>p961</sup></u>.

If a traversal to that session history entry  $p^{p94}$  is already in progress, then this will return the promises for that original traversal, and  $info^{p963}$  will be ignored.

The returned promises behave equivalently to those returned by <u>traverseTo()</u><sup>p953</sup>.

## The **navigate**(options) method steps are:

- 1. Let *urlRecord* be the result of <u>encoding-parsing a URL<sup>p96</sup></u> given *url*, relative to <u>this</u>'s <u>relevant settings object<sup>p1071</sup></u>.
- 2. If *urlRecord* is failure, then return an <u>early error result<sup>p954</sup></u> for a <u>"SyntaxError" DOMException</u>.
- 3. Let *document* be this's relevant global object<sup>p1071</sup>'s associated Document<sup>p915</sup>.
- If options["history<sup>p943</sup>"] is "push<sup>p1003</sup>", and the navigation must be a replace<sup>p1003</sup> given urlRecord and document, then return an early error result<sup>p954</sup> for a "NotSupportedError" DOMException.
- 5. Let *state* be *options*["<u>state</u><sup>p943</sup>"], if it <u>exists</u>; otherwise, undefined.
- 6. Let *serializedState* be <u>StructuredSerializeForStorage<sup>p121</sup></u>(*state*). If this throws an exception, then return an <u>early error</u> result<sup>p954</sup> for that exception.

#### Note

It is importantly to perform this step early, since serialization can invoke web developer code, which in turn might change various things we check in later steps.

- 7. If *document* is not <u>fully active <sup>p992</sup></u>, then return an <u>early error result <sup>p954</sup></u> for an <u>"InvalidStateError" DOMException</u>.
- 8. If *document*'s <u>unload counter<sup>p1052</sup></u> is greater than 0, then return an <u>early error result<sup>p954</sup></u> for an <u>"InvalidStateError"</u> <u>DOMException</u>.
- 9. Let *info* be *options*["<u>info</u><sup>p943</sup>"], if it <u>exists</u>; otherwise, undefined.
- 10. Let *apiMethodTracker* be the result of <u>maybe setting the upcoming non-traverse API method tracker<sup>p956</sup></u> for <u>this</u> given *info* and *serializedState*.
- 11. Navigate<sup>p1003</sup> document's node navigable<sup>p979</sup> to urlRecord using document, with <u>historyHandling<sup>p1003</sup></u> set to options["history<sup>p943</sup>"] and <u>navigationAPIState<sup>p1003</sup></u> set to serializedState.

#### Note

Unlike location.assign().<sup>p933</sup> and friends, which are exposed across origin-domain.<sup>p891</sup> boundaries, navigation.navigate().<sup>p952</sup> can only be accessed by code with direct synchronous access to the window.navigation.<sup>p944</sup> property. Thus, we avoid the complications about attributing the source document of the navigation, and we don't need to deal with the allowed by sandboxing to navigate.<sup>p1013</sup> check and its acccompanying exceptionsEnabled.<sup>p1003</sup> flag. We just treat all navigations as if they come from the Document.<sup>p128</sup> corresponding to this Navigation.<sup>p943</sup> object itself (i.e., document).

12. If this's upcoming non-traverse API method tracker<sup>p955</sup> is apiMethodTracker, then:

## Note

If the upcoming non-traverse API method tracker<sup>p955</sup> is still apiMethodTracker, this means that the <u>navigate<sup>p1003</sup></u> algorithm bailed out before ever getting to the <u>inner navigate event firing algorithm<sup>p966</sup></u> which would <u>promote that upcoming API</u> method tracker to ongoing<sup>p957</sup>.

- 1. Set this's upcoming non-traverse API method tracker<sup>p955</sup> to null.
- 2. Return an <u>early error result<sup>p954</sup></u> for an <u>"AbortError"</u> <u>DOMException</u>.
- 13. Return a <u>navigation API method tracker-derived result<sup>p954</sup></u> for *apiMethodTracker*.

## The **reload**(options) method steps are:

- 1. Let *document* be this's relevant global object<sup>p1071</sup>'s associated Document<sup>p915</sup>.
- 2. Let *serializedState* be <u>StructuredSerializeForStorage<sup>p121</sup></u>(undefined).

If options["state<sup>p943</sup>"] exists, then set serializedState to StructuredSerializeForStorage<sup>p121</sup>(options["state<sup>p943</sup>"]). If this throws an exception, then return an early error result<sup>p954</sup> for that exception.

## Note

It is importantly to perform this step early, since serialization can invoke web developer code, which in turn might change various things we check in later steps.

- 4. Otherwise:
  - 1. Let *current* be the <u>current entry</u><sup>p944</sup> of <u>this</u>.
  - 2. If current is not null, then set serializedState to current's session history entry<sup>p948</sup>'s navigation API state<sup>p994</sup>.
- 5. If *document* is not <u>fully active <sup>p992</sup></u>, then return an <u>early error result <sup>p954</sup></u> for an <u>"InvalidStateError" DOMException</u>.
- 6. If *document*'s <u>unload counter<sup>p1052</sup></u> is greater than 0, then return an <u>early error result<sup>p954</sup></u> for an <u>"InvalidStateError"</u> <u>DOMException</u>.
- 7. Let *info* be *options*["info<sup>p943</sup>"], if it <u>exists</u>; otherwise, undefined.
- 8. Let *apiMethodTracker* be the result of <u>maybe setting the upcoming non-traverse API method tracker<sup>p956</sup></u> for this given *info* and *serializedState*.
- 9. <u>Reload ploi6</u> document's <u>node navigable prove</u> with <u>navigationAPIState ploi6</u> set to serializedState.
- 10. Return a <u>navigation API method tracker-derived result<sup>p954</sup></u> for *apiMethodTracker*.

The traverseTo(key, options) method steps are:

- 1. If this's current entry index<sup>p944</sup> is -1, then return an early error result<sup>p954</sup> for an "InvalidStateError" DOMException.
- If this's entry list<sup>p944</sup> does not contain a NavigationHistoryEntry<sup>p947</sup> whose session history entry<sup>p948</sup>'s navigation API key<sup>p994</sup> equals key, then return an early error result<sup>p954</sup> for an "InvalidStateError" DOMException.
- 3. Return the result of <u>performing a navigation API traversal<sup>p953</sup></u> given this, key, and options.

The **back(options)** method steps are:

- 1. If this's current entry index p944 is -1 or 0, then return an early error result p954 for an "InvalidStateError" DOMException.
- 2. Let key be this's entry list  $p^{p944}$  [this's current entry index  $p^{p944} 1$ ]'s session history entry  $p^{p948}$ 's navigation API key  $p^{p994}$ .
- 3. Return the result of performing a navigation API traversal<sup>p953</sup> given this, key, and options.

The **forward**(**options**) method steps are:

- If this's current entry index<sup>p944</sup> is -1 or is equal to this's entry list<sup>p944</sup>'s size 1, then return an early error result<sup>p954</sup> for an "InvalidStateError" DOMException.
- 2. Let key be this's entry list  $p^{p944}$  [this's current entry index  $p^{p944} + 1$ ]'s session history entry  $p^{p948}$ 's navigation API key  $p^{p994}$ .
- 3. Return the result of performing a navigation API traversal<sup>p953</sup> given this, key, and options.

To **perform a navigation API traversal** given a <u>Navigation<sup>p943</sup></u> *navigation*, a string *key*, and a <u>NavigationOptions<sup>p943</sup></sub> options</u>:

- 1. Let document be navigation's relevant global object<sup>p1071</sup>'s associated Document<sup>p915</sup>.
- 2. If *document* is not <u>fully active<sup>p992</sup></u>, then return an <u>early error result<sup>p954</sup></u> for an <u>"InvalidStateError" DOMException</u>.
- If document's <u>unload counter<sup>p1052</sup></u> is greater than 0, then return an <u>early error result<sup>p954</sup></u> for an <u>"InvalidStateError"</u> <u>DOMException</u>.
- 4. Let *current* be the <u>current entry  $p^{p944}$  of *navigation*.</u>
- 5. If key equals current's session history entry  $p^{p948}$ 's navigation API key  $p^{p994}$ , then return «[ "committed  $p^{943}$ "  $\rightarrow$  a promise resolved with current, "finished  $p^{943}$ "  $\rightarrow$  a promise resolved with current ]».
- 6. If *navigation*'s <u>upcoming traverse API method trackers</u><sup>p955</sup>[*key*] exists, then return a <u>navigation API method tracker-derived</u> result<sup>p954</sup> for *navigation*'s <u>upcoming traverse API method trackers</u><sup>p955</sup>[*key*].

- 7. Let *info* be *options*["<u>info</u><sup>p943</sup>"], if it <u>exists</u>; otherwise, undefined.
- 8. Let *apiMethodTracker* be the result of <u>adding an upcoming traverse API method tracker</u><sup>p956</sup> for *navigation* given *key* and *info*.
- 9. Let *navigable* be *document*'s <u>node navigable<sup>p979</sup></u>.
- 10. Let *traversable* be *navigable*'s <u>traversable navigable<sup>p979</sup></u>.
- 11. Let *sourceSnapshotParams* be the result of <u>snapshotting source snapshot params</u><sup>p1001</sup> given *document*.
- 12. Append the following session history traversal steps<sup>p997</sup> to *traversable*:
  - 1. Let *navigableSHEs* be the result of <u>getting session history entries</u><sup>p999</sup> given *navigable*.
  - 2. Let *targetSHE* be the <u>session history entry</u><sup>p994</sup> in *navigableSHEs* whose <u>navigation API key</u><sup>p994</sup> is *key*. If no such entry exists, then:
    - Queue a global task<sup>p1106</sup> on the navigation and traversal task source<sup>p1115</sup> given navigation's relevant global object<sup>p1071</sup> to reject the finished promise<sup>p958</sup> for apiMethodTracker with an <u>"InvalidStateError"</u> DOMException.
    - 2. Abort these steps.

# Note

This path is taken if navigation's <u>entry list<sup>p944</sup></u> was outdated compared to navigableSHEs, which can occur for brief periods while all the relevant threads and processes are being synchronized in reaction to a history change.

3. If *targetSHE* is *navigable*'s <u>active session history entry</u><sup>p978</sup>, then abort these steps.

# Note

This can occur if a previously <u>queued<sup>p997</sup></u> traversal already took us to this <u>session history entry<sup>p994</sup></u>. In that case the previous traversal will have dealt with apiMethodTracker already.

- Let result be the result of <u>applying the traverse history step<sup>p1029</sup></u> given by targetSHE's <u>step<sup>p994</sup></u> to traversable, given sourceSnapshotParams, navigable, and "<u>none<sup>p1003</sup></u>".
- 5. If result is "canceled-by-beforeunload", then queue a global task pline on the navigation and traversal task source pline given navigation's relevant global object plone to reject the finished promise plane for apiMethodTracker with a new "AbortError" DOMException created in navigation's relevant realm plone.
- 6. If result is "initiator-disallowed", then <u>queue a global task pline</u> on the <u>navigation and traversal task source pline</u> given navigation's relevant global object plone to reject the finished promise plane for a plane with a new <u>"SecurityError" DOMException</u> created in navigation's relevant realm plone.

# Note

When result is "canceled-by-beforeunload" or "initiator-disallowed", the <u>navigate<sup>p1452</sup></u> event was never fired, <u>aborting the ongoing navigation<sup>p958</sup></u> would not be correct; it would result in a <u>navigateerror<sup>p1452</sup></u> event without a preceding <u>navigate<sup>p1452</sup></u> event.

*In the* "canceled-by-navigate" *case,* <u>navigate</u><sup>p1452</sup> is fired, but the <u>inner navigate event firing algorithm</u><sup>p966</sup> will take care of <u>aborting the ongoing navigation</u><sup>p958</sup>.

13. Return a <u>navigation API method tracker-derived result<sup>p954</sup></u> for *apiMethodTracker*.

An **early error result** for an exception e is a <u>NavigationResult<sup>p943</sup></u> dictionary instance given by «["committed<sup>p943</sup>"  $\rightarrow$  a promise rejected with e, "finished<sup>p943</sup>"  $\rightarrow$  a promise rejected with e ]».

A **navigation API method tracker-derived result** for a <u>navigation API method tracker</u><sup>p955</sup> is a <u>NavigationResult</u><sup>p943</sup> dictionary instance given by «[ "<u>committed</u><sup>p943</sup>" apiMethodTracker's <u>committed</u> promise<sup>p956</sup>, "<u>finished</u><sup>p943</sup>"  $\rightarrow$  apiMethodTracker's <u>finished</u> promise<sup>p956</sup> ]».

# 7.2.6.8 Ongoing navigation tracking $\,\mathbb{S}^{^{p95}}$

During any given navigation (in the broad sense of the word<sup>p344</sup>), the Navigation<sup>p943</sup> object needs to keep track of the following:

For all navigations				
State	Duration	Explanation		
The NavigateEvent <sup>p961</sup>	For the duration of event firing	So that if the navigation is canceled while the event is firing, we can <u>cancel</u> the event		
The event's <u>abort controller<sup>p963</sup></u>	Until all promises returned from handlers passed to <u>intercept() per per per per per per per per per per</u>	So that if the navigation is canceled, we can <u>signal</u> abort		
Whether a new element was focused <sup>p836</sup>	Until all promises returned from handlers passed to <u>intercept() per per per per per per per per per per</u>	So that if one was, focus is not <u>reset<sup>p970</sup></u>		
		So that we know what to resolve any <u>committed <sup>p943</sup></u> and <u>finished <sup>p943</sup></u> promises with		
Any <u>finished<sup>p943</sup></u> promise that was returned	Until all promises returned from handlers passed to <u>intercept() <sup>p963</sup></u> have settled	So that we can resolve or reject it appropriately		

State	Duration	Explanation	
,	For the duration of event	So that we can update the current entry's <u>navigation API state<sup>p994</sup></u> if the event finishes firing without being	
state <sup>p943</sup>	firing	canceled	

For non "travorco<sup>p945</sup>" navigations

For " <u>traverse<sup>p945</sup></u> " navigations				
State	Duration	Explanation		
Any <u>info<sup>p943</sup></u>	Until the task is queued to fire the navigate <sup>p1452</sup> event	So that we can use it to fire the <u>navigate<sup>p1452</sup></u> after the trip through the <u>session</u> <u>history traversal queue<sup>p979</sup></u> .		
Any <u>committed<sup>p943</sup></u> promise that was returned	Until the session history is updated (inside that same task)	So that we can resolve or reject it appropriately		
Whether <u>intercept()<sup>p963</sup></u> was called		So that we can suppress the normal scroll restoration logic in favor of the behavior given by the <pre>scroll<sup>p961</sup></pre> option		

We also cannot assume there is only a single navigation requested at any given time, due to web developer code such as:

const p1 = navigation.navigate(url1).finished; const p2 = navigation.navigate(url2).finished;

That is, in this scenario, we need to ensure that while navigating to  $url_2$ , we still have the promise p1 around so that we can reject it. We can't just get rid of any ongoing navigation promises the moment the second call to <u>navigate()</u> happens.

We end up accomplishing all this by associating the following with each Navigation<sup>p943</sup>:

- Ongoing navigate event, a <u>NavigateEvent</u><sup>p961</sup> or null, initially null.
- Focus changed during ongoing navigation, a boolean, initially false.
- Suppress normal scroll restoration during ongoing navigation, a boolean, initially false.
- Ongoing API method tracker, a <u>navigation API method tracker<sup>p955</sup></u> or null, initially null.
- Upcoming non-traverse API method tracker, a navigation API method tracker<sup>p955</sup> or null, initially null.
- Upcoming traverse API method trackers, a map<sup>p466</sup> from strings to navigation API method trackers<sup>p955</sup>, initially empty.

# Note

The state here that is not stored in <u>navigation API method trackers<sup>p955</sup></u> is state which needs to be tracked even for navigations that are not initiated via navigation API methods.

A navigation API method tracker is a struct with the following items:

- A navigation object, a <u>Navigation<sup>p943</sup></u>
- A **key**, a string or null
- An info, a JavaScript value

- A serialized state, a serialized state<sup>p994</sup> or null
- A **committed-to entry**, a <u>NavigationHistoryEntry<sup>p947</sup></u> or null
- A committed promise, a promise
- A finished promise, a promise

All this state is then managed via the following algorithms.

To **maybe set the upcoming non-traverse API method tracker** given a <u>Navigation P943</u> *navigation*, a JavaScript value *info*, and a <u>serialized state</u> P994-or-null *serializedState*:

- 1. Let *committedPromise* and *finishedPromise* be new promises created in *navigation*'s <u>relevant realm</u><sup>p1071</sup>.
- 2. <u>Mark as handled</u> finishedPromise.

# Note

The web developer doesn't necessarily care about finishedPromise being rejected:

- They might only care about committedPromise.
- They could be doing multiple synchronous navigations within the same task, in which case all but the last will be aborted (causing their finishedPromise to reject). This could be an application bug, but also could just be an emergent feature of disparate parts of the application overriding each others' actions.
- They might prefer to listen to other transition-failure signals instead of finishedPromise, e.g., the navigateerror<sup>p1452</sup> event, or the navigation.transition.finished<sup>p960</sup> promise.

As such, we mark it as handled to ensure that it never triggers <u>unhandledrejection</u><sup>p1452</sup> events.

3. Let *apiMethodTracker* be a new <u>navigation API method tracker<sup>p955</sup></u> with:

```
navigation object<sup>p955</sup>
navigation
key<sup>p955</sup>
null
info<sup>p955</sup>
info
serialized state<sup>p956</sup>
serializedState
comitted-to entry<sup>p956</sup>
null
comitted promise<sup>p956</sup>
committedPromise
finished promise<sup>p956</sup>
finishedPromise
```

- 4. Assert: navigation's upcoming non-traverse API method tracker<sup>p955</sup> is null.
- If navigation does not have entries and events disabled<sup>p944</sup>, then set navigation's upcoming non-traverse API method tracker<sup>p955</sup> to apiMethodTracker.

# Note

If navigation <u>has entries and events disabled<sup>p944</sup></u>, then committedPromise and finishedPromise will never fulfill (since we never create a <u>NavigationHistoryEntry<sup>p947</sup></u> object for such <u>Document<sup>p128</sup></u>s, and so we have nothing to resolve them with); there is no <u>NavigationHistoryEntry<sup>p947</sup></u> to apply serializedState to; and there is no <u>navigate<sup>p1452</sup></u> event to include info with. So, we don't need to track this API method call after all.

6. Return apiMethodTracker.

To **add an upcoming traverse API method tracker** given a <u>Navigation<sup>p943</sup></u> *navigation*, a string *destinationKey*, and a JavaScript value *info*:

- 1. Let *committedPromise* and *finishedPromise* be new promises created in *navigation*'s <u>relevant realm</u><sup>p1071</sup>.
- 2. Mark as handled finishedPromise.

Note

See the previous discussion<sup>p956</sup> about why this is done.

3. Let *apiMethodTracker* be a new <u>navigation API method tracker</u><sup>p955</sup> with:

```
navigation object<sup>p955</sup>
navigation
key<sup>p955</sup>
destinationKey
info<sup>p955</sup>
info
serialized state<sup>p956</sup>
null
comitted-to entry<sup>p956</sup>
null
comitted promise<sup>p956</sup>
committedPromise
finished promise
```

- 4. Set *navigation*'s <u>upcoming traverse API method trackers</u><sup>p955</sup>[key] to apiMethodTracker.
- 5. Return apiMethodTracker.

To promote an upcoming API method tracker to ongoing given a Navigation<sup>p943</sup> navigation and a string-or-null destinationKey:

- 1. Assert: navigation's ongoing API method tracker<sup>p955</sup> is null.
- 2. If *destinationKey* is not null, then:
  - 1. Assert: navigation's upcoming non-traverse API method tracker<sup>p955</sup> is null.
  - 2. If navigation's upcoming traverse API method trackers<sup>p955</sup>[destinationKey] exists, then:
    - Set navigation's ongoing API method tracker<sup>p955</sup> to navigation's upcoming traverse API method trackers<sup>p955</sup>[destinationKey].
    - 2. <u>Remove navigation's upcoming traverse API method trackers<sup>p955</sup>[destinationKey]</u>.
- 3. Otherwise:
  - 1. Set navigation's ongoing API method tracker<sup>p955</sup> to navigation's upcoming non-traverse API method tracker<sup>p955</sup>.
  - 2. Set *navigation*'s <u>upcoming non-traverse API method tracker<sup>p955</sup></u> to null.

To **clean up** a <u>navigation API method tracker<sup>p955</sup></u> apiMethodTracker:

- 1. Let navigation be apiMethodTracker's navigation object<sup>p955</sup>.
- If navigation's ongoing API method tracker<sup>p955</sup> is apiMethodTracker, then set navigation's ongoing API method tracker<sup>p955</sup> to null.
- 3. Otherwise:
  - 1. Let key be apiMethodTracker's key  $p^{955}$ .
  - 2. Assert: *key* is not null.
  - 3. Assert: navigation's upcoming traverse API method trackers<sup>p955</sup>[key] exists.
  - 4. <u>Remove navigation's upcoming traverse API method trackers<sup>p955</sup>[key]</u>.

To **notify about the committed-to entry** given a <u>navigation API method tracker<sup>p955</sup></u> apiMethodTracker and a <u>NavigationHistoryEntry<sup>p947</sup></u> nhe:

- 1. Set apiMethodTracker's <u>committed-to entry</u><sup>p956</sup> to nhe.
- If apiMethodTracker's serialized state<sup>p956</sup> is not null, then set nhe's session history entry<sup>p948</sup>'s navigation API state<sup>p994</sup> to apiMethodTracker's serialized state<sup>p956</sup>.

If it's null, then we're traversing to nhe via navigation.traverseTo()<sup>p953</sup>, which does not allow changing the state.

#### Note

At this point, apiMethodTracker's <u>serialized state<sup>p956</sup></u> is no longer needed. Implementations might want to clear it out to avoid keeping it alive for the lifetime of the <u>navigation API method tracker<sup>p955</sup></u>.

3. Resolve *apiMethodTracker*'s <u>committed promise<sup>p956</sup></u> with *nhe*.

#### Note

At this point, apiMethodTracker's <u>committed promise<sup>p956</sup></u> is only needed in cases where it has not yet been returned to author code. Implementations might want to clear it out to avoid keeping it alive for the lifetime of the <u>navigation API</u> method tracker<sup>p955</sup>.

To resolve the finished promise for a navigation API method tracker<sup>p955</sup> apiMethodTracker:

1. Resolve apiMethodTracker's committed promise<sup>p956</sup> with its committed-to entry<sup>p956</sup>.

#### Note

Usually, notify about the committed-to entry<sup>p957</sup> has previously been called on apiMethodTracker, and so this will do nothing. However, in some cases resolve the finished promise<sup>p958</sup> is called directly, in which case this step is necessary.

- 2. Resolve apiMethodTracker's finished promise<sup>p956</sup> with its committed-to entry<sup>p956</sup>.
- 3. <u>Clean up<sup>p957</sup></u> apiMethodTracker.

To **reject the finished promise** for a <u>navigation API method tracker<sup>p955</sup></u> apiMethodTracker with a JavaScript value exception:

1. Reject *apiMethodTracker*'s <u>committed promise<sup>p956</sup></u> with *exception*.

#### Note

This will do nothing if apiMethodTracker's <u>committed promise<sup>p956</sup></u> was previously resolved via <u>notify about the committed-</u> to entry<sup>p957</sup>.

- 2. Reject *apiMethodTracker*'s finished promise<sup>p956</sup> with *exception*.
- 3. <u>Clean up<sup>p957</sup></u> apiMethodTracker.

To **abort the ongoing navigation** given a Navigation<sup>p943</sup> navigation and an optional DOMException error:

- 1. Let event be navigation's ongoing navigate event<sup>p955</sup>.
- 2. Assert: event is not null.
- 3. Set *navigation*'s focus changed during ongoing navigation<sup>p955</sup> to false.
- 4. Set *navigation*'s suppress normal scroll restoration during ongoing navigation<sup>p955</sup> to false.
- 5. If error was not given, then let error be a new "AbortError" DOMException created in navigation's relevant realm<sup>p1071</sup>.
- 6. If event's dispatch flag is set, then set event's canceled flag to true.
- 7. <u>Signal abort on event's abort controller<sup>p963</sup></u> given error.
- 8. Set *navigation*'s <u>ongoing navigate event<sup>p955</sup></u> to null.
- 9. Fire an event named navigateerror<sup>p1452</sup> at navigation using ErrorEvent<sup>p1086</sup>, with error<sup>p1087</sup> initialized to error, and message<sup>p1087</sup>, filename<sup>p1087</sup>, lineno<sup>p1087</sup>, and colno<sup>p1087</sup> initialized to appropriate values that can be extracted from error and the current JavaScript stack in the same underspecified way that the report the exception<sup>p1086</sup> algorithm does .

#### Note

Thus, for example, if this algorithm is reached because of a call to window.stop()<sup>p919</sup>, these properties would probably end up initialized based on the line of script that called window.stop()<sup>p919</sup>. But if it's because the user clicked the stop button, these properties would probably end up with default values like the empty string or 0.

- 10. If *navigation*'s <u>ongoing API method tracker<sup>p955</sup></u> is non-null, then <u>reject the finished promise<sup>p958</sup></u> for *apiMethodTracker* with *error*.
- 11. If *navigation*'s <u>transition<sup>p959</sup></u> is not null, then:
  - 1. Reject *navigation*'s <u>transition</u><sup>p959</sup>'s <u>finished promise</u><sup>p960</sup> with *error*.
  - 2. Set *navigation*'s <u>transition</u><sup>p959</sup> to null.

## To **inform the navigation API about aborting navigation** in a <u>navigable<sup>p978</sup></u> navigable:

- If this algorithm is running on *navigable*'s <u>active window<sup>p978</sup></u>'s <u>relevant agent<sup>p1061</sup></u>'s <u>event loop<sup>p1104</sup></u>, then continue on to the following steps. Otherwise, <u>queue a global task<sup>p1106</sup></u> on the <u>navigation and traversal task source<sup>p1115</sup></u> given *navigable*'s <u>active</u> <u>window<sup>p978</sup></u> to run the following steps.
- 2. Let navigation be navigable's active window <sup>p978</sup>'s navigation API<sup>p944</sup>.
- 3. If *navigation*'s <u>ongoing navigate event<sup>p955</sup></u> is null, then return.
- 4. <u>Abort the ongoing navigation p958</u> given navigation.

To inform the navigation API about child navigable destruction given a navigable<sup>p978</sup> navigable:

- 1. Inform the navigation API about aborting navigation <sup>p959</sup> in navigable.
- 2. Let navigation be navigable's active window<sup>p978</sup>'s navigation API<sup>p944</sup>.
- 3. Let traversalAPIMethodTrackers to be <u>clone</u> of navigation's <u>upcoming traverse API method trackers</u><sup>p955</sup>.
- For each apiMethodTracker of traversalAPIMethodTrackers: reject the finished promise<sup>p958</sup> for apiMethodTracker with a new <u>"AbortError" DOMException</u> created in navigation's relevant realm<sup>p1071</sup>.

The ongoing navigation concept is most-directly exposed to web developers through the <u>navigation.transition<sup>p960</sup></u> property, which is an instance of the <u>NavigationTransition<sup>p959</sup></u> interface:

# [Exposed=Window] interface NavigationTransition { readonly attribute NavigationType navigationType; readonly attribute NavigationHistoryEntry from; readonly attribute Promise<undefined> finished; };

## For web developers (non-normative)

# navigation<sup>p944</sup>.transition<sup>p960</sup>

A <u>NavigationTransition<sup>p959</sup></u> representing any ongoing navigation that hasn't yet reached the <u>navigatesuccess<sup>p1452</sup></u> or <u>navigateerror<sup>p1452</sup></u> stage, if one exists; or null, if there is no such transition ongoing.

Since <u>navigation.currentEntry<sup>p950</sup></u> (and other properties like <u>location.href<sup>p930</sup></u>) are updated immediately upon navigation, this <u>navigation.transition<sup>p960</sup></u> property is useful for determining when such navigations are not yet fully settled, according to any handlers passed to <u>navigateEvent.intercept()<sup>p963</sup></u>.

# navigation<sup>p944</sup>.transition<sup>p960</sup>.navigationType<sup>p960</sup>

One of "push<sup>p945</sup>", "replace<sup>p945</sup>", "reload<sup>p945</sup>", or "traverse<sup>p945</sup>", indicating what type of navigation this transition is for.

## navigation<sup>p944</sup>.transition<sup>p960</sup>.from<sup>p960</sup>

The <u>NavigationHistoryEntry<sup>p947</sup></u> from which the transition is coming. This can be useful to compare against <u>navigation.currentEntry<sup>p950</sup></u>.

# navigation<sup>p944</sup>.transition<sup>p960</sup>.finished<sup>p960</sup>

A promise which fulfills at the same time as the <u>navigatesuccess<sup>p1452</sup></u> fires, or rejects at the same time the <u>navigateerror<sup>p1452</sup></u> event fires.

Each <u>Navigation<sup>p943</sup></u> has a **transition**, which is a <u>NavigationTransition<sup>p959</sup></u> or null, initially null.

The **transition** getter steps are to return <u>this</u>'s <u>transition</u><sup>p959</sup>.

Each <u>NavigationTransition<sup>p959</sup></u> has an associated **navigation type**, which is a <u>NavigationType<sup>p944</sup></u>.

Each <u>NavigationTransition<sup>p959</sup></u> has an associated **from entry**, which is a <u>NavigationHistoryEntry<sup>p947</sup></u>.

Each <u>NavigationTransition<sup>p959</sup></u> has an associated **finished promise**, which is a promise.

The **navigationType** getter steps are to return this's navigation type<sup>p960</sup>.

The **from** getter steps are to return <u>this</u>'s <u>from entry</u><sup>p960</sup>.

The **finished** getter steps are to return <u>this</u>'s <u>finished promise</u><sup>p960</sup>.

## 7.2.6.9 The NavigationActivation<sup>p960</sup> interface §<sup>p96</sup>

```
IDL [Exposed=Window]
interface NavigationActivation {
    readonly attribute NavigationHistoryEntry? from;
    readonly attribute NavigationHistoryEntry entry;
    readonly attribute NavigationType navigationType;
};
```

# For web developers (non-normative)

# navigation<sup>p944</sup>.activation<sup>p960</sup>

A <u>NavigationActivation</u><sup>p960</sup> containing information about the most recent cross-document navigation, the navigation that "activated" this <u>Document</u><sup>p128</sup>.

While <u>navigation.currentEntry<sup>p950</sup></u> and the <u>Document<sup>p128</sup></u>'s <u>URL</u> can be updated regularly due to same-document navigations, <u>navigation.activation<sup>p960</sup></u> stays constant, and its properties are only updated if the <u>Document<sup>p128</sup></u> is <u>reactivated<sup>p1040</sup></u> from history.

#### navigation<sup>p944</sup>.activation<sup>p960</sup>.entry<sup>p961</sup>

A <u>NavigationHistoryEntry<sup>p947</sup></u>, equivalent to the value of the <u>navigation.currentEntry<sup>p950</sup></u> property at the moment the <u>Document<sup>p128</sup></u> was activated.

# navigation<sup>p944</sup>.activation<sup>p960</sup>.from<sup>p960</sup>

A <u>NavigationHistoryEntry<sup>p947</sup></u>, representing the <u>Document<sup>p128</sup></u> that was active right before the current <u>Document<sup>p128</sup></u>. This will have a value null in case the previous <u>Document<sup>p128</sup></u> was not <u>same origin<sup>p891</sup></u> with this one or if it was the <u>initial about:blank<sup>p129</sup></u> <u>Document<sup>p128</sup></u>.

There are some cases in which either the  $from^{p960}$  or  $entry^{p961}$  NavigationHistoryEntry<sup>p947</sup> objects would not be viable targets for the  $traverseTo()^{p953}$  method, as they might not be retained in history. For example, the Document<sup>p128</sup> can be activated using location.replace()<sup>p934</sup> or its initial entry could be replaced by <u>history.replaceState()<sup>p938</sup></u>. However, those entries' <u>url<sup>p948</sup></u> property and <u>getState()<sup>p949</sup></u> method are still accessible.

# navigation<sup>p944</sup>.activation<sup>p960</sup>.navigationType<sup>p961</sup>

One of "push<sup>p945</sup>", "replace<sup>p945</sup>", "reload<sup>p945</sup>", or "traverse<sup>p945</sup>", indicating what type of navigation activated this Document<sup>p128</sup>.

Each Navigation<sup>p943</sup> has an associated activation, which is null or a NavigationActivation<sup>p960</sup> object, initially null.

Each <u>NavigationActivation<sup>p960</sup></u> has:

- old entry, null or a <u>NavigationHistoryEntry<sup>p947</sup></u>.
- new entry, null or a <u>NavigationHistoryEntry<sup>p947</sup></u>.
- navigation type, a <u>NavigationType<sup>p944</sup></u>.

The **activation** getter steps are to return this's activation<sup>p960</sup>.

The **from** getter steps are to return <u>this</u>'s <u>old entry</u><sup>p960</sup>.

The entry getter steps are to return this's new entry p960.

The **navigationType** getter steps are to return this's navigation type<sup>p960</sup>.

#### 7.2.6.10 The navigate<sup>p1452</sup> event §<sup>p96</sup>

A major feature of the navigation API is the  $navigate^{p1452}$  event. This event is fired on any navigation (in the broad sense of the word p944), allowing web developers to monitor such outgoing navigations. In many cases, the event is <u>cancelable</u>, which allows preventing the navigation from happening. And in others, the navigation can be intercepted and replaced with a same-document navigation by using the <u>intercept()</u> p963 method of the <u>NavigateEvent</u> class.

# 7.2.6.10.1 The NavigateEvent<sup>p961</sup> interface §<sup>p96</sup>

```
( IDL
    [Exposed=Window]
    interface NavigateEvent : Event {
      constructor(DOMString type, NavigateEventInit eventInitDict);
      readonly attribute <u>NavigationType</u> navigationType;
      readonly attribute <u>NavigationDestination</u> destination;
       readonly attribute boolean canIntercept;
      readonly attribute boolean userInitiated;
      readonly attribute boolean hashChange;
      readonly attribute AbortSignal signal;
      readonly attribute FormData? formData;
      readonly attribute DOMString? downloadRequest;
      readonly attribute any info;
      readonly attribute boolean hasUAVisualTransition;
      undefined intercept(optional NavigationInterceptOptions options = {});
      undefined scroll();
    };
    dictionary NavigateEventInit : EventInit {
      NavigationType navigationType = "push";
      required NavigationDestination destination;
      boolean canIntercept = false;
      boolean userInitiated = false;
      boolean hashChange = false;
      required AbortSignal signal;
      FormData? formData = null;
      DOMString? downloadRequest = null;
      any info;
      boolean hasUAVisualTransition = false;
    };
    dictionary NavigationInterceptOptions {
      NavigationInterceptHandler handler;
      NavigationFocusReset focusReset;
      NavigationScrollBehavior scroll;
    };
    enum NavigationFocusReset {
       "after-transition",
      "manual"
    };
    enum NavigationScrollBehavior {
       "after-transition",
```

};

#### callback NavigationInterceptHandler = Promise<undefined> ();

#### For web developers (non-normative)

## event.navigationType<sup>p963</sup>

One of "push<sup>p945</sup>", "replace<sup>p945</sup>", "reload<sup>p945</sup>", or "traverse<sup>p945</sup>", indicating what type of navigation this is.

# event.destination<sup>p963</sup>

A <u>NavigationDestination</u><sup>p964</sup> representing the destination of the navigation.

## event.canIntercept<sup>p963</sup>

True if <u>intercept()<sup>p963</sup></u> can be called to intercept this navigation and convert it into a same-document navigation, replacing its usual behavior; false otherwise.

Generally speaking, this will be true whenever the current <u>Document<sup>p128</sup></u> can have its <u>URL rewritten<sup>p938</sup></u> to the destination URL, except for in the case of cross-document "<u>traverse<sup>p945</sup></u>" navigations, where it will always be false.

# event.userInitiated<sup>p963</sup>

True if this navigation was due to a user clicking on an a<sup>p254</sup> element, submitting a <u>form<sup>p510</sup></u> element, or using the <u>browser UI<sup>p1058</sup></u> to navigate; false otherwise.

#### event.hashChange<sup>p963</sup>

True for a fragment navigation p1010; false otherwise.

#### event.signal<sup>p963</sup>

An <u>AbortSignal</u> which will become aborted if the navigation gets canceled, e.g., by the user pressing their browser's "Stop" button, or by another navigation interrupting this one.

The expected pattern is for developers to pass this along to any async operations, such as <u>fetch()</u>, which they perform as part of handling this navigation.

## event.formData<sup>p963</sup>

The <u>FormData</u> representing the submitted form entries for this navigation, if this navigation is a "<u>push<sup>p945</sup></u>" or "<u>replace<sup>p945</sup></u>" navigation representing a POST form submission<sup>p624</sup>; null otherwise.

(Notably, this will be null even for "reload<sup>p945</sup>" or "traverse<sup>p945</sup>" navigations that are revisiting a session history entry<sup>p994</sup> that was originally created from a form submission.)

## event.downloadRequest<sup>p963</sup>

Represents whether or not this navigation was requested to be a download, by using an <u>a<sup>p254</sup></u> or <u>area<sup>p468</sup></u> element's <u>download<sup>p299</sup></u> attribute:

- If a download was not requested, then this property is null.
- If a download was requested, returns the filename that was supplied as the <u>download<sup>p299</sup></u> attribute's value. (This could be the empty string.)

Note that a download being requested does not always mean that a download will happen: for example, a download might be blocked by browser security policies, or end up being treated as a "push<sup>p1093</sup>" navigation for unspecified reasons.

Similarly, a navigation might end up being a download even if it was not requested to be one, due to the destination server responding with a `<u>Content-Disposition: attachment</u>` header.

Finally, note that the <u>navigate<sup>p1452</sup></u> event will not fire at all for downloads initiated using browser UI affordances, e.g., those created by right-clicking and choosing to save the target of a link.

## event.info<sup>p963</sup>

An arbitrary JavaScript value passed via one of the <u>navigation API methods<sup>p950</sup></u> which initiated this navigation, or undefined if the navigation was initiated by the user or by a different API.

# event.hasUAVisualTransition<sup>p963</sup>

Returns true if the user agent performed a visual transition for this navigation before dispatching this event. If true, the best user experience will be given if the author synchronously updates the DOM to the post-navigation state.

## event.intercept<sup>p963</sup>({ handler<sup>p961</sup>, focusReset<sup>p961</sup>, scroll<sup>p961</sup> })

Intercepts this navigation, preventing its normal handling and instead converting it into a same-document navigation of the

same type to the destination URL.

The handler<sup>p961</sup> option can be a function that returns a promise. The handler function will run after the <u>navigate<sup>p1452</sup></u> event has finished firing, and the <u>navigation.currentEntry<sup>p950</sup></u> property has been synchronously updated. This returned promise is used to signal the duration, and success or failure, of the navigation. After it settles, the browser signals to the user (e.g., via a loading spinner UI, or assistive technology) that the navigation is finished. Additionally, it fires <u>navigatesuccess<sup>p1452</sup></u> or <u>navigateerror<sup>p1452</sup></u> events as appropriate, which other parts of the web application can respond to.

By default, using this method will cause focus to reset when any handlers' returned promises settle. Focus will be reset to the first element with the <u>autofocus<sup>p842</sup></u> attribute set, or <u>the body element<sup>p134</sup></u> if the attribute isn't present. The <u>focusReset<sup>p961</sup></u> option can be set to "manual<sup>p961</sup>" to avoid this behavior.

By default, using this method will delay the browser's scroll restoration logic for "<u>traverse<sup>p945</sup></u>" or "<u>reload<sup>p945</sup></u>" navigations, or its scroll-reset/scroll-to-a-fragment logic for "<u>push<sup>p945</sup></u>" or "<u>replace<sup>p945</sup></u>" navigations, until any handlers' returned promises settle. The <u>scroll<sup>p961</sup></u> option can be set to "<u>manual<sup>p962</sup></u>" to turn off any browser-driven scroll behavior entirely for this navigation, or <u>scroll()<sup>p964</sup></u> can be called before the promise settles to trigger this behavior early.

This method will throw a <u>"SecurityError" DOMException</u> if <u>canIntercept<sup>p963</sup></u> is false, or if <u>isTrusted</u> is false. It will throw an <u>"InvalidStateError" DOMException</u> if not called synchronously, during event dispatch.

## event.<u>scroll<sup>p964</sup>(</u>)

For "traverse<sup>p945</sup>" or "reload<sup>p945</sup>" navigations, restores the scroll position using the browser's usual scroll restoration logic.

For "push<sup>p945</sup>" or "replace<sup>p945</sup>" navigations, either resets the scroll position to the top of the document or scrolls to the fragment specified by destination.url<sup>p965</sup> if there is one.

If called more than once, or called after automatic post-transition scroll processing has happened due to the <u>scroll<sup>p961</sup></u> option being left as "<u>after-transition<sup>p961</sup></u>", or called before the navigation has committed, this method will throw an <u>"InvalidStateError" DOMException</u>.

Each <u>NavigateEvent<sup>p961</sup></u> has an **interception state**, which is either "none", "intercepted", "committed", "scrolled", or "finished", initially "none".

Each <u>NavigateEvent<sup>p961</sup></u> has a **navigation handler list**, a <u>list</u> of <u>NavigationInterceptHandler<sup>p962</sup></u> callbacks, initially empty.

Each <u>NavigateEvent<sup>p961</sup></u> has a **focus reset behavior**, a <u>NavigationFocusReset<sup>p961</sup></u>-or-null, initially null.

Each <u>NavigateEvent<sup>p961</sup></u> has a **scroll behavior**, a <u>NavigationScrollBehavior<sup>p961</sup></u>-or-null, initially null.

Each NavigateEvent<sup>p961</sup> has an **abort controller**, an AbortController-or-null, initially null.

Each <u>NavigateEvent<sup>p961</sup></u> has a **classic history API state**, a <u>serialized state<sup>p994</sup></u> or null. It is only used in some cases where the event's <u>navigationType<sup>p963</sup></u> is "<u>push<sup>p945</sup></u>" or "<u>replace<sup>p945</sup></u>", and is set appropriately when the event is <u>fired</u>.

The navigationType, destination, canIntercept, userInitiated, hashChange, signal, formData, downloadRequest, info, and hasUAVisualTransition attributes must return the values they are initialized to.

The **intercept(***options***)** method steps are:

- 1. Perform shared checks<sup>p964</sup> given this.
- 2. If this's canIntercept<sup>p963</sup> attribute was initialized to false, then throw a <u>"SecurityError" DOMException</u>.
- 3. If this's dispatch flag is unset, then throw an "InvalidStateError" DOMException.
- 4. Assert: this's interception state<sup>p963</sup> is either "none" or "intercepted".
- 5. Set this's interception state <sup>p963</sup> to "intercepted".
- 6. If options["handler <sup>p961</sup>"] exists, then append it to this's navigation handler list <sup>p963</sup>.
- 7. If *options*["<u>focusReset</u><sup>p961</sup>"] <u>exists</u>, then:
  - If this's focus reset behavior<sup>p963</sup> is not null, and it is not equal to options["focusReset<sup>p961</sup>"], then the user agent may report a warning to the console indicating that the focusReset<sup>p961</sup> option for a previous call to intercept()<sup>p963</sup> was overridden by this new value, and the previous value will be ignored.
  - 2. Set this's focus reset behavior<sup>p963</sup> to options["focusReset<sup>p961</sup>"].

- 8. If options["scroll<sup>p961</sup>"] exists, then:
  - If this's scroll behavior<sup>p963</sup> is not null, and it is not equal to options["scroll<sup>p961</sup>"], then the user agent may report a warning to the console indicating that the scroll<sup>p961</sup> option for a previous call to intercept()<sup>p963</sup> was overridden by this new value, and the previous value will be ignored.
  - Set this's scroll behavior<sup>p963</sup> to options["scroll<sup>p961</sup>"].

#### The **scroll()** method steps are:

- 1. <u>Perform shared checks</u><sup>p964</sup> given this.
- 2. If this's interception state<sup>p963</sup> is not "committed", then throw an <u>"InvalidStateError" DOMException</u>.
- 3. <u>Process scroll behavior<sup>p971</sup> given this</u>.

## To **perform shared checks** for a <u>NavigateEvent<sup>p961</sup></u> event:

- If event's relevant global object<sup>p1071</sup>'s associated Document<sup>p915</sup> is not fully active<sup>p992</sup>, then throw an "InvalidStateError" DOMException.
- 2. If event's isTrusted attribute was initialized to false, then throw a "SecurityError" DOMException.
- 3. If *event*'s <u>canceled flag</u> is set, then throw an <u>"InvalidStateError" DOMException</u>.

# 7.2.6.10.2 The NavigationDestination<sup>p964</sup> interface §<sup>p96</sup>

```
IDL [Exposed=Window]
interface NavigationDestination {
  readonly attribute USVString url;
  readonly attribute DOMString key;
  readonly attribute DOMString id;
  readonly attribute long long index;
  readonly attribute boolean sameDocument;
  any getState();
};
```

#### For web developers (non-normative)

# event.destination<sup>p963</sup>.url<sup>p965</sup>

The URL being navigated to.

## event.destination<sup>p963</sup>.key<sup>p965</sup>

The value of the key<sup>p949</sup> property of the destination NavigationHistoryEntry<sup>p947</sup>, if this is a "traverse<sup>p945</sup>" navigation, or the empty string otherwise.

# event.destination<sup>p963</sup>.id<sup>p965</sup>

The value of the id<sup>p949</sup> property of the destination <u>NavigationHistoryEntry<sup>p947</sup></u>, if this is a "traverse<sup>p945</sup>" navigation, or the empty string otherwise.

# event.destination<sup>p963</sup>.index<sup>p965</sup>

The value of the <u>index partiant</u> property of the destination <u>NavigationHistoryEntry partiant</u>, if this is a "<u>traverse partiant</u>" navigation, or -1 otherwise.

## event.destination<sup>p963</sup>.sameDocument<sup>p965</sup>

Indicates whether or not this navigation is to the same <u>Document<sup>p128</sup></u> as the current one, or not. This will be true, for example, in the case of fragment navigations or <u>history.pushState()</u><sup>p938</sup> navigations.

Note that this property indicates the original nature of the navigation. If a cross-document navigation is converted into a samedocument navigation using <u>navigateEvent.intercept()</u><sup>p963</sup>, that will not change the value of this property.

# event.destination<sup>p963</sup>.getState<sup>p965</sup>()

For "traverse<sup>p945</sup>" navigations, returns the deserialization<sup>p121</sup> of the state stored in the destination session history entry<sup>p994</sup>.

For "push<sup>p945</sup>" or "replace<sup>p945</sup>" navigations, returns the deserialization<sup>p121</sup> of the state passed to navigation.navigate() <sup>p952</sup>, if the navigation was initiated by that method, or undefined it if it wasn't.

For "<u>reload<sup>p945</sup></u>" navigations, returns the <u>deserialization<sup>p121</sup></u> of the state passed to <u>navigation.reload()<sup>p952</sup></u>, if the reload was initiated by that method, or undefined it if it wasn't.

Each <u>NavigationDestination<sup>p964</sup></u> has a **URL**, which is a <u>URL</u>.

Each <u>NavigationDestination<sup>p964</sup></u> has an **entry**, which is a <u>NavigationHistoryEntry<sup>p947</sup></u> or null.

# Note

It will be non-null if and only if the NavigationDestination<sup>p964</sup> corresponds to a "traverse<sup>p945</sup>" navigation.

Each NavigationDestination<sup>p964</sup> has a **state**, which is a <u>serialized state<sup>p994</sup></u>.

Each <u>NavigationDestination<sup>p964</sup></u> has an **is same document**, which is a boolean.

The **url** getter steps are to return this's URL<sup>p965</sup>, serialized.

The **key** getter steps are:

- 1. If this's entry <sup>p965</sup> is null, then return the empty string.
- 2. Return this's entry  $p^{p965}$ 's key  $p^{p948}$ .

## The **id** getter steps are:

- 1. If this's entry  $\frac{p^{965}}{p^{965}}$  is null, then return the empty string.
- 2. Return this's entry  $p^{p965}$ 's ID  $p^{p948}$ .

## The **index** getter steps are:

- 1. If this's entry  $p^{p965}$  is null, then return -1.
- 2. Return this's entry<sup>p965</sup>'s index<sup>p948</sup>.

The sameDocument getter steps are to return this's is same document<sup>p965</sup>.

The getState() method steps are to return <u>StructuredDeserialize<sup>p121</sup>(this</u>'s <u>state<sup>p965</sup></u>).

# **7.2.6.10.3** Firing the event §<sup>p96</sup>

Other parts of the standard fire the <u>navigate<sup>p1452</sup></u> event, through a series of wrapper algorithms given in this section.

To **fire a traverse navigate event** at a <u>Navigation<sup>p943</sup></u> *navigation* given a <u>session history entry<sup>p994</sup></u> *destinationSHE* and an optional <u>user navigation involvement<sup>p1003</sup></u> *userInvolvement* (default "none<sup>p1003</sup>"):

- 1. Let event be the result of <u>creating an event</u> given <u>NavigateEvent<sup>p961</sup></u>, in *navigation*'s <u>relevant realm<sup>p1071</sup></u>.
- 2. Set *event*'s <u>classic history API state<sup>p963</sup></u> to null.
- 3. Let destination be a <u>new NavigationDestination<sup>p964</sup></u> created in *navigation*'s <u>relevant realm<sup>p1071</sup></u>.
- 4. Set destination's <u>URL<sup>p965</sup></u> to destinationSHE's <u>URL<sup>p994</sup></u>.
- 5. Let *destinationNHE* be the <u>NavigationHistoryEntry<sup>p947</sup></u> in *navigation*'s <u>entry list<sup>p944</sup></u> whose <u>session history entry<sup>p948</sup></u> is *destinationSHE*, or null if no such <u>NavigationHistoryEntry<sup>p947</sup></u> exists.
- 6. If *destinationNHE* is non-null, then:
  - 1. Set *destination*'s <u>entry</u><sup>p965</sup> to *destinationNHE*.

- 2. Set destination's state<sup>p965</sup> to destinationSHE's navigation API state<sup>p994</sup>.
- 7. Otherwise,
  - 1. Set *destination*'s <u>entry</u><sup>p965</sup> to null.
  - 2. Set *destination*'s <u>state<sup>p965</sup></u> to <u>StructuredSerializeForStorage<sup>p121</sup></u>(null).
- Set destination's is same document<sup>p965</sup> to true if destinationSHE's document<sup>p994</sup> is equal to navigation's relevant global object<sup>p1071</sup>'s associated Document<sup>p915</sup>; otherwise false.
- 9. Return the result of performing the inner navigate event firing algorithm<sup>p966</sup> given navigation, "traverse<sup>p945</sup>", event, destination, userInvolvement, null, and null.

To fire a push/replace/reload navigate event at a Navigation<sup>p943</sup> navigation given a NavigationType<sup>p944</sup> navigationType, a URL destinationURL, a boolean *isSameDocument*, an optional user navigation involvement<sup>p1003</sup> userInvolvement (default "none<sup>p1003</sup>"), an optional entry list<sup>p627</sup>-or-null *formDataEntryList* (default null), an optional serialized state<sup>p994</sup> navigationAPIState (default StructuredSerializeForStorage<sup>p121</sup>(null)), and an optional serialized state<sup>p994</sup>-or-null *classicHistoryAPIState* (default null):

- 1. Let event be the result of <u>creating an event</u> given <u>NavigateEvent<sup>p961</sup></u>, in *navigation*'s <u>relevant realm<sup>p1071</sup></u>.
- 2. Set event's <u>classic history API state <sup>p963</sup></u> to *classicHistoryAPIState*.
- 3. Let *destination* be a <u>new NavigationDestination<sup>p964</sup></u> created in *navigation*'s <u>relevant realm<sup>p1071</sup></u>.
- 4. Set destination's  $\underline{URL}^{p965}$  to destinationURL.
- 5. Set *destination*'s <u>entry</u><sup>p965</sup> to null.
- 6. Set destination's <u>state  $p^{965}$ </u> to navigationAPIState.
- 7. Set destination's is same document<sup>p965</sup></sup> to isSameDocument.
- 8. Return the result of performing the inner navigate event firing algorithm<sup>p966</sup> given navigation, navigationType, event, destination, userInvolvement, formDataEntryList, and null.

# To fire a download request navigate event at a <u>Navigation<sup>p943</sup></u> navigation given a <u>URL</u> destinationURL, a <u>user navigation</u> involvement<sup>p1003</sup> userInvolvement, and a string filename:

- 1. Let event be the result of creating an event given NavigateEvent<sup>p961</sup>, in navigation's relevant realm<sup>p1071</sup>.
- 2. Set *event*'s <u>classic history API state<sup>p963</sup></u> to null.
- 3. Let *destination* be a <u>new NavigationDestination<sup>p964</sup></u> created in *navigation*'s <u>relevant realm<sup>p1071</sup></u>.
- 4. Set destination's <u>URL<sup>p965</sup></u> to destinationURL.
- 5. Set *destination*'s entry  $p^{p965}$  to null.
- 6. Set *destination*'s <u>state</u><sup>p965</sup> to <u>StructuredSerializeForStorage</u><sup>p121</sup>(null).
- 7. Set destination's is same document  $p^{p65}$  to false.
- Return the result of performing the inner navigate event firing algorithm<sup>p966</sup> given navigation, "push<sup>p945</sup>", event, destination, userInvolvement, null, and filename.

The **inner** navigate event firing algorithm consists of the following steps, given a <u>Navigation p943</u> navigation, a <u>NavigationType</u> p944 navigationType, a <u>NavigateEvent p961</u> event, a <u>NavigationDestination p964</u> destination, a <u>user navigation involvement p1003</u> userInvolvement, an <u>entry list p627</u>-or-null formDataEntryList, and a string-or-null downloadRequestFilename:

- 1. If *navigation* has entries and events disabled<sup>p944</sup>, then:
  - 1. Assert: navigation's ongoing API method tracker<sup>p955</sup> is null.
  - 2. Assert: navigation's upcoming non-traverse API method tracker<sup>p955</sup> is null.
  - 3. Assert: navigation's upcoming traverse API method trackers<sup>p955</sup> is empty.
  - 4. Return true.

# Note

These assertions holds because <u>traverseTo()<sup>p953</sup></u>, <u>back()<sup>p953</sup></u>, and <u>forward()<sup>p953</sup></u> will immediately fail when entries and events are disabled (since there are no entries to traverse to), and if our starting point is instead <u>navigate()<sup>p952</sup></u> or <u>reload()<sup>p952</sup></u>, then we <u>avoided<sup>p956</sup></u> setting the <u>upcoming non-traverse API method tracker<sup>p955</sup></u> in the first place.

- 2. Let *destinationKey* be null.
- 3. If destination's entry.<sup>p965</sup> is non-null, then set destinationKey to destination's entry.<sup>p965</sup>'s key.<sup>p948</sup>.
- 4. Assert: *destinationKey* is not the empty string.
- 5. <u>Promote an upcoming API method tracker to ongoing <sup>p957</sup></u> given *navigation* and *destinationKey*.
- 6. Let apiMethodTracker be navigation's ongoing API method tracker<sup>p955</sup>.
- 7. Let *navigable* be *navigation*'s <u>relevant global object<sup>p1071</sup></u>'s <u>navigable</u><sup>p915</sup>.
- 8. Let *document* be *navigation*'s <u>relevant global object<sup>p1071</sup></u>'s <u>associated Document</u><sup>p915</sup>.
- If document can have its URL rewritten<sup>p938</sup> to destination's URL<sup>p965</sup>, and either destination's is same document<sup>p965</sup> is true or navigationType is not "traverse<sup>p945</sup>", then initialize event's canIntercept<sup>p963</sup> to true. Otherwise, initialize it to false.
- 10. Let *traverseCanBeCanceled* be true if all of the following are true:
  - navigable is a <u>top-level traversable<sup>p979</sup>;</u>
  - destination's is same document<sup>p965</sup> is true; and
  - either userInvolvement is not "browser UI<sup>p1003</sup>", or navigation's relevant global object<sup>p1071</sup> has history-action activation<sup>p824</sup>.

Otherwise, let it be false.

- 11. If either:
  - navigationType is not "traverse<sup>p945</sup>"; or
  - traverseCanBeCanceled is true

the initialize event's cancelable to true. Otherwise, initialize it to false.

- 12. Initialize event's type to "navigate<sup>p1452</sup>".
- 13. Initialize *event*'s <u>navigationType</u><sup>p963</sup> to *navigationType*.
- 14. Initialize *event*'s <u>destination<sup>p963</sup></u> to *destination*.
- 15. Initialize event's <u>downloadRequest</u><sup>p963</sup> to downloadRequestFilename.
- If apiMethodTracker is not null, then initialize event's <u>info<sup>p963</sup></u> to apiMethodTracker's <u>info<sup>p955</sup></u>. Otherwise, initialize it to undefined.

#### Note

At this point apiMethodTracker's info<sup>p955</sup> is no longer needed and can be nulled out instead of keeping it alive for the lifetime of the <u>navigation API method tracker<sup>p955</sup></u>.

- 17. Initialize *event*'s <u>hasUAVisualTransition</u><sup>p963</sup> to true if a visual transition, to display a cached rendered state of the *document*'s <u>latest entry</u><sup>p996</sup>, was done by the user agent. Otherwise, initialize it to false.
- 18. Set event's abort controller<sup>p963</sup> to a new AbortController created in navigation's relevant realm<sup>p1071</sup>.
- 19. Initialize event's signal<sup>p963</sup> to event's abort controller<sup>p963</sup>'s signal.
- 20. Let *currentURL* be *document*'s <u>URL</u>.
- 21. If all of the following are true:
  - destination's is same document<sup>p965</sup> is true;
  - destination's <u>URL<sup>p965</sup></u> equals currentURL with <u>exclude fragments</u> set to true; and

destination's <u>URL <sup>p965</sup></u>'s fragment is not identical to currentURL's fragment,

then initialize event's hashChange<sup>p963</sup> to true. Otherwise, initialize it to false.

- 22. If *userInvolvement* is not "none<sup>p1003</sup>", then initialize *event*'s <u>userInitiated</u><sup>p963</sup> to true. Otherwise, initialize it to false.
- If formDataEntryList is not null, then initialize event's <u>formData<sup>p963</sup></u> to a <u>new FormData</u> created in *navigation*'s <u>relevant</u> realm<sup>p1071</sup>, associated to formDataEntryList. Otherwise, initialize it to null.
- 24. Assert: navigation's ongoing navigate event<sup>p955</sup> is null.
- 25. Set *navigation*'s <u>ongoing navigate event</u><sup>p955</sup> to event.
- 26. Set navigation's focus changed during ongoing navigation<sup>p955</sup> to false.
- 27. Set navigation's suppress normal scroll restoration during ongoing navigation<sup>p955</sup> to false.
- 28. Let *dispatchResult* be the result of <u>dispatching</u> event at *navigation*.
- 29. If dispatchResult is false:
  - If navigationType is "traverse<sup>p945</sup>", then consume history-action user activation<sup>p825</sup> given navigation's relevant global object<sup>p1071</sup>.
  - 2. If event's <u>abort controller<sup>p963</sup></u>'s <u>signal</u> is not <u>aborted</u>, then <u>abort the ongoing navigation<sup>p958</sup></u> given navigation.
  - 3. Return false.
- Let endResultIsSameDocument be true if event's interception state<sup>p963</sup> is not "none" or event's destination<sup>p963</sup>'s is same document<sup>p965</sup> is true.
- 31. <u>Prepare to run script<sup>p1084</sup></u> given *navigation*'s <u>relevant settings object<sup>p1071</sup></u>.

#### Note

This is done to avoid the JavaScript execution context stack becoming empty right after any currententrychange<sup>p1451</sup> event handlers run as a result of the URL and history update steps<sup>p1017</sup> that could soon happen. If the stack were to become empty at that time, then it would immediately perform a microtask checkpoint<sup>p1112</sup>, causing various promise fulfillment handlers to run interleaved with the event handlers and before any handlers passed to navigateEvent.intercept().<sup>p963</sup>. This is undesirable since it means promise handler ordering vs. currententrychange<sup>p1451</sup> event handler ordering vs. intercept().<sup>p963</sup> handler ordering would be dependent on whether the navigation is happening with an empty JavaScript execution context stack (e.g., because the navigation was userinitiated) or with a nonempty one (e.g., because the navigation was caused by a JavaScript API call).

By inserting an otherwise-unnecessary <u>JavaScript execution context</u> onto the stack in this step, we essentially suppress the <u>perform a microtask checkpoint</u><sup>p1112</sup> algorithm until later, thus ensuring that the sequence is always: <u>currententrychange</u><sup>p1451</sup> event handlers, then <u>intercept()</u><sup>p963</sup> handlers, then promise handlers.

- 32. If event's interception state<sup>p963</sup> is not "none":
  - 1. Set event's interception state <sup>p963</sup> to "committed".
  - 2. Let *fromNHE* be the <u>current entry</u>  $p^{944}$  of *navigation*.
  - 3. Assert: fromNHE is not null.
  - 4. Set navigation's transition<sup>p959</sup> to a new NavigationTransition<sup>p959</sup> created in navigation's relevant realm<sup>p1071</sup>, whose navigation type<sup>p960</sup> is navigationType, from entry<sup>p960</sup> is fromNHE, and whose finished promise<sup>p960</sup> is a new promise created in navigation's relevant realm<sup>p1071</sup>.
  - 5. <u>Mark as handled navigation's transition<sup>p959</sup>'s finished promise<sup>p960</sup></u>.

#### Note

See the <u>discussion about other finished promises</u><sup>p956</sup> to understand why this is done.

 If navigationType is "traverse<sup>p945</sup>", then set navigation's suppress normal scroll restoration during ongoing navigation<sup>p955</sup> to true.

# Note

If event's <u>scroll behavior</u><sup>p963</sup> was set to "<u>after-transition</u><sup>p961</sup>", then scroll restoration will happen as part of <u>finishing</u><sup>p970</sup> the relevant <u>NavigateEvent</u><sup>p961</sup>. Otherwise, there will be no scroll restoration. That is, no navigation which is intercepted by <u>intercept()</u><sup>p963</sup> goes through the normal scroll restoration process; scroll restoration for such navigations is either done manually, by the web developer, or is done after the transition.

 If navigationType is "push<sup>p945</sup>" or "replace<sup>p945</sup>", then run the URL and history update steps<sup>p1017</sup> given document and event's destination<sup>p963</sup>'s URL<sup>p965</sup>, with serialiedData<sup>p1017</sup> set to event's classic history API state<sup>p963</sup> and historyHandling<sup>p1017</sup> set to navigationType.

## Note

If navigationType is "reload<sup>p945</sup>", then we are converting a <u>reload<sup>p1016</sup></u> into a "same-document reload", for which the <u>URL and history update steps<sup>p1017</sup></u> are not appropriate. Navigation API-related stuff still happens, such as updating the <u>active session history entry<sup>p978</sup>'s navigation API state<sup>p994</sup></u> if this was caused by a call to <u>navigation.reload()<sup>p952</sup></u>, and all the <u>ongoing navigation tracking<sup>p955</sup></u>.

If navigationType is "<u>traverse<sup>p945</sup></u>", then this event firing is happening as part of <u>the traversal process<sup>p1029</sup></u>, and that process will take care of performing the appropriate session history entry updates.

- 33. If endResultIsSameDocument is true:
  - 1. Let *promisesList* be an empty list.
  - 2. For each handler of event's navigation handler list<sup>p963</sup>:
    - 1. Append the result of invoking handler with an empty arguments list to promisesList.
  - 3. If promisesList's size is 0, then set promisesList to « a promise resolved with undefined ».

## Note

There is a subtle timing difference between how <u>waiting for all</u> schedules its success and failure steps when given zero promises versus  $\geq 1$  promises. For most uses of <u>waiting for all</u>, this does not matter. However, with this API, there are so many events and promise handlers which could fire around the same time that the difference is pretty easily observable: it can cause the event/promise handler sequence to vary. (Some of the events and promises involved include: <u>navigatesuccess<sup>p1452</sup></u> / <u>navigateerror<sup>p1452</sup></u>, <u>currententrychange<sup>p1451</sup></u>, dispose<sup>p1451</sup>, apiMethodTracker's promises, and the <u>navigation.transition.finished<sup>p360</sup></u> promise.)

- 4. <u>Wait for all of promisesList</u>, with the following success steps:
  - 1. If *event*'s <u>relevant global object<sup>p1071</sup></u> is not <u>fully active<sup>p992</sup></u>, then abort these steps.
  - 2. If *event*'s <u>abort controller<sup>p963</sup></u>'s <u>signal</u> is <u>aborted</u>, then abort these steps.
  - 3. Assert: event equals navigation's ongoing navigate event<sup>p955</sup>.
  - 4. Set *navigation*'s <u>ongoing navigate event</u><sup>p955</sup> to null.
  - 5. <u>Finish<sup>p970</sup></u> event given true.
  - 6. Fire an event named navigatesuccess<sup>p1452</sup> at navigation.
  - If navigation's transition<sup>p959</sup> is not null, then resolve navigation's transition<sup>p959</sup>'s finished promise<sup>p960</sup> with undefined.
  - 8. Set *navigation*'s transition<sup>p959</sup> to null.
  - 9. If *apiMethodTracker* is non-null, then <u>resolve the finished promise<sup>p958</sup></u> for *apiMethodTracker*.

and the following failure steps given reason rejectionReason:

- 1. If *event*'s <u>relevant global object<sup>p1071</sup></u> is not <u>fully active<sup>p992</sup></u>, then abort these steps.
- 2. If *event*'s <u>abort controller<sup>p963</sup></u>'s <u>signal</u> is <u>aborted</u>, then abort these steps.
- 3. Assert: event equals navigation's ongoing navigate event<sup>p955</sup>.
- 4. Set *navigation*'s <u>ongoing navigate event<sup>p955</sup></u> to null.

- 5. <u>Finish<sup>p970</sup></u> event given false.
- 6. Fire an event named navigateerror<sup>p1452</sup> at navigation using ErrorEvent<sup>p1086</sup>, with error<sup>p1087</sup> initialized to rejectionReason, and message<sup>p1087</sup>, filename<sup>p1087</sup>, lineno<sup>p1087</sup>, and colno<sup>p1087</sup> initialized to appropriate values that can be extracted from rejectionReason in the same underspecified way that the report the exception<sup>p1086</sup> algorithm does .
- 7. If navigation's transition<sup>p959</sup> is not null, then reject navigation's transition<sup>p959</sup>'s finished promise<sup>p960</sup> with *rejectionReason*.
- 8. Set *navigation*'s transition<sup>p959</sup> to null.
- 9. If *apiMethodTracker* is non-null, then <u>reject the finished promise<sup>p958</sup></u> for *apiMethodTracker* with *rejectionReason*.
- 34. Otherwise, if *apiMethodTracker* is non-null, then <u>clean up<sup>p957</sup></u> *apiMethodTracker*.
- 35. <u>Clean up after running script p1084</u> given navigation's relevant settings object p1071.

## Note

Per the previous note<sup>p968</sup>, this stops suppressing any potential promise handler microtasks, causing them to run at this point or later.

- 36. If *event*'s <u>interception state <sup>p963</sup></u> is "none", then return true.
- 37. Return false.

# 7.2.6.10.4 Scroll and focus behavior Sp97

By calling <u>navigateEvent.intercept()</u><sup>p963</sup>, web developers can suppress the normal scroll and focus behavior for same-document navigations, instead invoking cross-document navigation-like behavior at a later time. The algorithms in this section are called at those appropriate later points.

To **finish** a <u>NavigateEvent<sup>p961</sup></u> event, given a boolean *didFulfill*:

- 1. Assert: event's interception state<sup>p963</sup> is not "intercepted" or "finished".
- 2. If event's interception state<sup>p963</sup> is "none", then return.
- 3. <u>Potentially reset the focus <sup>p970</sup></u> given *event*.
- 4. If *didFulfill* is true, then <u>potentially process scroll behavior<sup>p971</sup></u> given *event*.
- 5. Set event's interception state <sup>p963</sup> to "finished".

# To **potentially reset the focus** given a <u>NavigateEvent<sup>p961</sup></u> event:

- 1. Assert: event's interception state <sup>p963</sup> is "committed" or "scrolled".
- 2. Let *navigation* be *event*'s <u>relevant global object<sup>p1071</sup></u>'s <u>navigation API<sup>p944</sup></u>.
- 3. Let *focusChanged* be *navigation*'s <u>focus changed during ongoing navigation</u><sup>p955</sup>.
- 4. Set *navigation*'s <u>focus changed during ongoing navigation</u><sup>p955</sup> to false.
- 5. If *focusChanged* is true, then return.
- 6. If *event*'s <u>focus reset behavior <sup>p963</sup></u> is "<u>manual <sup>p961</sup></u>", then return.

# Note

If it was left as null, then we treat that as "after-transition<sup>p961</sup>", and continue onward.

- 7. Let *document* be *event*'s <u>relevant global object<sup>p1071</sup></u>'s <u>associated Document</u><sup>p915</sup>.
- 8. Let *focusTarget* be the <u>autofocus delegate<sup>p835</sup></u> for *document*.

- 9. If focusTarget is null, then set focusTarget to document's body element<sup>p134</sup>.
- 10. If focusTarget is null, then set focusTarget to document's document element.
- 11. Run the focusing steps p836 for focusTarget, with document's viewport as the fallback target.
- 12. Move the sequential focus navigation starting point<sup>p838</sup> to focusTarget.

# To **potentially process scroll behavior** given a <u>NavigateEvent<sup>p961</sup></u> event:

- 1. Assert: event's interception state p963 is "committed" or "scrolled".
- 2. If *event*'s <u>interception state <sup>p963</sup></u> is "scrolled", then return.
- 3. If *event*'s <u>scroll behavior <sup>p963</sup></u> is "<u>manual <sup>p962</sup></u>", then return.

# Note

If it was left as null, then we treat that as "after-transition<sup>p961</sup>", and continue onward.

4. <u>Process scroll behavior<sup>p971</sup></u> given *event*.

# To **process scroll behavior** given a <u>NavigateEvent</u><sup>p961</sup> event:

- 1. Assert: event's interception state<sup>p963</sup> is "committed".
- 2. Set event's interception state p963 to "scrolled".
- If event's <u>navigationType<sup>p963</sup></u> was initialized to "<u>traverse<sup>p945</sup></u>" or "<u>reload<sup>p945</sup></u>", then <u>restore scroll position data<sup>p1044</sup></u> given event's relevant global object<sup>p1071</sup>'s <u>navigable<sup>p915</sup></u>'s active session history entry<sup>p978</sup>.
- 4. Otherwise:
  - 1. Let *document* be *event*'s <u>relevant global object<sup>p1071</sup></u>'s <u>associated Document</u><sup>p915</sup>.
  - If document's indicated part<sup>p1043</sup> is null, then scroll to the beginning of the document given document. [CSSOMVIEW]<sup>p1457</sup>
  - 3. Otherwise, <u>scroll to the fragment p1042</u> given *document*.

# 7.2.7 Event interfaces § P97

# Note

The NavigateEvent<sup>p961</sup> interface has its own dedicated section<sup>p961</sup>, due to its complexity.

# 7.2.7.1 The <u>NavigationCurrentEntryChangeEvent<sup>p971</sup></u> interface §<sup>p97</sup>

```
[IDL [Exposed=Window]
interface NavigationCurrentEntryChangeEvent : Event {
   constructor(DOMString type, NavigationCurrentEntryChangeEventInit eventInitDict);
   readonly attribute NavigationType? navigationType;
   readonly attribute NavigationHistoryEntry from;
};
dictionary NavigationCurrentEntryChangeEventInit : EventInit {
   NavigationType? navigationType = null;
   required NavigationHistoryEntry from;
};
```

#### event.navigationType<sup>p972</sup>

Returns the type of navigation which caused the current entry to change, or null if the change is due to navigation.updateCurrentEntry() $^{p950}$ .

## event.from<sup>p972</sup>

Returns the previous value of <u>navigation.currentEntry<sup>p950</sup></u>, before the current entry changed.

If <u>navigationType<sup>p972</sup></u> is null or "<u>reload<sup>p945</sup></u>", then this value will be the same as <u>navigation.currentEntry<sup>p950</sup></u>. In that case, the event signifies that the contents of the entry changed, even if we did not move to a new entry or replace the current one.

The **navigationType** and **from** attributes must return the values they were initialized to.

## 7.2.7.2 The PopStateEvent<sup>p972</sup> interface §<sup>p97</sup>

```
MDN
```

```
[IDL [Exposed=Window]
interface PopStateEvent : Event {
   constructor(DOMString type, optional PopStateEventInit eventInitDict = {});
   readonly attribute any state;
   readonly attribute boolean hasUAVisualTransition;
};
dictionary PopStateEventInit : EventInit {
   any state = null;
   boolean hasUAVisualTransition = false;
};
```

#### For web developers (non-normative)

# event.state<sup>p972</sup>

Returns a copy of the information that was provided to pushState()<sup>p938</sup> or replaceState()<sup>p938</sup>.

#### event.hasUAVisualTransition<sup>p972</sup>

Returns true if the user agent performed a visual transition for this navigation before dispatching this event. If true, the best user experience will be given if the author synchronously updates the DOM to the post-navigation state.

The **state** attribute must return the value it was initialized to. It represents the context information for the event, or null, if the state represented is the initial state of the <u>Document<sup>p128</sup></u>.

The hasUAVisualTransition attribute must return the value it was initialized to.

# 7.2.7.3 The HashChangeEvent<sup>p972</sup> interface §<sup>p97</sup>

```
[Exposed=Window]
interface HashChangeEvent : Event {
   constructor(DOMString type, optional HashChangeEventInit eventInitDict = {});
   readonly attribute USVString oldURL;
   readonly attribute USVString newURL;
};
dictionary HashChangeEventInit : EventInit {
   USVString oldURL = "";
   USVString newURL = "";
   };
```

## event.oldURL<sup>p973</sup>

Returns the URL of the session history entry p994 that was previously current.

# event.newURL<sup>p973</sup>

Returns the <u>URL</u> of the <u>session history entry</u><sup>p994</sup> that is now current.

The **oldURL** attribute must return the value it was initialized to. It represents context information for the event, specifically the URL of the session history entry.<sup>p994</sup> that was traversed from.

The **newURL** attribute must return the value it was initialized to. It represents context information for the event, specifically the URL of the session history entry.<sup>p994</sup> that was traversed to.

# 7.2.7.4 The PageSwapEvent<sup>p973</sup> interface §<sup>p97</sup>

```
IDL [Exposed=Window]
interface PageSwapEvent : Event {
   constructor(DOMString type, optional PageSwapEventInit eventInitDict = {});
   readonly attribute NavigationActivation? activation;
   readonly attribute ViewTransition? viewTransition;
};
dictionary PageSwapEventInit : EventInit {
   NavigationActivation? activation = null;
   ViewTransition? viewTransition = null;
};
```

## For web developers (non-normative)

# event.activation<sup>p973</sup>

A <u>NavigationActivation<sup>p960</sup></u> object representing the destination and type of the cross-document navigation. This would be null for cross-origin navigations.

# event.activation<sup>p973</sup>.entry<sup>p961</sup>

A <u>NavigationHistoryEntry<sup>p947</sup></u>, representing the <u>Document<sup>p128</sup></u> that is about to become active.

#### event.activation<sup>p973</sup>.from<sup>p960</sup>

A <u>NavigationHistoryEntry<sup>p947</sup></u>, equivalent to the value of the <u>navigation.currentEntry<sup>p950</sup></u> property at the moment the event is fired.

# event.activation<sup>p973</sup>.navigationType<sup>p961</sup>

One of "push<sup>p945</sup>", "replace<sup>p945</sup>", "reload<sup>p945</sup>", or "traverse<sup>p945</sup>", indicating what type of navigation that is about to result in a page swap.

# event.viewTransition<sup>p973</sup>

Returns the <u>ViewTransition</u> object that represents an outbound cross-document view transition, if such transition is active when the event is fired. Otherwise, returns null.

The activation attribute and viewTransition attributes must return the values they were initialized to.

# 7.2.7.5 The PageRevealEvent<sup>p973</sup> interface §<sup>p97</sup>

```
(IDL [Exposed=Window]
interface PageRevealEvent : Event {
    constructor(DOMString type, optional PageRevealEventInit eventInitDict = {});
    readonly attribute ViewTransition? viewTransition;
  };
dictionary PageRevealEventInit : EventInit {
```

# For web developers (non-normative)

# event.viewTransition<sup>p974</sup>

Returns the <u>ViewTransition</u> object that represents an inbound cross-document view transition, if such transition is active when the event is fired. Otherwise, returns null.

The **viewTransition** attribute must return the value it was initialized to.

```
7.2.7.6 The PageTransitionEvent<sup>p974</sup> interface §<sup>p97</sup>
```

```
[IDL [Exposed=Window]
interface PageTransitionEvent : Event {
   constructor(DOMString type, optional PageTransitionEventInit eventInitDict = {});
   readonly attribute boolean persisted;
};
dictionary PageTransitionEventInit : EventInit {
   boolean persisted = false;
};
```

#### For web developers (non-normative)

# event.persisted<sup>p974</sup>

For the pageshow<sup>p1452</sup> event, returns false if the page is newly being loaded (and the <u>load<sup>p1451</sup></u> event will fire). Otherwise, returns true.

For the <u>pagehide<sup>p1452</sup></u> event, returns false if the page is going away for the last time. Otherwise, returns true, meaning that the page might be reused if the user navigates back to this page (if the <u>Document<sup>p128</sup></u>'s <u>salvageable<sup>p1052</sup></u> state stays true).

Things that can cause the page to be unsalvageable include:

- The user agent decided to not keep the <u>Document <sup>p128</sup></u> alive in a <u>session history entry <sup>p994</sup></u> after <u>unload <sup>p1052</sup></u>
- Having iframe<sup>p387</sup>s that are not salvageable<sup>p1052</sup>
- Active <u>WebSocket</u> objects
- Aborting a Document p1055

The persisted attribute must return the value it was initialized to. It represents the context information for the event.

To **fire a page transition event** named *eventName* at a <u>Window</u><sup>p913</sup> *window* with a boolean *persisted*, <u>fire an event</u> named *eventName* at *window*, using <u>PageTransitionEvent</u><sup>p974</sup>, with the <u>persisted</u><sup>p974</sup> attribute initialized to *persisted*, the <u>cancelable</u> attribute initialized to true, the <u>bubbles</u> attribute initialized to true, and *legacy target override flag* set.

#### Note

The values for cancelable and bubbles don't make any sense, since canceling the event does nothing and it's not possible to bubble past the Window<sup>p913</sup> object. They are set to true for historical reasons.

# 7.2.7.7 The BeforeUnloadEvent<sup>p974</sup> interface §<sup>p97</sup>

IDL [Exposed=Window]
interface BeforeUnloadEvent : Event {
 attribute DOMString returnValue;

};

## Note

There are no **BeforeUnloadEvent**<sup>p974</sup>-specific initialization methods.

The <u>BeforeUnloadEvent<sup>p974</sup></u> interface is a legacy interface which allows <u>checking if unloading is canceled p1014</u> to be controlled not only by canceling the event, but by setting the <u>returnValue<sup>p975</sup></u> attribute to a value besides the empty string. Authors should use the <u>preventDefault()</u> method, or other means of canceling events, instead of using <u>returnValue<sup>p975</sup></u>.

The **returnValue** attribute controls the process of <u>checking if unloading is canceled ploid</u>. When the event is created, the attribute must be set to the empty string. On getting, it must return the last value it was set to. On setting, the attribute must be set to the new value.

### Note

This attribute is a DOMString only for historical reasons. Any value besides the empty string will be treated as a request to ask the user for confirmation.

# 7.2.8 The NotRestoredReasons<sup>p975</sup> interface §<sup>p97</sup>

```
IDL
    [Exposed=Window]
    interface NotRestoredReasonDetails {
      readonly attribute DOMString reason;
      [Default] object toJSON();
    };
     [Exposed=Window]
    interface NotRestoredReasons {
      readonly attribute DOMString? src;
      readonly attribute DOMString? id;
      readonly attribute DOMString? name;
      readonly attribute DOMString? url;
      readonly attribute FrozenArray<<u>NotRestoredReasonDetails</u>>? reasons;
      readonly attribute FrozenArray<<u>NotRestoredReasons</u>>? children;
       [Default] object toJSON();
    };
```

#### For web developers (non-normative)

# notRestoredReasonDetails.reason<sup>p976</sup>

Returns a string that explains the reason that prevented the document from <u>being served from back/forward cache<sup>p995</sup></u>. See the definition of <u>bfcache blocking details<sup>p130</sup></u> for the possible string values.

#### notRestoredReasons.src<sup>p976</sup>

Returns the src<sup>p388</sup> attribute of the document's node navigable<sup>p979</sup>'s container<sup>p981</sup> if it is an iframe<sup>p387</sup> element. This can be null if not set or if it is not an iframe<sup>p387</sup> element.

## notRestoredReasons.id<sup>p976</sup>

Returns the  $id^{p152}$  attribute of the document's <u>node navigable p979</u>'s <u>container p981</u> if it is an <u>iframe p387</u> element. This can be null if not set or if it is not an <u>iframe p387</u> element.

## notRestoredReasons.name<sup>p976</sup>

Returns the <u>name<sup>p392</sup></u> attribute of the document's <u>node navigable<sup>p979</sup></u>'s <u>container<sup>p981</sup></u> if it is an <u>iframe<sup>p387</sup></u> element. This can be null if not set or if it is not an <u>iframe<sup>p387</sup></u> element.

# notRestoredReasons.url<sup>p976</sup>

Returns the document's URL, or null if the document is in a cross-origin  $iframe^{p387}$ . This is reported in addition to  $src^{p976}$  because it is possible  $iframe^{p387}$  navigated since the original  $src^{p388}$  was set.

### notRestoredReasons.reasons<sup>p977</sup>

Returns an array of NotRestoredReasonDetails<sup>p975</sup> for the document. This is null if the document is in a cross-origin iframe<sup>p387</sup>.

# notRestoredReasons.<u>children<sup>p977</sup></u>

Returns an array of <u>NotRestoredReasons<sup>p975</sup></u> that are for the document's children. This is null if the document is in a cross-origin <u>iframe<sup>p387</sup></u>.

A <u>NotRestoredReasonDetails<sup>p975</sup></u> object has a **backing struct**, a <u>not restored reason details<sup>p976</sup></u> or null, initially null.

The **reason** getter steps are to return this's backing struct<sup>p976</sup>'s reason<sup>p976</sup>.

To **create a NotRestoredReasonDetails object** given a <u>not restored reason details <sup>p976</sup></u> backingStruct and a <u>realm</u> realm:

- 1. Let *notRestoredReasonDetails* be a new <u>NotRestoredReasonDetails</u> <sup>p975</sup> object created in *realm*.
- 2. Set notRestoredReasonDetails's <u>backing struct<sup>p976</sup></u> to backingStruct.
- 3. Return notRestoredReasonDetails.

A not restored reason details is a struct with the following items:

• reason, a string, initially empty.

The reason  $p^{p976}$  is a string that represents the reason that prevented the page from being restored from <u>back/forward cache p995</u>. The string is one of the following:

## "fetch"

While unloading, a fetch initiated by this <u>Document<sup>p128</sup></u> was still ongoing and was canceled, so the page was not in a stable state that could be stored in <u>back/forward cache<sup>p995</sup></u>.

#### "navigation-failure"

The original navigation that created this <u>Document<sup>p128</sup></u> errored, so storing the resulting error document in the <u>back/forward cache<sup>p995</sup></u> was prevented.

## "parser-aborted"

The <u>Document<sup>p128</sup></u> never finished its initial HTML parsing, so storing the unfinished document in the <u>back/forward cache<sup>p995</sup></u> was prevented.

#### "websocket"

While unloading, an open WebSocket connect was shut down, so the page was not in a stable state that could be stored in the back/ forward cache<sup>p995</sup>. [WEBSOCKETS]<sup>p1463</sup>

## "lock"

While unloading, held <u>locks</u> and <u>lock requests</u> were terminated, so the page was not in a stable state that could be stored in the <u>back/forward cache<sup>p995</sup></u>. [WEBLOCKS]<sup>p1463</sup>

#### "masked"

This <u>Document<sup>p128</sup></u> has children that are in a cross-origin <u>iframe<sup>p387</sup></u>, and they prevented <u>back/forward cache<sup>p995</sup></u>; or this <u>Document<sup>p128</sup></u> could not be <u>back/forward cached<sup>p995</sup></u> for user agent-specific reasons.

A NotRestoredReasons<sup>p975</sup> object has a backing struct, a not restored reasons<sup>p977</sup> or null, initially null.

A NotRestoredReasons<sup>p975</sup> object has a reasons array, a FrozenArray<<u>NotRestoredReasonDetails<sup>p975</sup></u>> or null, initially null.

A NotRestoredReasons<sup>p975</sup> object has a children array, a FrozenArray<<u>NotRestoredReasons<sup>p975</sup></u> or null, initially null.

The src getter steps are to return this's backing struct  $p^{p976}$ 's src  $p^{977}$ .

The **id** getter steps are to return this's backing struct <sup>p976</sup>'s id <sup>p977</sup>.

The name getter steps are to return this's backing struct<sup>p976</sup>'s name<sup>p977</sup>.

The **url** getter steps are:

- 1. If this's backing struct <sup>p976</sup>'s URL<sup>p977</sup> is null, then return null.
- 2. Return this's backing struct <sup>p976</sup>'s URL<sup>p977</sup>, serialized.

The **reasons** getter steps are to return this's reasons array<sup>p976</sup>.

The **children** getter steps are to return <u>this</u>'s <u>children array</u><sup>p976</sup>.

To create a NotRestoredReasons object given a not restored reasons p977 backingStruct and a realm realm:

- 1. Let *notRestoredReasons* be a new <u>NotRestoredReasons</u><sup>p975</sup> object created in *realm*.
- 2. Set *notRestoredReasons*'s <u>backing struct<sup>p976</sup></u> to *backingStruct*.
- 3. If *backingStruct*'s <u>reasons</u><sup>p977</sup> is null, set *notRestoredReasons*'s <u>reasons array</u><sup>p976</sup> to null.
- 4. Otherwise:
  - 1. Let *reasonsArray* be an empty list.
  - 2. For each reason of backingStruct's reasons<sup>p977</sup>:
    - 1. <u>Create a NotRestoredReasonDetails object<sup>p976</sup></u> given *reason* and *realm*, and <u>append</u> it to *reasonsArray*.
  - 3. Set *notRestoredReasons*'s <u>reasons array</u>  $p^{p76}$  to the result of <u>creating a frozen array</u> given *reasonsArray*.
- 5. If *backingStruct*'s <u>children p977</u> is null, set *notRestoredReasons*'s <u>children array p976</u> to null.
- 6. Otherwise:
  - 1. Let *childrenArray* be an empty list.
  - 2. For each child of backingStruct's children<sup>p977</sup>:
    - 1. <u>Create a NotRestoredReasons object<sup>p977</sup></u> given *child* and *realm* and <u>append</u> it to *childrenArray*.
  - 3. Set notRestoredReasons's children array<sup>p976</sup> to the result of creating a frozen array given childrenArray.
- 7. Return notRestoredReasons.

A **not restored reasons** is a struct with the following items:

- **src**, a string or null, initially null.
- **id**, a string or null, initially null.
- name, a string or null, initially null.
- **url**, a <u>URL</u> or null, initially null.
- **reasons**, null or a list of not restored reason details<sup>p976</sup>, initially null.
- children, null or a list of not restored reasons<sup>p977</sup>, initially null.

A **Document's not restored reasons** is its node navigable<sup>p979</sup>'s active session history entry<sup>p978</sup>'s document state<sup>p994</sup>'s not restored reasons<sup>p996</sup>, if **Document**<sup>p128</sup>'s node navigable<sup>p979</sup> is a top-level traversable<sup>p979</sup>; otherwise null.

# 7.3 Infrastructure for sequences of documents § P97

This standard contains several related concepts for grouping sequences of documents. As a brief, non-normative summary:

- <u>Navigables<sup>p978</sup></u> are a user-facing representation of a sequence of documents, i.e., they represent something that can be navigated between documents. Typical examples are tabs or windows in a web browser, or <u>iframe<sup>p387</sup></u>s, or <u>frame<sup>p1413</sup></u>s in a <u>frameset<sup>p1413</sup></u>.
- <u>Traversable navigables <sup>p979</sup></u> are a special type of navigable which control the session history of themselves and of their descendant navigables. That is, in addition to their own series of documents, they represent a tree of further series of

documents, plus the ability to linearly traverse back and forward through a flattened view of this tree.

 Browsing contexts<sup>p987</sup> are a developer-facing representation of a series of documents. They correspond 1:1 with <u>WindowProxy<sup>p925</sup></u> objects. Each navigable can present a series of browsing contexts, with <u>switches<sup>p897</sup></u> between those browsing contexts occuring under certain well-defined circumstances.

Most of this standard works in the language of navigables, but certain APIs expose the existence of browsing context switches, and so some parts of the standard need to work in terms of browsing contexts.

# 7.3.1 Navigables §<sup>p97</sup>

A **navigable** presents a <u>Document<sup>p128</sup></u> to the user via its <u>active session history entry<sup>p978</sup></u>. Each navigable has:

- An **id**, a <u>new unique internal value<sup>p94</sup></u>.
- A **parent**, a <u>navigable<sup>p978</sup></u> or null.
- A current session history entry, a session history entry <sup>p994</sup>.

This can only be modified within the session history traversal queue<sup>p979</sup></sup> of the parent traversable navigable<sup>p979</sup>.</sup>

• An active session history entry, a session history entry.

This can only be modified from the event loop of the active session history entry<sup>p978</sup>'s document<sup>p994</sup>.

• An **is closing** boolean, initially false.

# Note

This is only ever set to true for top-level traversable navigables<sup>p979</sup>.

• An is delaying load events boolean, initially false.

## Note

This is only ever set to true in cases where the navigable's parent<sup>p978</sup> is non-null.

The <u>current session history entry<sup>p978</sup></u> and the <u>active session history entry<sup>p978</sup></u> are usually the same, but they get out of sync when:

- Synchronous navigations are performed. This causes the <u>active session history entry<sup>p978</sup></u> to temporarily step ahead of the current session history entry<sup>p978</sup>.
- A non-displayable, non-error response is received when <u>applying the history step<sup>p1029</sup></u>. This updates the <u>current session</u> <u>history entry<sup>p978</sup></u> but leaves the <u>active session history entry<sup>p978</sup></u> as-is.

A <u>navigable<sup>p978</sup></u>'s active document is its <u>active session history entry<sup>p978</sup></u>'s <u>document<sup>p994</sup></u>.

## Note

This can be safely read from within the <u>session history traversal queue<sup>p979</sup></u> of the navigable's <u>top-level traversable<sup>p980</sup></u>. Although a <u>navigable<sup>p978</sup>'s active history entry<sup>p978</sup></u> can change synchronously, the new entry will always have the same <u>Document<sup>p128</sup></u>.

A <u>navigable<sup>p978</sup></u>'s **active browsing context** is its <u>active document<sup>p978</sup></u>'s <u>browsing context<sup>p988</sup></u>. If this <u>navigable<sup>p978</sup></u> is a <u>traversable</u> navigable<sup>p979</sup>, then its <u>active browsing context<sup>p978</sup></u> will be a <u>top-level browsing context<sup>p990</sup></u>.

A <u>navigable<sup>p978</sup></u>'s **active WindowProxy** is its <u>active browsing context<sup>p978</sup></u>'s associated <u>WindowProxy</u><sup>p925</sup>.

A navigable p978 's active window is its active WindowProxy p978 's [[Window]] p925.

# Note

This will always equal the navigable's active document<sup>p978</sup>'s relevant global object<sup>p1071</sup>; this is kept in sync by the make active <sup>p1040</sup> algorithm.

To get the **node navigable** of a <u>node node</u>, return the <u>navigable<sup>p978</sup></u> whose <u>active document<sup>p978</sup></u> is <u>node</u>'s <u>node document</u>, or null if there is no such <u>navigable<sup>p978</sup></u>.

To **initialize the navigable** <u>navigable</u> <u>perform</u> navigable, given a <u>document state</u> <u>documentState</u> and an optional <u>navigable</u> or null <u>parent</u> (default null):

- 1. Assert: *documentState*'s <u>document<sup>p995</sup></u> is non-null.
- 2. Let *entry* be a new session history entry<sup>p994</sup>, with

```
URL<sup>p994</sup>
documentState's <u>document<sup>p995</sup>'s URL</u>
<u>document state</u><sup>p994</sup>
documentState
```

#### Note

The caller of this algorithm is responsible for initializing entry's step<sup>p994</sup>; it will be left as "pending" until that is complete.

- 3. Set *navigable*'s <u>current session history entry</u><sup>p978</sup> to entry.
- 4. Set *navigable*'s <u>active session history entry</u><sup>p978</sup> to entry.
- 5. Set *navigable*'s parent<sup>p978</sup></sup> to parent.</sup>

# 7.3.1.1 Traversable navigables § P97

A **traversable navigable** is a <u>navigable  $p^{978}$ </u> that also controls which <u>session history entry  $p^{994}$ </u> should be the <u>current session history</u> <u>entry  $p^{978}$ </u> and <u>active session history entry  $p^{978}$ </u> for itself and its descendant <u>navigables  $p^{978}$ </u>.

In addition to the properties of a <u>navigable<sup>p978</sup></u>, a <u>traversable navigable<sup>p979</sup></u> has:

- A current session history step, a number, initially 0.
- Session history entries, a list of session history entries p994, initially a new list.
- A session history traversal queue, a session history traversal parallel queue<sup>p997</sup>, the result of starting a new session history traversal parallel queue<sup>p997</sup>.
- A running nested apply history step boolean, initially false.
- A system visibility state, which is either "hidden" or "visible".

See the page visibility  $P^{820}$  section for the requirements on this item.

To get the **traversable navigable** of a <u>navigable</u><sup>p978</sup> inputNavigable:

- 1. Let *navigable* be *inputNavigable*.
- 2. While navigable is not a traversable navigable p<sup>979</sup>, set navigable to navigable's parent<sup>978</sup>.
- 3. Return *navigable*.

## 7.3.1.2 Top-level traversables §P97

A **top-level traversable** is a <u>traversable navigable <sup>p979</sup></u> with a null <u>parent <sup>p978</sup></u>.

#### Note

Currently, all traversable navigables<sup>p979</sup> are top-level traversables<sup>p979</sup>. Future proposals envision introducing non-top-level

A user agent holds a **top-level traversable set** (a <u>set</u> of <u>top-level traversables<sup>p979</sup></u>). These are typically presented to the user in the form of browser windows or browser tabs.

To get the **top-level traversable** of a <u>navigable<sup>p978</sup></u> inputNavigable:

- 1. Let *navigable* be *inputNavigable*.
- 2. While *navigable*'s <u>parent<sup>p978</sup></u> is not null, set *navigable* to *navigable*'s <u>parent<sup>p978</sup></u>.
- 3. Return navigable.

To create a new top-level traversable given a browsing context<sup>p987</sup>-or-null opener and a string targetName:

- 1. Let *document* be null.
- If opener is null, then set document to the second return value of <u>creating a new top-level browsing context and</u> document<sup>p989</sup>.
- 3. Otherwise, set *document* to the second return value of <u>creating a new auxiliary browsing context and document<sup>p989</sup></u> given opener.
- 4. Let *documentState* be a new <u>document state</u><sup>p995</sup>, with

```
document<sup>p995</sup>
document
initiator origin<sup>p995</sup>
null if opener is null; otherwise, document's origin
origin<sup>p995</sup>
document's origin
navigable target name<sup>p996</sup>
targetName
about base URL<sup>p996</sup>
document's about base URL<sup>p129</sup>
```

- 5. Let *traversable* be a new <u>traversable navigable<sup>p979</sup></u>.
- 6. Initialize the navigable  $p^{979}$  traversable given documentState.
- 7. Let initialHistoryEntry be traversable's active session history entry.<sup>p978</sup>.
- 8. Set *initialHistoryEntry*'s step<sup>p994</sup> to 0.
- 9. Append initialHistoryEntry to traversable's session history entries<sup>p979</sup>.
- 10. If opener is non-null, then legacy-clone a traversable storage shed given opener's top-level traversable<sup>p987</sup> and traversable. [STORAGE]<sup>p1462</sup>
- 11. <u>Append</u> traversable to the user agent's top-level traversable set<sup>p980</sup>.
- 12. Return traversable.

To **create a fresh top-level traversable** given a <u>URL</u> *initialNavigationURL* and an optional <u>POST resource<sup>p996</sup></u>-or-null *initialNavigationPostResource* (default null):

- 1. Let *traversable* be the result of <u>creating a new top-level traversable</u><sup>p380</sup> given null and the empty string.
- Navigate<sup>p1003</sup> traversable to initialNavigationURL using traversable's <u>active document<sup>p978</sup></u>, with <u>documentResource<sup>p1003</sup></u> set to initialNavigationPostResource.

Note

We treat these initial navigations as traversable navigating itself, which will ensure all relevant security checks pass.

3. Return traversable.

# 7.3.1.3 Child navigables $S^{P^{96}}$

Certain elements (for example, <u>iframe<sup>p387</sup></u> elements) can present a <u>navigable<sup>p978</sup></u> to the user. These elements are called **navigable containers**.

Each <u>navigable container<sup>p981</sup></u> has a **content navigable**, which is either a <u>navigable<sup>p978</sup></u> or null. It is initially null.

The **container** of a <u>navigable</u>  $p^{p978}$  navigable is the <u>navigable container</u> whose <u>content navigable</u> is *navigable*, or null if there is no such element.

The **container document** of a <u>navigable<sup>p978</sup></u> *navigable* is the result of running these steps:

- 1. If *navigable*'s <u>container<sup>p981</sup></u> is null, then return null.
- 2. Return *navigable*'s <u>container<sup>p981</sup></u>'s <u>node document</u>.

# Note

This is equal to navigable's container<sup>p981</sup>'s shadow-including root as navigable's container<sup>p981</sup> has to be connected.

The **container document** of a <u>Document</u><sup>p128</sup> *document* is the result of running these steps:

- 1. If *document*'s <u>node navigable<sup>p979</sup></u> is null, then return null.
- 2. Return *document*'s <u>node navigable <sup>p979</sup>'s container document</u><sup>p981</sup>.

A <u>navigable provided</u> is a **child navigable** of another navigable *potentialParent* when *navigable*'s <u>parent provided</u> is *potentialParent*. We can also just say that a <u>navigable provided</u> "is a <u>child navigable provided</u>", which means that its <u>parent provided</u> is non-null.

# Note

All child navigables<sup>p981</sup> are the content navigable<sup>p981</sup> of their container<sup>p981</sup>.

The **content document** of a <u>navigable container</u><sup>p981</sup> *container* is the result of running these steps:

- 1. If *container*'s <u>content navigable<sup>p981</sup></u> is null, then return null.
- 2. Let document be container's content navigable p981's active document p978.
- 3. If *document*'s <u>origin</u> and *container*'s <u>node document</u>'s <u>origin</u> are not <u>same origin-domain<sup>p891</sup></u>, then return null.
- 4. Return *document*.

The **content window** of a <u>navigable container<sup>p981</sup></u> *container* is the result of running these steps:

- 1. If *container*'s <u>content navigable<sup>p981</sup></u> is null, then return null.
- 2. Return container's content navigable <sup>p981</sup>'s active WindowProxy<sup>p978</sup>'s object.

## To create a new child navigable, given an element element:

- 1. Let *parentNavigable* be *element*'s <u>node navigable</u><sup>p979</sup>.
- 2. Let group be element's node document's browsing context<sup>p988</sup>'s top-level browsing context<sup>p990</sup>'s group<sup>p991</sup>.
- Let browsingContext and document be the result of creating a new browsing context and document.
   given element's node document, element, and group.
- 4. Let *targetName* be null.
- 5. If *element* has a name content attribute, then set *targetName* to the value of that attribute.
- 6. Let *documentState* be a new <u>document state</u><sup>p995</sup>, with

document<sup>p995</sup> document initiator origin<sup>p995</sup> document's origin origin<sup>p995</sup> document's <u>origin</u> navigable target name<sup>p996</sup> targetName about base URL<sup>p996</sup> document's <u>about base URL<sup>p129</sup></u>

- 7. Let *navigable* be a new <u>navigable</u><sup>p978</sup>.
- 8. <u>Initialize the navigable parent navigable given documentState and parentNavigable</u>.
- 9. Set *element*'s <u>content navigable</u><sup>p981</sup> to *navigable*.
- 10. Let historyEntry be navigable's active session history entry.<sup>p978</sup>.
- 11. Let traversable be parentNavigable's traversable navigable<sup>p979</sup>.
- 12. Append the following session history traversal steps<sup>p997</sup> to *traversable*:
  - 1. Let parentDocState be parentNavigable's active session history entry.<sup>p978</sup>'s document state.<sup>p994</sup>.
  - 2. Let *parentNavigableEntries* be the result of <u>getting session history entries</u><sup>p999</sup> for *parentNavigable*.
  - 3. Let *targetStepSHE* be the first <u>session history entry</u><sup>p994</sup> in *parentNavigableEntries* whose <u>document state</u><sup>p994</sup> equals *parentDocState*.
  - 4. Set historyEntry's step<sup>p994</sup> to targetStepSHE's step<sup>p994</sup>.
  - Let nestedHistory be a new <u>nested history<sup>p996</sup></u> whose <u>id<sup>p996</sup></u> is navigable's <u>id<sup>p978</sup></u> and <u>entries list<sup>p996</sup></u> is « historyEntry ».
  - 6. <u>Append</u> nestedHistory to parentDocState's <u>nested histories</u><sup>p996</sup>.
  - 7. <u>Update for navigable creation/destruction<sup>p1029</sup></u> given *traversable*.

## 7.3.1.4 Jake diagrams §P98

A useful method for visualizing sequences of documents, and in particular <u>navigables<sup>p978</sup></u> and their <u>session history entries<sup>p994</sup></u>, is the **Jake diagram**. A typical Jake diagram is the following:

	0	12	3	4
top	/t-a		/t-a#foo	/t-b
frames[0]	/i-0-a	/i-0-l	b	
frames[1]	/i-1-a	/i-:	1-b	

Here, each numbered column denotes a possible value for the traversable's <u>session history step <sup>p979</sup></u>. Each labeled row depicts a <u>navigable<sup>p978</sup></u>, as it transitions between different URLs and documents. The first, labeled top, being the <u>top-level traversable<sup>p979</sup></u>, and the others being <u>child navigables<sup>p981</sup></u>. The documents are given by the background color of each cell, with a new background color indicating a new document in that <u>navigable<sup>p978</sup></u>. The URLs are given by the text content of the cells; usually they are given as <u>relative</u> <u>URLs</u> for brevity, unless a cross-origin case is specifically under investigation. A given navigable might not exist at a given step, in which case the corresponding cells are empty. The bold-italic step number depicts the <u>current session history step <sup>p979</sup></u> of the traversable, and all cells with bold-italic URLs represent the <u>current session history entry <sup>p978</sup></u> for that row's navigable.

Thus, the above Jake diagram depicts the following sequence of events:

- A top-level traversable<sup>p979</sup> is created, starting a the URL /t-a, with two <u>child navigables<sup>p981</sup></u> starting at /i-θ-a and /i-l-a respectively.
- 1. The first child navigable is <u>navigated</u><sup>p1003</sup> to another document, with URL  $/i \theta b$ .
- 2. The second child navigable is <u>navigated  $p^{1003}$ </u> to another document, with URL /i-1-b.
- 3. The top-level traversable is <u>navigated</u>  $p^{1003}$  to the same document, updating its URL to /t-a#foo.
- The top-level traversable is <u>navigated<sup>p1003</sup></u> to another document, with URL /t-b. (Notice how this document, of course, does not carry over the old document's child navigables.)

5. The traversable was <u>traversed by a delta  $p^{1016}$  of -3, back to step 1.</u>

Jake diagrams<sup>p982</sup> are a powerful tool for visualizing the interactions of multiple navigables, navigations, and traversals. They cannot capture every possible interaction — for example, they only work with a single level of nesting — but we will have ocassion to use them to illustrate several complex situations throughout this standard.

## Note

Jake diagrams<sup>p982</sup> are named after their creator, the inimitable Jake Archibald.

# 7.3.1.5 Related navigable collections $S^{P^{98}}$

It is often helpful in this standard's algorithms to look at collections of <u>navigables<sup>p978</sup></u> starting at a given <u>Document<sup>p128</sup></u>. This section contains a curated set of algorithms for collecting those navigables.

## Note

The return values of these algorithms are ordered so that parents appears before their children. Callers rely on this ordering.

# Note

Starting with a Document<sup>p128</sup>, rather than a <u>navigable<sup>p978</sup></u>, is generally better because it makes the caller cognizant of whether they are starting with a <u>fully active<sup>p992</sup> Document<sup>p128</sup></u> or not. Although non-<u>fully active<sup>p992</sup> Document<sup>p128</sup></u>s do have ancestor and descendant navigables, they often behave as if they don't (e.g., in the <u>window.parent<sup>p922</sup></u> getter).

The **ancestor navigables** of a **Document**<sup>p128</sup> *document* are given by these steps:

- 1. Let *navigable* be *document*'s <u>node navigable<sup>p979</sup>'s parent<sup>p978</sup></u>.
  - 2. Let ancestors be an empty list.
  - 3. While *navigable* is not null:
    - 1. <u>Prepend</u> navigable to ancestors.
    - 2. Set navigable to navigable's parent<sup>p978</sup>.
  - 4. Return ancestors.

The **inclusive ancestor navigables** of a **Document**<sup>p128</sup> *document* are given by these steps:

- 1. Let navigables be document's ancestor navigables p983.
- 2. <u>Append</u> document's <u>node navigable<sup>p979</sup></u> to navigables.
- 3. Return navigables.

The **descendant navigables** of a <u>Document p128</u> document are given by these steps:

- 1. Let *navigables* be new <u>list</u>.
- Let navigableContainers be a list of all shadow-including descendants of document that are navigable containers<sup>p981</sup>, in shadow-including tree order.
- 3. For each navigableContainer of navigableContainers:
  - 1. If *navigableContainer*'s <u>content navigable<sup>p981</sup></u> is null, then continue.
  - Extend navigables with navigableContainer's content navigable<sup>p981</sup>'s active document<sup>p978</sup>'s inclusive descendant navigables<sup>p983</sup>.
- 4. Return navigables.

The **inclusive descendant navigables** of a <u>Document p128</u> document are given by these steps:

1. Let navigables be « document's node navigable<sup>p979</sup> ».

- 2. Extend navigables with document's descendant navigables<sup>p983</sup>.
- 3. Return navigables.

# Note

These descendant-collecting algorithms are described as looking at the DOM tree of descendant <u>Document<sup>p128</sup></u> objects. In reality, this is often not feasible since the DOM tree can be in another process from the caller of the algorithm. Instead, implementations generally replicate the appropriate trees across processes.

The **document-tree child navigables** of a **Document**<sup>p128</sup> *document* are given by these steps:

- 1. If *document*'s <u>node navigable<sup>p979</sup></u> is null, then return the empty list.
- 2. Let *navigables* be new list.
- 3. Let *navigableContainers* be a list of all <u>descendants</u> of *document* that are <u>navigable containers</u><sup>p981</sup>, in <u>tree order</u>.
- 4. For each navigableContainer of navigableContainers:
  - 1. If navigableContainer's content navigable<sup>p981</sup> is null, then continue.
  - 2. <u>Append</u> navigableContainer's <u>content navigable</u><sup>p981</sup> to navigables.
- 5. Return navigables.

# 7.3.1.6 Navigable destruction § P98

To **destroy a child navigable** given a <u>navigable container</u><sup>p981</sup> container:

- 1. Let *navigable* be *container*'s <u>content navigable</u><sup>p981</sup>.
- 2. If *navigable* is null, then return.
- 3. Set *container*'s <u>content navigable<sup>p981</sup></u> to null.
- 4. Inform the navigation API about child navigable destruction<sup>p959</sup> given navigable.
- 5. <u>Destroy a document and its descendants p1055</u> given navigable's active document p978.
- 6. Let *parentDocState* be *container*'s <u>node navigable <sup>p979</sup></u>'s <u>active session history entry <sup>p978</sup></u>'s <u>document state <sup>p994</sup></u>.
- 7. <u>Remove</u> the <u>nested history parentDocState's nested histories nested histories nested histories nested h</u>
- 8. Let traversable be container's node navigable p979's traversable navigable p979.
- 9. <u>Append the following session history traversal steps</u><sup>p997</sup> to *traversable*:
  - 1. <u>Update for navigable creation/destruction<sup>p1029</sup></u> given *traversable*.

To **destroy a top-level traversable** given a <u>top-level traversable</u><sup>p979</sup> *traversable*:

- 1. Let *browsingContext* be *traversable*'s <u>active browsing context</u><sup>p978</sup>.
- 2. For each historyEntry in traversable's session history entries provide the session history entries of the session history entries and the session history entries and the session history entries are set of the session history entries and the session history entries are set of the set
  - 1. Let *document* be *historyEntry*'s <u>document</u><sup>p994</sup>.
  - 2. If *document* is not null, then <u>destroy a document and its descendants</u> given *document*.
- 3. <u>Remove<sup>p992</sup></u> browsingContext.
- 4. Remove traversable from the user interface (e.g., close or hide its tab in a tabbed browser).
- 5. <u>Remove</u> *traversable* from the user agent's <u>top-level traversable set<sup>p980</sup></u>.

User agents may <u>destroy a top-level traversable <sup>p984</sup></u> at any time (typically, <u>in response to user requests</u><sup>p1058</sup>).

### To close a top-level traversable traversable:

- 1. If *traversable*'s is closing  $\frac{p978}{1}$  is true, then return.
- 2. Let toUnload be traversable's active document<sup>p978</sup>'s inclusive descendant navigables<sup>p983</sup>.
- 3. If the result of <u>checking if unloading is canceled plot4</u> for *toUnload* is true, then return.
- 4. <u>Append the following session history traversal steps<sup>p997</sup></u> to *traversable*:
  - 1. Let *afterAllUnloads* be an algorithm step which <u>destroys <sup>p984</sup></u> *traversable*.
  - 2. <u>Unload a document and its descendants<sup>p1053</sup></u> given *traversable*'s <u>active document<sup>p978</sup></u>, null, and *afterAllUnloads*.

# 7.3.1.7 Navigable target names §<sup>p98</sup>

Navigables<sup>p978</sup> can be given target names<sup>p979</sup>, which are strings allowing certain APIs (such as window.open()<sup>p917</sup> or the  $a^{p254}$  element's target<sup>p299</sup> attribute) to target navigations<sup>p1003</sup> at that navigable.

A **valid navigable target name** is any string with at least one character that does not contain both an <u>ASCII tab or newline</u> and a U+003C (<), and it does not start with a U+005F (\_). (Names starting with a U+005F (\_) are reserved for special keywords.)

A valid navigable target name or keyword is any string that is either a valid navigable target name<sup>p985</sup> or that is an ASCII caseinsensitive match for one of: \_blank, \_self, \_parent, or \_top.

These values have different meanings based on whether the page is sandboxed or not, as summarized in the following (non-normative) table. In this table, "current" means the <u>navigable<sup>p978</sup></u> that the link or script is in, "parent" means the <u>parent<sup>p978</sup></u> of the <u>navigable<sup>p978</sup></u> that the link or script is in, "top" means the <u>top-level traversable<sup>p980</sup></u> of the <u>navigable<sup>p978</sup></u> that the link or script is in, "new" means a new traversable navigable<sup>p979</sup> with a null <u>parent<sup>p978</sup></u> (which may use an <u>auxiliary browsing context<sup>p987</sup></u>, subject to various user preferences and user agent policies), "none" means that nothing will happen, and "maybe new" means the same as "new" if the "allow-popus<sup>p907</sup>" keyword is also specified on the <u>sandbox<sup>p392</sup></u> attribute (or if the user overrode the sandboxing), and the same as "none" otherwise.

Keyword	Ordinary effect	Effect in an iframe <sup>p387</sup> with	
		sandbox=""	sandbox="allow-top- navigation"
none specified, for links and form submissions	current	current	current
empty string	current	current	current
_blank	new	maybe new	maybe new
_self	current	current	current
_parent if there isn't a parent	current	current	current
_parent if parent is also top	parent/top	none	parent/top
_parent if there is one and it's not top	parent	none	none
_top if top is current	current	current	current
_top if top is not current	top	none	top
name that doesn't exist	new	maybe new	maybe new
name that exists and is a descendant	specified descendant	specified descendant	specified descendant
name that exists and is current	current	current	current
name that exists and is an ancestor that is top	specified ancestor	none	specified ancestor/top
name that exists and is an ancestor that is not top	specified ancestor	none	none
other name that exists with common top	specified	none	none
name that exists with different top, if <u>familiar<sup>p991</sup></u> and <u>one permitted sandboxed</u> navigator <sup>p906</sup>	specified	specified	specified
name that exists with different top, if <u>familiar<sup>p991</sup></u> but not <u>one permitted sandboxed</u> navigator <sup>p906</sup>	specified	none	none
name that exists with different top, not familiar.p991	new	maybe new	maybe new

Most of the restrictions on sandboxed browsing contexts are applied by other algorithms, e.g. the <u>navigation<sup>p1003</sup></u> algorithm, not <u>the rules for choosing</u> <u>a navigable<sup>p986</sup></sub> given below.</u></sup>

The rules for choosing a navigable, given a string name, a navigable<sup>p978</sup> currentNavigable, and a boolean noopener are as follows:

- 1. Let chosen be null.
- 2. Let windowType be "existing or none".
- 3. Let sandboxingFlagSet be currentNavigable's active document<sup>p978</sup>'s active sandboxing flag set<sup>p908</sup>.
- 4. If name is the empty string or an ASCII case-insensitive match for "\_self", then set chosen to currentNavigable.
- Otherwise, if name is an <u>ASCII case-insensitive</u> match for "\_parent", set chosen to currentNavigable's parent<sup>p978</sup>, if any, and currentNavigable otherwise.
- 6. Otherwise, if name is an ASCII case-insensitive match for "\_top", set chosen to currentNavigable's traversable navigable<sup>p379</sup>.
- 7. Otherwise, if name is not an ASCII case-insensitive match for "\_blank", there exists a navigable<sup>p978</sup> whose target name<sup>p979</sup> is the same as name, currentNavigable's active browsing context<sup>p978</sup> is familiar with<sup>p991</sup> that navigable<sup>p978</sup>'s active browsing context<sup>p978</sup>, and the user agent determines that the two browsing contexts are related enough that it is ok if they reach each other, set chosen to that navigable. If there are multiple matching navigables<sup>p978</sup>, the user agent should pick one in some arbitrary consistent manner, such as the most recently opened, most recently focused, or more closely related, and set chosen to it.

This will be made more precise in issue #313.

- 8. Otherwise, a new top-level traversable <sup>p979</sup> is being requested, and what happens depends on the user agent's configuration and abilities it is determined by the rules given for the first applicable option from the following list:
  - → If currentNavigable's active window<sup>p978</sup> does not have transient activation<sup>p824</sup> and the user agent has been configured to not show popups (i.e., the user agent has a "popup blocker" enabled)
     The user agent may inform the user that a popup has been blocked.
  - → If sandboxingFlagSet has the sandboxed auxiliary navigation browsing context flag<sup>p906</sup> set The user agent may report to a developer console that a popup has been blocked.
  - → If the user agent has been configured such that in this instance it will create a new top-level traversable<sup>p379</sup>
    - 1. Set windowType to "new and unrestricted".
    - 2. Let currentDocument be currentNavigable's active document<sup>p978</sup>.
    - 3. If currentDocument's cross-origin opener policy<sup>p129</sup>'s value<sup>p895</sup> is "same-origin<sup>p895</sup>" or "same-origin-plus-COEP<sup>p895</sup>", and currentDocument's origin is not same origin<sup>p891</sup> with currentDocument's relevant settings object<sup>p1071</sup>'s top-level origin<sup>p1064</sup>, then:
      - 1. Set noopener to true.
      - 2. Set name to "\_blank".
      - 3. Set windowType to "new with no opener".

## Note

In the presence of a <u>cross-origin opener policy<sup>P895</sup></u>, nested documents that are cross-origin with their top-level browsing context's active document always set noopener to true.

- 4. Let chosen be null.
- 5. Let *targetName* be the empty string.
- 6. If name is not an ASCII case-insensitive match for " blank", then set targetName to name.
- 7. If *noopener* is true, then set *chosen* to the result of <u>creating a new top-level traversable</u><sup>p980</sup> given null and *targetName*.
- 8. Otherwise:
  - Set chosen to the result of <u>creating a new top-level traversable<sup>p980</sup></u> given currentNavigable's <u>active</u> browsing context<sup>p978</sup> and targetName.

- If sandboxingFlagSet's sandboxed navigation browsing context flag<sup>p906</sup> is set, then set chosen's active browsing context<sup>p978</sup>'s one permitted sandboxed navigator<sup>p906</sup> to currentNavigable's active browsing context<sup>p978</sup>.
- If sandboxingFlagSet's sandbox propagates to auxiliary browsing contexts flag<sup>p906</sup> is set, then all the flags that are set in sandboxingFlagSet must be set in chosen's active browsing context<sup>p978</sup>'s popup sandboxing flag set<sup>p908</sup>.

## Note

If the newly created <u>navigable<sup>p978</sup></u> chosen is immediately <u>navigated<sup>p1003</sup></u>, then the navigation will be done as a "<u>replace<sup>p1003</sup></u>" navigation.

- → If the user agent has been configured such that in this instance it will choose currentNavigable Set chosen to currentNavigable.
- → If the user agent has been configured such that in this instance it will not find a navigable Do nothing.

# Note

User agents are encouraged to provide a way for users to configure the user agent to always choose currentNavigable.

9. Return chosen and windowType.

# 7.3.2 Browsing contexts §<sup>p98</sup>

A **browsing context** is a programmatic representation of a series of documents, multiple of which can live within a single <u>navigable<sup>p978</sup></u>. Each <u>browsing context<sup>p987</sup></u> has a corresponding <u>WindowProxy<sup>p925</sup></u> object, as well as the following:

- An opener browsing context, a browsing context<sup>p987</sup> or null, initially null.
- An opener origin at creation, an origin<sup>p890</sup> or null, initially null.
- An **is popup** boolean, initially false.

## Note

The only mandatory impact in this specification of <u>is popup<sup>p987</sup></u> is on the <u>visible<sup>p923</sup></u> getter of the relevant <u>BarProp<sup>p923</sup></u> objects. However, user agents might also use it for <u>user interface considerations<sup>p1058</sup></u>.

- An **is auxiliary** boolean, initially false.
- An **initial URL**, a <u>URL</u> or null, initially null.
- A virtual browsing context group ID integer, initially 0. This is used by <u>cross-origin opener policy reporting<sup>p895</sup></u>, to keep track of the browsing context group switches that would have happened if the report-only policy had been enforced.

A <u>browsing context<sup>p987</sup></u>'s **active window** is its <u>WindowProxy<sup>p925</sup></u> object's [[Window]]<sup>p925</sup> internal slot value. A <u>browsing context<sup>p987</sup></u>'s **active document** is its <u>active window<sup>p987</sup>'s associated Document<sup>p915</sup></u>.

A browsing context<sup>p987</sup>'s **top-level traversable** is its active document<sup>p987</sup>'s node navigable<sup>p979</sup>'s top-level traversable<sup>p980</sup>.

A <u>browsing context<sup>p987</sup></u> whose <u>is auxiliary<sup>p987</sup></u> is true is known as an **auxiliary browsing context**. Auxiliary browsing contexts are always <u>top-level browsing contexts<sup>p990</sup></u>.

It's unclear whether a separate is auxiliary  $p^{987}$  concept is necessary. In issue #5680, it is indicated that we may be able to simplify this by using whether or not the opener browsing context  $p^{987}$  is null.

## **∆Warning**!

Modern specifications should avoid using the <u>browsing context<sup>p987</sup></u> concept in most cases, unless they are dealing with the subtleties of <u>browsing context group switches<sup>p897</sup></u> and <u>agent cluster allocation<sup>p991</sup></u>. Instead, the <u>Document<sup>p128</sup></u>

## A **Document's browsing context** is a browsing context<sup>p987</sup> or null, initially null.

## Note

A <u>Document</u><sup>p128</sup> does not necessarily have a non-null <u>browsing context</u><sup>p988</sup>. In particular, data mining tools are likely to never instantiate browsing contexts. A <u>Document</u><sup>p128</sup> created using an API such as <u>createDocument()</u> never has a non-null <u>browsing</u> <u>context</u><sup>p988</sup>. And the <u>Document</u><sup>p128</sup> originally created for an <u>iframe</u><sup>p387</sup> element, which has since been <u>removed from the</u> <u>document</u><sup>p46</sup>, has no associated browsing context, since that browsing context was <u>nulled out</u><sup>p1054</sup>.

## Note

In general, there is a 1-to-1 mapping from the  $\underline{Window^{p913}}$  object to the  $\underline{Document^{p128}}$  object, as long as the  $\underline{Document^{p128}}$  object has a non-null <u>browsing context^{p988}</u>. There is one exception. A  $\underline{Window^{p913}}$  can be reused for the presentation of a second  $\underline{Document^{p128}}$  in the same <u>browsing context^{p987}</u>, such that the mapping is then 1-to-2. This occurs when a <u>browsing context^{p987}</u> is <u>navigated^{p1003}</u> from the <u>initial about:blank^{p129}</u> <u>Document^{p128}}</u> to another, which will be done with <u>replacement^{p1003}</u>.

## 7.3.2.1 Creating browsing contexts §p98

To **create a new browsing context and document**, given null or a <u>Document</u><sup>p128</sup> object *creator*, null or an element *embedder*, and a <u>browsing context group</u><sup>p991</sup> group:

- 1. Let *browsingContext* be a new <u>browsing context</u><sup>p987</sup>.
- 2. Let *unsafeContextCreationTime* be the <u>unsafe shared current time</u>.
- 3. Let *creatorOrigin* be null.
- 4. Let creatorBaseURL be null.
- 5. If creator is non-null, then:
  - 1. Set *creatorOrigin* to *creator*'s origin.
  - 2. Set *creatorBaseURL* to *creator*'s <u>document base URL</u><sup>p95</sup>.
  - Set browsingContext's virtual browsing context group ID<sup>p987</sup> to creator's browsing context<sup>p988</sup>'s top-level browsing context<sup>p990</sup>'s virtual browsing context group ID<sup>p987</sup>.
- 6. Let sandboxFlags be the result of determining the creation sandboxing flags<sup>p008</sup> given browsingContext and embedder.
- 7. Let origin be the result of determining the origin<sup>p990</sup> given about:blank<sup>p53</sup>, sandboxFlags, and creatorOrigin.
- 8. Let *permissionsPolicy* be the result of <u>creating a permissions policy</u> given *embedder* and *origin*. [PERMISSIONSPOLICY]<sup>p1460</sup>
- 9. Let *agent* be the result of <u>obtaining a similar-origin window agent<sup>p1061</sup></u> given *origin*, *group*, and false.
- 10. Let *realm execution context* be the result of <u>creating a new realm<sup>p1065</sup></u> given *agent* and the following customizations:
  - For the global object, create a new Window<sup>p913</sup> object.
  - For the global **this** binding, use *browsingContext*'s <u>WindowProxy</u><sup>p925</sup> object.
- 11. Let *topLevelCreationURL* be <u>about:blank<sup>p53</sup></u> if *embedder* is null; otherwise *embedder*'s <u>relevant settings object<sup>p1071</sup></u>'s <u>top-level creation URL<sup>p1063</sup></u>.
- 12. Let topLevelOrigin be origin if embedder is null; otherwise embedder's relevant settings object<sup>p1071</sup>'s top-level origin<sup>p1064</sup>.
- 13. <u>Set up a window environment settings object<sup>p924</sup></u> with <u>about:blank<sup>p53</sup></u>, *realm execution context*, null, *topLevelCreationURL*, and *topLevelOrigin*.
- 14. Let *loadTimingInfo* be a new <u>document load timing info<sup>p132</sup></u> with its <u>navigation start time<sup>p132</sup></u> set to the result of calling <u>coarsen time</u> with *unsafeContextCreationTime* and the new <u>environment settings object<sup>p1064</sup></u>'s <u>cross-origin isolated</u>

capability<sup>p1064</sup>.

15. Let *document* be a new <u>Document</u><sup>p128</sup>, with:

```
type
   "html"
content type
   "<u>text/html<sup>p1424</sup>"</u>
<u>mode</u>
   "quirks"
origin
   origin
browsing context<sup>p988</sup>
   browsingContext
permissions policy p129
   permissionsPolicy
active sandboxing flag set<sup>p908</sup>
   sandboxFlags
load timing info<sup>p132</sup>
   loadTimingInfo
is initial about: blank<sup>p129</sup>
   true
about base URL<sup>p129</sup>
   creatorBaseURL
allow declarative shadow roots
   true
```

- 16. If *creator* is non-null, then:
  - 1. Set *document*'s referrer<sup>p128</sup> to the serialization of *creator*'s URL.
  - 2. Set *document*'s <u>policy container<sup>p129</sup></u> to a <u>clone<sup>p909</sup></u> of *creator*'s <u>policy container<sup>p129</sup></u>.
  - If creator's origin is same origin<sup>p891</sup> with creator's relevant settings object<sup>p1071</sup>'s top-level origin<sup>p1064</sup>, then set document's cross-origin opener policy<sup>p129</sup> to creator's browsing context<sup>p988</sup>'s top-level browsing context<sup>p990</sup>'s active document<sup>p997</sup>'s cross-origin opener policy<sup>p129</sup>.
- 17. Assert: document's URL and document's relevant settings object<sup>p1071</sup>'s creation URL<sup>p1063</sup> are about:blank<sup>p53</sup>.
- 18. Mark document as ready for post-load tasks<sup>p1340</sup>.
- 19. <u>Populate with html/head/body plo48</u> given *document*.
- 20. <u>Make active p1040</u> document.
- 21. Completely finish loading p1052 document.
- 22. Return browsingContext and document.

#### To create a new top-level browsing context and document:

- 1. Let group and document be the result of creating a new browsing context group and document<sup>p992</sup>.
- 2. Return group's browsing context set<sup>p991</sup>[0] and document.

# To create a new auxiliary browsing context and document, given a browsing context<sup>p987</sup> opener:

- 1. Let openerTopLevelBrowsingContext be opener's top-level traversable<sup>p987</sup>'s active browsing context<sup>p978</sup>.
- 2. Let group be openerTopLevelBrowsingContext's group<sup>p991</sup>.
- 3. Assert: group is non-null, as navigating <sup>p1003</sup> invokes this directly.
- Set browsingContext and document be the result of <u>creating a new browsing context and document<sup>p988</sup></u> with opener's <u>active</u> <u>document<sup>p978</sup></u>, null, and group.
- 5. Set *browsingContext*'s is auxiliary<sup>p987</sup> to true.
- 6. <u>Append<sup>p992</sup></u> browsingContext to group.

- 7. Set *browsingContext*'s <u>opener browsing context</u><sup>p987</sup> to opener.
- 8. Set *browsingContext*'s <u>virtual browsing context group ID<sup>p987</sup></u> to *openerTopLevelBrowsingContext*'s <u>virtual browsing context</u> group ID<sup>p987</sup>.
- 9. Set *browsingContext*'s <u>opener origin at creation<sup>p987</sup></u> to opener's <u>active document<sup>p978</sup></u>'s <u>origin</u>.
- 10. Return *browsingContext* and *document*.

To determine the origin, given a URL url, a sandboxing flag set performable sandboxFlags, and an origin performance or null sourceOrigin:

- 1. If sandboxFlags has its sandboxed origin browsing context flag<sup>p906</sup> set, then return a new opaque origin<sup>p890</sup>.
- 2. If *url* is null, then return a new <u>opaque origin<sup>p890</sup></u>.
- 3. If *url* is <u>about:srcdoc<sup>p95</sup></u>, then:
  - 1. Assert: sourceOrigin is non-null.
  - 2. Return sourceOrigin.
- 4. If *url* matches about:blank<sup>p95</sup> and *sourceOrigin* is non-null, then return *sourceOrigin*.
- 5. Return *url*'s <u>origin</u>.

## Note

The cases that return sourceOrigin result in two  $\underline{\text{Document}}^{p128}$ s that end up with the same underlying <u>origin</u>, meaning that <u>document.domain</u><sup>p893</sup> affects both.

# 7.3.2.2 Related browsing contexts § p99

A <u>browsing context</u><sup>p987</sup> potentialDescendant is said to be an **ancestor** of a browsing context potentialAncestor if the following algorithm returns true:

- 1. Let potentialDescendantDocument be potentialDescendant's active document<sup>p987</sup>.
- 2. If *potentialDescendantDocument* is not <u>fully active <sup>p992</sup></u>, then return false.
- 3. Let *ancestorBCs* be the list obtained by taking the <u>browsing context<sup>p988</sup></u> of the <u>active document<sup>p978</sup></u> of each member of *potentialDescendantDocument*'s <u>ancestor navigables<sup>p983</sup></u>.
- 4. If ancestorBCs contains potentialAncestor, then return true.
- 5. Return false.

A **top-level browsing context** is a browsing context<sup>p987</sup> whose active document<sup>p987</sup>'s node navigable<sup>p979</sup> is a traversable navigable<sup>p979</sup>.

#### Note

It is not required to be a <u>top-level traversable  $p^{p79}$ </u>.

The **top-level browsing context** of a <u>browsing context</u><sup>p987</sup> start is the result of the following algorithm:

- 1. If *start*'s <u>active document<sup>p987</sup></u> is not <u>fully active<sup>p992</sup></u>, then return null.
- 2. Let navigable be start's active document<sup>p987</sup>'s node navigable<sup>p979</sup>.
- 3. While *navigable*'s <u>parent<sup>p978</sup></u> is not null, set *navigable* to *navigable*'s <u>parent<sup>p978</sup></u>.
- 4. Return *navigable*'s <u>active browsing context<sup>p978</sup></u>.

## Marning!

The terms ancestor browsing context<sup>p990</sup> and top-level browsing context<sup>p990</sup> are rarely useful, since browsing

<u>contexts<sup>p987</sup></u> in general are <u>usually the inappropriate specification concept to use<sup>p987</sup></u>. Note in particular that when a <u>browsing context<sup>p987</sup></u>'s <u>active document<sup>p987</sup></u> is not <u>fully active<sup>p992</sup></u>, it never counts as an ancestor or top-level browsing context, and as such these concepts are not useful when <u>bfcache<sup>p995</sup></u> is in play.

Instead, use concepts such as the <u>ancestor navigables<sup>p983</sup></u> collection, the <u>parent navigable<sup>p978</sup></u>, or a navigable's <u>top-</u> level traversable<sup>p979</sup>.

A browsing context<sup>p987</sup> A is **familiar with** a second browsing context<sup>p987</sup> B if the following algorithm returns true:

- 1. If A's active document<sup>p987</sup>'s origin is same origin<sup>p891</sup> with B's active document<sup>p987</sup>'s origin, then return true.
- 2. If A's top-level browsing context  $P^{P90}$  is B, then return true.
- 3. If *B* is an <u>auxiliary browsing context<sup>p987</sup></u> and *A* is <u>familiar with<sup>p991</sup></u> *B*'s <u>opener browsing context<sup>p987</sup></u>, then return true.
- If there exists an <u>ancestor browsing context<sup>p990</sup></u> of *B* whose <u>active document<sup>p987</sup></u> has the <u>same<sup>p891</sup> origin</u> as the <u>active</u> <u>document<sup>p987</sup></u> of *A*, then return true.

Note

This includes the case where A is an <u>ancestor browsing context<sup>p990</sup></u> of B.

5. Return false.

# 7.3.2.3 Groupings of browsing contexts §P99

A <u>top-level browsing context</u><sup>p990</sup> has an associated **group** (null or a <u>browsing context group</u><sup>p991</sup>). It is initially null.

A user agent holds a **browsing context group set** (a set of <u>browsing context groups</u><sup>p991</sup>).

A browsing context group holds a browsing context set (a set of top-level browsing contexts<sup>p990</sup>).

# Note

A <u>top-level browsing context<sup>p990</sup></u> is added to the <u>group<sup>p991</sup></u> when the group is <u>created<sup>p992</sup></u>. All subsequent <u>top-level browsing</u> <u>contexts<sup>p990</sup></u> added to the <u>group<sup>p991</sup></u> will be <u>auxiliary browsing contexts<sup>p987</sup></u>.

A <u>browsing context group<sup>p991</sup></u> has an associated **agent cluster map** (a weak <u>map</u> of <u>agent cluster keys<sup>p1061</sup></u> to <u>agent clusters</u>). User agents are responsible for collecting agent clusters when it is deemed that nothing can access them anymore.

A <u>browsing context group<sup>p991</sup></u> has an associated **historical agent cluster key map**, which is a <u>map</u> of <u>origins<sup>p890</sup></u> to <u>agent cluster</u> <u>keys<sup>p1061</sup></u>. This map is used to ensure the consistency of the <u>origin-keyed agent clusters<sup>p894</sup></u> feature by recording what agent cluster keys were previously used for a given origin.

#### Note

The historical agent cluster key map<sup>p991</sup> only ever gains entries over the lifetime of the browsing context group.

A browsing context group<sup>p991</sup> has a cross-origin isolation mode, which is a cross-origin isolation mode<sup>p991</sup>. It is initially "none<sup>p991</sup>".

A cross-origin isolation mode is one of three possible values: "none", "logical", or "concrete".

# Note

"logical<sup>p991</sup>" and "concrete<sup>p991</sup>" are similar. They are both used for <u>browsing context groups<sup>p991</sup></u> where:

- every top-level <u>Document<sup>p128</sup></u> has <u>Cross-Origin-Opener-Policy<sup>p896</sup></u>: <u>same-origin<sup>p895</sup></u>, and
- every Document<sup>p128</sup> has a `Cross-Origin-Embedder-Policy<sup>p904</sup>` header whose value is compatible with cross-origin isolation<sup>p904</sup>.

On some platforms, it is difficult to provide the security properties required to grant safe access to the APIs gated by the cross-

origin isolated capability.<sup>p1064</sup>. As a result, only "concrete<sup>p991</sup>" can grant access that capability. "logical<sup>p991</sup>" is used on platform not supporting this capability, where various restrictions imposed by cross-origin isolation will still apply, but the capability is not granted.

## To create a new browsing context group and document:

- 1. Let group be a new browsing context group<sup>p991</sup>.
- 2. Append group to the user agent's browsing context group set<sup>p991</sup>.
- Let browsingContext and document be the result of <u>creating a new browsing context and document<sup>p988</sup></u> with null, null, and group.
- 4. Append  $p^{p992}$  browsingContext to group.
- 5. Return group and document.

To **append** a <u>top-level browsing context</u><sup>p990</sup> browsingContext to a <u>browsing context group</u><sup>p991</sup> group:

- 1. Append browsingContext to group's browsing context set<sup>p991</sup>.
- 2. Set *browsingContext*'s group<sup>p991</sup> to group.

To **remove** a <u>top-level browsing context<sup>p990</sup></u> browsingContext:

- 1. <u>Assert</u>: *browsingContext*'s <u>group</u><sup>p991</sup> is non-null.
- 2. Let group be browsingContext's  $group^{p991}$ .
- 3. Set *browsingContext*'s group<sup>p991</sup> to null.
- 4. <u>Remove browsingContext from group's browsing context set<sup>p991</sup></u>.
- 5. If group's browsing context set<sup>p991</sup> is empty, then remove group from the user agent's browsing context group set<sup>p991</sup>.

# Note

<u>Append<sup>p992</sup></u> and <u>remove<sup>p992</sup></u> are primitive operations that help define the lifetime of a <u>browsing context group<sup>p991</sup></u>. They are called by higher-level creation and destruction operations for <u>Document<sup>p128</sup></u>s and <u>browsing contexts<sup>p987</sup></u>.

When there are no <u>Document<sup>p128</sup></u> objects whose <u>browsing context<sup>p987</sup></u> equals a given <u>browsing context<sup>p987</sup></u> (i.e., all such <u>Document<sup>p128</sup></u>s have been <u>destroyed<sup>p1054</sup></u>), and that <u>browsing context<sup>p987</sup></u>'s <u>WindowProxy<sup>p925</sup></u> is eligible for garbage collection, then the <u>browsing context<sup>p987</sup></u> will never be accessed again. If it is a <u>top-level browsing context<sup>p990</sup></u>, then at this point the user agent must <u>remove<sup>p922</sup></u> it.

# 7.3.3 Fully active documents §p99

A <u>Document <sup>p128</sup></u> *d* is said to be **fully active** when *d* is the <u>active document <sup>p978</sup></u> of a <u>navigable <sup>p978</sup></u> *navigable*, and either *navigable* is a <u>top-level traversable <sup>p979</sup></u> or *navigable*'s <u>container document <sup>p981</sup></u> is <u>fully active <sup>p992</sup></u>.

Because they are associated with an element, <u>child navigables<sup>p981</sup></u> are always tied to a specific <u>Document<sup>p128</sup></u>, their <u>container</u> <u>document<sup>p981</sup></u>, in their <u>parent navigable<sup>p978</sup></u>. User agents must not allow the user to interact with <u>child navigables<sup>p981</sup></u> whose <u>container</u> <u>documents<sup>p981</sup></u> are not themselves <u>fully active<sup>p992</sup></u>.

# Example

The following example illustrates how a <u>Document<sup>p128</sup></u> can be the <u>active document<sup>p978</sup></u> of its <u>node navigable<sup>p979</sup></u>, while not being <u>fully</u> <u>active<sup>p992</sup></u>. Here a.html is loaded into a browser window, b-1.html starts out loaded into an <u>iframe<sup>p387</sup></u> as shown, and b-2.html and c.html are omitted (they can simply be an empty document).

```
<!-- a.html -->
<!DOCTYPE html>
```

```
<html lang="en">
<title>Navigable A</title>
<iframe src="b-1.html"></iframe>
<button onclick="frames[0].location.href = 'b-2.html'">Click me</button>
<!-- b-1.html -->
<!DOCTYPE html>
<html lang="en">
<title>Navigable B</title>
<iframe src="c.html"></iframe>
```

At this point, the documents given by a.html, b-1.html, and c.html are all the <u>active documents<sup>p978</sup></u> of their respective <u>node</u> navigables<sup>p979</sup>. They are also all <u>fully active<sup>p992</sup></u>.

After clicking on the <u>button<sup>p561</sup></u>, and thus loading a new <u>Document<sup>p128</sup></u> from b-2.html into navigable B, we have the following results:</u></sup>

- The a.html Document<sup>p128</sup> remains both the active document<sup>p978</sup> of navigable A, and fully active<sup>p992</sup>.
- The b-1.html Document<sup>p128</sup> is now not the active document<sup>p978</sup> of navigable B. As such it is also not fully active<sup>p992</sup>.
- The new b-2.html Document<sup>p128</sup> is now the active document<sup>p978</sup> of navigable B, and is also fully active<sup>p992</sup>.
- The c.html <u>Document<sup>p128</sup></u> is still the <u>active document<sup>p978</sup></u> of navigable C. However, since C's <u>container document<sup>p981</sup></u> is the b-1.html <u>Document<sup>p128</sup></u>, which is itself not <u>fully active<sup>p992</sup></u>, this means the c.html <u>Document<sup>p128</sup></u> is now not <u>fully active<sup>p992</sup></u>.

# 7.4 Navigation and session history § p99

Welcome to the dragon's maw. Navigation, session history, and the traversal through that session history are some of the most complex parts of this standard.

The basic concept may not seem so difficult:

- The user is looking at a <u>navigable<sup>p978</sup></u> that is presenting its <u>active document<sup>p978</sup></u>. They <u>navigate<sup>p1003</sup></u> it to another <u>URL</u>.
- The browser fetches the given URL from the network, using it to populate<sup>p1018</sup> a new session history entry<sup>p994</sup> with a newly-created <sup>p1044</sup> Document<sup>p128</sup>.
- The browser updates the <u>navigable<sup>p978</sup></u>'s <u>active session history entry<sup>p978</sup></u> to the newly-populated one, and thus updates the <u>active document<sup>p978</sup></u> that it is showing to the user.
- At some point later, the user presses the browser back button<sup>p1016</sup> to go back to the previous session history entry<sup>p994</sup>.
- The browser looks at the <u>URL<sup>p994</sup></u> stored in that <u>session history entry<sup>p994</sup></u>, and uses it to re-fetch and <u>populate<sup>p1018</sup></u> that entry's <u>document<sup>p994</sup></u>.
- The browser again updates the <u>navigable<sup>p978</sup></u>'s <u>active session history entry<sup>p978</sup></u>.

You can see some of the intertwined complexity peeking through here, in how traversal can cause a navigation (i.e., a network fetch to a stored URL), and how a navigation necessarily needs to interface with the session history list to ensure that when it finishes the user is looking at the right thing. But the real problems come in with the various edge cases and interacting web platform features:

- <u>Child navigables<sup>p981</sup></u> (e.g., those contained in <u>iframe<sup>p387</sup></u>s) can also navigate and traverse, but those navigations need to be linearized into <u>a single session history list<sup>p979</sup></u> since the user only has a single back/forward interface for the entire <u>traversable navigable<sup>p979</sup></u> (e.g., browser tab).
- Since the user can traverse back more than a single step in the session history (e.g., by holding down their back button), they can end up traversing multiple <u>navigables<sup>p978</sup></u> at the same time when <u>child navigables<sup>p981</sup></u> are involved. This needs to be

synchronized across all of the involved navigables, which might involve multiple event loops<sup>p1104</sup> or even agent clusters.

- During navigation, servers can respond with 204 or 205 status codes or with <u>Content-Disposition: attachment</u> headers, which cause navigation to abort and the <u>navigable<sup>p978</sup></u> to stay on its original <u>active document<sup>p987</sup></u>. (This is much worse if it happens during a traversal-initiated navigation!)
- Various other HTTP headers, such as `Location`, `<u>Refresh<sup>p1058</sup></u>`, `<u>X-Frame-Options<sup>p1056</sup></u>`, and those for Content Security Policy, contribute to either the <u>fetching process<sup>p1022</sup></u>, or the <u>Document-creation process<sup>p1044</sup></u>, or both. The `<u>Cross-Origin-Opener-Policy<sup>p896</sup></u>` header even contributes to the <u>browsing context selection and creation<sup>p897</sup></u> process!
- Some navigations (namely fragment navigations<sup>p1010</sup> and single-page app navigations<sup>p1017</sup>) are synchronous, meaning that JavaScript code expects to observe the navigation's results instantly. This then needs to be synchronized with the view of the session history that all other navigables<sup>p978</sup> in the tree see, which can be subject to race conditions and necessitate resolving conflicting views of the session history.
- The platform has accumulated various exciting navigation-related features that need special-casing, such as javascript:<sup>p1008</sup> URLs, srcdoc<sup>p388</sup> iframe<sup>p387</sup>s, and the beforeunload<sup>p1451</sup> event.

In what follows, we have attempted to guide the reader through these complexities by appropriately cordoning them off into labeled sections and algorithms, and giving appropriate words of introduction where possible. Nevertheless, if you wish to truly understand navigation and session history, the usual advice<sup>p30</sup> will be invaluable.

# 7.4.1 Session history § P99

# 7.4.1.1 Session history entries § "99

A **session history entry** is a <u>struct</u> with the following <u>items</u>:

- step, a non-negative integer or "pending", initially "pending".
- URL, a URL
- document state, a <u>document state <sup>p995</sup></u>.
- classic history API state, which is serialized state<sup>p994</sup>, initially StructuredSerializeForStorage<sup>p121</sup>(null).
- navigation API state, which is a serialized state<sup>p994</sup>, initially <u>StructuredSerializeForStorage<sup>p121</sup></u>(undefined).
- navigation API key, which is a string, initially set to the result of generating a random UUID.
- navigation API ID, which is a string, initially set to the result of generating a random UUID.
- scroll restoration mode, a scroll restoration mode<sup>p995</sup>, initially "auto<sup>p995</sup>".
- scroll position data, which is scroll position data for the document<sup>p994</sup>'s restorable scrollable regions<sup>p1044</sup>.
- persisted user state, which is implementation-defined, initially null

# Example

For example, some user agents might want to persist the values of form controls.

# Note

User agents that persist the value of form controls are encouraged to also persist their directionality (the value of the element's <u>dir<sup>p158</sup></u> attribute). This prevents values from being displayed incorrectly after a history traversal when the user had originally entered the values with an explicit, non-default directionality.

To get a <u>session history entry <sup>p994</sup></u>'s **document**, return its <u>document state <sup>p994</sup>'s document <sup>p995</sup></u>.

**Serialized state** is a serialization (via <u>StructuredSerializeForStorage<sup>p121</sup></u>) of an object representing a user interface state. We sometimes informally refer to "state objects", which are the objects representing user interface state supplied by the author, or alternately the objects created by deserializing (via <u>StructuredDeserialize<sup>p121</sup></u>) serialized state.

Pages can add<sup>p938</sup> serialized state<sup>p994</sup> to the session history. These are then deserialized<sup>p121</sup> and returned to the script<sup>p1452</sup> when the

user (or script) goes back in the history, thus enabling authors to use the "navigation" metaphor even in one-page applications.

## Note

Serialized state<sup>p994</sup> is intended to be used for two main purposes: first, storing a preparsed description of the state in the URL so that in the simple case an author doesn't have to do the parsing (though one would still need the parsing for handling URLs passed around by users, so it's only a minor optimization). Second, so that the author can store state that one wouldn't store in the URL because it only applies to the current Document<sup>p128</sup> instance and it would have to be reconstructed if a new Document<sup>p128</sup> were opened.

An example of the latter would be something like keeping track of the precise coordinate from which a popup  $div^{p253}$  was made to animate, so that if the user goes back, it can be made to animate to the same location. Or alternatively, it could be used to keep a pointer into a cache of data that would be fetched from the server based on the information in the URL, so that when going back and forward, the information doesn't have to be fetched again.

A **scroll restoration mode** indicates whether the user agent should restore the persisted scroll position (if any) when traversing to an <u>entry <sup>p994</sup></u>. A scroll restoration mode is one of the following:

#### "auto"

The user agent is responsible for restoring the scroll position upon navigation.

## "manual"

The page is responsible for restoring the scroll position and the user agent does not attempt to do so automatically

## 7.4.1.2 Document state § P99

**Document state** holds state inside a <u>session history entry</u><sup>p994</sup> regarding how to present and, if necessary, recreate, a <u>Document</u><sup>p128</sup>. It has:

• A **document**, a <u>Document</u><sup>p128</sup> or null, initially null.

## Note

When a history entry is <u>active<sup>p978</sup></u>, it has a <u>Document<sup>p128</sup></u> in its <u>document state<sup>p994</sup></u>. However, when a <u>Document<sup>p128</sup></u> is not fully <u>active<sup>p992</sup></u>, it's possible for it to be <u>destroyed<sup>p1054</sup></u> to free resources. In such cases, this <u>document<sup>p995</sup></u> item will be nulled out. The <u>URL<sup>p994</sup></u> and other data in the <u>session history entry<sup>p994</sup></u> and <u>document state<sup>p994</sup></u> is then used to bring a new <u>Document<sup>p128</sup></u> into being to take the place of the original, in the case where the user agent finds itself having to traverse to the entry.

If the <u>Document<sup>p128</sup></u> is not <u>destroyed<sup>p1054</sup></u>, then during <u>history traversal<sup>p1016</sup></u>, it can be <u>reactivated<sup>p1040</sup></u>. The cache in which browsers store such <u>Document<sup>p128</sup></u>s is often called a back-forward cache, or bfcache (or perhaps <u>"blazingly fast"</u> cache).

- A **history policy container**, a <u>policy container</u><sup>p909</sup> or null, initially null.
- A request referrer, which is "no-referrer", "client", or a URL, initially "client".
- A request referrer policy, which is a referrer policy, initially the default referrer policy.

# Note

The <u>request referrer policy<sup>p995</sup></u> is distinct from the <u>history policy container<sup>p995</sup></u>'s <u>referrer policy<sup>p909</sup></u>. The former is used for fetches of this document, whereas the latter controls fetches by this document.

- An **initiator origin**, which is an <u>origin<sup>p890</sup></u> or null, initially null.
- An **origin**, which is an <u>origin<sup>p890</sup></u> or null, initially null.

## Note

This is the origin that we set "about:"-schemed <u>Document<sup>p128</sup></u>s' <u>origin</u> to. We store it here because it is also used when restoring these <u>Document<sup>p128</sup></u>s during traversal, since they are reconstructed locally without visiting the network. It is also used to compare the origin before and after the <u>session history entry<sup>p994</sup></u> is <u>repopulated<sup>p1018</sup></u>. If the origins change, the <u>navigable target name<sup>p996</sup></u> is cleared.

• An **about base URL**, which is a <u>URL</u> or null, initially null.

#### Note

This will be populated only for "about : "-schemed Document<sup>p128</sup>s and will be the <u>fallback base URL<sup>p95</sup></u> for those Document<sup>p128</sup>s. It is a snapshot of the initiator Document<sup>p128</sup>'s <u>document base URL<sup>p95</sup></u>.

- Nested histories, a list of nested histories<sup>p996</sup>, initially an empty list.
- A **resource**, a string, <u>POST resource<sup>p996</sup></u> or null, initially null.

# Note

A string is treated as HTML. It's used to store the source of an **iframe srcdoc** document<sup>p388</sup>.

- A reload pending boolean, initially false.
- An ever populated boolean, initially false.
- A navigable target name string, initially the empty string.
- A **not restored reasons**, a <u>not restored reasons</u><sup>p977</sup> or null, initially null.

User agents may <u>destroy a document and its descendants<sup>p1055</sup></u> given the <u>documents<sup>p995</sup></u> of <u>document states<sup>p995</sup></u> with non-null <u>documents<sup>p995</sup></u>, as long as the <u>Document<sup>p128</sup></u> is not <u>fully active<sup>p992</sup></u>.

Apart from that restriction, this standard does not specify when user agents should destroy the <u>document<sup>p995</sup></u> stored in a <u>document</u> state<sup>p995</sup>, versus keeping it cached.

#### A POST resource has:

• A **request body**, a <u>byte sequence</u> or failure.

This is only ever accessed in parallel<sup>p43</sup>, so it doesn't need to be stored in memory. However, it must return the same byte sequence each time. If this isn't possible due to resources changing on disk, or if resources can no longer be accessed, then this must be set to failure.

 A request content-type, which is `application/x-www-form-urlencoded`, `multipart/form-data<sup>p1453</sup>`, or `text/ plain`.

## A nested history has:

• An **id**, a <u>unique internal value<sup>p94</sup></u>.



This is used to associate the <u>nested history<sup>p996</sup></u> with a <u>navigable<sup><math>p978</sup></u>.</u></sup></u></sup>

Entries, a list of session history entries<sup>p994</sup>.

This will later contain ways to identify a child navigable across reloads.

Several contiguous entries in a session history can share the same <u>document state <sup>p994</sup></u>. This can occur when the initial entry is reached via normal <u>navigation <sup>p1003</sup></u>, and the following entry is added via <u>history.pushState()</u><sup>p938</sup>. Or it can occur via <u>navigation to a</u> fragment<sup>p1010</sup>.

## Note

All entries that share the same <u>document state<sup>p994</sup></u> (and that are therefore merely different states of one particular document) are contiguous by construction.

# Note

This is the entry that was most recently represented by a given <u>Document<sup>p128</sup></u>. A single <u>Document<sup>p128</sup></u> can represent many <u>session</u> <u>history entries<sup>p994</sup></u> over time, as many contiguous <u>session history entries<sup>p994</sup></u> can share the same <u>document state<sup>p994</sup></u> as explained above.

## 7.4.1.3 Centralized modifications of session history §P99

To maintain a single source of truth, all modifications to a <u>traversable navigable<sup>p979</sup></u>'s <u>session history entries<sup>p979</sup></u> need to be synchronized. This is especially important due to how session history is influenced by all of the descendant <u>navigables<sup>p978</sup></u>, and thus by multiple <u>event loops<sup>p1104</sup></u>. To accomplish this, we use the <u>session history traversal parallel queue<sup>p997</sup></u> structure.

A session history traversal parallel queue is very similar to a parallel queue<sup>p43</sup>. It has an algorithm set, an ordered set.

The items in a session history traversal parallel queue<sup>p997</sup>'s algorithm set<sup>p997</sup> are either algorithm steps, or **synchronous navigation steps**, which are a particular brand of algorithm steps involving a **target navigable** (a <u>navigable</u><sup>p978</sup>).

To **append session history traversal steps** to a traversable navigable  $p^{979}$  traversable given algorithm steps steps, append steps to traversable's session history traversal queue  $p^{979}$ 's algorithm set  $p^{997}$ .

To **append session history synchronous navigation steps** involving a <u>navigable <sup>p978</sup></u> targetNavigable to a <u>traversable navigable <sup>p979</sup></u> traversable given algorithm steps steps, append steps as <u>synchronous navigation steps</u> <sup>p997</sup> targeting <u>target navigable <sup>p997</sup></u> targetNavigable to traversable's <u>session history traversal queue</u> <sup>p979</sup>'s algorithm set<sup>p997</sup>.

#### To start a new session history traversal parallel queue:

- 1. Let sessionHistoryTraversalQueue be a new session history traversal parallel queue<sup>p997</sup>.
- 2. Run the following steps in parallel<sup>p43</sup>:
  - 1. While true:
    - 1. If *sessionHistoryTraversalQueue*'s <u>algorithm set<sup>p997</sup></u> is empty, then <u>continue</u>.
    - 2. Let steps be the result of dequeuing from sessionHistoryTraversalQueue's algorithm set<sup>p997</sup>.
    - 3. Run steps.
- 3. Return sessionHistoryTraversalQueue.

<u>Synchronous navigation steps<sup>p997</sup></u> are tagged in the <u>algorithm set<sup>p997</sup></u> to allow them to conditionally "jump the queue". This is handled within apply the history step<sup>p1032</sup>.

#### Example

Imagine the joint session history depicted by this lake diagram<sup>p982</sup>:



And the following code runs at the top level:

```
history.back();
location.href = '#foo';
```

The desired result is:



This isn't straightforward, as the sync navigation wins the race in terms of being observable, whereas the traversal wins the race in terms of queuing steps on the session history traversal parallel queue<sup>p997</sup>. To achieve this result, the following happens:

- 1. <u>history.back()<sup>p938</sup> appends steps<sup>p997</sup></u> intended to traverse by a delta of -1.
- 2. location.href = '#foo' <sup>p930</sup> synchronously changes the active session history entry <sup>p978</sup> entry to a newly-created one, with the URL /b#foo, and appends synchronous steps <sup>p997</sup> to notify the central source of truth about that new entry. Note that this does *not* yet update the current session history entry <sup>p978</sup>, current session history step <sup>p979</sup>, or the session history entries <sup>p979</sup> list; those updates cannot be done synchronously, and instead must be done as part of the queued steps.
- 3. On the session history traversal parallel queue<sup>p997</sup>, the steps queued by history.back()<sup>p938</sup> run:
  - The target history step is determined to be 0: the <u>current session history step<sup>p979</sup></u> (i.e., 1) plus the intended delta of -1.
  - 2. We enter the main <u>apply the history step<sup>p1029</sup></u> algorithm.

The entry at step 0, for the /a URL, has its document  $p^{p994}$  populated  $p^{1018}$ .

Meanwhile, the queue is checked for <u>synchronous navigation steps</u><sup>p997</sup>. The steps queued by the <u>location.href</u><sup>p30</sup> setter now run, and block the traversal from performing effects beyond document population (such as, unloading documents and switching active history entries) until they are finished. Those steps cause the following to happen:

- The entry with URL /b#foo is added, with its <u>step<sup>p994</sup></u> determined to be 2: the <u>current session history</u> <u>step<sup>p979</sup></u> (i.e., 1) plus 1.
- We fully switch to that newly added entry, including a nested call to <u>apply the history step.<sup>p1029</sup></u>. This ultimately results in <u>updating the document.<sup>p1038</sup></u> by dispatching events like <u>hashchange.<sup>p1451</sup></u>.

Only once that is all complete, and the /a history entry has been fully populated with a <u>document<sup>p994</sup></u>, do we move on with applying the history step given the target step of 0.

At this point, the <u>Document <sup>p128</sup></u> with URL /b#foo <u>unloads <sup>p1052</sup></u>, and we finish moving to our target history step 0, which makes the entry with URL /a become the <u>active session history entry <sup>p978</sup></u> and 0 become the <u>current</u> session history step <sup>p979</sup>.

# Example

Here is another more complex example, involving races between populating two different <u>iframe<sup>p387</sup></u>s, and a synchronous navigation once one of those iframes loads. We start with this setup:

	0	1	2
top	/t		
frames[0]	/i-0-a	/i-0-b	
frames[1]	/i-1-a		/i-1-b

and then call <u>history.go(-2)<sup>p937</sup></u>. The following then occurs:

- 1. <u>history.go(-2)<sup>p937</sup> appends steps<sup>p997</sup></u> intended to traverse by a delta of -2. Once those steps run:
  - 1. The target step is determined to be 2 + (-2) = 0.
  - 2. In parallel, the fetches are made to populate p1018 the two iframes, fetching /i-0-a and /i-1-a respectively.

Meanwhile, the queue is checked for synchronous navigation steps<sup>p997</sup>. There aren't any right now.

- 3. In the fetch race, the fetch for /i-0-a wins. We proceed onward to finish all of <u>apply the history step<sup>p1029</sup></u>'s work for how the traversal impacts the frames[0] <u>navigable<sup>p978</sup></u>, including updating its <u>active session history</u> <u>entry<sup>p978</sup></u> to the entry with URL /i-0-a.
- 4. Before the fetch for /i-1-a finishes, we reach the point where scripts may run for the newly-created document<sup>p1040</sup> in the frames[0] navigable<sup>p978</sup>'s active document<sup>p978</sup>. Some such script does run:

location.href = '#foo'

This synchronously changes the frames [0] navigable's <u>active session history entry <sup>p978</sup></u> entry to a newlycreated one, with the URL /i-0-a#foo, and <u>appends synchronous steps <sup>p997</sup></u> to notify the central source of truth about that new entry.

Unlike in the previous example  $\frac{p997}{p}$ , these synchronous steps do *not* "jump the queue" and update the traversable  $\frac{p979}{p}$  before we finish the fetch for /i-1-a. This is because the navigable in question, frames[0], has already been altered as part of the traversal, so we know that with the <u>current session history step</u> being 2, adding the new entry as a step 3 doesn't make sense.

- 5. Once the fetch for /i-1-a finally finishes, we proceed to finish updating the frames[1] <u>navigable<sup>p978</sup></u> for the traversal, including updating its <u>active session history entry<sup>p978</sup></u> to the entry with URL /i-1-a.
- Now that both navigables have finished processing the traversal, we update the <u>current session history step<sup>p979</sup></u> to the target step of 0.
- 2. Now we can process the steps that were queued for the synchronous navigation:
  - The /i-0-a#foo entry is added, with its step<sup>p994</sup> determined to be 1: the current session history step<sup>p979</sup> (i.e., 0) plus 1. This also clears existing forward history<sup>p1000</sup>.
  - We fully switch to that newly added entry, including calling apply the history step<sup>p1029</sup>. This ultimately results in updating the document<sup>p1038</sup> by dispatching events like <u>hashchange<sup>p1451</sup></u>, as well as updating the <u>current session</u> history step<sup>p979</sup> to the target step of 1.

The end result is:

	0	1
top	/t	
frames[0]	/i-0-a	/i-0-a#foo
frames[1]	/i-1-a	

# 7.4.1.4 Low-level operations on session history $S^{p99}$

This section contains a miscellaneous grab-bag of operations that we perform throughout the standard when manipulating session history. The best way to get a sense of what they do is to look at their call sites.

To **get session history entries** of a <u>navigable<sup>p978</sup></u> navigable:

- 1. Let *traversable* be *navigable*'s <u>traversable navigable<sup>p979</sup></u>.
- 2. Assert: this is running within traversable's session history traversal queue<sup>p979</sup>.
- 3. If navigable is traversable, return traversable's session history entries p979.
- 4. Let *docStates* be an empty <u>ordered set</u> of <u>document states</u><sup>p995</sup>.
- 5. For each entry of traversable's session history entries<sup>p979</sup>, append entry's document state<sup>p994</sup> to docStates.
- 6. For each *docState* of *docStates*:
  - 1. For each nestedHistory of docState's nested histories<sup>p996</sup>:
    - 1. If nestedHistory's id<sup>p996</sup> equals navigable's id<sup>p978</sup>, return nestedHistory's entries<sup>p996</sup>.
    - 2. For each *entry* of *nestedHistory*'s <u>entries</u><sup>p996</sup>, <u>append</u> *entry*'s <u>document state</u><sup>p994</sup> to *docStates*.
- 7. Assert: this step is not reached.

# To get session history entries for the navigation API of a navigable port navigable given an integer targetStep:

- 1. Let *rawEntries* be the result of <u>getting session history entries</u> for *navigable*.
- 2. Let *entriesForNavigationAPI* be a new empty list.

3. Let *startingIndex* be the index of the <u>session history entry</u><sup>p994</sup> in *rawEntries* who has the greatest <u>step</u><sup>p994</sup> less than or equal to *targetStep*.

# Note

See <u>this example<sup>p1037</sup></u> to understand why it's the greatest step less than or equal to targetStep.

- 4. <u>Append</u> rawEntries[startingIndex] to entriesForNavigationAPI.
- 5. Let *startingOrigin* be *rawEntries*[*startingIndex*]'s <u>document state</u><sup>p994</sup>'s <u>origin</u><sup>p995</sup>.
- 6. Let *i* be startingIndex -1.
- 7. While *i* > 0:
  - 1. If *rawEntries*[*i*]'s <u>document state</u><sup>p994</sup>'s <u>origin</u><sup>p995</sup> is not <u>same origin</u><sup>p891</sup> with *startingOrigin*, then <u>break</u>.
  - 2. <u>Prepend</u> rawEntries[i] to entriesForNavigationAPI.
  - 3. Set *i* to *i* − 1.
- 8. Set *i* to *startingIndex* + 1.
- 9. While *i* < *rawEntries*'s <u>size</u>:
  - 1. If rawEntries[i]'s document state<sup>p994</sup>'s origin<sup>p995</sup> is not same origin<sup>p891</sup> with startingOrigin, then break.
  - 2. <u>Append</u> rawEntries[i] to entriesForNavigationAPI.
  - 3. Set *i* to *i* + 1.
- 10. Return entriesForNavigationAPI.

## To **clear the forward session history** of a <u>traversable navigable</u><sup>p979</sup> navigable:

- 1. Assert: this is running within *navigable*'s session history traversal queue<sup>p979</sup>.
- 2. Let *step* be the *navigable*'s <u>current session history step</u><sup>p979</sup>.
- 3. Let *entryLists* be the <u>ordered set</u> « *navigable*'s <u>session history entries</u><sup>p979</sup> ».
- 4. For each entryList of entryLists:
  - 1. <u>Remove every session history entry <sup>p994</sup></u> from *entryList* that has a <u>step <sup>p994</sup></u> greater than *step*.
  - 2. For each entry of entryList:
    - For each nestedHistory of entry's document state<sup>p994</sup>'s nested histories<sup>p996</sup>, append nestedHistory's entries list<sup>p996</sup> to entryLists.

# To **get all used history steps** that are part of <u>traversable navigable<sup>p979</sup></u> traversable:

- 1. Assert: this is running within traversable's session history traversal queue<sup>p979</sup>.
- 2. Let *steps* be an empty <u>ordered set</u> of non-negative integers.
- 3. Let *entryLists* be the <u>ordered set</u> « *traversable*'s <u>session history entries</u><sup>p979</sup> ».
- 4. For each entryList of entryLists:
  - 1. For each entry of entryList:
    - 1. Append entry's step  $p^{p994}$  to steps.
    - For each nestedHistory of entry's document state<sup>p994</sup>'s nested histories<sup>p996</sup>, append nestedHistory's entries list<sup>p996</sup> to entryLists.
- 5. Return steps, sorted.

# 7.4.2 Navigation $S^{p10}$

Certain actions cause a <u>navigable<sup>p978</sup></u> to <u>navigate<sup><math>p1003</sup></u> to a new resource.</u></sup></u></sup>

# Example

For example, following a hyperlink<sup>p306</sup>, form submission<sup>p624</sup>, and the window.open()<sup>p917</sup> and location.assign()<sup>p933</sup> methods can all cause navigation.

# Note

Although in this standard the word "navigation" refers specifically to the <u>navigate  $p^{1003}$ </u> algorithm, this doesn't always line up with web developer or user perceptions. For example:

- The <u>URL and history update steps<sup>p1017</sup></u> are often used during so-called "single-page app navigations" or "same-document navigations", but they do not trigger the <u>navigate<sup>p1003</sup></u> algorithm.
- <u>Reloads<sup>p1016</sup></u> and <u>traversals<sup>p1016</sup></u> are sometimes talked about as a type of navigation, since all three will often <u>attempt to</u> <u>populate the history entry's document<sup>p1018</sup></u> and thus could perform navigational fetches. See, e.g., the APIs exposed Navigation Timing. But they have their own entry point algorithms, separate from the <u>navigate<sup>p1003</sup></u> algorithm. [NAVIGATIONTIMING]<sup>p1460</sup>
- Although <u>fragment navigations<sup>p1010</sup></u> are always done through the <u>navigate<sup>p1003</sup></u> algorithm, a user might perceive them as more like jumping around a single page, than as a true navigation.

# 7.4.2.1 Supporting concepts $S^{p10}$

Before we can jump into the navigation algorithm<sup>p1003</sup> itself, we need to establish several important structures that it uses.

The **source snapshot params** struct is used to capture data from a <u>Document <sup>p128</sup></u> initiating a navigation. It is snapshotted at the beginning of a navigation and used throughout the navigation's lifetime. It has the following <u>items</u>:

## has transient activation

a boolean

## sandboxing flags

a sandboxing flag set<sup>p906</sup>

## allows downloading

a boolean

# fetch client

an <u>environment settings object plo64</u>, only to be used as a <u>request client</u>

## source policy container

a policy container<sup>p909</sup>

To snapshot source snapshot params given a <u>Document <sup>p128</sup></u> sourceDocument, return a new <u>source snapshot params <sup>p1001</sup></u> with

# has transient activation p1001

true if sourceDocument's relevant global object<sup>p1071</sup> has transient activation<sup>p824</sup>; otherwise false

## sandboxing flags<sup>p1001</sup>

sourceDocument's active sandboxing flag set p908

# allows downloading p1001

false if *sourceDocument*'s <u>active sandboxing flag set<sup>p908</sup></u> has the <u>sandboxed downloads browsing context flag<sup>p907</sup></u> set; otherwise true <u>fetch client<sup>p1001</sup></u>

sourceDocument's relevant settings object p1071

# source policy container<sup>p1001</sup>

sourceDocument's policy container<sup>p129</sup>

The **target snapshot params** struct is used to capture data from a <u>navigable<sup>p978</sup></u> being navigated. Like <u>source snapshot params<sup>p1001</sup></u>, it is snapshotted at the beginning of a navigation and used throughout the navigation's lifetime. It has the following <u>items</u>:

#### sandboxing flags

a sandboxing flag set<sup>p906</sup>

To **snapshot target snapshot params** given a <u>navigable<sup>p978</sup></u> targetNavigable, return a new <u>target snapshot params<sup>p1001</sup></u> with sandboxing flags<sup>p1002</sup> set to the result of <u>determining the creation sandboxing flags<sup>p908</sup></u> given targetNavigable's <u>active browsing</u> <u>context<sup>p978</sup></u> and targetNavigable's <u>container<sup>p981</sup></u>.

Much of the navigation process is concerned with determining how to create a new <u>Document<sup>p128</sup></u>, which ultimately happens in the <u>create and initialize a Document object<sup>p1044</sup></u> algorithm. The parameters to that algorithm are tracked via a **navigation params** struct, which has the following items:

#### id

null or a navigation ID<sup>p1002</sup>

### navigable

the navigable p978 to be navigated

#### request

null or a request that started the navigation

#### response

a response that ultimately was navigated to (potentially a network error)

#### fetch controller

null or a <u>fetch controller</u>

## commit early hints

null or an algorithm accepting a Document<sup>p128</sup>, once it has been created

# **COOP** enforcement result

a cross-origin opener policy enforcement result<sup>p897</sup>, used for reporting and potentially for causing a browsing context group switch<sup>p897</sup>

#### reserved environment

null or an <u>environment<sup>p1063</sup></u> reserved for the new <u>Document<sup>p128</sup></u>

## origin

an origin<sup>p890</sup> to use for the new Document<sup>p128</sup>

#### policy container

a policy container<sup>p909</sup> to use for the new Document<sup>p128</sup>

## final sandboxing flag set

a sandboxing flag set<sup>p906</sup> to impose on the new Document<sup>p128</sup>

#### cross-origin opener policy

a cross-origin opener policy<sup>p895</sup> to use for the new Document<sup>p128</sup>

#### navigation timing type

a <u>NavigationTimingType</u> used for <u>creating the navigation timing entry</u> for the new <u>Document<sup>p128</sup></u>

#### about base URL

a URL or null used to populate the new Document plan 's about base URL plan

## Note

Once a <u>navigation params<sup>p1002</sup></u> struct is created, this standard does not mutate any of its <u>items</u>. They are only passed onward to other algorithms.</u></sup>

A **navigation ID** is a UUID string generated during navigation. It is used to interface with the *WebDriver BiDi* specification as well as to track the <u>ongoing navigation<sup>p1016</sup></u>. [WEBDRIVERBIDI]<sup>p1463</sup>

After <u>Document<sup>p128</sup></u> creation, the relevant <u>traversable navigable<sup>p979</sup></u>'s <u>session history<sup>p979</sup></u> gets updated. The

NavigationHistoryBehavior<sup>p943</sup> enumeration is used to indicate the desired type of session history update to the navigate<sup>p1003</sup> algorithm. It is one of the following:

## "push"

A regular navigation which adds a new session history entry.<sup>p994</sup>, and will clear the forward session history.<sup>p1000</sup>.

## "replace"

A navigation that will replace the <u>active session history entry <sup>p978</sup></u>.

# "auto"

The default value, which will be converted very early in the <u>navigate ploss</u> algorithm into "<u>push ploss</u>" or "<u>replace ploss</u>". Usually it becomes "<u>push ploss</u>", but under <u>certain circumstances plose</u> it becomes "<u>replace ploss</u>" instead.

A **history handling behavior** is a <u>NavigationHistoryBehavior<sup>p943</sup></u> that is either "<u>push<sup>p1003</sup></u>" or "<u>replace<sup>p1003</sup></u>", i.e., that has been resolved away from any initial "<u>auto<sup>p1003</sup></u>" value.

The navigation must be a replace, given a URL url and a Document<sup>p128</sup> document, if any of the following are true:

- url's <u>scheme</u> is "javascript<sup>p1008</sup>"; or
- *document*'s <u>is initial about:blank<sup>p129</sup></u> is true.

# Note

Other cases that often, but not always, force a "replace<sup>p1003</sup>" navigation are:

- if the <u>Document <sup>p128</sup></u> is not <u>completely loaded <sup>p1052</sup></u>; or
- if the target <u>URL</u> equals the <u>Document<sup>p128</sup>'s</u> <u>URL</u>.

Various parts of the platform track whether a user is involved in a navigation. A user navigation involvement is one of the following:

## "browser UI"

The navigation was initiated by the user via browser UI mechanisms.

# "activation"

The navigation was initiated by the user via the activation behavior of an element.

## "none"

The navigation was not initiated by the user.

For convenience at certain call sites, the user navigation involvement for an Event event is defined as follows:

- 1. Assert: this algorithm is being called as part of an activation behavior definition.
- 2. Assert: event's type is "click".
- 3. If event's isTrusted is initialized to true, then return "activation<sup>p1003</sup>".
- 4. Return "none<sup>p1003</sup>".

# 7.4.2.2 Beginning navigation §p10

To **navigate** a <u>navigable part navigable</u> to a <u>URL</u> *url* using a <u>Document pize</u> sourceDocument, with an optional <u>POST resource part</u>, string, or null *documentResource* (default null), an optional <u>response</u>-or-null *response* (default null), an optional boolean *exceptionsEnabled* (default false), an optional <u>NavigationHistoryBehavior part</u> *historyHandling* (default "<u>auto piloos</u>"), an optional <u>serialized state part</u>-or-null *navigationAPIState* (default null), an optional <u>entry list part</u> or null *formDataEntryList* (default null), an optional referrer policy (default the empty string), and an optional <u>user navigation involvement piloos</u> *userInvolvement* (default "<u>none piloos</u>"):

- 1. Let cspNavigationType be "form-submission" if formDataEntryList is non-null; otherwise "other".
- 2. Let *sourceSnapshotParams* be the result of <u>snapshotting source snapshot params<sup>p1001</sup></u> given *sourceDocument*.

- 3. Let initiatorOriginSnapshot be sourceDocument's origin.
- 4. Let *initiatorBaseURLSnapshot* be *sourceDocument*'s <u>document base URL<sup>p95</sup></u>.
- 5. If sourceDocument's node navigable<sup>p979</sup> is not allowed by sandboxing to navigate<sup>p1013</sup> navigable given and sourceSnapshotParams, then:
  - 1. If *exceptionsEnabled* is true, then throw a "SecurityError" DOMException.
  - 2. Return.
- 6. Let navigationId be the result of generating a random UUID. [WEBCRYPTO]<sup>p1463</sup>
- If the <u>surrounding agent</u> is equal to *navigable*'s <u>active document<sup>p978</sup></u>'s <u>relevant agent<sup>p1061</sup></u>, then continue these steps.
   Otherwise, <u>queue a global task<sup>p1106</sup></u> on the <u>navigation and traversal task source<sup>p1115</sup></u> given *navigable*'s <u>active window<sup>p978</sup></u> to continue these steps.

## Note

We do this because we are about to look at a lot of properties of navigable's <u>active document<sup>p978</sup></u>, which are in theory only accessible over in the appropriate <u>event loop<sup>p1104</sup></u>. (But, we do not want to unconditionally queue a task, since — for example — same-event-loop <u>fragment navigations<sup>p1010</sup></u> need to take effect synchronously.)

Another implementation strategy would be to replicate the relevant information across event loops, or into a canonical "browser process", so that it can be consulted without queueing a task. This could give different results than what we specify here in edge cases, where the relevant properties have changed over in the target event loop but not yet been replicated. Further testing is needed to determine which of these strategies best matches browser behavior, in such racy edge cases.

- If navigable's active document<sup>p978</sup>'s unload counter<sup>p1052</sup> is greater than 0, then invoke WebDriver BiDi navigation failed with a WebDriver BiDi navigation status whose id is navigationId, status is "canceled", and url is url, and return.
- 9. If *historyHandling* is "auto<sup>p1003</sup>", then:
  - 1. If *url* equals navigable's active document<sup>p978</sup>'s URL, and *initiatorOriginSnapshot* is same origin<sup>p891</sup> with *targetNavigable*'s active document<sup>p978</sup>'s origin, then set *historyHandling* to "replace<sup>p1003</sup>".
  - 2. Otherwise, set *historyHandling* to "push<sup>p1003</sup>".
- If the navigation must be a replace p1003 given url and navigable's active document p978, then set historyHandling to "replace p1003".
- 11. If all of the following are true:
  - documentResource is null;
  - response is null;
  - url equals navigable's active session history entry<sup>p978</sup>'s URL<sup>p994</sup> with exclude fragments set to true; and
  - *url*'s <u>fragment</u> is non-null,

then:

- 1. <u>Navigate to a fragment<sup>p1010</sup></u> given navigable, url, historyHandling, userInvolvement, navigationAPIState, and navigationId.
- 2. Return.
- 12. If *navigable*'s <u>parent<sup>p978</sup></u> is non-null, then set *navigable*'s <u>is delaying load events<sup>p978</sup></u> to true.
- 13. Let *targetBrowsingContext* be *navigable*'s <u>active browsing context</u><sup>p978</sup>.
- 14. Let targetSnapshotParams be the result of snapshotting target snapshot params<sup>p1002</sup> given navigable.
- 15. Invoke <u>WebDriver BiDi navigation started</u> with *targetBrowsingContext*, and a new <u>WebDriver BiDi navigation status</u> whose id is *navigationId*, <u>status</u> is "<u>pending</u>", and <u>url</u> is *url*.
- 16. If *navigable*'s <u>ongoing navigation plois</u> is "traversal", then:
  - 1. Invoke WebDriver BiDi navigation failed with targetBrowsingContext and a new WebDriver BiDi navigation status

whose id is navigationId, status is "canceled", and url is url.

2. Return.

# Note

Any attempts to navigate a <u>navigable<sup>p978</sup></u> that is currently <u>traversing<sup>p1029</sup></u> are ignored.

17. Set the ongoing navigation  $p^{1016}$  for navigable to navigationId.

# Note

This will have the effect of aborting other ongoing navigations of navigable, since at certain points during navigation changes to the <u>ongoing navigation<sup>p1016</sup></u> will cause further work to be abandoned.

- 18. If *url*'s <u>scheme</u> is "<u>javascript p1008</u>", then:
  - Queue a global task<sup>p1106</sup> on the navigation and traversal task source<sup>p1115</sup> given navigable's active window<sup>p978</sup> to navigate to a javascript: URL<sup>p1008</sup> given navigable, url, historyHandling, initiatorOriginSnapshot, and cspNavigationType.
  - 2. Return.
- 19. If all of the following are true:
  - userInvolvement is not "browser UI<sup>p1003</sup>";
  - navigable's active document<sup>p378</sup>'s origin is same origin-domain<sup>p891</sup> with sourceDocument's origin;
  - navigable's <u>active document<sup>p978</sup></u>'s <u>is initial about:blank<sup>p129</sup></u> is false; and
  - url's scheme is a fetch scheme,

## then:

- 1. Let navigation be navigable's <u>active window <sup>p978</sup></u>'s <u>navigation API <sup>p944</sup></u>.
- 2. Let *entryListForFiring* be *formDataEntryList* if *documentResource* is a <u>POST resource</u><sup>p996</sup>; otherwise, null.
- Let navigationAPIStateForFiring be navigationAPIState if navigationAPIState is not null; otherwise, <u>StructuredSerializeForStorage<sup>p121</sup></u>(undefined).
- 4. Let continue be the result of firing a push/replace/reload navigate event<sup>p966</sup> at navigation with <u>navigationType<sup>p966</sup></u> set to historyHandling, <u>isSameDocument<sup>p966</sup></u> set to false, <u>userInvolvement<sup>p966</sup></u> set to userInvolvement, <u>formDataEntryList<sup>p966</sup></u> set to entryListForFiring, <u>destinationURL<sup>p966</sup></u> set to url, and <u>navigationAPIState<sup>p966</sup></u> set to navigationAPIStateForFiring.
- 5. If *continue* is false, then return.

# Note

It is possible for navigations with userInvolvement of "browser\_UI<sup>p1003</sup>" or initiated by a cross origin-domain<sup>p891</sup> sourceDocument to fire navigate<sup>p1452</sup> events, if they go through the earlier navigate to a fragment<sup>p1010</sup> path.

- 20. In parallel<sup>p43</sup>, run these steps:
  - Let unloadPromptCanceled be the result of <u>checking if unloading is canceled p1014</u> for navigable's <u>active</u> document p978's inclusive descendant navigables p983.
  - 2. If unloadPromptCanceled is true, or navigable's ongoing navigation<sup>1016</sup> is no longer navigationId, then:
    - 1. Invoke <u>WebDriver BiDi navigation failed</u> with *targetBrowsingContext* and a new <u>WebDriver BiDi</u> navigation status whose id is *navigationId*, status is "canceled", and url is url.
    - 2. Abort these steps.
  - Queue a global task <sup>p1106</sup> on the navigation and traversal task source <sup>p1115</sup> given navigable's active window <sup>p978</sup> to abort a document and its descendants <sup>p1056</sup> given navigable's active document <sup>p978</sup>.
  - 4. Let *documentState* be a new <u>document state</u><sup>p995</sup> with

request referrer policy <sup>p995</sup> referrerPolicy initiator origin<sup>p995</sup> initiatorOriginSnapshot resource<sup>p996</sup> documentResource navigable target name<sup>p996</sup> navigable's target name<sup>p979</sup>

## Note

The <u>navigable target name<sup>p996</sup></u> can get cleared under various conditions later in the navigation process, before the document state is finalized.

- 5. If *url* matches about: blank<sup>p95</sup> or is about: srcdoc<sup>p95</sup>, then:
  - 1. Set *documentState*'s <u>origin<sup>p995</sup></u> to *initiatorOriginSnapshot*.
  - 2. Set *documentState*'s <u>about base URL <sup>p996</sup></u> to *initiatorBaseURLSnapshot*.
- Let historyEntry be a new session history entry<sup>p994</sup>, with its URL<sup>p994</sup> set to url and its document state<sup>p994</sup> set to documentState.
- 7. Let navigationParams be null.
- 8. If response is non-null:

#### Note

The <u>navigate  $p^{1003}$ </u> algorithm is only supplied with a <u>response</u> as part of the <u>object  $p^{398}$ </u> and <u>embed  $p^{396}$ </u> processing models, or for processing parts of <u>multipart/x-mixed-replace responses</u> after the initial response.

- Let *policyContainer* be the result of <u>determining navigation params policy container</u><sup>p909</sup> given response's URL, null, a <u>clone</u><sup>p909</sup> of the *sourceDocument*'s <u>policy container</u><sup>p129</sup>, *navigable*'s <u>container</u> document<sup>p981</sup>'s <u>policy container</u><sup>p129</sup>, and null.
- Let finalSandboxFlags be the union of targetSnapshotParams's sandboxing flags<sup>p1002</sup> and policyContainer's CSP list<sup>p909</sup>'s CSP-derived sandboxing flags<sup>p908</sup>.
- 3. Let *responseOrigin* be the result of <u>determining the origin<sup>p990</sup></u> given *response*'s <u>URL</u>, *finalSandboxFlags*, and *documentState*'s <u>initiator origin<sup>p995</sup></u>.
- 4. Let *coop* be a new <u>cross-origin opener policy<sup>p895</sup></u>.
- 5. Let coopEnforcementResult be a new cross-origin opener policy enforcement result<sup>p897</sup> with

```
url<sup>p897</sup>
response's URL
origin<sup>p897</sup>
responseOrigin
cross-origin opener policy<sup>p897</sup>
coop
```

6. Set *navigationParams* to a new <u>navigation params</u><sup>p1002</sup>, with

```
id <sup>p1002</sup>
navigationId
navigable <sup>p1002</sup>
navigable
request <sup>p1002</sup>
null
response <sup>p1002</sup>
response
fetch controller <sup>p1002</sup>
null
commit early hints <sup>p1002</sup>
null
```

COOP enforcement result<sup>p1002</sup> coopEnforcementResult reserved environment<sup>p1002</sup> null origin<sup>p1002</sup> responseOrigin policy container<sup>p1002</sup> policyContainer final sandboxing flag set<sup>p1002</sup> finalSandboxFlags cross-origin opener policy p1002 соор navigation timing type<sup>p1002</sup> "navigate" about base URL<sup>p1002</sup> documentState's about base URL p996

- Attempt to populate the history entry's document<sup>p1018</sup> for historyEntry, given navigable, "navigate", sourceSnapshotParams, targetSnapshotParams, navigationId, navigationParams, cspNavigationType, with allowPOST<sup>p1018</sup> set to true and completionSteps<sup>p1018</sup> set to the following step:
  - 1. <u>Append session history traversal steps<sup>p997</sup></u> to *navigable*'s <u>traversable<sup>p979</sup></u> to <u>finalize a cross-document</u> <u>navigation<sup>p1007</sup></u> given *navigable*, *historyHandling*, and *historyEntry*.

# 7.4.2.3 Ending navigation $S^{p10}$

Although the usual cross-document navigation case will first foray into populating a session history entry.<sup>p1018</sup> with a Document<sup>p128</sup>, all navigations that don't get aborted will ultimately end up calling into one of the below algorithms.

## 7.4.2.3.1 The usual cross-document navigation case §p10

To **finalize a cross-document navigation** given a <u>navigable<sup>p978</sup></u> *navigable*, <u>history handling behavior<sup>p1003</sup></u> *historyHandling*, and <u>session history entry<sup>p994</sup></u> *historyEntry*:

- 1. Assert: this is running on *navigable*'s traversable navigable's p<sup>979</sup> session history traversal queue p<sup>979</sup>.
- 2. Set *navigable*'s is delaying load events<sup>p978</sup> to false.
- 3. If *historyEntry*'s <u>document<sup>p994</sup></u> is null, then return.

## Note

This means that <u>attempting to populate the history entry's document<sup>p1018</sup></u> ended up not creating a document, as a result of e.g., the navigation being canceled by a subsequent navigation, a 204 No Content response, etc.

- 4. If all of the following are true:
  - navigable's parent<sup>p978</sup> is null;
  - historyEntry's document<sup>p994</sup>'s browsing context<sup>p988</sup> is not an auxiliary browsing context<sup>p987</sup> whose opener browsing context<sup>p987</sup> is non-null; and
  - historyEntry's document<sup>p994</sup>'s origin is not navigable's active document<sup>p978</sup>'s origin,

then set *historyEntry*'s <u>document state<sup>p994</sup></u>'s <u>navigable target name<sup>p996</sup></u> to the empty string.

- 5. Let *entryToReplace* be *navigable*'s <u>active session history entry</u><sup>p978</sup> if *historyHandling* is "<u>replace</u><sup>p1003</sup>", otherwise null.
- 6. Let traversable be navigable's traversable navigable<sup>p979</sup>.
- 7. Let targetStep be null.
- 8. Let *targetEntries* be the result of <u>getting session history entries</u><sup>p999</sup> for *navigable*.

### 9. If entryToReplace is null, then:

- 1. <u>Clear the forward session history p1000</u> of *traversable*.
- 2. Set targetStep to traversable's current session history step  $p^{p79} + 1$ .
- 3. Set *historyEntry*'s <u>step<sup>p994</sup></u> to *targetStep*.
- 4. <u>Append</u> *historyEntry* to *targetEntries*.

#### Otherwise:

- 1. <u>Replace</u> *entryToReplace* with *historyEntry* in *targetEntries*.
- 2. Set historyEntry's step  $^{p994}$  to entryToReplace's step  $^{p994}$ .
- If historyEntry's document state<sup>p994</sup>'s origin<sup>p995</sup> is same origin<sup>p891</sup> with entryToReplace's document state<sup>p994</sup>'s origin<sup>p995</sup>, then set historyEntry's navigation API key<sup>p994</sup> to entryToReplace's navigation API key<sup>p994</sup>.
- 4. Set targetStep to traversable's current session history step<sup>p979</sup>.
- 10. Apply the push/replace history step<sup>p1029</sup> targetStep to traversable given historyHandling.

# 7.4.2.3.2 The javascript: URL special case Sp10

javascript: p1008 URLs have a dedicated label on the issue tracker documenting various problems with their specification.

To **navigate to a javascript: URL**, given a <u>navigable<sup>p978</sup></u> targetNavigable, a <u>URL</u> url, a <u>history handling behavior<sup>p1003</sup></u> historyHandling, an <u>origin<sup>p890</sup></u> initiatorOrigin, and a string cspNavigationType:

- 1. Assert: historyHandling is "replace<sup>p1003</sup>".
- 2. <u>Set the ongoing navigation <sup>p1016</sup></u> for *targetNavigable* to null.
- 3. If *initiatorOrigin* is not same origin-domain<sup>p891</sup> with *targetNavigable*'s active document<sup>p978</sup>'s origin, then return.
- 4. Let *request* be a new <u>request</u> whose <u>URL</u> is *url*.

#### Note

This is a synthetic <u>request</u> solely for plumbing into the next step. It will never hit the network.

- 5. If the result of <u>should navigation request of type be blocked by Content Security Policy?</u> given *request* and *cspNavigationType* is "Blocked", then return. [CSP]<sup>p1456</sup>
- 6. Let *newDocument* be the result of <u>evaluating a javascript</u>: URL<sup>p1009</sup> given *targetNavigable*, *url*, and *initiatorOrigin*.
- 7. If newDocument is null, then return.

#### Note

In this case, some JavaScript code was executed, but no new <u>Document<sup>p128</sup></u> was created, so we will not perform a navigation.

- 8. Assert: initiatorOrigin is newDocument's origin.
- 9. Let entryToReplace be targetNavigable's active session history entry p978.
- 10. Let *oldDocState* be *entryToReplace*'s <u>document state</u><sup>p994</sup>.
- 11. Let *documentState* be a new <u>document state</u><sup>p995</sup> with

#### document<sup>p995</sup>

#### newDocument

- history policy container<sup>p995</sup>
  - a clone<sup>p909</sup> of the oldDocState's history policy container<sup>p995</sup> if it is non-null; null otherwise

request referrer<sup>p995</sup> oldDocState's request referrer<sup>p995</sup> request referrer policy<sup>p995</sup> oldDocState's request referrer policy<sup>p995</sup> or should this be the *referrerPolicy* that was passed to <u>navigate<sup>p1003</sup></u>? initiator origin<sup>p995</sup> initiatorOrigin origin<sup>p995</sup> initiatorOrigin about base URL<sup>p996</sup> oldDocState's about base URL<sup>p996</sup> resource<sup>p996</sup> null ever populated p996 true navigable target name<sup>p996</sup> oldDocState's navigable target name p996 12. Let historyEntry be a new session history entry.<sup>p994</sup>, with

URL<sup>p994</sup> entryToReplace's URL<sup>p994</sup> document state <sup>p994</sup> documentState

### Note

For the <u>URL<sup>p994</sup></u>, we do not use url, i.e. the actual <u>javascript</u>:<sup>p1008</sup> URL that the <u>navigate<sup>p1003</sup></u> algorithm was called with. This means <u>javascript</u>:<sup>p1008</sup> URLs are never stored in session history, and so can never be traversed to.

13. Append session history traversal steps<sup>p97</sup> to targetNavigable's traversable<sup>p979</sup> to finalize a cross-document navigation<sup>p1007</sup> with targetNavigable, historyHandling, and historyEntry.

To evaluate a javascript: URL given a navigable<sup>p978</sup> targetNavigable, a URL url, and an origin<sup>p890</sup> newDocumentOrigin:

- 1. Let *urlString* be the result of running the <u>URL serializer</u> on *url*.
- 2. Let encodedScriptSource be the result of removing the leading "javascript:" from urlString.
- 3. Let *scriptSource* be the <u>UTF-8 decoding</u> of the <u>percent-decoding</u> of *encodedScriptSource*.
- 4. Let settings be targetNavigable's active document<sup>p978</sup>'s relevant settings object<sup>p1071</sup>.
- 5. Let baseURL be settings's API base URL<sup>p1064</sup>.
- Let script be the result of creating a classic script<sup>p1080</sup> given scriptSource, settings, baseURL, and the default classic script fetch options<sup>p1073</sup>.
- 7. Let *evaluationStatus* be the result of <u>running the classic script</u><sup>p1083</sup> script.
- 8. Let result be null.
- 9. If *evaluationStatus* is a normal completion, and *evaluationStatus*.[[Value]] is a String, then set *result* to *evaluationStatus*.[[Value]].
- 10. Otherwise, return null.
- 11. Let response be a new response with

```
URL
targetNavigable's active document<sup>p978</sup>'s URL
header list
« (`Content-Type<sup>p97</sup>`, `text/html; charset=utf-8`) »
body
the UTF-8 encoding of result, as a body
```

## Note

The encoding to UTF-8 means that unpaired <u>surrogates</u> will not roundtrip, once the HTML parser decodes the response body.

- 12. Let policyContainer be targetNavigable's active document<sup>p978</sup>'s policy container<sup>p129</sup>.
- 13. Let finalSandboxFlags be policyContainer's <u>CSP list<sup>p909</sup>'s CSP-derived sandboxing flags<sup>p908</sup></u>.
- 14. Let coop be targetNavigable's active document<sup>p978</sup>'s cross-origin opener policy<sup>p129</sup>.
- 15. Let coopEnforcementResult be a new cross-origin opener policy enforcement result<sup>p897</sup> with

```
url<sup>p897</sup>
          url
      origin<sup>p897</sup>
         newDocumentOrigin
      cross-origin opener policy p897
          соор
16. Let navigationParams be a new <u>navigation params<sup>p1002</sup></u>, with
      id <sup>p1002</sup>
          navigationId
      navigable<sup>p1002</sup>
          targetNavigable
      request<sup>p1002</sup>
          null this will cause the referrer of the resulting <u>Document<sup>p128</sup></u> to be null; is that correct?
      response<sup>p1002</sup>
          response
      fetch controller<sup>p1002</sup>
          null
      commit early hints p1002
          null
      COOP enforcement result<sup>p1002</sup>
          coopEnforcementResult
      reserved environment<sup>p1002</sup>
          null
      origin<sup>p1002</sup>
          newDocumentOrigin
      policy container<sup>p1002</sup>
          policyContainer
      final sandboxing flag set<sup>p1002</sup>
          finalSandboxFlags
      cross-origin opener policy p1002
          соор
      navigation timing type<sup>p1002</sup>
          "<u>navigate</u>"
      about base URL<sup>p1002</sup>
          targetNavigable's active document<sup>p978</sup>'s about base URL<sup>p129</sup>
```

17. Return the result of <u>loading an HTML document<sup>p1048</sup></u> given *navigationParams*.

# 7.4.2.3.3 Fragment navigations §pi0

To **navigate to a fragment** given a <u>navigable</u><sup>p978</sup> navigable, a <u>URL</u> url, a <u>history handling behavior</u><sup>p1003</sup> historyHandling, a <u>user</u> <u>navigation involvement</u><sup>p1003</sup> userInvolvement, a <u>serialized state</u><sup>p994</sup>-or-null navigationAPIState, and a <u>navigation ID</u><sup>p1002</sup> navigationId:

- 1. Let navigation be navigable's active window p978's navigation API p944.
- 2. Let destinationNavigationAPIState be navigable's active session history entry.<sup>p978</sup>'s navigation API state.<sup>p994</sup>.
- 3. If navigationAPIState is not null, then set destinationNavigationAPIState to navigationAPIState.
- 4. Let continue be the result of firing a push/replace/reload navigate event<sup>p966</sup> at navigation with <u>navigationType<sup>p966</sup></u> set to historyHandling, isSameDocument<sup>p966</sup> set to true, <u>userInvolvement<sup>p966</sup></u> set to userInvolvement, and <u>destinationURL<sup>p966</sup></u> set to url, and <u>navigationAPIState<sup>p966</sup></u> set to destinationNavigationAPIState.
- 5. If continue is false, then return.

6. Let *historyEntry* be a new session history entry<sup>p994</sup>, with

# URL<sup>p994</sup> *url* document state<sup>p994</sup> *navigable*'s active session history entry<sup>p978</sup>'s document state<sup>p994</sup> *navigation API state<sup>p994</sup> destinationNavigationAPIState* scroll restoration mode<sup>p994</sup> *navigable*'s active session history entry<sup>p978</sup>'s scroll restoration mode<sup>p994</sup>

## Note

For navigations peformed with <u>navigation.navigate()</u><sup>p952</sup>, the value provided by the <u>state</u><sup>p943</sup> option is used for the new <u>navigation API state</u><sup>p994</sup>. (This will set it to the serialization of undefined, if no value is provided for that option.) For other fragment navigations, including user-initiated ones, the <u>navigation API state</u><sup>p994</sup> is carried over from the previous entry.

The <u>classic history API state<sup>p994</sup></u> is never carried over.

- 7. Let *entryToReplace* be *navigable*'s <u>active session history entry</u><sup>p978</sup> if *historyHandling* is "<u>replace</u><sup>p1003</sup>", otherwise null.
- 8. Let history be navigable's <u>active document<sup>p978</sup>'s history object<sup>p937</sup></u>.
- 9. Let *scriptHistoryIndex* be *history*'s <u>index<sup>p937</sup></u>.
- 10. Let *scriptHistoryLength* be *history*'s <u>length</u><sup>p937</sup>.
- 11. If historyHandling is "push<sup>p1003</sup>", then:
  - 1. Set *history*'s <u>state<sup>p937</sup></u> to null.
  - 2. Increment *scriptHistoryIndex*.
  - 3. Set *scriptHistoryLength* to *scriptHistoryIndex* + 1.
- 12. Set navigable's active document<sup>p978</sup>'s URL to url.
- 13. Set navigable's active session history entry.<sup>p978</sup> to historyEntry.
- 14. <u>Update document for history step application <sup>p1038</sup></u> given *navigable*'s <u>active document <sup>p978</sup></u>, *historyEntry*, true, *scriptHistoryIndex*, *scriptHistoryLength*, and *historyHandling*.

## Note

This algorithm will be called twice as a result of a single fragment navigation: once synchronously, where best-guess values scriptHistoryIndex and scriptHistoryLength are set, <u>history.state<sup>p937</sup></u> is nulled out, and various events are fired; and once asynchronously, where the final values for index and length are set, <u>history.state<sup>p937</sup></u> remains untouched, and no events are fired.

15. Scroll to the fragment<sup>p1042</sup> given navigable's active document<sup>p978</sup>.

## Note

If the scrolling fails because the <u>Document</u><sup>p128</sup> is new and the relevant <u>ID</u> has not yet been parsed, then the second asynchronous call to <u>update document for history step application</u><sup>p1038</sup> will take care of scrolling.

- 16. Let traversable be navigable's traversable navigable<sup>p979</sup>.
- 17. Append the following session history synchronous navigation steps<sup>p997</sup> involving navigable to traversable:
  - 1. <u>Finalize a same-document navigation<sup>p1011</sup></u> given *traversable*, *navigable*, *historyEntry*, *entryToReplace*, and *historyHandling*.
  - Invoke WebDriver BiDi fragment navigated with navigable's active browsing context<sup>p978</sup> and a new WebDriver BiDi navigation status whose id is navigationId, url is url, and status is "complete".

To **finalize a same-document navigation** given a traversable navigable  $p^{p79}$  traversable, a navigable  $p^{p78}$  targetNavigable, a session history entry  $p^{p94}$  targetEntry, a session history entry  $p^{p94}$ -or-null entryToReplace, and a history handling behavior  $p^{1003}$  historyHandling:

This is used by both <u>fragment navigations<sup>p1010</sup></u> and by the <u>URL and history update steps<sup>p1017</sup></u>, which are the only synchronous updates to session history. By virtue of being synchronous, those algorithms are performed outside of the <u>top-level</u> <u>traversable<sup>p979</sup></u>'s <u>session history traversal queue<sup>p979</sup></u>. This puts them out of sync with the <u>top-level traversable<sup>p979</sup></u>'s <u>current session</u> <u>history step<sup>p979</sup></u>, so this algorithm is used to resolve conflicts due to race conditions.

- 1. Assert: this is running on *traversable*'s session history traversal queue<sup>p979</sup>.
- 2. If *targetNavigable*'s <u>active session history entry</u><sup>p978</sup> is not *targetEntry*, then return.
- 3. Let *targetStep* be null.
- 4. Let *targetEntries* be the result of <u>getting session history entries</u><sup>p999</sup> for *targetNavigable*.
- 5. If entryToReplace is null, then:
  - 1. <u>Clear the forward session history ploon</u> of *traversable*.
  - 2. Set targetStep to traversable's current session history step  $^{p979}$  + 1.
  - 3. Set *targetEntry*'s step<sup>p994</sup> to *targetStep*.
  - 4. <u>Append</u> *targetEntry* to *targetEntries*.

#### Otherwise:

- 1. <u>Replace</u> *entryToReplace* with *targetEntry* in *targetEntries*.
- 2. Set targetEntry's step<sup>p994</sup> to entryToReplace's step<sup>p994</sup>.
- 3. Set *targetStep* to *traversable*'s <u>current session history step</u><sup>p979</sup>.
- 6. <u>Apply the push/replace history step p1029</u> *targetStep* to *traversable* given *historyHandling*.

#### Note

This is done even for "replace<sup>p1003</sup>" navigations, as it resolves race conditions across multiple synchronous navigations.

## 7.4.2.3.4 Non-fetch schemes and external software Sp10

The input to <u>attempt to create a non-fetch scheme document<sup>p1013</sup></u> is the **non-fetch scheme navigation params** <u>struct</u>. It is a lightweight version of <u>navigation params</u> <u>p1002</u> which only carries parameters relevant to the non-fetch scheme</u> navigation case. It has the following <u>items</u>:

#### id

null or a navigation ID<sup>p1002</sup>

#### navigable

the  $navigable^{p978}$  experiencing the navigation

#### URL

a <u>URL</u>

#### target snapshot sandboxing flags

the target snapshot params<sup>p1001</sup>'s sandboxing flags<sup>p1002</sup> present during navigation

#### source snapshot has transient activation

a copy of the source snapshot params<sup>p1001</sup>'s has transient activation<sup>p1001</sup> boolean present during activation

## initiator origin

an origin<sup>p890</sup> possibly for use in a user-facing prompt to confirm the invocation of an external software package

#### Note

This differs slightly from a document state<sup>p994</sup>'s initiator origin<sup>p995</sup> in that a non-fetch scheme navigation params<sup>p1012</sup>'s initiator origin<sup>p1012</sup> follows redirects up to the last fetch scheme URL in a redirect chain that ends in a non-fetch scheme URL.

#### navigation timing type

a NavigationTimingType used for creating the navigation timing entry for the new Document<sup>p128</sup>

To attempt to create a non-fetch scheme document, given a non-fetch scheme navigation params<sup>p1012</sup> navigationParams:

- 1. Let *url* be *navigationParams*'s <u>URL</u><sup>p1012</sup>.
- 2. Let navigable be navigationParams's navigable<sup>p1012</sup>.
- 3. If *url* is to be handled using a mechanism that does not affect *navigable*, e.g., because *url*'s <u>scheme</u> is handled externally, then:
  - <u>Hand-off to external software<sup>p1013</sup></u> given *url*, *navigable*, *navigationParams*'s <u>target snapshot sandboxing flags<sup>p1012</sup></u>, *navigationParams*'s <u>source snapshot has transient activation<sup>p1012</sup></u>, and *navigationParams*'s <u>initiator origin<sup>p1012</sup></u>.
  - 2. Return null.
- 4. Handle *url* by displaying some sort of inline content, e.g., an error message because the specified scheme is not one of the supported protocols, or an inline prompt to allow the user to select <u>a registered handler<sup>p1155</sup></u> for the given scheme. Return the result of <u>displaying the inline content<sup>p1051</sup></u> given *navigable*, *navigationParams*'s <u>id<sup>p1012</sup></u>, and *navigationParams*'s <u>navigation</u> timing type<sup>p1013</sup>.

#### Note

In the case of a registered handler being used, <u>navigate<sup>p1003</sup></u> will be invoked with a new URL.

To **hand-off to external software** given a <u>URL</u> or <u>response</u> *resource*, a <u>navigable</u><sup>p978</sup> *navigable*, a <u>sandboxing flag set</u><sup>p906</sup> *sandboxFlags*, a boolean *hasTransientActivation*, and an <u>origin</u><sup>p890</sup> *initiatorOrigin* user agents should:

- 1. If all of the following are true:
  - navigable is not a <u>top-level traversable<sup>p979</sup>;</u>
  - sandboxFlags has its sandboxed custom protocols navigation browsing context flag<sup>p907</sup> set; and
  - sandboxFlags has its sandboxed top-level navigation with user activation browsing context flag<sup>p906</sup> set, or hasTransientActivation is false

then return without invoking the external software package.

#### Note

Navigation inside an iframe toward external software can be seen by users as a new popup or a new top-level navigation. That's why its is allowed in sandboxed iframe<sup>p387</sup> only when one of allow-popups<sup>p907</sup>, allow-top-navigation-by-user-activation<sup>p907</sup>, or allow-top-navigation-to-custom-protocols<sup>p908</sup> is specified.

 Perform the appropriate handoff of *resource* while attempting to mitigate the risk that this is an attempt to exploit the target software. For example, user agents could prompt the user to confirm that *initiatorOrigin* is to be allowed to invoke the external software in question. In particular, if *hasTransientActivation* is false, then the user agent should not invoke the external software package without prior user confirmation.

#### Example

For example, there could be a vulnerability in the target software's URL handler which a hostile page would attempt to exploit by tricking a user into clicking a link.

### 7.4.2.4 Preventing navigation $S^{p10}$

A couple of scenarios can intervene early in the navigation process and put the whole thing to a halt. This can be especially exciting when multiple <u>navigables<sup>p978</sup></u> are navigating at the same time, due to a session history traversal.

A <u>navigable<sup>p978</sup></u> source is **allowed by sandboxing to navigate** a second <u>navigable<sup>p978</sup></u> target, given a <u>source snapshot params<sup>p1001</sup></u> sourceSnapshotParams, if the following steps return true:

1. If source is target, then return true.

- 2. If source is an ancestor of target, then return true.
- 3. If *target* is an ancestor of *source*, then:
  - 1. If *target* is not a <u>top-level traversable<sup>p979</sup></u>, then return true.
  - If sourceSnapshotParams's has transient activation<sup>p1001</sup> is true, and sourceSnapshotParams's sandboxing flags<sup>p1001</sup>'s sandboxed top-level navigation with user activation browsing context flag<sup>p906</sup> is set, then return false.
  - If sourceSnapshotParams's has transient activation<sup>p1001</sup> is false, and sourceSnapshotParams's sandboxing flags<sup>p1001</sup>'s sandboxed top-level navigation without user activation browsing context flag<sup>p906</sup> is set, then return false.
  - 4. Return true.
- 4. If *target* is a <u>top-level traversable<sup>p979</sup></u>:
  - 1. If source is the <u>one permitted sandboxed navigator <sup>p906</sup></u> of *target*, then return true.
  - If sourceSnapshotParams's sandboxing flags<sup>p1001</sup>'s sandboxed navigation browsing context flag<sup>p906</sup> is set, then return false.
  - 3. Return true.
- 5. If *sourceSnapshotParams*'s <u>sandboxing flags<sup>p1001</sup></u>'s <u>sandboxed navigation browsing context flag<sup>p906</sup></u> is set, then return false.
- 6. Return true.

To **check if unloading is canceled** for a list of <u>navigables<sup>p978</sup></u> navigablesThatNeedBeforeUnload, given an optional <u>traversable</u> <u>navigable<sup>p979</sup></u> traversable, an optional integer targetStep, and an optional <u>user navigation involvement<sup>p1003</sup></u>-or-null userInvolvementForNavigateEvent, run these steps. They return "canceled-by-beforeunload", "canceled-by-navigate", or "continue".

- 1. Let *documentsToFireBeforeunload* be the <u>active document<sup>p978</sup></u> of each <u>item</u> in *navigablesThatNeedBeforeUnload*.
- 2. Let unloadPromptShown be false.
- 3. Let *finalStatus* be "continue".
- 4. If traversable was given, then:
  - 1. Assert: targetStep and userInvolvementForNavigateEvent were given.
  - 2. Let *targetEntry* be the result of <u>getting the target history entry</u><sup>p1037</sup> given *traversable* and *targetStep*.
  - 3. If *targetEntry* is not *traversable*'s <u>current session history entry</u><sup>p978</sup>, and *targetEntry*'s <u>document state</u><sup>p994</sup>'s <u>origin</u><sup>p995</sup> is the <u>same</u><sup>p891</sup> as *traversable*'s <u>current session history entry</u><sup>p978</sup>'s <u>document state</u><sup>p994</sup>'s <u>origin</u><sup>p995</sup>, then:

# Note

In this case, we're going to fire the  $navigate^{p1452}$  event for traversable here. Because <u>under some</u> <u>circumstances<sup>p967</sup></u> it might be canceled, we need to do this separately from <u>other traversal navigate</u> <u>events<sup>p1031</sup></u>, which happen later.

Additionally, because we want <u>beforeunload<sup>p1451</sup></u> events to fire before <u>navigate<sup>p1452</sup></u> events, this means we need to fire <u>beforeunload<sup>p1451</sup></u> for traversable here (if applicable), instead of doing it as part of the below loop over documentsToFireBeforeunload.

- 1. Assert: userInvolvementForNavigateEvent is not null.
- 2. Let eventsFired be false.
- 3. Let *needsBeforeunload* be true if *navigablesThatNeedBeforeUnload* <u>contains</u> *traversable*; otherwise false.
- 4. If *needsBeforeunload* is true, then <u>remove</u> *traversable*'s <u>active document</u><sup>p978</sup> from *documentsToFireBeforeunload*.
- Queue a global task<sup>p1106</sup> on the navigation and traversal task source<sup>p1115</sup> given traversable's active window<sup>p978</sup> to perform the following steps:

- 1. If needsBeforeunload is true, then:
  - Let (unloadPromptShownForThisDocument, unloadPromptCanceledByThisDocument) be the result of running the steps to fire beforeunload<sup>p1015</sup> given traversable's active document<sup>p978</sup> and false.
  - 2. If unloadPromptShownForThisDocument is true, then set unloadPromptShown to true.
  - 3. If *unloadPromptCanceledByThisDocument* is true, then set *finalStatus* to "canceled-by-beforeunload".
- 2. If *finalStatus* is "canceled-by-beforeunload", then abort these steps.
- 3. Let *navigation* be *traversable*'s <u>active window<sup>p978</sup></u>'s <u>navigation API<sup>p944</sup></u>.
- 4. Let *navigateEventResult* be the result of <u>firing a traverse navigate event<sup>p965</sup></u> at *navigation* given *targetEntry* and *userInvolvementForNavigateEvent*.
- 5. If *navigateEventResult* is false, then set *finalStatus* to "canceled-by-navigate".
- 6. Set *eventsFired* to true.
- 6. Wait until eventsFired is true.
- 7. If *finalStatus* is not "continue", then return *finalStatus*.
- 5. Let totalTasks be the size of documentsThatNeedBeforeunload.
- 6. Let *completedTasks* be 0.
- For each document of documents, queue a global task pli06 on the navigation and traversal task source pli15 given document's relevant global object pl071 to run the steps:
  - Let (unloadPromptShownForThisDocument, unloadPromptCanceledByThisDocument) be the result of running the steps to fire beforeunload<sup>p1015</sup> given document and unloadPromptShown.
  - 2. If unloadPromptShownForThisDocument is true, then set unloadPromptShown to true.
  - 3. If unloadPromptCanceledByThisDocument is true, then set finalStatus to "canceled-by-beforeunload".
  - 4. Increment *completedTasks*.
- 8. Wait for *completedTasks* to be *totalTasks*.
- 9. Return *finalStatus*.

The **steps to fire beforeunload** given a <u>Document <sup>p128</sup></u> *document* and a boolean *unloadPromptShown* are:

- 1. Let *unloadPromptCanceled* be false.
- 2. Increase the *document*'s <u>unload counter<sup>p1052</sup></u> by 1.
- 3. Increase *document*'s <u>relevant agent<sup>p1061</sup></u>'s <u>event loop<sup>p1104</sup></u>'s <u>termination nesting level<sup>p1052</sup></u> by 1.
- Let *eventFiringResult* be the result of <u>firing an event</u> named <u>beforeunload<sup>p1451</sup></u> at *document*'s <u>relevant global object<sup>p1071</sup></u>, using <u>BeforeUnloadEvent<sup>p974</sup></u>, with the <u>cancelable</u> attribute initialized to true.
- 5. Decrease *document*'s <u>relevant agent<sup>p1061</sup></u>'s <u>event loop<sup>p1104</sup></u>'s <u>termination nesting level<sup>p1052</sup></u> by 1.
- 6. If all of the following are true:
  - unloadPromptShown is false;
  - document's active sandboxing flag set<sup>p908</sup> does not have its sandboxed modals flag<sup>p907</sup> set;
  - document's relevant global object<sup>p1071</sup> has sticky activation<sup>p824</sup>;
  - eventFiringResult is false, or the <u>returnValue<sup>p975</sup></u> attribute of event is not the empty string; and
  - showing an unload prompt is unlikely to be annoying, deceptive, or pointless,

- 1. Set unloadPromptShown to true.
- 2. Invoke WebDriver BiDi user prompt opened with document's relevant global object<sup>p1071</sup>, "beforeunload", and "".
- Ask the user to confirm that they wish to unload the document, and pause<sup>p1115</sup> while waiting for the user's response.

The message shown to the user is not customizable, but instead determined by the user agent. In particular, the actual value of the returnValue<sup>p975</sup> attribute is ignored.

- 4. If the user did not confirm the page navigation, set *unloadPromptCanceled* to true.
- Invoke WebDriver BiDi user prompt closed with document's relevant global object<sup>p1071</sup> and true if unloadPromptCanceled is false or false otherwise.
- 7. Decrease *document*'s <u>unload counter</u><sup>p1052</sup> by 1.
- 8. Return (unloadPromptShown, unloadPromptCanceled).

## 7.4.2.5 Aborting navigation $S^{p10}$

Each <u>navigable<sup>p978</sup></u> has an **ongoing navigation**, which is a <u>navigation ID<sup>p1002</sup></u>, "traversal", or null, initially null. It is used to track navigation aborting and to prevent any navigations from taking place during <u>traversal<sup>p1029</sup></u>.

To set the ongoing navigation for a <u>navigable p978</u> navigable to newValue:

- 1. If *navigable*'s <u>ongoing navigation p1016</u> is equal to *newValue*, then return.
- 2. Inform the navigation API about aborting navigation<sup>p959</sup> given navigable.
- 3. Set *navigable*'s <u>ongoing navigation<sup>p1016</sup></u> to *newValue*.

# 7.4.3 Reloading and traversing $S^{p10}$

To **reload** a <u>navigable <sup>p978</sup></u> navigable given an optional <u>serialized state <sup>p94</sup></u>-or-null **navigationAPIState** (default null) and an optional <u>user navigation involvement <sup>p1003</sup></u> **userInvolvement** (default "none <sup>p1003</sup>"):

- 1. If *userInvolvement* is not "browser UI<sup>p1003</sup>", then:
  - 1. Let navigation be navigable's <u>active window<sup>p978</sup></u>'s <u>navigation API<sup>p944</sup></u>.
  - 2. Let *destinationNavigationAPIState* be *navigable*'s <u>active session history entry</u><sup>p978</sup>'s <u>navigation API state</u><sup>p994</sup>.
  - 3. If navigationAPIState is not null, then set destinationNavigationAPIState to navigationAPIState.
  - 4. Let continue be the result of firing a push/replace/reload navigate event<sup>p966</sup> at navigation with <u>navigationType<sup>p966</sup></u> set to "reload<sup>p945</sup>", isSameDocument<sup>p966</sup> set to false, <u>userInvolvement<sup>p966</sup></u> set to userInvolvement, and <u>destinationURL<sup>p966</sup></u> set to navigable's active session history entry<sup>p978</sup>'s URL<sup>p994</sup>, and <u>navigationAPIState<sup>p966</sup></u> set to destinationNavigationAPIState.
  - 5. If *continue* is false, then return.
- 2. Set navigable's active session history entry<sup>p978</sup>'s document state<sup>p994</sup>'s reload pending<sup>p996</sup> to true.
- 3. Let *traversable* be *navigable*'s <u>traversable navigable<sup>p979</sup></u>.
- 4. Append the following session history traversal steps<sup>p997</sup> to traversable:
  - 1. Apply the reload history step  $p^{1029}$  to traversable.

To **traverse the history by a delta** given a <u>traversable navigable<sup>p979</sup></u> *traversable*, an integer *delta*, and an optional <u>Document<sup>p128</sup></u> *sourceDocument*:

- 1. Let *sourceSnapshotParams* and *initiatorToCheck* be null.
- 2. Let userInvolvement be "browser UI<sup>p1003</sup>".
- 3. If *sourceDocument* is given, then:
  - 1. Set *sourceSnapshotParams* to the result of <u>snapshotting source snapshot params<sup>p1001</sup></u> given *sourceDocument*.
  - 2. Set initiatorToCheck to sourceDocument's node navigable<sup>p979</sup>.
  - 3. Set userInvolvement to "none<sup>p1003</sup>".
- 4. Append the following session history traversal steps<sup>p997</sup> to traversable:
  - 1. Let *allSteps* be the result of <u>getting all used history steps</u><sup>p1000</sup> for *traversable*.
  - 2. Let *currentStepIndex* be the index of *traversable*'s <u>current session history step</u><sup>p979</sup> within *allSteps*.
  - 3. Let *targetStepIndex* be *currentStepIndex* plus *delta*.
  - 4. If *allSteps*[*targetStepIndex*] does not <u>exist</u>, then abort these steps.
  - 5. <u>Apply the traverse history step<sup>p1029</sup></u> allSteps[targetStepIndex] to traversable, given sourceSnapshotParams, initiatorToCheck, and userInvolvement.

## 7.4.4 Non-fragment synchronous "navigations" §P10

Apart from the <u>navigate <sup>p1003</sup></u> algorithm, <u>session history entries <sup>p994</sup></u> can be pushed or replaced via one more mechanism, the <u>URL and history update steps <sup>p1017</sup></u>. The most well-known callers of these steps are the <u>history.replaceState()</u><sup>p938</sup> and <u>history.pushState()</u><sup>p938</sup> APIs, but various other parts of the standard also need to perform updates to the <u>active history entry</u><sup>p978</sup>, and they use these steps to do so.

The **URL and history update steps**, given a <u>Document<sup>p128</sup></u> document, a <u>URL</u> newURL, an optional <u>serialized state<sup>p994</sup></u>-or-null **serializedData** (default null), and an optional <u>history handling behavior<sup>p1003</sup></u> **historyHandling** (default "replace<sup>p1003</sup>"), are:

- 1. Let navigable be document's node navigable<sup>p979</sup>.
- 2. Let activeEntry be navigable's active session history entry p978.
- 3. Let *newEntry* be a new <u>session history entry</u><sup>p994</sup>, with

```
URL<sup>p994</sup>

newURL

serialized state<sup>p994</sup>

if serializedData is not null, serializedData; otherwise activeEntry's classic history API state<sup>p994</sup>

document state<sup>p994</sup>

activeEntry's document state<sup>p994</sup>

scroll restoration mode<sup>p994</sup>

activeEntry's scroll restoration mode<sup>p994</sup>

persisted user state<sup>p994</sup>

activeEntry's persisted user state<sup>p994</sup>
```

4. If *document*'s <u>is initial about:blank<sup>p129</sup></u> is true, then set *historyHandling* to "<u>replace<sup>p1003</sup></u>".

```
This means that pushState() page on an initial about:blank plage Document plage behaves as a replaceState() page call.
```

- 5. Let *entryToReplace* be *activeEntry* if *historyHandling* is "<u>replace</u><sup>p1003</sup>", otherwise null.
- 6. If *historyHandling* is "push<sup>p1003</sup>", then:

Note

- 1. Increment *document*'s <u>history object<sup>p937</sup></u>'s <u>index<sup>p937</sup></u>.
- 2. Set document's history object  $p^{937}$ 's length  $p^{937}$  to its index  $p^{937} + 1$ .

These are temporary best-guess values for immediate synchronous access.

- 7. If serializedData is not null, then restore the history object state<sup>p1040</sup> given document and newEntry.
- 8. Set *document*'s <u>URL</u> to *newURL*.

#### Note

Since this is neither a <u>navigation<sup>p1003</sup></u> nor a <u>history traversal<sup>p1016</sup></u>, it does not cause a <u>hashchange<sup>p1451</sup></u> event to be fired.

- 9. Set *document*'s <u>latest entry</u><sup>p996</sup> to *newEntry*.
- 10. Set *navigable*'s <u>active session history entry</u><sup>p978</sup> to *newEntry*.
- 11. Update the navigation API entries for a same-document navigation<sup>p946</sup> given document's relevant global object<sup>p1071</sup>'s navigation API<sup>p944</sup>, newEntry, and historyHandling.
- 12. Let *traversable* be *navigable*'s <u>traversable navigable</u><sup>p979</sup>.
- 13. Append the following session history synchronous navigation steps<sup>p997</sup> involving navigable to traversable:
  - 1. <u>Finalize a same-document navigation<sup>p1011</sup></u> given *traversable*, *navigable*, *newEntry*, *entryToReplace*, and *historyHandling*.

## Note

Although both <u>fragment navigation<sup>p1010</sup></u> and the <u>URL and history update steps<sup>p1017</sup></u> perform synchronous history updates, only fragment navigation contains a synchronous call to <u>update document for history step application<sup>p1038</sup></u>. The <u>URL and history update</u> <u>steps<sup>p1017</sup></u> instead perform a few select updates inside the above algorithm, omitting others. This is somewhat of an unfortunate historical accident, and generally leads to <u>web-developer sadness</u> about the inconsistency. For example, this means that <u>popstate<sup>p1452</sup></u> events fire for fragment navigations, but not for <u>history.pushState()</u><sup>p338</sup> calls.

# 7.4.5 Populating a session history entry $S^{p10}$

As explained in the overview<sup>p993</sup>, both navigation<sup>p1001</sup> and traversal<sup>p1016</sup> involve creating a session history entry<sup>p994</sup> and then attempting to populate its document<sup>p994</sup> member, so that it can be presented inside the navigable<sup>p978</sup>.

This involves either: using an already-given response  $p^{1006}$ ; using the srcdoc resource  $p^{996}$  stored in the session history entry  $p^{994}$ ; or fetching  $p^{1022}$ . The process has several failure modes, which can either result in doing nothing (leaving the navigable  $p^{978}$  on its currently-active  $p^{978}$  Document  $p^{128}$ ) or can result in populating the session history entry  $p^{994}$  with an error document  $p^{1021}$ .

To **attempt to populate the history entry's document** for a session history entry.<sup>p994</sup> entry, given a navigable.<sup>p978</sup> navigable, a NavigationTimingType navTimingType, a source snapshot params.<sup>p1001</sup> sourceSnapshotParams, a target snapshot params.<sup>p1001</sup> targetSnapshotParams, an optional navigation ID.<sup>p1002</sup>-or-null navigationId (default null), an optional navigation params.<sup>p1002</sup>-or-null navigationType (default "other"), an optional boolean **allowPOST** (default false), and optional algorithm steps **completionSteps** (default an empty algorithm):

- 1. Assert: this is running in parallel<sup>p43</sup>.
- 2. Assert: if navigationParams is non-null, then navigationParams's response<sup>p1002</sup> is non-null.
- 3. Let currentBrowsingContext be navigable's active browsing context<sup>p978</sup>.
- 4. Let *documentResource* be *entry*'s <u>document state<sup>p994</sup></u>'s <u>resource<sup>p996</sup></u>.
- 5. If navigationParams is null, then:
  - 1. If *documentResource* is a string, then set *navigationParams* to the result of <u>creating navigation params</u> from a <u>srcdoc resource</u><sup>p1021</sup> given *entry*, *navigable*, *targetSnapshotParams*, *navigationId*, and *navTimingType*.
  - 2. Otherwise, if all of the following are true:
    - entry's <u>URL<sup>p994</sup></u>'s <u>scheme</u> is a <u>fetch scheme</u>; and
    - documentResource is null, or allowPOST is true and documentResource's request body p996 is not failure,

then set *navigationParams* to the result of <u>creating navigation params by fetching<sup>p1022</sup></u> given *entry*, *navigable*, *sourceSnapshotParams*, *targetSnapshotParams*, *cspNavigationType*, *navigationId*, and *navTimingType*.

- 3. Otherwise, if *entry*'s <u>URL<sup>p994</sup></u>'s <u>scheme</u> is not a <u>fetch scheme</u>, then set *navigationParams* to a new <u>non-fetch</u> <u>scheme navigation params</u><sup>p1012</sup>, with
  - id <sup>p1012</sup>
     navigationId
    navigable <sup>p1012</sup>
     navigable
    URL <sup>p1012</sup>
     entry's URL <sup>p994</sup>
    target snapshot sandboxing flags <sup>p1012</sup>
     targetSnapshotParams's sandboxing flags <sup>p1002</sup>
    source snapshot has transient activation <sup>p1012</sup>
    sourceSnapshotParams's has transient activation <sup>p1001</sup>
    initiator origin <sup>p1012</sup>
    entry's document state <sup>p994</sup>'s initiator origin <sup>p1995</sup>
    navigation timing type <sup>p1013</sup>
    navTimingType
- 6. <u>Queue a global task<sup>p1106</sup></u> on the <u>navigation and traversal task source<sup>p1115</sup></u>, given *navigable*'s <u>active window<sup>p987</sup></u>, to run these steps:
  - If navigable's <u>ongoing navigation<sup>p1016</sup></u> no longer equals navigationId, then run completionSteps and abort these steps.
  - 2. Let *saveExtraDocumentState* be true.

## Note

Usually, in the cases where we end up populating entry's <u>document state</u><sup>p994</sup>'s <u>document</u><sup>p995</sup>, we then want to save some of the state from that <u>Document</u><sup>p128</sup> into entry. This ensures that if there are future traversals to entry where its <u>document</u><sup>p995</sup> has been <u>destroyed</u><sup>p995</sup>, we can use that state when creating a new <u>Document</u><sup>p128</sup>.

However, in some specific cases, saving the state would be unhelpful. For those, we set saveExtraDocumentState to false later in this algorithm.

- 3. If *navigationParams* is a <u>non-fetch scheme navigation params</u><sup>p1012</sup>, then:
  - Set *entry*'s <u>document state<sup>p994</sup></u>'s <u>document<sup>p995</sup></u> to the result of running <u>attempt to create a non-fetch</u> scheme document<sup>p1013</sup> given *navigationParams*.

## Note

This can result in setting entry's <u>document state<sup>p994</sup>'s</u> <u>document<sup>p995</sup></u> to null, e.g., when <u>handing-off to</u> <u>external software<sup>p1013</sup></u>.</u></sup>

- 2. Set saveExtraDocumentState to false.
- 4. Otherwise, if any of the following are true:
  - navigationParams is null;
  - the result of should navigation response to navigation request of type in target be blocked by Content Security Policy? given navigationParams's request<sup>p1002</sup>, navigationParams's response<sup>p1002</sup>, navigationParams's policy container<sup>p1002</sup>'s CSP list<sup>p909</sup>, cspNavigationType, and navigable is "Blocked";
  - navigationParams's reserved environment<sup>p1002</sup> is non-null and the result of checking a navigation response's adherence to its embedder policy<sup>p905</sup> given navigationParams's response<sup>p1002</sup>, navigable, and navigationParams's policy container<sup>p1002</sup>'s embedder policy<sup>p909</sup> is false; or
  - the result of <u>checking a navigation response's adherence to `X-Frame-Options` p1057</u> given navigationParams's <u>response p1002</u>, navigable, navigationParams's <u>policy container p1002</u>'s <u>CSP list p909</u>, and navigationParams's <u>origin p1002</u> is false,

- Set *entry*'s <u>document state<sup>p994</sup></u>'s <u>document<sup>p995</sup></u> to the result of <u>creating a document for inline content that</u> <u>doesn't have a DOM<sup>p1051</sup></u>, given *navigable*, null, and *navTimingType*. The inline content should indicate to the user the sort of error that occurred.
- Make document unsalvageable<sup>p1041</sup> given entry's document state<sup>p994</sup>'s document<sup>p995</sup> and "navigation-failure<sup>p976</sup>".
- 3. Set *saveExtraDocumentState* to false.
- 4. If *navigationParams* is not null, then:
  - 1. Run the <u>environment discarding steps</u><sup>p1064</sup> for *navigationParams*'s <u>reserved environment</u><sup>p1002</sup>.
  - Invoke WebDriver BiDi navigation failed with currentBrowsingContext and a new WebDriver BiDi navigation status whose id is navigationId, status is "canceled", and url is navigationParams's response<sup>p1002</sup>'s URL.
- 5. Otherwise, if *navigationParams*'s <u>response<sup>p1002</sup></u> has a `<u>Content-Disposition</u>` header specifying the attachment disposition type, then:
  - 1. Let *sourceAllowsDownloading* be *sourceSnapshotParams*'s <u>allows downloading</u><sup>p1001</sup>.
  - Let targetAllowsDownloading be false if navigationParams's final sandboxing flag set<sup>p1002</sup> has the sandboxed downloads browsing context flag<sup>p907</sup> set; otherwise true.
  - 3. Let *uaAllowsDownloading* be true.
  - 4. Optionally, the user agent may set *uaAllowsDownloading* to false, if it believes doing so would safeguard the user from a potentially hostile download.
  - 5. If sourceAllowsDownloading, targetAllowsDownloading, and uaAllowsDownloading are true, then:
    - 1. Handle *navigationParams*'s <u>response<sup>p1002</sup></u> as a download <sup>p307</sup>.
    - Invoke WebDriver BiDi download started with currentBrowsingContext and a new WebDriver BiDi navigation status whose id is navigationId, status is "complete", and url is navigationParams's response<sup>p1002</sup>'s URL.

This branch leaves entry's <u>document state<sup>p994</sup>'s document<sup>p995</sup></u> as null.

 Otherwise, if navigationParams's response<sup>p1002</sup>'s status is not 204 and is not 205, then set entry's document state<sup>p994</sup>'s document<sup>p995</sup> to the result of loading a document<sup>p1027</sup> given navigationParams, sourceSnapshotParams, and entry's document state<sup>p994</sup>'s initiator origin<sup>p995</sup>.

#### Note

This can result in setting entry's <u>document state</u><sup>p994</sup>'s <u>document</u><sup>p995</sup></sub> to null, e.g., when <u>handing-off to external</u> software<sup><math>p1013</sup>.</sup>

- 7. If *entry*'s <u>document state<sup>p994</sup></u>'s <u>document<sup>p995</sup></u> is not null, then:
  - 1. Set *entry*'s <u>document state <sup>p994</sup></u>'s <u>ever populated <sup>p996</sup></u> to true.
  - 2. If *saveExtraDocumentState* is true:
    - 1. Let *document* be *entry*'s <u>document state</u><sup>p994</sup>'s <u>document</u><sup>p995</sup>.
    - 2. Set *entry*'s <u>document state<sup>p994</sup></u>'s <u>origin<sup>p995</sup></u> to *document*'s <u>origin</u>.
    - 3. If *document*'s <u>URL requires storing the policy container in history<sup>p909</sup></u>, then:
      - Assert: navigationParams is a navigation params<sup>p1002</sup> (i.e., neither null nor a nonfetch scheme navigation params<sup>p1012</sup>).
      - Set *entry*'s <u>document state<sup>p994</sup></u>'s <u>history policy container<sup>p995</sup></u> to *navigationParams*'s policy container<sup>p1002</sup>.
  - 3. If entry's document state<sup>p994</sup>'s request referrer<sup>p995</sup> is "client", and navigationParams is a navigation

params<sup>p1002</sup> (i.e., neither null nor a <u>non-fetch scheme navigation params<sup>p1012</sup></u>), then:

- 1. Assert: navigationParams's request<sup>p1002</sup> is not null.
- Set entry's document state<sup>p994</sup>'s request referrer<sup>p995</sup> to navigationParams's request<sup>p1002</sup>'s referrer.
- 8. Run completionSteps.

To **create navigation params from a srcdoc resource** given a <u>session history entry</u><sup>p994</sup> *entry*, a <u>navigable</u><sup>p978</sup> *navigable*, a <u>target</u> <u>snapshot params</u><sup>p1001</sup> targetSnapshotParams, a <u>navigation ID</u><sup>p1002</sup>-or-null *navigationId*, and a <u>NavigationTimingType</u> *navTimingType*:

- 1. Let *documentResource* be *entry*'s <u>document state</u><sup>p994</sup>'s <u>resource</u><sup>p996</sup>.
- 2. Let response be a new response with

```
URL
   about:srcdoc<sup>p95</sup>
header list
   «(`Content-Type<sup>p97</sup>`,`text/html`) »
body
```

the UTF-8 encoding of documentResource, as a body

- Let responseOrigin be the result of <u>determining the origin<sup>p990</sup></u> given response's <u>URL</u>, targetSnapshotParams's <u>sandboxing</u> flags<sup>p1002</sup>, and entry's <u>document state<sup>p994</sup></u>'s <u>origin<sup>p995</sup></u>.
- 4. Let *coop* be a new <u>cross-origin opener policy</u><sup>p895</sup>.
- 5. Let coopEnforcementResult be a new cross-origin opener policy enforcement result<sup>p897</sup> with

```
url<sup>p897</sup>
response's URL
origin<sup>p897</sup>
responseOrigin
cross-origin opener policy<sup>p897</sup>
coop
```

- Let policyContainer be the result of <u>determining navigation params policy container<sup>p909</sup></u> given response's <u>URL</u>, entry's <u>document state<sup>p994</sup>'s history policy container<sup>p995</sup></u>, null, navigable's <u>container document<sup>p981</sup>'s policy container<sup>p129</sup></u>, and null.
- 7. Return a new <u>navigation params<sup>p1002</sup></u>, with

```
id <sup>p1002</sup>
    navigationId
navigable<sup>p1002</sup>
   navigable
request<sup>p1002</sup>
    null
response<sup>p1002</sup>
   response
fetch controller<sup>p1002</sup>
   null
commit early hints<sup>p1002</sup>
   null
COOP enforcement result<sup>p1002</sup>
    coopEnforcementResult
reserved environment<sup>p1002</sup>
   null
origin<sup>p1002</sup>
   responseOrigin
policy container<sup>p1002</sup>
   policyContainer
final sandboxing flag set<sup>p1002</sup>
    targetSnapshotParams's sandboxing flags<sup>p1002</sup>
cross-origin opener policy<sup>p1002</sup>
    соор
```

navigation timing type<sup>p1002</sup> navTimingType about base URL<sup>p1002</sup> entry's document state<sup>p994</sup>'s about base URL<sup>p996</sup>

To **create navigation params by fetching** given a session history entry.<sup>p994</sup> entry, a navigable.<sup>p978</sup> navigable, a source snapshot params.<sup>p1001</sup> sourceSnapshotParams, a target snapshot params.<sup>p1001</sup> targetSnapshotParams, a string cspNavigationType, a navigation ID.<sup>p1002</sup>-or-null navigationId, and a NavigationTimingType navTimingType, perform the following steps. They return a navigation params.<sup>p1001</sup>, a non-fetch scheme navigation params.<sup>p1001</sup>, or null.

# Note

This algorithm mutates entry.

- 1. Assert: this is running in parallel<sup>p43</sup>.
- 2. Let *documentResource* be *entry*'s <u>document state<sup>p994</sup></u>'s <u>resource<sup>p996</sup></u>.
- 3. Let *request* be a new request, with

```
url
   entry's URL<sup>p994</sup>
client
   sourceSnapshotParams's fetch client p1001
destination
   "document"
credentials mode
   "include"
use-URL-credentials flag
   set
redirect mode
   "manual"
replaces client id
   navigable's active document<sup>p978</sup>'s relevant settings object<sup>p1071</sup>'s id<sup>p1063</sup>
mode
   "navigate"
referrer
   entry's document state p994's request referrer p995
referrer policy
   entry's document state p994's request referrer policy p995
```

- 4. If *documentResource* is a <u>POST resource<sup>p996</sup></u>, then:
  - 1. Set *request*'s <u>method</u> to `POST`.
  - 2. Set request's body to documentResource's request body p996.
  - 3. Set `Content-Type` to documentResource's request content-type<sup>p996</sup> in request's header list.
- 5. If entry's document state<sup>p394</sup>'s reload pending<sup>p396</sup> is true, then set request's reload-navigation flag.
- 6. Otherwise, if *entry*'s <u>document state<sup>p994</sup></u>'s <u>ever populated<sup>p996</sup></u> is true, then set *request*'s <u>history-navigation flag</u>.
- 7. If sourceSnapshotParams's has transient activation<sup>p1001</sup> is true, then set request's user-activation to true.
- 8. If *navigable*'s <u>container<sup>p981</sup></u> is non-null:
  - If the navigable's container<sup>p981</sup> has a browsing context scope origin<sup>p1027</sup>, then set request's origin to that browsing context scope origin<sup>p1027</sup>.
  - 2. Set *request*'s <u>destination</u> to *navigable*'s <u>container<sup>p981</sup></u>'s <u>local name</u>.
  - If sourceSnapshotParams's fetch client<sup>p1001</sup> is navigable's container document<sup>p981</sup>'s relevant settings object<sup>p1071</sup>, then set request's initiator type to navigable's container<sup>p981</sup>'s local name.

## Note

This ensure that only container-initiated navigations are reported to resource timing.

- 9. Let response be null.
- 10. Let responseOrigin be null.
- 11. Let *fetchController* be null.
- 12. Let *coopEnforcementResult* be a new <u>cross-origin opener policy enforcement result</u><sup>p897</sup>, with

# url<sup>p897</sup>

navigable's <u>active document<sup>p978</sup></u>'s <u>URL</u>

## origin<sup>p897</sup>

navigable's active document<sup>p978</sup>'s origin

# cross-origin opener policy<sup>p897</sup>

navigable's active document<sup>p978</sup>'s cross-origin opener policy<sup>p129</sup>

- current context is navigation source<sup>p897</sup> true if navigable's <u>active document<sup>p978</sup>'s origin</u> is <u>same origin<sup>p891</sup></u> with *entry*'s <u>document state<sup>p994</sup>'s initiator origin<sup>p995</sup></u> otherwise false
- 13. Let *finalSandboxFlags* be an empty <u>sandboxing flag set<sup>p906</sup></u>.
- 14. Let responsePolicyContainer be null.
- 15. Let *responseCOOP* be a new <u>cross-origin opener policy<sup>p895</sup></u>.
- 16. Let *locationURL* be null.
- 17. Let *currentURL* be *request*'s <u>current URL</u>.
- 18. Let *commitEarlyHints* be null.
- 19. While true:
  - If request's reserved client is not null and currentURL's origin is not the same<sup>p891</sup> as request's reserved client's creation URL<sup>p1063</sup>'s origin, then:
    - 1. Run the <u>environment discarding steps</u><sup>p1064</sup> for *request*'s <u>reserved client</u>.
    - 2. Set *request*'s reserved client to null.
    - 3. Set *commitEarlyHints* to null.

## Note

Preloaded links from <u>early hint headers<sup>p184</sup></u> remain in the preload cache after a <u>same origin<sup>p891</sup></u> redirect, but get discarded when the redirect is cross-origin.

- 2. If *request*'s <u>reserved client</u> is null, then:
  - 1. Let topLevelCreationURL be currentURL.
  - 2. Let *topLevelOrigin* be null.
  - 3. If *navigable* is not a <u>top-level traversable<sup>p979</sup></u>, then:
    - Let parentEnvironment be navigable's parent<sup>p978</sup>'s active document<sup>p978</sup>'s relevant settings object<sup>p1071</sup>.
    - 2. Set topLevelCreationURL to parentEnvironment's top-level creation URL<sup>p1063</sup>.
    - 3. Set topLevelOrigin to parentEnvironment's top-level origin<sup>p1064</sup>.
  - 4. Set request's reserved client to a new environment<sup>p1063</sup> whose id<sup>p1063</sup> is a unique opaque string, target browsing context<sup>p1064</sup> is navigable's active browsing context<sup>p978</sup>, creation URL<sup>p1063</sup> is currentURL, top-level creation URL<sup>p1063</sup> is topLevelCreationURL, and top-level origin<sup>p1064</sup> is topLevelOrigin.

## Note

The created environment's <u>active service worker<sup>p1064</sup></u> is set in the <u>Handle Fetch</u> algorithm during the fetch if the request URL matches a service worker registration. [SW]<sup><math>p1462</sup></u></sup>

3. If the result of should navigation request of type be blocked by Content Security Policy? given request and

cspNavigationType is "Blocked", then set response to a network error and break. [CSP]<sup>p1456</sup>

- 4. Set response to null.
- If fetchController is null, then set fetchController to the result of fetching request, with processEarlyHintsResponse set to processEarlyHintsResponse as defined below, processResponse set to processResponse as defined below, and useParallelQueue set to true.

Let *processEarlyHintsResponse* be the following algorithm given a <u>response</u> *earlyResponse*:

1. If *commitEarlyHints* is null, then set *commitEarlyHints* to the result of <u>processing early hint headers</u><sup>p185</sup> given *earlyResponse* and *request*'s <u>reserved client</u>.

Let *processResponse* be the following algorithm given a <u>response</u> *fetchedResponse*:

- 1. Set response to fetchedResponse.
- 6. Otherwise, process the next manual redirect for fetchController.

#### Note

This will result in calling the processResponse we supplied above, during our first iteration through the loop, and thus setting response.

#### Note

Navigation handles redirects manually as navigation is the only place in the web platform that cares for redirects to mailto: URLs and such.

 Wait until either response is non-null, or navigable's <u>ongoing navigation<sup>p1016</sup></u> changes to no longer equal navigationId.

If the latter condition occurs, then <u>abort</u> *fetchController*, and return.

Otherwise, proceed onward.

8. If request's body is null, then set entry's document state<sup>p994</sup>'s resource<sup>p996</sup> to null.

## Note

Fetch unsets the <u>body</u> for particular redirects.

- 9. Set *responsePolicyContainer* to the result of <u>creating a policy container from a fetch response</u> given *response* and *request*'s <u>reserved client</u>.
- 10. Set *finalSandboxFlags* to the <u>union</u> of *targetSnapshotParams*'s <u>sandboxing flags</u><sup>p1002</sup> and *responsePolicyContainer*'s <u>CSP list</u><sup>p909</sup>'s <u>CSP-derived sandboxing flags</u><sup>p908</sup>.
- Set responseOrigin to the result of determining the origin<sup>p990</sup> given response's URL, finalSandboxFlags, and entry's document state<sup>p994</sup>'s initiator origin<sup>p995</sup>.

#### Note

If response is a redirect, then response's <u>URL</u> will be the URL that led to the redirect to response's <u>location URL</u>; it will not be the <u>location URL</u> itself.

- 12. If *navigable* is a <u>top-level traversable<sup>p979</sup></u>, then:
  - 1. Set *responseCOOP* to the result of <u>obtaining a cross-origin opener policy</u><sup>p896</sup> given *response* and *request*'s reserved client.
  - Set coopEnforcementResult to the result of enforcing the response's cross-origin opener policy.<sup>p897</sup> given navigable's active browsing context.<sup>p978</sup>, response's URL, responseOrigin, responseCOOP, coopEnforcementResult and request's referrer.
  - 3. If *finalSandboxFlags* is not empty and *responseCOOP*'s <u>value<sup>p895</sup></u> is not "<u>unsafe-none<sup>p895</sup></u>", then set *response* to an appropriate <u>network error</u> and <u>break</u>.

#### Note

This results in a network error as one cannot simultaneously provide a clean slate to a response

using cross-origin opener policy and sandbox the result of navigating to that response.

13. If response is not a network error, navigable is a child navigable<sup>p981</sup>, and the result of performing a cross-origin resource policy check with navigable's container document<sup>p981</sup>'s origin, navigable's container document<sup>p981</sup>'s relevant settings object<sup>p1071</sup>, request's destination, response, and true is **blocked**, then set response to a network error and break.

## Note

Here we're running the <u>cross-origin resource policy check</u> against the <u>parent navigable</u><sup>p978</sup> rather than navigable itself. This is because we care about the same-originness of the embedded content against the parent context, not the navigation source.

- 14. Set locationURL to response's location URL given currentURL's fragment.
- 15. If *locationURL* is failure or null, then break.
- 16. Assert: locationURL is a URL.
- 17. Set *entry*'s <u>classic history API state<sup>p994</sup></u> to <u>StructuredSerializeForStorage<sup>p121</sup></u>(null).
- 18. Let *oldDocState* be *entry*'s <u>document state</u><sup>p994</sup>.
- 19. Set *entry*'s <u>document state<sup>p994</sup></u> to a new <u>document state<sup>p995</sup></u>, with

```
history policy container<sup>p995</sup>
   a clone p909 of the oldDocState's history policy container p995 if it is non-null; null otherwise
request referrer<sup>p995</sup>
   oldDocState's request referrer p995
request referrer policy p995
   oldDocState's request referrer policy p995
initiator origin<sup>p995</sup>
   oldDocState's initiator origin<sup>p995</sup>
origin<sup>p995</sup>
   oldDocState's origin<sup>p995</sup>
about base URL<sup>p996</sup>
   oldDocState's about base URL p996
resource<sup>p996</sup>
   oldDocState's resource p996
ever populated p996
   oldDocState's ever populated p996
navigable target name<sup>p996</sup>
```

oldDocState's navigable target name<sup>p996</sup>

## Note

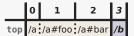
For the navigation case, only entry referenced oldDocState, which was created early in the navigate algorithm<sup>p1005</sup>. So for navigations, this is functionally just an update to entry's <u>document state<sup>p994</sup></u>. For the traversal case, it's possible adjacent <u>session history entries<sup>p994</sup></u> also reference oldDocState, in which case they will continue doing so even after we've updated entry's <u>document state<sup>p994</sup></u>.

#### Note

oldDocState's <u>history policy container<sup>p995</sup></u> is only ever non-null here in the traversal case, after we've populated it during a navigation to a URL that <u>requires storing the policy container in history<sup>p909</sup></u>.

### Example

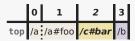
The setup is given by the following Jake diagram<sup>p982</sup>:



Also assume that the <u>document state  $p^{p994}$ </u> shared by the entries in steps 0, 1, and 2 has a null <u>document  $p^{p995}$ </u>, i.e., <u>bfcache  $p^{p995}$ </u> is not in play.

Now consider the scenario where we traverse back to step 2, but this time when fetching /a, the server responds with a `Location` header pointing to /c. That is, *locationURL* points to /c and so we have reached this step instead of <u>breaking</u> out of the loop.

In this case, we replace the <u>document state<sup>p994</sup></u> of the <u>session history entry<sup>p994</sup></u> occupying step 2, but we do *not* replace the document state of the entries occupying steps 0 and 1. The resulting <u>Jake diagram<sup>p982</sup></u> looks like this:</u></sup></u></sup>



Note that we perform this replacement even if we end up in a redirect chain back to the original URL, for example if /c itself had a `Location` header pointing to /a. Such a case would end up like so:

	0	1	2	3
top	/a	/a#foo	/a#bar	/b

- 20. If *locationURL*'s <u>scheme</u> is not an <u>HTTP(S) scheme</u>, then:
  - 1. Set *entry*'s <u>document state<sup>p994</sup></u>'s <u>resource<sup>p996</sup></u> to null.
  - 2. Break.
- 21. Set currentURL to locationURL.
- 22. Set *entry*'s <u>URL<sup>p994</sup></u> to *currentURL*.

#### Note

By the end of this loop we will be in one of these scenarios:

- locationURL is failure, because of an unparseable `Location` header.
- locationURL is null, either because response is a <u>network error</u> or because we successfully fetched a non-<u>network error</u> HTTP(S) response with no `Location` header.
- locationURL is a <u>URL</u> with a non-<u>HTTP(S)</u> scheme.
- If *locationURL* is a <u>URL</u> whose <u>scheme</u> is not a <u>fetch scheme</u>, then return a new <u>non-fetch scheme navigation params<sup>p1012</sup></u>, with

```
id <sup>p1012</sup>
    navigationId
navigable <sup>p1012</sup>
    navigable
URL <sup>p1012</sup>
    locationURL
target snapshot sandboxing flags <sup>p1012</sup>
    targetSnapshotParams's sandboxing flags <sup>p1002</sup>
source snapshot has transient activation <sup>p1012</sup>
    sourceSnapshotParams's has transient activation <sup>p1001</sup>
initiator origin <sup>p1012</sup>
    responseOrigin
navigation timing type <sup>p1013</sup>
    navTimingType
```

## Note

At this point, request's <u>current URL</u> is the last <u>URL</u> in the redirect chain with a <u>fetch scheme</u> before redirecting to a non-<u>fetch scheme URL</u>. It is this <u>URL's origin</u> that will be used as the initiator origin for navigations to non-<u>fetch scheme</u> <u>URLs</u>.

- 21. If any of the following are true:
  - response is a network error;

- locationURL is failure; or
- *locationURL* is a <u>URL</u> whose <u>scheme</u> is a <u>fetch scheme</u>,

then return null.

#### Note

We allow redirects to non-fetch scheme URLs, but redirects to fetch scheme URLs that aren't HTTP(S) are treated like network errors.

- 22. Assert: locationURL is null and response is not a network error.
- Let resultPolicyContainer be the result of <u>determining navigation params policy container</u><sup>p909</sup> given response's <u>URL</u>, entry's <u>document state</u><sup>p994</sup>'s <u>history policy container</u><sup>p995</sup>, sourceSnapshotParams's <u>source policy container</u><sup>p1001</sup>, null, and responsePolicyContainer.
- 24. If *navigable*'s <u>container<sup>p981</sup></u> is an <u>iframe<sup>p387</sup></u>, and *response*'s <u>timing allow passed flag</u> is set, then set <u>container<sup>p981</sup></u>'s <u>pending</u> resource-timing start time<sup>p392</sup> to null.

### Note

If the **iframe**<sup>p387</sup> is allowed to report to resource timing, we don't need to run its fallback steps as the normal reporting would happen.

25. Return a new navigation params<sup>p1002</sup>, with

id <sup>p1002</sup> navigationId navigable<sup>p1002</sup> navigable request<sup>p1002</sup> request response<sup>p1002</sup> response fetch controller<sup>p1002</sup> fetchController commit early hints<sup>p1002</sup> commitEarlyHints cross-origin opener policy p1002 responseCOOP reserved environment<sup>p1002</sup> request's reserved client origin<sup>p1002</sup> responseOrigin policy container<sup>p1002</sup> resultPolicyContainer final sandboxing flag set<sup>p1002</sup> finalSandboxFlags COOP enforcement result<sup>p1002</sup> coopEnforcementResult navigation timing type<sup>p1002</sup> navTimingType about base URL<sup>p1002</sup> entry's document state p994's about base URL p996

An element has a **browsing context scope origin** if its <u>Document<sup>p128</sup></u>'s <u>node navigable<sup>p979</sup></u> is a <u>top-level traversable<sup>p979</sup></u> or if all of its <u>Document<sup>p128</sup></u>'s <u>ancestor navigables<sup>p983</sup></u> all have active documents<sup>p978</sup> whose origins are the same origin<sup>p891</sup> as the element's <u>node</u> document's <u>origin</u>. If an element has a <u>browsing context scope origin<sup>p1027</sup></u>, then its value is the <u>origin</u> of the element's <u>node</u> document.

This definition is broken and needs investigation to see what it was intended to express: see issue #4703.

To **load a document** given <u>navigation params</u><sup>p1002</sup> *navigationParams*, <u>source snapshot params</u><sup>p1001</sup> *sourceSnapshotParams*, and <u>origin<sup>p890</sup> *initiatorOrigin*</u>, perform the following steps. They return a <u>Document<sup>p128</sup></u> or null.

- 1. Let type be the <u>computed type</u> of navigationParams's <u>response<sup>p1002</sup></u>.
- If the user agent has been configured to process resources of the given *type* using some mechanism other than rendering the content in a <u>navigable<sup>p978</sup></u>, then skip this step. Otherwise, if the *type* is one of the following types:
  - → an <u>HTML MIME type</u>

Return the result of loading an HTML document<sup>p1048</sup>, given navigationParams.

↔ an XML MIME type that is not an explicitly supported XML MIME type<sup>p1028</sup>

Return the result of loading an XML document<sup>p1048</sup> given *navigationParams* and *type*.

- → a JavaScript MIME type
- → a JSON MIME type that is not an explicitly supported JSON MIME type<sup>p1028</sup>
- ⇔ "<u>text/plain</u>"

Return the result of <u>loading a text document<sup>p1049</sup></u> given *navigationParams* and *type*.

w "multipart/x-mixed-replace<sup>p1425</sup>"

Return the result of <u>loading a multipart/x-mixed-replace document<sup>p1050</sup></u>, given *navigationParams*, *sourceSnapshotParams*, and *initiatorOrigin*.

→ A supported image, video, or audio type

Return the result of <u>loading a media document<sup>p1050</sup></u> given *navigationParams* and *type*.

- → "application/pdf"

If the user agent's <u>PDF viewer supported<sup>p1159</sup></u> is true, return the result of <u>creating a document for inline content that</u> doesn't have a DOM<sup>p1051</sup> given *navigationParams*'s <u>navigable<sup>p1002</sup></u>.

Otherwise, proceed onward.

An **explicitly supported XML MIME type** is an XML MIME type for which the user agent is configured to use an external application to render the content, or for which the user agent has dedicated processing rules. For example, a web browser with a built-in Atom feed viewer would be said to explicitly support the <u>application/atom+xml<sup>p1453</sup></u> MIME type.

An **explicitly supported JSON MIME type** is a JSON MIME type for which the user agent is configured to use an external application to render the content, or for which the user agent has dedicated processing rules.

## Note

In both cases, the external application or user agent will either <u>display the content inline<sup>p1051</sup></u> directly in navigationParams's <u>navigable<sup><math>p1002</sup></u>, or <u>hand it off to external software<sup>p1013</sup></u>. Both happen in the steps below.</u></sup></u></sup></u></sup>

- If, given *type*, the new resource is to be handled by displaying some sort of inline content, e.g., a native rendering of the content or an error message because the specified type is not supported, then return the result of <u>creating a document for inline content that doesn't have a DOM <sup>p1051</sup></u> given *navigationParams*'s <u>navigable <sup>p1002</sup></u>, *navigationParams*'s <u>id <sup>p1002</sup></u>, and *navigationParams*'s <u>navigation timing type <sup>p1002</sup></u>.
- 4. Otherwise, the document's *type* is such that the resource will not affect *navigationParams*'s <u>navigable<sup>p1002</sup></u>, e.g., because the resource is to be handed to an external application or because it is an unknown type that will be processed <u>as a download<sup>p307</sup></u>. <u>Hand-off to external software<sup>p1013</sup></u> given *navigationParams*'s <u>response<sup>p1002</sup></u>, *navigationParams*'s <u>navigable<sup>p1002</sup></u>, *navigationParams*'s <u>final sandboxing flag set<sup>p1002</sup></u>, *sourceSnapshotParams*'s <u>has transient activation<sup>p1001</sup></u>, and *initiatorOrigin*.
- 5. Return null.

# 7.4.6 Applying the history step §p10

For both navigation and traversal, once we have an idea of where we want to head to in the session history, much of the work comes about in applying that notion to the <u>traversable navigable<sup>p979</sup></u> and the relevant <u>Document<sup>p128</sup></u>. For navigations, this work generally occurs toward the end of the process; for traversals, it is the beginning.

# 7.4.6.1 Updating the traversable $\,\S^{{\scriptscriptstyle p}{\scriptscriptstyle 10}}$

Ensuring a <u>traversable<sup>p979</sup></u> ends up at the right session history step is particularly complex, as it can involve coordinating across multiple <u>navigable<sup>p978</sup></u> descendants of the traversable, <u>populating<sup>p1018</sup></u> them in parallel, and then synchronizing back up to ensure everyone has the same view of the result. This is further complicated by the existence of synchronous same-document navigations being mixed together with cross-document navigations, and how web pages have come to have certain relative timing expectations.

A **changing navigable continuation state** is used to store information during the <u>apply the history step</u><sup>p1029</sup> algorithm, allowing parts of the algorithm to continue only after other parts have finished. It is a <u>struct</u> with:

### displayed document

A Document<sup>p128</sup>

### target entry

A session history entry p994

#### navigable

A navigable<sup>p978</sup>

### update only

A boolean

Although all updates to the <u>traversable navigable<sup>p979</sup></u> end up in the same <u>apply the history step<sup><math>p1029</sup></u> algorithm, each possible entry point comes along with some minor customizations:</u></sup></u></sup>

To **update for navigable creation/destruction** given a <u>traversable navigable <sup>p979</sup></u> traversable:

- 1. Let step be traversable's current session history step<sup>p979</sup>.
- 2. Return the result of applying the history step<sup>p1029</sup> step to traversable given false, null, null, null, and null.

To **apply the push/replace history step** given a non-negative integer *step* and a <u>history handling behavior<sup>p1003</sup></u> *historyHandling* to a <u>traversable navigable particular</u> *traversable*.

1. Return the result of <u>applying the history step<sup>p1029</sup></u> step to traversable given false, null, null, null, and historyHandling.

## Note

Apply the push/replace history step<sup>p1029</sup> never passes source snapshot params<sup>p1001</sup> or an initiator navigable<sup>p978</sup> to apply the history step<sup>p1029</sup>. This is because those checks are done earlier in the <u>navigation<sup>p1003</sup></u> algorithm.

## To **apply the reload history step** to a <u>traversable navigable</u><sup>p979</sup> traversable:

- 1. Let step be traversable's current session history step<sup>p979</sup>.
- 2. Return the result of applying the history step<sup>p1029</sup> step to traversable given true, null, null, null, and "reload<sup>p945</sup>".

### Note

Apply the reload history step<sup>p1029</sup> never passes source snapshot params<sup>p1001</sup> or an initiator navigable<sup>p978</sup> to apply the history step<sup>p1029</sup>. This is because reloading is always treated as if it were done by the navigable<sup>p978</sup> itself, even in cases like parent.location.reload().

To **apply the traverse history step** given a non-negative integer *step* to a <u>traversable navigable property</u> traversable, with <u>source</u> <u>snapshot params</u> sourceSnapshotParams, <u>navigable property</u> initiatorToCheck, and <u>user navigation involvement</u> userInvolvement:

 Return the result of <u>applying the history step<sup>p1029</sup></u> step to traversable given true, sourceSnapshotParams, initiatorToCheck, userInvolvement, and "<u>traverse<sup>p945</sup></u>".

## Now for the algorithm itself.

To **apply the history step** given a non-negative integer *step* to a <u>traversable navigable <sup>p979</sup></u> *traversable*, with boolean *checkForCancelation*, <u>source snapshot params <sup>p1001</sup></u>-or-null *sourceSnapshotParams*, <u>navigable <sup>p978</sup></u>-or-null *initiatorToCheck*, <u>user</u>

navigation involvement<sup>p1003</sup>-or-null userInvolvementForNavigateEvents, and NavigationType<sup>p944</sup>-or-null navigationType, perform the following steps. They return "initiator-disallowed", "canceled-by-beforeunload", "canceled-by-navigate", or "applied".

- 1. Assert: This is running within traversable's session history traversal queue<sup>p979</sup>.
- 2. Let *targetStep* be the result of getting the used step<sup>p1036</sup> given *traversable* and *step*.
- 3. If *initiatorToCheck* is not null, then:
  - 1. <u>Assert</u>: *sourceSnapshotParams* is not null.
  - For each navigable of get all navigables whose current session history entry will change or reload<sup>p1036</sup>: if initiatorToCheck is not allowed by sandboxing to navigate<sup>p1013</sup> navigable given sourceSnapshotParams, then return "initiator-disallowed".
- 4. Let *navigablesCrossingDocuments* be the result of <u>getting all navigables that might experience a cross-document</u> <u>traversal<sup>p1038</sup></u> given *traversable* and *targetStep*.
- 5. If *checkForCancelation* is true, and the result of <u>checking if unloading is canceled</u><sup>p1014</sup> given *navigablesCrossingDocuments*, *traversable*, *targetStep*, and *userInvolvementForNavigateEvents* is not "continue", then return that result.
- Let changingNavigables be the result of get all navigables whose current session history entry will change or reload<sup>p1036</sup> given traversable and targetStep.
- Let nonchangingNavigablesThatStillNeedUpdates be the result of getting all navigables that only need history object length/ index update<sup>p1037</sup> given traversable and targetStep.
- 8. For each navigable of changingNavigables:
  - 1. Let *targetEntry* be the result of getting the target history entry.<sup>p1037</sup> given *navigable* and *targetStep*.
  - 2. Set *navigable*'s <u>current session history entry</u><sup>p978</sup> to *targetEntry*.
  - 3. <u>Set the ongoing navigation ploi6</u> for navigable to "traversal".
- 9. Let *totalChangeJobs* be the <u>size</u> of *changingNavigables*.
- 10. Let completedChangeJobs be 0.
- 11. Let changingNavigableContinuations be an empty queue of changing navigable continuation states <sup>p1029</sup>.

### Note

This queue is used to split the operations on changingNavigables into two parts. Specifically, changingNavigableContinuations holds data for the <u>second part<sup>p1033</sup></u>.

12. For each navigable of changingNavigables, queue a global task <sup>p1106</sup> on the navigation and traversal task source <sup>p1115</sup> of navigable's active window <sup>p978</sup> to run the steps:

## Note

*This set of steps are split into two parts to allow synchronous navigations to be processed before documents unload. State is stored in* changingNavigableContinuations for the <u>second part<sup>p1033</sup></u>.

- 1. Let *displayedEntry* be *navigable*'s <u>active session history entry</u><sup>p978</sup>.
- 2. Let *targetEntry* be *navigable*'s <u>current session history entry</u><sup>p978</sup>.
- 3. Let *changingNavigableContinuation* be a <u>changing navigable continuation state<sup>p1029</sup></u> with:

displayed document
displayedEntry's document <sup>p994</sup>
target entry <sup>p1029</sup>
targetEntry
navigable <sup>p1029</sup>
navigable
update-only <sup>p1029</sup>
false

4. If displayedEntry is targetEntry and targetEntry's document state<sup>p994</sup>'s reload pending<sup>p996</sup> is false, then:

- 1. Set *changingNavigableContinuation*'s <u>update-only</u><sup>p1029</sup> to true.
- 2. <u>Enqueue</u> changingNavigableContinuation on changingNavigableContinuations.
- 3. Abort these steps.

This case occurs due to a <u>synchronous navigation  $p^{1011}$ </u> which already updated the <u>active session history</u> entry  $p^{p978}$ .

- 5. Switch on *navigationType*:

Assert: targetEntry's document state p994's reload pending p996 is true.

Assert: targetEntry's document state p994's ever populated p996 is true.

Assert: targetEntry's step<sup>p994</sup> is displayedEntry's step<sup>p994</sup> and targetEntry's document state<sup>p994</sup>'s ever populated<sup>p996</sup> is false.

⇔ "**push**<sup>p945</sup>"

Assert: targetEntry's step<sup>p994</sup> is displayedEntry's step<sup>p994</sup> + 1 and targetEntry's document state<sup>p994</sup>'s ever populated<sup>p996</sup> is false.

- 6. Let *oldOrigin* be *targetEntry*'s <u>document state<sup>p994</sup></u>'s <u>origin<sup>p995</sup></u>.
- 7. If all of the following are true:
  - navigable is not traversable;
  - targetEntry is not navigable's current session history entry<sup>p978</sup>; and
  - oldOrigin is the same<sup>p891</sup> as navigable's current session history entry<sup>p978</sup>'s document state<sup>p994</sup>'s origin<sup>p995</sup>,

then:

- 1. Assert: userInvolvementForNavigateEvents is not null.
- 2. Let navigation be navigable's active window p978's navigation API. p944
- 3. Fire a traverse navigate event <sup>p965</sup> at navigation given targetEntry and userInvolvementForNavigateEvents.
- 8. If targetEntry's document<sup>p994</sup> is null, or targetEntry's document state<sup>p994</sup>'s reload pending<sup>p996</sup> is true, then:
  - 1. Let *navTimingType* be "<u>back\_forward</u>" if *targetEntry*'s <u>document<sup>p994</sup></u> is null; otherwise "<u>reload</u>".
  - 2. Let *targetSnapshotParams* be the result of <u>snapshotting target snapshot params</u><sup>p1002</sup> given *navigable*.
  - 3. Let *potentiallyTargetSpecificSourceSnapshotParams* be *sourceSnapshotParams*.
  - If potentiallyTargetSpecificSourceSnapshotParams is null, then set it to the result of <u>snapshotting source</u> <u>snapshot params<sup>p1001</sup></u> given navigable's <u>active document<sup>p978</sup></u>.

#### Note

In this case there is no clear source of the traversal/reload. We treat this situation as if navigable navigated itself, but note that some properties of targetEntry's original initiator are preserved in targetEntry's <u>document state</u><sup>p994</sup>, such as the <u>initiator origin</u><sup>p995</sup> and <u>referrer</u><sup>p995</sup>, which will appropriately influence the navigation.

- 5. Set *targetEntry*'s <u>document state <sup>p994</sup></u>'s <u>reload pending <sup>p996</sup></u> to false.
- 6. Let *allowPOST* be *targetEntry*'s <u>document state</u><sup>p994</sup>'s <u>reload pending</u><sup>p996</sup>.
- 7. In parallel<sup>p43</sup>, attempt to populate the history entry's document<sup>p1018</sup> for targetEntry, given navigable,

potentiallyTargetSpecificSourceSnapshotParams, targetSnapshotParams, with <u>allowPOST<sup>p1018</sup></u> set to allowPOST and <u>completionSteps<sup>p1018</sup></u> set to <u>queue a global task<sup>p1106</sup></u> on the <u>navigation and traversal task</u> <u>source<sup>p1115</sup></u> given navigable's <u>active window<sup>p978</sup></u> to run afterDocumentPopulated.

Otherwise, run afterDocumentPopulated immediately<sup>p43</sup>.

In both cases, let *afterDocumentPopulated* be the following steps:

1. If *targetEntry*'s <u>document<sup>p994</sup></u> is null, then set *changingNavigableContinuation*'s <u>update-only<sup>p1029</sup></u> to true.

# Note

This means we tried to populate the document, but were unable to do so, e.g. because of the server returning a 204.

## Note

These kinds of failed navigations or traversals will not be signaled to the <u>navigation API<sup>p940</sup></u> (e.g., through the promises of any <u>navigation API method tracker<sup>p955</sup></u>, or the <u>navigateerror<sup>p1452</sup></u> event). Doing so would leak information about the timing of responses from other origins, in the cross-origin case, and providing different results in the cross-origin vs. same-origin cases was deemed too confusing.

However, implementations could use this opportunity to clear any promise handlers for the navigation.transition.finished<sup>p960</sup> promise, as they are guaranteed at this point to never run. And, they might wish to report a warning to the console if any part of the navigation API initiated these navigations, to make it clear to the web developer why their promises will never settle and events will never fire.

 If targetEntry's document<sup>p994</sup>'s origin is not oldOrigin, then set targetEntry's classic history API state<sup>p994</sup> to StructuredSerializeForStorage<sup>p121</sup>(null).

### Note

This clears history state when the origin changed vs a previous load of targetEntry without a redirect occuring. This can happen due to a change in CSP sandbox headers.

- 3. If all of the following are true:
  - navigable's parent<sup>p978</sup> is null;
  - targetEntry's document<sup>p994</sup>'s browsing context<sup>p988</sup> is not an auxiliary browsing context<sup>p987</sup> whose opener browsing context<sup>p987</sup> is non-null; and
  - *targetEntry*'s <u>document<sup>p994</sup></u>'s <u>origin</u> is not *oldOrigin*,

then set *targetEntry*'s <u>document state<sup>p994</sup></u>'s <u>navigable target name<sup>p996</sup></u> to the empty string.

4. Enqueue changingNavigableContinuation on changingNavigableContinuations.

## Note

The rest of this job <u>runs later  $p^{1033}$ </u> in this algorithm.

- 13. Let *navigablesThatMustWaitBeforeHandlingSyncNavigation* be an empty set.
- 14. While completedChangeJobs does not equal totalChangeJobs:
  - 1. If *traversable*'s <u>running nested apply history step</u><sup>p979</sup> is false, then:
    - While traversable's session history traversal queue<sup>p979</sup>'s algorithm set<sup>p997</sup> contains one or more synchronous navigation steps<sup>p997</sup> with a target navigable<sup>p997</sup> not contained in navigablesThatMustWaitBeforeHandlingSyncNavigation:
      - Let steps be the first item in traversable's session history traversal queue<sup>p979</sup>'s algorithm set<sup>p997</sup> that is synchronous navigation steps<sup>p997</sup> with a target navigable<sup>p997</sup> not contained in navigablesThatMustWaitBeforeHandlingSyncNavigation.
      - 2. <u>Remove</u> steps from traversable's <u>session history traversal queue<sup>p979</sup></u>'s <u>algorithm set<sup>p997</sup></u>.

- 3. Set *traversable*'s <u>running nested apply history step<sup>p979</sup></u> to true.
- 4. Run steps.
- 5. Set *traversable*'s <u>running nested apply history step</u><sup>p979</sup> to false.

Synchronous navigations that are intended to take place before this traversal jump the queue at this point, so they can be added to the correct place in traversable's <u>session history entries</u><sup>p979</sup> before this traversal potentially unloads their document. <u>More details can be found here</u><sup>p997</sup>.

- 2. Let changingNavigableContinuation be the result of dequeuing from changingNavigableContinuations.
- 3. If *changingNavigableContinuation* is nothing, then <u>continue</u>.
- 4. Let displayedDocument be changingNavigableContinuation's displayed document<sup>p1029</sup>.
- 5. Let *targetEntry* be *changingNavigableContinuation*'s <u>target entry</u><sup>p1029</sup>.
- 6. Let navigable be changingNavigableContinuation's navigable<sup>p1029</sup>.
- Let (scriptHistoryLength, scriptHistoryIndex) be the result of <u>getting the history object length and index<sup>p1036</sup></u> given traversable and targetStep.

#### Note

These values might have changed since they were last calculated.

8. <u>Append</u> navigable to navigablesThatMustWaitBeforeHandlingSyncNavigation.

### Note

Once a navigable has reached this point in traversal, additionally queued synchronous navigation steps are likely to be intended to occur after this traversal rather than before it, so they no longer jump the queue. More details can be found here  $p^{997}$ .

- 9. Let *entriesForNavigationAPI* be the result of <u>getting session history entries for the navigation API<sup>p999</sup></u> given *navigable* and *targetStep*.
- 10. If *changingNavigableContinuation*'s <u>update-only</u><sup>p1029</sup> is true, or *targetEntry*'s <u>document</u><sup>p994</sup> is *displayedDocument*, then:

## Note

This is a same-document navigation: we proceed without unloading.

1. <u>Set the ongoing navigation ploid</u> for *navigable* to null.

#### Note

This allows new <u>navigations<sup>p1003</sup></u> of navigable to start, whereas during the traversal they were blocked.

 Queue a global task<sup>p1106</sup> on the navigation and traversal task source<sup>p1115</sup> given navigable's active window<sup>p978</sup> to perform afterPotentialUnloads.

## 11. Otherwise:

- 1. Assert: navigationType is not null.
- 2. <u>Deactivate<sup>p1034</sup></u> displayedDocument, given userNavigationInvolvement, targetEntry, navigationType, and afterPotentialUnloads.
- 12. In both cases, let *afterPotentialUnloads* be the following steps:
  - 1. If changingNavigableContinuation's <u>update-only<sup>p1029</sup></u> is false, then <u>activate history entry<sup>p1036</sup></u> targetEntry for navigable.
  - Let updateDocument be an algorithm step which performs <u>update document for history step</u> <u>application<sup>p1038</sup></u> given targetEntry's <u>document<sup>p994</sup></u>, targetEntry, changingNavigableContinuation's <u>update-</u>

only<sup>p1029</sup>, scriptHistoryLength, scriptHistoryIndex, navigationType, entriesForNavigationAPI, and displayedEntry.

- 3. If *targetEntry*'s <u>document</u><sup>p994</sup> is equal to *displayedDocument*, then perform *updateDocument*.
- Otherwise, <u>queue a global task<sup>p1106</sup></u> on the <u>navigation and traversal task source<sup>p1115</sup></u> given *targetEntry*'s <u>document<sup>p994</sup>'s relevant global object<sup>p1071</sup></u> to perform *updateDocument*.
- 5. Increment *completedChangeJobs*.
- 15. Let totalNonchangingJobs be the size of nonchangingNavigablesThatStillNeedUpdates.

## Note

This step onwards deliberately waits for all the previous operations to complete, as they include <u>processing synchronous</u> <u>navigations</u><sup>p1032</sup> which will also post tasks to update history length and index.

- 16. Let completedNonchangingJobs be 0.
- 17. Let (*scriptHistoryLength*, *scriptHistoryIndex*) be the result of <u>getting the history object length and index<sup>p1036</sup></u> given *traversable* and *targetStep*.
- 18. For each navigable of nonchangingNavigablesThatStillNeedUpdates, queue a global task<sup>p1106</sup> on the navigation and traversal task source<sup>p1115</sup> given navigable's active window<sup>p978</sup> to run the steps:
  - 1. Let *document* be *navigable*'s <u>active document<sup>p978</sup></u>.
  - 2. Set *document*'s <u>history object<sup>p937</sup></u>'s <u>index<sup>p937</sup></u> to *scriptHistoryIndex*.
  - 3. Set *document*'s <u>history object<sup>p937</sup></u>'s <u>length<sup>p937</sup></u> to *scriptHistoryLength*.
  - 4. Increment completedNonchangingJobs.
- 19. Wait for completedNonchangingJobs to equal totalNonchangingJobs.
- 20. Set *traversable*'s <u>current session history step<sup>p979</sup></u> to*targetStep*.</u></sup>
- 21. Return "applied".

To **deactivate a document for a cross-document navigation** given a  $\underline{\text{Document}}^{p128}$  displayedDocument, a <u>user navigation</u> involvement<sup>p1003</sup> userNavigationInvolvement, a <u>session history entry</u><sup>p994</sup> targetEntry, a <u>NavigationType</u><sup>p944</sup> navigationType, and afterPotentialUnloads, which is an algorithm that receives no arguments:

- 1. Let *navigable* be *displayedDocument*'s <u>node navigable<sup>p979</sup></u>.
- 2. Let *potentiallyTriggerViewTransition* be false.
- 3. Let *isBrowserUINavigation* be true if *userNavigationInvolvement* is "browser UI<sup>p1003</sup>"; otherwise false.
- 4. Set *potentiallyTriggerViewTransition* to the result of calling <u>can navigation trigger a cross-document view-transition?</u> given *displayedDocument*, *targetEntry*'s <u>document</u><sup>p994</sup>, *navigationType*, and *isBrowserUINavigation*.
- 5. If *potentiallyTriggerViewTransition* is false, then:
  - 1. Let *firePageSwapBeforeUnload* be the following step:
    - 1. <u>Fire the pageswap event<sup>p1035</sup></u> given *displayedDocument*, *targetEntry*, *navigationType*, and null.
  - 2. <u>Set the ongoing navigation p1016</u> for *navigable* to null.

Note

This allows new <u>navigations<sup>p1003</sup></u> of navigable to start, whereas during the traversal they were blocked.

- 3. <u>Unload a document and its descendants<sup>p1053</sup></u> given *displayedDocument*, *targetEntry*'s <u>document<sup>p994</sup></u>, *afterPotentialUnloads*, and *firePageSwapBeforeUnload*.
- 6. Otherwise, <u>queue a global task plilo</u> on the <u>navigation and traversal task source plilo</u> given <u>navigable</u>'s <u>active window prove</u> to run the steps:
  - 1. Let proceedWithNavigationAfterViewTransitionCapture be the following step:

- 1. Append the following session history traversal steps<sup>p997</sup> to navigable's traversable navigable<sup>p979</sup>:
  - 1. <u>Set the ongoing navigation ploi6</u> for *navigable* to null.

This allows new <u>navigations<sup>p1003</sup></u> of navigable to start, whereas during the traversal they were blocked.

- Unload a document and its descendants<sup>p1053</sup> given displayedDocument, targetEntry's document<sup>p994</sup>, and afterPotentialUnloads.
- 2. Let viewTransition be the result of <u>setting up a cross-document view-transition</u> given displayedDocument, targetEntry's <u>document<sup>p994</sup></u>, navigationType, and proceedWithNavigationAfterViewTransitionCapture.
- 3. <u>Fire the pageswap event<sup>p1035</sup></u> given *displayedDocument*, *targetEntry*, *navigationType*, and *viewTransition*.
- 4. If viewTransition is null, then run proceedWithNavigationAfterViewTransitionCapture.

# Note

In the case where a view transition started, the view transitions algorithms are responsible for calling proceedWithNavigationAfterViewTransitionCapture.

To **fire the pageswap event** given a <u>Document<sup>p128</sup></u> displayedDocument, a <u>session history entry<sup>p994</sup></u> targetEntry, a <u>NavigationType<sup>p944</sup></u> navigationType, and a <u>ViewTransition</u>-or-null viewTransition:

- 1. Assert: this is running as part of a task<sup>p105</sup> queued on *displayedDocument*'s relevant agent<sup>p1061</sup>'s event loop<sup>p1104</sup>.
- 2. Let navigation be displayedDocument's relevant global object<sup>p1071</sup>'s navigation API<sup>p944</sup>.
- 3. Let activation be null.
- 4. If all of the following are true:
  - targetEntry's document<sup>p994</sup>'s origin is same origin<sup>p891</sup> with displayedDocument's origin; and
  - targetEntry's document<sup>p994</sup>'s was created via cross-origin redirects<sup>p132</sup> is false, or targetEntry's document<sup>p994</sup>'s latest entry<sup>p996</sup> is not null,

#### then:

- 1. Let *destinationEntry* be determined by switching on *navigationType*:

The <u>current entry</u><sup>p944</sup> of *navigation* 

The <u>NavigationHistoryEntry<sup>p947</sup></u> in *navigation*'s <u>entry list<sup>p944</sup></u> whose <u>session history entry<sup>p948</sup></u> is *targetEntry* 

- ⇔ "<mark>push</mark><sup>p945</sup>"

A new NavigationHistoryEntry<sup>p947</sup> in displayedDocument's relevant realm<sup>p1071</sup> with its session history entry<sup>p948</sup> set to targetEntry.

2. Set activation to a <u>new NavigationActivation<sup>p960</sup></u> created in *displayedDocument*'s <u>relevant realm<sup>p1071</sup></u>, with

### old entry<sup>p960</sup>

the <u>current entry <sup>p944</sup></u> of navigation <u>new entry <sup>p960</sup></u> destinationEntry <u>navigation type <sup>p960</sup></u> navigationType

### Note

This means that a cross-origin redirect during a navigation would result in a null  $activation^{p973}$  in the old document's <u>PageSwapEvent<sup>p973</sup></u>, unless the new document is being restored from <u>bfcache<sup>p995</sup></u>. 5. Fire an event named pageswap<sup>p1452</sup> at *displayedDocument*'s relevant global object<sup>p1071</sup>, using PageSwapEvent<sup>p973</sup> with its activation<sup>p973</sup> set to *activation*, and its <u>viewTransition<sup>p973</sup></u> set to *viewTransition*.

To **activate history entry** <u>session history entry</u> <sup>p994</sup> *entry* for <u>navigable</u> <sup>p978</sup> *navigable*:

- 1. Save persisted state<sup>p1043</sup> to the navigable<sup>p978</sup>'s active session history entry<sup>p978</sup>.
- 2. Let *newDocument* be *entry*'s <u>document</u><sup>p994</sup>.
- Assert: newDocument's is initial about:blank<sup>p129</sup> is false, i.e., we never traverse back to the initial about:blank<sup>p129</sup> Document<sup>p128</sup> because it always gets replaced<sup>p1004</sup> when we navigate away from it.
- 4. Set *navigable*'s <u>active session history entry</u><sup>p978</sup> to *entry*.
- 5. <u>Make active p1040</u> newDocument.

To **get the used step** given a <u>traversable navigable properties</u> traversable, and a non-negative integer step, perform the following steps. They return a non-negative integer.

- 1. Let *steps* be the result of <u>getting all used history steps</u><sup>p1000</sup> within *traversable*.
- 2. Return the greatest item in *steps* that is less than or equal to *step*.

### Note

This caters for situations where there's no session history entry  $p^{p994}$  with step  $p^{p994}$  step, due to the removal of a navigable  $p^{p978}$ .

To **get the history object length and index** given a <u>traversable navigable<sup>p979</sup></u> *traversable*, and a non-negative integer *step*, perform the following steps. They return a <u>tuple</u> of two non-negative integers.

- 1. Let *steps* be the result of <u>getting all used history steps</u><sup>p1000</sup> within *traversable*.
- 2. Let *scriptHistoryLength* be the <u>size</u> of *steps*.
- 3. Assert: steps contains step.

## Note

It is assumed that step has been adjusted by getting the used step<sup>p1036</sup>.

- 4. Let *scriptHistoryIndex* be the index of *step* in *steps*.
- 5. Return (*scriptHistoryLength*, *scriptHistoryIndex*).

To get all navigables whose current session history entry will change or reload given a traversable navigable  $p^{p79}$  traversable, and a non-negative integer targetStep, perform the following steps. They return a list of navigables  $p^{978}$ .

- 1. Let *results* be an empty list.
- 2. Let navigablesToCheck be « traversable ».

## Note

This list is extended in the loop below.

- 3. For each navigable of navigablesToCheck:
  - 1. Let *targetEntry* be the result of <u>getting the target history entry</u><sup>p1037</sup> given *navigable* and *targetStep*.
  - If targetEntry is not navigable's current session history entry.<sup>p978</sup> or targetEntry's document state.<sup>p994</sup>'s reload pending.<sup>p996</sup> is true, then append navigable to results.
  - 3. If targetEntry's document<sup>p994</sup> is navigable's document<sup>p978</sup>, and targetEntry's document state<sup>p994</sup>'s reload pending<sup>p996</sup> is false, then extend navigablesToCheck with the child navigables<sup>p981</sup> of navigable.

## Note

Adding <u>child navigables<sup>p981</sup></u> to navigablesToCheck means those navigables will also be checked by this loop. <u>Child navigables<sup>p981</sup></u> are only checked if the navigable's <u>active document<sup>p978</sup></u> will not change as part of this traversal.

4. Return *results*.

To **get all navigables that only need history object length/index update** given a <u>traversable navigable<sup>p979</sup></u> *traversable*, and a non-negative integer *targetStep*, perform the following steps. They return a <u>list</u> of <u>navigables<sup>p978</sup></u>.

### Note

Other <u>navigables<sup>p978</sup></u> might not be impacted by the traversal. For example, if the response is a 204, the currently active document will remain. Additionally, going 'back' after a 204 will change the <u>current session history entry<sup>p978</sup></u>, but the <u>active session history</u> <u>entry<sup>p978</sup></u> will already be correct.

- 1. Let *results* be an empty list.
- 2. Let navigablesToCheck be « traversable ».



This list is extended in the loop below.

- 3. For each navigable of navigablesToCheck:
  - 1. Let *targetEntry* be the result of getting the target history entry<sup>p1037</sup> given navigable and targetStep.
  - 2. If *targetEntry* is *navigable*'s <u>current session history entry</u><sup>p978</sup> and *targetEntry*'s <u>document state</u><sup>p994</sup>'s <u>reload</u> <u>pending</u><sup>p996</sup> is false, then:
    - 1. Append navigable to results.
    - 2. Extend navigablesToCheck with navigable's child navigables<sup>p981</sup>.

#### Note

Adding <u>child navigables<sup>p981</sup></u> to navigablesToCheck means those navigables will also be checked by this loop. <u>child navigables<sup>p981</sup></u> are only checked if the navigable's <u>active document<sup>p978</sup></u> will not change as part of this traversal.

4. Return results.

To **get the target history entry** given a <u>navigable<sup>p978</sup></u> navigable, and a non-negative integer *step*, perform the following steps. They return a <u>session history entry<sup>p994</sup></u>.

- 1. Let *entries* be the result of <u>getting session history entries</u><sup>p999</sup> for *navigable*.
- 2. Return the item in entries that has the greatest step<sup>p994</sup> less than or equal to step.

#### Example

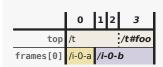
To see why getting the target history entry p1037 returns the entry with the greatest step p994 less than or equal to the input step, consider the following Jake diagram p982:

	0	12	3
top	/t		/t#foo
frames[0]	/i-0-a	/i-0-b	)

For the input step 1, the target history entry for the top navigable is the /t entry, whose  $\underline{step}^{p994}$  is 0, while the target history entry for the frames[0] navigable is the /i-0-b entry, whose  $\underline{step}^{p994}$  is 1:

	0	12	3
top	/t		/t#foo
frames[0]	/i-0-a	/ <b>i-0-</b>	b

Similarly, given the input step 3 we get the top entry whose  $step^{p994}$  is 3, and the frames [0] entry whose  $step^{p994}$  is 1:



To **get all navigables that might experience a cross-document traversal** given a <u>traversable navigable<sup>p979</sup></u> traversable, and a non-negative integer targetStep, perform the following steps. They return a <u>list</u> of <u>navigables<sup>p978</sup></u>.

# Note

From traversable's <u>session history traversal queue<sup>p979</sup></u>'s perspective, these documents are candidates for going cross-document during the traversal described by targetStep. They will not experience a cross-document traversal if the status code for their target document is HTTP 204 No Content.

Note that if a given <u>navigable<sup>p978</sup></u> might experience a cross-document traversal, this algorithm will return <u>navigable<sup>p978</sup></u> but not its <u>child navigables<sup>p981</sup></u>. Those would end up <u>unloaded<sup>p1052</sup></u>, not traversed.

- 1. Let *results* be an empty list.
- 2. Let navigablesToCheck be « traversable ».

## Note

This list is extended in the loop below.

- 3. For each navigable of navigablesToCheck:
  - 1. Let *targetEntry* be the result of getting the target history entry<sup>p1037</sup> given navigable and targetStep.
  - If targetEntry's document<sup>p994</sup> is not navigable's document<sup>p978</sup> or targetEntry's document state<sup>p994</sup>'s reload pending<sup>p996</sup> is true, then append navigable to results.

## Note

Although navigable's <u>active history entry<sup>p978</sup></u> can change synchronously, the new entry will always have the same <u>Document<sup>p128</sup></u>, so accessing navigable's <u>document<sup>p978</sup></u> is reliable.

3. Otherwise, extend navigablesToCheck with navigable's child navigables<sup>p981</sup>.

### Note

Adding <u>child navigables<sup>p981</sup></u> to navigablesToCheck means those navigables will also be checked by this loop. <u>Child navigables<sup>p981</sup></u> are only checked if the navigable's <u>active document<sup>p978</sup></u> will not change as part of this traversal.

4. Return results.

## 7.4.6.2 Updating the document $\S^{p10}$

To **update document for history step application** given a <u>Document<sup>p128</sup></u> *document*, a <u>session history entry</u>, a boolean *doNotReactivate*, integers *scriptHistoryLength* and *scriptHistoryIndex*, <u>NavigationType</u>, an optional <u>list</u> of <u>session history entries</u>, *an optionAPI*, and an optional <u>session history entry</u>, *p994 previousEntryForActivation*:

- 1. Let *documentIsNew* be true if *document*'s <u>latest entry</u><sup>p996</sup> is null; otherwise false.
- 2. Let *documentsEntryChanged* be true if *document*'s <u>latest entry</u><sup>p996</sup> is not *entry*; otherwise false.
- 3. Set *document*'s <u>history object<sup>p937</sup></u>'s <u>index<sup>p937</sup></u> to *scriptHistoryIndex*.
- 4. Set *document*'s <u>history object<sup>p937</sup></u>'s <u>length<sup>p937</sup></u> to *scriptHistoryLength*.
- 5. Let navigation be history's relevant global object<sup>p1071</sup>'s navigation API<sup>p944</sup>.
- 6. If *documentsEntryChanged* is true, then:

- 1. Let *oldURL* be *document*'s <u>latest entry</u><sup>p996</sup>'s <u>URL</u><sup>p994</sup>.
- 2. Set *document*'s <u>latest entry</u><sup>p996</sup> to *entry*.
- 3. <u>Restore the history object state p1040</u> given *document* and *entry*.
- 4. If *documentIsNew* is false, then:
  - 1. <u>Assert</u>: *navigationType* is not null.
  - 2. <u>Update the navigation API entries for a same-document navigation<sup>p946</sup></u> given *navigation*, *entry*, and *navigationType*.
  - 3. Fire an event named popstate<sup>p1452</sup> at document's relevant global object<sup>p1071</sup>, using PopStateEvent<sup>p972</sup>, with the state<sup>p972</sup> attribute initialized to document's history object<sup>p937</sup>'s state<sup>p937</sup> and hasUAVisualTransition<sup>p972</sup> initialized to true if a visual transition, to display a cached rendered state of the latest entry<sup>p996</sup>, was done by the user agent.
  - 4. <u>Restore persisted state p1043</u> given *entry*.
  - 5. If oldURL's fragment is not equal to entry's URL<sup>p994</sup>'s fragment, then queue a global task<sup>p1106</sup> on the DOM manipulation task source<sup>p1115</sup> given document's relevant global object<sup>p1071</sup> to fire an event named hashchange<sup>p1451</sup> at document's relevant global object<sup>p1071</sup>, using HashChangeEvent<sup>p972</sup>, with the oldURL<sup>p973</sup> attribute initialized to the serialization of oldURL and the newURL<sup>p973</sup> attribute initialized to the serialization of oldURL and the newURL<sup>p973</sup>.

## 5. Otherwise:

- 1. Assert: entriesForNavigationAPI is given.
- 2. <u>Restore persisted state<sup>p1043</sup></u> given *entry*.
- 3. Initialize the navigation API entries for a new document<sup>p945</sup> given navigation, entriesForNavigationAPI, and entry.

## 7. If all the following are true:

- previousEntryForActivation is given;
- navigationType is non-null; and
- navigationType is "<u>reload <sup>p945</sup></u>" or previousEntryForActivation's <u>document <sup>p994</sup></u> is not document

## then:

- If navigation's <u>activation<sup>p960</sup></u> is null, then set navigation's <u>activation<sup>p960</sup></u> to a new <u>NavigationActivation<sup>p960</sup></u> object in navigation's <u>relevant realm<sup>p1071</sup></u>.
- 2. Let *previousEntryIndex* be the result of <u>getting the navigation API entry index</u><sup>p944</sup> of *previousEntryForActivation* within *navigation*.
- If previousEntryIndex is non-negative, then set activation's <u>old entry <sup>p960</sup></u> to navigation's <u>entry</u> <u>list <sup>p944</sup>[previousEntryIndex]</u>.
- 4. Otherwise, if all the following are true:
  - navigationType is "replace<sup>p945</sup>";
  - previousEntryForActivation's document state<sup>p994</sup>'s origin<sup>p995</sup> is same origin<sup>p891</sup> with document's origin; and
  - previousEntryForActivation's document<sup>p994</sup>'s initial about:blank<sup>p129</sup> is false,

then set *activation*'s <u>old entry</u><sup>p960</sup> to a new <u>NavigationHistoryEntry</u><sup>p947</sup> in *navigation*'s <u>relevant realm</u><sup>p1071</sup>, whose <u>session history entry</u><sup>p948</sup> is *previousEntryForActivation*.

- 5. Set activation's <u>new entry <sup>p960</sup></u> to navigation's <u>current entry <sup>p944</sup></u>.
- 6. Set *activation*'s <u>navigation type</u><sup>p960</sup> to *navigationType*.
- 8. If *documentIsNew* is true, then:

- 1. <u>Try to scroll to the fragment<sup>p1041</sup></u> for *document*.
- 2. At this point scripts may run for the newly-created document document.
- 9. Otherwise, if *documentsEntryChanged* is false and *doNotReactivate* is false, then:
  - 1. Assert: entriesForNavigationAPI is given.
  - 2. <u>Reactivate <sup>p1040</sup></u> document given entry and entriesForNavigationAPI.

documentsEntryChanged can be false for one of two reasons: either we are restoring from <u>bfcache<sup>p995</sup></u>, or we are asynchronously finishing up a synchronous navigation which already synchronously set document's <u>latest entry<sup>p996</sup></u>. The doNotReactivate argument distinguishes between these two cases.

To **restore the history object state** given <u>Document</u><sup>p128</sup> document and <u>session history entry</u><sup>p994</sup> entry:

- 1. Let *targetRealm* be *document*'s <u>relevant realm</u><sup>p1071</sup>.
- Let state be <u>StructuredDeserialize<sup>p121</sup>(entry's classic history API state<sup>p994</sup>, targetRealm</u>). If this throws an exception, catch it and let state be null.
- 3. Set *document*'s <u>history object<sup>p937</sup></u>'s <u>state<sup>p937</sup></u> to *state*.

## To **make active** a **Document**<sup>p128</sup> document:

- 1. Let window be document's relevant global object<sup>p1071</sup>.
- Set document's browsing context<sup>p988</sup>'s WindowProxy<sup>p925</sup>'s [[Window]]<sup>p925</sup> internal slot value to window.
- 3. Set document's visibility state<sup>p820</sup> to document's node navigable<sup>p979</sup>'s traversable navigable<sup>p979</sup>'s system visibility state<sup>p979</sup>.
- Queue a new <u>VisibilityStateEntry<sup>p821</sup></u> whose <u>visibility state<sup>p821</sup></u> is *document*'s <u>visibility state<sup>p820</sup></u> and whose <u>timestamp<sup>p821</sup></u> is zero.
- 5. Set window's relevant settings object<sup>p1071</sup>'s execution ready flag<sup>p1064</sup>.

To **reactivate** a <u>Document</u><sup>p128</sup> document given a <u>session history entry</u><sup>p994</sup> reactivatedEntry and a list of <u>session history entries</u><sup>p994</sup> entriesForNavigationAPI:

### Note

This algorithm updates document after it has come out of <u>bfcache<sup>p995</sup></u>, i.e., after it has been made <u>fully active<sup>p992</sup></u> again. Other specifications that want to watch for this change to the <u>fully active<sup>p992</sup></u> state are encouraged to add steps into this algorithm, so that the ordering of events that happen in effect of the change is clear.

- For each formControl of form controls in document with an <u>autofill field name<sup>p606</sup></u> of "<u>off<sup>p601</sup></u>", invoke the <u>reset algorithm<sup>p632</sup></u> for formControl.
- 2. If document's suspended timer handles p1052 is not empty:
  - 1. Assert: document's suspension time<sup>p1052</sup> is not zero.
  - Let suspendDuration be the current high resolution time minus document's suspension time<sup>p1052</sup>.
  - 3. Let activeTimers be document's relevant global object<sup>p1071</sup>'s map of active timers<sup>p1143</sup>.
  - For each handle in document's suspended timer handles p1052, if activeTimers[handle] exists, then increase activeTimers[handle] by suspendDuration.
- Update the navigation API entries for reactivation<sup>p945</sup> given document's relevant global object<sup>p1071</sup>'s navigation API<sup>p944</sup>, entriesForNavigationAPI, and reactivatedEntry.
- 4. If *document*'s <u>current document readiness<sup>p132</sup></u> is "complete", and *document*'s <u>page showing<sup>p1052</sup></u> flag is false, then:
  - 1. Set *document*'s <u>page showing <sup>p1052</sup></u> flag to true.
  - 2. Set *document*'s has been revealed <sup>p1042</sup> to false.

- 3. Update the visibility state <sup>p820</sup> of *document* to "visible".
- 4. Fire a page transition event<sup>p974</sup> named pageshow<sup>p1452</sup> at *document*'s relevant global object<sup>p1071</sup> with true.

To **try to scroll to the fragment** for a <u>Document</u><sup>p128</sup> *document*, perform the following steps in <u>parallel</u><sup>p43</sup>:

- 1. Wait for an <u>implementation-defined</u> amount of time. (This is intended to allow the user agent to optimize the user experience in the face of performance concerns.)
- Queue a global task<sup>p1106</sup> on the navigation and traversal task source<sup>p1115</sup> given *document*'s relevant global object<sup>p1071</sup> to run these steps:
  - 1. If *document* has no parser, or its parser has <u>stopped parsing <sup>p1339</sup></u>, or the user agent has reason to believe the user is no longer interested in scrolling to the <u>fragment</u>, then abort these steps.
  - 2. <u>Scroll to the fragment<sup>p1042</sup></u> given *document*.
  - 3. If *document*'s <u>indicated part<sup>p1043</sup></u> is still null, then <u>try to scroll to the fragment<sup>p1041</sup></u> for *document*.

To **make document unsalvageable**, given a <u>Document<sup>p128</sup></u> document and a string reason:

- 1. Let *details* be a new <u>not restored reason details<sup>p976</sup></u> whose <u>reason<sup>p976</sup></u> is *reason*.
- 2. Append details to document's bfcache blocking details<sup>p130</sup>.
- 3. Set *document*'s <u>salvageable<sup>p1052</sup></u> state to false.

To **build not restored reasons for document state** given **Document**<sup>p128</sup> *document*:

- 1. Let *notRestoredReasonsForDocument* be a new <u>not restored reasons</u><sup>p977</sup>.
- 2. Set notRestoredReasonsForDocument's URL<sup>p977</sup> to document's URL.
- 3. If *document*'s <u>node navigable<sup>p979</sup>'s container<sup>p981</sup></u> is an <u>iframe<sup>p387</sup></u> element, then:
  - Set notRestoredReasonsForDocument's src<sup>p977</sup> to the value of document's node navigable<sup>p979</sup>'s container<sup>p981</sup>'s src<sup>p388</sup> attribute.
  - Set notRestoredReasonsForDocument's id<sup>p977</sup> to the value of document's node navigable<sup>p979</sup>'s container<sup>p981</sup>'s id<sup>p152</sup> attribute.
  - Set notRestoredReasonsForDocument's name<sup>p977</sup> to the value of document's node navigable<sup>p979</sup>'s container<sup>p981</sup>'s name<sup>p392</sup> attribute.
- 4. Set notRestoredReasonsForDocument's reasons  $p^{977}$  to a clone of document's bfcache blocking details  $p^{130}$ .
- 5. For each navigable of document's document-tree child navigables<sup>p984</sup>:
  - 1. Let *childDocument* be *navigable*'s <u>active document</u><sup>p978</sup>.
  - 2. <u>Build not restored reasons for document state plut</u> given childDocument.
  - 3. <u>Append</u> childDocument's not restored reasons<sup>p977</sup> to notRestoredReasonsForDocument's children<sup>p977</sup>.
- Set document's node navigable<sup>p979</sup>'s active session history entry<sup>p978</sup>'s document state<sup>p994</sup>'s not restored reasons<sup>p996</sup> to notRestoredReasonsForDocument.

To **build not restored reasons for a top-level traversable and its descendants** given top-level traversable *topLevelTraversable*:

- 1. <u>Build not restored reasons for document state<sup>p1041</sup></u> given *topLevelTraversable*'s <u>active document<sup>p978</sup></u>.
- 2. Let *crossOriginDescendants* be an empty list.
- 3. For each childNavigable of topLevelTraversable's active document<sup>p978</sup>'s descendant navigables<sup>p983</sup>:
  - 1. If *childNavigable*'s <u>active document<sup>p978</sup></u>'s <u>origin</u> is not <u>same origin<sup>p891</sup></u> with *topLevelTraversable*'s <u>active</u> <u>document<sup>p978</sup></u>'s <u>origin</u>, then <u>append</u> *childNavigable* to *crossOriginDescendants*.
- 4. Let crossOriginDescendantsPreventsBfcache be false.

- 5. For each crossOriginNavigable of crossOriginDescendants:
  - Let reasonsForCrossOriginChild be crossOriginNavigable's <u>active document <sup>p978</sup></u>'s <u>document state <sup>p995</sup></u>'s <u>not restored</u> reasons <sup>p996</sup>.
  - 2. If *reasonsForCrossOriginChild*'s <u>reasons<sup>p977</sup></u> is not empty, set *crossOriginDescendantsPreventsBfcache* to true.
  - 3. Set *reasonsForCrossOriginChild*'s <u>URL<sup>p977</sup></u> to null.
  - 4. Set *reasonsForCrossOriginChild*'s <u>reasons</u><sup>p977</sup> to null.
  - 5. Set *reasonsForCrossOriginChild*'s <u>children<sup>p977</sup></u> to null.
- 6. If *crossOriginDescendantsPreventsBfcache* is true, <u>make document unsalvageable<sup>p1041</sup></u> given *topLevelTraversable*'s <u>active</u> <u>document<sup>p978</sup></u> and "<u>masked<sup>p976</sup></u>".

## 7.4.6.3 Revealing the document $\delta^{p10}$

A <u>Document<sup>p128</sup></u> has a boolean **has been revealed**, initially false. It is used to ensure that the <u>pagereveal<sup>p1452</sup></u> event is fired once for each activation of the <u>Document<sup>p128</sup></u> (once when it's rendered initially, and once for each <u>reactivation<sup>p1040</sup></u>).

To **reveal** a <u>Document</u><sup>p128</sup> *document*:

- 1. If *document*'s has been revealed <sup>p1042</sup> is true, then return.
- 2. Set *document*'s has been revealed <sup>p1042</sup> to true.
- 3. Let transition be the result of resolving inbound cross-document view-transition for document.
- Fire an event named pagereveal<sup>p1452</sup> at document's relevant global object<sup>p1071</sup>, using PageRevealEvent<sup>p973</sup> with its viewTransition<sup>p974</sup> set to transition.
- 5. If *transition* is not null, then <u>activate</u> *transition*.

## Note

Though pagereveal<sup>p1452</sup> is guaranteed to be fired during the first <u>update the rendering p1109</u> step that displays an up-to-date version of the page, user agents are free to display a cached frame of the page before firing it. This prevents the presence of a pagereveal<sup>p1452</sup> handler from delaying the presentation of such cached frame.

## 7.4.6.4 Scrolling to a fragment §<sup>p10</sup>

To **scroll to the fragment** given a **Document**<sup>p128</sup> document:

- 1. If *document*'s <u>indicated part priors</u> is null, then set *document*'s <u>target element priors</u> to null.
- 2. Otherwise, if *document*'s <u>indicated part<sup>p1043</sup></u> is <u>top of the document<sup>p1043</sup></u>, then:
  - 1. Set *document*'s <u>target element<sup>p1043</sup></u> to null.
  - 2. <u>Scroll to the beginning of the document for document. [CSSOMVIEW]</u><sup>p1457</sup>
  - 3. Return.
- 3. Otherwise:
  - 1. Assert: *document*'s indicated part<sup>p1043</sup> is an element.
  - 2. Let *target* be *document*'s <u>indicated part</u><sup>p1043</sup>.
  - 3. Set *document*'s <u>target element</u><sup>p1043</sup> to *target*.
  - 4. Run the <u>ancestor details revealing algorithm<sup>p635</sup></u> on *target*.
  - 5. Run the ancestor hidden-until-found revealing algorithm<sup>p819</sup> on target.

- Scroll target into view, with behavior set to "auto", block set to "start", and inline set to "nearest". [CSSOMVIEW]<sup>p1457</sup>
- 7. Run the focusing steps <sup>p836</sup> for target, with the Document <sup>p128</sup>'s viewport as the fallback target.
- 8. Move the <u>sequential focus navigation starting point<sup>p838</sup></u> to *target*.

A <u>Document<sup>p128</sup></u>'s **indicated part** is the one that its <u>URL's fragment</u> identifies, or null if the fragment does not identify anything. The semantics of the <u>fragment</u> in terms of mapping it to a node is defined by the specification that defines the <u>MIME type</u> used by the <u>Document<sup>p128</sup></u> (for example, the processing of <u>fragments</u> for <u>XML MIME types</u> is the responsibility of RFC7303). [<u>RFC7303</u>]<sup>p1461</sup>

There is also a **target element** for each <u>Document<sup>p128</sup></u>, which is used in defining the <u>target<sup>p779</sup></u> pseudo-class and is updated by the above algorithm. It is initially null.

For an <u>HTML document</u> document, its indicated part<sup>p1043</sup> is the result of <u>selecting the indicated part<sup>p1043</sup></u> given document and document's <u>URL</u>.

## To **select the indicated part** given a **Document**<sup>p128</sup> document and a **URL** url:

- 1. If document's URL does not equal url with exclude fragments set to true, then return null.
- 2. Let *fragment* be *url*'s <u>fragment</u>.
- 3. If *fragment* is the empty string, then return the special value **top of the document**.
- 4. Let *potentialIndicatedElement* be the result of finding a potential indicated element<sup>p1043</sup> given document and fragment.
- 5. If *potentialIndicatedElement* is not null, then return *potentialIndicatedElement*.
- 6. Let *fragmentBytes* be the result of <u>percent-decoding</u> *fragment*.
- 7. Let decodedFragment be the result of running UTF-8 decode without BOM on fragmentBytes.
- 8. Set *potentialIndicatedElement* to the result of <u>finding a potential indicated element<sup>p1043</sup></u> given *document* and *decodedFragment*.
- 9. If *potentialIndicatedElement* is not null, then return *potentialIndicatedElement*.
- 10. If *decodedFragment* is an ASCII case-insensitive match for the string top, then return the top of the document<sup>p1043</sup>.
- 11. Return null.

## To **find a potential indicated element** given a <u>Document p128</u> document and a string fragment, run these steps:

- 1. If there is an element in the document tree whose root is *document* and that has an ID equal to *fragment*, then return the first such element in tree order.
- If there is an a<sup>p254</sup> element in the document tree whose root is document that has a name<sup>p1407</sup> attribute whose value is equal to fragment, then return the first such element in tree order.
- 3. Return null.

## 7.4.6.5 Persisted history entry state §P10

## To **save persisted state** to a <u>session history entry</u><sup>p994</sup> *entry*:

- Set the scroll position data<sup>p994</sup> of entry to contain the scroll positions for all of entry's document<sup>p994</sup>'s restorable scrollable regions<sup>p1044</sup>.
- 2. Optionally, update *entry*'s <u>persisted user state <sup>p994</sup></u> to reflect any state that the user agent wishes to persist, such as the values of form fields.

## To **restore persisted state** from a <u>session history entry</u><sup>p994</sup> *entry*:

If entry's scroll restoration mode<sup>p994</sup> is "auto<sup>p995</sup>", and entry's document<sup>p994</sup>'s relevant global object<sup>p1071</sup>'s navigation API<sup>p944</sup>'s suppress normal scroll restoration during ongoing navigation<sup>p955</sup> is false, then restore scroll position data<sup>p1044</sup> given entry.

The user agent not restoring scroll positions does not imply that scroll positions will be left at any particular value (e.g., (0,0)). The actual scroll position depends on the navigation type and the user agent's particular caching strategy. So web applications cannot assume any particular scroll position but rather are urged to set it to what they want it to be.

### Note

If suppress normal scroll restoration during ongoing navigation<sup>p955</sup> is true, then restoring scroll position data<sup>p1044</sup> might still happen at a later point, as part of finishing<sup>p970</sup> the relevant NavigateEvent<sup>p961</sup>, or via a navigateEvent.scroll()<sup>p964</sup> method call.

 Optionally, update other aspects of *entry*'s <u>document<sup>p994</sup></u> and its rendering, for instance values of form fields, that the user agent had previously recorded in *entry*'s <u>persisted user state<sup>p994</sup></u>.

#### Note

This can even include updating the  $\underline{dir}^{p158}$  attribute of  $\underline{textarea}^{p575}$  elements or  $\underline{input}^{p517}$  elements whose  $\underline{type}^{p519}$  attribute is in the  $\underline{Text}^{p524}$ ,  $\underline{Search}^{p524}$ ,  $\underline{Telephone}^{p524}$ ,  $\underline{URL}^{p525}$ , or  $\underline{Email}^{p526}$  state, if the persisted state includes the directionality of user input in such controls.

#### Note

Restoring the value of form controls as part of this process does not fire any <u>input</u> or <u>change<sup>p1451</sup></u> events, but can trigger the formStateRestoreCallback of <u>form-associated custom elements<sup>p755</sup></u>.

Each <u>Document<sup>p128</sup></u> has a boolean **has been scrolled by the user**, initially false. If the user scrolls the document, the user agent must set that document's has been scrolled by the user<sup>p1044</sup> to true.

The **restorable scrollable regions** of a <u>Document<sup>p128</sup></u> document are document's <u>viewport</u>, and all of document's scrollable regions excepting any <u>navigable containers<sup>p981</sup></u>.

#### Note

Child navigable<sup>p981</sup> scroll restoration is handled as part of state restoration for the session history entry<sup>p994</sup> for those navigables<sup>p978</sup> Document<sup>p128</sup> s.

To **restore scroll position data** given a <u>session history entry</u>.<sup>p994</sup> *entry*:

- 1. Let *document* be *entry*'s <u>document<sup>p994</sup></u>.
- 2. If document's has been scrolled by the user plot4 is true, then the user agent should return.
- The user agent should attempt to use *entry*'s <u>scroll position data<sup>p994</sup></u> to restore the scroll positions of *entry*'s <u>document<sup>p994</sup></u>'s <u>restorable scrollable regions<sup>p1044</sup></u>. The user agent may continue to attempt to do so periodically, until *document*'s <u>has been</u> <u>scrolled by the user<sup>p1044</sup></u> becomes true.

#### Note

This is formulated as an attempt, which is potentially repeated until success or until the user scrolls, due to the fact that relevant content indicated by the scroll position data<sup>p994</sup> might take some time to load from the network.

#### Note

Scroll restoration might be affected by scroll anchoring. [CSSSCROLLANCHORING]<sup>p1457</sup>

# 7.5 Document lifecycle §p10

## 7.5.1 Shared document creation infrastructure Spi0

When loading a document using one of the below algorithms, we use the following steps to **create and initialize a Document object**, given a type type, content type content Type, and navigation params<sup>p1002</sup> navigation Params:

Document<sup>p128</sup> objects are also created when <u>creating a new browsing context and document<sup>p988</sup></u>; such <u>initial about:blank<sup>p129</sup></u> Document<sup>p128</sup> are never created by this algorithm. Also, <u>browsing context<sup>p988</sup></u>-less <u>Document<sup>p128</sup></u> objects can be created via various APIs, such as <u>document.implementation.createHTMLDocument()</u>.

- 1. Let browsingContext be navigationParams's <u>navigable ploo2</u>'s <u>active browsing context</u> p978.
- Set browsingContext to the result of the <u>obtaining a browsing context to use for a navigation response<sup>p898</sup></u> given browsingContext, navigationParams's final sandboxing flag set<sup>p1002</sup>, navigationParams's <u>cross-origin opener policy<sup>p1002</sup></u>, and navigationParams's <u>COOP enforcement result<sup>p1002</sup></u>.

### Note

This can result in a <u>browsing context group switch<sup>p897</sup></u>, in which case browsingContext will be a <u>newly-created<sup>p988</sup></u> browsing context<sup>p987</sup> instead of being navigationParams's <u>navigable<sup>p1002</sup></u>'s <u>active browsing context<sup>p978</sup></u>. In such a case, the created <u>Window<sup>p913</sup></u>, <u>Document<sup>p128</sup></u>, and <u>agent</u> will not end up being used; because the created <u>Document<sup>p128</sup></u>'s <u>origin</u> is opaque<sup>p890</sup>, we will end up creating a new <u>agent</u> and <u>Window<sup>p913</sup></u> <u>later in this algorithm<sup>p1045</sup></u> to go along with the new <u>Document<sup>p128</sup></u>.

Let permissionsPolicy be the result of <u>creating a permissions policy from a response</u> given navigationParams's <u>navigable<sup>p1002</sup></u>'s <u>container<sup>p981</sup></u>, navigationParams's <u>origin<sup>p1002</sup></u>, and navigationParams's <u>response<sup>p1002</sup></u>.
 [PERMISSIONSPOLICY]<sup>p1460</sup>

### Note

The creating a permissions policy from a response algorithm makes use of the passed origin<sup>p890</sup>. If document.domain<sup>p893</sup> has been used for navigationParams's navigable<sup>p1002</sup>'s container document<sup>p981</sup>, then its origin cannot be same origindomain<sup>p891</sup> with the passed origin, because these steps run before the document is created, so it cannot itself yet have used document.domain<sup>p893</sup>. Note that this means that Permissions Policy checks are less permissive compared to doing a same origin<sup>p891</sup> check instead.

See below for some examples of this in action.

- 4. Let creationURL be navigationParams's response<sup>p1002</sup>'s URL.
- 5. If navigationParams's request<sup>p1002</sup> is non-null, then set creationURL to navigationParams's request<sup>p1002</sup>'s current URL.
- 6. Let window be null.
- If browsingContext's active document<sup>p987</sup>'s is initial about:blank<sup>p129</sup> is true, and browsingContext's active document<sup>p987</sup>'s origin is same origin-domain<sup>p891</sup> with navigationParams's origin<sup>p1002</sup>, then set window to browsingContext's active window<sup>p987</sup>.

#### Note

This means that both the initial about:blank<sup>p129</sup> Document<sup>p128</sup>, and the new Document<sup>p128</sup> that is about to be created, will share the same Window<sup>p913</sup> object.

- 8. Otherwise:
  - Let oacHeader be the result of getting a structured field value given `Origin-Agent-Cluster<sup>p894</sup>` and "item" from navigationParams's response<sup>p1002</sup>'s header list.
  - 2. Let requestsOAC be true if oacHeader is not null and oacHeader[0] is the boolean true; otherwise false.
  - 3. If *navigationParams*'s <u>reserved environment<sup>p1002</sup></u> is a <u>non-secure context<sup>p1071</sup></u>, then set *requestsOAC* to false.
  - Let agent be the result of <u>obtaining a similar-origin window agent<sup>p1061</sup></u> given navigationParams's <u>origin<sup>p1002</sup></u>, browsingContext's <u>group<sup>p991</sup></u>, and requestsOAC.
  - 5. Let *realmExecutionContext* be the result of <u>creating a new realm<sup>p1065</sup></u> given *agent* and the following customizations:
    - For the global object, create a new <u>Window<sup>p913</sup></u> object.
    - For the global **this** binding, use *browsingContext*'s <u>WindowProxy</u><sup>p925</sup> object.
  - 6. Set *window* to the <u>global object<sup>p1065</sup></u> of *realmExecutionContext*'s Realm component.
  - 7. Let topLevelCreationURL be creationURL.

- Let topLevelOrigin be navigationParams's origin<sup>p1002</sup>.
- 9. If *navigable*'s <u>container<sup>p981</sup></u> is not null, then:
  - 1. Let parentEnvironment be navigable's container<sup>p981</sup>'s relevant settings object<sup>p1071</sup>.
  - 2. Set topLevelCreationURL to parentEnvironment's top-level creation URL<sup>p1063</sup>.
  - 3. Set topLevelOrigin to parentEnvironment's top-level origin<sup>p1064</sup>.
- 10. <u>Set up a window environment settings object<sup>p924</sup></u> with creationURL, realmExecutionContext, navigationParams's reserved environment<sup>p1002</sup>, topLevelCreationURL, and topLevelOrigin.

#### Note

This is the usual case, where the new Document<sup>p128</sup> we're about to create gets a new Window<sup>p913</sup> to go along with it.

- Let *loadTimingInfo* be a new <u>document load timing info<sup>p132</sup></u> with its <u>navigation start time<sup>p132</sup></u> set to *navigationParams*'s response<sup>p1002</sup>'s timing info's start time.
- 10. Let *document* be a new <u>Document</u><sup>p128</sup>, with

```
type
   type
content type
   contentType
origin
   navigationParams's origin<sup>p1002</sup>
browsing context<sup>p988</sup>
   browsingContext
policy container<sup>p129</sup>
   navigationParams's policy container<sup>p1002</sup>
permissions policy<sup>p129</sup>
   permissionsPolicy
active sandboxing flag set<sup>p908</sup>
   navigationParams's final sandboxing flag set<sup>p1002</sup>
cross-origin opener policy<sup>p129</sup>
   navigationParams's cross-origin opener policy<sup>p1002</sup>
load timing info<sup>p132</sup>
   loadTimingInfo
was created via cross-origin redirects p132
   navigationParams's <u>response</u><sup>p1002</sup>'s <u>has cross-origin redirects</u>
during-loading navigation ID for WebDriver BiDi<sup>p129</sup>
   navigationParams's id p1002
URL
   creationURL
current document readiness<sup>p132</sup>
   "loading"
about base URL<sup>p129</sup>
   navigationParams's about base URL p1002
allow declarative shadow roots
```

```
true
```

- 11. Set *window*'s <u>associated Document</u><sup>p915</sup> to *document*.
- 12. Run CSP initialization for a Document given document. [CSP]<sup>p1456</sup>
- 13. If *navigationParams*'s <u>request<sup>p1002</sup></u> is non-null, then:
  - 1. Set *document*'s referrer<sup>p128</sup> to the empty string.
  - 2. Let referrer be navigationParams's request plo2's referrer.
  - 3. If referrer is a <u>URL record</u>, then set document's referrer<sup>p128</sup> to the <u>serialization</u> of referrer.

- 14. If *navigationParams*'s <u>fetch controller<sup>p1002</sup></u> is not null, then:
  - 1. Let fullTimingInfo be the result of extracting the full timing info from navigationParams's fetch controller<sup>p102</sup>.
  - Let redirectCount be 0 if navigationParams's response<sup>p1002</sup>'s has cross-origin redirects is true; otherwise navigationParams's request<sup>p1002</sup>'s redirect count.
  - <u>Create the navigation timing entry</u> for document, given fullTimingInfo, redirectCount, navigationTimingType, navigationParams's <u>response<sup>p1002</sup></u>'s <u>service worker timing info</u>, and navigationParams's <u>response<sup>p1002</sup></u>'s <u>body info</u>.
- 15. <u>Create the navigation timing entry</u> for *document*, with *navigationParams*'s <u>response<sup>p1002</sup></u>'s <u>timing info</u>, *redirectCount*, *navigationParams*'s <u>navigation timing type<sup>p1002</sup></u>, and *navigationParams*'s <u>response<sup>p1002</sup></u>'s <u>service worker timing info</u>.
- 16. If *navigationParams*'s <u>response<sup>p1002</sup></u> has a <u>`Refresh<sup>p1058</sup></u>` header, then:
  - 1. Let *value* be the *isomorphic decoding* of the value of the header.
  - 2. Run the shared declarative refresh steps<sup>p194</sup> with document and value.

We do not currently have a spec for how to handle multiple  $Refresh^{p1058}$  headers. This is tracked as issue #2900.

- 17. If navigationParams's commit early hints<sup>p1002</sup> is not null, then call navigationParams's commit early hints<sup>p1002</sup> with document.
- 18. <u>Process link headers p183</u> given document, navigationParams's response p1002, and "pre-media".
- 19. Return document.

#### Example

In this example, the child document is not allowed to use <u>PaymentRequest</u>, despite being <u>same origin-domain<sup>p891</sup></u> at the time the child document tries to use it. At the time the child document is initialized, only the parent document has set <u>document.domain<sup>p893</sup></u>, and the child document has not.

```
<!-- https://foo.example.com/a.html -->
<!doctype html>
<script>
document.domain = 'example.com';
</script>
<iframe src=b.html></iframe>

// This happens after the document is initialized

new PaymentRequest(...); // Not allowed to use
```

#### Example

In this example, the child document *is* allowed to use <u>PaymentRequest</u>, despite not being <u>same origin-domain<sup>p891</sup></u> at the time the child document tries to use it. At the time the child document is initialized, none of the documents have set <u>document.domain<sup>p891</sup></u> yet so <u>same origin-domain<sup>p891</sup></u> falls back to a normal <u>same origin<sup>p891</sup></u> check.

```
<!-- https://example.com/a.html -->
<!doctype html>
<iframe src=b.html></iframe>
<!-- The child document is now initialized, before the script below is run. -->
<script>
document.domain = 'example.com';
</script>
<!-- https://example.com/b.html -->
<!doctype html>
<script>
```

new PaymentRequest(...); // Allowed to use
</script>

To **populate with html/head/body** given a **Document**<sup>p128</sup> document:

- 1. Let *html* be the result of <u>creating an element</u> given *document*, <u>html</u><sup>p169</sup>, and the <u>HTML namespace</u>.
- 2. Let *head* be the result of <u>creating an element</u> given *document*, <u>head<sup>p170</sup></u>, and the <u>HTML namespace</u>.
- 3. Let *body* be the result of <u>creating an element</u> given *document*, <u>body</u><sup>p202</sup>, and the <u>HTML namespace</u>.
- 4. Append html to document.
- 5. Append head to html.
- 6. Append body to html.

## 7.5.2 Loading HTML documents §p10

### To **load an HTML document**, given <u>navigation params<sup>p1002</sup></u> navigationParams:

- Let document be the result of <u>creating and initializing a Document object<sup>p1044</sup></u> given "html", "text/html", and navigationParams.
- 2. If *document*'s <u>URL</u> is <u>about:blank<sup>p53</sup></u>, then <u>populate with html/head/body<sup>p1048</sup></u> given *document*.

### Note

This special case, where even non-initial about:  $blank^{p129}$  Document<sup>p128</sup>s are synchronously given their element nodes, is necessary for compatible with deployed content. In other words, it is not compatible to instead go down the "otherwise" branch and feed the empty byte sequence into an HTML parser<sup>p1252</sup> to asynchronously populate document.

3. Otherwise, create an HTML parser<sup>p1252</sup> and associate it with the *document*. Each <u>task p1105</u> that the <u>networking task source p1115</u> places on the <u>task queue p1105</u> while fetching runs must then fill the parser's <u>input byte stream p1258</u> with the fetched bytes and cause the <u>HTML parser p1252</u> to perform the appropriate processing of the input stream.

The first  $task^{p1105}$  that the <u>networking task source<sup>p1115</sup></u> places on the <u>task queue<sup>p1105</sup></u> while fetching runs must <u>process link</u> <u>headers<sup>p183</sup></u> given *document*, *navigationParams*'s <u>response<sup>p1002</sup></u>, and "media", after the task has been processed by the <u>HTML</u> <u>parser<sup>p1252</sup></u>.

Before any script execution occurs, the user agent must wait for <u>scripts may run for the newly-created document</u><sup>p1040</sup> to be true for *document*.

## Note

The input byte stream<sup>p1258</sup> converts bytes into characters for use in the tokenizer<sup>p1271</sup>. This process relies, in part, on character encoding information found in the real <u>Content-Type metadata<sup>p97</sup></u> of the resource; the computed type is not used for this purpose.

When no more bytes are available, the user agent must <u>queue a global task pline</u> on the <u>networking task source pline</u> given *document*'s <u>relevant global object plore</u> to have the parser to process the implied EOF character, which eventually causes a <u>load plass</u> event to be fired.

4. Return document.

# 7.5.3 Loading XML documents $S^{p10}$

When faced with displaying an XML file inline, provided <u>navigation params</u><sup>p1002</sup> *navigationParams* and a string *type*, user agents must follow the requirements defined in *XML* and *Namespaces in XML*, *XML Media Types*, *DOM*, and other relevant specifications to <u>create</u> and <u>initialize a Document object</u><sup>p1044</sup> *document*, given "xml", *type*, and *navigationParams*, and return that <u>Document</u><sup>p128</sup>. They must also

#### Note

At the time of writing, the XML specification community had not actually yet specified how XML and the DOM interact.

The first  $task^{p1105}$  that the <u>networking task source<sup>p1115</sup></u> places on the <u>task queue<sup>p1105</sup></u> while fetching runs must <u>process link headers<sup>p183</sup></u> given *document*, *navigationParams*'s <u>response<sup>p1002</sup></u>, and "media", after the task has been processed by the <u>XML parser<sup>p1365</sup></u>.

The actual HTTP headers and other metadata, not the headers as mutated or implied by the algorithms given in this specification, are the ones that must be used when determining the character encoding according to the rules given in the above specifications. Once the character encoding is established, the <u>document's character encoding</u> must be set to that character encoding.

Before any script execution occurs, the user agent must wait for scripts may run for the newly-created document<sup>p1040</sup> to be true for the newly-created <u>Document<sup>p128</sup></u>.</u></sup>

Once parsing is complete, the user agent must set document's during-loading navigation ID for WebDriver BiDi<sup>p129</sup> to null.

### Note

For HTML documents this is reset when parsing is complete, after firing the load event.

Error messages from the parse process (e.g., XML namespace well-formedness errors) may be reported inline by mutating the Document<sup>p128</sup>.

## 7.5.4 Loading text documents §p10

To load a text document, given a navigation params<sup>p1002</sup> navigationParams and a string type:

- 1. Let *document* be the result of <u>creating and initializing a Document object</u><sup>p1044</sup> given "html", type, and *navigationParams*.
- 2. Set *document*'s <u>parser cannot change the mode flag <sup>p1306</sup></u> to true.
- 3. Set document's mode to "no-quirks".
- 4. Create an <u>HTML parser<sup>p1252</sup></u> and associate it with the *document*. Act as if the tokenizer had emitted a start tag token with the tag name "pre" followed by a single U+000A LINE FEED (LF) character, and switch the <u>HTML parser<sup>p1252</sup></u>'s tokenizer to the <u>PLAINTEXT state<sup>p1273</sup></u>. Each <u>task<sup>p105</sup></u> that the <u>networking task source<sup>p1115</sup></u> places on the <u>task queue<sup>p1105</sup></u> while fetching runs must then fill the parser's <u>input byte stream<sup>p1258</sup></u> with the fetched bytes and cause the <u>HTML parser<sup>p1252</sup></u> to perform the appropriate processing of the input stream.

document's encoding must be set to the character encoding used to decode the document during parsing.

The first task  $p^{1105}$  that the <u>networking task source plus</u> places on the task queue  $p^{1105}$  while fetching runs must process link <u>headers plas</u> given *document*, *navigationParams*'s response  $p^{1002}$ , and "media", after the task has been processed by the <u>HTML</u> parser  $p^{1252}$ .

Before any script execution occurs, the user agent must wait for <u>scripts may run for the newly-created document<sup>p1040</sup></u> to be true for *document*.

When no more bytes are available, the user agent must <u>queue a global task  $p^{1106}$ </u> on the <u>networking task source  $p^{1115}$ </u> given *document*'s <u>relevant global object  $p^{1071}$ </u> to have the parser to process the implied EOF character, which eventually causes a <u>load  $p^{1451}$ </u> event to be fired.

 User agents may add content to the <u>head<sup>p170</sup></u> element of *document*, e.g., linking to a style sheet, providing script, or giving the document a <u>title<sup>p171</sup></u>.

### Note

In particular, if the user agent supports the Format=Flowed feature of RFC 3676 then the user agent would need to apply extra styling to cause the text to wrap correctly and to handle the quoting feature. This could be performed using, e.g., a CSS extension.

6. Return document.

The rules for how to convert the bytes of the plain text document into actual characters, and the rules for actually rendering the text to the user, are defined by the specifications for the <u>computed MIME type</u> of the resource (i.e., *type*).

# 7.5.5 Loading multipart/x-mixed-replace<sup>p1425</sup> documents §<sup>p10</sup>

To **load a multipart/x-mixed-replace document**, given <u>navigation params<sup>p1002</sup></u> *navigationParams*, <u>source snapshot params<sup>p1001</sup></u> *sourceSnapshotParams*, and <u>origin<sup>p890</sup></u> *initiatorOrigin*:

- 1. Parse navigationParams's response plo2 's body using the rules for multipart types. [REC2046] pl461
- 2. Let *firstPartNavigationParams* be a copy of *navigationParams*.
- Set *firstPartNavigationParams*'s <u>response</u><sup>p1002</sup> to a new <u>response</u> representing the first part of *navigationParams*'s <u>response</u><sup>p1002</sup>'s <u>body</u>'s multipart stream.
- 4. Let *document* be the result of <u>loading a document<sup>p1027</sup></u> given *firstPartNavigationParams*, *sourceSnapshotParams*, and *initiatorOrigin*.

For each additional body part obtained from *navigationParams*'s <u>response<sup>p1002</sup></u>, the user agent must <u>navigate<sup>p1003</sup></u> document's <u>node navigable<sup>p979</sup></u> to *navigationParams*'s <u>request<sup>p1002</sup></u>'s URL, using *document*, with <u>response<sup>p1003</sup></u> set to <u>navigationParams</u>'s <u>response<sup>p1002</sup></u> and <u>historyHandling<sup>p1003</sup></u> set to "replace<sup>p1003</sup>".

5. Return *document*.

For the purposes of algorithms processing these body parts as if they were complete stand-alone resources, the user agent must act as if there were no more bytes for those resources whenever the boundary following the body part is reached.

### Note

Thus, load<sup>p1451</sup> events (and for that matter unload<sup>p1452</sup> events) do fire for each body part loaded.

# 7.5.6 Loading media documents §p10

To **load a media document**, given *navigationParams* and a string *type*:

- 1. Let *document* be the result of <u>creating and initializing a Document object<sup>p1044</sup></u> given "html", *type*, and *navigationParams*.
- 2. Set document's mode to "no-quirks".
- 3. <u>Populate with html/head/body p1048</u> given document.
- 4. Append an element host element for the media, as described below, to the body.<sup>p202</sup> element.
- 5. Set the appropriate attribute of the element *host element*, as described below, to the address of the image, video, or audio resource.
- User agents may add content to the <u>head<sup>p170</sup></u> element of *document*, or attributes to *host element*, e.g., to link to a style sheet, to provide a script, to give the document a <u>title<sup>p171</sup></u>, or to make the media <u>autoplay<sup>p432</sup></u>.
- 7. <u>Process link headers<sup>p183</sup></u> given document, navigationParams's <u>response<sup>p1002</sup></u>, and "media".
- 8. Act as if the user agent had <u>stopped parsing plage</u> document.
- 9. Return document.

The element *host element* to create for the media is the element given in the table below in the second cell of the row whose first cell describes the media. The appropriate attribute to set is the one given by the third cell in that same row.

#### Type of media Element for the media Appropriate attribute

Image	img <sup>p343</sup>	<u>src<sup>p344</sup></u>
Video	video <sup>p403</sup>	src <sup>p413</sup>
Audio	audio <sup>p407</sup>	<u>src<sup>p413</sup></u>

Before any script execution occurs, the user agent must wait for scripts may run for the newly-created document<sup>p1040</sup> to be true for the Document<sup>p128</sup>.</sup>

## 7.5.7 Loading a document for inline content that doesn't have a DOM $S^{p10}$

When the user agent is to create a document to display a user agent page or PDF viewer inline, provided a <u>navigable<sup>p978</sup></u> navigable, a <u>navigation ID<sup>p1002</sup></u> navigationId, a <u>NavigationTimingType</u> navTimingType, the user agent should:

- 1. Let origin be a new opaque origin<sup>p890</sup>.
- 2. Let *coop* be a new <u>cross-origin opener policy</u><sup>p895</sup>.
- 3. Let coopEnforcementResult be a new cross-origin opener policy enforcement result<sup>p897</sup> with

```
url<sup>p897</sup>
response's URL
origin<sup>p897</sup>
origin
cross-origin opener policy<sup>p897</sup>
coop
```

4. Let *navigationParams* be a new <u>navigation params</u><sup>p1002</sup> with

```
id<sup>p1002</sup>
    navigationId
navigable<sup>p1002</sup>
   navigable
request<sup>p1002</sup>
   null
response<sup>p1002</sup>
    a new response
origin<sup>p1002</sup>
    origin
fetch controller<sup>p1002</sup>
   null
commit early hints<sup>p1002</sup>
   null
COOP enforcement result<sup>p1002</sup>
    coopEnforcementResult
reserved environment<sup>p1002</sup>
    null
policy container<sup>p1002</sup>
   a new policy container<sup>p909</sup>
final sandboxing flag set<sup>p1002</sup>
    an empty set
cross-origin opener policy p1002
    соор
navigation timing type<sup>p1002</sup>
    navTimingType
about base URL<sup>p1002</sup>
    null
```

- Let document be the result of <u>creating and initializing a Document object<sup>p1044</sup></u> given "html", "text/html", and navigationParams.
- Either associate *document* with a custom rendering that is not rendered using the normal <u>Document<sup>p128</sup></u> rendering rules, or mutate *document* until it represents the content the user agent wants to render.
- 7. Return document.

### Note

Because we ensure the resulting Document<sup>p128</sup>'s origin is opaque<sup>p890</sup>, and the resulting Document<sup>p128</sup> cannot run script with access to the DOM, the existence and properties of this Document<sup>p128</sup> are not observable to web developer code. This means that most of

the above values, e.g., the <u>text/html<sup>p1424</sup></u> type, do not matter. Similarly, most of the items in navigationParams don't have any observable effect, besides preventing the <u>Document-creation algorithm<sup>p1044</sup></u> from getting confused, and so are set to default values.

Once the page has been set up, the user agent must act as if it had stopped parsing<sup>p1339</sup>.

# 7.5.8 Finishing the loading process $\, \delta^{\tt p10}$

A Document<sup>p128</sup> has a **completely loaded time** (a time or null), which is initially null.

A <u>Document <sup>p128</sup></u> is considered **completely loaded** if its <u>completely loaded time <sup>p1052</sup></u> is non-null.

To **completely finish loading** a **Document**<sup>p128</sup> document:

- 1. Assert: *document*'s <u>browsing context</u><sup>p988</sup> is non-null.
- 2. Set *document*'s <u>completely loaded time  $p^{1052}$ </u> to the current time.
- 3. Let *container* be *document*'s <u>node navigable<sup>p979</sup></u>'s <u>container<sup>p981</sup></u>.

### Note

This will be null in the case where document is the <u>initial about:blank<sup>p129</sup> Document<sup>p128</sup></u> in a <u>frame<sup>p1413</sup></u> or <u>iframe<sup>p387</sup></u>, since at the point of <u>browsing context creation<sup>p988</sup></u> which calls this algorithm, the container relationship has not yet been established. (That happens in a subsequent step of <u>create a new child navigable<sup>p981</sup></u>.)

The consequence of this is that the following steps do nothing, i.e., we do not fire an asynchronous  $load^{p1451}$  event on the container element for such cases. Instead, a synchronous  $load^{p1451}$  event is fired in a special initial-insertion case when processing the iframe attributes<sup>p390</sup>.

- 4. If *container* is an <u>iframe<sup>p387</sup></u> element, then <u>queue an element task<sup>p1107</sup></u> on the <u>DOM manipulation task source<sup>p1115</sup></u> given *container* to run the <u>iframe load event steps<sup>p391</sup></u> given *container*.
- 5. Otherwise, if *container* is non-null, then <u>queue an element task plin</u> on the <u>DOM manipulation task source plins</u> given *container* to <u>fire an event</u> named <u>load plass</u> at *container*.

# 7.5.9 Unloading documents §p10

A <u>Document<sup>p128</sup></u> has a **salvageable** state, which must initially be true, and a **page showing** flag, which must initially be false. The page showing<sup>p1052</sup> flag is used to ensure that scripts receive pageshow<sup>p1452</sup> and pagehide<sup>p1452</sup> events in a consistent manner (e.g. that they never receive two pagehide<sup>p1452</sup> events in a row without an intervening pageshow<sup>p1452</sup>, or vice versa).

A <u>Document<sup>p128</sup></u> has a <u>DOMHighResTimeStamp</u> suspension time, initially 0.

A Document<sup>p128</sup> has a list of **suspended timer handles**, initially empty.

Event loops<sup>p1104</sup> have a **termination nesting level** counter, which must initially be 0.

Document<sup>p128</sup> objects have an **unload counter**, which is used to ignore certain operations while the below algorithms run. Initially, the counter must be set to zero.

To **unload** a <u>Document</u><sup>p128</sup> oldDocument, given an optional <u>Document</u><sup>p128</sup> newDocument:

- 1. Assert: this is running as part of a task<sup>p1105</sup> queued on *oldDocument*'s relevant agent<sup>p1061</sup>'s event loop<sup>p1104</sup>.
- 2. Let *unloadTimingInfo* be a new <u>document unload timing info</u><sup>p132</sup>.
- 3. If *newDocument* is not given, then set *unloadTimingInfo* to null.

Note

In this case there is no new document that needs to know about how long it took oldDocument to unload.

Otherwise, if newDocument's event loop<sup>p1104</sup> is not oldDocument's event loop<sup>p1104</sup>, then the user agent may be unloading<sup>p1052</sup> oldDocument in parallel<sup>p43</sup>. In that case, the user agent should set unloadTimingInfo to null.

### Note

In this case newDocument's loading is not impacted by how long it takes to unload oldDocument, so it would be meaningless to communicate that timing info.

 Let intendToKeepInBfcache be true if the user agent intends to keep oldDocument alive in a session history entry<sup>p994</sup>, such that it can later be used for history traversal<sup>p995</sup>.

This must be false if *oldDocument* is not <u>salvageable<sup>p1052</sup></u>, or if there are any descendants of *oldDocument* which the user agent does not intend to keep alive in the same way (including due to their lack of <u>salvageability<sup>p1052</sup></u>).

- 6. Let eventLoop be oldDocument's relevant agent<sup>p1061</sup>'s event loop<sup>p1104</sup>.
- 7. Increase eventLoop's termination nesting level<sup>p1052</sup> by 1.
- 8. Increase *oldDocument*'s <u>unload counter<sup>p1052</sup></u> by 1.
- 9. If *intendToKeepInBfcache* is false, then set *oldDocument*'s <u>salvageable<sup>p1052</sup></u> state to false.
- 10. If *oldDocument*'s <u>page showing <sup>p1052</sup></u> is true:
  - 1. Set *oldDocument*'s <u>page showing</u><sup>p1052</sup> to false.
  - Fire a page transition event<sup>p974</sup> named pagehide<sup>p1452</sup> at oldDocument's relevant global object<sup>p1071</sup> with oldDocument's salvageable<sup>p1052</sup> state.
  - 3. Update the visibility state P820 of oldDocument to "hidden".
- If unloadTimingInfo is not null, then set unloadTimingInfo's unload event start time<sup>p132</sup> to the current high resolution time given newDocument's relevant global object<sup>p1071</sup>, coarsened given oldDocument's relevant settings object<sup>p1071</sup>'s cross-origin isolated capability<sup>p1064</sup>.
- 12. If *oldDocument*'s <u>salvageable<sup>p1052</sup></u> state is false, then <u>fire an event</u> named <u>unload<sup>p1452</sup></u> at *oldDocument*'s <u>relevant global</u> <u>object<sup>p1071</sup></u>, with *legacy target override flag* set.
- If unloadTimingInfo is not null, then set unloadTimingInfo's <u>unload event end time p<sup>132</sup></u> to the <u>current high resolution time</u> given *newDocument*'s <u>relevant global object p<sup>1071</sup></u>, <u>coarsened</u> given *oldDocument*'s <u>relevant settings object p<sup>1071</sup></u>'s <u>cross-origin</u> isolated capability p<sup>1064</sup>.
- 14. Decrease eventLoop's termination nesting level<sup>p1052</sup> by 1.
- 15. Set *oldDocument*'s <u>suspension time p1052</u> to the <u>current high resolution time</u> given *document*'s <u>relevant global object p1071</u>.
- 16. Set oldDocument's suspended timer handles<sup>p1052</sup> to the result of getting the keys for the map of active timers<sup>p1143</sup>.
- 17. Set *oldDocument*'s has been scrolled by the user<sup>p1044</sup> to false.
- Run any <u>unloading document cleanup steps<sup>p1054</sup></u> for *oldDocument* that are defined by this specification and <u>other applicable</u> specifications<sup>p71</sup>.
- If oldDocument's node navigable<sup>p979</sup> is a top-level traversable<sup>p979</sup>, build not restored reasons for a top-level traversable and its descendants<sup>p1041</sup> given oldDocument's node navigable<sup>p979</sup>.
- 20. If oldDocument's salvageable<sup>p1052</sup> state is false, then destroy<sup>p1054</sup> oldDocument.
- 21. Decrease *oldDocument*'s <u>unload counter<sup>p1052</sup></u> by 1.
- 22. If newDocument is given, newDocument's <u>was created via cross-origin redirects<sup>p132</sup></u> is false, and newDocument's <u>origin</u> is the <u>same<sup>p891</sup></u> as oldDocument's <u>origin</u>, then set newDocument's <u>previous document unload timing<sup>p132</sup></u> to unloadTimingInfo.

To **unload a document and its descendants**, given a <u>Document<sup>p128</sup></u> document, an optional <u>Document<sup>p128</sup></u>-or-null newDocument (default null), an optional set of steps *afterAllUnloads*, and an optional set of steps *firePageSwapSteps*:

- 1. Assert: this is running within document's node navigable provide real straversable navigable navigable real straversable navigable real straversable naviga
- 2. Let *childNavigables* be *document*'s <u>child navigables</u><sup>p981</sup>.

- 3. Let numberUnloaded be 0.
- For each childNavigable of childNavigable's in what order?
   , queue a global task<sup>p1106</sup> on the navigation and traversal task source<sup>p1115</sup> given childNavigable's active window<sup>p978</sup> to perform the following steps:
  - 1. Let *incrementUnloaded* be an algorithm step which increments *numberUnloaded*.
  - Unload a document and its descendants<sup>p1053</sup> given childNavigable's active document<sup>p978</sup>, null, and incrementUnloaded.
- 5. Wait until *numberUnloaded* equals *childNavigable*'s <u>size</u>.
- 6. <u>Queue a global task pli06</u> on the <u>navigation and traversal task source pli15</u> given *document*'s <u>relevant global object plo71</u> to perform the following steps:
  - 1. If *firePageSwapSteps* is given, then run *firePageSwapSteps*.
  - 2. <u>Unload plose</u> document, passing along *newDocument* if it is not null.
  - 3. If afterAllUnloads was given, then run it.

This specification defines the following **unloading document cleanup steps**. Other specifications can define more. Given a Document<sup>p128</sup> document:

- 1. Let window be document's relevant global object<sup>p1071</sup>.
- 2. For each <u>WebSocket</u> object webSocket whose <u>relevant global object<sup>p1071</sup></u> is window, <u>make disappear</u> webSocket.

If this affected any WebSocket objects, then make document unsalvageable<sup>p1041</sup> given document and "websocket<sup>p976</sup>".

- For each <u>WebTransport</u> object transport whose <u>relevant global object p1071</u> is window, run the <u>context cleanup steps</u> given transport.
- 4. If *document*'s <u>salvageable<sup>p1052</sup></u> state is false, then:
  - For each EventSource<sup>p1171</sup> object eventSource whose relevant global object<sup>p1071</sup> is equal to window, forcibly close<sup>p1178</sup> eventSource.
  - 2. <u>Clear window's map of active timers p1143</u>.

It would be better if specification authors sent a pull request to add calls from here into their specifications directly, instead of using the <u>unloading document cleanup steps<sup>p1054</sup></u> hook, to ensure well-defined cross-specification call order. As of the time of this writing the following specifications are known to have <u>unloading document cleanup steps<sup>p1054</sup></u>, which will be run in an unspecified order: *Fullscreen API, Web NFC, WebDriver BiDi, Compute Pressure, File API, Media Capture and Streams, Picture-in-Picture, Screen Orientation, Service Workers, WebLocks API, WebAudio API, WebRTC.* [FULLSCREEN]<sup>p1458</sup> [WEBNEC]<sup>p1463</sup> [WEBDRIVERBIDI]<sup>p1463</sup> [COMPUTEPRESSURE]<sup>p1455</sup> [FILEAPI]<sup>p1458</sup> [MEDIASTREAM]<sup>p1459</sup> [PICTUREINPICTURE]<sup>p1460</sup> [SCREENORIENTATION]<sup>p1462</sup> [SW]<sup>p1462</sup> [WEBLOCKS]<sup>p1463</sup> [WEBAUDIO]<sup>p1463</sup> [WEBRTC]<sup>p1463</sup>

Issue #8906 tracks the work to make the order of these steps clear.

# 7.5.10 Destroying documents $S^{p10}$

To **destroy** a **Document**<sup>p128</sup> *document*:

- 1. Assert: this is running as part of a task<sup>p1105</sup> queued on *document*'s relevant agent<sup>p1061</sup>'s event loop<sup>p1104</sup>.
- 2. Abort<sup>p1055</sup> document.
- 3. Set *document*'s *salvageable*<sup>p1052</sup> state to false.
- 4. Let *ports* be the list of MessagePort<sup>p1185</sup>s whose relevant global object<sup>p1071</sup>'s associated Document<sup>p915</sup> is document.
- 5. For each *port* in *ports*, <u>disentangle<sup>p1186</sup></u> *port*.
- 6. Run any <u>unloading document cleanup steps plose</u> for *document* that are defined by this specification and <u>other applicable</u>

specifications<sup>p71</sup>.

- 7. Remove any tasks<sup>p1105</sup> whose document<sup>p1105</sup> is document from any task queue<sup>p1105</sup> (without running those tasks).
- 8. Set *document*'s <u>browsing context</u><sup>p988</sup> to null.
- 9. Set *document*'s <u>node navigable<sup>p979</sup>'s active session history entry<sup>p978</sup>'s document state<sup>p994</sup>'s document<sup>p995</sup></u> to null.
- 10. <u>Remove</u> *document* from the <u>owner set<sup>p1208</sup></u> of each <u>WorkerGlobalScope<sup>p1208</sup></u> object whose set <u>contains</u> *document*.
- 11. For each workletGlobalScope in document's worklet global scopes<sup>p1231</sup>, terminate<sup>p1228</sup> workletGlobalScope.

### Note

Even after destruction, the <u>Document<sup>p128</sup></u> object itself might still be accessible to script, in the case where we are <u>destroying a child</u> <u>navigable<sup>p984</sup></u>.

To **destroy a document and its descendants** given a <u>Document<sup>p128</sup></u> document and an optional set of steps *afterAllDestruction*, perform the following steps in <u>parallel<sup>p43</sup></u>:

- 1. If *document* is not <u>fully active <sup>p992</sup></u>, then:
  - 1. <u>Make document unsalvageable<sup>p1041</sup></u> given *document* and "masked<sup>p976</sup>".
  - If document's node navigable<sup>p979</sup> is a top-level traversable<sup>p979</sup>, build not restored reasons for a top-level traversable and its descendants<sup>p1041</sup> given document's node navigable<sup>p979</sup>.
- 2. Let childNavigables be document's child navigables<sup>p981</sup>.
- 3. Let *numberDestroyed* be 0.
- 4. For each childNavigable of childNavigable's in what order?, queue a global task<sup>p1106</sup> on the navigation and traversal task source<sup>p1115</sup> given childNavigable's active window<sup>p978</sup> to perform the following steps:
  - 1. Let incrementDestroyed be an algorithm step which increments numberDestroyed.
  - 2. <u>Destroy a document and its descendants<sup>p1055</sup></u> given *childNavigable*'s <u>active document<sup>p978</sup></u> and *incrementDestroyed*.
- 5. Wait until *numberDestroyed* equals *childNavigable*'s <u>size</u>.
- Queue a global task<sup>p1106</sup> on the navigation and traversal task source<sup>p1115</sup> given document's relevant global object<sup>p1071</sup> to perform the following steps:
  - 1. <u>Destroy p1054</u> document.
  - 2. If afterAllDestruction was given, then run it.

# 7.5.11 Aborting a document load §p10

To **abort** a **Document**<sup>p128</sup> *document*:

- 1. Assert: this is running as part of a task<sup>p1105</sup> queued on *document*'s relevant agent<sup>p1061</sup>'s event loop<sup>p1104</sup>.
- Cancel any instances of the <u>fetch</u> algorithm in the context of *document*, discarding any <u>tasks<sup>p1105</sup></u> <u>queued<sup>p1106</sup></u> for them, and discarding any further data received from the network for them. If this resulted in any instances of the <u>fetch</u> algorithm being canceled or any <u>queued<sup>p1106</sup></u> <u>tasks<sup>p105</sup></u> or any network data getting discarded, then <u>make document unsalvageable<sup>p1041</sup></u> given *document* and "<u>fetch<sup>p976</sup></u>".
- 3. If *document*'s <u>during-loading navigation ID for WebDriver BiDi<sup>p129</sup></u> is non-null, then:
  - Invoke WebDriver BiDi navigation aborted with document's browsing context<sup>p988</sup>, and new WebDriver BiDi navigation status whose whose id is document's during-loading navigation ID for WebDriver BiDi<sup>p129</sup>, status is "canceled", and url is document's URL.
  - 2. Set *document*'s <u>during-loading navigation ID for WebDriver BiDi<sup>p129</sup></u> to null.
- 4. If *document* has an <u>active parser<sup>p132</sup></u>, then:

- 1. Set *document*'s <u>active parser was aborted plim</u> to true.
- 2. Abort that parser<sup>p1340</sup>.
- 3. Set *document*'s <u>salvageable<sup>p1052</sup></u> to false.
- 4. <u>Make document unsalvageable<sup>p1041</sup></u> given *document* and "<u>parser-aborted<sup>p976</sup></u>".

To **abort a document and its descendants** given a **Document**<sup>p128</sup> document:

- 1. Assert: this is running as part of a task<sup>p105</sup> queued on *document*'s relevant agent<sup>p1061</sup>'s event loop<sup>p1104</sup>.
- 2. Let descendantNavigables be document's descendant navigables<sup>p983</sup>.
- For each descendantNavigable of descendantNavigables in what order?
   , queue a global task p<sup>1106</sup> on the navigation and traversal task source p<sup>1115</sup> given descendantNavigable's active window p<sup>978</sup> to perform the following steps:
  - 1. <u>Abort<sup>p1055</sup></u> descendantNavigable's <u>active document<sup>p978</sup></u>.
  - If descendantNavigable's <u>active document<sup>p978</sup>'s salvageable<sup>p1052</sup></u> is false, then set document's <u>salvageable<sup>p1052</sup></u> to false.
- 4. Abort<sup>p1055</sup> document.

### To **stop loading** a <u>navigable</u><sup>p978</sup> *navigable*:

- 1. Let *document* be *navigable*'s <u>active document<sup>p978</sup></u>.
- If document's unload counter<sup>p1052</sup> is 0, and navigable's ongoing navigation<sup>p1016</sup> is a navigation ID<sup>p1002</sup>, then set the ongoing navigation<sup>p1016</sup> for navigable to null.

#### Note

This will have the effect of aborting any ongoing navigations of navigable, since at certain points during navigation, changes to the <u>ongoing navigation</u><sup>p1016</sup> will cause further work to be abandoned.

3. Abort a document and its descendants<sup>p1056</sup> given document.

Through their <u>user interface<sup>p1058</sup></u>, user agents also allow stopping traversals, i.e. cases where the <u>ongoing navigation<sup>p1016</sup></u> is "traversal". The above algorithm does not account for this. (On the other hand, user agents do not allow <u>window.stop()</u><sup>p919</sup> to stop traversals, so the above algorithm is correct for that caller.) See <u>issue #6905</u>.

# 7.6 The `X-Frame-Options<sup>p1056</sup>` header S<sup>p10</sup>

The `X-Frame-Options` HTTP response header is a legacy way of controlling whether and how a <u>Document<sup>p128</sup></u> may be loaded inside of a <u>child navigable<sup>p981</sup></u>. It is obsoleted by the <u>frame-ancestors</u> CSP directive, which provides more granular control over the same situations. It was originally defined in *HTTP Header Field X-Frame-Options*, but the definition and processing model here supersedes that document. [CSP]<sup>p1456</sup> [RFC7034]<sup>p1461</sup>

#### Note

In particular, HTTP Header Field X-Frame-Options specified an `ALLOW-FROM` variant of the header, but that is not to be implemented.

# Note

Per the below processing model, if both a CSP <u>frame-ancestors</u> directive and an X-Frame-Options<sup>p1056</sup> header are used in the same response, then X-Frame-Options<sup>p1056</sup> is ignored.

For web developers and conformance checkers, its value ABNE is:

```
X-Frame-Options = "DENY" / "SAMEORIGIN"
```

To **check a navigation response's adherence to `X-Frame-Options**`, given a <u>response</u> response, a <u>navigable</u><sup>p978</sup> navigable, a <u>CSP</u> list cspList, and an <u>origin</u><sup>p890</sup> destinationOrigin:

- 1. If *navigable* is not a <u>child navigable</u><sup>p981</sup>, then return true.</sup>
- 2. For each policy of cspList:
  - 1. If policy's disposition is not "enforce", then continue.
  - 2. If policy's directive set contains a frame-ancestors directive, then return true.
- 3. Let *rawXFrameOptions* be the result of <u>getting</u>, <u>decoding</u>, <u>and splitting</u> `<u>X-Frame-Options</u><sup>p1056</sup>` from *response*'s <u>header list</u>.
- 4. Let *xFrameOptions* be a new set.
- 5. For each value of rawXFrameOptions, append value, converted to ASCII lowercase, to xFrameOptions.
- 6. If *xFrameOptions*'s size is greater than 1, and *xFrameOptions* contains any of "deny", "allowall", or "sameorigin", then return false.

#### Note

The intention here is to block any attempts at applying  $X-Frame-Options^{p1056}$  which were trying to do something valid, but appear confused.

### Note

This is the only impact of the legacy `ALLOWALL` value on the processing model.

7. If *xFrameOptions*'s size is greater than 1, then return true.

#### Note

This means it contains multiple invalid values, which we treat the same way as if the header was omitted entirely.

- 8. If *xFrameOptions*[0] is "deny", then return false.
- 9. If xFrameOptions[0] is "sameorigin", then:
  - 1. Let containerDocument be navigable's container document<sup>p981</sup>.
  - 2. <u>While</u> *containerDocument* is not null:
    - 1. If containerDocument's origin is not same origin<sup>p891</sup> with destinationOrigin, then return false.
    - 2. Set containerDocument to containerDocument's container document<sup>p981</sup>.
- 10. Return true.

### Note

If we've reached this point then we have a lone invalid value (which could potentially be one the legacy `ALLOWALL` or `ALLOW-FROM` forms). These are treated as if the header were omitted entirely.

#### Example

The following table illustrates the processing of various values for the header, including non-conformant ones:

<b>X-Frame-Options</b> <sup>p1056</sup>		Result
`DENY`	4	embedding disallowed
`SAMEORIGIN`	9	same-origin embedding allowed
`INVALID`	×	embedding allowed
`ALLOWALL`	×	embedding allowed
`ALLOW-FROM=https://example.com/`	×	embedding allowed (from anywhere)

#### Example

The following table illustrates how various non-conformant cases involving multiple values are processed:

<u>`X-Frame-Options</u> <sup>p1056</sup> `	Result	
`SAMEORIGIN, SAMEORIGIN`	same-origin embedding allowed	
`SAMEORIGIN, DENY`	embedding disallowed	
`SAMEORIGIN,`	embedding disallowed	
`SAMEORIGIN, ALLOWALL`	embedding disallowed	
`SAMEORIGIN, INVALID`	embedding disallowed	
`ALLOWALL, INVALID`	embedding disallowed	
`ALLOWALL,`	embedding disallowed	
`INVALID, INVALID`	embedding allowed	

The same results are obtained whether the values are delivered in a single header whose value is comma-delimited, or in multiple headers.

# 7.7 The `Refresh<sup>p1058</sup>` header §<sup>p10</sup>

The `**Refresh**` HTTP response header is the HTTP-equivalent to a meta<sup>p186</sup> element with an <u>http-equiv<sup>p192</sup></u> attribute in the <u>Refresh</u> state<sup>p193</sup>. It takes the same value<sup>p195</sup> and works largely the same. Its processing model is detailed in <u>create and initialize a Document</u> object<sup>p1044</sup>.

# 7.8 Browser user interface considerations §p10

Browser user agents should provide the ability to  $navigate^{p1003}$ ,  $reload^{p1016}$ , and stop  $loading^{p1056}$  any top-level traversable  $p^{p979}$  in their top-level traversable set  $p^{p980}$ .

#### Example

For example, via a location bar and reload/stop button UI.

Browser user agents should provide the ability to <u>traverse by a delta<sup>p1016</sup></u> any <u>top-level traversable<sup>p979</sup></u> in their <u>top-level traversable</u> set<sup>p980</sup>.

#### Example

For example, via back and forward buttons, possibly including long-press abilities to change the delta.

It is suggested that such user agents allow traversal by deltas greater than one, to avoid letting a page "trap" the user by stuffing the session history with spurious entries. (For example, via repeated calls to <u>history.pushState()</u><sup>p938</sup> or <u>fragment navigations</u><sup>p1010</sup>.)

### Note

Some user agents have heuristics for translating a single "back" or "forward" button press into a larger delta, specifically to overcome such abuses. We are contemplating specifying these heuristics in <u>issue #7832</u>.

Browser user agents should offer users the ability to <u>create a fresh top-level traversable<sup>p980</sup></u>, given a user-provided or user agentdetermined initial <u>URL</u>.

#### Example

For example, via a "new tab" or "new window" button.

Browser user agents should offer users the ability to arbitrarily <u>close<sup>p985</sup></u> any <u>top-level traversable<sup>p979</sup></u> in their <u>top-level traversable</u> <u>set<sup>p980</sup></u>. For example, by clicking a "close tab" button.

Browser user agents may provide ways for the user to explicitly cause any <u>navigable<sup>p978</sup></u> (not just a <u>top-level traversable<sup>p979</sup></u>) to <u>navigate<sup>p1003</sup></u>, reload<sup>p1016</sup>, or stop loading<sup>p1056</sup>.

#### Example

For example, via a context menu.

Browser user agents may provide the ability for users to destroy a top-level traversable<sup>p984</sup>.

#### Example

For example, by force-closing a window containing one or more such top-level traversables<sup>p379</sup>.

When a user requests a <u>reload<sup>p1016</sup></u> of a <u>navigable<sup>p978</sup></u> whose <u>active session history entry<sup>p978</sup></u>'s <u>document state<sup>p994</sup></u>'s <u>resource<sup>p996</sup></u> is a <u>POST resource<sup>p996</sup></u>, the user agent should prompt the user to confirm the operation first, since otherwise transactions (e.g., purchases or database modifications) could be repeated.

When a user requests a <u>reload<sup>p1016</sup></u> of a <u>navigable<sup>p978</sup></u>, user agents may provide a mechanism for ignoring any caches when reloading.

All calls to <u>navigate  $p^{1003}$ </u> initiated by the mechanisms mentioned above must have the <u>userInvolvement  $p^{1003}$ </u> argument set to "<u>browser</u> <u>UI  $p^{1003}$ </u>".

All calls to reload  $p^{1016}$  initiated by the mechanisms mentioned above must have the <u>userInvolvement p^{1016}</u> argument set to "browser UI p^{1003}".

All calls to <u>traverse the history by a delta  $^{p1016}$ </u> initiated by the mechanisms mentioned above must not pass a value for the <u>sourceDocument</u><sup>*p1016*</sup> argument.

The above recommendations, and the data structures in this specification, are not meant to place restrictions on how user agents represent the session history to the user.

For example, although a <u>top-level traversable<sup>p979</sup></u>'s <u>session history entries<sup>p979</sup></u> are stored and maintained as a list, and the user agent is recommended to give an interface for <u>traversing that list by a delta<sup>p1016</sup></u>, a novel user agent could instead or in addition present a tree-like view, with each page having multiple "forward" pages that the user can choose between.

Similarly, although session history for all descendant <u>navigables<sup>p978</sup></u> is stored in their <u>traversable navigable<sup><math>p979</sup></u>, user agents could present the user with a more nuanced per-<u>navigable<sup>p978</sup></u> view of the session history.</u></sup></u></sup></u></sup>

Browser user agents may use a top-level browsing context<sup>p990</sup>'s is popup<sup>p987</sup> boolean for the following purposes:

- Deciding whether or not to provide a minimal web browser user interface for the corresponding top-level traversable<sup>p979</sup>.
- · Performing the optional steps in set up browsing context features.

In both cases user agents might additionally incorporate user preferences, or present a choice as to whether to go down the popup route.

User agents that provides a minimal user interface for such popups are encouraged to not hide the browser's location bar.

# 8 Web application APIs §p10

# 8.1 Scripting §<sup>p10</sup>

# 8.1.1 Introduction $S^{p10}$

Various mechanisms can cause author-provided executable code to run in the context of a document. These mechanisms include, but are probably not limited to:

- Processing of <u>script<sup>p648</sup></u> elements.
- Navigating to javascript: URLs<sup>p1008</sup>.
- Event handlers, whether registered through the DOM using addEventListener(), by explicit event handler content attributes<sup>p1119</sup>, by event handler IDL attributes<sup>p1118</sup>, or otherwise.
- Processing of technologies like SVG that have their own scripting features.

# 8.1.2 Agents and agent clusters §p10

## 8.1.2.1 Integration with the JavaScript agent formalism §P10

JavaScript defines the concept of an agent. This section gives the mapping of that language-level concept on to the web platform.

### Note

Conceptually, the <u>agent</u> concept is an architecture-independent, idealized "thread" in which JavaScript code runs. Such code can involve multiple globals/<u>realms</u><sup>p1065</sup> that can synchronously access each other, and thus needs to run in a single execution thread.

Two <u>Window<sup>p913</sup></u> objects having the same <u>agent</u> does not indicate they can directly access all objects created in each other's realms. They would have to be <u>same origin-domain<sup>p891</sup></u>; see <u>IsPlatformObjectSameOrigin<sup>p911</sup></u>.

The following types of agents exist on the web platform:

### Similar-origin window agent

Contains various Window<sup>p913</sup> objects which can potentially reach each other, either directly or by using document.domain<sup>p893</sup>.

If the encompassing agent cluster's is origin-keyed<sup>p1061</sup> is true, then all the <u>Window<sup>p913</sup></u> objects will be <u>same origin<sup>p891</sup></u>, can reach each other directly, and <u>document.domain<sup>p893</sup></u> will no-op.

#### Note

Two Window<sup>p913</sup> objects that are same origin<sup>p891</sup> can be in different similar-origin window agents<sup>p1060</sup>, for instance if they are each in their own browsing context group<sup>p991</sup>.

#### Dedicated worker agent

Contains a single <u>DedicatedWorkerGlobalScope<sup>p1210</sup></u>.

#### Shared worker agent

Contains a single <u>SharedWorkerGlobalScope<sup>p1210</sup></u>.

### Service worker agent

Contains a single <u>ServiceWorkerGlobalScope</u>.

#### Worklet agent

Contains a single WorkletGlobalScope<sup>p1226</sup> object.

Although a given worklet can have multiple realms, each such realm needs its own agent, as each realm can be executing code independently and at the same time as the others.

Only <u>shared plo60</u> and <u>dedicated worker agents plo60</u> allow the use of JavaScript <u>Atomics</u> APIs to potentially <u>block</u>.

To create an agent, given a boolean canBlock:

- 1. Let *signifier* be a new unique internal value.
- 2. Let candidateExecution be a new candidate execution.
- Let agent be a new agent whose [[CanBlock]] is canBlock, [[Signifier]] is signifier, [[CandidateExecution]] is candidateExecution, and [[IsLockFree1]], [[IsLockFree2]], and [[LittleEndian]] are set at the implementation's discretion.
- 4. Set agent's event loop<sup>p1104</sup> to a new event loop<sup>p1104</sup>.
- 5. Return agent.

For a realm realm, the agent whose [[Signifier]] is realm.[[AgentSignifier]] is the realm's agent.

The **relevant agent** for a <u>platform object</u> platformObject is platformObject's <u>relevant realm</u><sup>p1071</sup>'s <u>agent</u><sup>p1061</sup>.

#### Note

The agent equivalent of the current realm is the surrounding agent.

### 8.1.2.2 Integration with the JavaScript agent cluster formalism §P10

JavaScript also defines the concept of an <u>agent cluster</u>, which this standard maps to the web platform by placing agents appropriately when they are created using the <u>obtain a similar-origin window agent<sup>p1061</sup></u> or <u>obtain a worker/worklet agent<sup>p1062</sup></u> algorithms.

The <u>agent cluster</u> concept is crucial for defining the JavaScript memory model, and in particular among which <u>agents</u> the backing data of <u>SharedArrayBuffer</u> objects can be shared.

#### Note

Conceptually, the <u>agent cluster</u> concept is an architecture-independent, idealized "process boundary" that groups together multiple "threads" (<u>agents</u>). The <u>agent clusters</u> defined by the specification are generally more restrictive than the actual process boundaries implemented in user agents. By enforcing these idealized divisions at the specification level, we ensure that web developers see interoperable behavior with regard to shared memory, even in the face of varying and changing user agent process models.

An <u>agent cluster</u> has an associated **cross-origin isolation mode**, which is a <u>cross-origin isolation mode</u><sup>p991</sup>. It is initially "none<sup>p991</sup>".

An agent cluster has an associated is origin-keyed (a boolean), which is initially false.

The following defines the allocation of the agent clusters of similar-origin window agents<sup>p1060</sup>.

An **agent cluster key** is a site  $p^{891}$  or tuple origin  $p^{890}$ . Without web developer action to achieve origin-keyed agent clusters  $p^{894}$ , it will be a site  $p^{891}$ .

### Note

An equivalent formulation is that an <u>agent cluster key<sup>p1061</sup></u> can be a <u>scheme-and-host<sup>p891</sup></u> or an <u>origin<sup>p890</sup></u>.</u></sup></u></sup></u></sup>

To **obtain a similar-origin window agent**, given an <u>origin<sup>p890</sup></u> origin, a <u>browsing context group<sup>p991</sup></u> group, and a boolean *requestsOAC*, run these steps:

- 1. Let *site* be the result of <u>obtaining a site<sup>p891</sup></u> with *origin*.
- 2. Let key be site.

- 3. If group's cross-origin isolation mode<sup>p991</sup> is not "none<sup>p991</sup>", then set key to origin.
- Otherwise, if group's historical agent cluster key map<sup>p991</sup>[origin] exists, then set key to group's historical agent cluster key map<sup>p991</sup>[origin].
- 5. Otherwise:
  - 1. If *requestsOAC* is true, then set *key* to *origin*.
  - 2. Set group's historical agent cluster key map<sup>p991</sup>[origin] to key.
- 6. If group's agent cluster map <sup>p991</sup>[key] does not exist, then:
  - 1. Let *agentCluster* be a new <u>agent cluster</u>.
  - 2. Set agentCluster's cross-origin isolation mode<sup>p1061</sup> to group's cross-origin isolation mode<sup>p991</sup>.
  - 3. Set *agentCluster*'s is origin-keyed<sup>p1061</sup> to true if *key* equals *origin*; otherwise false.
  - 4. Add the result of <u>creating an agent<sup>p1061</sup></u>, given false, to *agentCluster*.
  - 5. Set group's agent cluster map<sup>p991</sup>[key] to agentCluster.
- 7. Return the single <u>similar-origin window agent<sup>p1060</sup></u> contained in *group*'s <u>agent cluster map<sup>p991</sup>[key]</u>.

# Note

This means that there is only one similar-origin window agent<sup>p1060</sup> per browsing context agent cluster. (However, <u>dedicated</u> worker<sup>p1060</sup> and <u>worklet agents<sup>p1060</sup></sub> might be in the same cluster.</u>)</u></sup>

The following defines the allocation of the agent clusters of all other types of agents.

To **obtain a worker/worklet agent**, given an <u>environment settings object<sup>p1064</sup></u> or null *outside settings*, a boolean *isTopLevel*, and a boolean *canBlock*, run these steps:

- 1. Let *agentCluster* be null.
- 2. If *isTopLevel* is true, then:
  - 1. Set *agentCluster* to a new <u>agent cluster</u>.
  - 2. Set *agentCluster*'s is origin-keyed  $p^{1061}$  to true.

### Note

These workers can be considered to be origin-keyed. However, this is not exposed through any APIs (in the way that originAgentCluster<sup>P895</sup> exposes the origin-keyedness for windows).

- 3. Otherwise:
  - 1. Assert: outside settings is not null.
  - 2. Let ownerAgent be outside settings's realm<sup>p1065</sup>'s agent<sup>p1061</sup>.
  - 3. Set *agentCluster* to the agent cluster which contains *ownerAgent*.
- 4. Let *agent* be the result of <u>creating an agent<sup>p1061</sup></u> given *canBlock*.
- 5. Add agent to agentCluster.
- 6. Return agent.

To **obtain a dedicated/shared worker agent**, given an <u>environment settings object<sup>p1064</sup></u> *outside settings* and a boolean *isShared*, return the result of <u>obtaining a worker/worklet agent<sup>p1062</sup></u> given *outside settings*, *isShared*, and true.

To **obtain a worklet agent**, given an <u>environment settings object<sup>p1064</sup></u> *outside settings*, return the result of <u>obtaining a worker/worklet</u> <u>agent<sup>p1062</sup></u> given *outside settings*, false, and false.

To **obtain a service worker agent**, return the result of <u>obtaining a worker/worklet agent<sup>p1062</sup></u> given null, true, and false.

#### Example

The following pairs of global objects are each within the same <u>agent cluster</u>, and thus can use <u>SharedArrayBuffer</u> instances to share memory with each other:

- A <u>Window<sup>p913</sup></u> object and a dedicated worker that it created.
- A worker (of any type) and a dedicated worker it created.
- A <u>Window<sup>p913</sup></u> object A and the <u>Window<sup>p913</sup></u> object of an <u>iframe<sup>p387</sup></u> element that A created that could be <u>same origin-domain<sup>p891</sup></u> with A.
- A Window<sup>p913</sup> object and a same origin-domain<sup>p891</sup> Window<sup>p913</sup> object that opened it.
- A Window<sup>p913</sup> object and a worklet that it created.

The following pairs of global objects are not within the same agent cluster, and thus cannot share memory:

- A <u>Window<sup>p913</sup></u> object and a shared worker it created.
- A worker (of any type) and a shared worker it created.
- A <u>Window<sup>p913</sup></u> object and a service worker it created.
- A <u>Window<sup>p913</sup></u> object A and the <u>Window<sup>p913</sup></u> object of an <u>iframe<sup>p387</sup></u> element that A created that cannot be <u>same origin-domain<sup>p891</sup></u> with A.
- Any two Window<sup>p913</sup> objects with no opener or ancestor relationship. This holds even if the two Window<sup>p913</sup> objects are same origin<sup>p891</sup>.

## 8.1.3 Realms and their counterparts §p10

The JavaScript specification introduces the <u>realm</u> concept, representing a global environment in which script is run. Each realm comes with an <u>implementation-defined global object<sup>p1065</sup></u>; much of this specification is devoted to defining that global object and its properties.

For web specifications, it is often useful to associate values or algorithms with a realm/global object pair. When the values are specific to a particular type of realm, they are associated directly with the global object in question, e.g., in the definition of the Window<sup>p913</sup> or WorkerGlobalScope<sup>p1208</sup> interfaces. When the values have utility across multiple realms, we use the <u>environment settings object<sup>p1064</sup></u> concept.

Finally, in some cases it is necessary to track associated values before a realm/global object/environment settings object even comes into existence (for example, during navigation<sup>p1003</sup>). These values are tracked in the <u>environment<sup>p1063</sup></u> concept.

## 8.1.3.1 Environments $S^{p10}$

An **environment** is an object that identifies the settings of a current or potential execution environment (i.e., a <u>navigation</u> params<sup>p1002</sup>'s reserved environment<sup>p1002</sup> or a request's reserved client). An <u>environment<sup>p1063</sup></u> has the following fields:

#### An id

An opaque string that uniquely identifies this environment<sup>p1063</sup>.

#### A creation URL

A URL that represents the location of the resource with which this <u>environment<sup>p1063</sup></u> is associated.

### Note

In the case of a  $Window^{p913}$  environment settings object<sup>p1064</sup>, this URL might be distinct from its global object<sup>p1065</sup>'s associated <u>Document<sup>p915</sup>'s URL</u>, due to mechanisms such as <u>history.pushState()</u><sup>p938</sup> which modify the latter.

## A top-level creation URL

Null or a <u>URL</u> that represents the <u>creation URL<sup>p1063</sup></u> of the "top-level" <u>environment<sup>p1063</sup></u>. It is null for workers and worklets.

### A top-level origin

A <u>for now</u> <u>implementation-defined</u> value, null, or an <u>origin<sup>p890</sup></u>. For a "top-level" potential execution environment it is null (i.e., when there is no response yet); otherwise it is the "top-level" <u>environment<sup>p1063</sup></u>'s <u>origin<sup>p1064</sup></u>. For a dedicated worker or worklet it is the <u>top-level origin<sup>p1064</sup></u> of its creator. For a shared or service worker it is an <u>implementation-defined</u> value.

# Note

This is distinct from the top-level creation URL<sup>p1063</sup>'s origin when sandboxing, workers, and worklets are involved.

#### A target browsing context

Null or a target browsing context<sup>p987</sup> for a navigation request.

#### An active service worker

Null or a service worker that controls the environment<sup>p1063</sup>.

#### An execution ready flag

A flag that indicates whether the environment setup is done. It is initially unset.

Specifications may define **environment discarding steps** for environments. The steps take an <u>environment<sup>p1063</sup></u> as input.

#### Note

The <u>environment discarding steps</u><sup>p1064</sup> are run for only a select few environments: the ones that will never become execution ready because, for example, they failed to load.

### 8.1.3.2 Environment settings objects §p10

An **environment settings object** is an <u>environment plo63</u> that additionally specifies algorithms for:

#### A realm execution context

A JavaScript execution context shared by all scripts<sup>p648</sup> that use this settings object, i.e., all scripts in a given <u>realm</u>. When we <u>run a</u> classic script<sup>p1083</sup> or <u>run a module script<sup>p1084</sup></u>, this execution context becomes the top of the JavaScript execution context stack, on top of which another execution context specific to the script in question is pushed. (This setup ensures <u>Source Text Module Record</u>'s <u>Evaluate</u> knows which realm to use.)

#### A module map

A module map<sup>p1101</sup> that is used when importing JavaScript modules.

#### An API base URL

A URL used by APIs called by scripts that use this environment settings object<sup>p1064</sup> to parse URLs<sup>p96</sup>.

#### An origin

An origin<sup>p890</sup> used in security checks.

#### A policy container

A policy container<sup>p909</sup> containing policies used for security checks.

### A cross-origin isolated capability

A boolean representing whether scripts that use this <u>environment settings object<sup>p1064</sup></u> are allowed to use APIs that require crossorigin isolation.

#### A time origin

A number used as the baseline for performance-related timestamps. [HRT]<sup>p1458</sup>

An <u>environment settings object<sup>p1064</sup></u> also has an **outstanding rejected promises weak set** and an **about-to-be-notified rejected promises list**, used to track <u>unhandled promise rejections<sup>p1087</sup></u>. The <u>outstanding rejected promises weak set<sup>p1064</sup></u> must not create strong references to any of its members, and implementations are free to limit its size, e.g. by removing old entries from it when new ones are added.

An <u>environment settings object<sup>p1064</sup></u>'s **responsible event loop** is its <u>global object<sup>p1065</sup></u>'s <u>relevant agent<sup>p1061</sup></u>'s <u>event loop</u><sup>p1104</sup>.

## 8.1.3.3 Realms, settings objects, and global objects §P10

A **global object** is a JavaScript object that is the [[GlobalObject]] field of a <u>realm</u>.

### Note

In this specification, all <u>realms</u> are <u>created</u><sup>p1065</sup> with <u>global objects</u><sup>p1065</sup> that are either <u>Window</u><sup>p913</sup>, <u>WorkerGlobalScope</u><sup>p1208</sup>, or <u>WorkletGlobalScope</u><sup>p1226</sup> objects.

There is always a 1-to-1-to-1 mapping between realms, global objects <sup>p1065</sup>, and environment settings objects <sup>p1064</sup>:

- A realm has a [[HostDefined]] field, which contains the realm's settings object.
- A realm has a [[GlobalObject]] field, which contains the realm's global object.
- Each <u>global object<sup>p1065</sup></u> in this specification is created during the <u>creation<sup>p1065</sup></u> of a corresponding <u>realm</u>, known as **the global object's realm**.
- Each global object<sup>p1065</sup> in this specification is created alongside a corresponding <u>environment settings object<sup>p1064</sup></u>, known as its <u>relevant settings object<sup>p1071</sup></u>.
- An <u>environment settings object<sup>p1064</sup></u>'s <u>realm execution context<sup>p1064</sup></u>'s Realm component is the environment settings object's realm.
- An <u>environment settings object<sup>p1064</sup></u>'s <u>realm<sup>p1065</sup></u> then has a [[GlobalObject]] field, which contains the environment settings object's global object.

To **create a new realm** in an <u>agent</u> agent, optionally with instructions to create a global object or a global **this** binding (or both), the following steps are taken:

- 1. Perform InitializeHostDefinedRealm() with the provided customizations for creating the global object and the global **this** binding.
- 2. Let realm execution context be the running JavaScript execution context.

### Note

This is the JavaScript execution context created in the previous step.

- 3. Remove realm execution context from the JavaScript execution context stack.
- 4. Let *realm* be *realm* execution context's Realm component.
- 5. If *agent*'s <u>agent cluster</u>'s <u>cross-origin isolation mode</u><sup>p1061</sup> is "<u>none<sup>p991</sup></u>", then:
  - 1. Let global be realm's global object<sup>p1065</sup>.
  - 2. Let status be ! global.[[Delete]]("SharedArrayBuffer").
  - 3. Assert: status is true.

#### Note

This is done for compatibility with web content and there is some hope that this can be removed in the future. Web developers can still get at the constructor through new WebAssembly.Memory({ shared:true, initial:0, maximum:0 }).buffer.constructor.

6. Return realm execution context.

When defining algorithm steps throughout this specification, it is often important to indicate what <u>realm</u> is to be used—or, equivalently, what <u>global object<sup>p1065</sup></u> or <u>environment settings object<sup>p1064</sup></u> is to be used. In general, there are at least four possibilities:

#### Entry

This corresponds to the script that initiated the currently running script action: i.e., the function or script that the user agent called into when it called into author code.

#### Incumbent

This corresponds to the most-recently-entered author function or script on the stack, or the author function or script that originally

scheduled the currently-running callback.

#### Current

This corresponds to the currently-running function object, including built-in user-agent functions which might not be implemented as JavaScript. (It is derived from the <u>current realm</u>.)

#### Relevant

Every <u>platform object</u> has a <u>relevant realm</u><sup>p1071</sup>, which is roughly the <u>realm</u> in which it was created. When writing algorithms, the most prominent <u>platform object</u> whose <u>relevant realm</u><sup>p1071</sup> might be important is the **this** value of the currently-running function object. In some cases, there can be other important <u>relevant realm</u><sup>p1071</sup>, such as those of any arguments.

Note how the <u>entry  $p^{1065}$ </u>, incumbent  $p^{1065}$ , and <u>current  $p^{1066}$ </u> concepts are usable without qualification, whereas the <u>relevant  $p^{1066}$ </u> concept must be applied to a particular <u>platform object</u>.

#### **∆Warning!**

The incumbent<sup>p1065</sup> and entry<sup>p1065</sup> concepts should not be used by new specifications, as they are excessively complicated and unintuitive to work with. We are working to remove almost all existing uses from the platform: see issue #1430 for incumbent<sup>p1065</sup>, and issue #1431 for entry<sup>p1065</sup>.

In general, web platform specifications should use the <u>relevant</u><sup>p1066</sup> concept, applied to the object being operated on (usually the **this** value of the current method). This mismatches the JavaScript specification, where <u>current</u><sup>p1066</sup> is generally used as the default (e.g., in determining the <u>realm</u> whose Array constructor should be used to construct the result in Array.prototype.map). But this inconsistency is so embedded in the platform that we have to accept it going forward.

#### Example

Consider the following pages, with a.html being loaded in a browser window, b.html being loaded in an <u>iframe<sup>p387</sup></u> as shown, and c.html and d.html omitted (they can simply be empty documents):

```
<!-- a.html -->
<!DOCTYPE html>
<html lang="en">
<title>Entry page</title>
<iframe src="b.html"></iframe></iframe>
<button onclick="frames[0].hello()">Hello</button>
<!--b.html -->
<!DOCTYPE html>
<html lang="en">
<title>Incumbent page</title>
<iframe src="c.html" id="c"></iframe></iframe>
<iframe src="d.html" id="d"></iframe></iframe>
<script>
  const c = document.querySelector("#c").contentWindow;
  const d = document.querySelector("#d").contentWindow;
  window.hello = () \Rightarrow {
    c.print.call(d);
  };
</script>
```

Each page has its own browsing context<sup>p987</sup>, and thus its own realm, global object<sup>p1065</sup>, and environment settings object<sup>p1064</sup>.

When the print()<sup>p1149</sup> method is called in response to pressing the button in a.html, then:

- The <u>entry realm<sup>p1067</sup></u> is that of a.html.
- The incumbent realm<sup>p1068</sup> is that of b.html.
- The current realm is that of c.html (since it is the print()<sup>p1149</sup> method from c.html whose code is running).

• The <u>relevant realm<sup>p1071</sup></u> of the object on which the <u>print()<sup>p1149</sup></u> method is being called is that of d.html.

### Example

One reason why the <u>relevant<sup>p1066</sup></u> concept is generally a better default choice than the <u>current<sup>p1066</sup></u> concept is that it is more suitable for creating an object that is to be persisted and returned multiple times. For example, the <u>navigator.getBattery()</u> method creates promises in the <u>relevant realm<sup>p1071</sup></u> for the <u>Navigator<sup>p1150</sup></u> object on which it is invoked. This has the following impact: [<u>BATTERY]<sup>p1455</sup></u>

```
<!-- outer.html -->
<!DOCTYPE html>
<html lang="en">
<title>Relevant realm demo: outer page</title>
<script>
  function doTest() {
    const promise = navigator.getBattery.call(frames[0].navigator);
   console.log(promise instanceof Promise);
                                                     // logs false
   console.log(promise instanceof frames[0].Promise); // logs true
   frames[0].hello();
 }
</script>
<iframe src="inner.html" onload="doTest()"></iframe>
<!-- inner.html -->
<!DOCTYPE html>
<html lang="en">
<title>Relevant realm demo: inner page</title>
<script>
  function hello() {
   const promise = navigator.getBattery();
   console.log(promise instanceof Promise); // logs true
   console.log(promise instanceof parent.Promise); // logs false
 }
</script>
```

If the algorithm for the getBattery() method had instead used the current realm, all the results would be reversed. That is, after the first call to getBattery() in outer.html, the Navigator<sup>p1150</sup> object in inner.html would be permanently storing a Promise object created in outer.html's realm, and calls like that inside the hello() function would thus return a promise from the "wrong" realm. Since this is undesirable, the algorithm instead uses the relevant realm<sup>p1071</sup>, giving the sensible results indicated in the comments above.

The rest of this section deals with formally defining the <u>entry  $p^{1065}$ </u>, <u>incumbent  $p^{1065}$ </u>, <u>current  $p^{1066}$ </u>, and <u>relevant  $p^{1066}$ </u> concepts.

# 8.1.3.3.1 Entry §p10

The process of <u>calling scripts<sup>p1083</sup></u> will push or pop <u>realm execution contexts<sup>p1064</sup></u> onto the <u>JavaScript execution context stack</u>, interspersed with other <u>execution contexts</u>.

With this in hand, we define the **entry execution context** to be the most recently pushed item in the JavaScript execution context stack that is a realm execution context  $p^{1064}$ . The **entry realm** is the entry execution context  $p^{1067}$ 's Realm component.

Then, the **entry settings object** is the <u>environment settings object</u><sup>p1065</sup> of the <u>entry realm</u><sup>p1067</sup>.

Similarly, the **entry global object** is the <u>global object<sup>p1065</sup></u> of the <u>entry realm<sup>p1067</sup></u>.

# 8.1.3.3.2 Incumbent §<sup>p10</sup>

All <u>JavaScript execution contexts</u> must contain, as part of their code evaluation state, a **skip-when-determining-incumbent counter** value, which is initially zero. In the process of <u>preparing to run a callback</u><sup>p1068</sup> and <u>cleaning up after running a callback</u><sup>p1068</sup>, this value will be incremented and decremented.

Every <u>event loop <sup>p1104</sup></u> has an associated **backup incumbent settings object stack**, initially empty. Roughly speaking, it is used to determine the incumbent settings object <sup>p1068</sup> when no author code is on the stack, but author code is responsible for the current algorithm having been run in some way. The process of <u>preparing to run a callback <sup>p1068</sup></u> and <u>cleaning up after running a callback <sup>p1068</sup></u> manipulate this stack. [WEBIDL]<sup>p1463</sup>

When Web IDL is used to invoke author code, or when HostEnqueuePromiseJob<sup>p1099</sup> invokes a promise job, they use the following algorithms to track relevant data for determining the incumbent settings object<sup>p1068</sup>:

To **prepare to run a callback** with an <u>environment settings object<sup>p1064</sup></u> settings:

- 1. Push settings onto the backup incumbent settings object stack<sup>p1068</sup>.
- 2. Let *context* be the topmost script-having execution context<sup>p1068</sup>.
- 3. If context is not null, increment context's skip-when-determining-incumbent counter<sup>p1068</sup>.

# To clean up after running a callback with an <u>environment settings object<sup>p1064</sup></u> settings:

1. Let *context* be the topmost script-having execution context<sup>p1068</sup>.

#### Note

This will be the same as the topmost script-having execution context<sup>p1068</sup> inside the corresponding invocation of prepare to run a callback<sup>p1068</sup>.</sup>

- 2. If context is not null, decrement context's skip-when-determining-incumbent counter<sup>p1068</sup>.
- 3. Assert: the topmost entry of the backup incumbent settings object stack<sup>p1068</sup> is settings.
- 4. Remove settings from the backup incumbent settings object stack<sup>p1068</sup>.

Here, the **topmost script-having execution context** is the topmost entry of the <u>JavaScript execution context stack</u> that has a nonnull ScriptOrModule component, or null if there is no such entry in the <u>JavaScript execution context stack</u>.

With all this in place, the incumbent settings object is determined as follows:

- 1. Let *context* be the topmost script-having execution context<sup>p1068</sup>.
- 2. If *context* is null, or if *context*'s <u>skip-when-determining-incumbent counter<sup>p1068</sup></u> is greater than zero, then:
  - 1. Assert: the backup incumbent settings object stack<sup>p1068</sup> is not empty.

#### Note

This assert would fail if you try to obtain the incumbent settings  $object^{p1068}$  from inside an algorithm that was triggered neither by calling scripts<sup>p1083</sup> nor by Web IDL invoking a callback. For example, it would trigger if you tried to obtain the incumbent settings  $object^{p1068}$  inside an algorithm that ran periodically as part of the event  $loop^{p104}$ , with no involvement of author code. In such cases the incumbent  $p^{p1065}$  concept cannot be used.

- 2. Return the topmost entry of the backup incumbent settings object stack<sup>p1068</sup>.
- 3. Return *context*'s Realm component's <u>settings object<sup>p1065</sup></u>.

Then, the **incumbent realm** is the <u>realm</u><sup>p1065</sup> of the <u>incumbent settings object</u><sup>p1068</sup>.

Similarly, the **incumbent global object** is the global object<sup>p1065</sup> of the incumbent settings object<sup>p1068</sup>.

The following series of examples is intended to make it clear how all of the different mechanisms contribute to the definition of the incumbent<sup>p1068</sup> concept:

#### Example

Consider the following starter example:

```
<!DOCTYPE html>
<iframe></iframe>
<script>
frames[0].postMessage("some data", "*");
</script>
```

There are two interesting <u>environment settings objects  $p^{1064}$ </u> here: that of window, and that of frames[0]. Our concern is: what is the incumbent settings object  $p^{1068}$  at the time that the algorithm for <u>postMessage()</u> executes?

It should be that of window, to capture the intuitive notion that the author script responsible for causing the algorithm to happen is executing in window, not frames[0]. This makes sense: the window post message steps<sup>p1181</sup> use the incumbent settings object<sup>p1068</sup> to determine the <u>source<sup>p1170</sup></u> property of the resulting <u>MessageEvent<sup>p1169</sup></u>, and in this case window is definitely the source of the message.

Let us now explain how the steps given above give us our intuitively-desired result of window's relevant settings object<sup>p1071</sup>.

When the window post message steps<sup>p1181</sup> look up the incumbent settings object<sup>p1068</sup>, the topmost script-having execution context<sup>p1068</sup> will be that corresponding to the script<sup>p648</sup> element: it was pushed onto the JavaScript execution context stack as part of ScriptEvaluation during the <u>run a classic script<sup>p1083</sup></u> algorithm. Since there are no Web IDL callback invocations involved, the context's <u>skip-when-determining-incumbent counter<sup>p1068</sup></u> is zero, so it is used to determine the <u>incumbent settings object<sup>p1068</sup></u>; the result is the <u>environment settings object<sup>p1064</sup></u> of window.

(Note how the <u>environment settings object<sup>p1064</sup></u> of frames[0] is the <u>relevant settings object<sup>p1071</sup></u> of <u>this</u> at the time the <u>postMessage()</u> <sup>p1181</sup> method is called, and thus is involved in determining the *target* of the message. Whereas the incumbent is used to determine the *source*.)

#### Example

Consider the following more complicated example:

```
<!DOCTYPE html>
<iframe></iframe>
<script>
const bound = frames[0].postMessage.bind(frames[0], "some data", "*");
window.setTimeout(bound);
</script>
```

This example is very similar to the previous one, but with an extra indirection through Function.prototype.bind as well as setTimeout()<sup>p1143</sup>. But, the answer should be the same: invoking algorithms asynchronously should not change the incumbent<sup>p1065</sup> concept.

This time, the result involves more complicated mechanisms:

When bound is <u>converted</u> to a Web IDL callback type, the <u>incumbent settings object<sup>p1068</sup></u> is that corresponding to window (in the same manner as in our starter example above). Web IDL stores this as the resulting callback value's <u>callback context</u>.

When the task<sup>p1105</sup> posted by setTimeout().<sup>p1143</sup> executes, the algorithm for that task uses Web IDL to invoke the stored callback value. Web IDL in turn calls the above prepare to run a callback<sup>p1068</sup> algorithm. This pushes the stored callback context onto the backup incumbent settings object stack<sup>p1068</sup>. At this time (inside the timer task) there is no author code on the stack, so the topmost script-having execution context<sup>p1068</sup> is null, and nothing gets its skip-when-determining-incumbent counter.<sup>p1068</sup> incremented.

Invoking the callback then calls bound, which in turn calls the postMessage()<sup>p1181</sup> method of frames[0]. When the postMessage()<sup>p1181</sup> algorithm looks up the incumbent settings object<sup>p1068</sup>, there is still no author code on the stack, since the bound function just directly calls the built-in method. So the topmost script-having execution context<sup>p1068</sup> will be null: the JavaScript execution context stack only contains an execution context corresponding to postMessage()<sup>p1181</sup>, with no ScriptEvaluation context or similar below it.

This is where we fall back to the <u>backup incumbent settings object stack<sup>p1068</sup></u>. As noted above, it will contain as its topmost entry the <u>relevant settings object<sup>p1071</sup></u> of window. So that is what is used as the <u>incumbent settings object<sup>p1068</sup></u> while executing the

### Example

Consider this final, even more convoluted example:

```
<!-- a.html -->
<!DOCTYPE html>
<button>click me</button>
<iframe></iframe>
<script>
const bound = frames[0].location.assign.bind(frames[0].location, "https://example.com/");
document.guerySelector("button").addEventListener("click", bound);
</script>
<!-- b.html -->
<!DOCTYPE html>
<iframe src="a.html"></iframe></iframe>
<script>
  const iframe = document.guerySelector("iframe");
  iframe.onload = function onLoad() {
    iframe.contentWindow.document.querySelector("button").click();
 };
</script>
```

Again there are two interesting <u>environment settings objects<sup>p1064</sup></u> in play: that of a.html, and that of b.html. When the <u>location.assign()<sup>p933</sup></u> method triggers the <u>Location-object navigate<sup>p930</sup></u> algorithm, what will be the <u>incumbent settings</u> <u>object<sup>p1068</sup></u>? As before, it should intuitively be that of a.html: the <u>click</u> listener was originally scheduled by a.html, so even if something involving b.html causes the listener to fire, the <u>incumbent<sup>p1065</sup></u> responsible is that of a.html.

The callback setup is similar to the previous example: when bound is <u>converted</u> to a Web IDL callback type, the <u>incumbent settings</u> <u>object  $p_{1068}$ </u> is that corresponding to a.html, which is stored as the callback's <u>callback context</u>.

When the <u>click()</u><sup>p827</sup> method is called inside b.html, it <u>dispatches</u> a <u>click</u> event on the button that is inside a.html. This time, when the <u>prepare to run a callback</u><sup>p1068</sup> algorithm executes as part of event dispatch, there *is* author code on the stack; the topmost script-having execution context<sup>p1068</sup> is that of the onLoad function, whose <u>skip-when-determining-incumbent counter</u><sup>p1068</sup> gets incremented. Additionally, a.html's <u>environment settings object</u><sup>p1064</sup> (stored as the <u>EventHandler</u><sup>p1122</sup>'s <u>callback context</u>) is pushed onto the <u>backup incumbent settings object stack</u><sup>p1068</sup>.

Now, when the Location-object navigate  $p^{p30}$  algorithm looks up the incumbent settings object  $p^{1068}$ , the topmost script-having execution context  $p^{1068}$  is still that of the onLoad function (due to the fact we are using a bound function as the callback). Its skip-when-determining-incumbent counter  $p^{1068}$  value is one, however, so we fall back to the backup incumbent settings object stack  $p^{1068}$ . This gives us the environment settings object  $p^{1064}$  of a.html, as expected.

Note that this means that even though it is the <u>iframe<sup>p387</sup></u> inside a.html that navigates, it is a.html itself that is used as the source <u>Document<sup>p128</sup></u>, which determines among other things the <u>request client</u>. This is <u>perhaps the only justifiable use of the</u> incumbent concept on the web platform; in all other cases the consequences of using it are simply confusing and we hope to one day switch them to use <u>current<sup>p1066</sup></u> or <u>relevant<sup>p1066</sup></u> as appropriate.

# 8.1.3.3.3 Current §p10

The JavaScript specification defines the current realm, also known as the "current Realm Record". [JAVASCRIPT]<sup>p1459</sup>

Then, the **current settings object** is the <u>environment settings object<sup>p1065</sup></u> of the <u>current realm</u>.

Similarly, the **current global object** is the global object<sup>p1065</sup> of the <u>current realm</u>.

# 8.1.3.3.4 Relevant §p10

The relevant realm for a platform object is the value of its [[Realm]] field.

Then, the **relevant settings object** for a <u>platform object</u> o is the <u>environment settings object<sup>p1065</sup></u> of the <u>relevant realm<sup>p1071</sup></u> for o.

Similarly, the **relevant global object** for a <u>platform object</u> o is the <u>global object</u><sup>p1065</sup> of the <u>relevant realm</u><sup>p1071</sup> for o.

## 8.1.3.4 Enabling and disabling scripting $\delta^{p10}$

Scripting is enabled for an environment settings object<sup>p1064</sup> settings when all of the following conditions are true:

- The user agent supports scripting.
- The user has not disabled scripting for settings at this time. (User agents may provide users with the option to disable scripting globally, or in a finer-grained manner, e.g., on a per-origin basis, down to the level of individual environment settings objects<sup>p1064</sup>.)



Either settings's global object<sup>p1065</sup> is not a Window<sup>p913</sup> object, or settings's global object<sup>p1065</sup>'s associated
 Document<sup>p915</sup>'s active sandboxing flag set<sup>p908</sup> does not have its sandboxed scripts browsing context flag<sup>p906</sup> set.

**Scripting is disabled** for an <u>environment settings object<sup>p1064</sup></u> when scripting is not <u>enabled<sup>p1071</sup></u> for it, i.e., when any of the above conditions are false.

**Scripting is enabled** for a node *node* if *node*'s <u>node document</u>'s <u>browsing context</u><sup>p988</sup> is non-null, and <u>scripting is enabled</u><sup>p1071</sup> for *node*'s <u>relevant settings object</u><sup>p1071</sup>.

**Scripting is disabled** for a node when scripting is not <u>enabled</u><sup>p1071</sup>, i.e., when its <u>node document</u>'s <u>browsing context</u><sup>p988</sup> is null or when <u>scripting is disabled</u><sup>p1071</sup> for its <u>relevant settings object</u><sup>p1071</sup>.</sup>

### 8.1.3.5 Secure contexts §<sup>p10</sup>

An <u>environment place</u> environment is a **secure context** if the following algorithm returns true:

- 1. If *environment* is an <u>environment settings object<sup>p1064</sup></u>, then:
  - 1. Let global be environment's global object<sup>p1065</sup>.
  - 2. If *global* is a <u>WorkerGlobalScope<sup>p1208</sup></u>, then:
    - 1. If global's owner set  $p^{1208}$  [0]'s relevant settings object  $p^{1071}$  is a secure context  $p^{1071}$ , then return true.

# Note

We only need to check the 0th item since they will necessarily all be consistent.

- 2. Return false.
- 3. If *global* is a <u>WorkletGlobalScope<sup>p1226</sup></u>, then return true.

# Note

Worklets can only be created in secure contexts.

- If the result of <u>Is url potentially trustworthy?</u> given *environment*'s <u>top-level creation URL<sup>p1063</sup></u> is "Potentially Trustworthy", then return true.
- 3. Return false.

An <u>environment<sup>p1063</sup></u> is a **non-secure context** if it is not a <u>secure context<sup>p1071</sup></u>.

# 8.1.4 Script processing model $S^{p10}$

### 8.1.4.1 Scripts §p10

A script is one of two possible structs (namely, a classic script<sup>p1072</sup> or a module script<sup>p1072</sup>). All scripts have:

### A settings object

An <u>environment settings object<sup>p1064</sup></u>, containing various settings that are shared with other <u>scripts<sup>p1072</sup></u> in the same context.

#### A record

One of the following:

- a <u>script record</u>, for <u>classic scripts</u><sup>p1072</sup>;
- a <u>Source Text Module Record</u>, for <u>JavaScript module scripts</u><sup>p1072</sup>;
- a <u>Synthetic Module Record</u>, for <u>CSS module scripts<sup>p1072</sup></u> and <u>JSON module scripts<sup>p1072</sup></u>
- null, representing a parsing failure.

### A parse error

A JavaScript value, which has meaning only if the record<sup>p1072</sup> is null, indicating that the corresponding script source text could not be parsed.

### Note

This value is used for internal tracking of immediate parse errors when <u>creating scripts<sup>p1080</sup></u>, and is not to be used directly. Instead, consult the <u>error to rethrow<sup>p1072</sup></u> when determining "what went wrong" for this script.

### An error to rethrow

A JavaScript value representing an error that will prevent evaluation from succeeding. It will be re-thrown by any attempts to run<sup>p1083</sup> the script.

### Note

This could be the script's parse error<sup>p1072</sup>, but in the case of a module script<sup>p1072</sup> it could instead be the parse error<sup>p1072</sup> from one of its dependencies, or an error from resolve a module specifier<sup>p1089</sup>.

### Note

Since this exception value is provided by the JavaScript specification, we know that it is never null, so we use null to signal that no error has occurred.

#### Fetch options

Null or a <u>script fetch options<sup>p1073</sup></u>, containing various options related to fetching this script or <u>module scripts<sup>p1072</sup></u> that it imports.

#### A base URL

Null or a base <u>URL</u> used for <u>resolving module specifiers</u><sup>p1089</sup>. When non-null, this will either be the URL from which the script was obtained, for external scripts, or the <u>document base URL</u><sup>p95</sup> of the containing document, for inline scripts.

A **classic script** is a type of <u>script<sup>p1072</sup></u> that has the following additional <u>item</u>:

### A muted errors boolean

A boolean which, if true, means that error information will not be provided for errors in this script. This is used to mute errors for cross-origin scripts, since that can leak private information.

A **module script** is another type of script<sup>p1072</sup>. It has no additional items.

Module scripts<sup>p1072</sup> can be classified into three types:

- A module script<sup>p1072</sup> is a JavaScript module script if its record<sup>p1072</sup> is a Source Text Module Record.
- A module script<sup>p1072</sup> is a CSS module script if its record<sup>p1072</sup> is a Synthetic Module Record, and it was created via the create a CSS module script<sup>p1082</sup> algorithm. CSS module scripts represent a parsed CSS stylesheet.
- A module script<sup>p1072</sup> is a **JSON module script** if its record<sup>p1072</sup> is a Synthetic Module Record, and it was created via the

create a JSON module script<sup>p1082</sup> algorithm. JSON module scripts represent a parsed JSON document.

#### Note

As CSS stylesheets and JSON documents do not import dependent modules, and do not throw exceptions on evaluation, the <u>fetch</u> options<sup>p1072</sup> and <u>base URL<sup>p1072</sup></u> of <u>CSS module scripts<sup>p1072</sup></u> and <u>JSON module scripts<sup>p1072</sup></u> and are always null.

#### The **active script** is determined by the following algorithm:

- 1. Let record be GetActiveScriptOrModule().
- 2. If record is null, return null.
- 3. Return record.[[HostDefined]].

### Note

The <u>active script<sup>p1073</sup></u> concept is so far only used by the <u>import()</u> feature, to determine the <u>base URL<sup>p1072</sup></u> to use for resolving relative module specifiers.

### 8.1.4.2 Fetching scripts §p10

This section introduces a number of algorithms for fetching scripts, taking various necessary inputs and resulting in <u>classic<sup>p1072</sup></u> or <u>module scripts<sup>p1072</sup></u>.

Script fetch options is a struct with the following items:

#### cryptographic nonce

The cryptographic nonce metadata used for the initial fetch and for fetching any imported modules

#### integrity metadata

The integrity metadata used for the initial fetch

#### parser metadata

The parser metadata used for the initial fetch and for fetching any imported modules

#### credentials mode

The <u>credentials mode</u> used for the initial fetch (for <u>module scripts<sup>p1072</sup></u>) and for fetching any imported modules (for both <u>module</u> scripts<sup>p1072</sup> and <u>classic scripts<sup>p1072</sup></u>)

#### referrer policy

The referrer policy used for the initial fetch and for fetching any imported modules

#### Note

This policy can mutate after a <u>module script<sup>p1072</sup>'s response</u> is received, to be the <u>referrer policy parsed</u> from the <u>response</u>, and used when fetching any module dependencies.

#### render-blocking

The boolean value of <u>render-blocking</u> used for the initial fetch and for fetching any imported modules. Unless otherwise stated, its value is false.

### fetch priority

The priority used for the initial fetch

### Note

Recall that via the <u>import()</u> feature, <u>classic scripts<sup>p1072</sup></u> can import <u>module scripts<sup>p1072</sup></u>.

The **default classic script fetch options** are a script fetch options<sup>p1073</sup> whose cryptographic nonce<sup>p1073</sup> is the empty string, integrity metadata<sup>p1073</sup> is the empty string, parser metadata<sup>p1073</sup> is "not-parser-inserted", credentials mode<sup>p1073</sup> is "same-origin", referrer

policy<sup>p1073</sup> is the empty string, and <u>fetch priority<sup>p1073</sup></u> is "auto".

Given a request request and a script fetch options<sup>p1073</sup> options, we define:

#### set up the classic script request

Set *request*'s cryptographic nonce metadata to *options*'s cryptographic nonce<sup>p1073</sup>, its integrity metadata to *options*'s integrity metadata<sup>p1073</sup>, its parser metadata to *options*'s parser metadata<sup>p1073</sup>, its referrer policy to *options*'s referrer policy<sup>p1073</sup>, its renderblocking to *options*'s render-blocking<sup>p1073</sup>, and its priority to *options*'s fetch priority<sup>p1073</sup>.

#### set up the module script request

Set *request*'s cryptographic nonce metadata to *options*'s cryptographic nonce<sup>p1073</sup>, its integrity metadata to *options*'s integrity metadata<sup>p1073</sup>, its parser metadata to *options*'s parser metadata<sup>p1073</sup>, its credentials mode to *options*'s credentials mode<sup>p1073</sup>, its referrer policy to *options*'s referrer policy<sup>p1073</sup>, its render-blocking to *options*'s render-blocking<sup>p1073</sup>, and its priority to *options*'s fetch priority<sup>p1073</sup>.

To **get the descendant script fetch options** given a <u>script fetch options</u><sup>p1073</sup></sup> originalOptions, a <u>URL</u> url, and an <u>environment settings</u> <u>object</u><sup><math>p1064</sup> settingsObject:</sup>

- 1. Let newOptions be a copy of originalOptions.
- 2. Let *integrity* be the empty string.
- If settingsObject's global object<sup>p1065</sup> is a Window<sup>p913</sup> object, then set integrity to the result of resolving a module integrity metadata<sup>p1074</sup> with *url* and settingsObject.
- 4. Set *newOptions*'s <u>integrity metadata <sup>p1073</sup></u> to *integrity*.
- 5. Set newOptions's fetch priority p1073 to "auto".
- 6. Return newOptions.

To resolve a module integrity metadata, given a URL url and an environment settings object<sup>p1064</sup> settingsObject:

- 1. Assert: settingsObject's global object<sup>p1065</sup> is a Window<sup>p913</sup> object.
- 2. Let map be settingsObject's global object<sup>p1065</sup>'s import map<sup>p1094</sup>.
- 3. If *map*'s integrity <sup>p1094</sup>[*url*] does not exist, then return the empty string.
- 4. Return *map*'s integrity <sup>p1094</sup>[*url*].

Several of the below algorithms can be customized with a **perform the fetch hook** algorithm, which takes a <u>request</u>, a boolean *isTopLevel*<sup>p1074</sup>, and a *processCustomFetchResponse* algorithm. It runs *processCustomFetchResponse*<sup>p1074</sup> with a response and either null (on failure) or a <u>byte sequence</u> containing the response body. *isTopLevel* will be true for all <u>classic script</u><sup>p1072</sup> fetches, and for the initial fetch when <u>fetching an external module script graph</u><sup>p1077</sup> or <u>fetching a module worker script graph</u><sup>p1077</sup>, but false for the fetches resulting from import statements encountered throughout the graph or from import() expressions.

By default, not supplying a <u>perform the fetch hook  $p^{1074}$ </u> will cause the below algorithms to simply <u>fetch</u> the given <u>request</u>, with algorithm-specific customizations to the <u>request</u> and validations of the resulting <u>response</u>.

To layer your own customizations on top of these algorithm-specific ones, supply a perform the fetch hook  $p^{1074}$  that modifies the given request, fetches it, and then performs specific validations of the resulting response (completing with a network error if the validations fail).

The hook can also be used to perform more subtle customizations, such as keeping a cache of <u>responses</u> and avoiding performing a <u>fetch</u> at all.

# Note

Service Workers is an example of a specification that runs these algorithms with its own options for the hook. [SW]<sup>p1462</sup>

Now for the algorithms themselves.

To fetch a classic script given a URL url, an environment settings object plo64 settingsObject, a script fetch options plo73 options, a

<u>CORS settings attribute state<sup>p98</sup></u> corsSetting, an encoding encoding, and an algorithm onComplete, run these steps. onComplete must be an algorithm accepting null (on failure) or a classic script<sup>p1072</sup> (on success).

- 1. Let *request* be the result of <u>creating a potential-CORS request<sup>p37</sup></u> given *url*, "script", and *corsSetting*.
- 2. Set request's client to settingsObject.
- 3. Set request's initiator type to "script".
- 4. <u>Set up the classic script request plo74</u> given request and options.
- 5. <u>Fetch request with the following *processResponseConsumeBody* steps given <u>response</u> response and null, failure, or a <u>byte</u> <u>sequence</u> *bodyBytes*:</u>

### Note

response can be either <u>CORS-same-origin<sup>p97</sup></u> or <u>CORS-cross-origin<sup>p97</sup></u>. This only affects how error reporting happens.

- 1. Set *response* to *response*'s <u>unsafe response</u><sup>p97</sup>.
- 2. If any of the following are true:
  - *bodyBytes* is null or failure; or
  - response's status is not an ok status,

then run onComplete given null, and abort these steps.

#### Note

For historical reasons, this algorithm does not include MIME type checking, unlike the other script-fetching algorithms in this section.

- 3. Let potentialMIMETypeForEncoding be the result of extracting a MIME type given response's header list.
- 4. Set encoding to the result of legacy extracting an encoding given potentialMIMETypeForEncoding and encoding.

# Note

This intentionally ignores the <u>MIME type essence</u>.

5. Let sourceText be the result of decoding bodyBytes to Unicode, using encoding as the fallback encoding.

Note

The <u>decode</u> algorithm overrides encoding if the file contains a BOM.

- 6. Let *mutedErrors* be true if *response* was <u>CORS-cross-origin<sup>p97</sup></u>, and false otherwise.
- Let script be the result of <u>creating a classic script<sup>p1080</sup></u> given sourceText, settingsObject, response's <u>URL</u>, options, mutedErrors, and url.
- 8. Run onComplete given script.

To **fetch a classic worker script** given a URL *url*, an <u>environment settings object<sup>p1064</sup></u> *fetchClient*, a <u>destination</u> *destination*, an <u>environment settings object<sup>p1064</sup></u> *settingsObject*, an algorithm *onComplete*, and an optional <u>perform the fetch hook<sup>p1074</sup></u> *performFetch*, run these steps. *onComplete* must be an algorithm accepting null (on failure) or a <u>classic script<sup>p1072</sup></u> (on success).

- Let request be a new request whose URL is url, client is fetchClient, destination is destination, initiator type is "other", mode is "same-origin", credentials mode is "same-origin", parser metadata is "not parser-inserted", and whose use-URLcredentials flag is set.
- 2. If performFetch was given, run performFetch with request, true, and with processResponseConsumeBody as defined below.

Otherwise, fetch request with processResponseConsumeBody set to processResponseConsumeBody as defined below.

In both cases, let *processResponseConsumeBody* given <u>response</u> response and null, failure, or a <u>byte sequence</u> bodyBytes be the following algorithm:

- 1. Set response to response's <u>unsafe response<sup>p97</sup></u>.
- 2. If any of the following are true:

- bodyBytes is null or failure; or
- response's status is not an ok status,

then run onComplete given null, and abort these steps.

- 3. If all of the following are true:
  - response's URL's scheme is an HTTP(S) scheme; and
  - the result of extracting a MIME type from response's header list is not a JavaScript MIME type,

then run onComplete given null, and abort these steps.

### Note

Other <u>fetch schemes</u> are exempted from MIME type checking for historical web-compatibility reasons. We might be able to tighten this in the future; see <u>issue #3255</u>.

- 4. Let *sourceText* be the result of <u>UTF-8 decoding</u> *bodyBytes*.
- Let script be the result of <u>creating a classic script <sup>p1080</sup></u> using sourceText, settingsObject, response's <u>URL</u>, and the default classic script fetch options<sup>p1073</sup>.
- 6. Run onComplete given script.

To **fetch a classic worker-imported script** given a <u>URL</u> *url*, an <u>environment settings object</u><sup>p1064</sup> *settingsObject*, and an optional <u>perform the fetch hook</u><sup>p1074</sup> *performFetch*, run these steps. The algorithm will return a <u>classic script</u><sup>p1072</sup> on success, or throw an exception on failure.

- 1. Let *response* be null.
- 2. Let *bodyBytes* be null.
- 3. Let *request* be a new <u>request</u> whose <u>URL</u> is *url*, <u>client</u> is <u>settingsObject</u>, <u>destination</u> is "script", <u>initiator type</u> is "other", <u>parser metadata</u> is "not parser-inserted", and whose <u>use-URL-credentials flag</u> is set.
- 4. If *performFetch* was given, run *performFetch* with *request*, *isTopLevel*, and with *processResponseConsumeBody* as defined below.

Otherwise, fetch request with processResponseConsumeBody set to processResponseConsumeBody as defined below.

In both cases, let *processResponseConsumeBody* given response res and null, failure, or a byte sequence bb be the following algorithm:

- 1. Set *bodyBytes* to *bb*.
- 2. Set response to res.
- 5. <u>Pause<sup>p1115</sup></u> until *response* is not null.

### Note

Unlike other algorithms in this section, the fetching process is synchronous here.

- 6. Set response to response's unsafe response<sup>p97</sup>.
- 7. If any of the following are true:
  - bodyBytes is null or failure;
  - response's status is not an ok status; or
  - the result of extracting a MIME type from response's header list is not a JavaScript MIME type,

then throw a <u>"NetworkError" DOMException</u>.

- 8. Let *sourceText* be the result of <u>UTF-8 decoding</u> *bodyBytes*.
- 9. Let *mutedErrors* be true if *response* was <u>CORS-cross-origin<sup>p97</sup></u>, and false otherwise.
- 10. Let script be the result of creating a classic script<sup>p1080</sup> given sourceText, settingsObject, response's URL, the default classic

script fetch options<sup>p1073</sup>, and mutedErrors.

11. Return script.

To **fetch an external module script graph** given a URL *url*, an <u>environment settings object</u><sup>p1064</sup> *settingsObject*, a <u>script fetch</u> options<sup>p1073</sup> options, and an algorithm *onComplete*, run these steps. *onComplete* must be an algorithm accepting null (on failure) or a module script<sup>p1072</sup> (on success).

- 1. Disallow further import maps<sup>p1094</sup> given settingsObject.
- 2. Fetch a single module script<sup>p1079</sup> given *url*, *settingsObject*, "script", *options*, *settingsObject*, "client", true, and with the following steps given *result*:
  - 1. If *result* is null, run *onComplete* given null, and abort these steps.
  - 2. <u>Fetch the descendants of and link<sup>p1078</sup></u> result given settingsObject, "script", and onComplete.

To **fetch a modulepreload module script graph** given a <u>URL</u> *url*, a <u>destination</u> *destination*, an <u>environment settings object</u><sup>p1064</sup> *settingsObject*, a <u>script fetch options</u><sup>p1073</sup> *options*, and an algorithm *onComplete*, run these steps. *onComplete* must be an algorithm accepting null (on failure) or a <u>module script</u><sup>p1072</sup> (on success).

- 1. <u>Disallow further import maps p1094</u> given *settingsObject*.
- 2. <u>Fetch a single module script<sup>p1079</sup></u> given *url*, *settingsObject*, *destination*, *options*, *settingsObject*, "client", true, and with the following steps given *result*:
  - 1. Run onComplete given result.
  - If result is not null, optionally fetch the descendants of and link<sup>p1078</sup> result given settingsObject, destination, and an empty algorithm.

#### Note

Generally, performing this step will be beneficial for performance, as it allows pre-loading the modules that will invariably be requested later, via algorithms such as <u>fetch an external module script graph<sup>p1077</sup></u> that fetch the entire graph. However, user agents might wish to skip them in bandwidth-constrained situations, or situations where the relevant fetches are already in flight.

To **fetch an inline module script graph** given a <u>string</u> *sourceText*, a <u>URL</u> *baseURL*, an <u>environment settings object</u><sup>p1064</sup> *settingsObject*, a <u>script fetch options</u><sup>p1073</sup> *options*, and an algorithm *onComplete*, run these steps. *onComplete* must be an algorithm accepting null (on failure) or a <u>module script</u><sup>p1072</sup> (on success).

- 1. <u>Disallow further import maps p1094</u> given settingsObject.
- 2. Let script be the result of creating a JavaScript module script<sup>p1081</sup> using sourceText, settingsObject, baseURL, and options.
- 3. Fetch the descendants of and link<sup>p1078</sup> script, given settingsObject, "script", and onComplete.

To **fetch a module worker script graph** given a URL *url*, an <u>environment settings object<sup>p1064</sup></u> fetchClient, a <u>destination</u> destination, a <u>credentials mode<sup>p1073</sup></u> credentialsMode, an <u>environment settings object<sup>p1064</sup></u> settingsObject, and an algorithm *onComplete*, <u>fetch a</u> <u>worklet/module worker script graph<sup>p1078</sup></u> given *url*, fetchClient, destination, credentialsMode, settingsObject, and onComplete.

To **fetch a worklet script graph** given a URL *url*, an environment settings object<sup>p1064</sup> fetchClient, a destination destination, a credentials mode<sup>p1073</sup> credentialsMode, an environment settings object<sup>p1064</sup> settingsObject, a module responses map.<sup>p1229</sup> moduleResponsesMap, and an algorithm onComplete, fetch a worklet/module worker script graph<sup>p1078</sup> given *url*, fetchClient, destination, credentialsMode, settingsObject, onComplete, and the following perform the fetch hook<sup>p1074</sup> given request and processCustomFetchResponse<sup>p1074</sup>:

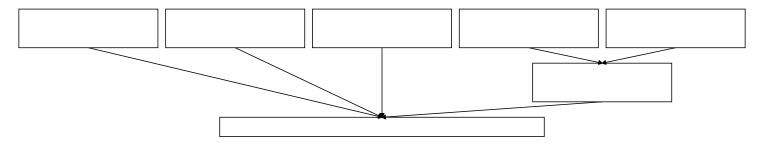
- 1. Let *requestURL* be *request*'s URL.
- If moduleResponsesMap[requestURL] is "fetching", wait in parallel<sup>p43</sup> until that entry's value changes, then <u>queue a</u> <u>task<sup>p1106</sup></u> on the <u>networking task source<sup>p1115</sup></u> to proceed with running the following steps.
- 3. If *moduleResponsesMap*[*requestURL*] <u>exists</u>, then:
  - 1. Let cached be moduleResponsesMap[requestURL].
  - 2. Run processCustomFetchResponse with cached[0] and cached[1].

3. Return.

- 4. Set moduleResponsesMap[requestURL] to "fetching".
- 5. <u>Fetch request</u>, with <u>processResponseConsumeBody</u> set to the following steps given <u>response</u> and null, failure, or a <u>byte sequence</u> bodyBytes:
  - 1. Set moduleResponsesMap[requestURL] to (response, bodyBytes).
  - 2. Run processCustomFetchResponse with response and bodyBytes.

The following algorithms are meant for internal use by this specification only as part of <u>fetching an external module script graph<sup>p1077</sup></u> or other similar concepts above, and should not be used directly by other specifications.

This diagram illustrates how these algorithms relate to the ones above, as well as to each other:



To **fetch a worklet/module worker script graph** given a URL *url*, an <u>environment settings object<sup>p1064</sup></u> *fetchClient*, a <u>destination</u> *destination*, a <u>credentials mode<sup>p1073</sup></u> *credentialsMode*, an <u>environment settings object<sup>p1064</sup></u> *settingsObject*, an algorithm *onComplete*, and an optional <u>perform the fetch hook<sup>p1074</sup></u> *performFetch*, run these steps. *onComplete* must be an algorithm accepting null (on failure) or a <u>module script<sup>p1072</sup></u> (on success).

- Let options be a script fetch options<sup>p1073</sup> whose cryptographic nonce<sup>p1073</sup> is the empty string, integrity metadata<sup>p1073</sup> is the empty string, parser metadata<sup>p1073</sup> is "not-parser-inserted", credentials mode<sup>p1073</sup> is credentialsMode, referrer policy<sup>p1073</sup> is the empty string, and fetch priority<sup>p1073</sup> is "auto".
- Fetch a single module script<sup>p1079</sup> given url, fetchClient, destination, options, settingsObject, "client", true, and onSingleFetchComplete as defined below. If performFetch was given, pass it along as well.

onSingleFetchComplete given result is the following algorithm:

- 1. If result is null, run onComplete given null, and abort these steps.
- Fetch the descendants of and link<sup>p1078</sup> result given fetchClient, destination, and onComplete. If performFetch was given, pass it along as well.

To **fetch the descendants of and link** a module script<sup>p1072</sup> moduleScript, given an environment settings object<sup>p1064</sup> fetchClient, a destination destination, an algorithm onComplete, and an optional perform the fetch hook<sup>p1074</sup> performFetch, run these steps. onComplete must be an algorithm accepting null (on failure) or a module script<sup>p1072</sup> (on success).

- 1. Let record be moduleScript's record<sup>p1072</sup>.
- 2. If record is null, then:
  - 1. Set moduleScript's error to rethrow<sup>p1072</sup> to moduleScript's parse error<sup>p1254</sup>.
  - 2. Run onComplete given moduleScript.
  - 3. Return.
- 3. Let state be Record { [[ParseError]]: null, [[Destination]]: destination, [[PerformFetch]]: null, [[FetchClient]]: fetchClient }.
- 4. If *performFetch* was given, set *state*.[[PerformFetch]] to *performFetch*.
- 5. Let *loadingPromise* be *record*.LoadRequestedModules(state).

This step will recursively load all the module transitive dependencies.

Note

- 6. <u>Upon fulfillment</u> of *loadingPromise*, run the following steps:
  - 1. Perform *record*.Link().

### Note

This step will recursively call Link on all of the module's unlinked dependencies.

If this throws an exception, catch it, and set *moduleScript*'s error to rethrow<sup>p1072</sup> to that exception.

- 2. Run onComplete given moduleScript.
- 7. <u>Upon rejection</u> of *loadingPromise*, run the following steps:
  - 1. If *state*.[[ParseError]] is not null, set *moduleScript*'s <u>error to rethrow</u><sup>p1072</sup> to *state*.[[ParseError]] and run *onComplete* given *moduleScript*.
  - 2. Otherwise, run onComplete given null.



state.[[ParseError]] is null when loadingPromise is rejected due to a loading error.

To **fetch a single module script**, given a URL *url*, an environment settings object<sup>p1064</sup> fetchClient, a destination destination, a script fetch options <sup>p1073</sup> options, an environment settings object <sup>p1064</sup> settingsObject, a referrer referrer, an optional ModuleRequest Record moduleRequest, a boolean *isTopLevel*<sup>p1074</sup>, an algorithm *onComplete*, and an optional perform the fetch hook <sup>p1074</sup> performFetch, run these steps. *onComplete* must be an algorithm accepting null (on failure) or a module script <sup>p1072</sup> (on success).

- 1. Let moduleType be "javascript".
- 2. If *moduleRequest* was given, then set *moduleType* to the result of running the <u>module type from module request</u> steps given *moduleRequest*.
- Assert: the result of running the module type allowed <sup>p1083</sup> steps given moduleType and settingsObject is true. Otherwise we would not have reached this point because a failure would have been raised when inspecting moduleRequest.[[Attributes]] in create a JavaScript module script <sup>p1081</sup> or fetch a single imported module script <sup>p1080</sup>.
- 4. Let *moduleMap* be *settingsObject*'s <u>module map<sup>p1064</sup></u>.
- If moduleMap[(url, moduleType)] is "fetching", wait in parallel<sup>p43</sup> until that entry's value changes, then <u>queue a task pli06</u> on the <u>networking task source pli15</u> to proceed with running the following steps.
- 6. If moduleMap[(url, moduleType)] exists, run onComplete given moduleMap[(url, moduleType)], and return.
- 7. Set moduleMap[(url, moduleType)] to "fetching".
- 8. Let request be a new request whose URL is url, mode is "cors", referrer is referrer, and client is fetchClient.
- 9. Set *request*'s <u>destination</u> to the result of running the <u>fetch destination from module type</u><sup>p1083</sup> steps given *destination* and *moduleType*.
- 10. If *destination* is "worker", "sharedworker", or "serviceworker", and *isTopLevel* is true, then set *request*'s mode to "same-origin".
- 11. Set *request*'s initiator type to "script".
- 12. <u>Set up the module script request plo74</u> given request and options.
- 13. If *performFetch* was given, run *performFetch* with *request*, *isTopLevel*, and with *processResponseConsumeBody* as defined below.

Otherwise, fetch request with processResponseConsumeBody set to processResponseConsumeBody as defined below.

In both cases, let *processResponseConsumeBody* given <u>response</u> response and null, failure, or a <u>byte sequence</u> bodyBytes be the following algorithm:

### Note

response is always CORS-same-origin<sup>p97</sup>.

1. If any of the following are true:

- bodyBytes is null or failure; or
- response's status is not an ok status,

then set moduleMap[(url, moduleType)] to null, run onComplete given null, and abort these steps.

- 2. Let *sourceText* be the result of <u>UTF-8 decoding</u> *bodyBytes*.
- 3. Let *mimeType* be the result of <u>extracting a MIME type</u> from *response*'s <u>header list</u>.
- 4. Let *moduleScript* be null.
- 5. Let referrerPolicy be the result of parsing the `Referrer-Policy` header given response. [REFERRERPOLICY]<sup>p1461</sup>
- 6. If *referrerPolicy* is not the empty string, set *options*'s <u>referrer policy</u><sup>p1073</sup> to *referrerPolicy*.
- If mimeType is a JavaScript MIME type and moduleType is "javascript", then set moduleScript to the result of creating a JavaScript module script<sup>p1081</sup> given sourceText, settingsObject, response's URL, and options.
- 8. If the <u>MIME type essence</u> of *mimeType* is "text/css<sup>p1454</sup>" and *moduleType* is "css", then set *moduleScript* to the result of <u>creating a CSS module script</u><sup>p1082</sup> given *sourceText* and *settingsObject*.
- If mimeType is a JSON MIME type and moduleType is "json", then set moduleScript to the result of creating a JSON module script<sup>p1082</sup> given sourceText and settingsObject.
- 10. Set moduleMap[(url, moduleType)] to moduleScript, and run onComplete given moduleScript.

## Note

It is intentional that the <u>module map<sup>p1101</sup></u> is keyed by the <u>request URL</u>, whereas the <u>base URL<sup>p1072</sup></u> for the <u>module script<sup>p1072</sup></u> is set to the <u>response URL</u>. The former is used to deduplicate fetches, while the latter is used for URL resolution.

To **fetch a single imported module script**, given a URL *url*, an <u>environment settings object<sup>p1064</sup></u> *fetchClient*, a <u>destination</u> *destination*, a <u>script fetch options<sup>p1073</sup></sub> *options*, <u>environment settings object<sup>p1064</sup></u> *settingsObject*, a <u>referrer</u> *referrer*, a <u>ModuleRequest</u> <u>Record</u> *moduleRequest*, an algorithm *onComplete*, and an optional <u>perform the fetch hook<sup>p1074</sup></u> *performFetch*, run these steps. *onComplete* must be an algorithm accepting null (on failure) or a <u>module script<sup>p1072</sup></u> (on success).</u>

- Assert: moduleRequest.[[Attributes]] does not contain any Record entry such that entry.[[Key]] is not "type", because we only asked for "type" attributes in HostGetSupportedImportAttributes<sup>p1103</sup>.
- 2. Let *moduleType* be the result of running the <u>module type from module request</u><sup>p1082</sup> steps given *moduleRequest*.
- 3. If the result of running the module type allowed ploss steps given moduleType and settingsObject is false, then run onComplete given null, and return.
- Fetch a single module script<sup>p1079</sup> given url, fetchClient, destination, options, settingsObject, referrer, moduleRequest, false, and onComplete. If performFetch was given, pass it along as well.

### 8.1.4.3 Creating scripts § P10

To **create a classic script**, given a string source, an <u>environment settings object<sup>p1064</sup></u> settings, a URL baseURL, a <u>script fetch</u> <u>options</u><sup>p1073</sup> options, an optional boolean *mutedErrors* (default false), and an optional <u>URL</u>-or-null *sourceURLForWindowScripts* (default null):

1. If mutedErrors is true, then set baseURL to about:blank<sup>p53</sup>.

# Note

When mutedErrors is true, baseURL is the script's <u>CORS-cross-origin<sup>p97</sup> response</u>'s <u>url</u>, which shouldn't be exposed to JavaScript. Therefore, baseURL is sanitized here.

- 2. If <u>scripting is disabled plo71</u> for *settings*, then set *source* to the empty string.
- 3. Let *script* be a new <u>classic script</u><sup>p1072</sup> that this algorithm will subsequently initialize.
- 4. Set *script*'s <u>settings object<sup>p1072</sup></u> to *settings*.

- 5. Set *script*'s <u>base URL</u><sup>p1072</sup> to *baseURL*.
- 6. Set *script*'s <u>fetch options</u> to *options*.
- 7. Set *script*'s <u>muted errors</u><sup>p1072</sup> to *mutedErrors*.
- 8. Set *script*'s <u>parse error <sup>p1072</sup></u> and <u>error to rethrow <sup>p1072</sup></u> to null.
- 9. <u>Record classic script creation time</u> given *script* and *sourceURLForWindowScripts*.
- 10. Let result be ParseScript(source, settings's realm<sup>p1065</sup>, script).

Passing script as the last parameter here ensures result.[[HostDefined]] will be script.

- 11. If *result* is a list of errors, then:
  - 1. Set *script*'s <u>parse error p1072</u> and its <u>error to rethrow p1072</u> to *result*[0].
  - 2. Return script.
- 12. Set *script*'s <u>record</u><sup>p1072</sup> to *result*.
- 13. Return *script*.

To **create a JavaScript module script**, given a <u>string source</u>, an <u>environment settings object<sup>p1064</sup></u> settings, a <u>URL</u> baseURL, and a <u>script fetch options<sup>p1073</sup></u> options:

- 1. If <u>scripting is disabled p1071</u> for *settings*, then set *source* to the empty string.
- 2. Let *script* be a new module  $script^{p1072}$  that this algorithm will subsequently initialize.
- 3. Set *script*'s <u>settings object<sup>p1072</sup></u> to *settings*.
- 4. Set *script*'s <u>base URL p1072</u> to *baseURL*.
- 5. Set *script*'s <u>fetch options</u><sup>p1072</sup> to *options*.
- 6. Set *script*'s <u>parse error <sup>p1072</sup></u> and <u>error to rethrow <sup>p1072</sup></u> to null.
- 7. Let result be ParseModule(source, settings's realm<sup>p1065</sup>, script).

### Note

Passing script as the last parameter here ensures result.[[HostDefined]] will be script.

- 8. If *result* is a <u>list</u> of errors, then:
  - 1. Set *script*'s <u>parse error p1072</u> to *result*[0].
  - 2. Return *script*.
- 9. For each ModuleRequest record requested of result.[[RequestedModules]]:
  - 1. If requested.[[Attributes]] contains a Record entry such that entry.[[Key]] is not "type", then:
    - 1. Let error be a new SyntaxError exception.
    - 2. Set *script*'s <u>parse error</u><sup>p1072</sup> to *error*.
    - 3. Return *script*.

## Note

The JavaScript specification re-performs this validation when loading script's dependencies. It is duplicated here to skip unnecessary work given that, in case of an invalid attribute key, loading the module graph would fail anyway. Additionally, this makes the errors reported for invalid static imports consistent with dynamic imports, for which invalid attributes are reported before calling into HTML and thus before validating the imported specifier.

2. <u>Resolve a module specifier<sup>p1089</sup></u> given *script* and *requested*.[[Specifier]], catching any exceptions.

- 3. If the previous step threw an exception, then:
  - 1. Set *script*'s <u>parse error <sup>p1072</sup></u> to that exception.
  - 2. Return script.
- 4. Let *moduleType* be the result of running the <u>module type from module request</u><sup>p1082</sup> steps given *requested*.
- 5. If the result of running the module type allowed ploss steps given moduleType and settings is false, then:
  - 1. Let *error* be a new <u>TypeError</u> exception.
  - 2. Set *script*'s <u>parse error p1072</u> to error.
  - 3. Return *script*.

This step is essentially validating all of the requested module specifiers and type attributes. We treat a module with unresolvable module specifiers or unsupported type attributes the same as one that cannot be parsed; in both cases, a syntactic issue makes it impossible to ever contemplate linking the module later.

- 10. Set *script*'s <u>record</u><sup>p1072</sup> to *result*.
- 11. Return script.

To create a CSS module script, given a string source and an <u>environment settings object<sup>p1064</sup></u> settings:

- 1. Let *script* be a new module  $script^{p1072}$  that this algorithm will subsequently initialize.
- 2. Set *script*'s <u>settings object</u><sup>p1072</sup> to *settings*.
- 3. Set *script*'s <u>base URL<sup>p1072</sup></u> and <u>fetch options<sup>p1072</sup></u> to null.
- 4. Set *script*'s <u>parse error <sup>p1072</sup></u> and <u>error to rethrow <sup>p1072</sup></u> to null.
- 5. Let *sheet* be the result of running the steps to <u>create a constructed CSSStyleSheet</u> with an empty dictionary as the argument.
- 6. Run the steps to synchronously replace the rules of a CSSStyleSheet on sheet given source.

If this throws an exception, catch it, and set *script*'s <u>parse error<sup>p1072</sup></u> to that exception, and return *script*.

## Note

The steps to synchronously replace the rules of a CSSStyleSheet will throw if source contains any @import rules. This is by-design for now because there is not yet an agreement on how to handle these for CSS module scripts; therefore they are blocked altogether until a consensus is reached.

- 7. Set *script*'s <u>record</u><sup>p1072</sup> to the result of <u>CreateDefaultExportSyntheticModule(sheet)</u>.
- 8. Return script.

To **create a JSON module script**, given a string *source* and an <u>environment settings object<sup>p1064</sup></u> *settings*:

- 1. Let *script* be a new module  $script^{p1072}$  that this algorithm will subsequently initialize.
- 2. Set *script*'s <u>settings object<sup>p1072</sup></u> to *settings*.
- 3. Set *script*'s <u>base URL<sup>p1072</sup></u> and <u>fetch options<sup>p1072</sup></u> to null.
- 4. Set *script*'s <u>parse error <sup>p1072</sup></u> and <u>error to rethrow <sup>p1072</sup></u> to null.
- 5. Let *result* be <u>ParseJSONModule</u>(*source*).

If this throws an exception, catch it, and set *script*'s <u>parse error  $p^{1072}$ </u> to that exception, and return *script*.

- 6. Set *script*'s  $record^{p1072}$  to *result*.
- 7. Return *script*.

The **module type from module request** steps, given a <u>ModuleRequest Record</u> *moduleRequest*, are as follows: 1082

- 1. Let moduleType be "javascript".
- 2. If *moduleRequest*.[[Attributes]] has a <u>Record</u> *entry* such that *entry*.[[Key]] is "type", then:
  - 1. If entry.[[Value]] is "javascript", then set moduleType to null.

This specification uses the "javascript" module type internally for <u>JavaScript module scripts<sup>p1072</sup></u>, so this step is needed to prevent modules from being imported using a "javascript" type attribute (a null moduleType will cause the <u>module type allowed p1083</u> check to fail).

- 2. Otherwise, set moduleType to entry.[[Value]].
- 3. Return *moduleType*.

The **module type allowed** steps, given a string moduleType and an <u>environment settings object<sup>p1064</sup></u> settings, are as follows:

- 1. If *moduleType* is not "javascript", "css", or "json", then return false.
- 2. If moduleType is "css" and the <u>CSSStyleSheet</u> interface is not <u>exposed</u> in settings's <u>realm<sup>p1065</sup></u>, then return false.
- 3. Return true.

The **fetch destination from module type** steps, given a <u>destination</u> defaultDestination and a <u>string</u> moduleType, are as follows:

- 1. If *moduleType* is "json", then return "json".
- 2. If moduleType is "css", then return "style".
- 3. Return defaultDestination.

# 8.1.4.4 Calling scripts $\delta^{p10}$

To **run a classic script** given a classic script <sup>p1072</sup> script and an optional boolean rethrow errors (default false):

- 1. Let *settings* be the <u>settings object<sup>p1072</sup></u> of *script*.
- 2. <u>Check if we can run script<sup>p1084</sup></u> with settings. If this returns "do not run" then return <u>NormalCompletion</u>(empty).
- 3. <u>Record classic script execution start time</u> given *script*.
- 4. <u>Prepare to run script<sup>p1084</sup></u> given *settings*.
- 5. Let *evaluationStatus* be null.
- If script's error to rethrow<sup>p1072</sup> is not null, then set evaluationStatus to Completion { [[Type]]: throw, [[Value]]: script's error to rethrow<sup>p1072</sup>, [[Target]]: empty }.
- 7. Otherwise, set evaluationStatus to ScriptEvaluation(script's record<sup>p1072</sup>).

If <u>ScriptEvaluation</u> does not complete because the user agent has <u>aborted the running script<sup>p1085</sup></u>, leave *evaluationStatus* as null.

- 8. If *evaluationStatus* is an *abrupt completion*, then:
  - 1. If *rethrow errors* is true and *script*'s <u>muted errors</u><sup>p1072</sup> is false, then:
    - 1. <u>Clean up after running script<sup>p1084</sup></u> with *settings*.
    - 2. Rethrow evaluationStatus.[[Value]].
  - 2. If *rethrow errors* is true and *script*'s <u>muted errors plo72</u> is true, then:
    - 1. <u>Clean up after running script  $p^{1084}$  with settings</u>.
    - 2. Throw a <u>"NetworkError"</u> DOMException.
  - 3. Otherwise, rethrow errors is false. Perform the following steps:

- 1. <u>Report the exception<sup>p1086</sup></u> given by *evaluationStatus*.[[Value]] for *script*.
- 2. <u>Clean up after running script <sup>p1084</sup></u> with *settings*.
- 3. Return evaluationStatus.
- 9. <u>Clean up after running script<sup>p1084</sup></u> with *settings*.
- 10. If *evaluationStatus* is a normal completion, then return *evaluationStatus*.
- If we've reached this point, evaluationStatus was left as null because the script was <u>aborted prematurely</u><sup>p1085</sup> during evaluation. Return Completion { [[Type]]: throw, [[Value]]: a new <u>"QuotaExceededError" DOMException</u>, [[Target]]: empty }.

To **run a module script** given a module script<sup>p1072</sup> script and an optional boolean preventErrorReporting (default false):

- 1. Let *settings* be the <u>settings object<sup>p1072</sup></u> of *script*.
- 2. Check if we can run script<sup>p1094</sup> with settings. If this returns "do not run", then return a promise resolved with with undefined.
- 3. Record module script execution start time given script.
- 4. <u>Prepare to run script<sup>p1084</sup></u> given *settings*.
- 5. Let evaluationPromise be null.
- 6. If script's error to rethrow p1072 is not null, then set evaluationPromise to a promise rejected with script's error to rethrow p1072.
- 7. Otherwise:
  - 1. Let record be script's record<sup>p1072</sup>.
  - 2. Set evaluationPromise to record.Evaluate().



This step will recursively evaluate all of the module's dependencies.

If <u>Evaluate</u> fails to complete as a result of the user agent <u>aborting the running script<sup>p1085</sup></u>, then set evaluationPromise to <u>a promise rejected with</u> a new <u>"QuotaExceededError" DOMException</u>.

- 8. If *preventErrorReporting* is false, then <u>upon rejection</u> of *evaluationPromise* with *reason*, <u>report the exception</u><sup>p1086</sup> given by reason for script.
- 9. <u>Clean up after running script<sup>p1084</sup></u> with settings.
- 10. Return evaluationPromise.

The steps to **check if we can run script** with an <u>environment settings object plo64</u> settings are as follows. They return either "run" or "do not run".

- If the <u>global object<sup>p1065</sup></u> specified by settings is a <u>Window<sup>p913</sup></u> object whose <u>Document<sup>p128</sup></u> object is not <u>fully active<sup>p992</sup></u>, then return "do not run".
- 2. If <u>scripting is disabled p1071</u> for *settings*, then return "do not run".
- 3. Return "run".

The steps to **prepare to run script** with an <u>environment settings object<sup>p1064</sup></u> settings are as follows:

- 1. Push *settings*'s <u>realm execution context</u><sup>p1064</sup> onto the <u>JavaScript execution context stack</u>; it is now the <u>running JavaScript</u> <u>execution context</u>.
- Add settings to the surrounding agent's event loop<sup>p1104</sup>'s currently running task<sup>p1106</sup>'s script evaluation environment settings object set<sup>p1105</sup>.

The steps to **clean up after running script** with an <u>environment settings object<sup>p1064</sup></u> settings are as follows:

- 1. Assert: settings's realm execution context<sup>p1064</sup> is the running JavaScript execution context.
- 2. Remove *settings*'s <u>realm execution context</u><sup>p1064</sup> from the <u>JavaScript execution context stack</u>.

If the JavaScript execution context stack is now empty, perform a microtask checkpoint<sup>p1112</sup>. (If this runs scripts, these algorithms will be invoked reentrantly.)

## Note

These algorithms are not invoked by one script directly calling another, but they can be invoked reentrantly in an indirect manner, e.g. if a script dispatches an event which has event listeners registered.

The **running script** is the <u>script<sup>p1072</sup></u> in the [[HostDefined]] field in the ScriptOrModule component of the <u>running JavaScript execution</u> <u>context</u>.

# 8.1.4.5 Killing scripts $\delta^{p10}$

Although the JavaScript specification does not account for this possibility, it's sometimes necessary to **abort a running script**. This causes any <u>ScriptEvaluation</u> or <u>Source Text Module Record Evaluate</u> invocations to cease immediately, emptying the <u>JavaScript</u> execution context stack without triggering any of the normal mechanisms like finally blocks. [JAVASCRIPT]<sup>p1459</sup>

User agents may impose resource limitations on scripts, for example CPU quotas, memory limits, total execution time limits, or bandwidth limitations. When a script exceeds a limit, the user agent may either throw a "QuotaExceededError" DOMException, abort the script<sup>p1085</sup> without an exception, prompt the user, or throttle script execution.

## Example

For example, the following script never terminates. A user agent could, after waiting for a few seconds, prompt the user to either terminate the script or let it continue.

```
<script>
while (true) { /* loop */ }
</script>
```

User agents are encouraged to allow users to disable scripting whenever the user is prompted either by a script (e.g. using the window.alert()<sup>p1148</sup> API) or because of a script's actions (e.g. because it has exceeded a time limit).

If scripting is disabled while a script is executing, the script should be terminated immediately.

User agents may allow users to specifically disable scripts just for the purposes of closing a browsing context<sup>p987</sup>.

#### Example

For example, the prompt mentioned in the example above could also offer the user with a mechanism to just close the page entirely, without running any <u>unload plass</u> event handlers.

## 8.1.4.6 Runtime script errors §p10

### For web developers (non-normative)

# self.<u>reportError<sup>p1086</sup>(e)</u>

Dispatches an <u>error<sup>p1451</sup></u> event at the global object for the given value *e*, in the same fashion as an unhandled exception.

When the user agent is required to **report an error** for a particular  $\frac{\text{script}^{p1072}}{\text{script}}$  script with a particular position *line:col*, using a particular target *target*, it must run these steps, after which the error is either **handled** or **not handled**:

- 1. If target is in error reporting mode<sup>p1085</sup>, then return; the error is not handled<sup>p1085</sup>.
- 2. Let *target* be **in error reporting mode**.
- 3. Let message be an implementation-defined string describing the error in a helpful manner.
- 4. Let *errorValue* be the value that represents the error: in the case of an uncaught exception, that would be the value that was thrown; in the case of a JavaScript error that would be an Error object. If there is no corresponding value, then the null value must be used instead.



5. Let *urlString* be the result of applying the <u>URL serializer</u> to the <u>URL record</u> that corresponds to the resource from which *script* was obtained.

## Note

The resource containing the script will typically be the file from which the Document<sup>p128</sup> was parsed, e.g. for inline script<sup>p648</sup> elements or event handler content attributes<sup>p1119</sup>; or the JavaScript file that the script was in, for external scripts. Even for dynamically-generated scripts, user agents are strongly encouraged to attempt to keep track of the original source of a script. For example, if an external script uses the document.write()<sup>p1134</sup> API to insert an inline script<sup>p648</sup> element during parsing, the URL of the resource containing the script would ideally be reported as being the external script, and the line number might ideally be reported as the line with the document.write()<sup>p1134</sup> call or where the string passed to that call was first constructed. Naturally, implementing this can be somewhat non-trivial.

## Note

User agents are similarly encouraged to keep careful track of the original line numbers, even in the face of document.write().<sup>p1134</sup> calls mutating the document as it is parsed, or <u>event handler content attributes</u>.<sup>p1119</sup> spanning multiple lines.

- 6. If *script* is a <u>classic script</u><sup>p1072</sup> and *script*'s <u>muted errors</u><sup>p1072</sup> is true, then set <u>message</u> to "Script error.", *urlString* to the empty string, *line* and *col* to 0, and *errorValue* to null.
- 7. Let notHandled be true.
- 8. If target implements EventTarget, then set notHandled to the result of firing an event named error<sup>p1451</sup> at target, using ErrorEvent<sup>p1086</sup>, with the cancelable attribute initialized to true, the message<sup>p1087</sup> attribute initialized to message, the filename<sup>p1087</sup> attribute initialized to urlString, the lineno<sup>p1087</sup> attribute initialized to line, the colno<sup>p1087</sup> attribute initialized to col, and the error<sup>p1087</sup> attribute initialized to errorValue.
- 9. Let target no longer be in error reporting mode<sup>p1085</sup>.
- 10. If notHandled is false, then the error is handled<sup>p1085</sup>. Otherwise, the error is not handled<sup>p1085</sup>.



Returning true in an event handler cancels the event per the event handler processing algorithm<sup>p1121</sup>.

When the user agent is to **report an exception** *E*, the user agent must report the error<sup>p1085</sup> for the relevant script<sup>p1072</sup>, with the problematic position (line number and column number) in the resource containing the script, using the global object<sup>p1065</sup> specified by the script's settings object<sup>p1072</sup> as the target. If the error is still *not handled<sup>p1085</sup>* after this, then the error may be reported to a developer console.

The existence of both <u>report an error p1085</u> and <u>report an exception p1086</u> is confusing, and both algorithms have known problems. You can track future cleanup in this area in <u>issue #958</u>.

The **reportError(e)** method steps are to report the exception<sup>p1086</sup> e.

MDN

The ErrorEvent<sup>p1086</sup> interface is defined as follows:

```
IDL [Exposed=*]
interface ErrorEvent : Event {
   constructor(DOMString type, optional ErrorEventInit eventInitDict = {});
   readonly attribute DOMString message;
   readonly attribute USVString filename;
   readonly attribute unsigned long lineno;
   readonly attribute unsigned long colno;
   readonly attribute any error;
};
dictionary ErrorEventInit : EventInit {
   DOMString message = "";
   USVString filename = "";
   unsigned long lineno = 0;
```

```
unsigned long colno = 0;
any error;
};
```

The message attribute must return the value it was initialized to. It represents the error message.

The **filename** attribute must return the value it was initialized to. It represents the URL of the script in which the error originally occurred.

The **lineno** attribute must return the value it was initialized to. It represents the line number where the error occurred in the script.

The colno attribute must return the value it was initialized to. It represents the column number where the error occurred in the script.

The **error** attribute must return the value it was initialized to. It must initially be initialized to undefined. Where appropriate, it is set to the object representing the error (e.g., the exception object in the case of an uncaught exception).

## 8.1.4.7 Unhandled promise rejections §p10

In addition to synchronous <u>runtime script errors<sup>p1085</sup></u>, scripts may experience asynchronous promise rejections, tracked via the <u>unhandledrejection<sup>p1452</sup></u> and <u>rejectionhandled<sup>p1452</sup></u> events. Tracking these rejections is done via the <u>HostPromiseRejectionTracker<sup>p1097</sup></u> abstract operation, but reporting them is defined here.

To notify about rejected promises on a given environment settings object<sup>p1064</sup> settings object:

- 1. Let list be a copy of settings object's about-to-be-notified rejected promises list p1064.
- 2. If *list* is empty, return.
- Clear settings object's <u>about-to-be-notified rejected promises list<sup>p1064</sup></u>.
- 4. Let global be settings object's global object<sup>p1065</sup>.
- 5. <u>Queue a global task<sup>p106</sup></u> on the DOM manipulation task source<sup>p1115</sup> given global to run the following substep:
  - 1. For each promise *p* in *list*:
    - 1. If p's [[PromiselsHandled]] internal slot is true, continue to the next iteration of the loop.
    - Let notHandled be the result of firing an event named unhandledrejection<sup>p1452</sup> at global, using
       PromiseRejectionEvent<sup>p1097</sup>, with the cancelable attribute initialized to true, the promise<sup>p1098</sup> attribute initialized to p, and the reason<sup>p1098</sup> attribute initialized to the value of p's [[PromiseResult]] internal slot.
    - 3. If *notHandled* is false, then the promise rejection is *handled*<sup>p1087</sup>. Otherwise, the promise rejection is *not handled*<sup>p1087</sup>.
    - If p's [[PromiselsHandled]] internal slot is false, add p to settings object's outstanding rejected promises weak set<sup>p1064</sup>.

This algorithm results in promise rejections being marked as **handled** or **not handled**. These concepts parallel <u>handled<sup>p1085</sup></u> and <u>not</u> <u>handled<sup>p1085</sup></u> script errors. If a rejection is still <u>not handled<sup>p1087</sup></u> after this, then the rejection may be reported to a developer console.

The <u>PromiseRejectionEvent</u><sup>p1087</sup> interface is defined as follows:

```
(IDL [Exposed=*]
interface PromiseRejectionEvent : Event {
   constructor(DOMString type, PromiseRejectionEventInit eventInitDict);
   readonly attribute object promise;
   readonly attribute any reason;
};
dictionary PromiseRejectionEventInit : EventInit {
   required object promise;
```

The promise attribute must return the value it was initialized to. It represents the promise which this notification is about.

## Note

Because of how Web IDL conversion rules for <u>Promise</u><T> types always wrap the input into a new promise, the <u>promise</u><sup>p1088</sup> attribute is of type <u>object</u> instead, which is more appropriate for representing an opaque handle to the original promise object.

The reason attribute must return the value it was initialized to. It represents the rejection reason for the promise.

# 8.1.4.8 Import map parse results §p10

An **import map parse result** is a <u>struct</u> that is similar to a <u>script<sup>p1072</sup></u>, and also can be stored in a <u>script<sup>p648</sup></u> element's <u>result<sup>p654</sup></u>, but is not counted as a <u>script<sup>p1072</sup></u> for other purposes. It has the following <u>items</u>:

## An import map

An import map<sup>p1094</sup> or null.

## An error to rethrow

A JavaScript value representing an error that will prevent using this import map, when non-null.

To create an import map parse result given a string input and a URL baseURL:

- 1. Let *result* be an import map parse result<sup>p1088</sup> whose import map<sup>p1088</sup> is null and whose error to rethrow<sup>p1088</sup> is null.
- Parse an import map string<sup>p1094</sup> given input and baseURL, catching any exceptions. If this threw an exception, then set result's error to rethrow<sup>p1088</sup> to that exception. Otherwise, set result's import map<sup>p1088</sup> to the return value.
- 3. Return result.

To **register an import map** given a Window<sup>p913</sup> global and an import map parse result<sup>p1088</sup> result:

- 1. If *result*'s <u>error to rethrow plass</u> is not null, then <u>report the exception plass</u> given by *result*'s <u>error to rethrow plass</u> and return.
- 2. Assert: global's import map<sup>p1094</sup> is an empty import map<sup>p1094</sup>.
- 3. Set global's import map<sup>p1094</sup> to result's import map<sup>p1088</sup>.

## 8.1.5 Module specifier resolution Sp10

# 8.1.5.1 The resolution algorithm $\delta^{p10}$

The <u>resolve a module specifier  $^{p1089}$ </u> algorithm is the primary entry point for converting module specifier strings into <u>URLs</u>. When no <u>import maps  $^{p1094}$ </u> are involved, it is relatively straightforward, and reduces to <u>resolving a URL-like module specifier  $^{p1090}$ </u>.

When there is a non-empty import map  $p^{1094}$  present, the behavior is more complex. It checks candidate entries from all applicable module specifier maps  $p^{1094}$ , from most-specific to least-specific scopes  $p^{1094}$  (falling back to the top-level unscoped imports  $p^{1094}$ ), and from most-specific to least-specific prefixes. For each candidate, the resolve an imports match  $p^{1089}$  algorithm will give on the following results:

- Successful resolution of the specifier to a URL. Then the resolve a module specifier<sup>p1089</sup> algorithm will return that URL.
- Throwing an exception. Then the <u>resolve a module specifier <sup>p1089</sup></u> algorithm will rethrow that exception, without any further fallbacks.
- Failing to resolve, without an error. In this case the outer resolve a module specifier <sup>p1089</sup> algorithm will move on to the next candidate.

In the end, if no successful resolution is found via any of the candidate <u>module specifier maps<sup>p1094</sup></u>, <u>resolve a module specifier<sup>p1089</sup></u> will throw an exception. Thus the result is always either a <u>URL</u> or a thrown exception.

## To resolve a module specifier given a script<sup>p648</sup>-or-null referringScript and a string specifier:

- 1. Let *settingsObject* and *baseURL* be null.
- 2. If *referringScript* is not null, then:
  - 1. Set *settingsObject* to *referringScript*'s <u>settings object</u><sup>p1072</sup>.
  - 2. Set *baseURL* to *referringScript*'s <u>base URL</u><sup>p1072</sup>.
- 3. Otherwise:
  - 1. Assert: there is a current settings object<sup>p1070</sup>.
  - 2. Set *settingsObject* to the <u>current settings object</u><sup>p1070</sup>.
  - 3. Set baseURL to settingsObject's API base URL<sup>p1064</sup>.
- 4. Let *importMap* be an <u>empty import map<sup>p1094</sup></u>.
- If settingsObject's global object<sup>p1065</sup> implements Window<sup>p913</sup>, then set importMap to settingsObject's global object<sup>p1065</sup>'s import map<sup>p1094</sup>.
- 6. Let *baseURLString* be *baseURL*, <u>serialized</u>.
- 7. Let *asURL* be the result of <u>resolving a URL-like module specifier</u><sup>p1090</sup> given *specifier* and *baseURL*.
- 8. Let normalizedSpecifier be the serialization of asURL, if asURL is non-null; otherwise, specifier.
- 9. For each scopePrefix  $\rightarrow$  scopeImports of importMap's scopes<sup>p1094</sup>:
  - 1. If *scopePrefix* is *baseURLString*, or if *scopePrefix* ends with U+002F (/) and *scopePrefix* is a <u>code unit prefix</u> of *baseURLString*, then:
    - 1. Let *scopelmportsMatch* be the result of <u>resolving an imports match</u><sup>p1089</sup> given *normalizedSpecifier*, *asURL*, and *scopelmports*.
    - 2. If *scopelmportsMatch* is not null, then return *scopelmportsMatch*.
- Let topLevelImportsMatch be the result of <u>resolving an imports match<sup>p1089</sup></u> given normalizedSpecifier, asURL, and importMap's <u>imports<sup>p1094</sup></u>.
- 11. If *topLevelImportsMatch* is not null, then return *topLevelImportsMatch*.

## Note

12. At this point, specifier wasn't remapped to anything by importMap, but it might have been able to be turned into a URL.

If *asURL* is not null, then return *asURL*.

13. Throw a TypeError indicating that specifier was a bare specifier, but was not remapped to anything by importMap.

To **resolve an imports match**, given a string normalizedSpecifier, a URL-or-null asURL, and a module specifier map<sup>p1094</sup> specifierMap:

- 1. For each specifierKey  $\rightarrow$  resolutionResult of specifierMap:
  - 1. If specifierKey is normalizedSpecifier, then:
    - 1. If *resolutionResult* is null, then throw a <u>TypeError</u> indicating that resolution of *specifierKey* was blocked by a null entry.

## Note

This will terminate the entire resolve a module specifier<sup>p1089</sup> algorithm, without any further fallbacks.

- 2. Assert: resolutionResult is a URL.
- 3. Return *resolutionResult*.
- 2. If all of the following are true:
  - specifierKey ends with U+002F (/);

- specifierKey is a <u>code unit prefix</u> of normalizedSpecifier; and
- either *asURL* is null, or *asURL* is special,

then:

1. If *resolutionResult* is null, then throw a <u>TypeError</u> indicating that the resolution of *specifierKey* was blocked by a null entry.

### Note

This will terminate the entire resolve a module specifier<sup>p1089</sup> algorithm, without any further fallbacks.

- 2. Assert: resolutionResult is a URL.
- 3. Let afterPrefix be the portion of normalizedSpecifier after the initial specifierKey prefix.
- 4. Assert: resolutionResult, serialized, ends with U+002F (/), as enforced during parsing <sup>p1094</sup>.
- 5. Let *url* be the result of <u>URL parsing</u> *afterPrefix* with *resolutionResult*.
- 6. If *url* is failure, then throw a <u>TypeError</u> indicating that resolution of *normalizedSpecifier* was blocked since the *afterPrefix* portion could not be URL-parsed relative to the *resolutionResult* mapped to by the *specifierKey* prefix.

### Note

This will terminate the entire resolve a module specifier<sup>p1089</sup> algorithm, without any further fallbacks.

- 7. Assert: *url* is a <u>URL</u>.
- If the serialization of resolutionResult is not a code unit prefix of the serialization of url, then throw a <u>TypeError</u> indicating that the resolution of normalizedSpecifier was blocked due to it backtracking above its prefix specifierKey.

#### Note

This will terminate the entire resolve a module specifier<sup>p1089</sup> algorithm, without any further fallbacks.

- 9. Return url.
- 2. Return null.

#### Note

The <u>resolve a module specifier<sup>p1089</sup></u> algorithm will fall back to a less-specific scope, or to "imports", if possible.

To resolve a URL-like module specifier, given a string specifier and a URL baseURL:

- 1. If specifier starts with "/", "./", or "../", then:
  - 1. Let *url* be the result of <u>URL parsing</u> specifier with baseURL.
  - 2. If url is failure, then return null.

#### Example

One way this could happen is if *specifier* is "../foo" and *baseURL* is a <u>data</u>: URL.

3. Return url.

#### Note

This includes cases where specifier <u>starts with</u> "//", i.e., scheme-relative URLs. Thus, url might end up with a different <u>host</u> than baseURL.

- 2. Let *url* be the result of <u>URL parsing</u> specifier (with no base URL).
- 3. If *url* is failure, then return null.
- 4. Return url.

# 8.1.5.2 Import maps $S^{p10}$

An import map<sup>p1094</sup> allows control over module specifier resolution. Import maps are delivered via inline script<sup>p648</sup> elements with their type<sup>p649</sup> attribute set to "importmap", and with their child text content containing a JSON representation of the import map.

Only one import map is processed per <u>Document<sup>p128</sup></u>. After the first import map is seen, others will be ignored, with their corresponding <u>script<sup>p648</sup></u> elements generating <u>error<sup>p1451</sup></u> events. Similarly, once any modules have been imported, e.g., via <u>import()</u> expressions or <u>script<sup>p648</sup></u> elements with their <u>type<sup>p649</sup></u> attribute set to "module", further import maps will be ignored.

## Note

These restrictions, as well as the lack of support for external import maps, are in place to keep the initial version of the feature simple. They might be lifted over time as implementer bandwidth allows.

### Example

The simplest use of import maps is to globally remap a bare module specifier:

```
i 
"imports": {
    "moment": "/node_modules/moment/src/moment.js"
}
```

This enables statements like import moment from "moment"; to work, fetching and evaluating the JavaScript module at the /node\_modules/moment/src/moment.js URL.

# Example

An import map can remap a class of module specifiers into a class of URLs by using trailing slashes, like so:

```
{
   "imports": {
    "moment/": "/node_modules/moment/src/"
   }
}
```

This enables statements like import localeData from "moment/locale/zh-cn.js"; to work, fetching and evaluating the JavaScript module at the /node\_modules/moment/src/locale/zh-cn.js URL. Such trailing-slash mappings are often combined with bare-specifier mappings, e.g.

```
{
   "imports": {
     "moment": "/node_modules/moment/src/moment.js",
     "moment/": "/node_modules/moment/src/"
   }
}
```

so that both the "main module" specified by "moment" and the "submodules" specified by paths such as "moment/locale/zhcn.js" are available.

### Example

Bare specifiers are not the only type of module specifiers which import maps can remap. "URL-like" specifiers, i.e., those that are either parseable as absolute URLs or start with "/", "./", or "../", can be remapped as well:

```
{
    "imports": {
        "https://cdn.example.com/vue/dist/vue.runtime.esm.js": "/node_modules/vue/dist/
vue.runtime.esm.js",
        "/js/app.mjs": "/js/app-8e0d62a03.mjs",
        "../helpers/": "https://cdn.example/helpers/"
```

}

Note how the URL to be remapped, as well as the URL being mapped to, can be specified either as absolute URLs, or as relative URLs starting with "/", "./", or "../". (They cannot be specified as relative URLs without those starting sigils, as those help distinguish from bare module specifiers.) Also note how the trailing slash mapping<sup>p1091</sup> works in this context as well.

Such remappings operate on the post-canonicalization URL, and do not require a match between the literal strings supplied in the import map key and the imported module specifier. So for example, if this import map was included on https://example.com/app.html, then not only would import "/js/app.mjs" be remapped, but so would import "./js/app.mjs" and import "./foo/../js/app.mjs".

# Example

All previous examples have globally remapped module specifiers, by using the top-level "imports" key in the import map. The toplevel "scopes" key can be used to provide localized remappings, which only apply when the referring module matches a specific URL prefix. For example:

```
{
   "scopes": {
        "/a/" : {
            "moment": "/node_modules/moment/src/moment.js"
        },
        "/b/" : {
            "moment": "https://cdn.example.com/moment/src/moment.js"
        }
    }
}
```

With this import map, the statement import "moment" will have different meanings depending on which referrer script contains the statement:

- Inside scripts located under /a/, this will import /node\_modules/moment/src/moment.js.
- Inside scripts located under /b/, this will import https://cdn.example.com/moment/src/moment.js.
- Inside scripts located under /c/, this will fail to resolve and thus throw an exception.

A typical usage of scopes is to allow multiple versions of the "same" module to exist in a web application, with some parts of the module graph importing one version, and other parts importing another version.

### Example

Scopes can overlap each other, and overlap the global "imports" specifier map. At resolution time, scopes are consulted in order of most- to least-specific, where specificity is measured by sorting the scopes using the <u>code unit less than</u> operation. So, for example, "/scope2/scope3/" is treated as more specific than "/scope2/", which is treated as more specific than the top-level (unscoped) mappings.

The following import map illustrates this:

```
{
    "imports": {
        "a": "/a-1.mjs",
        "b": "/b-1.mjs",
        "c": "/c-1.mjs"
    },
    "scopes": {
        "/scope2/": {
            "a": "/a-2.mjs"
        },
        "/scope2/scope3/": {
```

```
"b": "/b-3.mjs"
}
}
```

This results in the following resolutions (using relative URLs for brevity):

		Specifier		
		"a"	"b"	"c"
Referrer	/scopel/r.mjs	/a-l.mjs	/b-l.mjs	/c-l.mjs
	/scope2/r.mjs	/a-2.mjs	/b-l.mjs	/c-l.mjs
	/scope2/scope3/r.mjs	/a-2.mjs	/b-3.mjs	/c-l.mjs

# Example

Import maps can also be used to provide modules with integrity metadata to be used in Subresource Integrity checks. [SRI]<sup>p1462</sup>

The following import map illustrates this:

```
{
    "imports": {
        "a": "/a-1.mjs",
        "b": "/b-1.mjs",
        "c": "/c-1.mjs",
        "c": "/c-1.mjs"
    },
    "integrity": {
        "/a-1.mjs": "sha384-Li9vy3DqF8tnTXuiaAJuML3ky+er10rcgNR/VqsVpcw+ThHmYcwiB1pb0xEbzJr7",
        "/d-1.mjs": "sha384-MB05IDfYaE6c6Aao94oZrI0iC6CGiSN2n4QUbHNPhzk5Xhm0djZLQqTpL0HzTUxk"
    }
}
```

The above example provides integrity metadata to be enforced on the modules /a-1.mjs and /d-1.mjs, even if the latter is not defined as an import in the map.

The <u>child text content</u> of a <u>script<sup>p648</sup></u> element representing an <u>import map<sup>p1094</sup></u> must match the following **import map authoring requirements**:

- It must be valid JSON. [JSON]<sup>p1459</sup>
- The JSON must represent a JSON object, with at most the three keys "imports", "scopes", and "integrity".
- The values corresponding to the "imports", "scopes", and "integrity" keys, if present, must themselves be JSON objects.
- The value corresponding to the "imports" key, if present, must be a valid module specifier map<sup>p1093</sup>.
- The value corresponding to the "scopes" key, if present, must be a JSON object, whose keys are <u>valid URL strings</u> and whose values are <u>valid module specifier maps</u><sup>p1093</sup>.
- The value corresponding to the "integrity" key, if present, must be a JSON object, whose keys are <u>valid URL strings</u> and whose values fit <u>the requirements of the integrity attribute</u>.

A valid module specifier map is a JSON object that meets the following requirements:

- · All of its keys must be nonempty.
- All of its values must be strings.
- Each value must be either a valid absolute URL or a valid URL string that starts with "/", "./", or "../".
- If a given key ends with "/", then the corresponding value must also.

## 8.1.5.3 Import map processing model §P10

Formally, an **import map** is a struct with three items:

- imports, a module specifier map<sup>p1094</sup>;
- scopes, an ordered map of URLs to module specifier maps<sup>p1094</sup>; and
- **integrity**, a <u>module integrity map<sup>p1094</sup></u>.

A module specifier map is an ordered map whose keys are strings and whose values are either URLs or nulls.

A **module integrity map** is an <u>ordered map</u> whose keys are <u>URLs</u> and whose <u>values</u> are <u>strings</u> that will be used as <u>integrity</u> <u>metadata</u>.

An **empty import map** is an import map<sup>p1094</sup> with its imports<sup>p1094</sup> and scopes<sup>p1094</sup> both being empty maps.

Each Window<sup>p913</sup> has an **import map**, initially an <u>empty import map</u><sup>p1094</sup>.

Each <u>Window<sup>p913</sup></u> has an **import maps allowed** boolean, initially true.

To **disallow further import maps** given an <u>environment settings object<sup>p1064</sup></u> settingsObject:

- 1. Let global be settingsObject's global object<sup>p1065</sup>.
- 2. If *global* does not implement <u>Window<sup>p913</sup></u>, then return.
- 3. Set *global*'s import maps allowed <sup>p1094</sup> to false.

### Note

Import maps are currently disallowed once any module loading has started, or once a single import map is loaded. These restrictions might be lifted in future specification revisions.

### To **parse an import map string**, given a string input and a URL baseURL:

- 1. Let parsed be the result of parsing a JSON string to an Infra value given input.
- 2. If parsed is not an ordered map, then throw a TypeError indicating that the top-level value needs to be a JSON object.
- 3. Let *sortedAndNormalizedImports* be an empty <u>ordered map</u>.
- 4. If parsed["imports"] exists, then:
  - If parsed["imports"] is not an ordered map, then throw a <u>TypeError</u> indicating that the value for the "imports" top-level key needs to be a JSON object.
  - Set sortedAndNormalizedImports to the result of <u>sorting and normalizing a module specifier map<sup>p1095</sup></u> given parsed["imports"] and baseURL.
- 5. Let sortedAndNormalizedScopes be an empty ordered map.
- 6. If parsed["scopes"] exists, then:
  - 1. If *parsed*["scopes"] is not an <u>ordered map</u>, then throw a <u>TypeError</u> indicating that the value for the "scopes" toplevel key needs to be a JSON object.
  - Set sortedAndNormalizedScopes to the result of sorting and normalizing scopes<sup>p1096</sup> given parsed["scopes"] and baseURL.
- 7. Let normalizedIntegrity be an empty ordered map.
- 8. If parsed["integrity"] exists, then:
  - If parsed["integrity"] is not an ordered map, then throw a TypeError indicating that the value for the "integrity" top-level key needs to be a JSON object.

- Set normalizedIntegrity to the result of <u>normalizing a module integrity map<sup>p1096</sup></u> given parsed["integrity"] and baseURL.
- If parsed's keys contains any items besides "imports", "scopes", or "integrity", then the user agent should report a warning to the console indicating that an invalid top-level key was present in the import map.

This can help detect typos. It is not an error, because that would prevent any future extensions from being added backward-compatibly.

Return an import map<sup>p1094</sup> whose imports<sup>p1094</sup> are sortedAndNormalizedImports, whose scopes<sup>p1094</sup> are sortedAndNormalizedScopes, and whose integrity<sup>p1094</sup> are normalizedIntegrity.

#### Example

The import map<sup>p1094</sup> that results from this parsing algorithm is highly normalized. For example, given a base URL of https://example.com/base/page.html, the input

```
{
  "imports": {
    "/app/helper": "node_modules/helper/index.mjs",
    "lodash": "/node_modules/lodash-es/lodash.js"
  }
}
```

will generate an import map<sup>p1094</sup> with imports<sup>p1094</sup> of

```
«[
   "https://example.com/app/helper" → https://example.com/base/node_modules/helper/index.mjs
   "lodash" → https://example.com/node_modules/lodash-es/lodash.js
]»
```

and (despite nothing being present in the input string) an empty ordered map for its scopes <sup>p1094</sup>.

To sort and normalize a module specifier map, given an ordered map originalMap and a URL baseURL:

- 1. Let *normalized* be an empty <u>ordered map</u>.
- 2. For each specifierKey  $\rightarrow$  value of originalMap:
  - 1. Let normalizedSpecifierKey be the result of normalizing a specifier key<sup>p1096</sup> given specifierKey and baseURL.
  - 2. If *normalizedSpecifierKey* is null, then <u>continue</u>.
  - 3. If *value* is not a string, then:
    - 1. The user agent may report a warning to the console indicating that addresses need to be strings.
    - 2. Set normalized[normalizedSpecifierKey] to null.
    - 3. Continue.
  - 4. Let *addressURL* be the result of <u>resolving a URL-like module specifier<sup>p1090</sup></u> given value and baseURL.
  - 5. If addressURL is null, then:
    - 1. The user agent may report a warning to the console indicating that the address was invalid.
    - 2. Set normalized[normalizedSpecifierKey] to null.
    - 3. Continue.
  - 6. If specifierKey ends with U+002F (/), and the serialization of addressURL does not end with U+002F (/), then:
    - 1. The user agent may <u>report a warning to the console</u> indicating that an invalid address was given for the specifier key *specifierKey*; since *specifierKey* ends with a slash, the address needs to as well.

- 2. Set normalized[normalizedSpecifierKey] to null.
- 3. Continue.
- 7. Set normalized[normalizedSpecifierKey] to addressURL.
- 3. Return the result of <u>sorting in descending order</u> *normalized*, with an entry *a* being less than an entry *b* if *a*'s <u>key</u> is <u>code unit</u> <u>less than *b*'s key</u>.

To sort and normalize scopes, given an ordered map originalMap and a URL baseURL:

- 1. Let *normalized* be an empty <u>ordered map</u>.
- 2. For each scopePrefix  $\rightarrow$  potentialSpecifierMap of originalMap:
  - 1. If *potentialSpecifierMap* is not an <u>ordered map</u>, then throw a <u>TypeError</u> indicating that the value of the scope with prefix *scopePrefix* needs to be a JSON object.
  - 2. Let *scopePrefixURL* be the result of <u>URL parsing</u> *scopePrefix* with *baseURL*.
  - 3. If scopePrefixURL is failure, then:
    - 1. The user agent may report a warning to the console that the scope prefix URL was not parseable.
    - 2. Continue.
  - 4. Let normalizedScopePrefix be the serialization of scopePrefixURL.
  - 5. Set *normalized*[*normalizedScopePrefix*] to the result of <u>sorting and normalizing a module specifier map</u><sup>p1095</sup> given *potentialSpecifierMap* and *baseURL*.
- 3. Return the result of <u>sorting in descending order</u> normalized, with an entry *a* being less than an entry *b* if *a*'s key is <u>code unit</u> less than *b*'s key.

## Note

In the above two algorithms, sorting keys and scopes in descending order has the effect of putting "foo/bar/" before "foo/". This in turn gives "foo/bar/" a higher priority than "foo/" during module specifier resolution.<sup>p1089</sup>.

### To **normalize a module integrity map**, given an <u>ordered map</u> *originalMap*:

- 1. Let *normalized* be an empty <u>ordered map</u>.
- 2. For each key  $\rightarrow$  value of originalMap:
  - 1. Let *resolvedURL* be the result of <u>resolving a URL-like module specifier</u><sup>p1090</sup> given *key* and *baseURL*.

## Note

Unlike "imports", keys of the integrity map are treated as URLs, not module specifiers. However, we use the resolve a URL-like module specifier<sup>p1090</sup> algorithm to prohibit "bare" relative URLs like foo, which could be mistaken for module specifiers.

- 2. If resolvedURL is null, then:
  - 1. The user agent may report a warning to the console indicating that the key failed to resolve.
  - 2. <u>Continue</u>.
- 3. If *value* is not a string, then:
  - 1. The user agent may report a warning to the console indicating that integrity metadata values need to be strings.
  - 2. Continue.
- 4. Set normalized[resolvedURL] to value.
- 3. Return *normalized*.

To **normalize a specifier key**, given a string specifierKey and a URL baseURL:

- 1. If *specifierKey* is the empty string, then:
  - 1. The user agent may report a warning to the console indicating that specifier keys may not be the empty string.
  - 2. Return null.
- 2. Let *url* be the result of resolving a URL-like module specifier<sup>p1090</sup>, given specifierKey and baseURL.
- 3. If *url* is not null, then return the <u>serialization</u> of *url*.
- 4. Return specifierKey.

## 8.1.6 JavaScript specification host hooks §p10

The JavaScript specification contains a number of <u>implementation-defined</u> abstract operations, that vary depending on the host environment. This section defines them for user agent hosts.

### 8.1.6.1 HostEnsureCanAddPrivateElement(O) §p10

JavaScript contains an implementation-defined HostEnsureCanAddPrivateElement(O) abstract operation. User agents must use the following implementation: [JAVASCRIPT]<sup>p1459</sup>

- If O is a <u>WindowProxy<sup>p925</sup></u> object, or <u>implements Location<sup>p929</sup></u>, then return Completion { [[Type]]: throw, [[Value]]: a new <u>TypeError</u> }.
- 2. Return NormalCompletion(unused).

## Note

JavaScript private fields can be applied to arbitrary objects. Since this can dramatically complicate implementation for particularlyexotic host objects, the JavaScript language specification provides this hook to allow hosts to reject private fields on objects meeting a host-defined criteria. In the case of HTML, WindowProxy<sup>p925</sup> and Location<sup>p929</sup> have complicated semantics — particularly around navigation and security — that make implementation of private field semantics challenging, so our implementation simply rejects those objects.

## 8.1.6.2 HostEnsureCanCompileStrings(realm) §P10

JavaScript contains an implementation-defined HostEnsureCanCompileStrings(realm) abstract operation. User agents must use the following implementation: [JAVASCRIPT]<sup>p1459</sup>

1. Perform ? EnsureCSPDoesNotBlockStringCompilation(realm). [CSP]<sup>p1456</sup>

## 8.1.6.3 HostPromiseRejectionTracker(promise, operation) §P10

JavaScript contains an implementation-defined HostPromiseRejectionTracker(promise, operation) abstract operation. User agents must use the following implementation: [JAVASCRIPT]<sup>p1459</sup>

- 1. Let *script* be the <u>running script</u><sup>p1085</sup>.
- 2. If script is a <u>classic script<sup>p1072</sup></u> and script's <u>muted errors<sup>p1072</sup></u> is true, then return.
- 3. Let settings object be the <u>current settings object<sup>p1070</sup></u>.
- 4. If script is not null, then set settings object to script's settings object<sup>p1072</sup>.
- 5. If operation is "reject", then:
  - 1. Append promise to settings object's about-to-be-notified rejected promises list<sup>p1064</sup>.
- 6. If *operation* is "handle", then:

- If settings object's <u>about-to-be-notified rejected promises list<sup>p1064</sup></u> contains promise, then <u>remove</u> promise from that list and return.
- 2. If settings object's outstanding rejected promises weak set<sup>p1064</sup> does not contain promise, then return.
- 3. <u>Remove</u> promise from settings object's <u>outstanding rejected promises weak set<sup>p1064</sup></u>.
- 4. Let global be settings object's global object<sup>p1065</sup>.
- Queue a global task<sup>p1106</sup> on the DOM manipulation task source<sup>p1115</sup> given global to fire an event named rejectionhandled<sup>p1452</sup> at global, using PromiseRejectionEvent<sup>p1087</sup>, with the promise<sup>p1088</sup> attribute initialized to promise, and the reason<sup>p1088</sup> attribute initialized to promise.[[PromiseResult]].

### 8.1.6.4 Job-related host hooks $S^{p10}$

The JavaScript specification defines Jobs to be scheduled and run later by the host, as well as JobCallback Records which encapsulate JavaScript functions that are called as part of jobs. The JavaScript specification contains a number of <u>implementation-defined</u> abstract operations that lets the host define how jobs are scheduled and how JobCallbacks are handled. HTML uses these abstract operations to track the <u>incumbent settings object<sup>p1068</sup></u> in promises and <u>FinalizationRegistry</u> callbacks by saving and restoring the <u>incumbent</u> <u>settings object<sup>p1068</sup></u> and a <u>JavaScript execution context</u> for the <u>active script<sup>p1073</sup></u> in JobCallbacks. This section defines them for user agent hosts.

## 8.1.6.4.1 HostCallJobCallback(callback, V, argumentsList) §P10

JavaScript contains an implementation-defined HostCallJobCallback(callback, V, argumentsList) abstract operation to let hosts restore state when invoking JavaScript callbacks from inside tasks. User agents must use the following implementation: [JAVASCRIPT]<sup>p1459</sup>

- 1. Let incumbent settings be callback.[[HostDefined]].[[IncumbentSettings]].
- 2. Let script execution context be callback.[[HostDefined]].[[ActiveScriptContext]].
- 3. <u>Prepare to run a callback<sup>p1068</sup></u> with *incumbent settings*.

### Note

This affects the incumbent<sup>p1065</sup> concept while the callback runs.

4. If script execution context is not null, then push script execution context onto the JavaScript execution context stack.

## Note

This affects the active script<sup>p1073</sup> while the callback runs.

- 5. Let result be Call(callback.[[Callback]], V, argumentsList).
- 6. If script execution context is not null, then pop script execution context from the JavaScript execution context stack.
- 7. <u>Clean up after running a callback <sup>p1068</sup></u> with *incumbent settings*.
- 8. Return result.

## 8.1.6.4.2 HostEnqueueFinalizationRegistryCleanupJob(finalizationRegistry) §p10

JavaScript has the ability to register objects with <u>FinalizationRegistry</u> objects, in order to schedule a cleanup action if they are found to be garbage collected. The JavaScript specification contains an <u>implementation-defined</u> <u>HostEnqueueFinalizationRegistryCleanupJob(finalizationRegistry</u>) abstract operation to schedule the cleanup action.

## Note

The timing and occurrence of cleanup work is <u>implementation-defined</u> in the JavaScript specification. User agents might differ in when and whether an object is garbage collected, affecting both whether the return value of the <u>WeakRef.prototype.deref()</u> method is undefined, and whether <u>FinalizationRegistry</u> cleanup callbacks occur. There are well-known cases in popular web

browsers where objects are not accessible to JavaScript, but they remain retained by the garbage collector indefinitely. HTML clears kept-alive <u>WeakRef</u> objects in the <u>perform a microtask checkpoint<sup>p1112</sup></u> algorithm. Authors would be best off not depending on the timing details of garbage collection implementations.

Cleanup actions do not take place interspersed with synchronous JavaScript execution, but rather happen in queued <u>tasks<sup>p1105</sup></u>. User agents must use the following implementation: [JAVASCRIPT]<sup>p1459</sup>

- 1. Let global be finalizationRegistry.[[Realm]]'s global object<sup>p1065</sup>.
- 2. Queue a global task<sup>p106</sup> on the JavaScript engine task source given global to perform the following steps:
  - 1. Let entry be finalizationRegistry.[[CleanupCallback]].[[Callback]].[[Realm]]'s environment settings object<sup>p1065</sup>.
  - 2. <u>Check if we can run script<sup>p1084</sup></u> with *entry*. If this returns "do not run", then return.
  - 3. <u>Prepare to run script<sup>p1084</sup></u> with *entry*.

# Note

This affects the <u>entry  $p^{1065}$ </u> concept while the cleanup callback runs.

- 4. Let result be the result of performing CleanupFinalizationRegistry(finalizationRegistry).
- 5. <u>Clean up after running script  $^{p1084}$  with entry.</u>
- 6. If result is an <u>abrupt completion</u>, then <u>report the exception<sup>p1086</sup></u> given by result.[[Value]].

# 8.1.6.4.3 HostEnqueueGenericJob(job, realm) §p10

JavaScript contains an <u>implementation-defined HostEnqueueGenericJob</u>(*job*, *realm*) abstract operation to perform generic jobs in a particular realm (e.g., resolve promises resulting from <u>Atomics.waitAsync</u>). User agents must use the following implementation: [JAVASCRIPT]<sup>p1459</sup>

- 1. Let global be realm's global object<sup>p1065</sup>.
- 2. <u>Queue a global task pli06</u> on the JavaScript engine task source global to perform job().

# 8.1.6.4.4 HostEnqueuePromiseJob(job, realm) §p10

JavaScript contains an implementation-defined HostEnqueuePromiseJob(job, realm) abstract operation to schedule Promise-related operations. HTML schedules these operations in the microtask queue. User agents must use the following implementation: [JAVASCRIPT]<sup>p1459</sup>

1. If realm is not null, then let job settings be the <u>settings object plo65</u> for realm. Otherwise, let job settings be null.

# Note

If realm is not null, it is the <u>realm</u> of the author code that will run. When job is returned by <u>NewPromiseReactionJob</u>, it is the realm of the promise's handler function. When job is returned by <u>NewPromiseResolveThenableJob</u>, it is the realm of the then function.

If realm is null, either no author code will run or author code is guaranteed to throw. For the former, the author may not have passed in code to run, such as in promise.then(null, null). For the latter, it is because a revoked Proxy was passed. In both cases, all the steps below that would otherwise use job settings get skipped.

- 2. <u>Queue a microtask  $p^{1107}$  to perform the following steps:</u>
  - If job settings is not null, then <u>check if we can run script<sup>p1084</sup></u> with job settings. If this returns "do not run" then return.
  - 2. If job settings is not null, then prepare to run script<sup>p1084</sup> with job settings.

This affects the <u>entry</u><sup>p1065</sup> concept while the job runs.</sup>

3. Let result be job().

### Note

job is an <u>abstract closure</u> returned by <u>NewPromiseReactionJob</u> or <u>NewPromiseResolveThenableJob</u>. The promise's handler function when job is returned by <u>NewPromiseReactionJob</u>, and the then function when job is returned by <u>NewPromiseResolveThenableJob</u>, are wrapped in <u>JobCallback Records</u>. HTML saves the <u>incumbent</u> <u>settings object<sup>p1068</sup></u> and a <u>JavaScript execution context</u> for to the <u>active script<sup>p1073</sup></code> in <u>HostMakeJobCallback<sup>p1098</sup></u>.</u>

- 4. If job settings is not null, then <u>clean up after running script plose</u> with job settings.
- 5. If result is an abrupt completion, then report the exception p1086 given by result.[[Value]].

## 8.1.6.4.5 HostEnqueueTimeoutJob(job, realm, milliseconds) §pli

JavaScript contains an <u>implementation-defined HostEnqueueTimeoutJob</u>(*job, milliseconds*) abstract operation to schedule an operation to be performed after a timeout. HTML schedules these operations using <u>run steps after a timeout</u><sup>p1145</sup>. User agents must use the following implementation: [JAVASCRIPT]<sup>p1459</sup>

- 1. Let global be realm's global object<sup>p1065</sup>.
- Let *timeoutStep* be an algorithm step which <u>queues a global task <sup>p1106</sup></u> on the <u>JavaScript engine task source <sup>p1099</sup></u> given *global* to perform *job*().
- 3. Run steps after a timeout<sup>p1145</sup> given global, "JavaScript", milliseconds, and timeoutStep.

## 8.1.6.4.6 HostMakeJobCallback(callable) §p11

JavaScript contains an implementation-defined HostMakeJobCallback(callable) abstract operation to let hosts attach state to JavaScript callbacks that are called from inside  $task^{p1105}$ s. User agents must use the following implementation: [JAVASCRIPT]<sup>p1459</sup>

- 1. Let *incumbent settings* be the <u>incumbent settings object<sup>p1068</sup></u>.
- 2. Let active script be the active script<sup>p1073</sup>.
- 3. Let script execution context be null.
- If active script is not null, set script execution context to a new JavaScript execution context, with its Function field set to null, its Realm field set to active script's settings object<sup>p1072</sup>'s realm<sup>p1065</sup>, and its ScriptOrModule set to active script's record<sup>p1072</sup>.

## Note

As seen below, this is used in order to propagate the current  $\frac{active \ script^{p1073}}{active \ script^{p1073}}$  forward to the time when the job callback is invoked.

### Example

A case where active script is non-null, and saving it in this way is useful, is the following:

```
Promise.resolve('import(`./example.mjs`)').then(eval);
```

Without this step (and the steps that use it in <u>HostCallJobCallback<sup>p1098</sup></u>), there would be no <u>active script<sup>p1073</sup></u> when the <u>import()</u> expression is evaluated, since <u>eval()</u> is a built-in function that does not originate from any particular script<sup>p1072</sup>.

With this step in place, the active script is propagated from the above code into the job, allowing <u>import()</u> to use the original script's <u>base URL<sup>p1072</sup></u> appropriately.

### Example

active script can be null if the user clicks on the following button:

<button onclick="Promise.resolve('import(`./example.mjs`)').then(eval)">Click me</button>

In this case, the JavaScript function for the <u>event handler<sup>p1117</sup></u> will be created by the <u>get the current value of the event</u> <u>handler<sup>p1123</sup></u> algorithm, which creates a function with null [[ScriptOrModule]] value. Thus, when the promise machinery calls <u>HostMakeJobCallback<sup>p1100</sup></u>, there will be no <u>active script<sup>p1073</sup></u> to pass along.

As a consequence, this means that when the <u>import()</u> expression is evaluated, there will still be no <u>active script<sup>p1073</sup></u>. Fortunately that is handled by our implementation of <u>HostLoadImportedModule<sup>p1103</sup></u> by falling back to using the <u>current</u> settings object<sup>p1070</sup>'s <u>API base URL<sup>p1064</sup></u>.

 Return the JobCallback Record { [[Callback]: callable, [[HostDefined]]: { [[IncumbentSettings]]: incumbent settings, [[ActiveScriptContext]]: script execution context } }.

## 8.1.6.5 Module-related host hooks §p11

The JavaScript specification defines a syntax for modules, as well as some host-agnostic parts of their processing model. This specification defines the rest of their processing model: how the module system is bootstrapped, via the script<sup>p648</sup> element with type<sup>p649</sup> attribute set to "module", and how modules are fetched, resolved, and executed. [JAVASCRIPT]<sup>p1459</sup>

## Note

Although the JavaScript specification speaks in terms of "scripts" versus "modules", in general this specification speaks in terms of classic scripts<sup>p1072</sup></sup> versus module scripts<sup><math>p1072</sup></sup>, since both of them use the script<sup><math>p648</sup></sup> element.</sup></sup></sup>

### For web developers (non-normative)

### modulePromise = import(specifier)

Returns a promise for the module namespace object for the <u>module script<sup>p1072</sup></u> identified by *specifier*. This allows dynamic importing of module scripts at runtime, instead of statically using the import statement form. The specifier will be <u>resolved<sup>p1089</sup></u> relative to the <u>active script<sup>p1073</sup></u>.

The returned promise will be rejected if an invalid specifier is given, or if a failure is encountered while <u>fetching<sup>p1103</sup></u> or evaluating the resulting module graph.

This syntax can be used inside both <u>classic<sup>p1072</sup></u> and <u>module scripts<sup>p1072</sup></u>. It thus provides a bridge into the module-script world, from the classic-script world.

## url = import.meta.url<sup>p1103</sup>

Returns the active module script<sup>p1073</sup>'s base URL<sup>p1072</sup>.

This syntax can only be used inside module scripts<sup>p1072</sup>.

# url = import.meta.resolve<sup>p1103</sup>(specifier)

Returns *specifier*, <u>resolved plose</u> relative to the <u>active script plora</u>. That is, this returns the URL that would be imported by using <u>import(specifier)</u>.

Throws a **TypeError** exception if an invalid specifier is given.

This syntax can only be used inside module scripts<sup>p1072</sup>.

A **module map** is a map keyed by <u>tuples</u> consisting of a <u>URL record</u> and a <u>string</u>. The <u>URL record</u> is the <u>request URL</u> at which the module was fetched, and the <u>string</u> indicates the type of the module (e.g. "javascript"). The <u>module map<sup>p1101</sup></u>'s values are either a <u>module script<sup>p1072</sup></u>, null (used to represent failed fetches), or a placeholder value "fetching". <u>Module maps<sup>p1101</sup></u> are used to ensure that imported module scripts are only fetched, parsed, and evaluated once per <u>Document<sup>p128</sup></u> or <u>worker<sup>p1192</sup></u>.

#### Example

Since module maps<sup>p1101</sup> are keyed by (URL, module type), the following code will create three separate entries in the module map<sup>p1101</sup>, since it results in three different (URL, module type) tuples (all with "javascript" type):

import "https://example.com/module.mjs#map-buster"; import "https://example.com/module.mjs?debug=true";

That is, URL <u>queries</u> and <u>fragments</u> can be varied to create distinct entries in the <u>module map<sup>p1101</sup></u>; they are not ignored. Thus, three separate fetches and three separate module evaluations will be performed.

In contrast, the following code would only create a single entry in the <u>module map<sup>p1101</sup></u>, since after applying the <u>URL parser</u> to these inputs, the resulting <u>URL records</u> are equal:

```
import "https://example.com/module2.mjs";
import "https:example.com/module2.mjs";
import "https:////example.com\\module2.mjs";
import "https://example.com/foo/../module2.mjs";
```

So in this second example, only one fetch and one module evaluation will occur.

Note that this behavior is the same as how shared workers<sup>p1218</sup> are keyed by their parsed constructor url<sup>p1211</sup>.

## Example

Since module type is also part of the module  $map^{p1101}$  key, the following code will create two separate entries in the module  $map^{p1101}$  (the type is "javascript" for the first, and "css" for the second):

```
<script type=module>
import "https://example.com/module";
</script>
<script type=module>
import "https://example.com/module" with { type: "css" };
</script>
```

This can result in two separate fetches and two separate module evaluations being performed.

In practice, due to the as-yet-unspecified memory cache (see issue <u>#6110</u>) the resource may only be fetched once in WebKit and Blink-based browsers. Additionally, as long as all module types are mutually exclusive, the module type check in <u>fetch a</u> <u>single module script<sup>p1079</sup></u> will fail for at least one of the imports, so at most one module evaluation will occur.

The purpose of including the type in the module map<sup>p1101</sup> key is so that an import with the wrong type attribute does not prevent a different import of the same specifier but with the correct type from succeeding.

### Example

JavaScript module scripts are the default import type when importing from another JavaScript module; that is, when an import statement lacks a type import attribute the imported module script's type will be JavaScript. Attempting to import a JavaScript resource using an import statement with a type import attribute will fail:

```
<script type="module">
    // All of the following will fail, assuming that the imported .mjs files are served with a
    // JavaScript MIME type. JavaScript module scripts are the default and cannot be imported with
    // any import type attribute.
    import foo from "./foo.mjs" with { type: "javascript" };
    import foo2 from "./foo2.mjs" with { type: "js" };
    import foo3 from "./foo3.mjs" with { type: "" };
    await import("./foo4.mjs", { with: { type: null } });
    await import("./foo5.mjs", { with: { type: undefined } });
```

## 8.1.6.5.1 HostGetImportMetaProperties(moduleRecord) §p11

JavaScript contains an implementation-defined HostGetImportMetaProperties abstract operation. User agents must use the following implementation: [JAVASCRIPT]<sup>p1459</sup>

- 1. Let moduleScript be moduleRecord.[[HostDefined]].
- 2. Assert: moduleScript's base URL<sup>p1072</sup> is not null, as moduleScript is a JavaScript module script<sup>p1072</sup>.
- 3. Let *urlString* be *moduleScript*'s <u>base URL</u><sup>p1072</sup>, <u>serialized</u>.
- 4. Let *steps* be the following steps, given the argument *specifier*:
  - 1. Set *specifier* to ? <u>ToString</u>(*specifier*).
  - 2. Let *url* be the result of <u>resolving a module specifier</u><sup>p1089</sup> given *moduleScript* and *specifier*.
  - 3. Return the <u>serialization</u> of *url*.
- 5. Let resolveFunction be ! <u>CreateBuiltinFunction(steps</u>, 1, "resolve", « »).
- 6. Return « Record { [[Key]]: "url", [[Value]]: urlString }, Record { [[Key]]: "resolve", [[Value]]: resolveFunction } ».

# 8.1.6.5.2 HostGetSupportedImportAttributes() §<sup>p11</sup>

The *Import Attributes* proposal contains an <u>implementation-defined HostGetSupportedImportAttributes</u> abstract operation. User agents must use the following implementation: [JSIMPORTATTRIBUTES]<sup>p1459</sup>

1. Return « "type" ».

## 8.1.6.5.3 HostLoadImportedModule(referrer, moduleRequest, loadState, payload) §p11

JavaScript contains an implementation-defined HostLoadImportedModule abstract operation. User agents must use the following implementation: [JAVASCRIPT]<sup>p1459</sup>

- 1. Let *settingsObject* be the <u>current settings object</u><sup>p1070</sup>.
- If settingsObject's global object<sup>p1065</sup> implements WorkletGlobalScope<sup>p1226</sup> or ServiceWorkerGlobalScope and loadState is undefined, then:

## Note

loadState is undefined when the current fetching process has been initiated by a dynamic <u>import()</u> call, either directly or when loading the transitive dependencies of the dynamically imported module.

- 1. Let *completion* be <u>Completion Record</u> { [[Type]]: throw, [[Value]]: a new <u>TypeError</u>, [[Target]]: empty }.
- 2. Perform FinishLoadingImportedModule(referrer, moduleRequest, payload, completion).
- 3. Return.
- 3. Let *referencingScript* be null.
- 4. Let *originalFetchOptions* be the <u>default classic script fetch options</u><sup>p1073</sup>.
- 5. Let fetchReferrer be "client".
- 6. If *referrer* is a <u>Script Record</u> or a <u>Module Record</u>, then:
  - 1. Set referencingScript to referrer.[[HostDefined]].
  - Set settingsObject to referencingScript's settings object<sup>p1072</sup>.
  - 3. Set fetchReferrer to referencingScript's base URL<sup>p1072</sup>.
  - Set originalFetchOptions to referencingScript's <u>fetch options<sup>p1072</sup></u>.

## Example

*referrer* is usually a <u>Script Record</u> or a <u>Module Record</u>, but it will not be so for event handlers per the <u>get the current</u> value of the event handler p<sup>1123</sup> algorithm. For example, given:

<button onclick="import('./foo.mjs')">Click me</button>

If a <u>click</u> event occurs, then at the time the <u>import()</u> expression runs, <u>GetActiveScriptOrModule</u> will return null, and this operation will receive the <u>current realm</u> as a fallback *referrer*.

- 7. <u>Disallow further import maps p1094</u> given settingsObject.
- 8. Let *url* be the result of <u>resolving a module specifier</u><sup>p1089</sup> given *referencingScript* and *moduleRequest*.[[Specifier]], catching any exceptions. If they throw an exception, let *resolutionError* be the thrown exception.
- 9. If the previous step threw an exception, then:
  - 1. Let completion be Completion Record { [[Type]]: throw, [[Value]]: resolutionError, [[Target]]: empty }.
  - 2. Perform <a>FinishLoadingImportedModule</a>(referrer, moduleRequest, payload, completion).
  - 3. Return.
- 10. Let *fetchOptions* be the result of <u>getting the descendant script fetch options</u> given *originalFetchOptions*, *url*, and *settingsObject*.
- 11. Let destination be "script".
- 12. Let fetchClient be settingsObject.
- 13. If loadState is not undefined, then:
  - 1. Set destination to loadState.[[Destination]].
  - 2. Set fetchClient to loadState.[[FetchClient]].
- Fetch a single imported module script<sup>p1080</sup> given url, fetchClient, destination, fetchOptions, settingsObject, fetchReferrer, moduleRequest, and onSingleFetchComplete as defined below. If loadState is not undefined and loadState.[[PerformFetch]] is not null, pass loadState.[[PerformFetch]] along as well.

onSingleFetchComplete given moduleScript is the following algorithm:

- 1. Let completion be null.
- If moduleScript is null, then set completion to <u>Completion Record</u> { [[Type]]: throw, [[Value]]: a new <u>TypeError</u>, [[Target]]: empty }.
- 3. Otherwise, if *moduleScript*'s parse error<sup>p1072</sup> is not null, then:
  - 1. Let *parseError* be *moduleScript*'s <u>parse error</u><sup>p1072</sup>.
  - 2. Set completion to Completion Record { [[Type]]: throw, [[Value]]: parseError, [[Target]]: empty }.
  - 3. If *loadState* is not undefined and *loadState*.[[ParseError]] is null, set *loadState*.[[ParseError]] to *parseError*.
- Otherwise, set completion to Completion Record { [[Type]]: normal, [[Value]]: moduleScript's record<sup>p1072</sup>, [[Target]]: empty }.
- 5. Perform FinishLoadingImportedModule(referrer, moduleRequest, payload, completion).

## 8.1.7 Event loops §p11

## 8.1.7.1 Definitions §p11

To coordinate events, user interaction, scripts, rendering, networking, and so forth, user agents must use **event loops** as described in this section. Each <u>agent</u> has an associated **event loop**, which is unique to that agent.

The <u>event loop<sup>p1104</sup></u> of a <u>similar-origin window agent<sup>p1060</sup></u> is known as a **window event loop**. The <u>event loop<sup>p1104</sup></u> of a <u>dedicated worker</u> agent<sup>p1060</sup>, shared worker agent<sup>p1060</sup>, or <u>service worker agent<sup>p1060</sup></u> is known as a **worker event loop**. And the <u>event loop<sup>p1104</sup></u> of a <u>worklet agent<sup>p1060</sup></u> is known as a **worklet event loop**.

### Note

Event loops<sup>p1104</sup> do not necessarily correspond to implementation threads. For example, multiple <u>window event loops<sup>p1105</sup></u> could be cooperatively scheduled in a single thread.

However, for the various worker <u>agents</u> that are allocated with [[CanBlock]] set to true, the JavaScript specification does place requirements on them regarding <u>forward progress</u>, which effectively amount to requiring dedicated per-agent threads in those cases.

An event loop<sup>p1104</sup> has one or more **task queues**. A <u>task queue<sup>p1105</sup></u> is a <u>set</u> of <u>tasks<sup>p1105</sup></u>.

# Note

<u>Task queues<sup>p1105</sup></u> are sets, not queues, because the <u>event loop processing model<sup>p1107</sup></u> grabs the first <u>runnable<sup>p1105</sup></u> task<sup>p1105</sup> from the chosen queue, instead of <u>dequeuing</u> the first task.

### Note

The microtask queue<sup>p1106</sup></sup> is not a task queue<sup><math>p1105</sup></sup>.</sup></sup>

Tasks encapsulate algorithms that are responsible for such work as:

#### Events

Dispatching an Event object at a particular EventTarget object is often done by a dedicated task.

# Note

Not all events are dispatched using the task queue<sup>p1105</sup>; many are dispatched during other tasks.

#### Parsing

The <u>HTML parser<sup>p1252</sup></u> tokenizing one or more bytes, and then processing any resulting tokens, is typically a task.

### Callbacks

Calling a callback is often done by a dedicated task.

### Using a resource

When an algorithm <u>fetches</u> a resource, if the fetching occurs in a non-blocking fashion then the processing of the resource once some or all of the resource is available is performed by a task.

## **Reacting to DOM manipulation**

Some elements have tasks that trigger in response to DOM manipulation, e.g. when that element is inserted into the document<sup>p46</sup>.

Formally, a **task** is a struct which has:

#### Steps

A series of steps specifying the work to be done by the task.

# A source

One of the <u>task sources<sup>p1105</sup></u>, used to group and serialize related tasks.

#### A document

A Document p128 associated with the task, or null for tasks that are not in a window event loop p1105.

# A script evaluation environment settings object set

A <u>set</u> of <u>environment settings objects plo64</u> used for tracking script evaluation during the task.

A <u>task<sup>p1105</sup></u> is **runnable** if its <u>document<sup>p1105</sup></u> is either null or <u>fully active<sup>p992</sup></u>.

Per its source<sup>p1105</sup> field, each task<sup>p1105</sup> is defined as coming from a specific task source. For each event loop<sup>p1104</sup>, every task

source<sup>p1105</sup> must be associated with a specific <u>task queue</u><sup>p1105</sup>.

### Note

Essentially, <u>task sources<sup>p1105</sup></u> are used within standards to separate logically-different types of tasks, which a user agent might wish to distinguish between. <u>Task queues<sup>p1105</sup></u> are used by user agents to coalesce task sources within a given <u>event loop<sup>p1104</sup></u>.

### Example

For example, a user agent could have one <u>task queue<sup>p1105</sup></u> for mouse and key events (to which the <u>user interaction task source<sup>p1115</sup></u> is associated), and another to which all other <u>task source<sup>p1105</sup></u> are associated. Then, using the freedom granted in the initial step of the <u>event loop processing model<sup>p107</sup></u>, it could give keyboard and mouse events preference over other tasks three-quarters of the time, keeping the interface responsive but not starving other task queues. Note that in this setup, the processing model still enforces that the user agent would never process events from any one <u>task source<sup>p1105</sup></u> out of order.

Each <u>event loop  $p^{p1104}$ </u> has a **currently running task**, which is either a <u>task  $p^{p1105}$ </u> or null. Initially, this is null. It is used to handle reentrancy.

Each <u>event loop  $^{p1104}$ </u> has a **microtask queue**, which is a <u>queue</u> of <u>microtasks  $^{p1106}$ </u>, initially empty. A **microtask** is a colloquial way of referring to a <u>task  $^{p1105}$ </u> that was created via the <u>queue a microtask  $^{p1107}$ </u> algorithm.

Each <u>event loop  $p^{p1104}$ </u> has a **performing a microtask checkpoint** boolean, which is initially false. It is used to prevent reentrant invocation of the <u>perform a microtask checkpoint  $p^{p112}$ </u> algorithm.

Each window event loop<sup>p1105</sup> has a DOMHighResTimeStamp last render opportunity time, initially set to zero.

Each window event loop<sup>p1105</sup> has a DOMHighResTimeStamp last idle period start time, initially set to zero.

To get the **same-loop windows** for a window event  $loop^{p1105}$  loop, return all Window<sup>p913</sup> objects whose relevant agent<sup>p1061</sup>'s event  $loop^{p1104}$  is loop.

## 8.1.7.2 Queuing tasks $S^{p11}$

To **queue a task** on a <u>task source<sup>p1105</sup></u> source, which performs a series of steps *steps*, optionally given an event loop *event loop* and a document *document*:

- 1. If event loop was not given, set event loop to the implied event loop<sup>p1107</sup>.
- 2. If *document* was not given, set *document* to the <u>implied document</u><sup>p1107</sup>.
- 3. Let *task* be a new  $task^{p1105}$ .
- 4. Set *task*'s <u>steps</u><sup>p1105</sup> to *steps*.
- 5. Set *task*'s <u>source<sup>p1105</sup></u> to *source*.
- 6. Set *task*'s document<sup>p1105</sup></sup> to the document.</sup>
- 7. Set *task*'s <u>script evaluation environment settings object set<sup>p1105</sup></u> to an empty <u>set</u>.
- 8. Let *queue* be the <u>task queue plins</u> to which *source* is associated on *event loop*.
- 9. Append task to queue.

### Warning!

Failing to pass an event loop and document to <u>queue a task<sup>p1106</sup></u> means relying on the ambiguous and poorlyspecified <u>implied event loop<sup>p1107</sup></u> and <u>implied document<sup>p1107</sup></u> concepts. Specification authors should either always pass these values, or use the wrapper algorithms <u>queue a global task<sup>p1106</sup></u> or <u>queue an element task<sup>p1107</sup></u> instead. Using the wrapper algorithms is recommended.

To **queue a global task** on a task source<sup>p105</sup> source, with a global object<sup>p1065</sup> global and a series of steps steps:

- 1. Let event loop be global's relevant agent<sup>p1061</sup>'s event loop<sup>p1104</sup>.
- 2. Let *document* be *global*'s associated <u>Document</u><sup>p915</sup>, if *global* is a <u>Window</u><sup>p913</sup> object; otherwise null.
- 3. <u>Queue a task<sup>p1106</sup></u> given *source*, *event loop*, *document*, and *steps*.

To **queue an element task** on a <u>task source<sup>p1105</sup></u> source, with an element element and a series of steps steps:

- 1. Let global be element's relevant global object<sup>p1071</sup>.
- 2. <u>Queue a global task pline</u> given *source*, *global*, and *steps*.

To queue a microtask which performs a series of steps steps, optionally given a document document:

- 1. Assert: there is a surrounding agent. I.e., this algorithm is not called while in parallel<sup>p43</sup>.
- 2. Let *eventLoop* be the <u>surrounding agent</u>'s <u>event loop</u><sup>p1104</sup>.
- 3. If *document* was not given, set *document* to the <u>implied document</u><sup>p1107</sup>.
- 4. Let *microtask* be a new <u>task<sup>p1105</sup></u>.
- 5. Set *microtask*'s <u>steps</u><sup>p1105</sup> to *steps*.
- 6. Set *microtask*'s <u>source<sup>p1105</sup></u> to the **microtask task source**.
- 7. Set *microtask*'s <u>document</u><sup>p1105</sup> to *document*.
- 8. Set *microtask*'s <u>script evaluation environment settings object set<sup>p1105</sup></u> to an empty <u>set</u>.
- 9. Enqueue microtask on eventLoop's microtask queue<sup>p1106</sup>.

## Note

It is possible for a microtask<sup>p1106</sup> to be moved to a regular task queue<sup>p1105</sup>, if, during its initial execution, it spins the event loop<sup>p1113</sup>. This is the only case in which the source<sup>p1105</sup>, document<sup>p1105</sup>, and script evaluation environment settings object set<sup>p1105</sup> of the microtask are consulted; they are ignored by the perform a microtask checkpoint<sup>p1112</sup> algorithm.

The **implied event loop** when queuing a task is the one that can deduced from the context of the calling algorithm. This is generally unambiguous, as most specification algorithms only ever involve a single <u>agent</u> (and thus a single <u>event loop<sup>p1104</sup></u>). The exception is algorithms involving or specifying cross-agent communication (e.g., between a window and a worker); for those cases, the <u>implied</u> event loop<sup>p1107</sup> concept must not be relied upon and specifications must explicitly provide an <u>event loop<sup>p1104</sup></u> when <u>queuing a task p1106</u>.

The **implied document** when queuing a task on an <u>event loop<sup>p1104</sup></u> event loop is determined as follows:

- 1. If event loop is not a window event loop<sup>p1105</sup>, then return null.
- 2. If the task is being queued in the context of an element, then return the element's node document.
- 3. If the task is being queued in the context of a browsing context<sup>p987</sup>, then return the browsing context's active document<sup>p987</sup>.
- If the task is being queued by or for a script<sup>p1072</sup>, then return the script's settings object<sup>p1072</sup>'s global object<sup>p1065</sup>'s associated Document<sup>p915</sup>.
- 5. Assert: this step is never reached, because one of the previous conditions is true. Really?

Both implied event  $loop^{p1107}$  and implied document^{p1107} are vaguely-defined and have a lot of action-at-a-distance. The hope is to remove these, especially implied document^{p1107}. See issue #4980.

### 8.1.7.3 Processing model $S^{p11}$

An <u>event loop<sup>p1104</sup></u> must continually run through the following steps for as long as it exists:

- 1. Let *oldestTask* and *taskStartTime* be null.
- 2. If the event loop  $p^{1104}$  has a task queue  $p^{1105}$  with at least one runnable  $p^{1105}$  task  $p^{1105}$ , then:

1. Let *taskQueue* be one such <u>task queue<sup>p1105</sup></u>, chosen in an <u>implementation-defined</u> manner.

### Note

Remember that the <u>microtask queue<sup>p1106</sup></u> is not a <u>task queue<sup>p1105</sup></u>, so it will not be chosen in this step. However, a <u>task queue<sup>p1105</sup></u> to which the <u>microtask task source<sup>p1107</sup></u> is associated might be chosen in this step. In that case, the <u>task<sup>p1105</sup></u> chosen in the next step was originally a <u>microtask<sup>p1106</sup></u>, but it got moved as part of <u>spinning</u> the event loop<sup>p1113</sup>.

- 2. Set *taskStartTime* to the <u>unsafe shared current time</u>.
- 3. Set *oldestTask* to the first runnable  $p^{1105}$  task  $p^{1105}$  in taskQueue, and remove it from taskQueue.
- If oldestTask's document<sup>p1105</sup> is not null, then record task start time given taskStartTime and oldestTask's document<sup>p1105</sup>.
- 5. Set the <u>event loop <sup>p1104</sup></u>'s <u>currently running task <sup>p1106</sup></u> to *oldestTask*.
- 6. Perform *oldestTask*'s <u>steps<sup>p1105</sup></u>.
- 7. Set the <u>event loop plioe</u>'s <u>currently running task plioe</u> back to null.
- 8. Perform a microtask checkpoint<sup>p1112</sup>.
- 3. Let taskEndTime be the unsafe shared current time. [HRT]<sup>p1458</sup>
- 4. If *oldestTask* is not null, then:
  - 1. Let top-level browsing contexts be an empty set.
  - For each <u>environment settings object<sup>p1064</sup></u> settings of oldestTask's <u>script evaluation environment settings object</u> <u>set<sup>p1105</sup></u>:
    - 1. Let *global* be *settings*'s <u>global object<sup>p1065</sup></u>.
    - 2. If *global* is not a <u>Window<sup>p913</sup></u> object, then <u>continue</u>.
    - 3. If global's browsing context  $p^{915}$  is null, then continue.
    - 4. Let *tlbc* be *global*'s <u>browsing context<sup>p915</sup></u>'s <u>top-level browsing context<sup>p990</sup></u>.
    - 5. If *tlbc* is not null, then <u>append</u> it to *top-level browsing contexts*.
  - 3. <u>Report long tasks</u>, passing in taskStartTime, taskEndTime, top-level browsing contexts, and oldestTask.
  - If oldestTask's document<sup>p1105</sup> is not null, then record task end time given taskEndTime and oldestTask's document<sup>p1105</sup>.
- 5. If this is a window event  $loop^{p1105}$  that has no runnable task p1105 task p1105 in this event  $loop^{p1104}$ 's task queues that has no runnable task p1105 in this event loop p1104's task queues p1105, then:
  - 1. Set this event loop<sup>p1104</sup>'s last idle period start time<sup>p1106</sup> to the unsafe shared current time.
  - 2. Let *computeDeadline* be the following steps:
    - 1. Let *deadline* be this <u>event loop<sup>p1104</sup></u>'s <u>last idle period start time<sup>p1106</sup></u> plus 50.

## Note

The cap of 50ms in the future is to ensure responsiveness to new user input within the threshold of human perception.

- 2. Let hasPendingRenders be false.
- 3. For each windowInSameLoop of the same-loop windows<sup>p1106</sup> for this event loop<sup>p1104</sup>:
  - 1. If *windowInSameLoop*'s map of animation frame callbacks<sup>p1167</sup> is not empty, or if the user agent believes that the *windowInSameLoop* might have pending rendering updates, set *hasPendingRenders* to true.
  - Let timerCallbackEstimates be the result of <u>getting the values</u> of windowInSameLoop's <u>map of</u> active timers<sup>p1143</sup>.

- 3. For each timeoutDeadline of timerCallbackEstimates, if timeoutDeadline is less than deadline, set deadline to timeoutDeadline.
- 4. If *hasPendingRenders* is true, then:
  - Let *nextRenderDeadline* be this <u>event loop<sup>p1104</sup></u>'s <u>last render opportunity time<sup>p1106</sup></u> plus (1000 divided by the current refresh rate).

The refresh rate can be hardware- or implementation-specific. For a refresh rate of 60Hz, the *nextRenderDeadline* would be about 16.67ms after the <u>last render opportunity time  $^{p1106}$ </u>.

- 2. If nextRenderDeadline is less than deadline, then return nextRenderDeadline.
- 5. Return deadline.
- For each win of the same-loop windows<sup>p1106</sup> for this event loop<sup>p1104</sup>, perform the start an idle period algorithm for win with the following step: return the result of calling *computeDeadline*, <u>coarsened</u> given win's <u>relevant settings</u> object<sup>p1071</sup>'s cross-origin isolated capability<sup>p1064</sup>. [REQUESTIDLECALLBACK]<sup>p1461</sup>
- 6. If this is a <u>worker event loop<sup>p1105</sup></u>, then:
  - If this event loop<sup>p1104</sup>'s agent's single realm's global object<sup>p1065</sup> is a supported<sup>p1167</sup>
     <u>DedicatedWorkerGlobalScope<sup>p1210</sup></u> and the user agent believes that it would benefit from having its rendering updated at this time, then:
    - 1. Let now be the current high resolution time given the DedicatedWorkerGlobalScope<sup>p1210</sup>. [HRT]<sup>p1458</sup>
    - Run the animation frame callbacks<sup>p1168</sup> for that <u>DedicatedWorkerGlobalScope<sup>p1210</sup></u>, passing in *now* as the timestamp.
    - 3. Update the rendering of that dedicated worker to reflect the current state.

## Note

Similar to the notes for <u>updating the rendering  $p^{1109}$ </u> in a <u>window event loop  $p^{1105}$ </u>, a user agent can determine the rate of rendering in the dedicated worker.

If there are no tasks<sup>p1105</sup> in the event loop<sup>p1104</sup>'s task queues<sup>p1105</sup> and the WorkerGlobalScope<sup>p1208</sup> object's closing<sup>p1211</sup> flag is true, then destroy the event loop<sup>p1104</sup>, aborting these steps, resuming the <u>run a worker<sup>p1212</sup></u> steps described in the <u>Web workers<sup>p1192</sup></u> section below.

A <u>window event loop plins</u> eventLoop must also run the following in parallel p43, as long as it exists:

- Wait until at least one <u>navigable<sup>p978</sup></u> whose <u>active document<sup>p978</sup></u>'s <u>relevant agent<sup>p1061</sup></u>'s <u>event loop<sup>p1104</sup></u> is <u>eventLoop</u> might have a <u>rendering opportunity<sup>p1112</sup></u>.
- 2. Set eventLoop's last render opportunity time plane to the unsafe shared current time.
- 3. For each *navigable* that has a <u>rendering opportunity<sup>p1112</sup></u>, <u>queue a global task<sup>p1106</sup></u> on the <u>rendering task source<sup>p1115</sup></u> given *navigable*'s <u>active window<sup>p978</sup></u> to **update the rendering**:

## Note

This might cause redundant calls to <u>update the rendering</u><sup>p1109</sup>. However, these calls would have no observable effect because there will be no rendering necessary, as per the Unnecessary rendering step. Implementations can introduce further optimizations such as only queuing this task when it is not already queued. However, note that the document associated with the task might become inactive before the task is processed.

- 1. Let *frameTimestamp* be *eventLoop*'s <u>last render opportunity time</u><sup>p1106</sup>.
- Let docs be all <u>fully active <sup>p992</sup> Document<sup>p128</sup></u> objects whose <u>relevant agent<sup>p1061</sup></u>'s <u>event loop<sup>p1104</sup></u> is <u>eventLoop</u>, sorted arbitrarily except that the following conditions must be met:
  - Any <u>Document<sup>p128</sup></u> *B* whose <u>container document<sup>p981</sup></u> is *A* must be listed after *A* in the list.
  - If there are two documents A and B that both have the same non-null <u>container document<sup>p981</sup></u> C, then the order of A and B in the list must match the <u>shadow-including tree order</u> of their respective <u>navigable</u> <u>containers<sup>p981</sup></u> in C's <u>node tree</u>.

In the steps below that iterate over *docs*, each <u>Document<sup>p128</sup></u> must be processed in the order it is found in the list.

- Filter non-renderable documents: Remove from docs any <u>Document<sup>p128</sup></u> object doc for which any of the following are true:
  - doc is render-blocked<sup>p133</sup>;
  - doc's visibility state<sup>p820</sup> is "hidden";
  - doc's rendering is <u>suppressed for view transitions</u>; or
  - *doc*'s <u>node navigable<sup>p979</sup></u> doesn't currently have a <u>rendering opportunity<sup>p1112</sup></u>.

We have to check for rendering opportunities here, in addition to checking that in the <u>in parallel<sup>p43</sup></u> steps, as some documents that share the same <u>event loop<sup>p1104</sup></u> might not have a <u>rendering opportunity<sup>p1112</sup></u> at the same time.

- 4. Unnecessary rendering: Remove from docs any Document<sup>p128</sup> object doc for which all of the following are true:
  - the user agent believes that updating the rendering of *doc*'s <u>node navigable<sup>p979</sup></u> would have no visible effect; and
  - doc's map of animation frame callbacks<sup>p1167</sup> is empty.
- Remove from *docs* all <u>Document<sup>p128</sup></u> objects for which the user agent believes that it's preferable to skip updating the rendering for other reasons.

### Note

The step labeled Filter non-renderable documents prevents the user agent from updating the rendering when it is unable to present new content to the user.

The step labeled Unnecessary rendering prevents the user agent from updating the rendering when there's no new content to draw.

This step enables the user agent to prevent the steps below from running for other reasons, for example, to ensure certain <u>tasks<sup>p1105</sup></u> are executed immediately after each other, with only <u>microtask checkpoints<sup>p1112</sup></u> interleaved (and without, e.g., <u>animation frame callbacks<sup>p1168</sup></u> interleaved). Concretely, a user agent might wish to coalesce timer callbacks together, with no intermediate rendering updates.

- 6. For each *doc* of *docs*, reveal  $p^{1042}$  *doc*.
- 7. For each *doc* of *docs*, flush autofocus candidates<sup>p842</sup> for *doc* if its <u>node navigable<sup>p979</sup></u> is a top-level traversable<sup>p979</sup>.
- 8. For each doc of docs, run the resize steps for doc. [CSSOMVIEW]<sup>p1457</sup>
- 9. For each doc of docs, run the scroll steps for doc. [CSSOMVIEW]<sup>p1457</sup>
- 10. For each doc of docs, evaluate media queries and report changes for doc. [CSSOMVIEW]<sup>p1457</sup>
- For each *doc* of *docs*, <u>update animations and send events</u> for *doc*, passing in <u>relative high resolution time</u> given frameTimestamp and *doc*'s <u>relevant global object<sup>p1071</sup></u> as the timestamp [WEBANIMATIONS]<sup>p1463</sup>
- 12. For each *doc* of *docs*, <u>run the fullscreen steps</u> for *doc*. [FULLSCREEN]<sup>p1458</sup>
- 13. For each *doc* of *docs*, if the user agent detects that the backing storage associated with a <u>CanvasRenderingContext2D<sup>p676</sup></u> or an <u>OffscreenCanvasRenderingContext2D<sup>p740</sup></u>, *context*, has been lost, then it must run the **context lost steps** for each such *context*:
  - Let canvas be the value of context's <u>canvas<sup>p683</sup></u> attribute, if context is a <u>CanvasRenderingContext2D<sup>p676</sup></u>, or the <u>associated OffscreenCanvas object<sup>p741</sup></u> for context otherwise.
  - 2. Set *context*'s <u>context lost  $p^{684}$ </u> to true.
  - 3. <u>Reset the rendering context to its default state p685</u> given *context*.
  - Let shouldRestore be the result of firing an event named <u>contextlost<sup>p1451</sup></u> at *canvas*, with the <u>cancelable</u> attribute initialized to true.
  - 5. If *shouldRestore* is false, then abort these steps.

- 6. Attempt to restore *context* by creating a backing storage using *context*'s attributes and associating them with *context*. If this fails, then abort these steps.
- 7. Set *context*'s <u>context lost  $p^{684}$ </u> to false.
- 8. <u>Fire an event named contextrestored p1451</u> at *canvas*.
- 14. For each *doc* of *docs*, <u>run the animation frame callbacks<sup>p1168</sup></u> for *doc*, passing in the <u>relative high resolution time</u> given *frameTimestamp* and *doc*'s <u>relevant global object<sup>p1071</sup></u> as the timestamp.
- 15. Let *unsafeLayoutStartTime* be the <u>unsafe shared current time</u>.
- 16. For each *doc* of *docs*:
  - 1. Let resizeObserverDepth be 0.
  - 2. While true:
    - 1. Recalculate styles and update layout for *doc*.
    - 2. Let hadInitialVisibleContentVisibilityDetermination be false.
    - 3. For each element element with 'auto' used value of 'content-visibility':
      - Let checkForInitialDetermination be true if element's proximity to the viewport is not determined and it is not relevant to the user. Otherwise, let checkForInitialDetermination be false.
      - 2. Determine proximity to the viewport for element.
      - 3. If *checkForInitialDetermination* is true and *element* is now <u>relevant to the user</u>, then set *hadInitialVisibleContentVisibilityDetermination* to true.
    - 4. If hadInitialVisibleContentVisibilityDetermination is true, then continue.

The intent of this step is for the initial viewport proximity determination, which takes effect immediately, to be reflected in the style and layout calculation which is carried out in a previous step of this loop. Proximity determinations other than the initial one take effect at the next <u>rendering opportunity<sup>p1112</sup></u>. [CSSCONTAIN]<sup>p1456</sup>

- 5. Gather active resize observations at depth resizeObserverDepth for doc.
- 6. If doc has active resize observations:
  - 1. Set *resizeObserverDepth* to the result of <u>broadcasting active resize observations</u> given *doc*.
  - 2. Continue.
- 7. Otherwise, break.
- 3. If doc has skipped resize observations, then deliver resize loop error given doc.
- For each *doc* of *docs*, if the <u>focused area<sup>p830</sup></u> of *doc* is not a <u>focusable area<sup>p829</sup></u>, then run the <u>focusing steps<sup>p836</sup></u> for *doc*'s <u>viewport</u>, and set *doc*'s <u>relevant global object<sup>p1071</sup></u>'s <u>navigation API<sup>p944</sup></u>'s <u>focus changed during ongoing</u> <u>navigation<sup>p955</sup></u> to false.

#### Example

For example, this might happen because an element has the <u>hidden<sup>p818</sup></u> attribute added, causing it to stop being rendered <sup>p1369</sup>. It might also happen to an <u>input<sup>p517</sup></u> element when the element gets <u>disabled <sup>p597</sup></u>.

## Note

This will <u>usually press</u> fire <u>blur press</u> events, and possibly <u>change press</u> events.

### Note

In addition to this asynchronous fixup, if the <u>focused area of the document<sup>p830</sup></u> is removed, there is a

synchronous fixup<sup>p46</sup>. That one will not fire <u>blur<sup>p1451</sup></u> or <u>change<sup>p1451</sup></u> events.

- 18. For each doc of docs, perform pending transition operations for doc. [CSSVIEWTRANSITIONS]<sup>p1457</sup>
- For each *doc* of *docs*, <u>run the update intersection observations steps</u> for *doc*, passing in the <u>relative high resolution</u> time given *now* and *doc*'s <u>relevant global object<sup>p1071</sup></u> as the timestamp. [INTERSECTIONOBSERVER]<sup>p1459</sup>
- 20. For each doc of docs, record rendering time for doc given unsafeStyleAndLayoutStartTime.
- 21. For each *doc* of *docs*, <u>mark paint timing</u> for *doc*.
- 22. For each *doc* of *docs*, update the rendering or user interface of *doc* and its <u>node navigable<sup>p979</sup></u> to reflect the current state.
- 23. For each *doc* of *docs*, process top layer removals given *doc*.

A <u>navigable<sup>p978</sup></u> has a **rendering opportunity** if the user agent is currently able to present the contents of the <u>navigable<sup>p978</sup></u> to the user, accounting for hardware refresh rate constraints and user agent throttling for performance reasons, but considering content presentable even if it's outside the viewport.

A <u>navigable<sup>p978</sup></u>'s <u>rendering opportunities<sup>p1112</sup></u> are determined based on hardware constraints such as display refresh rates and other factors such as page performance or whether its <u>active document<sup>p978</sup></u>'s <u>visibility state<sup>p820</sup></u> is "visible". Rendering opportunities typically occur at regular intervals.

## Note

This specification does not mandate any particular model for selecting rendering opportunities. But for example, if the browser is attempting to achieve a 60Hz refresh rate, then rendering opportunities occur at a maximum of every 60th of a second (about 16.7ms). If the browser finds that a <u>navigable<sup>p978</sup></u> is not able to sustain this rate, it might drop to a more sustainable 30 rendering opportunities per second for that <u>navigable<sup>p978</sup></u>, rather than occasionally dropping frames. Similarly, if a <u>navigable<sup>p978</sup></u> is not visible, the user agent might decide to drop that page to a much slower 4 rendering opportunities per second, or even less.

#### When a user agent is to perform a microtask checkpoint:

- 1. If the <u>event loop p1104</u>'s <u>performing a microtask checkpoint p1106</u> is true, then return.
- 2. Set the <u>event loop <sup>p1104</sup></u>'s <u>performing a microtask checkpoint <sup>p1106</sup></u> to true.
- 3. While the event loop<sup>p1104</sup>'s microtask queue<sup>p1106</sup> is not empty:
  - 1. Let *oldestMicrotask* be the result of <u>dequeuing</u> from the <u>event loop pliod</u>'s <u>microtask queue pliod</u>.
  - 2. Set the <u>event loop<sup>p1104</sup></u>'s <u>currently running task<sup>p1106</sup></u> to *oldestMicrotask*.
  - 3. Run oldestMicrotask.

#### Note

This might involve invoking scripted callbacks, which eventually calls the <u>clean up after running script<sup>p1084</sup></u></sub> steps, which call this <u>perform a microtask checkpoint<sup><math>p1112</sup></u> algorithm again, which is why we use the <u>performing</u> <u>a microtask checkpoint<sup><math>p1106</sup></u> flag to avoid reentrancy.</u></sup></u></sup></u></sup>

- 4. Set the <u>event loop pline</u>'s <u>currently running task pline</u> back to null.
- For each environment settings object<sup>p1064</sup> whose responsible event loop<sup>p1064</sup> is this event loop<sup>p1064</sup>, notify about rejected promises<sup>p1087</sup> on that environment settings object<sup>p1064</sup>.
- 5. Cleanup Indexed Database transactions.
- 6. Perform <u>ClearKeptObjects()</u>.

### Note

When <u>WeakRef.prototype.deref()</u> returns an object, that object is kept alive until the next invocation of <u>ClearKeptObjects()</u>, after which it is again subject to garbage collection.

7. Set the <u>event loop<sup>p1104</sup></u>'s <u>performing a microtask checkpoint<sup>p1106</sup></u> to false.

#### 8. Record timing info for microtask checkpoint.

When an algorithm running in parallel<sup>p43</sup> is to **await a stable state**, the user agent must <u>queue a microtask<sup>p1107</sup></u> that runs the following steps, and must then stop executing (execution of the algorithm resumes when the microtask is run, as described in the following steps):

- 1. Run the algorithm's synchronous section.
- 2. Resumes execution of the algorithm in parallel<sup>p43</sup>, if appropriate, as described in the algorithm's steps.

## Note

Steps in synchronous sections<sup> $p1113</sup></sup> are marked with <math>\mathbb{Z}$ .</sup>

Algorithm steps that say to **spin the event loop** until a condition *goal* is met are equivalent to substituting in the following algorithm steps:

1. Let *task* be the <u>event loop<sup>p1104</sup></u>'s <u>currently running task<sup>p1106</sup></u>.

Note

task could be a microtask<sup>p1106</sup>.

- 2. Let *task source* be *task*'s <u>source</u><sup>p1105</sup>.
- 3. Let *old stack* be a copy of the JavaScript execution context stack.
- 4. Empty the JavaScript execution context stack.
- 5. Perform a microtask checkpoint<sup>p1112</sup>.

## Note

If task is a microtask<sup>p1106</sup> this step will be a no-op due to performing a microtask checkpoint<sup>p1106</sup> being true.

- 6. In parallel<sup>p43</sup>:
  - 1. Wait until the condition *goal* is met.
  - 2. Queue a task<sup>p1106</sup> on *task source* to:
    - 1. Replace the JavaScript execution context stack with old stack.
    - 2. Perform any steps that appear after this spin the event loop<sup>p1113</sup> instance in the original algorithm.

Note This resumes task.

7. Stop task, allowing whatever algorithm that invoked it to resume.

## Note

This causes the event loop<sup>p1104</sup>'s main set of steps or the perform a microtask checkpoint<sup>p1112</sup> algorithm to continue.

## Note

Unlike other algorithms in this and other specifications, which behave similar to programming-language function calls, spin the event  $loop^{p_{1113}}$  is more like a macro, which saves typing and indentation at the usage site by expanding into a series of steps and operations.

## Example

An algorithm whose steps are:

1. Do something.

- 2. <u>Spin the event loop<sup>p1113</sup></u> until awesomeness happens.
- 3. Do something else.

is a shorthand which, after "macro expansion", becomes

- 1. Do something.
- 2. Let *old stack* be a copy of the JavaScript execution context stack.
- 3. Empty the JavaScript execution context stack.
- 4. Perform a microtask checkpoint<sup>p1112</sup>.
- 5. In parallel<sup>p43</sup>:
  - 1. Wait until awesomeness happens.
  - 2. Queue a task <sup>p1106</sup> on the task source in which "do something" was done to:
    - 1. Replace the JavaScript execution context stack with old stack.
    - 2. Do something else.

### Example

Here is a more full example of the substitution, where the event loop is spun from inside a task that is queued from work in parallel. The version using spin the event loop  $p^{1113}$ :

- 1. In parallel<sup>p43</sup>:
  - 1. Do parallel thing 1.
  - 2. <u>Queue a task pline</u> on the <u>DOM manipulation task source pline</u> to:
    - 1. Do task thing 1.
    - 2. <u>Spin the event loop<sup>p1113</sup></u> until awesomeness happens.
    - 3. Do task thing 2.
  - 3. Do parallel thing 2.

The fully expanded version:

- 1. In parallel<sup>p43</sup>:
  - 1. Do parallel thing 1.
  - 2. Let *old stack* be null.
  - 3. <u>Queue a task pli06</u> on the <u>DOM manipulation task source pli15</u> to:
    - 1. Do task thing 1.
    - 2. Set *old stack* to a copy of the JavaScript execution context stack.
    - 3. Empty the JavaScript execution context stack.
    - 4. <u>Perform a microtask checkpoint<sup>p1112</sup></u>.
  - 4. Wait until awesomeness happens.
  - 5. <u>Queue a task pli06</u> on the <u>DOM manipulation task source pli15</u> to:
    - 1. Replace the JavaScript execution context stack with old stack.
    - 2. Do task thing 2.

6. Do parallel thing 2.

Some of the algorithms in this specification, for historical reasons, require the user agent to **pause** while running a  $task^{p1105}$  until a condition *goal* is met. This means running the following steps:

- 1. Let global be the current global object<sup>p1070</sup>.
- 2. Let *timeBeforePause* be the <u>current high resolution time</u> given *global*.
- 3. If necessary, update the rendering or user interface of any <u>Document<sup>p128</sup></u> or <u>navigable<sup>p978</sup></u> to reflect the current state.
- 4. Wait until the condition *goal* is met. While a user agent has a paused <u>task<sup>p1105</sup></u>, the corresponding <u>event loop<sup>p1104</sup></u> must not run further <u>tasks<sup>p1105</sup></u>, and any script in the currently running <u>task<sup>p1105</sup></u> must block. User agents should remain responsive to user input while paused, however, albeit in a reduced capacity since the <u>event loop<sup>p1104</sup></u> will not be doing anything.
- 5. Record pause duration given the duration from timeBeforePause to the current high resolution time given global.

## <sup>▲</sup>Warning!

**Pausing**<sup>p1115</sup> is highly detrimental to the user experience, especially in scenarios where a single event loop<sup>p1104</sup> is shared among multiple documents. User agents are encouraged to experiment with alternatives to <u>pausing</u><sup>p1115</sup>, such as <u>spinning the event loop<sup>p1113</sup></u> or even simply proceeding without any kind of suspended execution at all, insofar as it is possible to do so while preserving compatibility with existing content. This specification will happily change if a less-drastic alternative is discovered to be web-compatible.

In the interim, implementers should be aware that the variety of alternatives that user agents might experiment with can change subtle aspects of <u>event loop<sup>p1104</sup></u> behavior, including <u>task<sup>p1105</sup></u> and <u>microtask<sup>p1106</sup></u> timing. Implementations should continue experimenting even if doing so causes them to violate the exact semantics implied by the <u>pause<sup>p1115</sup></u> operation.

## 8.1.7.4 Generic task sources $S^{p11}$

The following task sources<sup>p1105</sup> are used by a number of mostly unrelated features in this and other specifications.

### The DOM manipulation task source

This task source<sup>p1105</sup> is used for features that react to DOM manipulations, such as things that happen in a non-blocking fashion when an element is inserted into the document<sup>p46</sup>.

## The user interaction task source

This task source<sup>p1105</sup> is used for features that react to user interaction, for example keyboard or mouse input.

## The networking task source

This task source<sup>p1105</sup> is used for features that trigger in response to network activity.

## The navigation and traversal task source

This task source plilos is used to queue tasks involved in navigation plous and history traversal plous.

## The rendering task source

This task source<sup>p1105</sup> is used solely to update the rendering<sup>p1109</sup>.

# 8.1.7.5 Dealing with the event loop from other specifications $\, {\mathbb S}^{{\scriptscriptstyle P}^{11}}$

Writing specifications that correctly interact with the <u>event loop<sup>p1104</sup></u> can be tricky. This is compounded by how this specification uses concurrency-model-independent terminology, so we say things like "<u>event loop<sup>p1104</sup></u>" and "<u>in parallel<sup>p43</sup></u>" instead of using more familiar

model-specific terms like "main thread" or "on a background thread".

By default, specification text generally runs on the <u>event loop  $p^{1104}$ </u>. This falls out from the formal <u>event loop processing model  $p^{1107}$ </u>, in that you can eventually trace most algorithms back to a <u>task  $p^{1105}$  queued  $p^{1106}$ </u> there.

### Example

The algorithm steps for any JavaScript method will be invoked by author code calling that method. And author code can only be run via queued tasks, usually originating somewhere in the <u>script processing model<sup>p654</sup></u>.

From this starting point, the overriding guideline is that any work a specification needs to perform that would otherwise block the <u>event</u>  $100p^{p1104}$  must instead be performed in parallel<sup>p43</sup> with it. This includes (but is not limited to):

- performing heavy computation;
- displaying a user-facing prompt;
- performing operations which could require involving outside systems (i.e. "going out of process").

The next complication is that, in algorithm sections that are in parallel<sup>p43</sup>, you must not create or manipulate objects associated to a specific realm, global<sup>p1065</sup>, or environment settings object<sup>p1064</sup>. (Stated in more familiar terms, you must not directly access main-thread artifacts from a background thread.) Doing so would create data races observable to JavaScript code, since after all, your algorithm steps are running *in parallel<sup>p43</sup>* to the JavaScript code.

You can, however, manipulate specification-level data structures and values from *Infra*, as those are realm-agnostic. They are never directly exposed to JavaScript without a specific conversion taking place (often via Web IDL). [INFRA]<sup>p1458</sup> [WEBIDL]<sup>p1463</sup>

To affect the world of observable JavaScript objects, then, you must <u>queue a global task pli06</u> to perform any such manipulations. This ensures your steps are properly interleaved with respect to other things happening on the <u>event loop pli04</u>. Furthermore, you must choose a <u>task source pli05</u> when <u>queuing a global task pli06</u>; this governs the relative order of your steps versus others. If you are unsure which <u>task source pli05</u> to use, pick one of the <u>generic task sources pli115</u> that sounds most applicable. Finally, you must indicate which <u>global object pli065</u> your queued task is associated with; this ensures that if that global object is inactive, the task does not run.

## Note

The base primitive, on which queue a global task<sup>p1106</sup> builds, is the queue a task<sup>p1106</sup></sup> algorithm. In general, queue a global task<sup><math>p1106</sup></sup> is better because it automatically picks the right event loop<sup>p1104</sup> and, where appropriate, <u>document<sup>p1105</sup></u>. Older specifications often use <u>queue a task<sup>p1106</sup></u> combined with the <u>implied event loop<sup>p1104</sup></u> and <u>implied document<sup>p1107</sup></u> concepts, but this is discouraged.</sup></u></sup></u></sup></u></sup>

Putting this all together, we can provide a template for a typical algorithm that needs to do work asynchronously:

- 1. Do any synchronous setup work, while still on the <u>event loop<sup>p1104</sup></u>. This may include converting <u>realm</u>-specific JavaScript values into realm-agnostic specification-level values.
- Perform a set of potentially-expensive steps in parallel<sup>p43</sup>, operating entirely on realm-agnostic values, and producing a realm-agnostic result.
- 3. <u>Queue a global task plilo</u>, on a specified <u>task source plilo</u> and given an appropriate <u>global object plob</u>, to convert the realmagnostic result back into observable effects on the observable world of JavaScript objects on the <u>event loop plilo</u>.

## Example

The following is an algorithm that "encrypts" a passed-in list of scalar value strings input, after parsing them as URLs:

- 1. Let *urls* be an empty list.
- 2. For each string of input:
  - 1. Let parsed be the result of encoding-parsing a URL<sup>p96</sup> given string, relative to the current settings object<sup>p1070</sup>.
  - 2. If *parsed* is failure, then return <u>a promise rejected with</u> a <u>"SyntaxError"</u> <u>DOMException</u>.
  - 3. Let *serialized* be the result of applying the <u>URL serializer</u> to *parsed*.
  - 4. Append serialized to urls.

- 3. Let *realm* be the <u>current realm</u>.
- 4. Let *p* be a new promise.
- 5. Run the following steps in parallel<sup>p43</sup>:
  - 1. Let *encryptedURLs* be an empty list.
  - 2. For each *url* of *urls*:
    - 1. Wait 100 milliseconds, so that people think we're doing heavy-duty encryption.
    - 2. Let *encrypted* be a new string derived from *url*, whose *n*th <u>code unit</u> is equal to *url*'s *n*th <u>code unit</u> plus 13.
    - 3. Append encrypted to encryptedURLs.
  - 3. <u>Queue a global task pli06</u> on the <u>networking task source pli15</u>, given *realm*'s <u>global object pl065</u>, to perform the following steps:
    - 1. Let *array* be the result of <u>converting</u> *encryptedURLs* to a JavaScript array, in *realm*.
    - 2. Resolve *p* with *array*.
- 6. Return p.

Here are several things to notice about this algorithm:

- It does its URL parsing up front, on the <u>event loop<sup>p1104</sup></u>, before going to the <u>in parallel<sup>p43</sup></u> steps. This is necessary, since parsing depends on the <u>current settings object<sup>p1070</sup></u>, which would no longer be current after going <u>in parallel<sup>p43</sup></u>.
- Alternately, it could have saved a reference to the <u>current settings object<sup>p1070</sup></u>'s <u>API base URL<sup>p1064</sup></u> and used it during the <u>in parallel<sup>p43</sup></u> steps; that would have been equivalent. However, we recommend instead doing as much work as possible up front, as this example does. Attempting to save the correct values can be error prone; for example, if we'd saved just the <u>current settings object<sup>p1070</sup></u>, instead of its <u>API base URL<sup>p1064</sup></u>, there would have been a potential race.
- It implicitly passes a list of strings from the initial steps to the in parallel<sup>p43</sup> steps. This is OK, as both lists and strings are realm-agnostic.
- It performs "expensive computation" (waiting for 100 milliseconds per input URL) during the in parallel<sup>p43</sup> steps, thus not blocking the main event loop<sup>p1104</sup>.
- Promises, as observable JavaScript objects, are never created and manipulated during the in parallel<sup>P43</sup> steps. p is created before entering those steps, and then is manipulated during a <u>task<sup>p1105</sup></u> that is <u>queued<sup>p1106</sup></u> specifically for that purpose.
- The creation of a JavaScript array object also happens during the queued task, and is careful to specify which realm it creates the array in since that is no longer obvious from context.

(On these last two points, see also <u>whatwg/webidl issue #135</u> and <u>whatwg/webidl issue #371</u>, where we are still mulling over the subtleties of the above promise-resolution pattern.)

Another thing to note is that, in the event this algorithm was called from a Web IDL-specified operation taking a sequence<<u>USVString</u>>, there was an automatic conversion from <u>realm</u>-specific JavaScript objects provided by the author as input, into the realm-agnostic sequence<<u>USVString</u>> Web IDL type, which we then treat as a list of <u>scalar value strings</u>. So depending on how your specification is structured, there may be other implicit steps happening on the main <u>event loop</u><sup>p1104</sup> that play a part in this whole process of getting you ready to go in <u>parallel</u><sup>p43</sup>.

8.1.8 Events §p11

8.1.8.1 Event handlers §p11

Many objects can have **event handlers** specified. These act as non-capture <u>event listeners</u> for the object on which they are specified. [DOM]<sup>p1458</sup> An <u>event handler plill</u> is a <u>struct</u> with two <u>items</u>:

- a value, which is either null, a callback object, or an internal raw uncompiled handler<sup>p1123</sup>. The EventHandler<sup>p1122</sup> callback function type describes how this is exposed to scripts. Initially, an event handler<sup>p1117</sup>'s value<sup>p1118</sup> must be set to null.
- a listener, which is either null or an event listener responsible for running the event handler processing algorithm<sup>p1121</sup>.
   Initially, an event handler<sup>p1117</sup>'s listener<sup>p1118</sup> must be set to null.

Event handlers are exposed in two ways.

The first way, common to all event handlers, is as an event handler IDL attribute plile.

The second way is as an <u>event handler content attribute<sup>p1119</sup></u>. Event handlers on <u>HTML elements<sup>p45</sup></u> and some of the event handlers on <u>Window<sup>p913</sup></u> objects are exposed in this way.

For both of these two ways, the <u>event handler<sup>p1117</sup></u> is exposed through a **name**, which is a string that always starts with "on" and is followed by the name of the event for which the handler is intended.

Most of the time, the object that exposes an <u>event handler<sup>p1117</sup></u> is the same as the object on which the corresponding <u>event listener</u> is added. However, the <u>body<sup>p202</sup></u> and <u>frameset<sup>p1413</sup></u> elements expose several <u>event handlers<sup>p1117</sup></u> that act upon the element's <u>Window<sup>p913</sup></u> object, if one exists. In either case, we call the object an <u>event handler<sup>p1117</sup></u> acts upon the **target** of that <u>event handler<sup>p1117</sup>.</u>

To **determine the target of an event handler**, given an EventTarget object *eventTarget* on which the <u>event handler</u><sup>p1117</sup> is exposed, and an <u>event handler name</u><sup>p1118</sup> *name*, the following steps are taken:

- 1. If eventTarget is not a <u>body  $p^{202}$  element or a <u>frameset  $p^{1413}$ </u> element, then return eventTarget.</u>
- If name is not the name of an attribute member of the <u>WindowEventHandlers<sup>p1128</sup></u> interface mixin and the <u>Window-reflecting</u> body element event handler set<sup>p1126</sup> does not <u>contain</u> name, then return eventTarget.
- 3. If *eventTarget*'s <u>node document</u> is not an <u>active document</u><sup>p987</sup>, then return null.

#### Note

This could happen if this object is a **body**<sup>p202</sup> element without a corresponding **Window**<sup>p913</sup> object, for example.

#### Note

This check does not necessarily prevent  $body^{p202}$  and  $frameset^{p1413}$  elements that are not the body element^{p134} of their node document from reaching the next step. In particular, a  $body^{p202}$  element created in an active document^{p907} (perhaps with document.createElement()) but not connected will also have its corresponding Window<sup>p913</sup> object as the target<sup>p1118</sup> of several event handlers<sup>p1117</sup> exposed through it.

4. Return eventTarget's node document's relevant global object<sup>p1071</sup>.

Each <u>EventTarget</u> object that has one or more <u>event handlers<sup>p1117</sup></u> specified has an associated **event handler map**, which is a <u>map</u> of strings representing <u>names<sup>p1118</sup></u> of <u>event handlers<sup>p1117</sup></u> to <u>event handlers<sup>p1117</sup></u>.

When an EventTarget object that has one or more event handlers<sup>p1117</sup> specified is created, its event handler map<sup>p1118</sup> must be initialized such that it contains an entry for each event handler<sup>p1117</sup> that has that object as target<sup>p1118</sup>, with items in those event handlers<sup>p1117</sup> set to their initial values.

#### Note

The order of the <u>entries</u> of <u>event handler map<sup>p1118</sup></u> could be arbitrary. It is not observable through any algorithms that operate on the map.</u></sup>

#### Note

*Entries* are not created in the <u>event handler map</u><sup>p1118</sup></sup> of an object for <u>event handlers</u><sup><math>p1117</sup></sup> that are merely exposed on that object, but have some other object as their <u>targets</u><sup><math>p1118</sup></sup>.</sup></sup></sup>

An **event handler IDL attribute** is an IDL attribute for a specific <u>event handler<sup>p1117</sup></u>. The name of the IDL attribute is the same as the 1118

name  $p^{p1118}$  of the event handler  $p^{p1117}$ .

The getter of an event handler IDL attribute<sup>p1118</sup> with name name, when called, must run these steps:

- 1. Let *eventTarget* be the result of <u>determining the target of an event handler<sup>p1118</sup></u> given this object and *name*.
- 2. If *eventTarget* is null, then return null.
- 3. Return the result of getting the current value of the event handler<sup>p1123</sup> given eventTarget and name.

The setter of an <u>event handler IDL attribute <sup>p1118</sup></u> with name *name*, when called, must run these steps:

- 1. Let *eventTarget* be the result of <u>determining the target of an event handler<sup>p1118</sup></u> given this object and *name*.
- 2. If *eventTarget* is null, then return.
- 3. If the given value is null, then <u>deactivate an event handler <sup>p1120</sup></u> given *eventTarget* and *name*.
- 4. Otherwise:
  - 1. Let handlerMap be eventTarget's event handler map<sup>p1118</sup>.
  - 2. Let eventHandler be handlerMap[name].
  - 3. Set *eventHandler*'s <u>value<sup>p1118</sup></u> to the given value.
  - 4. <u>Activate an event handler pli20</u> given eventTarget and name.

# Note

Certain <u>event handler IDL attributes<sup>p1118</sup></u> have additional requirements, in particular the <u>onmessage<sup>p1188</sup></u> attribute of <u>MessagePort<sup>p1185</sup></u> objects.

An **event handler content attribute** is a content attribute for a specific <u>event handler<sup>p1117</sup></u>. The name of the content attribute is the same as the <u>name<sup>p1118</sup></u> of the <u>event handler<sup>p1117</sup></u>.

Event handler content attributes<sup>p1119</sup>, when specified, must contain valid JavaScript code which, when parsed, would match the *FunctionBody* production after <u>automatic semicolon insertion</u>.

The following <u>attribute change steps</u> are used to synchronize between <u>event handler content attributes<sup>p1119</sup></u> and <u>event handlers<sup>p1117</sup></u>: [DOM]<sup>p1458</sup>

- 1. If *namespace* is not null, or *localName* is not the name of an <u>event handler content attribute<sup>p1119</sup></u> on *element*, then return.
- 2. Let *eventTarget* be the result of <u>determining the target of an event handler<sup>p1118</sup></u> given *element* and *localName*.
- 3. If eventTarget is null, then return.
- 4. If value is null, then deactivate an event handler<sup>p1120</sup> given eventTarget and localName.
- 5. Otherwise:
  - If the <u>Should element's inline behavior be blocked by Content Security Policy</u>? algorithm returns "Blocked" when executed upon *element*, "script attribute", and *value*, then return. [CSP]<sup>p1456</sup>
  - 2. Let handlerMap be eventTarget's event handler map<sup>p1118</sup>.
  - 3. Let eventHandler be handlerMap[localName].
  - 4. Let *location* be the script location that triggered the execution of these steps.
  - 5. Set eventHandler's value<sup>p1118</sup> to the internal raw uncompiled handler<sup>p1123</sup> value/location.
  - 6. <u>Activate an event handler<sup>p1120</sup></u> given *eventTarget* and *localName*.

Note

Per the DOM Standard, these steps are run even if oldValue and value are identical (setting an attribute to its current value), but not if oldValue and value are both null (removing an attribute that doesn't currently exist). [DOM]<sup>p1458</sup>

To **deactivate an event handler** given an <u>EventTarget</u> object *eventTarget* and a string *name* that is the <u>name<sup>p1118</sup></u> of an <u>event</u> <u>handler<sup>p1117</sup></u>, run these steps:

- 1. Let handlerMap be eventTarget's event handler map<sup>p1118</sup>.
- 2. Let eventHandler be handlerMap[name].
- 3. Set *eventHandler*'s <u>value</u><sup>p1118</sup> to null.
- 4. Let *listener* be *eventHandler*'s <u>listener</u><sup>p1118</sup>.
- 5. If *listener* is not null, then remove an event listener with eventTarget and listener.
- 6. Set *eventHandler*'s <u>listener<sup>p1118</sup></u> to null.

To erase all event listeners and handlers given an EventTarget object eventTarget, run these steps:

- 1. If eventTarget has an associated event handler map<sup>p1118</sup>, then for each name  $\rightarrow$  eventHandler of eventTarget's associated event handler map<sup>p1118</sup>, deactivate an event handler<sup>p1120</sup> given eventTarget and name.
- 2. <u>Remove all event listeners</u> given eventTarget.

#### Note

This algorithm is used to define <u>document.open() <sup>p1133</sup></u>.

To **activate an event handler** given an <u>EventTarget</u> object *eventTarget* and a string *name* that is the <u>name</u><sup>p1118</sup> of an <u>event</u> <u>handler</u><sup>p1117</sup>, run these steps:

- 1. Let handlerMap be eventTarget's event handler map<sup>p1118</sup>.
- 2. Let eventHandler be handlerMap[name].
- 3. If *eventHandler*'s <u>listener<sup>p1118</sup></u> is not null, then return.
- Let *callback* be the result of creating a Web IDL <u>EventListener</u> instance representing a reference to a function of one argument that executes the steps of <u>the event handler processing algorithm</u><sup>p1121</sup>, given *eventTarget*, *name*, and its argument.

The EventListener's callback context can be arbitrary; it does not impact the steps of the event handler processing algorithm<sup>p1121</sup>. [DOM]<sup>p1458</sup>

#### Note

The callback is emphatically not the <u>event handler<sup>p1117</sup></u> itself. Every event handler ends up registering the same callback, the algorithm defined below, which takes care of invoking the right code, and processing the code's return value.

5. Let *listener* be a new <u>event listener</u> whose <u>type</u> is the **event handler event type** corresponding to *eventHandler* and <u>callback</u> is *callback*.

#### Note

To be clear, an <u>event listener</u> is different from an <u>EventListener</u>.

- 6. Add an event listener with eventTarget and listener.
- 7. Set *eventHandler*'s <u>listener</u><sup>p1118</sup> to *listener*.

#### Note

The event listener registration happens only if the <u>event handler<sup>p1117</sup></u>'s <u>value<sup>p1118</sup></u> is being set to non-null, and the <u>event handler<sup>p1117</sup></u> is not already activated. Since listeners are called in the order they were registered, assuming no <u>deactivation<sup>p1120</sup></u> occurred, the order of event listeners for a particular event type will always be:

- the event listeners registered with <u>addEventListener()</u> before the first time the <u>event handler<sup>p1117</sup>'s value<sup>p1118</sup></u> was set to non-null
- 2. then the callback to which it is currently set, if any

 and finally the event listeners registered with <u>addEventListener()</u> after the first time the <u>event handler<sup>p1117</sup>'s value<sup>p1118</sup></u> was set to non-null.

#### Example

This example demonstrates the order in which event listeners are invoked. If the button in this example is clicked by the user, the page will show four alerts, with the text "ONE", "TWO", "THREE", and "FOUR" respectively.

```
<br/><button id="test">Start Demo</button></br><br/><script><br/>var button = document.getElementById('test');<br/>button.addEventListener('click', function () { alert('ONE') }, false);<br/>button.setAttribute('onclick', "alert('NOT CALLED')"); // event handler listener is registered<br/>here<br/>button.addEventListener('click', function () { alert('THREE') }, false);<br/>button.onclick = function () { alert('TWO'); };<br/>button.addEventListener('click', function () { alert('FOUR') }, false);<br/></br/></br>
```

However, in the following example, the event handler is <u>deactivated</u><sup>p1120</sup> after its initial activation (and its event listener is removed), before being reactivated at a later time. The page will show five alerts with "ONE", "TWO", "THREE", "FOUR", and "FIVE" respectively, in order.

```
<button id="test">Start Demo</button>
<script>
var button = document.getElementById('test');
button.addEventListener('click', function () { alert('ONE') }, false);
button.setAttribute('onclick', "alert('NOT CALLED')"); // event handler is activated here
button.addEventListener('click', function () { alert('TWO') }, false);
button.onclick = null; // but deactivated here
button.addEventListener('click', function () { alert('THREE') }, false);
button.onclick = function () { alert('FOUR'); }; // and re-activated here
button.addEventListener('click', function () { alert('FIVE') }, false);
```

#### Note

The interfaces implemented by the event object do not influence whether an <u>event handler<sup>p1117</sup></u> is triggered or not.

**The event handler processing algorithm** for an **EventTarget** object *eventTarget*, a string *name* representing the <u>name<sup>p1118</sup></u> of an <u>event handler<sup>p1117</sup></u>, and an <u>Event</u> object *event* is as follows:

- 1. Let *callback* be the result of getting the current value of the event handler<sup>p1123</sup> given *eventTarget* and *name*.
- 2. If *callback* is null, then return.
- Let special error event handling be true if event is an ErrorEvent<sup>p1086</sup> object, event's type is "error<sup>p1451</sup>", and event's currentTarget implements the WindowOrWorkerGlobalScope<sup>p1129</sup> mixin. Otherwise, let special error event handling be false.
- 4. Process the Event object event as follows:

#### → If special error event handling is true

Invoke callback with five arguments, the first one having the value of *event*'s <u>message<sup>p1087</sup></u> attribute, the second having the value of *event*'s <u>filename<sup>p1087</sup></u> attribute, the third having the value of *event*'s <u>lineno<sup>p1087</sup></u> attribute, the fourth having the value of *event*'s <u>colno<sup>p1087</sup></u> attribute, the fifth having the value of *event*'s <u>error<sup>p1087</sup></u> attribute, and with the *callback this value* set to *event*'s <u>currentTarget</u>. Let *return value* be the callback's return value. [WEBIDL]<sup>p1463</sup>

#### → Otherwise

Invoke callback with one argument, the value of which is the Event object event, with the callback this value set to

event's currentTarget. Let return value be the callback's return value. [WEBIDL]<sup>p1463</sup>

If an exception gets thrown by the callback, end these steps and allow the exception to propagate. (It will propagate to the DOM event dispatch logic, which will then report the exception <sup>p1086</sup>.)

- 5. Process return value as follows:
  - ↔ If event is a <u>BeforeUnloadEvent<sup>p974</sup></u> object and event's <u>type</u> is "<u>beforeunload</u><sup>p1451</sup>"

#### Note

In this case, the <u>event handler IDL attribute<sup>p1118</sup></u>'s type will be <u>OnBeforeUnloadEventHandler<sup>p1123</sup></u>, so return value will have been coerced into either null or a <u>DOMString</u>.

If return value is not null, then:

- 1. Set *event*'s <u>canceled flag</u>.
- 2. If *event*'s <u>returnValue<sup>p975</sup></u> attribute's value is the empty string, then set *event*'s <u>returnValue<sup>p975</sup></u> attribute's value to *return value*.

#### ↔ If special error event handling is true

If return value is true, then set event's canceled flag.

#### → Otherwise

If return value is false, then set event's canceled flag.

#### Note

If we've gotten to this "Otherwise" clause because event's type is "beforeunload<sup>p1451</sup>" but event is not a BeforeUnloadEvent<sup>p974</sup> object, then return value will never be false, since in such cases return value will have been coerced into either null or a DOMString.

The EventHandler<sup>p1122</sup> callback function type represents a callback used for event handlers. It is represented in Web IDL as follows:

# IDL [LegacyTreatNonObjectAsNull]

callback EventHandlerNonNull = any (Event event); typedef EventHandlerNonNull? EventHandler;

#### Note

In JavaScript, any Function object implements this interface.

#### Example

For example, the following document fragment:

<body onload="alert(this)" onclick="alert(this)">

...leads to an alert saying "[object Window]" when the document is loaded, and an alert saying "[object HTMLBodyElement]" whenever the user clicks something in the page.

#### Note

The return value of the function affects whether the event is canceled or not: as described above, if the return value is false, the event is canceled.

There are two exceptions in the platform, for historical reasons:

- The onerror<sup>p1126</sup> handlers on global objects, where returning true cancels the event.
- The onbeforeunload<sup>p1126</sup> handler, where returning any non-null and non-undefined value will cancel the event.

For historical reasons, the <u>onerror p1126</u> handler has different arguments:

# IDL [LegacyTreatNonObjectAsNull] callback OnErrorEventHandlerNonNull = any ((Event or DOMString) event, optional DOMString source, optional unsigned long lineno, optional unsigned long colno, optional any error); typedef OnErrorEventHandlerNonNull? OnErrorEventHandler;

#### Example

```
window.onerror = (message, source, lineno, colno, error) => { ... };
```

Similarly, the <u>onbeforeunload</u><sup>p1126</sup> handler has a different return value:

# IDL [LegacyTreatNonObjectAsNull]

callback OnBeforeUnloadEventHandlerNonNull = DOMString? (Event event); typedef OnBeforeUnloadEventHandlerNonNull? OnBeforeUnloadEventHandler;

An **internal raw uncompiled handler** is a tuple with the following information:

- An uncompiled script body
- · A location where the script body originated, in case an error needs to be reported

When the user agent is to **get the current value of the event handler** given an <u>EventTarget</u> object *eventTarget* and a string *name* that is the <u>name<sup>p1118</sup></u> of an <u>event handler<sup>p1117</sup></u>, it must run these steps:

- 1. Let handlerMap be eventTarget's event handler map<sup>p1118</sup>.
- 2. Let eventHandler be handlerMap[name].
- 3. If eventHandler's value<sup>p1118</sup> is an internal raw uncompiled handler<sup>p1123</sup>, then:
  - If eventTarget is an element, then let element be eventTarget, and document be element's node document. Otherwise, eventTarget is a Window<sup>p913</sup> object, let element be null, and document be eventTarget's associated Document<sup>p915</sup>.
  - 2. If <u>scripting is disabled p1071</u> for *document*, then return null.
  - 3. Let *body* be the uncompiled script body in *eventHandler*'s <u>value<sup>p1118</sup></u>.
  - 4. Let *location* be the location where the script body originated, as given by *eventHandler*'s <u>value<sup>p1118</sup></u>.
  - If *element* is not null and *element* has a <u>form owner<sup>p593</sup></u>, let form owner be that <u>form owner<sup>p593</sup></u>. Otherwise, let form owner be null.
  - 6. Let *settings object* be the <u>relevant settings object</u><sup>p1071</sup> of *document*.
  - 7. If body is not parsable as *EunctionBody* or if parsing detects an <u>early error</u>, then follow these substeps:
    - 1. Set *eventHandler*'s <u>value<sup>p1118</sup></u> to null.

#### Note

This does not <u>deactivate<sup>p1120</sup></u> the event handler, which additionally <u>removes</u> the event handler's <u>listener<sup>p1118</sup></u> (if present).

- Report the error<sup>p1085</sup> for the appropriate script<sup>p1072</sup> and with the appropriate position (line number and column number) given by *location*, using *settings object*'s <u>global object<sup>p1065</sup></u>. If the error is still <u>not handled<sup>p1085</sup></u> after this, then the error may be reported to a developer console.
- 3. Return null.
- 8. Push *settings object*'s <u>realm execution context</u><sup>p1064</sup> onto the <u>JavaScript execution context stack</u>; it is now the <u>running JavaScript execution context</u>.

Note

This is necessary so the subsequent invocation of OrdinaryFunctionCreate takes place in the correct realm.

9. Let *function* be the result of calling <u>OrdinaryFunctionCreate</u>, with arguments:

#### functionPrototype

%Function.prototype%

#### sourceText

 $\hookrightarrow$  If name is <u>onerror<sup>p1126</sup></u> and eventTarget is a <u>Window<sup>p913</sup></u> object

The string formed by concatenating "function ", *name*, "(event, source, lineno, colno, error) {", U+000A LF, *body*, U+000A LF, and "}".

#### → Otherwise

The string formed by concatenating "function ", *name*, "(event) {", U+000A LF, *body*, U+000A LF, and "}".

#### ParameterList

↔ If name is <u>onerror<sup>p1126</sup></u> and eventTarget is a <u>Window<sup>p913</sup></u> object

Let the function have five arguments, named event, source, lineno, colno, and error.

#### → Otherwise

Let the function have a single argument called event.

#### body

The result of parsing *body* above.

#### thisMode

non-lexical-this

#### scope

- 1. Let realm be settings object's realm<sup>p1065</sup>.
- 2. Let scope be realm.[[GlobalEnv]].
- If eventHandler is an element's event handler<sup>p1117</sup>, then set scope to NewObjectEnvironment(document, true, scope).

(Otherwise, eventHandler is a Window<sup>p913</sup> object's event handler<sup>p1117</sup>.)

- 4. If form owner is not null, then set scope to <u>NewObjectEnvironment(form owner</u>, true, scope).
- 5. If element is not null, then set scope to <u>NewObjectEnvironment(element</u>, true, scope).
- 6. Return scope.
- 10. Remove settings object's realm execution context<sup>p1064</sup> from the JavaScript execution context stack.
- 11. Set function.[[ScriptOrModule]] to null.

#### Note

This is done because the default behavior, of associating the created function with the nearest <u>script<sup>p1072</sup></u> on the stack, can lead to path-dependent results. For example, an event handler which is first invoked by user interaction would end up with null [[ScriptOrModule]] (since then this algorithm would be first invoked when the <u>active script<sup>p1073</sup></u> is null), whereas one that is first invoked by dispatching an event from script would have its [[ScriptOrModule]] set to that script.

Instead, we just always set [[ScriptOrModule]] to null. This is more intuitive anyway; the idea that the first script which dispatches an event is somehow responsible for the event handler code is dubious.

In practice, this only affects the resolution of relative URLs via import(), which consult the base  $URL^{p1072}$  of the associated script. Nulling out [[ScriptOrModule]] means that HostLoadImportedModule<sup>p1103</sup> will fall back to the current settings object<sup>p1070</sup>'s API base  $URL^{p1064}$ .

- 12. Set *eventHandler*'s <u>value</u><sup>p1118</sup> to the result of creating a Web IDL <u>EventHandler</u><sup>p1122</sup> callback function object whose object reference is *function* and whose <u>callback context</u> is *settings object*.
- 4. Return eventHandler's value<sup>p1118</sup>.

# 8.1.8.2 Event handlers on elements, $\frac{Document^{p128}}{Document^{p128}}$ objects, and $\frac{Window^{p913}}{S}$ objects

The following are the event handlers<sup>p1117</sup> (and their corresponding event handler event types<sup>p1120</sup>) that must be supported by all HTML elements<sup>p45</sup>, as both event handler content attributes<sup>p1119</sup> and event handler IDL attributes<sup>p1118</sup>; and that must be supported by all Document<sup>p128</sup> and Window<sup>p913</sup> objects, as event handler IDL attributes<sup>p1118</sup>:

Event handler <sup>p1117</sup>	Event handler event type <sup>p1120</sup>
onabort	abort
onauxclick	auxclick
onbeforeinput	beforeinput
onbeforematch	beforematch <sup>p1450</sup>
onbeforetoggle	beforetoggle <sup>p1451</sup>
oncancel	cancel <sup>p1451</sup>
oncanplay	canplay <sup>p464</sup>
oncanplaythrough	<pre>canplaythrough<sup>p464</sup></pre>
onchange	change <sup>p1451</sup>
onclick	click
onclose	close <sup>p1451</sup>
oncontextlost	<pre>contextlost<sup>p1451</sup></pre>
oncontextmenu	<u>contextmenu</u>
oncontextrestored	contextrestored <sup>p1451</sup>
oncopy	сору
oncuechange	cuechange <sup>p465</sup>
oncut	cut
ondblclick	dblclick
ondrag	drag <sup>p877</sup>
ondragend	dragend <sup>p877</sup>
ondragenter	dragenter <sup>p877</sup>
ondragleave	dragleave <sup>p877</sup>
ondragover	dragover <sup>p877</sup>
ondragstart	dragstart <sup>p877</sup>
ondrop	<u>drop<sup>p877</sup></u>
ondurationchange	durationchange <sup>p464</sup>
onemptied	emptied <sup>p464</sup>
onended	ended <sup>p464</sup>
onformdata	formdata <sup>p1451</sup>
oninput	input
oninvalid	invalid <sup>p1451</sup>
onkeydown	keydown
onkeypress	<u>keypress</u>
onkeyup	keyup
onloadeddata	loadeddata <sup>p464</sup>
onloadedmetadata	loadedmetadata <sup>p464</sup>
onloadstart	<u>loadstart<sup>p463</sup></u>
onmousedown	mousedown
onmouseenter	mouseenter
onmouseleave	mouseleave
onmousemove	mousemove
onmouseout	mouseout
onmouseover	mouseover
onmouseup	mouseup
onpaste	paste
onpause	pause <sup>p464</sup>
onplay	play <sup>p464</sup>
onplaying	playing <sup>p464</sup>
onprogress	progress <sup>p463</sup>
onratechange	<u>ratechange<sup>p464</sup></u>

MDN MDN





Event handler <sup>p1117</sup>	Event handler event type <sup>p1120</sup>
onreset	reset <sup>p1452</sup>
onscrollend	scrollend
onsecuritypolicyviolation	securitypolicyviolation
onseeked	seeked <sup>p464</sup>
onseeking	seeking <sup>p464</sup>
onselect	select <sup>p1452</sup>
onslotchange	slotchange
onstalled	stalled <sup>p464</sup>
onsubmit	submit <sup>p1452</sup>
onsuspend	suspend <sup>p463</sup>
ontimeupdate	timeupdate <sup>p464</sup>
ontoggle	toggle <sup>p1452</sup>
onvolumechange	volumechange <sup>P465</sup>
onwaiting	waiting <sup>p464</sup>
onwebkitanimationend	webkitAnimationEnd
onwebkitanimationiteration	webkitAnimationIteration
onwebkitanimationstart	webkitAnimationStart
onwebkittransitionend	webkitTransitionEnd
onwheel	wheel

MDN
MDN
MDN
MDN
MDN

✓ MDN

The following are the <u>event handlers plils</u> (and their corresponding <u>event handler event types pli2</u>) that must be supported by all <u>HTML</u> elements plus other than <u>body provent</u> and <u>frameset plus</u> elements, as both <u>event handler content attributes plus</u> and <u>event handler IDL</u> attributes plus is that must be supported by all <u>Document plus</u> objects, as <u>event handler IDL attributes plus</u>; and that must be supported by all <u>Document plus</u> objects, as <u>event handler IDL attributes plus</u>; and that must be supported by all <u>Window plus</u> objects, as <u>event handler IDL attributes plus</u>; and that must be supported by all <u>Window plus</u> objects, as <u>event handler IDL attributes plus</u>; and with corresponding <u>event handler interval</u> exposed on all <u>body prove</u> and <u>frameset plus</u> elements that are owned by that <u>Window plus</u> object's associated <u>Document plus</u>:

Event handler <sup>p1117</sup>	Event handler event type <sup>p1120</sup>
onblur	blur <sup>p1451</sup>
onerror	error <sup>p1451</sup>
onfocus	focus <sup>p1451</sup>
onload	load <sup>p1451</sup>
onresize	<u>resize</u>
onscroll	scroll

We call the <u>set</u> of the <u>names<sup>p1118</sup></u> of the <u>event handlers<sup>p1117</sup></u> listed in the first column of this table the <u>Window-reflecting body element</u> event handler set.

The following are the <u>event handlers<sup>p1117</sup></u> (and their corresponding <u>event handler event types<sup>p1120</sup></u>) that must be supported by Window<sup>p913</sup> objects, as <u>event handler IDL attributes<sup>p1118</sup></u> on the <u>Window<sup>p913</sup></u> objects themselves, and with corresponding <u>event handler</u> <u>content attributes<sup>p1119</sup></u> and <u>event handler IDL attributes<sup>p1118</sup></u> exposed on all <u>body<sup>p202</sup></u> and <u>frameset<sup>p1413</sup></u> elements that are owned by that <u>Window<sup>p913</sup></u> object's <u>associated Document<sup>p915</sup></u>:

Event handler <sup>p1117</sup>	Event handler event type <sup>p1120</sup>
onafterprint	afterprint <sup>p1450</sup>
onbeforeprint	beforeprint <sup>p1450</sup>
onbeforeunload	beforeunload <sup>p1451</sup>
onhashchange	hashchange <sup>p1451</sup>
onlanguagechange	languagechange <sup>p1451</sup>
onmessage	message <sup>p1451</sup>
onmessageerror	messageerror <sup>p1451</sup>
onoffline	offline <sup>p1452</sup>
ononline	online <sup>p1452</sup>
onpageswap	pageswap <sup>p1452</sup>

Event handler <sup>p1117</sup>	Event handler event type <sup>p1120</sup>
onpagehide	pagehide <sup>p1452</sup>
onpagereveal	pagereveal <sup>p1452</sup>
onpageshow	pageshow <sup>p1452</sup>
onpopstate	popstate <sup>p1452</sup>
onrejectionhandled	rejectionhandled <sup>p1452</sup>
onstorage	storage <sup>p1452</sup>
onunhandledrejection	unhandledrejection <sup>p1452</sup>
onunload	unload <sup>p1452</sup>

This list of <u>event handlers<sup>p1117</sup></u> is reified as <u>event handler IDL attributes<sup>p1118</sup></u> through the <u>WindowEventHandlers<sup>p1128</sup></u> interface mixin.

The following are the <u>event handlers<sup>p1117</sup></u> (and their corresponding <u>event handler event types<sup>p1120</sup></u>) that must be supported on <u>Document<sup>p128</sup></u> objects as <u>event handler IDL attributes<sup>p1118</sup></u>:

Event handler <sup>p1117</sup>	Event handler event type
onreadystatechange	<u>readystatechange<sup>p1452</sup></u>
onvisibilitychange	visibilitychange <sup>p1452</sup>

MDN (

# 8.1.8.2.1 IDL definitions §<sup>*p*11</sup><sub>27</sub>

IDL	<pre>DL interface mixin GlobalEventHandlers {</pre>	
	attribute <pre>EventHandler onabort;</pre>	
	attribute <pre>EventHandler onauxclick;</pre>	
	attribute <pre>EventHandler onbeforeinput;</pre>	
	attribute <pre>EventHandler onbeforematch;</pre>	
	<pre>attribute EventHandler onbeforetoggle;</pre>	
	attribute <pre>EventHandler onblur;</pre>	
	attribute <pre>EventHandler oncancel;</pre>	
	<pre>attribute EventHandler oncanplay;</pre>	
	attribute <pre>EventHandler oncanplaythrough;</pre>	
	<pre>attribute EventHandler onchange;</pre>	
	attribute <pre>EventHandler onclick;</pre>	
	attribute <pre>EventHandler onclose;</pre>	
	<pre>attribute EventHandler oncontextlost;</pre>	
	attribute <pre>EventHandler oncontextmenu;</pre>	
	attribute <pre>EventHandler oncontextrestored;</pre>	
	attribute <pre>EventHandler oncopy;</pre>	
	attribute <pre>EventHandler oncuechange;</pre>	
	attribute <pre>EventHandler oncut;</pre>	
	attribute <pre>EventHandler ondblclick;</pre>	
	attribute <pre>EventHandler ondrag;</pre>	
	attribute <pre>EventHandler ondragend;</pre>	
	attribute <pre>EventHandler ondragenter;</pre>	
	attribute <pre>EventHandler ondragleave;</pre>	
	attribute <pre>EventHandler ondragover;</pre>	
	<pre>attribute EventHandler ondragstart;</pre>	
	attribute <pre>EventHandler ondrop;</pre>	
	<pre>attribute EventHandler ondurationchange;</pre>	
	attribute <pre>EventHandler onemptied;</pre>	
	attribute <pre>EventHandler onended;</pre>	
	<pre>attribute OnErrorEventHandler onerror;</pre>	
	attribute <u>EventHandler</u> onfocus;	
	<pre>attribute EventHandler onformdata;</pre>	
	attribute <pre>EventHandler oninput;</pre>	
	attribute <pre>EventHandler oninvalid;</pre>	
	<pre>attribute EventHandler onkeydown;</pre>	

```
attribute EventHandler onkeypress;
 attribute EventHandler onkeyup;
 attribute EventHandler onload;
 attribute EventHandler onloadeddata:
 attribute EventHandler onloadedmetadata;
 attribute EventHandler onloadstart:
 attribute EventHandler onmousedown;
  [LegacyLenientThis] attribute EventHandler onmouseenter;
  [LegacyLenientThis] attribute EventHandler onmouseleave;
 attribute EventHandler onmousemove:
 attribute EventHandler onmouseout;
 attribute EventHandler onmouseover:
 attribute EventHandler onmouseup;
 attribute EventHandler onpaste;
 attribute EventHandler onpause;
 attribute EventHandler onplay;
 attribute EventHandler onplaying;
 attribute EventHandler onprogress:
 attribute EventHandler onratechange;
 attribute EventHandler onreset;
 attribute EventHandler onresize;
 attribute EventHandler onscroll:
 attribute EventHandler onscrollend;
 attribute EventHandler onsecuritypolicyviolation;
 attribute EventHandler onseeked;
 attribute EventHandler onseeking:
 attribute EventHandler onselect;
 attribute EventHandler onslotchange;
 attribute EventHandler onstalled;
 attribute EventHandler onsubmit:
 attribute EventHandler onsuspend;
 attribute EventHandler ontimeupdate;
 attribute EventHandler ontoggle;
 attribute EventHandler onvolumechange;
 attribute EventHandler onwaiting;
 attribute EventHandler onwebkitanimationend:
 attribute EventHandler onwebkitanimationiteration;
 attribute EventHandler onwebkitanimationstart:
 attribute EventHandler onwebkittransitionend;
 attribute EventHandler onwheel;
};
interface mixin WindowEventHandlers {
 attribute EventHandler onafterprint;
 attribute EventHandler onbeforeprint;
 attribute OnBeforeUnloadEventHandler onbeforeunload;
 attribute EventHandler onhashchange;
 attribute EventHandler onlanguagechange;
 attribute EventHandler onmessage;
 attribute EventHandler onmessageerror;
 attribute EventHandler onoffline:
 attribute EventHandler ononline;
 attribute EventHandler onpagehide;
 attribute EventHandler onpagereveal;
 attribute EventHandler onpageshow;
 attribute EventHandler onpageswap;
 attribute EventHandler onpopstate;
 attribute EventHandler onrejectionhandled;
 attribute EventHandler onstorage;
 attribute EventHandler onunhandledreiection;
 attribute EventHandler onunload;
```

};

#### 8.1.8.3 Event firing $S^{p11}$

Certain operations and methods are defined as firing events on elements. For example, the <u>click()</u><sup>p827</sup> method on the <u>HTMLElement</u><sup>p140</sup> interface is defined as firing a <u>click</u> event on the element. [<u>UIEVENTS</u>]<sup>p1462</sup>

Firing a synthetic pointer event named e at target, with an optional not trusted flag, means running these steps:

- 1. Let *event* be the result of <u>creating an event</u> using <u>PointerEvent</u>.
- 2. Initialize *event*'s type attribute to *e*.
- 3. Initialize *event*'s <u>bubbles</u> and <u>cancelable</u> attributes to true.
- 4. Set event's composed flag.
- 5. If the not trusted flag is set, initialize event's **isTrusted** attribute to false.
- Initialize event's ctrlKey, shiftKey, altKey, and metaKey attributes according to the current state of the key input device, if any (false for any keys that are not available).
- 7. Initialize event's view attribute to target's node document's Window<sup>p913</sup> object, if any, and null otherwise.
- 8. event's getModifierState() method is to return values appropriately describing the current state of the key input device.
- 9. Return the result of <u>dispatching</u> event at target.

Firing a click event at target means firing a synthetic pointer event named click<sup>p1129</sup> at target.

# 8.2 The <u>WindowOrWorkerGlobalScope</u><sup>p1129</sup> mixin §<sup>p11</sup>

The <u>WindowOrWorkerGlobalScope<sup>p1129</sup></u> mixin is for use of APIs that are to be exposed on <u>Window<sup>p913</sup></u> and <u>WorkerGlobalScope<sup>p1208</sup></u> objects.

#### Note

Other standards are encouraged to further extend it using partial interface mixin <u>WindowOrWorkerGlobalScope<sup>p1129</sup></u> { ... }; along with an appropriate reference.

(IDL typedef (DOMString or <u>Function</u>) TimerHandler;

```
interface mixin WindowOrWorkerGlobalScope {
    [Replaceable] readonly attribute USVString origin;
    readonly attribute boolean isSecureContext;
    readonly attribute boolean crossOriginIsolated;
    undefined reportError(any e);
    // base64 utility methods
    DOMString btoa(DOMString data);
    ByteString atob(DOMString data);
    // timers
    long setTimeout(TimerHandler handler, optional long timeout = 0, any... arguments);
    undefined clearTimeout(optional long id = 0);
    long setInterval(TimerHandler handler, optional long timeout = 0, any... arguments);
    undefined clearInterval(optional long id = 0);
```

# // microtask queuing undefined queueMicrotask(VoidFunction callback); // ImageBitmap Promise<ImageBitmap> createImageBitmap(ImageBitmapSource image, optional ImageBitmapOptions options = {}); Promise<ImageBitmap> createImageBitmap(ImageBitmapSource image, long sx, long sy, long sw, long sh, optional ImageBitmapOptions options = {}); // structured cloning any structuredClone(any value, optional StructuredSerializeOptions options = {}); }; Window includes WindowOrWorkerGlobalScope;

WorkerGlobalScope includes WindowOrWorkerGlobalScope;

#### For web developers (non-normative)

# self.isSecureContext<sup>p1130</sup>

Returns whether or not this global object represents a secure context<sup>p1071</sup>. [SECURE-CONTEXTS]<sup>p1462</sup>

#### self.origin<sup>p1130</sup>

Returns the global object's origin p890, serialized as string.

# self.crossOriginIsolated<sup>p1130</sup>

Returns whether scripts running in this global are allowed to use APIs that require cross-origin isolation. This depends on the <u>Cross-Origin-Opener-Policy<sup>p896</sup></u> and <u>Cross-Origin-Embedder-Policy<sup>p904</sup></u> HTTP response headers and the "<u>cross-origin-isolated<sup>p73</sup></u>" feature.

#### Example

Developers are strongly encouraged to use self.origin over location.origin. The former returns the origin<sup>p890</sup> of the environment, the latter of the URL of the environment. Imagine the following script executing in a document on https://stargate.example/:

```
var frame = document.createElement("iframe")
frame.onload = function() {
  var frameWin = frame.contentWindow
  console.log(frameWin.location.origin) // "null"
  console.log(frameWin.origin) // "https://stargate.example"
}
document.body.appendChild(frame)
```

self.origin is a more reliable security indicator.

The **isSecureContext** getter steps are to return true if this's relevant settings object<sup>p1071</sup> is a secure context<sup>p1071</sup>, or false otherwise.

The **origin** getter steps are to return this's relevant settings object<sup>p1071</sup>'s origin<sup>p1064</sup>, serialized<sup>p890</sup>.

The crossOriginIsolated getter steps are to return this's relevant settings object<sup>p1071</sup>'s cross-origin isolated capability<sup>p1064</sup>.

# 8.3 Base64 utility methods §p11

The atob()<sup>p1131</sup> and btoa()<sup>p1131</sup> methods allow developers to transform content to and from the base64 encoding.

#### Note

In these APIs, for mnemonic purposes, the "b" can be considered to stand for "binary", and the "a" for "ASCII". In practice, though, for primarily historical reasons, both the input and output of these functions are Unicode strings.

# For web developers (non-normative)

# result = self.btoa<sup>p1131</sup>(data)

Takes the input data, in the form of a Unicode string containing only characters in the range U+0000 to U+00FF, each representing a binary byte with values 0x00 to 0xFF respectively, and converts it to its base64 representation, which it returns.

Throws an "InvalidCharacterError" DOMException exception if the input string contains any out-of-range characters.

# result = self.atob<sup>p1131</sup>(data)

Takes the input data, in the form of a Unicode string containing base64-encoded binary data, decodes it, and returns a string consisting of characters in the range U+0000 to U+00FF, each representing a binary byte with values 0x00 to 0xFF respectively, corresponding to that binary data.

Throws an "InvalidCharacterError" DOMException if the input string is not valid base64 data.

The **btoa**(*data*) method must throw an <u>"InvalidCharacterError" DOMException</u> if *data* contains any character whose code point is greater than U+00FF. Otherwise, the user agent must convert *data* to a byte sequence whose *n*th byte is the eight-bit representation of the *n*th code point of *data*, and then must apply <u>forgiving-base64 encode</u> to that byte sequence and return the result.

The **atob**(*data*) method steps are:

- 1. Let *decodedData* be the result of running <u>forgiving-base64 decode</u> on *data*.
- 2. If decodedData is failure, then throw an "InvalidCharacterError" DOMException.
- 3. Return decodedData.

# 8.4 Dynamic markup insertion §p11

#### Note

APIs for dynamically inserting markup into the document interact with the parser, and thus their behavior varies depending on whether they are used with <u>HTML documents</u> (and the <u>HTML parser<sup>p1252</sup></u>) or <u>XML documents</u> (and the <u>XML parser<sup>p1365</sup></u>).

Document<sup>p128</sup> objects have a **throw-on-dynamic-markup-insertion counter**, which is used in conjunction with the <u>create an element</u> for the token<sup>p1301</sup> algorithm to prevent <u>custom element constructors<sup>p754</sup></u> from being able to use <u>document.open()<sup>p1133</sup></u>, <u>document.close()<sup>p1133</sup></u>, and <u>document.write()<sup>p1134</sup></u> when they are invoked by the parser. Initially, the counter must be set to zero.

# 8.4.1 Opening the input stream §pli

# For web developers (non-normative) document = document.open<sup>p1133</sup>() Causes the Document<sup>p128</sup> to be replaced in-place, as if it was a new Document<sup>p128</sup> object, but reusing the previous object, which is then returned. The resulting Document<sup>p128</sup> has an HTML parser associated with it, which can be given data to parse using document.write()<sup>p1134</sup>. The method has no effect if the Document<sup>p128</sup> is still being parsed. Throws an "InvalidStateError" DOMException if the Document<sup>p128</sup> is an XML document. Throws an "InvalidStateError" DOMException if the parser is currently executing a custom element constructor<sup>p754</sup>. window = document.open<sup>p1133</sup>(url, name, features)

Works like the window.open()<sup>p917</sup> method.

<u>Document<sup>p128</sup></u> objects have an **active parser was aborted** boolean, which is used to prevent scripts from invoking the <u>document.open()<sup>p1133</sup></u> and <u>document.write()<sup>p1134</sup></u> methods (directly or indirectly) after the document's <u>active parser<sup>p132</sup></u> has been aborted. It is initially false.

The **document open steps**, given a *document*, are as follows:

- 1. If document is an XML document, then throw an "InvalidStateError" DOMException exception.
- If document's throw-on-dynamic-markup-insertion counter<sup>p1131</sup> is greater than 0, then throw an "InvalidStateError" DOMException.
- 3. Let *entryDocument* be the <u>entry global object<sup>p1067</sup></u>'s <u>associated Document<sup>p915</sup></u>.
- 4. If document's origin is not same origin page to entryDocument's origin, then throw a "SecurityError" DOMException.
- 5. If document has an active parser<sup>p132</sup> whose script nesting level<sup>p1254</sup> is greater than 0, then return document.

#### Note

This basically causes <u>document.open()<sup>p1133</sup></u> to be ignored when it's called in an inline script found during parsing, while still letting it have an effect when called from a non-parser task such as a timer callback or event handler.

6. Similarly, if *document*'s <u>unload counter</u><sup>p1052</sup> is greater than 0, then return *document*.

#### Note

This basically causes  $document.open()^{p1133}$  to be ignored when it's called from a <u>beforeunload p1451</u>, pagehide p1452, or <u>unload p1452</u> event handler while the <u>Document p128</u> is being unloaded.

7. If *document*'s <u>active parser was aborted <sup>p1131</sup></u> is true, then return *document*.

#### Note

This notably causes document.open().<sup>p1133</sup> to be ignored if it is called after a <u>navigation.<sup>p1003</sup></u> has started, but only during the initial parse. See i<u>ssue #4723</u> for more background.

- If document's node navigable<sup>p979</sup> is non-null and document's node navigable<sup>p979</sup>'s ongoing navigation<sup>p1016</sup> is a navigation ID<sup>p1002</sup>, then stop loading<sup>p1056</sup> document's node navigable<sup>p979</sup>.
- 9. For each shadow-including inclusive descendant node of document, erase all event listeners and handlers<sup>p1120</sup> given node.
- If document is the associated Document<sup>p915</sup> of document's relevant global object<sup>p1071</sup>, then erase all event listeners and handlers<sup>p1120</sup> given document's relevant global object<sup>p1071</sup>.
- 11. Let *oldFlag* be the value of *document*'s fire mutation events flag<sup>p129</sup>.
- 12. Set *document*'s <u>fire mutation events flag</u><sup>p129</sup> to false.
- 13. <u>Replace all</u> with null within *document*.
- 14. Set *document*'s <u>fire mutation events flag</u><sup>p129</sup> to *oldFlag*.
- 15. If *document* is <u>fully active<sup>p992</sup></u>, then:
  - 1. Let *newURL* be a copy of *entryDocument*'s <u>URL</u>.
  - 2. If entryDocument is not document, then set newURL's fragment to null.
  - 3. Run the <u>URL and history update steps plot</u> with *document* and *newURL*.
- 16. Set *document*'s is initial about : blank<sup>p129</sup> to false.
- 17. If *document*'s <u>iframe load in progress<sup>p391</sup></u> flag is set, then set *document*'s <u>mute iframe load<sup>p391</sup></u> flag.
- 18. Set *document* to <u>no-quirks mode</u>.
- 19. Create a new <u>HTML parser<sup>p1252</sup></u> and associate it with *document*. This is a **script-created parser** (meaning that it can be closed by the <u>document.open()<sup>p1133</sup></u> and <u>document.close()<sup>p1133</sup></u> methods, and that the tokenizer will wait for an explicit call to <u>document.close()<sup>p1133</sup></u> before emitting an end-of-file token). The encoding <u>confidence<sup>p1259</sup></u> is *irrelevant*.
- 20. Set the insertion point<sup>p1266</sup> to point at just before the end of the input stream<sup>p1265</sup> (which at this point will be empty).
- 21. Update the current document readiness<sup>p132</sup> of document to "loading".

# Note

This causes a <u>readystatechange<sup>p1452</sup></u> event to fire, but the event is actually unobservable to author code, because of the previous step which <u>erased all event listeners and handlers<sup>p1120</sup></u> that could observe it.

#### 22. Return document.

#### Note

The document open steps<sup>p1131</sup> do not affect whether a Document<sup>p128</sup> is ready for post-load tasks<sup>p1340</sup> or completely loaded<sup>p1052</sup>.

The open (unused1, unused2) method must return the result of running the document open steps<sup>p1131</sup> with this.

#### Note

The unused1 and unused2 arguments are ignored, but kept in the IDL to allow code that calls the function with one or two arguments to continue working. They are necessary due to Web IDL <u>overload resolution algorithm</u> rules, which would throw a <u>TypeError</u> exception for such calls had the arguments not been there. <u>whatwg/webidl issue #581</u> investigates changing the algorithm to allow for their removal. [WEBIDL]<sup>p1463</sup>

The open(url, name, features) method must run these steps:

- 1. If this is not fully active p992, then throw an "InvalidAccessError" DOMException exception.
- 2. Return the result of running the <u>window open steps <sup>p916</sup></u> with *url*, *name*, and *features*.

#### 8.4.2 Closing the input stream §p11

#### For web developers (non-normative)

# document.close<sup>p1133</sup>()

Closes the input stream that was opened by the document.open()<sup>p1133</sup> method.

Throws an <u>"InvalidStateError" DOMException</u> if the <u>Document<sup>p128</sup></u> is an <u>XML document</u>.

Throws an <u>"InvalidStateError" DOMException</u> if the parser is currently executing a <u>custom element constructor<sup>p754</sup></u>.

The **close()** method must run the following steps:

- 1. If this is an XML document, then throw an "InvalidStateError" DOMException.
- If this's throw-on-dynamic-markup-insertion counter<sup>p1131</sup> is greater than zero, then throw an "InvalidStateError" DOMException.
- 3. If there is no <u>script-created parser<sup>p1132</sup></u> associated with <u>this</u>, then return.
- 4. Insert an explicit "EOF" character<sup>p1266</sup> at the end of the parser's input stream<sup>p1265</sup>.
- 5. If this's pending parsing-blocking script<sup>p659</sup> is not null, then return.
- Run the tokenizer, processing resulting tokens as they are emitted, and stopping when the tokenizer reaches the explicit <u>"EOF" character<sup>p1266</sup></u> or spins the event loop<sup>p1113</sup>.

# 8.4.3 <u>document.write()</u><sup>p1134</sup> §<sup>p11</sup>

#### For web developers (non-normative)

# document.write<sup>p1134</sup>(...text)

In general, adds the given string(s) to the **Document**<sup>p128</sup>'s input stream.

#### ▲Warning!

This method has very idiosyncratic behavior. In some cases, this method can affect the state of the HTML parser<sup>p1252</sup> while the parser is running, resulting in a DOM that does not correspond to the source of the document (e.g. if the string written is the string "<plaintext>" or "<!--"). In other cases, the call can clear the current page first, as if <u>document.open()</u><sup>p1133</sup> had been called. In yet more cases, the method is simply ignored, or throws an exception. Users agents are <u>explicitly allowed to avoid executing script elements inserted via</u>

<u>this method</u><sup>p1310</sup>. And to make matters even worse, the exact behavior of this method can in some cases be dependent on network latency, which can lead to failures that are very hard to debug. For all these reasons, use of this method is strongly discouraged.

Throws an <u>"InvalidStateError" DOMException</u> when invoked on XML documents.

Throws an "InvalidStateError" DOMException if the parser is currently executing a custom element constructor<sup>p754</sup>.

#### <sup>▲</sup>Warning!

This method performs no sanitization to remove potentially-dangerous elements and attributes like <u>script<sup>p648</sup></u> or <u>event handler content attributes<sup>p1119</sup></u>.

<u>Document<sup>p128</sup></u> objects have an **ignore-destructive-writes counter**, which is used in conjunction with the processing of <u>script<sup>p648</sup></u> elements to prevent external scripts from being able to use <u>document.write()</u><sup>p1134</sup> to blow away the document by implicitly calling <u>document.open()</u><sup>p1133</sup>. Initially, the counter must be set to zero.

The **document write steps**, given a <u>Document</u><sup>p128</sup> object *document*, a list *text*, a boolean *lineFeed* and a string *sink*, are as follows:

- 1. Let string be the empty string.
- 2. Let *isTrusted* be false if *text* <u>contains</u> a string; otherwise true.
- 3. For each value of text:
  - 1. If *value* is a **TrustedHTML** object, then append *value*'s associated <u>data</u> to *string*.
  - 2. Otherwise, append value to string.
- If *isTrusted* is false, set *string* to the result of invoking the <u>Get Trusted Type compliant string</u> algorithm with <u>TrustedHTML</u>, this's relevant global object<sup>p1071</sup>, *string*, *sink*, and "script".
- 5. If *lineFeed* is true, append U+000A LINE FEED to *string*.
- 6. If *document* is an <u>XML document</u>, then throw an <u>"InvalidStateError" DOMException</u>.
- 7. If *document*'s <u>throw-on-dynamic-markup-insertion counter<sup>p1131</sup></u> is greater than 0, then throw an <u>"InvalidStateError"</u> <u>DOMException</u>.
- 8. If *document*'s <u>active parser was aborted<sup>p1131</sup></u> is true, then return.
- 9. If the insertion point<sup>p1266</sup> is undefined, then:
  - 1. If *document*'s <u>unload counter<sup>p1052</sup></u> is greater than 0 or *document*'s <u>ignore-destructive-writes counter<sup>p1134</sup></u> is greater than 0, then return.
  - 2. Run the <u>document open steps<sup>p1131</sup></u> with *document*.
- 10. Insert *string* into the input stream<sup>p1265</sup> just before the insertion point<sup>p1266</sup>.
- 11. If document's pending parsing-blocking script<sup>p659</sup> is null, then have the <u>HTML parser<sup>p1252</sup></u> process string, one code point at a time, processing resulting tokens as they are emitted, and stopping when the tokenizer reaches the insertion point or when the processing of the tokenizer is aborted by the tree construction stage (this can happen if a <u>script<sup>p648</sup></u> end tag token is emitted by the tokenizer).

#### Note

If the document.write()<sup>p1134</sup> method was called from script executing inline (i.e. executing because the parser parsed a set of script<sup>p648</sup> tags), then this is a <u>reentrant invocation of the parser<sup>p1253</sup></u>. If the parser pause flag<sup>p1254</sup> is set, the tokenizer will abort immediately and no HTML will be parsed, per the tokenizer's <u>parser pause flag check<sup>p1271</sup></u>.

The document.write(...text) method steps are to run the document write steps<sup>p1134</sup> with this, text, false and "Document write".

# 8.4.4 document.writeln() p1135 § p11

#### For web developers (non-normative)

# document.writeln<sup>p1135</sup>(...text)

Adds the given string(s) to the <u>Document<sup>p128</sup></u>'s input stream, followed by a newline character. If necessary, calls the <u>open()<sup>p1133</sup></u> method implicitly first.

Throws an <u>"InvalidStateError" DOMException</u> when invoked on <u>XML documents</u>.

Throws an <u>"InvalidStateError" DOMException</u> if the parser is currently executing a <u>custom element constructor</u><sup>p754</sup>

#### <sup>▲</sup>Warning!

This method performs no sanitization to remove potentially-dangerous elements and attributes like <u>script<sup>p648</sup></u> or <u>event handler content attributes<sup>p1119</sup></u>.

The document.writeln(...text) method steps are to run the document write steps<sup>p1134</sup> with this, text, true and "Document writeln".

# 8.5 DOM parsing and serialization APIs Sp11

```
ÍDL
    partial interface Element {
      [CEReactions] undefined setHTMLUnsafe(HTMLString html);
      DOMString getHTML(optional GetHTMLOptions options = {});
      [CEReactions] attribute [LegacyNullToEmptyString] HTMLString innerHTML;
      [CEReactions] attribute [LegacyNullToEmptyString] HTMLString outerHTML;
      [CEReactions] undefined insertAdjacentHTML(DOMString position, HTMLString string);
    };
    partial interface ShadowRoot {
      [CEReactions] undefined setHTMLUnsafe(HTMLString html);
      DOMString getHTML(optional GetHTMLOptions options = {});
      [CEReactions] attribute [LegacyNullToEmptyString] HTMLString innerHTML;
    };
    dictionary GetHTMLOptions {
      boolean serializableShadowRoots = false;
      sequence<ShadowRoot> shadowRoots = [];
    };
```

# 8.5.1 The DOMParser p1136 interface §p11

The <u>DOMParser<sup>p1136</sup></u> interface allows authors to create new <u>Document<sup>p128</sup></u> objects by parsing strings, as either HTML or XML.

#### For web developers (non-normative)

```
parser = new DOMParser<sup>p1136</sup>()
```

Constructs a new DOMParser<sup>p1136</sup> object.

# document = parser.parseFromString<sup>p1136</sup>(string, type)

Parses *string* using either the HTML or XML parser, according to *type*, and returns the resulting <u>Document<sup>p128</sup></u>. *type* can be "<u>text/</u> <u>html<sup>p1424</sup></u>" (which will invoke the HTML parser), or any of "<u>text/xml<sup>p1454</sup></u>", "<u>application/xml<sup>p1453</sup></u>", "<u>application/</u> <u>xhtml+xml<sup>p1426</sup></u>", or "<u>image/svg+xml<sup>p1453</sup></u>" (which will invoke the XML parser).

For the XML parser, if *string* cannot be parsed, then the returned <u>Document<sup>p128</sup></u> will contain elements describing the resulting error.

Note that <u>script<sup>p648</sup></u> elements are not evaluated during parsing, and the resulting document's <u>encoding</u> will always be <u>UTF-8</u>. The document's <u>URL</u> will be inherited from *parser*'s <u>relevant global object<sup>p1071</sup></u>.

Values other than the above for *type* will cause a **TypeError** exception to be thrown.

#### Note

The design of DOMParser<sup>p1136</sup>, as a class that needs to be constructed and then have its parseFromString().<sup>p1136</sup> method called, is an unfortunate historical artifact. If we were designing this functionality today it would be a standalone function. For parsing HTML, the modern alternative is Document.parseHTMLUnsafe().<sup>p1137</sup>.

#### **∆Warning!**

This method performs no sanitization to remove potentially-dangerous elements and attributes like <u>script<sup>p648</sup></u> or <u>event handler content attributes<sup>p1119</sup></u>.

```
[Exposed=Window]
interface DOMParser {
   constructor();
   [NewObject] Document parseFromString(HTMLString string, DOMParserSupportedType type);
};
enum DOMParserSupportedType {
   "text/html",
   "text/xml",
   "application/xml",
   "application/xhtml+xml",
   "image/svg+xml"
};
```

The **new DOMParser()** constructor steps are to do nothing.

The parseFromString(string, type) method steps are:

 Let document be a new <u>Document<sup>p128</sup></u>, whose <u>content type</u> is type and <u>URL</u> is this's <u>relevant global object<sup>p1071</sup></u>'s <u>associated</u> <u>Document<sup>p915</sup></u>'s <u>URL</u>.

#### Note

The document's <u>encoding</u> will be left as its default, of <u>UTF-8</u>. In particular, any XML declarations or <u>meta<sup>p186</sup></u> elements found while parsing string will have no effect.

2. Switch on type:

1. Parse HTML from a string <sup>p1137</sup> given *document* and *string*.

Note

Since document does not have a browsing context<sup>p988</sup>, scripting is disabled<sup>p1071</sup>.

→ Otherwise

- 1. Create an XML parser<sup>p1365</sup> parse, associated with *document*, and with XML scripting support disabled<sup>p1366</sup>.
- 2. Parse string using parser.
- 3. If the previous step resulted in an XML well-formedness or XML namespace well-formedness error, then:
  - 1. Assert: document has no child nodes.
  - Let root be the result of creating an element given document, "parsererror", and "http://www.mozilla.org/newlayout/xml/parsererror.xml".

- 3. Optionally, add attributes or children to *root* to describe the nature of the parsing error.
- 4. <u>Append</u> root to document.
- 3. Return document.

# To **parse HTML from a string**, given a <u>Document p128</u> document and a <u>string</u> html:

- 1. Set *document*'s type to "html".
- 2. Create an <u>HTML parser<sup>p1252</sup></u> parser, associated with *document*.
- 3. Place *html* into the <u>input stream</u><sup>p1265</sup> for *parser*. The encoding <u>confidence<sup>p1259</sup></u> is *irrelevant*.
- 4. Start *parser* and let it run until it has consumed all the characters just inserted into the input stream.

# Note

This might mutate the document's mode.

# 8.5.2 Unsafe HTML parsing methods $\S^{\tt pll}$

#### For web developers (non-normative)

# element.setHTMLUnsafe<sup>p1137</sup>(html)

Parses *html* using the HTML parser, and replaces the children of *element* with the result. *element* provides context for the HTML parser.

# shadowRoot.setHTMLUnsafe<sup>p1137</sup>(html)

Parses *html* using the HTML parser, and replaces the children of *shadowRoot* with the result. *shadowRoot*'s <u>host</u> provides context for the HTML parser.

# doc = Document.parseHTMLUnsafe<sup>p1137</sup>(html)

Parses html using the HTML parser, and returns the resulting Document<sup>p128</sup>.

Note that <u>script<sup>p648</sup></u> elements are not evaluated during parsing, and the resulting document's <u>encoding</u> will always be <u>UTF-8</u>. The document's <u>URL</u> will be <u>about:blank<sup>p53</sup></u>.

#### <sup>▲</sup>Warning!

These methods perform no sanitization to remove potentially-dangerous elements and attributes like <u>script<sup>p648</sup></u> or <u>event handler content attributes<sup>p1119</sup></u>.

#### Element's setHTMLUnsafe(html) method steps are:

- 1. Let *target* be this's template contents<sup>p667</sup> if this is a template<sup>p666</sup> element; otherwise this.
- 2. <u>Unsafely set HTML<sup>p1137</sup></u> given *target*, this, and *html*.

ShadowRoot's setHTMLUnsafe(html) method steps are to unsafely set HTML<sup>p1137</sup> given this, this's shadow host, and html.

To **unsafely set HTML**, given an **Element** or **DocumentFragment** *target*, an **Element** *contextElement*, and a string *html*:

- 1. Let *newChildren* be the result of the <u>HTML fragment parsing algorithm<sup>p1354</sup></u> given *contextElement*, *html*, and true.
- 2. Let *fragment* be a new <u>DocumentFragment</u> whose <u>node document</u> is *contextElement*'s <u>node document</u>.
- 3. For each node in newChildren, append node to fragment.
- 4. <u>Replace all</u> with *fragment* within *target*.

#### The static parseHTMLUnsafe(html) method steps are:

1. Let *document* be a new <u>Document<sup>p128</sup></u>, whose <u>content type</u> is "text/html".

Note

Since document does not have a browsing context<sup>p988</sup>, scripting is disabled<sup>p1071</sup>.

- 2. Set *document*'s <u>allow declarative shadow roots</u> to true.
- 3. <u>Parse HTML from a string plim</u> given *document* and *html*.
- 4. Return document.

# 8.5.3 HTML serialization methods §p11

#### For web developers (non-normative)

#### html = element.getHTML<sup>p1138</sup>({ serializableShadowRoots<sup>p1135</sup>, shadowRoots<sup>p1135</sup>})

Returns the result of serializing *element* to HTML. <u>Shadow roots</u> within *element* are serialized according to the provided options:

- If <u>serializableShadowRoots<sup>p1135</sup></u> is true, then all shadow roots marked as <u>serializable</u> are serialized.
- If the <u>shadowRoots<sup>p1135</sup></u> array is provided, then all shadow roots specified in the array are serialized, regardless of whether or not they are marked as serializable.

If neither option is provided, then no shadow roots are serialized.

#### html = shadowRoot.getHTML<sup>p1138</sup>({ serializableShadowRoots<sup>p1135</sup>, shadowRoots<sup>p1135</sup>})

Returns the result of serializing *shadowRoot* to HTML, using its <u>shadow host</u> as the context element. <u>Shadow roots</u> within *shadowRoot* are serialized according to the provided options, as above.

Element's getHTML(options) method steps are to return the result of HTML fragment serialization algorithm<sup>p1349</sup> with this, options["serializableShadowRoots<sup>p1135</sup>"], and options["shadowRoots<sup>p1135</sup>"].

ShadowRoot's getHTML(options) method steps are to return the result of HTML fragment serialization algorithm<sup>p1349</sup> with this, options["serializableShadowRoots<sup>p1135</sup>"], and options["shadowRoots<sup>p1135</sup>"].

# 8.5.4 The innerHTML<sup>p1139</sup> property §<sup>p11</sup>

The <u>innerHTML<sup>p1139</sup></u> property has a number of outstanding issues in the *DOM Parsing and Serialization* issue tracker, documenting various problems with its specification.

# For web developers (non-normative)

# element.innerHTML<sup>p1139</sup>

Returns a fragment of HTML or XML that represents the element's contents.

In the case of an XML document, throws a "InvalidStateError" DOMException if the element cannot be serialized to XML.

# element.innerHTML<sup>p1139</sup> = value

Replaces the contents of the element with nodes parsed from the given string.

In the case of an XML document, throws a "SyntaxError" DOMException if the given string is not well-formed.

# shadowRoot.innerHTML<sup>p1139</sup>

Returns a fragment of HTML that represents the shadow roots's contents.

#### shadowRoot.innerHTML<sup>p1139</sup> = value

Replaces the contents of the shadow root with nodes parsed from the given string.

#### Warning!

These properties' setters perform no sanitization to remove potentially-dangerous elements and attributes like script<sup>p648</sup> or event handler content attributes<sup>p1119</sup>.

#### The fragment serializing algorithm steps, given an Element or DocumentFragment node and a boolean require well-formed, are:

- 1. Let *context document* be *node*'s <u>node document</u>.
- If context document is an <u>HTML document</u>, return the result of <u>HTML fragment serialization algorithm <sup>p1349</sup></u> with node, false, and « ».
- 3. Return the <u>XML serialization</u> of *node* given *require well-formed*.

The fragment parsing algorithm steps, given an Element or DocumentFragment context and a string markup, are:

- 1. Let algorithm be the <u>HTML fragment parsing algorithm  $p^{p_{1354}}$ </u>.
- 2. If context's node document is an XML document, then set algorithm to the XML fragment parsing algorithm<sup>p1368</sup>.
- 3. Let *new children* be the result of invoking *algorithm* given *markup*, with <u>context<sup>p1354</sup></u> set to context.
- 4. Let *fragment* be a new <u>DocumentFragment</u> whose <u>node document</u> is *context*'s <u>node document</u>.
- 5. Append each Node in new children to fragment (in tree order).

Note

This ensures the node document for the new nodes is correct.

6. Return fragment.

Element's innerHTML getter steps are to return the result of running fragment serializing algorithm steps<sup>p1139</sup> with this and true.

ShadowRoot's innerHTML getter steps are to return the result of running fragment serializing algorithm steps<sup>p1139</sup> with this and true.

Element's innerHTML<sup>p1139</sup> setter steps are:

- 1. Let *context* be this.
- 2. Let *fragment* be the result of invoking the <u>fragment parsing algorithm steps</u><sup>p1139</sup> with *context* and the given value.
- If context is a <u>template<sup>p666</sup></u> element, then set context to the <u>template<sup>p666</sup></u> element's <u>template contents<sup>p667</sup></u> (a <u>DocumentFragment</u>).

#### Note

Setting innerHTML<sup>p1139</sup> on a template<sup>p666</sup> element will replace all the nodes in its template contents<sup>p667</sup> rather than its children.

4. <u>Replace all</u> with *fragment* within *context*.

ShadowRoot's innerHTML<sup>p1139</sup> setter steps are:

- 1. Let *context* be <u>this</u>'s <u>host</u>.
- 2. Let *fragment* be the result of invoking the <u>fragment parsing algorithm steps pline</u> with *context* and the given value.
- 3. <u>Replace all</u> with *fragment* within this.

# 8.5.5 The outerHTML<sup>p1140</sup> property §<sup>p11</sup>

The <u>outerHTML<sup>p1140</sup></u> property has a number of outstanding issues in the *DOM Parsing and Serialization* issue tracker, documenting various problems with its specification.

#### For web developers (non-normative)

# element.outerHTML<sup>p1140</sup>

Returns a fragment of HTML or XML that represents the element and its contents.

In the case of an XML document, throws a "InvalidStateError" DOMException if the element cannot be serialized to XML.

# $element.outerHTML^{p1140} = value$

Replaces the element with nodes parsed from the given string.

In the case of an XML document, throws a "SyntaxError" DOMException if the given string is not well-formed.

Throws a <u>"NoModificationAllowedError</u> <u>DOMException</u> if the parent of the element is a <u>Document<sup>p128</sup></u>.

#### ∆Warning!

This property's setter performs no sanitization to remove potentially-dangerous elements and attributes like script<sup>p648</sup> or event handler content attributes<sup>p1119</sup>.

#### Element's outerHTML getter steps are:

- 1. Let *element* be a fictional node whose only child is this.
- 2. Return the result of running fragment serializing algorithm steps<sup>p1139</sup> with *element* and true.

# **Element**'s **outerHTML**<sup>p1140</sup> setter steps are:

- 1. Let *parent* be this's parent.
- 2. If *parent* is null, return. There would be no way to obtain a reference to the nodes created even if the remaining steps were run.
- 3. If parent is a <u>Document<sup>p128</sup></u>, throw a <u>"NoModificationAllowedError"</u> <u>DOMException</u>.
- If parent is a <u>DocumentFragment</u>, set parent to the result of <u>creating an element</u> given <u>this</u>'s <u>node document</u>, <u>body</u><sup>p202</sup>, and the <u>HTML namespace</u>.
- 5. Let *fragment* be the result of invoking the <u>fragment parsing algorithm steps<sup>p1139</sup></u> given *parent* and the given value.
- 6. Replace this with fragment within this's parent.

# 8.5.6 The insertAdjacentHTML()<sup>p1141</sup> method §<sup>p11</sup>

The <u>insertAdjacentHTML()</u><sup>p1141</sup> method has a number of outstanding issues in the *DOM Parsing and Serialization* issue tracker, documenting various problems with its specification.

# For web developers (non-normative)

#### element.insertAdjacentHTML<sup>p1141</sup>(position, string)

Parses *string* as HTML or XML and inserts the resulting nodes into the tree in the position given by the *position* argument, as follows:

#### "beforebegin"

Before the element itself (i.e., after element's previous sibling)

#### "afterbegin"

Just inside the element, before its first child.

#### "beforeend"

Just inside the element, after its last child.

#### "afterend"

After the element itself (i.e., before *element*'s next sibling)

Throws a <u>"SyntaxError</u>" <u>DOMException</u> if the arguments have invalid values (e.g., in the case of an <u>XML document</u>, if the given string is not well-formed).

Throws a <u>"NoModificationAllowedError</u>" <u>DOMException</u> if the given position isn't possible (e.g. inserting elements after the root element of a <u>Document</u><sup>p128</sup>).

#### Marning!

This method performs no sanitization to remove potentially-dangerous elements and attributes like script<sup>p648</sup> or

#### event handler content attributes<sup>p1119</sup>.

Element's insertAdjacentHTML(position, string) method steps are:

- 1. Let context be null.
- 2. Use the first matching item from this list:
  - ↔ If position is an ASCII case-insensitive match for the string "beforebegin"
  - ↔ If position is an ASCII case-insensitive match for the string "afterend"
    - 1. Set *context* to <u>this</u>'s <u>parent</u><sup>p922</sup>.
    - 2. If context is null or a <u>Document<sup>p128</sup></u>, throw a <u>"NoModificationAllowedError"</u> <u>DOMException</u>.
  - ↔ If position is an ASCII case-insensitive match for the string "afterbegin"
  - → If position is an ASCII case-insensitive match for the string "beforeend" Set context to this.
  - → Otherwise

Throw a <u>"SyntaxError"</u> DOMException.

- 3. If *context* is not an **Element** or all of the following are true:
  - context's node document is an HTML document;
  - context's local name is "html<sup>p169</sup>"; and
  - context's namespace is the HTML namespace,

set context to the result of creating an element given this's node document, body.<sup>2202</sup>, and the HTML namespace.

- 4. Let *fragment* be the result of invoking the <u>fragment parsing algorithm steps<sup>p1139</sup></u> with *context* and *string*.
- 5. Use the first matching item from this list:
  - → If position is an ASCII case-insensitive match for the string "beforebegin" Insert fragment into this's parent<sup>p922</sup> before this.
  - → If position is an ASCII case-insensitive match for the string "afterend" Insert fragment into this before its first child.
  - → If position is an ASCII case-insensitive match for the string "afterbegin" Append fragment to this.
  - → If position is an ASCII case-insensitive match for the string "beforeend" Insert fragment into this's parent<sup>p922</sup> before this's next sibling.

#### Note

As with other direct Node-manipulation APIs (and unlike innerHTML<sup>p1139</sup>), insertAdjacentHTML()<sup>p1141</sup> does not include any special handling for template<sup>p666</sup> elements. In most cases you will want to use templateEl.content<sup>p668</sup>.insertAdjacentHTML()<sup>p1141</sup> instead of directly manipulating the child nodes of a template<sup>p666</sup> element.

# 8.5.7 The <u>createContextualFragment()</u><sup>p1142</sup> method §<sup>p11</sup>

The <u>createContextualFragment()</u><sup>p1142</sup> method has a number of outstanding issues in the *DOM Parsing and Serialization* issue tracker, documenting various problems with its specification.

# docFragment = range.createContextualFragment<sup>p1142</sup>(string)

Returns a <u>DocumentFragment</u> created from the markup string *string* using *range*'s <u>start node</u> as the context in which *fragment* is parsed.

#### Warning!

This method performs no sanitization to remove potentially-dangerous elements and attributes like <u>script<sup>p648</sup></u> or <u>event handler content attributes<sup>p1119</sup></u>.

(IDL partial interface Range {

[CEReactions, NewObject] DocumentFragment createContextualFragment(HTMLString string);
};

Range's createContextualFragment(string) method steps are:

- 1. Let *node* be this's start node.
- 2. Let element be null.
- 3. If node implements Element, set element to node.
- 4. Otherwise, if node implements Text or Comment, set element to node's parent element.
- 5. If *element* is null or all of the following are true:
  - *element*'s <u>node document</u> is an HTML document;
  - element's local name is "html<sup>p169</sup>"; and
  - element's namespace is the HTML namespace,

then set *element* to the result of <u>creating an element</u> given this's <u>node document</u>, <u>body</u><sup>p202</sup>, and the <u>HTML namespace</u>.

- 6. Let fragment node be the result of invoking the fragment parsing algorithm steps<sup>p1139</sup> with element and string.
- 7. For each script of fragment node's script<sup>p648</sup> element descendants:
  - 1. Set *script*'s <u>already started</u><sup>p654</sup> to false.
  - 2. Set *script*'s parser document<sup>p654</sup> to null.
- 8. Return fragment node.

# 8.6 Timers §<sup>p11</sup>

The <u>setTimeout()</u><sup>p1143</sup> and <u>setInterval()</u><sup>p1143</sup> methods allow authors to schedule timer-based callbacks.

#### For web developers (non-normative)

# id = self.setTimeout<sup>p1143</sup>(handler [, timeout [, ...arguments ] ])

Schedules a timeout to run handler after timeout milliseconds. Any arguments are passed straight through to the handler.

# id = self.setTimeout<sup>p1143</sup>(code [, timeout ])

Schedules a timeout to compile and run code after timeout milliseconds.

#### self.clearTimeout<sup>p1143</sup>(id)

Cancels the timeout set with <u>setTimeout()</u><sup>p1143</sup> or <u>setInterval()</u><sup>p1143</sup> identified by *id*.

#### id = self.setInterval<sup>p1143</sup>(handler [, timeout [, ...arguments ] ])

Schedules a timeout to run handler every timeout milliseconds. Any arguments are passed straight through to the handler.

#### id = self.setInterval<sup>p1143</sup>(code [, timeout ])

Schedules a timeout to compile and run code every timeout milliseconds.

# self.clearInterval<sup>p1143</sup>(id)

Cancels the timeout set with <u>setInterval()</u><sup>p1143</sup> or <u>setTimeout()</u><sup>p1143</sup> identified by *id*.

#### Note

Timers can be nested; after five such nested timers, however, the interval is forced to be at least four milliseconds.

# Note

This API does not guarantee that timers will run exactly on schedule. Delays due to CPU load, other tasks, etc, are to be expected.

Objects that implement the WindowOrWorkerGlobalScope<sup>p129</sup> mixin have a **map of active timers**, which is a  $map^{p466}$ , initially empty. Each key in this map is an identifier for a timer, and each value is a DOMHighResTimeStamp, representing the expiry time for that timer.

#### Note

For entries put in the <u>map of active timers<sup>p1143</sup></u> by the <u>timer initialization steps<sup>p1143</sup></u>, i.e., by <u>setTimeout()<sup>p1143</sup></u> and <u>setInterval()<sup>p1143</sup></u>, the keys are numbers. For other specifications that use the <u>run steps after a timeout<sup>p1145</sup></u> algorithm, the identifier is a unique non-numeric value. Only the numeric-keyed timers are affected by <u>clearTimeout()<sup>p1143</sup></u> and <u>clearInterval()<sup>p1143</sup></u>, but all timers contribute to <u>idle deadline computation<sup>p1108</sup></u>, and are cleared when the relevant global is destroyed.

The **setTimeout**(*handler*, *timeout*, ...*arguments*) method steps are to return the result of running the <u>timer initialization</u> steps<sup>p1143</sup> given this, *handler*, *timeout*, *arguments*, and false.

The **setInterval**(*handler*, *timeout*, ...*arguments*) method steps are to return the result of running the <u>timer initialization</u> steps<sup>p1143</sup> given this, *handler*, *timeout*, *arguments*, and true.

The clearTimeout(id) and clearInterval(id) method steps are to remove this's map of active timers<sup>p1143</sup>[id].

# Note

Because <u>clearTimeout()<sup>p1143</sup></u> and <u>clearInterval()<sup>p1143</sup></u> clear entries from the same map, either method can be used to clear timers created by <u>setTimeout()<sup>p1143</sup></u> or <u>setInterval()<sup>p1143</sup></u>.

The **timer initialization steps**, given a <u>WindowOrWorkerGlobalScope</u><sup>p1129</sup> global, a string or <u>Function</u> handler, a number timeout, a list arguments, a boolean repeat, and optionally (and only if repeat is true) a number previousId, are:

- Let *thisArg* be *global* if that is a <u>WorkerGlobalScope<sup>p1208</sup></u> object; otherwise let *thisArg* be the <u>WindowProxy<sup>p925</sup></u> that corresponds to *global*.
- If previousId was given, let id be previousId; otherwise, let id be an implementation-defined integer that is greater than zero and does not already exist in global's map of active timers<sup>p1143</sup>.
- If the surrounding agent's event loop<sup>p1104</sup>'s currently running task<sup>p1106</sup> is a task that was created by this algorithm, then let nesting level be the task<sup>p1105</sup>'s timer nesting level<sup>p1144</sup>. Otherwise, let nesting level be zero.

Note

The task's <u>timer nesting level<sup>p1144</sup></u> is used both for nested calls to <u>setTimeout()<sup>p1143</sup></u>, and for the repeating timers created by <u>setInterval()<sup>p1143</sup></u>. (Or, indeed, for any combination of the two.) In other words, it represents nested invocations of this algorithm, not of a particular method.

- 4. If *timeout* is less than 0, then set *timeout* to 0.
- 5. If nesting level is greater than 5, and timeout is less than 4, then set timeout to 4.
- 6. Let realm be global's relevant realm<sup>p1071</sup>.
- 7. Let *initiating script* be the <u>active script</u><sup>p1073</sup>.
- 8. Let *task* be a  $task^{p1105}$  that runs the following substeps:

- 1. If *id* does not exist in *global*'s map of active timers<sup>p1143</sup>, then abort these steps.
- 2. <u>Record timing info for timer handler</u> given *handler*, *global*'s <u>relevant settings object<sup>p1071</sup></u>, and *repeat*.
- 3. If handler is a <u>Function</u>, then <u>invoke</u> handler given arguments with the <u>callback this value</u> set to *thisArg*. If this throws an exception, catch it, and <u>report the exception</u><sup>p1086</sup>.
- 4. Otherwise:
  - 1. Assert: handler is a string.
  - Perform HostEnsureCanCompileStrings<sup>p1097</sup>(realm). If this throws an exception, catch it, report the exception<sup>p1086</sup>, and abort these steps.
  - 3. Let settings object be global's relevant settings object<sup>p1071</sup>.
  - 4. Let fetch options be the default classic script fetch options<sup>p1073</sup>.
  - 5. Let base URL be settings object's API base URL<sup>p1064</sup>.
  - 6. If *initiating script* is not null, then:
    - Set fetch options to a script fetch options<sup>p1073</sup> whose cryptographic nonce<sup>p1073</sup> is initiating script's fetch options<sup>p1072</sup>'s cryptographic nonce<sup>p1073</sup>, integrity metadata<sup>p1073</sup> is the empty string, parser metadata<sup>p1073</sup> is "not-parser-inserted", credentials mode<sup>p1073</sup> is initiating script's fetch options<sup>p1072</sup>'s credentials mode<sup>p1073</sup>, referrer policy<sup>p1073</sup> is initiating script's fetch options<sup>p1072</sup>'s referrer policy<sup>p1073</sup>, and fetch priority<sup>p1073</sup> is "auto".
    - 2. Set base URL to initiating script's base URL<sup>p1072</sup>.

#### Note

The effect of these steps ensures that the string compilation done by setTimeout()<sup>p1143</sup> and setInterval()<sup>p1143</sup> behaves equivalently to that done by eval(). That is, module script<sup>p1072</sup> fetches via import() will behave the same in both contexts.

- Let script be the result of <u>creating a classic script <sup>p1080</sup></u> given handler, settings object, base URL, and fetch options.
- 8. <u>Run the classic script <sup>p1083</sup></u> script.
- 5. If *id* does not exist in *global*'s map of active timers<sup>p1143</sup>, then abort these steps.

#### Note

It might have been removed via the author code in handler calling <u>clearTimeout()</u><sup>p1143</sup> or <u>clearInterval()</u><sup>p1143</sup>.

- 6. If *repeat* is true, then perform the <u>timer initialization steps</u><sup>p1143</sup> again, given *global*, *handler*, *timeout*, *arguments*, true, and *id*.
- 7. Otherwise, <u>remove global</u>'s <u>map of active timers pli43[id]</u>.
- 9. Increment *nesting level* by one.
- 10. Set *task*'s **timer nesting level** to *nesting level*.
- 11. Let *completionStep* be an algorithm step which <u>queues a global task plub</u> on the **timer task source** given *global* to run *task*.
- 12. <u>Run steps after a timeout<sup>p1145</sup></u> given *global*, "setTimeout/setInterval", *timeout*, *completionStep*, and *id*.
- 13. Return id.

# Note

Argument conversion as defined by Web IDL (for example, invoking toString() methods on objects passed as the first argument) happens in the algorithms defined in Web IDL, before this algorithm is invoked.

Example

So for example, the following rather silly code will result in the log containing "ONE TWO ":

```
var log = '';
function logger(s) { log += s + ' '; }
setTimeout({ toString: function () {
   setTimeout("logger('ONE')", 100);
   return "logger('TWO')";
} }, 100);
```

#### Example

To run tasks of several milliseconds back to back without any delay, while still yielding back to the browser to avoid starving the user interface (and to avoid the browser killing the script for hogging the CPU), simply queue the next timer before performing work:

```
function doExpensiveWork() {
 var done = false;
 // ...
 // this part of the function takes up to five milliseconds
 // set done to true if we're done
 // ...
 return done;
}
function rescheduleWork() {
 var id = setTimeout(rescheduleWork, 0); // preschedule next iteration
 if (doExpensiveWork())
   clearTimeout(id); // clear the timeout if we don't need it
}
function scheduleWork() {
 setTimeout(rescheduleWork, 0);
}
scheduleWork(); // queues a task to do lots of work
```

To **run steps after a timeout**, given a <u>WindowOrWorkerGlobalScope<sup>p1129</sup></u> global, a string orderingIdentifier, a number milliseconds, a set of steps completionSteps, and an optional value timerKey:

- Assert: if *timerKey* is given, then the caller of this algorithm is the <u>timer initialization steps plies</u>. (Other specifications must not pass *timerKey*.)
- 2. If timerKey is not given, then set it to a new unique non-numeric value.
- 3. Let *startTime* be the <u>current high resolution time</u> given *global*.
- 4. <u>Set global's map of active timers plus filles</u> [timerKey] to startTime plus milliseconds.
- 5. Run the following steps in parallel<sup>p43</sup>:
  - If global is a Window<sup>p913</sup> object, wait until global's associated Document<sup>p915</sup> has been fully active<sup>p992</sup> for a further milliseconds milliseconds (not necessarily consecutively).

Otherwise, *global* is a <u>WorkerGlobalScope<sup>p1208</sup></u> object; wait until *milliseconds* milliseconds have passed with the worker not suspended (not necessarily consecutively).

- 2. Wait until any invocations of this algorithm that had the same *global* and *orderingIdentifier*, that started before this one, and whose *milliseconds* is less than or equal to this one's, have completed.
- 3. Optionally, wait a further implementation-defined length of time.

#### Note

This is intended to allow user agents to pad timeouts as needed to optimize the power usage of the device. For example, some processors have a low-power mode where the granularity of timers is reduced; on such platforms, user agents can slow timers down to fit this schedule instead of requiring the processor to use the more accurate mode with its associated higher power usage.

- 4. Perform completionSteps.
- 5. If *timerKey* is a non-numeric value, <u>remove</u> global's <u>map of active timers<sup>p1143</sup>[timerKey]</u>.

# Note

Run steps after a timeout<sup>p1145</sup> is meant to be used by other specifications that want to execute developer-supplied code after a developer-supplied timeout, in a similar manner to setTimeout()<sup>p1143</sup>. (Note, however, it does not have the nesting and clamping behavior of setTimeout()<sup>p1143</sup>.) Such specifications can choose an orderingIdentifier to ensure ordering within their specification's timeouts, while not constraining ordering with respect to other specification's timeouts.

# 8.7 Microtask queuing $S^{p11}$

#### For web developers (non-normative)

# self.queueMicrotask<sup>p1146</sup>(callback)

Queues  $p^{1107}$  a microtask  $p^{1106}$  to run the given callback.

The queueMicrotask(callback) method must queue a microtask<sup>p1107</sup> to invoke callback, and if callback throws an exception, report the exception  $p^{1086}$ .

The <u>queueMicrotask()</u><sup>p1146</sup> method allows authors to schedule a callback on the <u>microtask queue</u><sup>p1106</sup>. This allows their code to run once the <u>JavaScript execution context stack</u> is next empty, which happens once all currently executing synchronous JavaScript has run to completion. This doesn't yield control back to the <u>event loop</u><sup>p1104</sup>, as would be the case when using, for example, <u>setTimeout(f, 0)</u><sup>p1143</sup>.

Authors ought to be aware that scheduling a lot of microtasks has the same performance downsides as running a lot of synchronous code. Both will prevent the browser from doing its own work, such as rendering. In many cases, <u>requestAnimationFrame()</u><sup>p1167</sup> or <u>requestIdleCallback()</u> is a better choice. In particular, if the goal is to run code before the next rendering cycle, that is the purpose of <u>requestAnimationFrame()</u><sup>p1167</sup>.

As can be seen from the following examples, the best way of thinking about <u>queueMicrotask()<sup>p1146</sup></u> is as a mechanism for rearranging synchronous code, effectively placing the queued code immediately after the currently executing synchronous JavaScript has run to completion.

#### Example

The most common reason for using <u>queueMicrotask()</u><sup>p1146</sup> is to create consistent ordering, even in the cases where information is available synchronously, without introducing undue delay.

For example, consider a custom element firing a load event, that also maintains an internal cache of previously-loaded data. A naïve implementation might look like:

```
MyElement.prototype.loadData = function (url) {
    if (this._cache[url]) {
        this._setData(this._cache[url]);
        this.dispatchEvent(new Event("load"));
    } else {
        fetch(url).then(res => res.arrayBuffer()).then(data => {
            this._cache[url] = data;
            this._setData(data);
            this.dispatchEvent(new Event("load"));
        });
    });
}
```

};

This naïve implementation is problematic, however, in that it causes its users to experience inconsistent behavior. For example, code such as

```
element.addEventListener("load", () => console.log("loaded"));
console.log("1");
element.loadData();
console.log("2");
```

will sometimes log "1, 2, loaded" (if the data needs to be fetched), and sometimes log "1, loaded, 2" (if the data is already cached). Similarly, after the call to loadData(), it will be inconsistent whether or not the data is set on the element.

```
To get a consistent ordering, <u>queueMicrotask()</u><sup>p1146</sup> can be used:
```

```
MyElement.prototype.loadData = function (url) {
    if (this._cache[url]) {
        queueMicrotask(() => {
            this._setData(this._cache[url]);
            this.dispatchEvent(new Event("load"));
        });
    } else {
        fetch(url).then(res => res.arrayBuffer()).then(data => {
            this._cache[url] = data;
            this._setData(data);
            this.dispatchEvent(new Event("load"));
        });
    });
    });
}
```

By essentially rearranging the queued code to be after the <u>JavaScript execution context stack</u> empties, this ensures a consistent ordering and update of the element's state.

#### Example

Another interesting use of <u>queueMicrotask()</u><sup>p1146</sup> is to allow uncoordinated "batching" of work by multiple callers. For example, consider a library function that wants to send data somewhere as soon as possible, but doesn't want to make multiple network requests if doing so is easily avoidable. One way to balance this would be like so:

```
const queuedToSend = [];
function sendData(data) {
  queuedToSend.push(data);
  if (queuedToSend.length === 1) {
    queueMicrotask(() => {
        const stringToSend = JSON.stringify(queuedToSend);
        queuedToSend.length = 0;
        fetch("/endpoint", stringToSend);
    });
  }
}
```

With this architecture, multiple subsequent calls to sendData() within the currently executing synchronous JavaScript will be batched together into one <u>fetch()</u> call, but with no intervening event loop tasks preempting the fetch (as would have happened with similar code that instead used <u>setTimeout()</u><sup>p1143</sup>).

# 8.8 User prompts §p11

# 8.8.1 Simple dialogs § p11

#### For web developers (non-normative)

# window.<u>alert<sup>p1148</sup>(message</u>)

Displays a modal alert with the given message, and waits for the user to dismiss it.

#### result = window.confirm<sup>p1148</sup>(message)

Displays a modal OK/Cancel prompt with the given message, waits for the user to dismiss it, and returns true if the user clicks OK and false if the user clicks Cancel.

# result = window.prompt<sup>p1148</sup>(message [, default])

Displays a modal text control prompt with the given message, waits for the user to dismiss it, and returns the value that the user entered. If the user cancels the prompt, then returns null instead. If the second argument is present, then the given value is used as a default.

#### Note

Logic that depends on  $tasks^{p1105}$  or microtasks^{p1106}, such as media elements p411 loading their media data p412, are stalled when these methods are invoked.

#### The **alert()** and **alert(message)** method steps are:

- 1. If we <u>cannot show simple dialogs</u><sup>p1149</sup> for <u>this</u>, then return.
- 2. If the method was invoked with no arguments, then let *message* be the empty string; otherwise, let *message* be the method's first argument.
- 3. Set *message* to the result of <u>normalizing newlines</u> given *message*.
- 4. Set *message* to the result of <u>optionally truncating</u><sup>p1149</sup> *message*.
- 5. Show message to the user, treating U+000A LF as a line break.
- 6. Invoke WebDriver BiDi user prompt opened with this, "alert", and message.
- 7. Optionally, <u>pause<sup>p1115</sup></u> while waiting for the user to acknowledge the message.
- 8. Invoke WebDriver BiDi user prompt closed with this and true.

#### Note

This method is defined using two overloads, instead of using an optional argument, for historical reasons. The practical impact of this is that alert(undefined) is treated as alert("undefined"), but alert() is treated as alert("").

#### The confirm(message) method steps are:

- 1. If we <u>cannot show simple dialogs <sup>p1149</sup></u> for <u>this</u>, then return false.
- 2. Set message to the result of normalizing newlines given message.
- 3. Set *message* to the result of <u>optionally truncating</u><sup>p1149</sup> *message*.
- 4. Show message to the user, treating U+000A LF as a line break, and ask the user to respond with a positive or negative response.
- 5. Invoke <u>WebDriver BiDi user prompt opened</u> with <u>this</u>, "confirm", and *message*.
- 6. Pause<sup>p1115</sup> until the user responds either positively or negatively.
- 7. Invoke WebDriver BiDi user prompt closed with this, and true if the user responded positively or false otherwise.
- 8. If the user responded positively, return true; otherwise, the user responded negatively: return false.

The prompt(message, default) method steps are:

1. If we <u>cannot show simple dialogs  $^{p1149}$  for this</u>, then return null.

- 2. Set *message* to the result of <u>normalizing newlines</u> given *message*.
- 3. Set *message* to the result of <u>optionally truncating</u><sup>p1149</sup> *message*.
- 4. Set *default* to the result of <u>optionally truncating <sup>p1149</sup></u> *default*.
- 5. Show *message* to the user, treating U+000A LF as a line break, and ask the user to either respond with a string value or abort. The response must be defaulted to the value given by *default*.
- 6. Invoke <u>WebDriver BiDi user prompt opened</u> with <u>this</u>, "prompt", *message*, and *default*.
- 7. <u>Pause<sup>p1115</sup></u> while waiting for the user's response.
- 8. Let result be null if the user aborts, or otherwise the string that the user responded with.
- 9. Invoke WebDriver BiDi user prompt closed with this, false if result is null or true otherwise, and result.
- 10. Return result.

To **optionally truncate a simple dialog string** *s*, return either *s* itself or some string derived from *s* that is shorter. User agents should not provide UI for displaying the elided portion of *s*, as this makes it too easy for abusers to create dialogs of the form "Important security alert! Click 'Show More' for full details!".

#### Note

For example, a user agent might want to only display the first 100 characters of a message. Or, a user agent might replace the middle of the string with "...". These types of modifications can be useful in limiting the abuse potential of unnaturally large, trustworthy-looking system dialogs.

We **cannot show simple dialogs** for a Window<sup>p913</sup> window when the following algorithm returns true:

- If the <u>active sandboxing flag set<sup>p908</sup></u> of window's <u>associated Document<sup>p915</sup></u> has the <u>sandboxed modals flag<sup>p907</sup></u> set, then return true.
- If window's relevant settings object<sup>p1071</sup>'s origin<sup>p1064</sup> and window's relevant settings object<sup>p1071</sup>'s top-level origin<sup>p1064</sup> are not same origin-domain<sup>p891</sup>, then return true.
- 3. If window's relevant agent<sup>p1061</sup>'s event loop<sup>p1104</sup>'s termination nesting level<sup>p1052</sup> is nonzero, then optionally return true.
- 4. Optionally, return true. (For example, the user agent might give the user the option to ignore all modal dialogs, and would thus abort at this step whenever the method was invoked.)
- 5. Return false.

# 8.8.2 Printing §p11

For web developers (non-normative)			
window.print <sup>p1149</sup> ()			
Prompts the user to print the page	ge.		

The **print()** method steps are:

- 1. Let *document* be <u>this</u>'s <u>associated Document</u><sup>p915</sup>.
- 2. If *document* is not <u>fully active<sup>p992</sup></u>, then return.
- 3. If *document*'s <u>unload counter</u><sup>p1052</sup> is greater than 0, then return.</sup>
- 4. If document is ready for post-load tasks<sup>p1340</sup>, then run the printing steps<sup>p1150</sup> for document.
- 5. Otherwise, set document's print when loaded flag.

User agents should also run the printing steps<sup>p1150</sup> whenever the user asks for the opportunity to <u>obtain a physical form<sup>p1404</sup></u> (e.g. printed copy), or the representation of a physical form (e.g. PDF copy), of a document.</u></sup>

# The **printing steps** for a **Document**<sup>p128</sup> *document* are:

1. The user agent may display a message to the user or return (or both).

#### Example

For instance, a kiosk browser could silently ignore any invocations of the print()<sup>p1149</sup> method.

#### Example

For instance, a browser on a mobile device could detect that there are no printers in the vicinity and display a message saying so before continuing to offer a "save to PDF" option.

2. If the active sandboxing flag set<sup>p908</sup> of *document* has the sandboxed modals flag<sup>p907</sup> set, then return.

#### Note

If the printing dialog is blocked by a  $\underline{\text{Document}^{p128}}$ 's sandbox, then neither the <u>beforeprint^{p1450}</u> nor <u>afterprint^{p1450}</u> events will be fired.

The user agent must fire an event named beforeprint<sup>p1450</sup> at the relevant global object<sup>p1071</sup> of document, as well as any child navigable<sup>p981</sup> in it.

Firing in children only doesn't seem right here, and some tasks likely need to be queued. See issue #5096.

#### Example

The <u>beforeprint<sup>p1450</sup></u> event can be used to annotate the printed copy, for instance adding the time at which the document was printed.

- 4. The user agent should offer the user the opportunity to <u>obtain a physical form<sup>p1404</sup></u> (or the representation of a physical form) of *document*. The user agent may wait for the user to either accept or decline before returning; if so, the user agent must <u>pause<sup>p1115</sup></u> while the method is waiting. Even if the user agent doesn't wait at this point, the user agent must use the state of the relevant documents as they are at this point in the algorithm if and when it eventually creates the alternate form.
- The user agent must fire an event named afterprint<sup>p1450</sup> at the relevant global object<sup>p1071</sup> of document, as well as any child navigables<sup>p981</sup> in it.

Firing in children only doesn't seem right here, and some tasks likely need to be queued. See issue #5096.

#### Example

The <u>afterprint<sup>p1450</sup></u> event can be used to revert annotations added in the earlier event, as well as showing post-printing UI. For instance, if a page is walking the user through the steps of applying for a home loan, the script could automatically advance to the next step after having printed a form or other.

# 8.9 System state and capabilities §p11

# 8.9.1 The Navigator<sup>p1150</sup> object §<sup>p11</sup>

Instances of <u>Navigator<sup>p1150</sup></u> represent the identity and state of the user agent (the client). They also serve as a generic global under which various APIs are located in this and other specifications.

IDL	[Exposed=Window]					
	<pre>interface Navigator {</pre>					
	<pre>// objects implementing this interface also implement the interfaces given below</pre>					
	};					
	Navigator includes NavigatorID;					
	Navigator includes NavigatorLanguage;					
	Navigator includes NavigatorOnLine;					
	<pre>Navigator includes NavigatorContentUtils;</pre>					
	Navigator includes NavigatorCookies;					

Navigator includes NavigatorPlugins; Navigator includes NavigatorConcurrentHardware;

#### Note

These interface mixins are defined separately so that WorkerNavigator<sup>p1221</sup> can reuse parts of the Navigator<sup>p1150</sup> interface.

Each <u>Window<sup>p913</sup></u> has an **associated Navigator**, which is a <u>Navigator<sup>p1150</sup></u> object. Upon creation of the <u>Window<sup>p913</sup></u> object, its <u>associated</u> <u>Navigator<sup>p1151</sup></u> must be set to a <u>new Navigator<sup>p1150</sup></u> object created in the <u>Window<sup>p913</sup></u> object's <u>relevant realm<sup>p1071</sup></u>.

The **navigator** and **clientInformation** getter steps are to return this's associated Navigator<sup>p1151</sup>.

# 8.9.1.1 Client identification §p11

```
IDL interface mixin NavigatorID {
    readonly attribute DOMString appCodeName; // constant "Mozilla"
    readonly attribute DOMString appName; // constant "Netscape"
    readonly attribute DOMString appVersion;
    readonly attribute DOMString platform;
    readonly attribute DOMString product; // constant "Gecko"
    [Exposed=Window] readonly attribute DOMString productSub;
    readonly attribute DOMString userAgent;
    [Exposed=Window] readonly attribute DOMString vendor;
    [Exposed=Window] readonly attribute DOMString vendorSub; // constant ""
};
```

In certain cases, despite the best efforts of the entire industry, web browsers have bugs and limitations that web authors are forced to work around.

This section defines a collection of attributes that can be used to determine, from script, the kind of user agent in use, in order to work around these issues.

The user agent has a navigator compatibility mode, which is either Chrome, Gecko, or WebKit.

# Note

The <u>navigator compatibility mode<sup>p1151</sup></u> constrains the <u>NavigatorID<sup>p1151</sup></u> mixin to the combinations of attribute values and presence of <u>taintEnabled()<sup>p1153</sup></u> and <u>oscpu<sup>p1153</sup></u> that are known to be compatible with existing web content.

Client detection should always be limited to detecting known current versions; future versions and unknown versions should always be assumed to be fully compliant.

#### For web developers (non-normative)

- self.navigator<sup>p1151</sup>.appCodeName<sup>p1152</sup> Returns the string "Mozilla".
- self.navigator<sup>p1151</sup>.appName<sup>p1152</sup> Returns the string "Netscape".
- self.navigator<sup>p1151</sup>.appVersion<sup>p1152</sup>
  Returns the version of the browser.
- self.navigator<sup>p1151</sup>.platform<sup>p1152</sup>

Returns the name of the platform.

```
self.navigator<sup>p1151</sup>.product<sup>p1152</sup>
```

# Returns the string "Gecko".

# window.navigator<sup>p1151</sup>.productSub<sup>p1152</sup>

Returns either the string "20030107", or the string "20100101".

# self.navigator<sup>p1151</sup>.userAgent<sup>p1152</sup>

Returns the complete `User-Agent` header.

# window.navigator<sup>p1151</sup>.vendor<sup>p1152</sup>

Returns either the empty string, the string "Apple Computer, Inc.", or the string "Google Inc.".

#### window.navigator<sup>p1151</sup>.vendorSub<sup>p1152</sup>

Returns the empty string.

#### appCodeName

Must return the string "Mozilla".

#### appName

Must return the string "Netscape".

#### appVersion

Must return the appropriate string that starts with "5.0 (", as follows:

Let trail be the substring of default `User-Agent` value that follows the "Mozilla/" prefix.

→ If the <u>navigator compatibility mode<sup>p1151</sup></u> is Chrome or WebKit Return trail.

#### → If the <u>navigator compatibility mode<sup>p1151</sup></u> is Gecko

If trail starts with "5.0 (Windows", then return "5.0 (Windows)".

Otherwise, return the prefix of *trail* up to but not including the first U+003B (;), concatenated with the character U+0029 RIGHT PARENTHESIS. For example, "5.0 (Macintosh)", "5.0 (Android 10)", or "5.0 (X11)".

#### platform

Must return a string representing the platform on which the browser is executing (e.g. "MacIntel", "Win32", "Linux x86\_64", "Linux armv81") or, for privacy and compatibility, a string that is commonly returned on another platform.

#### product

Must return the string "Gecko".

#### productSub

Must return the appropriate string from the following list:

- → If the navigator compatibility mode<sup>p1151</sup> is Chrome or WebKit The string "20030107".
- → If the <u>navigator compatibility mode<sup>p1151</sup></u> is Gecko The string "20100101".

#### userAgent

Must return the <u>default `User-Agent` value</u>.

#### vendor

Must return the appropriate string from the following list:

- → If the <u>navigator compatibility mode<sup>p1151</sup></u> is Chrome The string "Google Inc.".
- → If the <u>navigator compatibility mode<sup>p1151</sup></u> is Gecko The empty string.
- → If the navigator compatibility mode<sup>p1151</sup> is WebKit The string "Apple Computer, Inc.".

#### vendorSub

Must return the empty string.

If the <u>navigator compatibility mode<sup>p1151</sup></u> is *Gecko*, then the user agent must also support the following partial interface:

```
IDL partial interface mixin NavigatorID {
    [Exposed=Window] boolean taintEnabled(); // constant false
    [Exposed=Window] readonly attribute DOMString oscpu;
};
```

The **taintEnabled()** method must return false.

The oscpu attribute's getter must return either the empty string or a string representing the platform on which the browser is executing, e.g. "Windows NT 10.0; Win64; x64", "Linux x86\_64".

### <sup>▲</sup>Warning!

Any information in this API that varies from user to user can be used to profile the user. In fact, if enough such information is available, a user can actually be uniquely identified. For this reason, user agent implementers are strongly urged to include as little information in this API as possible.



### 8.9.1.2 Language preferences §p11

```
(IDL interface mixin NavigatorLanguage {
    readonly attribute DOMString language;
    readonly attribute FrozenArray<DOMString> languages;
  };
```

### For web developers (non-normative)

# self.navigator<sup>p1151</sup>.language<sup>p1153</sup>

Returns a language tag representing the user's preferred language.

# self.navigator<sup>p1151</sup>.languages<sup>p1153</sup>

Returns an array of language tags representing the user's preferred languages, with the most preferred language first.

The most preferred language is the one returned by navigator.language<sup>p1153</sup>.

# Note

A languagechange<sup>p1451</sup> event is fired at the Window<sup>p913</sup> or WorkerGlobalScope<sup>p1208</sup> object when the user agent's understanding of what the user's preferred languages are changes.

#### language

Must return a valid BCP 47 language tag representing either <u>a plausible language  $p^{1153}$ </u> or the user's most preferred language. [BCP47]<sup>p1455</sup>

#### languages

Must return a <u>frozen array</u> of valid BCP 47 language tags representing either one or more <u>plausible languages</u><sup>p1153</sup>, or the user's preferred languages, ordered by preference with the most preferred language first. The same object must be returned until the user agent needs to return different values, or values in a different order. [BCP47]<sup>p1455</sup>

Whenever the user agent needs to make the <u>navigator.languages<sup>p1153</sup></u> attribute of a <u>Window<sup>p913</sup></u> or <u>WorkerGlobalScope<sup>p1208</sup></u> object global return a new set of language tags, the user agent must <u>queue a global task<sup>p1106</sup></u> on the <u>DOM manipulation task source<sup>p1115</sup></u> given global to <u>fire an event</u> named <u>languagechange<sup>p1451</sup></u> at global, and wait until that task begins to be executed before actually returning a new value.

To determine **a plausible language**, the user agent should bear in mind the following:

- Any information in this API that varies from user to user can be used to profile or identify the user.
- If the user is not using a service that obfuscates the user's point of origin (e.g. the Tor anonymity network), then the value that is least likely to distinguish the user from other users with similar origins (e.g. from the same IP address block) is the language used by the majority of such users. [TOR]<sup>p1462</sup>



• If the user is using an anonymizing service, then the value "en-US" is suggested; if all users of the service use that same value, that reduces the possibility of distinguishing the users from each other.

To avoid introducing any more fingerprinting vectors, user agents should use the same list for the APIs defined in this function as for the HTTP `<u>Accept-Language</u>` header.



### 8.9.1.3 Browser state §p11

```
IDL interface mixin NavigatorOnLine {
    readonly attribute boolean onLine;
};
```

### For web developers (non-normative)

## self.navigator<sup>p1151</sup>.onLine<sup>p1154</sup>

Returns false if the user agent is definitely offline (disconnected from the network). Returns true if the user agent might be online.

The events online plass and offline plass are fired when the value of this attribute changes.

The **onLine** attribute must return false if the user agent will not contact the network when the user follows links or when a script requests a remote page (or knows that such an attempt would fail), and must return true otherwise.

When the value that would be returned by the <u>navigator.onLine<sup>p1154</sup></u> attribute of a <u>Window<sup>p913</sup></u> or <u>WorkerGlobalScope<sup>p1208</sup></u> global changes from true to false, the user agent must <u>queue a global task<sup>p1106</sup></u> on the <u>networking task source<sup>p1115</sup></u> given global to fire an event named <u>offline<sup>p1452</sup></u> at global.

On the other hand, when the value that would be returned by the <u>navigator.onLine<sup>p1154</sup></u> attribute of a <u>Window<sup>p913</sup></u> or <u>WorkerGlobalScope<sup>p1208</sup></u> global changes from false to true, the user agent must <u>queue a global task<sup>p1106</sup></u> on the <u>networking task</u> <u>source<sup>p1115</sup></u> given global to fire an event named <u>online<sup>p1452</sup></u> at the <u>Window<sup>p913</sup></u> or <u>WorkerGlobalScope<sup>p1208</sup></u> object.

#### Note

This attribute is inherently unreliable. A computer can be connected to a network without having Internet access.

#### Example

In this example, an indicator is updated as the browser goes online and offline.

```
<!DOCTYPE HTML>
<html lang="en">
<html lang="en">
<head>
<title>Online status</title>
<script>
function updateIndicator() {
    document.getElementById('indicator').textContent = navigator.onLine ? 'online' : 'offline';
    }
    </head>
<body onload="updateIndicator()" ononline="updateIndicator()" onoffline="updateIndicator()">
The network is: <span id="indicator">(state unknown)</span>
</body>
</html>
```

### 8.9.1.4 Custom scheme handlers: the registerProtocolHandler()<sup>p1155</sup> method §<sup>p11</sup>

#### MDN

# UDL interface mixin NavigatorContentUtils {

[SecureContext] undefined registerProtocolHandler(DOMString scheme, USVString url); [SecureContext] undefined unregisterProtocolHandler(DOMString scheme, USVString url);

### For web developers (non-normative)

# window.navigator<sup>p1151</sup>.registerProtocolHandler<sup>p1155</sup>(scheme, url)

Registers a handler for *scheme* at *url*. For example, an online telephone messaging service could register itself as a handler of the <u>sms</u>: scheme, so that if the user clicks on such a link, they are given the opportunity to use that web site. [SMS]<sup>p1462</sup>

The string "%s" in url is used as a placeholder for where to put the URL of the content to be handled.

Throws a <u>"SecurityError" DOMException</u> if the user agent blocks the registration (this might happen if trying to register as a handler for "http", for instance).

Throws a <u>"SyntaxError" DOMException</u> if the "%s" string is missing in *url*.

### window.navigator<sup>p1151</sup>.unregisterProtocolHandler<sup>p1156</sup>(scheme, url)

Unregisters the handler given by the arguments.

Throws a <u>"SecurityError" DOMException</u> if the user agent blocks the deregistration (this might happen if with invalid schemes, for instance).

Throws a "SyntaxError" DOMException if the "%s" string is missing in url.

#### The **registerProtocolHandler**(*scheme*, *url*) method steps are:

- Let (normalizedScheme, normalizedURLString) be the result of running normalize protocol handler parameters<sup>p1156</sup> with scheme, url, and this's relevant settings object<sup>p1071</sup>.
- 2. In parallel<sup>P43</sup>: register a protocol handler for normalizedScheme and normalizedURLString. User agents may, within the constraints described, do whatever they like. A user agent could, for instance, prompt the user and offer the user the opportunity to add the site to a shortlist of handlers, or make the handlers their default, or cancel the request. User agents could also silently collect the information, providing it only when relevant to the user.

User agents should keep track of which sites have registered handlers (even if the user has declined such registrations) so that the user is not repeatedly prompted with the same request.

If the <u>registerProtocolHandler()</u> automation mode<sup>p1157</sup> of this's relevant global object<sup>p1071</sup>'s associated Document<sup>p915</sup> is not "none", the user agent should first verify that it is in an automation context (see <u>WebDriver's security considerations</u>). The user agent should then bypass the above communication of information and gathering of user consent, and instead do the following based on the value of the <u>registerProtocolHandler()</u> automation mode<sup>p1157</sup>:

#### "autoAccept"

Act as if the user has seen the registration details and accepted the request.

#### "autoReject"

Act as if the user has seen the registration details and rejected the request.

When the **user agent uses this handler** for a <u>URL</u> *inputURL*:

- 1. Assert: inputURL's scheme is normalizedScheme.
- 2. <u>Set the username</u> given *inputURL* and the empty string.
- 3. Set the password given inputURL and the empty string.
- 4. Let *inputURLString* be the <u>serialization</u> of *inputURL*.
- Let encodedURL be the result of running <u>UTF-8 percent-encode</u> on inputURLString using the <u>component percent-encode</u> set.
- 6. Let handlerURLString be normalizedURLString.
- 7. Replace the first instance of "%s" in handlerURLString with encodedURL.
- Let resultURL be the result of parsing handlerURLString.
- 9. <u>Navigate<sup>p1003</sup></u> an appropriate <u>navigable<sup>p978</sup></u> to *resultURL*.

Example

If the user had visited a site at https://example.com/ that made the following call:

navigator.registerProtocolHandler('web+soup', 'soup?url=%s')

...and then, much later, while visiting https://www.example.net/, clicked on a link such as:

<a href="web+soup:chicken-kiwi">Download our Chicken Kiwi soup!</a>

...then the UA might navigate to the following URL:

https://example.com/soup?url=web+soup:chicken-k%C3%AFwi

This site could then do whatever it is that it does with soup (synthesize it and ship it to the user, or whatever).

This does not define when the handler is used. To some extent, the <u>processing model for navigating across documents</u><sup>p1003</sup> defines some cases where it is relevant, but in general user agents may use this information wherever they would otherwise consider handing schemes to native plugins or helper applications.

The unregisterProtocolHandler(scheme, url) method steps are:

- Let (*normalizedScheme*, *normalizedURLString*) be the result of running <u>normalize protocol handler parameters<sup>p1156</sup></u> with scheme, url, and this's relevant settings object<sup>p1071</sup>.
- 2. In parallel<sup>p43</sup>: unregister the handler described by *normalizedScheme* and *normalizedURLString*.

To **normalize protocol handler parameters**, given a string *scheme*, a string *url*, and an <u>environment settings object<sup>p1064</sup></u> *environment*, run these steps:

- 1. Set scheme to scheme, converted to ASCII lowercase.
- If scheme is neither a safelisted scheme<sup>p1156</sup> nor a string starting with "web+" followed by one or more <u>ASCII lower alphas</u>, then throw a <u>"SecurityError" DOMException</u>.

#### Note

This means that including a colon in scheme (as in "mailto:") will throw.

The following schemes are the **safelisted schemes**:

• bitcoin ftp • ftps ∘ geo ∘ im ∘ irc ∘ ircs 0 magnet • mailto matrix mms 0 news 0 nntp openpgp4fpr 0 sftp 0 sip sms 0 smsto 0 ssh 0 tel • urn webcal wtai 0 0 xmpp

Note

This list can be changed. If there are schemes that ought to be added, please send feedback.

3. If *url* does not contain "%s", then throw a <u>"SyntaxError" DOMException</u>.

- 4. Let *urlRecord* be the result of <u>encoding-parsing a URL<sup>p96</sup></u> given *url*, relative to *environment*.
- 5. If *urlRecord* is failure, then throw a <u>"SyntaxError" DOMException</u>.

### Note

This is forcibly the case if the %s placeholder is in the host or port of the URL.

- If urlRecord's <u>scheme</u> is not an <u>HTTP(S) scheme</u> or urlRecord's <u>origin</u> is not <u>same origin<sup>p891</sup></u> with environment's <u>origin<sup>p1064</sup></u>, then throw a <u>"SecurityError" DOMException</u>.
- 7. Assert: the result of Is url potentially trustworthy? given urlRecord is "Potentially Trustworthy".

### Note

Because normalize protocol handler parameters<sup>p1156</sup> is run within a <u>secure context<sup>p1071</sup></u>, this is implied by the <u>same</u> origin<sup>p891</sup></sup> condition.</sup>

8. Return (scheme, urlRecord).

#### Note

The <u>serialization</u> of urlRecord will by definition not be a <u>valid URL string</u> as it includes the string "%s" which is not a valid component in a URL.

### 8.9.1.4.1 Security and privacy Spil

Custom scheme handlers can introduce a number of concerns, in particular privacy concerns.

**Hijacking all web usage.** User agents should not allow schemes that are key to its normal operation, such as an <u>HTTP(S) scheme</u>, to be rerouted through third-party sites. This would allow a user's activities to be trivially tracked, and would allow user information, even in secure connections, to be collected.

**Hijacking defaults.** User agents are strongly urged to not automatically change any defaults, as this could lead the user to send data to remote hosts that the user is not expecting. New handlers registering themselves should never automatically cause those sites to be used.

**Registration spamming.** User agents should consider the possibility that a site will attempt to register a large number of handlers, possibly from multiple domains (e.g., by redirecting through a series of pages each on a different domain, and each registering a handler for web+spam: — analogous practices abusing other web browser features have been used by pornography web sites for many years). User agents should gracefully handle such hostile attempts, protecting the user.

**Hostile handler metadata.** User agents should protect against typical attacks against strings embedded in their interface, for example ensuring that markup or escape characters in such strings are not executed, that null bytes are properly handled, that overlong strings do not cause crashes or buffer overruns, and so forth.

**Leaking private data.** Web page authors may reference a custom scheme handler using URL data considered private. They might do so with the expectation that the user's choice of handler points to a page inside the organization, ensuring that sensitive data will not be exposed to third parties. However, a user may have registered a handler pointing to an external site, resulting in a data leak to that third party. Implementers might wish to consider allowing administrators to disable custom handlers on certain subdomains, content types, or schemes.

**Interface interference.** User agents should be prepared to handle intentionally long arguments to the methods. For example, if the user interface exposed consists of an "accept" button and a "deny" button, with the "accept" binding containing the name of the handler, it's important that a long name not cause the "deny" button to be pushed off the screen.

### 8.9.1.4.2 User agent automation §pli

Each <u>Document<sup>p128</sup></u> has a **registerProtocolHandler() automation mode**. It defaults to "<u>none<sup>p1155</sup></u>", but it also can be either "<u>autoAccept<sup>p1155</sup></u>" or "<u>autoReject<sup>p1155</sup></u>".

For the purposes of user agent automation and website testing, this standard defines **Set RPH Registration Mode** WebDriver <u>extension command</u>. It instructs the user agent to place a <u>Document</u><sup>p128</sup> into a mode where it will automatically simulate a user either accepting or rejecting and registration confirmation prompt dialog.

HTTP Method	URI Template
`POST`	<pre>/session/{session id}/custom-handlers/set-mode</pre>

The remote end steps are:

- 1. If parameters is not a JSON Object, return a WebDriver error with WebDriver error code invalid argument.
- 2. Let mode be the result of getting a property named "mode" from parameters.
- If mode is not "autoAccept<sup>p1155</sup>", "autoReject<sup>p1155</sup>, or "none<sup>p1155</sup>", return a WebDriver error with WebDriver error code invalid argument.
- 4. Let *document* be the <u>current browsing context</u>'s <u>active document</u><sup>p987</sup>.
- 5. Set *document*'s <u>registerProtocolHandler()</u> automation mode<sup>p1157</sup> to mode.
- 6. Return success with data null.

### 8.9.1.5 Cookies $S^{p11}$

IDL interface mixin NavigatorCookies {
 readonly attribute boolean cookieEnabled;
 };

#### For web developers (non-normative)

window.navigator<sup>p1151</sup>.cookieEnabled<sup>p1158</sup>

Returns false if setting a cookie will be ignored, and true otherwise.

The **cookieEnabled** attribute must return true if the user agent attempts to handle cookies according to *HTTP State Management Mechanism*, and false if it ignores cookie change requests. [COOKIES]<sup>p1456</sup>

### 8.9.1.6 PDF viewing support $S^{p11}$

#### For web developers (non-normative)

### window.navigator<sup>p1151</sup>.pdfViewerEnabled<sup>p1160</sup>

Returns true if the user agent supports inline viewing of PDF files when <u>navigating  $p^{1003}$ </u> to them, or false otherwise. In the latter case, PDF files will be handled by <u>external software  $p^{1013}$ </u>.

# (IDL interface mixin NavigatorPlugins {

```
[SameObject] readonly attribute PluginArray plugins;
[SameObject] readonly attribute MimeTypeArray mimeTypes;
boolean javaEnabled();
readonly attribute boolean pdfViewerEnabled;
};
[Exposed=Window,
LegacyUnenumerableNamedProperties]
interface PluginArray {
    undefined refresh();
    readonly attribute unsigned long length;
    getter Plugin? item(unsigned long index);
    getter Plugin? namedItem(DOMString name);
};
[Exposed=Window,
```

```
LegacyUnenumerableNamedProperties]
interface MimeTypeArray {
  readonly attribute unsigned long length;
 getter MimeType? item(unsigned long index);
 getter MimeType? namedItem(DOMString name);
};
[Exposed=Window,
LegacyUnenumerableNamedProperties]
interface Plugin {
  readonly attribute DOMString name;
  readonly attribute DOMString description;
  readonly attribute DOMString filename;
  readonly attribute unsigned long length;
 getter MimeType? item(unsigned long index);
 getter MimeType? namedItem(DOMString name);
};
[Exposed=Window]
interface MimeType {
  readonly attribute DOMString type;
  readonly attribute DOMString description;
  readonly attribute DOMString suffixes;
  readonly attribute Plugin enabledPlugin;
};
```

Although these days detecting PDF viewer support can be done via <u>navigator.pdfViewerEnabled</u><sup>p1160</sup>, for historical reasons, there are a number of complex and intertwined interfaces that provide the same capability, which legacy code relies on. This section specifies both the simple modern variant and the complicated historical one.

Each user agent has a **PDF viewer supported** boolean, whose value is <u>implementation-defined</u> (and might vary according to user preferences).

### Note

This value also impacts the *navigation*<sup>p1003</sup> processing model.

Each <u>Window<sup>p913</sup></u> object has a **PDF viewer plugin objects** list. If the user agent's <u>PDF viewer supported<sup>p1159</sup></u> is false, then it is the empty list. Otherwise, it is a list containing five <u>Plugin<sup>p1159</sup></u> objects, whose <u>names<sup>p1160</sup></u> are, respectively:

- 0. "PDF Viewer"
- 1. "Chrome PDF Viewer"
- 2. "Chromium PDF Viewer"
- 3. "Microsoft Edge PDF Viewer"
- 4. "WebKit built-in PDF"

The values of the above list form the PDF viewer plugin names list.

### Note

These names were chosen based on evidence of what websites historically search for, and thus what is necessary for user agents to expose in order to maintain compatibility with existing content. They are ordered alphabetically. The "PDF Viewer" name was then inserted in the 0th position so that the enabledPlugin<sup>p1161</sup> getter could point to a generic plugin name.

Each <u>Window<sup>p913</sup></u> object has a **PDF viewer mime type objects** list. If the user agent's <u>PDF viewer supported<sup>p1159</sup></u> is false, then it is the empty list. Otherwise, it is a list containing two <u>MimeType<sup>p1159</sup></u> objects, whose <u>types<sup>p1161</sup></u> are, respectively:

- "application/pdf"
- "text/pdf"

The values of the above list form the **PDF viewer mime types** list.

Each <u>NavigatorPlugins pils</u> object has a **plugins array**, which is a new <u>PluginArray pils</u>, and a **mime types array**, which is a new <u>MimeTypeArray pils</u>.

The <u>NavigatorPlugins <sup>p1158</sup></u> mixin's **plugins** getter steps are to return <u>this</u>'s <u>plugins array <sup>p1160</sup></u>.

The NavigatorPlugins<sup>p158</sup> mixin's **mimeTypes** getter steps are to return this's mime types array<sup>p1160</sup>.

The <u>NavigatorPlugins</u><sup>p1158</sup> mixin's **javaEnabled()** method steps are to return false.

The <u>NavigatorPlugins<sup>p158</sup></u> mixin's **pdfViewerEnabled** getter steps are to return the user agent's <u>PDF viewer supported<sup>p1159</sup></u>.

The <u>PluginArray<sup>p1158</sup></u> interface supports named properties. If the user agent's <u>PDF viewer supported<sup>p1159</sup></u> is true, then they are the <u>PDF viewer plugin names<sup>p1159</sup></u>. Otherwise, they are the empty list.

The <u>PluginArray<sup>p1158</sup></u> interface's **namedItem(name)** method steps are:

- For each Plugin<sup>p1159</sup> plugin of this's relevant global object<sup>p1071</sup>'s PDF viewer plugin objects<sup>p1159</sup>: if plugin's name<sup>p1160</sup> is name, then return plugin.
- 2. Return null.

The <u>PluginArray<sup>p1158</sup></u> interface supports indexed properties. The supported property indices are the indices of this's relevant global object<sup>p1071</sup>'s PDF viewer plugin objects<sup>p1159</sup>.

The <u>PluginArray</u><sup>p1158</sup> interface's **item**(*index*) method steps are:

- 1. Let *plugins* be this's relevant global object<sup>p1071</sup>'s PDF viewer plugin objects<sup>p1159</sup>.
- 2. If *index < plugins*'s size, then return *plugins*[*index*].
- 3. Return null.

The <u>PluginArray<sup>p1158</sup></u> interface's **length** getter steps are to return <u>this</u>'s <u>relevant global object<sup>p1071</sup></u>'s <u>PDF viewer plugin objects<sup>p1159</sup></u>'s <u>size</u>.

The <u>PluginArray</u><sup>p1158</sup> interface's **refresh()** method steps are to do nothing.

The <u>MimeTypeArray<sup>p1159</sup></u> interface <u>supports named properties</u>. If the user agent's <u>PDF viewer supported <sup>p1159</sup></u> is true, then they are the <u>PDF viewer mime types <sup>p1159</sup></u>. Otherwise, they are the empty list.

The <u>MimeTypeArray</u><sup>p1159</sup> interface's **namedItem**(*name*) method steps are:

- For each MimeType<sup>p1159</sup> mimeType of this's relevant global object<sup>p1071</sup>'s PDF viewer mime type objects<sup>p1159</sup>: if mimeType's type<sup>p1161</sup> is name, then return mimeType.
- 2. Return null.

The MimeTypeArray<sup>p1159</sup> interface supports indexed properties. The supported property indices are the indices of this's relevant global object<sup>p1071</sup>'s PDF viewer mime type objects<sup>p1159</sup>.

The <u>MimeTypeArray</u><sup>p1159</sup> interface's **item**(*index*) method steps are:

- 1. Let mimeTypes be this's relevant global object<sup>p1071</sup>'s PDF viewer mime type objects<sup>p1159</sup>.
- 2. If index < mimeTypes's size, then return mimeTypes[index].
- 3. Return null.

The MimeTypeArray<sup>p1159</sup> interface's length getter steps are to return this's relevant global object<sup>p1071</sup>'s PDF viewer mime type objects<sup>p1159</sup>'s size.

Each <u>Plugin<sup>p1159</sup></u> object has a **name**, which is set when the object is created.

The <u>Plugin<sup>p1159</sup></u> interface's **name** getter steps are to return this's <u>name<sup>p1160</sup></u>.

The <u>Plugin<sup>p1159</sup></u> interface's description getter steps are to return "Portable Document Format".

The <u>Plugin<sup>p1159</sup></u> interface's **filename** getter steps are to return "internal-pdf-viewer".

The <u>Plugin<sup>p1159</sup></u> interface <u>supports named properties</u>. If the user agent's <u>PDF viewer supported<sup>p1159</sup></u> is true, then they are the <u>PDE viewer mime types<sup>p1159</sup></u>. Otherwise, they are the empty list.

The <u>Plugin plus</u> interface's **namedItem**(*name*) method steps are:

- For each MimeType<sup>p1159</sup> mimeType of this's relevant global object<sup>p1071</sup>'s PDF viewer mime type objects<sup>p1159</sup>: if mimeType's type<sup>p1161</sup> is name, then return mimeType.
- 2. Return null.

The <u>Plugin<sup>p1159</sup></u> interface supports indexed properties. The supported property indices are the indices of this's relevant global object<sup>p1071</sup>'s PDF viewer mime type objects<sup>p1159</sup>.

The <u>Plugin<sup>p1159</sup></u> interface's **item(***index***)** method steps are:

- 1. Let mimeTypes be this's relevant global object<sup>p1071</sup>'s PDF viewer mime type objects<sup>p1159</sup>.
- 2. If *index < mimeType*'s <u>size</u>, then return *mimeTypes[index]*.
- 3. Return null.

The <u>Plugin<sup>p1159</sup></u> interface's length getter steps are to return this's relevant global object<sup>p1071</sup>'s <u>PDF viewer mime type objects<sup>p1159</sup></u>'s size.

Each <u>MimeType<sup>p1159</sup></u> object has a **type**, which is set when the object is created.

The <u>MimeType<sup>p1159</sup></u> interface's **type** getter steps are to return <u>this</u>'s <u>type<sup>p1161</sup></u>.

The <u>MimeType<sup>p1159</sup></u> interface's description getter steps are to return "Portable Document Format".

The <u>MimeType plise</u> interface's **suffixes** getter steps are to return "pdf".

The <u>MimeType <sup>p1159</sup></u> interface's **enabledPlugin** getter steps are to return <u>this</u>'s <u>relevant global object <sup>p1071</sup></u>'s <u>PDF viewer plugin</u> <u>objects <sup>p1159</sup>[0]</u> (i.e., the generic "PDF Viewer" one).

# 8.10 Images §<sup>p11</sup>

```
(DL [Exposed=(Window,Worker), Serializable, Transferable]
interface ImageBitmap {
    readonly attribute unsigned long width;
    readonly attribute unsigned long height;
    undefined close();
    };
    typedef (CanvasImageSource or
        Blob or
        ImageData) ImageBitmapSource;
    enum ImageOrientation { "from-image", "flipY" };
    enum PremultiplyAlpha { "none", "premultiply", "default" };
    enum PremultiplyAlpha { "none", "default" };
    enum ResizeQuality { "pixelated", "low", "medium", "high" };
    dictionary ImageBitmapOptions {
```

```
ImageOrientation imageOrientation = "from-image";
PremultiplyAlpha premultiplyAlpha = "default";
ColorSpaceConversion colorSpaceConversion = "default";
[EnforceRange] unsigned long resizeWidth;
[EnforceRange] unsigned long resizeHeight;
ResizeQuality resizeQuality = "low";
};
```

An ImageBitmap<sup>p1161</sup> object represents a bitmap image that can be painted to a canvas without undue latency.

### Note

The exact judgement of what is undue latency of this is left up to the implementer, but in general if making use of the bitmap requires network I/O, or even local disk I/O, then the latency is probably undue; whereas if it only requires a blocking read from a GPU or system RAM, the latency is probably acceptable.

#### For web developers (non-normative)

### promise = self.createImageBitmap<sup>p1163</sup>(image [, options ])

### promise = self.createImageBitmap<sup>p1163</sup>(image, sx, sy, sw, sh [, options ])

Takes *image*, which can be an *img*<sup>p343</sup> element, an SVG *image* element, a <u>video</u><sup>p403</sup> element, a <u>canvas</u><sup>p671</sup> element, a <u>Blob</u> object, an <u>ImageData</u><sup>p680</sup> object, or another <u>ImageBitmap<sup>p1161</sup> object, and returns a promise that is resolved when a new <u>ImageBitmap</u><sup>p1161</sup> is created.</u>

If no ImageBitmap<sup>p1161</sup> object can be constructed, for example because the provided *image* data is not actually an image, then the promise is rejected instead.

If *sx*, *sy*, *sw*, and *sh* arguments are provided, the source image is cropped to the given pixels, with any pixels missing in the original replaced by <u>transparent black</u>. These coordinates are in the source image's pixel coordinate space, *not* in <u>CSS pixels</u>.

If options is provided, the ImageBitmap<sup>p1161</sup> object's bitmap data is modified according to options. For example, if the premultiplyAlpha<sup>p1166</sup> option is set to "premultiply<sup>p1166</sup>", the bitmap data<sup>p1162</sup>'s color channels are premultiplied by its alpha channel<sup>p743</sup>.

Rejects the promise with an <u>"InvalidStateError" DOMException</u> if the source image is not in a valid state (e.g., an <u>img<sup>p343</sup></u> element that hasn't loaded successfully, an <u>ImageBitmap<sup>p1161</sup></u> object whose [[Detached]]<sup>p117</sup> internal slot value is true, an <u>ImageData<sup>p680</sup></u> object whose <u>data<sup>p722</sup></u> attribute value's [[ViewedArrayBuffer]] internal slot is detached, or a <u>Blob</u> whose data cannot be interpreted as a bitmap image).

Rejects the promise with a <u>"SecurityError" DOMException</u> if the script is not allowed to access the image data of the source image (e.g. a <u>video<sup>p403</sup></u> that is <u>CORS-cross-origin<sup>p37</sup></u>, or a <u>canvas<sup>p671</sup></u> being drawn on by a script in a worker from another <u>origin<sup>p890</sup></u>).

## imageBitmap.close<sup>p1166</sup>()

Releases *imageBitmap*'s underlying <u>bitmap data <sup>p1162</sup></u>.

### imageBitmap.width<sup>p1166</sup>

Returns the natural width of the image, in CSS pixels.

### imageBitmap.height<sup>p1166</sup>

Returns the natural height of the image, in CSS pixels.

An <u>ImageBitmap<sup>p1161</sup></u> object whose <u>[[Detached]]<sup>p117</sup></u> internal slot value is false always has associated **bitmap data**, with a width and a height. However, it is possible for this data to be corrupted. If an <u>ImageBitmap<sup>p1161</sup></u> object's media data can be decoded without errors, it is said to be **fully decodable**.

An <u>ImageBitmap</u><sup>p1161</sup> object's bitmap has an <u>origin-clean</u><sup>p673</sup> flag, which indicates whether the bitmap is tainted by content from a different <u>origin</u><sup>p890</sup>. The flag is initially set to true and may be changed to false by the steps of <u>createImageBitmap()</u><sup>p1163</sup>.

ImageBitmap<sup>p1161</sup> objects are serializable objects<sup>p115</sup> and transferable objects<sup>p117</sup>.

Their serialization steps<sup>p116</sup>, given value and serialized, are:

1. If value's origin-clean<sup>p673</sup> flag is not set, then throw a <u>"DataCloneError" DOMException</u>.

2. Set *serialized*.[[BitmapData]] to a copy of *value*'s <u>bitmap data<sup>p1162</sup></u>.

Their <u>descrialization steps<sup>p116</sup></u>, given *serialized*, *value*, and *targetRealm*, are:

1. Set value's <u>bitmap data <sup>p1162</sup></u> to serialized.[[BitmapData]].

Their transfer steps<sup>p117</sup>, given value and dataHolder, are:

- 1. If *value*'s <u>origin-clean<sup>p673</sup></u> flag is not set, then throw a <u>"DataCloneError" DOMException</u>.
- 2. Set *dataHolder*.[[BitmapData]] to *value*'s <u>bitmap data<sup>p1162</sup></u>.
- 3. Unset value's bitmap data<sup>p1162</sup>.

Their <u>transfer-receiving steps</u><sup>p117</sup>, given *dataHolder* and *value*, are:

1. Set value's bitmap data<sup>p1162</sup> to dataHolder.[[BitmapData]].

The createImageBitmap(*image*, *options*) and createImageBitmap(*image* sx, sy, sw, sh, options) methods, when invoked, must run these steps:

- 1. If either *sw* or *sh* is given and is 0, then return <u>a promise rejected with</u> a <u>RangeError</u>.
- 2. If either options's resizeWidth or options's resizeHeight is present and is 0, then return a promise rejected with an "InvalidStateError" DOMException.
- 3. <u>Check the usability of the image argument<sup>p705</sup></u>. If this throws an exception or returns *bad*, then return <u>a promise rejected with</u> an <u>"InvalidStateError" DOMException</u>.
- 4. Let *p* be a new promise.
- 5. Let *imageBitmap* be a new <u>ImageBitmap</u><sup>p1161</sup> object.
- 6. Switch on image:

#### $\rightarrow$ img<sup>p343</sup>

#### → SVG image

- If *image*'s media data has no <u>natural dimensions</u> (e.g., it's a vector graphic with no specified content size) and either *options*'s <u>resizeWidth<sup>p1163</sup></u> or *options*'s <u>resizeHeight<sup>p1163</sup></u> is not present, then <u>a promise rejected</u> with an <u>"InvalidStateError" DOMException</u>.
- If *image*'s media data has no <u>natural dimensions</u> (e.g., it's a vector graphics with no specified content size), it should be rendered to a bitmap of the size specified by the <u>resizeWidth<sup>p1163</sup></u> and the <u>resizeHeight<sup>p1163</sup></u> options.
- 3. Set *imageBitmap*'s <u>bitmap data<sup>p1162</sup></u> to a copy of *image*'s media data, <u>cropped to the source rectangle with formatting<sup>p1165</sup></u>. If this is an animated image, *imageBitmap*'s <u>bitmap data<sup>p1162</sup></u> must only be taken from the default image of the animation (the one that the format defines is to be used when animation is not supported or is disabled), or, if there is no such image, the first frame of the animation.
- 4. If *image* is not origin-clean<sup>p706</sup>, then set the origin-clean<sup><math>p673</sup> flag of *imageBitmap*'s bitmap to false.</sup>
- 5. Run this step in parallel<sup>p43</sup>:
  - 1. Resolve *p* with *imageBitmap*.

#### yideo<sup>p403</sup>

- 1. If *image*'s <u>networkState<sup>p415</sup></u> attribute is <u>NETWORK\_EMPTY<sup>p415</sup></u>, then return <u>a promise rejected with</u> an <u>"InvalidStateError" DOMException</u>.
- Set *imageBitmap*'s bitmap data<sup>p1162</sup> to a copy of the frame at the <u>current playback position<sup>p428</sup></u>, at the <u>media</u> resource<sup>p412</sup>'s natural width<sup>p405</sup> and <u>natural height<sup>p405</sup></u> (i.e., after any aspect-ratio correction has been applied), <u>cropped to the source rectangle with formatting<sup>p1165</sup></u>.
- 3. If image is not origin-clean<sup>p706</sup>, then set the <u>origin-clean<sup>p673</sup></u> flag of imageBitmap's bitmap to false.</u></sup>

- 4. Run this step in parallel<sup>p43</sup>:
  - 1. Resolve *p* with *imageBitmap*.

# ⇔ <u>canvas<sup>p671</sup></u>

- Set *imageBitmap*'s bitmap data<sup>p1162</sup> to a copy of *image*'s bitmap data<sup>p1162</sup>, cropped to the source rectangle with formatting<sup>p1165</sup>.
- Set the <u>origin-clean<sup>p673</sup></u> flag of the *imageBitmap*'s bitmap to the same value as the <u>origin-clean<sup>p673</sup></u> flag of *image*'s bitmap.
- 3. Run this step in parallel<sup>p43</sup>:
  - 1. Resolve *p* with *imageBitmap*.

### ⇔ <mark>Blob</mark>

Run these step in parallel<sup>p43</sup>:

- Let *imageData* be the result of reading *image*'s data. If an <u>error occurs during reading of the object<sup>p61</sup></u>, then reject p with an <u>"InvalidStateError" DOMException</u> and abort these steps.
- 2. Apply the <u>image sniffing rules</u> to determine the file format of *imageData*, with MIME type of *image* (as given by *image*'s <u>type</u> attribute) giving the official type.
- 3. If *imageData* is not in a supported image file format (e.g., it's not an image at all), or if *imageData* is corrupted in some fatal way such that the image dimensions cannot be obtained (e.g., a vector graphic with no natural size), then reject *p* with an <u>"InvalidStateError"</u> DOMException and abort these steps.
- 4. Set imageBitmap's bitmap data<sup>p1162</sup> to imageData, cropped to the source rectangle with formatting<sup>p1165</sup>. If this is an animated image, imageBitmap's bitmap data<sup>p1162</sup> must only be taken from the default image of the animation (the one that the format defines is to be used when animation is not supported or is disabled), or, if there is no such image, the first frame of the animation.
- 5. Resolve *p* with *imageBitmap*.

# → ImageData<sup>p680</sup>

- 1. Let *buffer* be *image*'s <u>data<sup>p722</sup></u> attribute value's [[ViewedArrayBuffer]] internal slot.
- 2. If <u>IsDetachedBuffer</u>(*buffer*) is true, then return <u>a promise rejected with an <u>"InvalidStateError"</u> <u>DOMException</u>.</u>
- 3. Set *imageBitmap*'s <u>bitmap data<sup>p1162</sup></u> to *image*'s image data, <u>cropped to the source rectangle with</u> formatting<sup>p1165</sup>.
- 4. Run this step in parallel<sup>p43</sup>:
  - 1. Resolve *p* with *imageBitmap*.

### → ImageBitmap<sup>p1161</sup>

- Set *imageBitmap*'s bitmap data<sup>p1162</sup> to a copy of *image*'s bitmap data<sup>p1162</sup>, cropped to the source rectangle with formatting<sup>p1165</sup>.
- Set the <u>origin-clean<sup>p673</sup></u> flag of *imageBitmap*'s bitmap to the same value as the <u>origin-clean<sup>p673</sup></u> flag of *image*'s bitmap.
- 3. Run this step in parallel<sup>p43</sup>:
  - 1. Resolve p with imageBitmap.
- - Set *imageBitmap*'s <u>bitmap data<sup>p1162</sup></u> to a copy of *image*'s visible pixel data, <u>cropped to the source rectangle</u> with formatting<sup>p1165</sup>.
  - 2. Run this step in parallel<sup>p43</sup>:
    - 1. Resolve *p* with *imageBitmap*.

7. Return p.

When the steps above require that the user agent **crop bitmap data to the source rectangle with formatting**, the user agent must run the following steps:

- 1. Let *input* be the <u>bitmap data<sup>p1162</sup></u> being transformed.
- If sx, sy, sw and sh are specified, let sourceRectangle be a rectangle whose corners are the four points (sx, sy), (sx+sw, sy),(sx+sw, sy+sh), (sx,sy+sh). Otherwise let sourceRectangle be a rectangle whose corners are the four points (0,0), (width of input, 0), (width of input, height of input), (0, height of input).

If either sw or sh are negative, then the top-left corner of this rectangle will be to the left or above the (sx, sy) point.

- 3. Let *outputWidth* be determined as follows:
  - → If the <u>resizeWidth<sup>p1163</sup></u> member of options is specified the value of the <u>resizeWidth<sup>p1163</sup></u> member of options
  - → If the <u>resizeWidth<sup>p1163</sup></u> member of options is not specified, but the <u>resizeHeight<sup>p1163</sup></u> member is specified the width of *sourceRectangle*, times the value of the <u>resizeHeight<sup>p1163</sup></u> member of options, divided by the height of *sourceRectangle*, rounded up to the nearest integer
  - ↔ If neither <u>resizeWidth<sup>p1163</sup></u> nor <u>resizeHeight<sup>p1163</sup></u> are specified

the width of sourceRectangle

- 4. Let *outputHeight* be determined as follows:
  - ↔ If the <u>resizeHeight<sup>p1163</sup></u> member of *options* is specified

the value of the **resizeHeight**<sup>p1163</sup> member of options

- → If the <u>resizeHeight<sup>p1163</sup></u> member of options is not specified, but the <u>resizeWidth<sup>p1163</sup></u> member is specified the height of *sourceRectangle*, times the value of the <u>resizeWidth<sup>p1163</sup></u> member of options, divided by the width of *sourceRectangle*, rounded up to the nearest integer
- ↔ If neither <u>resizeWidth<sup>p1163</sup></u> nor <u>resizeHeight<sup>p1163</sup></u> are specified

the height of sourceRectangle

- 5. Place *input* on an infinite transparent black grid plane, positioned so that its top left corner is at the origin of the plane, with the *x*-coordinate increasing to the right, and the *y*-coordinate increasing down, and with each pixel in the *input* image data occupying a cell on the plane's grid.
- 6. Let *output* be the rectangle on the plane denoted by *sourceRectangle*.
- 7. Scale *output* to the size specified by *outputWidth* and *outputHeight*. The user agent should use the value of the **resizeQuality** option to guide the choice of scaling algorithm.
- If the value of the imageOrientation member of options is "flipY", output must be flipped vertically, disregarding any image orientation metadata of the source (such as EXIF metadata), if any. [EXIF]<sup>p1458</sup>

### Note

If the value is "**from-image**", no extra step is needed.

### Note

There used to be a "none" enum value. It was renamed to "from-image<sup>p1165</sup>". In the future, "none<sup>p1165</sup>" will be added back with a different meaning.

- 9. If *image* is an <u>img<sup>p343</sup></u> element or a <u>Blob</u> object, let *val* be the value of the **colorSpaceConversion** member of *options*, and then run these substeps:
  - 1. If *val* is "default", the color space conversion behavior is implementation-specific, and should be chosen according to the default color space that the implementation uses for drawing images onto the canvas.
  - 2. If *val* is "none", *output* must be decoded without performing any color space conversions. This means that the image decoding algorithm must ignore color profile metadata embedded in the source data as well as the display device color profile.

Note

- 10. Let val be the value of premultiplyAlpha member of options, and then run these substeps:
  - 1. If *val* is "default", the alpha premultiplication behavior is implementation-specific, and should be chosen according to implementation deems optimal for drawing images onto the canvas.
  - 2. If *val* is "**premultiply**", the *output* that is not premultiplied by alpha must have its color components <u>multiplied by</u> alpha<sup>p744</sup> and that is premultiplied by alpha must be left untouched.
  - If val is "none", the output that is not premultiplied by alpha must be left untouched and that is premultiplied by alpha must have its color components divided by alpha<sup>p744</sup>.
- 11. Return output.

The close() method steps are:

- 1. Set this's [[Detached]]<sup>p117</sup> internal slot value to true.
- 2. Unset this's bitmap data<sup>p1162</sup>.

### The width getter steps are:

- 1. If this's [[Detached]]<sup>p117</sup> internal slot's value is true, then return 0.
- 2. Return this's width, in CSS pixels.

#### The **height** getter steps are:

- 1. If this's [[Detached]]<sup>p117</sup> internal slot's value is true, then return 0.
- 2. Return this's height, in CSS pixels.

The <u>ResizeQuality<sup>p1161</sup></u> enumeration is used to express a preference for the interpolation quality to use when scaling images.

The "**pixelated**" value indicates a preference to scale the image that maximizes the appearance. Scaling algorithms that "smooth" colors are acceptable, such as bilinear interpolation.

The "Low" value indicates a preference for a low level of image interpolation quality. Low-quality image interpolation may be more computationally efficient than higher settings.

The "medium" value indicates a preference for a medium level of image interpolation quality.

The "high" value indicates a preference for a high level of image interpolation quality. High-quality image interpolation may be more computationally expensive than lower settings.

### Note

Bilinear scaling is an example of a relatively fast, lower-quality image-smoothing algorithm. Bicubic or Lanczos scaling are examples of image-scaling algorithms that produce higher-quality output. This specification does not mandate that specific interpolation algorithms be used unless the value is "pixelated<sup>p1166</sup>".

#### Example

Using this API, a sprite sheet can be precut and prepared:

```
var sprites = {};
function loadMySprites() {
  var image = new Image();
  image.src = 'mysprites.png';
  var resolver;
  var promise = new Promise(function (arg) { resolver = arg });
  image.onload = function () {
    resolver(Promise.all([
        createImageBitmap(image, 0, 0, 40, 40).then(function (image) { sprites.person = image }),
        createImageBitmap(image, 40, 0, 40, 40).then(function (image) { sprites.grass = image }),
        createImageBitmap(image, 80, 0, 40, 40).then(function (image) { sprites.tree = image }),
        createImageBitmap(image, 0, 40, 40, 40).then(function (image) { sprites.tree = image }),
        createImageBitmap(image, 0, 40, 40, 40).then(function (image) { sprites.tree = image }),
        createImageBitmap(image, 0, 40, 40, 40).then(function (image) { sprites.tree = image }),
        createImageBitmap(image, 0, 40, 40, 40).then(function (image) { sprites.tree = image }),
```

# 8.11 Animation frames $S^{p11}$

Some objects include the <u>AnimationFrameProvider<sup>p1167</sup></u> interface mixin.

# LDL callback FrameRequestCallback = undefined (DOMHighResTimeStamp time);

interface mixin AnimationFrameProvider {

unsigned long requestAnimationFrame(FrameRequestCallback callback); undefined cancelAnimationFrame(unsigned long handle); };

Window includes AnimationFrameProvider; DedicatedWorkerGlobalScope includes AnimationFrameProvider;

Each AnimationFrameProvider<sup>p1167</sup> object also has a **target object** that stores the provider's internal state. It is defined as follows:

#### If the <u>AnimationFrameProvider<sup>p1167</sup></u> is a <u>Window<sup>p913</sup></u>

The Window<sup>p913</sup>'s associated Document<sup>p915</sup>

### If the <u>AnimationFrameProvider</u><sup>p1167</sup> is a <u>DedicatedWorkerGlobalScope</u><sup>p1210</sup>

The DedicatedWorkerGlobalScope<sup>p1210</sup>

Each <u>target object<sup>p1167</sup></u> has a **map of animation frame callbacks**, which is an <u>ordered map</u> that must be initially empty, and an **animation frame callback identifier**, which is a number that must initially be zero.

An <u>AnimationFrameProvider</u><sup>p1167</sup> provider is considered **supported** if any of the following are true:

- provider is a <u>Window</u><sup>p913</sup>.
- provider's <u>owner set<sup>p1208</sup></u> contains a <u>Document<sup>p128</sup></u> object.
- Any of the <u>DedicatedWorkerGlobalScope<sup>p1210</sup></u> objects in provider's <u>owner set<sup>p1208</sup></u> are <u>supported<sup>p1167</sup></u>.

The requestAnimationFrame(callback) method steps are:

- 1. If this is not supported<sup>p1167</sup>, then throw a "NotSupportedError" DOMException.
- 2. Let *target* be this's target object<sup>p1167</sup>.
- 3. Increment *target*'s <u>animation frame callback identifier</u><sup>p1167</sup> by one, and let *handle* be the result.
- 4. Let *callbacks* be *target*'s map of animation frame callbacks<sup>p1167</sup>.



- 5. <u>Set</u> callbacks[handle] to callback.
- 6. Return handle.

The **cancelAnimationFrame**(*handle*) method steps are:

- 1. If this is not supported<sup>p1167</sup>, then throw a "NotSupportedError" DOMException.
- 2. Let callbacks be this's target object<sup>p1167</sup>'s map of animation frame callbacks<sup>p1167</sup>.
- 3. <u>Remove</u> callbacks[handle].

To **run the animation frame callbacks** for a target object<sup>p1167</sup> target with a timestamp now:

- 1. Let *callbacks* be *target*'s map of animation frame callbacks<sup>p1167</sup>.
- 2. Let *callbackHandles* be the result of <u>getting the keys</u> of *callbacks*.
- 3. For each handle in callbackHandles, if handle exists in callbacks:
  - 1. Let callback be callbacks[handle].
  - 2. <u>Remove</u> callbacks[handle].
  - 3. Invoke callback, passing now as the only argument, and if an exception is thrown, report the exception<sup>p1086</sup>.

### Example

Inside workers, <u>requestAnimationFrame()<sup>p1167</sup></u> can be used together with an <u>OffscreenCanvas<sup>p736</sup></u> transferred from a <u>canvas<sup>p671</sup></u> element. First, in the document, transfer control to the worker:

```
const offscreenCanvas = document.getElementById("c").transferControlToOffscreen();
worker.postMessage(offscreenCanvas, [offscreenCanvas]);
```

Then, in the worker, the following code will draw a rectangle moving from left to right:

```
let ctx, pos = 0;
function draw(dt) {
    ctx.clearRect(0, 0, 100, 100);
    ctx.fillRect(pos, 0, 10, 10);
    pos += 10 * dt;
    requestAnimationFrame(draw);
}
self.onmessage = function(ev) {
    const transferredCanvas = ev.data;
    ctx = transferredCanvas.getContext("2d");
    draw();
};
```

# 9 Communication §<sup>p11</sup>

## Note

The WebSocket interface used to be defined here. It is now defined in WebSockets. [WEBSOCKETS]<sup>p1463</sup>

# 9.1 The MessageEvent<sup>p1169</sup> interface §<sup>p11</sup>

MDN

Messages in server-sent events<sup>p1170</sup>, cross-document messaging<sup>p1179</sup>, channel messaging<sup>p1182</sup>, broadcast channels<sup>p1188</sup>, and *WebSockets* use the MessageEvent<sup>p1169</sup> interface for their message<sup>p1451</sup> events: [WEBSOCKETS]<sup>p1463</sup>

```
ÍDL
    [Exposed=(Window,Worker,AudioWorklet)]
     interface MessageEvent : Event {
      constructor(DOMString type, optional MessageEventInit eventInitDict = {});
      readonly attribute any data;
      readonly attribute USVString origin;
      readonly attribute DOMString lastEventId;
      readonly attribute MessageEventSource? source;
      readonly attribute FrozenArray<<u>MessagePort</u>> ports;
      undefined initMessageEvent(DOMString type, optional boolean bubbles = false, optional boolean
     cancelable = false, optional any data = null, optional USVString origin = "", optional DOMString
     lastEventId = "", optional <u>MessageEventSource</u>? source = null, optional sequence<<u>MessagePort</u>> ports =
    []);
    };
    dictionary MessageEventInit : EventInit {
      any data = null;
      USVString origin = "";
      DOMString lastEventId = "";
      MessageEventSource? source = null;
      sequence<<u>MessagePort</u>> ports = [];
    };
     typedef (WindowProxy or MessagePort or ServiceWorker) MessageEventSource;
```

#### For web developers (non-normative)

## event.data<sup>p1169</sup>

Returns the data of the message.

# event.origin<sup>p1170</sup>

Returns the origin of the message, for server-sent events<sup>p1170</sup> and cross-document messaging<sup>p1179</sup>.

# event.lastEventId<sup>p1170</sup>

Returns the last event ID string<sup>p1171</sup>, for server-sent events<sup>p1170</sup>.

### event.source<sup>p1170</sup>

Returns the <u>WindowProxy</u><sup>p925</sup> of the source window, for <u>cross-document messaging</u><sup>p1179</sup>, and the <u>MessagePort</u><sup>p1185</sup> being attached, in the <u>connect</u><sup>p1451</sup> event fired at <u>SharedWorkerGlobalScope</u><sup>p1210</sup> objects.

### event.ports<sup>p1170</sup>

Returns the MessagePort<sup>p1185</sup> array sent with the message, for cross-document messaging<sup>p1179</sup> and channel messaging<sup>p1182</sup>.

The data attribute must return the value it was initialized to. It represents the message being sent.

The **origin** attribute must return the value it was initialized to. It represents, in <u>server-sent events<sup>p1170</sup></u> and <u>cross-document</u> messaging<sup>p1179</sup>, the <u>origin</u> of the document that sent the message (typically the scheme, hostname, and port of the document, but not its path or <u>fragment</u>).

The **lastEventId** attribute must return the value it was initialized to. It represents, in <u>server-sent events</u><sup>p1170</sup></sup>, the <u>last event ID</u> string <sup><math>p1171</sup> of the event source.</sup>

The **source** attribute must return the value it was initialized to. It represents, in <u>cross-document messaging<sup>p1179</sup></u>, the <u>WindowProxy<sup>p925</sup></u> of the <u>browsing context<sup>p987</sup></u> of the <u>Window<sup>p913</sup></u> object from which the message came; and in the <u>connect<sup>p1451</sup></u> events used by <u>shared</u> workers<sup>p1210</sup>, the newly connecting <u>MessagePort<sup>p1185</sup></u>.

The **ports** attribute must return the value it was initialized to. It represents, in <u>cross-document messaging <sup>p1179</sup></u> and <u>channel</u> messaging <sup>p1182</sup>, the <u>MessagePort <sup>p1185</sup></u> array being sent.

The **initMessageEvent**(*type*, *bubbles*, *cancelable*, *data*, *origin*, *lastEventId*, *source*, *ports*) method must initialize the event in a manner analogous to the similarly-named <u>initEvent()</u> method. [DOM]<sup>p1458</sup>

### Note

Various APIs (e.g., WebSocket, EventSource<sup>p1171</sup>) use the MessageEvent<sup>p1169</sup> interface for their message<sup>p1451</sup> event without using the MessagePort<sup>p1185</sup> API.

# 9.2 Server-sent events §p11

### 9.2.1 Introduction §p11

This section is non-normative.

To enable servers to push data to web pages over HTTP or using dedicated server-push protocols, this specification introduces the EventSource<sup>p171</sup> interface.

Using this API consists of creating an EventSource<sup>p1171</sup> object and registering an event listener.

```
var source = new EventSource('updates.cgi');
source.onmessage = function (event) {
    alert(event.data);
};
```

On the server-side, the script ("updates.cgi" in this case) sends messages in the following form, with the <u>text/event-stream</u><sup>p1429</sup> MIME type:

```
data: This is the first message.
data: This is the second message, it
data: has two lines.
data: This is the third message.
```

Authors can separate events by using different event types. Here is a stream that has two event types, "add" and "remove":

event: add data: 73857293 event: remove data: 2153

event: add

1170

The script to handle such a stream would look like this (where addHandler and removeHandler are functions that take one argument, the event):

```
var source = new EventSource('updates.cgi');
source.addEventListener('add', addHandler, false);
source.addEventListener('remove', removeHandler, false);
```

The default event type is "message".

Event streams are always decoded as UTF-8. There is no way to specify another character encoding.

Event stream requests can be redirected using HTTP 301 and 307 redirects as with normal HTTP requests. Clients will reconnect if the connection is closed; a client can be told to stop reconnecting using the HTTP 204 No Content response code.

Using this API rather than emulating it using XMLHttpRequest or an <u>iframe<sup>p387</sup></u> allows the user agent to make better use of network resources in cases where the user agent implementer and the network operator are able to coordinate in advance. Amongst other benefits, this can result in significant savings in battery life on portable devices. This is discussed further in the section below on connectionless push<sup>p1177</sup>.

# 9.2.2 The EventSource<sup>p1171</sup> interface §<sup>p11</sup>

```
( IDL
     [Exposed=(Window,Worker)]
     interface EventSource : EventTarget {
       constructor(USVString url, optional EventSourceInit eventSourceInitDict = {});
       readonly attribute USVString url;
       readonly attribute boolean withCredentials;
      // ready state
      const unsigned short <u>CONNECTING</u> = 0;
       const unsigned short OPEN = 1;
      const unsigned short <u>CLOSED</u> = 2;
       readonly attribute unsigned short readyState;
      // networking
      attribute EventHandler onopen;
      attribute EventHandler onmessage;
      attribute EventHandler onerror;
      undefined close();
    };
    dictionary EventSourceInit {
      boolean withCredentials = false;
    };
```

Each EventSource<sup>p1171</sup> object has the following associated with it:

- A url (a URL record). Set during construction.
- A request. This must initially be null.
- A reconnection time, in milliseconds. This must initially be an implementation-defined value, probably in the region of a few seconds.
- A last event ID string. This must initially be the empty string.

Apart from <u>url<sup>p1171</sup></u> these are not currently exposed on the <u>EventSource<sup>p1171</sup></u> object.

## For web developers (non-normative)

# source = new EventSource<sup>p1172</sup>( url [, { withCredentials<sup>p1171</sup>: true } ])

Creates a new <u>EventSource<sup>p1171</sup></u> object.

*url* is a string giving the URL that will provide the event stream.

Setting withCredentials p1171 to true will set the credentials mode for connection requests to url to "include".

### source.close<sup>p1173</sup>()

Aborts any instances of the <u>fetch</u> algorithm started for this <u>EventSource<sup>p1171</sup></u> object, and sets the <u>readyState<sup>p1173</sup></u> attribute to <u>CLOSED<sup>p1173</sup></u>.

# source.url<sup>p1173</sup>

Returns the <u>URL providing the event stream</u><sup>p1171</sup>.

## source.withCredentials<sup>p1173</sup>

Returns true if the <u>credentials mode</u> for connection requests to the <u>URL providing the event stream<sup>p1171</sup></u> is set to "include", and false otherwise.

# source.readyState<sup>p1173</sup>

Returns the state of this **EventSource**<sup>p1171</sup> object's connection. It can have the values described below.

The **EventSource**(*url*, *eventSourceInitDict*) constructor, when invoked, must run these steps:

- 1. Let *ev* be a new EventSource<sup>p1171</sup> object.
- 2. Let settings be ev's relevant settings object<sup>p1071</sup>.
- 3. Let *urlRecord* be the result of <u>encoding-parsing a URL<sup>p96</sup></u> given *url*, relative to *settings*.
- 4. If *urlRecord* is failure, then throw a <u>"SyntaxError" DOMException</u>.
- 5. Set ev's  $url^{p1171}$  to urlRecord.
- 6. Let *corsAttributeState* be <u>Anonymous</u><sup>p98</sup>.
- If the value of eventSourceInitDict's withCredentials<sup>p1171</sup> member is true, then set corsAttributeState to Use Credentials<sup>p98</sup> and set ev's withCredentials<sup>p1173</sup> attribute to true.
- 8. Let *request* be the result of <u>creating a potential-CORS request<sup>p97</sup></u> given *urlRecord*, the empty string, and *corsAttributeState*.
- 9. Set *request*'s <u>client</u> to *settings*.
- 10. User agents may set (`Accept`, `text/event-stream<sup>p1429</sup>`) in request's header list.
- 11. Set request's cache mode to "no-store".
- 12. Set request's initiator type to "other".
- 13. Set *ev*'s <u>request</u><sup>p1171</sup> to *request*.
- 14. Let *processEventSourceEndOfBody* given <u>response</u> *res* be the following step: if *res* is not a <u>network error</u>, then <u>reestablish</u> the connection<sup>p1173</sup>.
- 15. Fetch request, with *processResponseEndOfBody* set to *processEventSourceEndOfBody* and *processResponse* set to the following steps given response res:
  - 1. If res is an <u>aborted network error</u>, then <u>fail the connection p1174</u>.
  - Otherwise, if *res* is a <u>network error</u>, then <u>reestablish the connection <sup>p1173</sup></u>, unless the user agent knows that to be futile, in which case the user agent may <u>fail the connection <sup>p1174</sup></u>.
  - Otherwise, if res's status is not 200, or if res's <u>Content-Type<sup>p97</sup></u> is not <u>text/event-stream<sup>p1429</sup></u>, then fail the connection<sup>p1174</sup>.
  - 4. Otherwise, announce the connection <sup>p1173</sup> and interpret <sup>p1175</sup> res's body line by line.
- 16. Return ev.

The **url** attribute's getter must return the <u>serialization</u> of this <u>EventSource<sup>p1171</sup></u> object's <u>url<sup>p1171</sup></u>.

The **withCredentials** attribute must return the value to which it was last initialized. When the object is created, it must be initialized to false.

The **readyState** attribute represents the state of the connection. It can have the following values:

#### **CONNECTING** (numeric value 0)

The connection has not yet been established, or it was closed and the user agent is reconnecting.

#### **OPEN** (numeric value 1)

The user agent has an open connection and is dispatching events as it receives them.

#### **CLOSED** (numeric value 2)

The connection is not open, and the user agent is not trying to reconnect. Either there was a fatal error or the <u>close()</u><sup>p1173</sup> method was invoked.

When the object is created its  $readyState^{p1173}$  must be set to <u>CONNECTING<sup>p1173</sup></u> (0). The rules given below for handling the connection define when the value changes.

The **close()** method must abort any instances of the <u>fetch</u> algorithm started for this <u>EventSource<sup>p1171</sup></u> object, and must set the <u>readyState<sup>p1173</sup></u> attribute to <u>CLOSED<sup>p1173</sup></u>.

The following are the <u>event handlers<sup>p1117</sup></u> (and their corresponding <u>event handler event types<sup>p1120</sup></u>) that must be supported, as <u>event handler IDL attributes<sup>p1118</sup></u>, by all objects implementing the <u>EventSource<sup>p1171</sup></u> interface:

Event handler <sup>p1117</sup>	Event handler event type <sup>p1120</sup>
onopen	open <sup>p1452</sup>
onmessage	message <sup>p1451</sup>
onerror	error <sup>p1451</sup>

# 9.2.3 Processing model $S^{p11}$

When a user agent is to **announce the connection**, the user agent must <u>queue a task<sup>p1106</sup></u> which, if the <u>readyState<sup>p1173</sup></u> attribute is set to a value other than <u>CLOSED<sup>p1173</sup></u>, sets the <u>readyState<sup>p1173</sup></u> attribute to <u>OPEN<sup>p1173</sup></u> and <u>fires an event</u> named <u>open<sup>p1452</sup></u> at the <u>EventSource<sup>p1171</sup></u> object.

When a user agent is to **reestablish the connection**, the user agent must run the following steps. These steps are run in parallel<sup>p43</sup>, not as part of a task<sup>p1105</sup>. (The tasks that it queues, of course, are run like normal tasks and not themselves in parallel<sup>p43</sup>.)

- 1. <u>Queue a task<sup>p1106</sup></u> to run the following steps:
  - 1. If the <u>readyState<sup>p1173</sup></u> attribute is set to <u>CLOSED<sup>p1173</sup></u>, abort the task.
  - 2. Set the <u>readyState<sup>p1173</sup></u> attribute to <u>CONNECTING<sup>p1173</sup></u>.
  - 3. Fire an event named error<sup>p1451</sup> at the EventSource<sup>p1171</sup> object.
- 2. Wait a delay equal to the reconnection time of the event source.
- 3. Optionally, wait some more. In particular, if the previous attempt failed, then user agents might introduce an exponential backoff delay to avoid overloading a potentially already overloaded server. Alternatively, if the operating system has reported that there is no network connectivity, user agents might wait for the operating system to announce that the network connection has returned before retrying.
- 4. Wait until the aforementioned task has run, if it has not yet run.
- 5. Queue a task  $^{p1106}$  to run the following steps:
  - 1. If the EventSource<sup>p1171</sup> object's readyState<sup>p1173</sup> attribute is not set to CONNECTING<sup>p1173</sup>, then return.
  - Let request be the EventSource<sup>p1171</sup> object's request<sup>p1171</sup>.
  - 3. If the EventSource<sup>p1171</sup> object's last event ID string<sup>p1171</sup> is not the empty string, then:

- 1. Let *lastEventIDValue* be the EventSource<sup>p1171</sup> object's last event ID string<sup>p1171</sup>, encoded as UTF-8.
- 2. <u>Set</u> (`<u>Last-Event-ID</u><sup>p1174</sup>`, *lastEventIDValue*) in *request*'s <u>header list</u>.
- 4. Fetch request and process the response obtained in this fashion, if any, as described earlier in this section.

When a user agent is to **fail the connection**, the user agent must <u>queue a task<sup>p1106</sup></u> which, if the <u>readyState<sup>p1173</sup></u> attribute is set to a value other than <u>CLOSED<sup>p1173</sup></u>, sets the <u>readyState<sup>p1173</sup></u> attribute to <u>CLOSED<sup>p1173</sup></u> and <u>fires an event</u> named <u>error<sup>p1451</sup></u> at the <u>EventSource<sup>p1171</sup></u> object. **Once the user agent has <u>failed the connection</u><sup>p1174</sup>, it does** *not* **attempt to reconnect.** 

The <u>task source<sup>p1105</sup></u> for any <u>tasks<sup>p1105</sup></u> that are <u>queued<sup>p1106</sup></u> by <u>EventSource<sup>p1171</sup></u> objects is the **remote event task source**.

### 9.2.4 The `Last-Event-ID<sup>p1174</sup>` header §<sup>p11</sup>

The Last-Event-ID` HTTP request header reports an EventSource<sup>p1171</sup> object's last event ID string<sup>p1171</sup> to the server when the user agent is to reestablish the connection<sup>p1173</sup>.

See <u>whatwg/html issue #7363</u> to define the value space better. It is essentially any UTF-8 encoded string, that does not contain U+0000 NULL, U+000A LF, or U+000D CR.

### 9.2.5 Parsing an event stream §p11

This event stream format's <u>MIME type</u> is <u>text/event-stream</u><sup>p1429</sup>.

The event stream format is as described by the stream production of the following ABNF, the character set for which is Unicode. [ABNF]<sup>21455</sup>

```
stream
             = [ bom ] *event
             = *( comment / field ) end-of-line
event
             = colon *any-char end-of-line
comment
             = 1*name-char [ colon [ space ] *any-char ] end-of-line
field
end-of-line = ( cr lf / cr / lf )
; characters
lf
             = %x000A ; U+000A LINE FEED (LF)
             = %x000D ; U+000D CARRIAGE RETURN (CR)
cr
             = %x0020 ; U+0020 SPACE
space
             = %x003A ; U+003A COLON (:)
colon
             = %xFEFF ; U+FEFF BYTE ORDER MARK
bom
             = %x0000-0009 / %x000B-000C / %x000E-0039 / %x003B-10FFFF
name-char
                ; a scalar value other than U+000A LINE FEED (LF), U+000D CARRIAGE RETURN (CR), or
U+003A COLON (:)
any-char
              = %x0000-0009 / %x000B-000C / %x000E-10FFFF
                ; a scalar value other than U+000A LINE FEED (LF) or U+000D CARRIAGE RETURN (CR)
```

Event streams in this format must always be encoded as UTF-8. [ENCODING]<sup>p1458</sup>

Lines must be separated by either a U+000D CARRIAGE RETURN U+000A LINE FEED (CRLF) character pair, a single U+000A LINE FEED (LF) character, or a single U+000D CARRIAGE RETURN (CR) character.

Since connections established to remote servers for such resources are expected to be long-lived, UAs should ensure that appropriate buffering is used. In particular, while line buffering with lines are defined to end with a single U+000A LINE FEED (LF) character is safe, block buffering or line buffering with different expected line endings can cause delays in event dispatch.

### 9.2.6 Interpreting an event stream Spil

Streams must be decoded using the UTF-8 decode algorithm.

## Note

The UTF-8 decode algorithm strips one leading UTF-8 Byte Order Mark (BOM), if any.

The stream must then be parsed by reading everything line by line, with a U+000D CARRIAGE RETURN U+000A LINE FEED (CRLF) character pair, a single U+000A LINE FEED (LF) character not preceded by a U+000D CARRIAGE RETURN (CR) character, and a single U+000D CARRIAGE RETURN (CR) character not followed by a U+000A LINE FEED (LF) character being the ways in which a line can end.

When a stream is parsed, a *data* buffer, an *event type* buffer, and a *last event ID* buffer must be associated with it. They must be initialized to the empty string.

Lines must be processed, in the order they are received, as follows:

#### → If the line is empty (a blank line)

Dispatch the event<sup>p1175</sup>, as defined below.

↔ If the line starts with a U+003A COLON character (:)

Ignore the line.

### ↔ If the line contains a U+003A COLON character (:)

Collect the characters on the line before the first U+003A COLON character (:), and let field be that string.

Collect the characters on the line after the first U+003A COLON character (:), and let *value* be that string. If *value* starts with a U+0020 SPACE character, remove it from *value*.

Process the field <sup>p1175</sup> using the steps described below, using *field* as the field name and *value* as the field value.

### → Otherwise, the string is not empty but does not contain a U+003A COLON character (:)

Process the field <sup>p1175</sup> using the steps described below, using the whole line as the field name, and the empty string as the field value.

Once the end of the file is reached, any pending data must be discarded. (If the file ends in the middle of an event, before the final empty line, the incomplete event is not dispatched.)

The steps to **process the field** given a field name and a field value depend on the field name, as given in the following list. Field names must be compared literally, with no case folding performed.

#### → If the field name is "event"

Set the event type buffer to field value.

### → If the field name is "data"

Append the field value to the data buffer, then append a single U+000A LINE FEED (LF) character to the data buffer.

#### → If the field name is "id"

If the field value does not contain U+0000 NULL, then set the last event ID buffer to the field value. Otherwise, ignore the field.

### → If the field name is "retry"

If the field value consists of only <u>ASCII digits</u>, then interpret the field value as an integer in base ten, and set the event stream's <u>reconnection time plini</u> to that integer. Otherwise, ignore the field.

#### → Otherwise

The field is ignored.

When the user agent is required to **dispatch the event**, the user agent must process the *data* buffer, the *event type* buffer, and the *last event ID* buffer using steps appropriate for the user agent.

For web browsers, the appropriate steps to <u>dispatch the event<sup>p1175</sup></u> are as follows:

1. Set the last event ID string<sup>p1171</sup> of the event source to the value of the *last event ID* buffer. The buffer does not get reset, so

the last event ID string<sup>p1171</sup> of the event source remains set to this value until the next time it is set by the server.

- 2. If the data buffer is an empty string, set the data buffer and the event type buffer to the empty string and return.
- 3. If the data buffer's last character is a U+000A LINE FEED (LF) character, then remove the last character from the data buffer.
- Let event be the result of creating an event using MessageEvent<sup>p1169</sup>, in the relevant realm<sup>p1071</sup> of the EventSource<sup>p1171</sup> object.
- 5. Initialize event's type attribute to "message<sup>p1451</sup>", its data<sup>p1169</sup> attribute to data, its origin<sup>p1170</sup> attribute to the serialization<sup>p890</sup> of the origin of the event stream's final URL (i.e., the URL after redirects), and its lastEventId<sup>p1170</sup> attribute to the last event ID string<sup>p1171</sup> of the event source.
- 6. If the *event type* buffer has a value other than the empty string, change the <u>type</u> of the newly created event to equal the value of the *event type* buffer.
- 7. Set the *data* buffer and the *event type* buffer to the empty string.
- Queue a task<sup>p1106</sup> which, if the <u>readyState<sup>p1173</sup></u> attribute is set to a value other than <u>CLOSED<sup>p1173</sup></u>, <u>dispatches</u> the newly created event at the <u>EventSource<sup>p1171</sup></u> object.

### Note

If an event doesn't have an "id" field, but an earlier event did set the event source's <u>last event ID string</u><sup>p1171</sup>, then the event's <u>lastEventId</u><sup>p1170</sup> field will be set to the value of whatever the last seen "id" field was.

For other user agents, the appropriate steps to <u>dispatch the event<sup>p1175</sup></u> are implementation dependent, but at a minimum they must set the *data* and *event type* buffers to the empty string before returning.

#### Example

The following event stream, once followed by a blank line:

data: YHOO data: +2 data: 10

...would cause an event  $\underline{message^{p1451}}$  with the interface  $\underline{MessageEvent^{p1169}}$  to be dispatched on the  $\underline{EventSource^{p1171}}$  object. The event's  $\underline{data^{p1169}}$  attribute would contain the string "YH00\n+2\n10" (where "\n" represents a newline).

This could be used as follows:

```
var stocks = new EventSource("https://stocks.example.com/ticker.php");
stocks.onmessage = function (event) {
  var data = event.data.split('\n');
  updateStocks(data[0], data[1], data[2]);
};
```

...where updateStocks() is a function defined as:

```
function updateStocks(symbol, delta, value) { ... }
```

...or some such.

#### Example

The following stream contains four blocks. The first block has just a comment, and will fire nothing. The second block has two fields with names "data" and "id" respectively; an event will be fired for this block, with the data "first event", and will then set the last event ID to "1" so that if the connection died between this block and the next, the server would be sent a `Last-Event-ID<sup>p1174</sup>` header with the value `1`. The third block fires an event with data "second event", and also has an "id" field, this time with no value, which resets the last event ID to the empty string (meaning no `Last-Event-ID<sup>p1174</sup>` header will now be sent in the event of a reconnection being attempted). Finally, the last block just fires an event with the data " third event" (with a single leading space character). Note that the last still has to end with a blank line, the end of the stream is not enough to trigger the dispatch of the last event.

: test stream data: first event id: 1 data:second event id data: third event

#### Example

The following stream fires two events:

data data data

data:

The first block fires events with the data set to the empty string, as would the last block if it was followed by a blank line. The middle block fires an event with the data set to a single newline character. The last block is discarded because it is not followed by a blank line.

### Example

The following stream fires two identical events:

data:test

data: test

This is because the space after the colon is ignored if present.

# 9.2.7 Authoring notes §p11

Legacy proxy servers are known to, in certain cases, drop HTTP connections after a short timeout. To protect against such proxy servers, authors can include a comment line (one starting with a ':' character) every 15 seconds or so.

Authors wishing to relate event source connections to each other or to specific documents previously served might find that relying on IP addresses doesn't work, as individual clients can have multiple IP addresses (due to having multiple proxy servers) and individual IP addresses can have multiple clients (due to sharing a proxy server). It is better to include a unique identifier in the document when it is served and then pass that identifier as part of the URL when the connection is established.

Authors are also cautioned that HTTP chunking can have unexpected negative effects on the reliability of this protocol, in particular if the chunking is done by a different layer unaware of the timing requirements. If this is a problem, chunking can be disabled for serving event streams.

Clients that support HTTP's per-server connection limitation might run into trouble when opening multiple pages from a site if each page has an <u>EventSource<sup>p1171</sup></u> to the same domain. Authors can avoid this using the relatively complex mechanism of using unique domain names per connection, or by allowing the user to enable or disable the <u>EventSource<sup>p1171</sup></u> functionality on a per-page basis, or by sharing a single <u>EventSource<sup>p1171</sup></u> object using a <u>shared worker<sup>p1210</sup></u>.

### 9.2.8 Connectionless push and other features §p11

User agents running in controlled environments, e.g. browsers on mobile handsets tied to specific carriers, may offload the management of the connection to a proxy on the network. In such a situation, the user agent for the purposes of conformance is

#### Example

For example, a browser on a mobile device, after having established a connection, might detect that it is on a supporting network and request that a proxy server on the network take over the management of the connection. The timeline for such a situation might be as follows:

- Browser connects to a remote HTTP server and requests the resource specified by the author in the EventSource<sup>p1172</sup> constructor.
- 2. The server sends occasional messages.
- 3. In between two messages, the browser detects that it is idle except for the network activity involved in keeping the TCP connection alive, and decides to switch to sleep mode to save power.
- 4. The browser disconnects from the server.
- 5. The browser contacts a service on the network, and requests that the service, a "push proxy", maintain the connection instead.
- The "push proxy" service contacts the remote HTTP server and requests the resource specified by the author in the <u>EventSource<sup>p1172</sup></u> constructor (possibly including a `<u>Last-Event-ID<sup>p1174</sup></u>` HTTP header, etc.).
- 7. The browser allows the mobile device to go to sleep.
- 8. The server sends another message.
- 9. The "push proxy" service uses a technology such as OMA push to convey the event to the mobile device, which wakes only enough to process the event and then returns to sleep.

This can reduce the total data usage, and can therefore result in considerable power savings.

As well as implementing the existing API and  $\frac{\text{text/event-stream}^{p1429}}{\text{text/event}}$  wire format as defined by this specification and in more distributed ways as described above, formats of event framing defined by <u>other applicable specifications</u><sup>p71</sup> may be supported. This specification does not define how they are to be parsed or processed.

# 9.2.9 Garbage collection $\S^{p11}$

While an EventSource<sup>p1171</sup> object's readyState<sup>p1173</sup> is <u>CONNECTING<sup>p1173</sup></u>, and the object has one or more event listeners registered for <u>open<sup>p1452</sup></u>, <u>message<sup>p1451</sup></u> or <u>error<sup>p1451</sup></u> events, there must be a strong reference from the <u>Window<sup>p913</sup></u> or <u>WorkerGlobalScope<sup>p1208</sup></u> object that the <u>EventSource<sup>p1171</sup></u> object's constructor was invoked from to the <u>EventSource<sup>p1171</sup></u> object itself.

While an EventSource<sup>p1171</sup> object's readyState<sup>p1173</sup> is <u>OPEN<sup>p1173</sup></u>, and the object has one or more event listeners registered for message<sup>p1451</sup> or error<sup>p1451</sup> events, there must be a strong reference from the <u>Window<sup>p913</sup></u> or <u>WorkerGlobalScope<sup>p1208</sup></u> object that the <u>EventSource<sup>p1171</sup></u> object's constructor was invoked from to the <u>EventSource<sup>p1171</sup></u> object itself.

While there is a task queued by an EventSource<sup>p1171</sup> object on the <u>remote event task source<sup>p1174</sup></u>, there must be a strong reference from the <u>Window<sup>p913</sup></u> or <u>WorkerGlobalScope<sup>p1208</sup></u> object that the <u>EventSource<sup>p1171</sup></u> object's constructor was invoked from to that <u>EventSource<sup>p1171</sup></u> object.

If a user agent is to **forcibly close** an EventSource<sup>p1171</sup> object (this happens when a Document<sup>p128</sup> object goes away permanently), the user agent must abort any instances of the <u>fetch</u> algorithm started for this EventSource<sup>p1171</sup> object, and must set the <u>readyState<sup>p1173</sup></u> attribute to <u>CLOSED<sup>p1173</sup></u>.

If an EventSource<sup>p1171</sup> object is garbage collected while its connection is still open, the user agent must abort any instance of the <u>fetch</u> algorithm opened by this <u>EventSource<sup>p1171</sup></u>.

### 9.2.10 Implementation advice §p11

This section is non-normative.

User agents are strongly urged to provide detailed diagnostic information about <u>EventSource<sup>p1171</sup></u> objects and their related network connections in their development consoles, to aid authors in debugging code using this API.

For example, a user agent could have a panel displaying all the <u>EventSource<sup>p1171</sup></u> objects a page has created, each listing the constructor's arguments, whether there was a network error, what the CORS status of the connection is and what headers were sent by the client and received from the server to lead to that status, the messages that were received and how they were parsed, and so forth.

Implementations are especially encouraged to report detailed information to their development consoles whenever an <u>error<sup>p1451</sup></u> event is fired, since little to no information can be made available in the events themselves.

# 9.3 Cross-document messaging §p11

✓ MDN

Web browsers, for security and privacy reasons, prevent documents in different domains from affecting each other; that is, cross-site scripting is disallowed.

While this is an important security feature, it prevents pages from different domains from communicating even when those pages are not hostile. This section introduces a messaging system that allows documents to communicate with each other regardless of their source domain, in a way designed to not enable cross-site scripting attacks.

### Note

The postMessage()<sup>p1181</sup> API can be used as a tracking vector.

### 9.3.1 Introduction §pl1

This section is non-normative.

### Example

For example, if document A contains an <u>iframe<sup>p387</sup></u> element that contains document B, and script in document A calls <u>postMessage()<sup>p1181</sup></u> on the <u>Window<sup>p913</sup></u> object of document B, then a message event will be fired on that object, marked as originating from the <u>Window<sup>p913</sup></u> of document A. The script in document A might look like:

```
var o = document.getElementsByTagName('iframe')[0];
o.contentWindow.postMessage('Hello world', 'https://b.example.org/');
```

To register an event handler for incoming events, the script would use addEventListener() (or similar mechanisms). For example, the script in document B might look like:

```
window.addEventListener('message', receiver, false);
function receiver(e) {
    if (e.origin == 'https://example.com') {
        if (e.data == 'Hello world') {
            e.source.postMessage('Hello', e.origin);
        } else {
            alert(e.data);
        }
    }
}
```

This script first checks the domain is the expected domain, and then looks at the message, which it either displays to the user, or responds to by sending a message back to the document which sent the message in the first place.

#### **∆Warning**!

#### Use of this API requires extra care to protect users from hostile entities abusing a site for their own purposes.

Authors should check the <u>origin<sup>p1170</sup></u> attribute to ensure that messages are only accepted from domains that they expect to receive messages from. Otherwise, bugs in the author's message handling code could be exploited by hostile sites.

Furthermore, even after checking the <u>origin<sup>p170</sup></u> attribute, authors should also check that the data in question is of the expected format. Otherwise, if the source of the event has been attacked using a cross-site scripting flaw, further unchecked processing of information sent using the <u>postMessage()</u><sup>p1181</sup> method could result in the attack being propagated into the receiver.

Authors should not use the wildcard keyword (\*) in the *targetOrigin* argument in messages that contain any confidential information, as otherwise there is no way to guarantee that the message is only delivered to the recipient to which it was intended.

Authors who accept messages from any origin are encouraged to consider the risks of a denial-of-service attack. An attacker could send a high volume of messages; if the receiving page performs expensive computation or causes network traffic to be sent for each such message, the attacker's message could be multiplied into a denial-of-service attack. Authors are encouraged to employ rate limiting (only accepting a certain number of messages per minute) to make such attacks impractical.

### 9.3.2.2 User agents §p11

The integrity of this API is based on the inability for scripts of one <u>origin<sup>p890</sup></u> to post arbitrary events (using dispatchEvent() or otherwise) to objects in other origins (those that are not the same<sup>p891</sup>).

#### Note

Implementers are urged to take extra care in the implementation of this feature. It allows authors to transmit information from one domain to another domain, which is normally disallowed for security reasons. It also requires that UAs be careful to allow access to certain properties but not others.

User agents are also encouraged to consider rate-limiting message traffic between different origins<sup>p890</sup>, to protect naïve sites from denial-of-service attacks.

### 9.3.3 Posting messages §p11

#### For web developers (non-normative)

## window.postMessage pliss(message [, options ])

Posts a message to the given window. Messages can be structured objects, e.g. nested objects and arrays, can contain JavaScript values (strings, numbers, <u>Date</u> objects, etc.), and can contain certain data objects such as <u>File Blob</u>, <u>FileList</u>, and <u>ArrayBuffer</u> objects.

Objects listed in the <u>transfer</u><sup>p1185</sup> member of *options* are transferred, not just cloned, meaning that they are no longer usable on the sending side.

A target origin can be specified using the <u>targetOrigin<sup>p914</sup></u> member of *options*. If not provided, it defaults to "/". This default restricts the message to same-origin targets only.

If the origin of the target window doesn't match the given target origin, the message is discarded, to avoid information leakage. To send the message to the target regardless of origin, set the target origin to "\*".

Throws a "DataCloneError" DOMException if transfer array contains duplicate objects or if message could not be cloned.

### window.postMessage<sup>p1181</sup>(message, targetOrigin [, transfer ])

This is an alternate version of postMessage()public where the target origin is specified as a parameter. Calling
window.postMessage(message, target, transfer) is equivalent to window.postMessage(message, {targetOrigin,
transfer}).

## Note

When posting a message to a Window<sup>p913</sup> of a browsing context<sup>p987</sup> that has just been navigated to a new Document<sup>p128</sup> is likely to result in the message not receiving its intended recipient: the scripts in the target browsing context<sup>p987</sup> have to have had time to set up listeners for the messages. Thus, for instance, in situations where a message is to be sent to the Window<sup>p913</sup> of newly created child iframe<sup>p387</sup>, authors are advised to have the child Document<sup>p128</sup> post a message to their parent announcing their readiness to receive messages, and for the parent to wait for this message before beginning posting messages.

The window post message steps, given a targetWindow, message, and options, are as follows:

- 1. Let targetRealm be targetWindow's <u>realm</u><sup>p1065</sup>.
- 2. Let *incumbentSettings* be the <u>incumbent settings object<sup>p1068</sup></u>.</u></sup>
- 3. Let *targetOrigin* be *options*["<u>targetOrigin</u><sup>p914</sup>"].
- 4. If targetOrigin is a single U+002F SOLIDUS character (/), then set targetOrigin to incumbentSettings's origin<sup>p1064</sup>.
- 5. Otherwise, if *targetOrigin* is not a single U+002A ASTERISK character (\*), then:
  - 1. Let *parsedURL* be the result of running the <u>URL parser</u> on *targetOrigin*.
  - 2. If *parsedURL* is failure, then throw a <u>"SyntaxError" DOMException</u>.
  - 3. Set *targetOrigin* to *parsedURL*'s <u>origin</u>.
- 6. Let *transfer* be *options*["transfer<sup>p1185</sup>"].
- 7. Let *serializeWithTransferResult* be <u>StructuredSerializeWithTransfer<sup>p124</sup></u>(*message*, *transfer*). Rethrow any exceptions.
- 8. <u>Queue a global task<sup>p1106</sup></u> on the **posted message task source** given *targetWindow* to run the following steps:
  - If the targetOrigin argument is not a single literal U+002A ASTERISK character (\*) and targetWindow's associated <u>Document</u><sup>p915</sup>'s origin is not same origin<sup>p891</sup> with targetOrigin, then return.
  - 2. Let origin be the serialization  $p^{1064}$  of incumbentSettings's origin  $p^{1064}$ .
  - Let source be the WindowProxy<sup>p925</sup> object corresponding to incumbentSettings's global object<sup>p1065</sup> (a Window<sup>p913</sup> object).
  - 4. Let deserializeRecord be <u>StructuredDeserializeWithTransfer</u><sup>p125</sup>(serializeWithTransferResult, targetRealm).

If this throws an exception, catch it, fire an event named messageerror<sup>p1451</sup> at targetWindow, using MessageEvent<sup>p1169</sup>, with the origin<sup>p1170</sup> attribute initialized to origin and the source<sup>p1170</sup> attribute initialized to source, and then return.

- 5. Let messageClone be deserializeRecord.[[Deserialized]].
- 6. Let *newPorts* be a new <u>frozen array</u> consisting of all <u>MessagePort<sup>p1185</sup></u> objects in *deserializeRecord*.[[TransferredValues]], if any, maintaining their relative order.
- 7. Fire an event named message<sup>p1451</sup> at targetWindow, using MessageEvent<sup>p1169</sup>, with the origin<sup>p1170</sup> attribute initialized to origin, the source<sup>p1170</sup> attribute initialized to source, the data<sup>p1169</sup> attribute initialized to messageClone, and the ports<sup>p1170</sup> attribute initialized to newPorts.

The <u>Window<sup>p913</sup></u> interface's **postMessage**(*message*, *options*) method steps are to run the <u>window post message steps<sup>p1181</sup></u> given <u>this</u>, *message*, and *options*.

The <u>Window<sup>p913</sup></u> interface's **postMessage**(*message*, *targetOrigin*, *transfer*) method steps are to run the <u>window post message</u> <u>steps<sup>p1181</sup></u> given <u>this</u>, *message*, and «[ "targetOrigin<sup>p914</sup>"  $\rightarrow$  targetOrigin, "transfer<sup>p1185</sup>"  $\rightarrow$  transfer ]».

### 9.4.1 Introduction § p11

This section is non-normative.

To enable independent pieces of code (e.g. running in different <u>browsing contexts<sup>p987</sup></u>) to communicate directly, authors can use <u>channel messaging<sup>p1182</sup></u>.

Communication channels in this mechanism are implemented as two-ways pipes, with a port at each end. Messages sent in one port are delivered at the other port, and vice-versa. Messages are delivered as DOM events, without interrupting or blocking running tasks<sup>p1105</sup>.

To create a connection (two "entangled" ports), the MessageChannel() constructor is called:

```
var channel = new MessageChannel();
```

One of the ports is kept as the local port, and the other port is sent to the remote code, e.g. using postMessage()<sup>p1181</sup>:

otherWindow.postMessage('hello', 'https://example.com', [channel.port2]);

To send messages, the postMessage() p1187 method on the port is used:

channel.port1.postMessage('hello');

To receive messages, one listens to message<sup>p1451</sup> events:

```
channel.port1.onmessage = handleMessage;
function handleMessage(event) {
   // message is in event.data
   // ...
}
```

Data sent on a port can be structured data; for example here an array of strings is passed on a MessagePort<sup>p1185</sup>:

```
port1.postMessage(['hello', 'world']);
```

### 9.4.1.1 Examples §p11

This section is non-normative.

#### Example

In this example, two JavaScript libraries are connected to each other using MessagePort<sup>p1185</sup>s. This allows the libraries to later be hosted in different frames, or in Worker<sup>p1216</sup> objects, without any change to the APIs.

```
<script src="contacts.js"></script> <!-- exposes a contacts object -->
<script src="compose-mail.js"></script> <!-- exposes a composer object -->
<script>
var channel = new MessageChannel();
composer.addContactsProvider(channel.port1);
contacts.registerConsumer(channel.port2);
</script>
```

Here's what the "addContactsProvider()" function's implementation could look like:

```
function addContactsProvider(port) {
  port.onmessage = function (event) {
    switch (event.data.messageType) {
      case 'search-result': handleSearchResult(event.data.results); break;
      case 'search-done': handleSearchDone(); break;
      case 'search-error': handleSearchError(event.data.message); break;
      // ...
    }
  };
};
```

Alternatively, it could be implemented as follows:

```
function addContactsProvider(port) {
 port.addEventListener('message', function (event) {
   if (event.data.messageType == 'search-result')
     handleSearchResult(event.data.results);
 });
 port.addEventListener('message', function (event) {
   if (event.data.messageType == 'search-done')
     handleSearchDone();
 });
 port.addEventListener('message', function (event) {
   if (event.data.messageType == 'search-error')
     handleSearchError(event.data.message);
 });
 // ...
 port.start();
};
```

The key difference is that when using addEventListener(), the start()  $p^{1188}$  method must also be invoked. When using onmessage  $p^{1188}$ , the call to start()  $p^{1188}$  is implied.

The <u>start()</u><sup>p1188</sup> method, whether called explicitly or implicitly (by setting <u>onmessage</u><sup>p1188</sup>), starts the flow of messages: messages posted on message ports are initially paused, so that they don't get dropped on the floor before the script has had a chance to set up its handlers.

# 9.4.1.2 Ports as the basis of an object-capability model on the web $\, \mathrm{S}^{\scriptscriptstyle \text{pll}}$

### This section is non-normative.

Ports can be viewed as a way to expose limited capabilities (in the object-capability model sense) to other actors in the system. This can either be a weak capability system, where the ports are merely used as a convenient model within a particular origin, or as a strong capability model, where they are provided by one origin *provider* as the only mechanism by which another origin *consumer* can effect change in or obtain information from *provider*.

For example, consider a situation in which a social web site embeds in one  $iframe^{p387}$  the user's email contacts provider (an address book site, from a second origin), and in a second  $iframe^{p387}$  a game (from a third origin). The outer social site and the game in the second  $iframe^{p387}$  cannot access anything inside the first  $iframe^{p387}$ ; together they can only:

- Navigate<sup>p1003</sup> the iframe<sup>p387</sup> to a new URL, such as the same URL but with a different fragment, causing the Window<sup>p913</sup> in the iframe<sup>p387</sup> to receive a hashchange<sup>p1451</sup> event.
- Resize the <u>iframe<sup>p387</sup></u>, causing the <u>Window<sup>p913</sup></u> in the <u>iframe<sup>p387</sup></u> to receive a <u>resize</u> event.
- Send a message<sup>p1451</sup> event to the Window<sup>p913</sup> in the iframe<sup>p387</sup> using the window.postMessage().<sup>p1181</sup> API.

The contacts provider can use these methods, most particularly the third one, to provide an API that can be accessed by other origins to manipulate the user's address book. For example, it could respond to a message "add-contact Guillaume Tell

<tell@pomme.example.net>" by adding the given person and email address to the user's address book.

To avoid any site on the web being able to manipulate the user's contacts, the contacts provider might only allow certain trusted sites, such as the social site, to do this.

Now suppose the game wanted to add a contact to the user's address book, and that the social site was willing to allow it to do so on its behalf, essentially "sharing" the trust that the contacts provider had with the social site. There are several ways it could do this; most simply, it could just proxy messages between the game site and the contacts site. However, this solution has a number of difficulties: it requires the social site to either completely trust the game site not to abuse the privilege, or it requires that the social site verify each request to make sure it's not a request that it doesn't want to allow (such as adding multiple contacts, reading the contacts, or deleting them); it also requires some additional complexity if there's ever the possibility of multiple games simultaneously trying to interact with the contacts provider.

Using message channels and MessagePort<sup>p1185</sup> objects, however, all of these problems can go away. When the game tells the social site that it wants to add a contact, the social site can ask the contacts provider not for it to add a contact, but for the *capability* to add a single contact. The contacts provider then creates a pair of MessagePort<sup>p1185</sup> objects, and sends one of them back to the social site, who forwards it on to the game. The game and the contacts provider then have a direct connection, and the contacts provider knows to only honor a single "add contact" request, nothing else. In other words, the game has been granted the capability to add a single contact.

### 9.4.1.3 Ports as the basis of abstracting out service implementations §P11

This section is non-normative.

Continuing the example from the previous section, consider the contacts provider in particular. While an initial implementation might have simply used <u>XMLHttpRequest</u> objects in the service's <u>iframe<sup>p387</sup></u>, an evolution of the service might instead want to use a <u>shared</u> worker<sup>p1218</sup> with a single <u>WebSocket</u> connection.

If the initial design used MessagePort<sup>p1185</sup> objects to grant capabilities, or even just to allow multiple simultaneous independent sessions, the service implementation can switch from the <u>XMLHttpRequest</u>s-in-each-<u>iframe<sup>p387</sup></u> model to the shared-<u>WebSocket</u> model without changing the API at all: the ports on the service provider side can all be forwarded to the shared worker without it affecting the users of the API in the slightest.

### 9.4.2 Message channels §p11

```
(IDL [Exposed=(Window,Worker)]
interface MessageChannel {
    constructor();
    readonly attribute MessagePort port1;
    readonly attribute MessagePort port2;
};
```

#### For web developers (non-normative)

```
channel = new MessageChannel^{p1184}()
```

Returns a new MessageChannel<sup>p1184</sup> object with two new MessagePort<sup>p1185</sup> objects.

### channel.port1<sup>p1185</sup>

Returns the first <u>MessagePort p1185</u> object.

### channel.port2<sup>p1185</sup>

Returns the second <u>MessagePort<sup>p1185</sup></u> object.

A MessageChannel<sup>p1184</sup> object has an associated **port 1** and an associated **port 2**, both MessagePort<sup>p1185</sup> objects.

The **new MessageChannel()** constructor steps are:

1. Set this's port 1<sup>p1184</sup> to a new MessagePort<sup>p1185</sup> in this's relevant realm<sup>p1071</sup>.

- 2. Set this's port 2<sup>p1184</sup> to a new MessagePort<sup>p1185</sup> in this's relevant realm<sup>p1071</sup>.
- 3. Entangle<sup>p1186</sup></sup> this's port 1<sup><math>p1184</sup></sup> and this's port 2<sup><math>p1184</sup></sup>.</sup></sup></sup>

The **port1** getter steps are to return this's port 1<sup>p1184</sup>.

The port2 getter steps are to return this's port 2<sup>p1184</sup>.

### 9.4.3 Message ports §p11

Each channel has two message ports. Data sent through one port is received by the other port, and vice versa.

```
(IDL [Exposed=(Window,Worker,AudioWorklet), Transferable]
interface MessagePort : EventTarget {
    undefined postMessage(any message, sequence<object> transfer);
    undefined postMessage(any message, optional StructuredSerializeOptions options = {});
    undefined start();
    undefined close();
    // event handlers
    attribute EventHandler onmessage;
    attribute EventHandler onmessageerror;
    attribute EventHandler onclose;
    };
    dictionary StructuredSerializeOptions {
        sequence<object> transfer = [];
    };
```

#### For web developers (non-normative)

port.postMessage<sup>p1187</sup>(message [, transfer])

# port.postMessage<sup>p1187</sup>(message [, { transfer }])

Posts a message through the channel. Objects listed in *transfer* are transferred, not just cloned, meaning that they are no longer usable on the sending side.

Throws a <u>"DataCloneError" DOMException</u> if transfer contains duplicate objects or port, or if message could not be cloned.

### port.start<sup>p1188</sup>()

Begins dispatching messages received on the port.

### port.close<sup>p1188</sup>()

Disconnects the port, so that it is no longer active.

Each MessagePort<sup>p1185</sup> object can be entangled with another (a symmetric relationship). Each MessagePort<sup>p1185</sup> object also has a task source<sup>p1105</sup> called the **port message queue**, initially empty. A <u>port message queue <sup>p1185</sup></u> can be enabled or disabled, and is initially disabled. Once enabled, a port can never be disabled again (though messages in the queue can get moved to another queue or removed altogether, which has much the same effect). A <u>MessagePort<sup>p1185</sup></u> also has a **has been shipped** flag, which must initially be false.

When a port's <u>port message queue p<sup>1185</sup></u> is enabled, the <u>event loop p<sup>1104</sup></u> must use it as one of its <u>task sources p<sup>1105</sup></u>. When a port's <u>relevant global object p<sup>1071</sup></u> is a <u>Window p<sup>913</sup></u>, all <u>tasks p<sup>1105</sup></u> <u>queued p<sup>1106</sup></u> on its <u>port message queue p<sup>1185</sup></u> must be associated with the port's <u>relevant global object p<sup>1071</sup></u>'s <u>associated Document p<sup>915</sup></u>.

### Note

If the document is <u>fully active<sup>p992</sup></u>, but the event listeners were all created in the context of documents that are not <u>fully active<sup>p992</sup></u>, then the messages will not be received unless and until the documents become <u>fully active<sup>p992</sup></u> again.

Each <u>event loop  $p^{1104}$ </u> has a <u>task source  $p^{1105}$ </u> called the **unshipped port message queue**. This is a virtual <u>task source  $p^{1105}$ </u>: it must act as if it contained the <u>tasks  $p^{1105}$ </u> of each <u>port message queue  $p^{1185}$ </u> of each <u>MessagePort  $p^{1185}$ </u> whose <u>has been shipped  $p^{1185}$ </u> flag is false,



whose <u>port message queue plues</u> is enabled, and whose <u>relevant agent plues</u> is <u>event loop plue</u> is that <u>event loop plue</u>, in the order in which they were added to their respective <u>task source plues</u>. When a <u>task plues</u> would be removed from the <u>unshipped port message queue plues</u>, it must instead be removed from its <u>port message queue plues</u>.

When a MessagePort<sup>p1185</sup>'s has been shipped <sup>p1185</sup> flag is false, its port message queue <sup>p1185</sup> must be ignored for the purposes of the event loop <sup>p1104</sup>. (The unshipped port message queue <sup>p1185</sup> is used instead.)

### Note

The has been shipped<sup>p1185</sup> flag is set to true when a port, its twin, or the object it was cloned from, is or has been transferred. When a MessagePort<sup>p1185</sup>'s has been shipped<sup>p1185</sup> flag is true, its port message queue<sup>p1185</sup> acts as a first-class task source<sup>p1105</sup>, unaffected to any unshipped port message queue<sup>p1185</sup>.

When the user agent is to **entangle** two <u>MessagePort<sup>p1185</sup></u> objects, it must run the following steps:

1. If one of the ports is already entangled, then disentangle it and the port that it was entangled with.

#### Note

If those two previously entangled ports were the two ports of a MessageChannel<sup>p1184</sup> object, then that MessageChannel<sup>p1184</sup> object no longer represents an actual channel: the two ports in that object are no longer entangled.

 Associate the two ports to be entangled, so that they form the two parts of a new channel. (There is no MessageChannel<sup>p1184</sup> object that represents this channel.)

Two ports *A* and *B* that have gone through this step are now said to be entangled; one is entangled to the other, and vice versa.

#### Note

While this specification describes this process as instantaneous, implementations are more likely to implement it via message passing. As with all algorithms, the key is "merely" that the end result be indistinguishable, in a black-box sense, from the specification.

The **disentangle** steps, given a <u>MessagePort<sup>p1185</sup></u> initiatorPort which initiates disentangling, are as follows:

- 1. Let otherPort be the MessagePort<sup>p1185</sup> which initiatorPort was entangled with.
- 2. Assert: otherPort exists.
- 3. Disentangle initiatorPort and otherPort, so that they are no longer entangled or associated with each other.
- 4. Fire an event named close<sup>p1451</sup> at otherPort.

### Note

The <u>close<sup>p1451</sup></u> event will be fired even if the port is not explicitly closed. The cases where this event is dispatched are:

- the <u>close()</u><sup>p1188</sup> method was called;
- the <u>Document<sup>p128</sup></u> was <u>destroyed<sup>p1054</sup></u>; or
- the <u>MessagePort p1185</u> was <u>garbage collected p1188</u>.

We only dispatch the event on otherPort because initiatorPort explicitly triggered the close, its <u>Document<sup>p128</sup></u> no longer exists, or it was already garbage collected, as described above.

MessagePort<sup>p1185</sup> objects are transferable objects<sup>p117</sup>. Their transfer steps<sup>p117</sup>, given value and dataHolder, are:

- 1. Set *value*'s <u>has been shipped plass</u> flag to true.
- 2. Set dataHolder.[[PortMessageQueue]] to value's port message queue<sup>p1185</sup>.
- 3. If *value* is entangled with another port *remotePort*, then:
  - 1. Set *remotePort*'s has been shipped <sup>p1185</sup> flag to true.

- 2. Set *dataHolder*.[[RemotePort]] to *remotePort*.
- 4. Otherwise, set *dataHolder*.[[RemotePort]] to null.

Their transfer-receiving steps<sup>p117</sup>, given *dataHolder* and *value*, are:

- 1. Set value's has been shipped plies flag to true.
- Move all the tasks<sup>p1105</sup> that are to fire message<sup>p1451</sup> events in dataHolder.[[PortMessageQueue]] to the port message queue<sup>p1185</sup> of value, if any, leaving value's port message queue<sup>p1185</sup> in its initial disabled state, and, if value's relevant global object<sup>p1071</sup> is a Window<sup>p913</sup>, associating the moved tasks<sup>p1105</sup> with value's relevant global object<sup>p1071</sup>'s associated Document<sup>p915</sup>.
- If dataHolder.[[RemotePort]] is not null, then entangle<sup>p1186</sup> dataHolder.[[RemotePort]] and value. (This will disentangle dataHolder.[[RemotePort]] from the original port that was transferred.)

The **message port post message steps**, given *sourcePort*, *targetPort*, *message* and *options* are as follows:

- 1. Let *transfer* be *options*["transfer<sup>p1185</sup>"].
- 2. If transfer contains sourcePort, then throw a "DataCloneError" DOMException.
- 3. Let *doomed* be false.
- 4. If *targetPort* is not null and *transfer* <u>contains</u> *targetPort*, then set *doomed* to true and optionally report to a developer console that the target port was posted to itself, causing the communication channel to be lost.
- 5. Let *serializeWithTransferResult* be <u>StructuredSerializeWithTransfer<sup>p124</sup></u>(*message*, *transfer*). Rethrow any exceptions.
- 6. If *targetPort* is null, or if *doomed* is true, then return.
- 7. Add a <u>task<sup>p1105</sup></u> that runs the following steps to the <u>port message queue<sup>p1185</sup></u> of *targetPort*:
  - 1. Let *finalTargetPort* be the <u>MessagePort p1185</u> in whose <u>port message queue p1185</u> the task now finds itself.

Note

This can be different from targetPort, if targetPort itself was transferred and thus all its tasks moved along with it.

- 2. Let targetRealm be finalTargetPort's relevant realm<sup>p1071</sup>.
- 3. Let deserializeRecord be StructuredDeserializeWithTransfer<sup>p125</sup>(serializeWithTransferResult, targetRealm).

If this throws an exception, catch it, fire an event named messageerror  $p^{1451}$  at finalTargetPort, using MessageEvent  $p^{1169}$ , and then return.

- 4. Let messageClone be deserializeRecord.[[Deserialized]].
- 5. Let *newPorts* be a new <u>frozen array</u> consisting of all <u>MessagePort <sup>p1185</sup></u> objects in *deserializeRecord*.[[TransferredValues]], if any, maintaining their relative order.
- 6. Fire an event named message<sup>p1451</sup> at finalTargetPort, using MessageEvent<sup>p1169</sup>, with the data<sup>p1169</sup> attribute initialized to messageClone and the ports<sup>p1170</sup> attribute initialized to newPorts.

The **postMessage**(*message*, *options*) method steps are:

- 1. Let *targetPort* be the port with which this is entangled, if any; otherwise let it be null.
- 2. Run the message port post message steps<sup>p1187</sup> providing this, targetPort, message and options.

The **postMessage**(*message*, *transfer*) method steps are:

- 1. Let *targetPort* be the port with which this is entangled, if any; otherwise let it be null.
- 2. Let options be «[ "transfer<sup>p1185</sup>"  $\rightarrow$  transfer ]».
- 3. Run the message port post message steps<sup>p1187</sup> providing this, targetPort, message and options.

The **start()** method steps are to enable this's port message queue<sup>p1185</sup>, if it is not already enabled.

The **close()** method steps are:

- 1. Set this's [[Detached]]<sup>p117</sup> internal slot value to true.
- 2. If this is entangled, disentangle<sup>p1186</sup> it.

The following are the <u>event handlers<sup>p1117</sup></u> (and their corresponding <u>event handler event types<sup>p1120</sup></u>) that must be supported, as <u>event handler IDL attributes<sup>p1118</sup></u>, by all objects implementing the <u>MessagePort<sup>p1185</sup></u> interface:

Event handler <sup>p1117</sup>	Event handler event type
onmessage	message <sup>p1451</sup>
onmessageerror	messageerror <sup>p1451</sup>
onclose	close <sup>p1451</sup>

The first time a MessagePort<sup>p1185</sup> object's <u>onmessage<sup>p1188</sup></u> IDL attribute is set, the port's <u>port message queue<sup>p1185</sup></u> must be enabled, as if the <u>start()<sup>p1188</sup></u> method had been called.

### 9.4.4 Ports and garbage collection Spli

When a MessagePort<sup>p1185</sup> object o is garbage collected, if o is entangled, then the user agent must disentangle<sup>p1186</sup> o.

When a MessagePort<sup>p1185</sup> object *o* is entangled and message<sup>p1451</sup> or messageerror<sup>p1451</sup> event listener is registered, user agents must act as if *o*'s entangled MessagePort<sup>p1185</sup> object has a strong reference to *o*.

Furthermore, a <u>MessagePort<sup>p1185</sup></u> object must not be garbage collected while there exists an event referenced by a <u>task<sup>p1105</sup></u> in a <u>task</u> <u>queue<sup>p1105</sup></u> that is to be dispatched on that <u>MessagePort<sup>p1185</sup></u> object, or while the <u>MessagePort<sup>p1185</sup></u> object's <u>port message queue<sup>p1185</sup></u> is enabled and not empty.

#### Note

Thus, a message port can be received, given an event listener, and then forgotten, and so long as that event listener could receive a message, the channel will be maintained.

Of course, if this was to occur on both sides of the channel, then both ports could be garbage collected, since they would not be reachable from live code, despite having a strong reference to each other. However, if a message port has a pending message, it is not garbage collected.

#### Note

Authors are strongly encouraged to explicitly close <u>MessagePort<sup>p1185</sup></u> objects to disentangle them, so that their resources can be recollected. Creating many <u>MessagePort<sup>p1185</sup></u> objects and discarding them without closing them can lead to high transient memory usage since garbage collection is not necessarily performed promptly, especially for <u>MessagePort<sup>p1185</sup></u>s where garbage collection can involve cross-process coordination.

## 9.5 Broadcasting to other browsing contexts §p11

MDN

Pages on a single <u>origin<sup>p890</sup></u> opened by the same user in the same user agent but in different unrelated <u>browsing contexts<sup>p987</sup></u> sometimes need to send notifications to each other, for example "hey, the user logged in over here, check your credentials again".

For elaborate cases, e.g. to manage locking of shared state, to manage synchronization of resources between a server and multiple local clients, to share a <u>WebSocket</u> connection with a remote host, and so forth, <u>shared workers<sup>p1218</sup></u> are the most appropriate solution.

For simple cases, though, where a shared worker would be an unreasonable overhead, authors can use the simple channel-based broadcast mechanism described in this section.

```
(IDL
```

```
[Exposed=(Window,Worker)]
interface BroadcastChannel : EventTarget {
    constructor(DOMString name);
```

```
readonly attribute DOMString name;
undefined postMessage(any message);
undefined close();
attribute EventHandler onmessage;
attribute EventHandler onmessageerror;
};
```

# For web developers (non-normative)

# broadcastChannel = new BroadcastChannel<sup>p1189</sup>(name)

Returns a new BroadcastChannel<sup>p1189</sup> object via which messages for the given channel name can be sent and received.

# broadcastChannel.<u>name<sup>p1189</sup></u>

Returns the channel name (as passed to the constructor).

# broadcastChannel.postMessage<sup>p1189</sup>(message)

Sends the given message to other BroadcastChannel<sup>p1189</sup> objects set up for this channel. Messages can be structured objects, e.g. nested objects and arrays.

## broadcastChannel.close<sup>p1190</sup>()

Closes the **BroadcastChannel**<sup>p1189</sup> object, opening it up to garbage collection.

# A <u>BroadcastChannel</u><sup>p1189</sup> object has a **channel name** and a **closed flag**.

The **new BroadcastChannel(***name***)** constructor steps are:

- 1. Set this's channel name<sup>p1189</sup> to name.
- 2. Set this's closed flag<sup>p1189</sup> to false.

The name getter steps are to return this's channel name<sup>p1189</sup>.

A <u>BroadcastChannel</u><sup>p1189</sup> object is said to be **eligible for messaging** when its <u>relevant global object</u><sup>p1071</sup> is either:

- a <u>Window<sup>p913</sup></u> object whose <u>associated Document<sup>p915</sup></u> is <u>fully active<sup>p992</sup></u>, or
- a WorkerGlobalScope<sup>p1208</sup> object whose closing<sup>p1211</sup> flag is false and whose worker<sup>p1216</sup> is not a suspendable worker<sup>p1212</sup>.

## The postMessage(message) method steps are:

- 1. If this is not eligible for messaging<sup>p1189</sup>, then return.
- 2. If this's closed flag<sup>p1189</sup> is true, then throw an "InvalidStateError" DOMException.
- 3. Let serialized be <u>StructuredSerialize<sup>p121</sup></u>(message). Rethrow any exceptions.
- 4. Let *sourceOrigin* be this's relevant settings object<sup>p1071</sup>'s origin<sup>p1064</sup>.
- Let sourceStorageKey be the result of running <u>obtain a storage key for non-storage purposes</u> with <u>this</u>'s <u>relevant settings</u> <u>object<sup>p1071</sup></u>.
- 6. Let *destinations* be a list of **BroadcastChannel**<sup>p1189</sup> objects that match the following criteria:
  - They are <u>eligible for messaging <sup>p1189</sup></u>.
  - The result of running <u>obtain a storage key for non-storage purposes</u> with their <u>relevant settings object</u><sup>p1071</sup> equals *sourceStorageKey*.
  - Their channel name<sup>p1189</sup> is this's channel name<sup>p1189</sup>.
- 7. Remove *source* from *destinations*.
- 8. Sort *destinations* such that all <u>BroadcastChannel<sup>p1189</sup></u> objects whose <u>relevant agents<sup>p1061</sup></u> are the same are sorted in creation

order, oldest first. (This does not define a complete ordering. Within this constraint, user agents may sort the list in any implementation-defined manner.)

- For each destination in destinations, <u>queue a global task pline</u> on the <u>DOM manipulation task source pline</u> given destination's relevant global object plone
   to perform the following steps:
  - 1. If *destination*'s <u>closed flag</u><sup>p1189</sup> is true, then abort these steps.
  - 2. Let targetRealm be destination's relevant realm<sup>p1071</sup>.
  - 3. Let data be <u>StructuredDeserialize<sup>p121</sup></u>(serialized, targetRealm).

If this throws an exception, catch it, <u>fire an event</u> named <u>messageerror<sup>p1451</sup></u> at *destination*, using <u>MessageEvent<sup>p1169</sup></u>, with the <u>origin<sup>p1170</sup></u> attribute initialized to the <u>serialization<sup>p890</sup></u> of *sourceOrigin*, and then abort these steps.

Fire an event named message<sup>p1451</sup> at destination, using MessageEvent<sup>p1169</sup>, with the data<sup>p1169</sup> attribute initialized to data and the origin<sup>p1170</sup> attribute initialized to the serialization<sup>p890</sup> of sourceOrigin.

While a <u>BroadcastChannel<sup>p1189</sup></u> object whose <u>closed flag<sup>p1189</sup></u> is false has an event listener registered for <u>message<sup>p1451</sup></u> or <u>messageerror<sup>p1451</sup></u> events, there must be a strong reference from the <u>BroadcastChannel<sup>p1189</sup></u> object's <u>relevant global object<sup>p1071</sup></u> to the <u>BroadcastChannel<sup>p1189</sup></u> object itself.

The **close()** method steps are to set this's closed flag<sup>p1189</sup> to true.

# Note

Authors are strongly encouraged to explicitly close **BroadcastChannel**<sup>p1189</sup> objects when they are no longer needed, so that they can be garbage collected. Creating many **BroadcastChannel**<sup>p1189</sup> objects and discarding them while leaving them with an event listener and without closing them can lead to an apparent memory leak, since the objects will continue to live for as long as they have an event listener (or until their page or worker is closed).

The following are the <u>event handlers<sup>p1117</sup></u> (and their corresponding <u>event handler event types<sup>p1120</sup></u>) that must be supported, as <u>event handler IDL attributes<sup>p1118</sup></u>, by all objects implementing the <u>BroadcastChannel<sup>p1189</sup></u> interface:

Event handler <sup>p1117</sup>	Event handler event type <sup>p1120</sup>
onmessage	message <sup>p1451</sup>
onmessageerror	messageerror <sup>p1451</sup>

#### Example

Suppose a page wants to know when the user logs out, even when the user does so from another tab at the same site:

```
var authChannel = new BroadcastChannel('auth');
authChannel.onmessage = function (event) {
 if (event.data == 'logout')
   showLogout();
}
function logoutRequested() {
 // called when the user asks us to log them out
 doLogout();
 showLogout();
 authChannel.postMessage('logout');
}
function doLogout() {
 // actually log the user out (e.g. clearing cookies)
 // ...
}
function showLogout() {
 // update the UI to indicate we're logged out
```



#### **10 Web workers** §<sup>p11</sup> 92

# **10.1 Introduction** §<sup>p11</sup>

**10.1.1 Scope** §<sup>p11</sup> 92

This section is non-normative.

This specification defines an API for running scripts in the background independently of any user interface scripts.

This allows for long-running scripts that are not interrupted by scripts that respond to clicks or other user interactions, and allows long tasks to be executed without yielding to keep the page responsive.

Workers (as these background scripts are called herein) are relatively heavy-weight, and are not intended to be used in large numbers. For example, it would be inappropriate to launch one worker for each pixel of a four megapixel image. The examples below show some appropriate uses of workers.

Generally, workers are expected to be long-lived, have a high start-up performance cost, and a high per-instance memory cost.

# 10.1.2 Examples $S^{p11}$

This section is non-normative.

There are a variety of uses that workers can be put to. The following subsections show various examples of this use.

## 10.1.2.1 A background number-crunching worker $\S^{\tt pll}$

This section is non-normative.

The simplest use of workers is for performing a computationally expensive task without interrupting the user interface.

In this example, the main document spawns a worker to (naïvely) compute prime numbers, and progressively displays the most recently found prime number.

The main page is as follows:

```
<!DOCTYPE HTML>
<html lang="en">
<head>
  <meta charset="utf-8">
 <title>Worker example: One-core computation</title>
</head>
 <body>
 The highest prime number discovered so far is: <output id="result"></output>
  <script>
  var worker = new Worker('worker.js');
  worker.onmessage = function (event) {
    document.getElementById('result').textContent = event.data;
  };
  </script>
</body>
</html>
```

The <u>Worker()<sup>p1217</sup></u> constructor call creates a worker and returns a <u>Worker<sup>p1216</sup></u> object representing that worker, which is used to 1192

communicate with the worker. That object's <u>onmessage<sup>p1217</sup></u> event handler allows the code to receive messages from the worker.

The worker itself is as follows:

```
var n = 1;
search: while (true) {
    n += 1;
    for (var i = 2; i <= Math.sqrt(n); i += 1)
        if (n % i == 0)
            continue search;
    // found a prime!
        postMessage(n);
}</pre>
```

The bulk of this code is simply an unoptimized search for a prime number. The postMessage() plane method is used to send a message back to the page when a prime is found.

View this example online.

#### 10.1.2.2 Using a JavaScript module as a worker §pli

This section is non-normative.

All of our examples so far show workers that run classic scripts<sup>p1072</sup>. Workers can instead be instantiated using module scripts<sup>p1072</sup>, which have the usual benefits: the ability to use the JavaScript import statement to import other modules; strict mode by default; and top-level declarations not polluting the worker's global scope.

As the import statement is available, the importScripts()<sup>p1220</sup> method will automatically fail inside module workers.

In this example, the main document uses a worker to do off-main-thread image manipulation. It imports the filters used from another module.

The main page is as follows:

```
<!DOCTYPE html>
<html lang="en">
<meta charset="utf-8">
<title>Worker example: image decoding</title>
<p>
 <label>
   Type an image URL to decode
   <input type="url" id="image-url" list="image-list">
   <datalist id="image-list">
     <option value="https://html.spec.whatwg.org/images/drawImage.png">
     <option value="https://html.spec.whatwg.org/images/robots.jpeg">
     <option value="https://html.spec.whatwg.org/images/arcTo2.png">
   </datalist>
 </label>
<p>
 <label>
   Choose a filter to apply
   <select id="filter">
     <option value="none">none</option>
     <option value="grayscale">grayscale</option>
     <option value="brighten">brighten by 20%</option>
   </select>
 </label>
```

```
<div id="output"></div>
<script type="module">
 const worker = new Worker("worker.js", { type: "module" });
 worker.onmessage = receiveFromWorker;
 const url = document.querySelector("#image-url");
  const filter = document.querySelector("#filter");
 const output = document.querySelector("#output");
 url.oninput = updateImage;
 filter.oninput = sendToWorker;
 let imageData, context;
  function updateImage() {
   const img = new Image();
   img.src = url.value;
   img.onload = () => \{
     const canvas = document.createElement("canvas");
     canvas.width = img.width;
     canvas.height = img.height;
     context = canvas.getContext("2d");
      context.drawImage(img, 0, 0);
     imageData = context.getImageData(0, 0, canvas.width, canvas.height);
     sendToWorker();
     output.replaceChildren(canvas);
   };
 }
 function sendToWorker() {
   worker.postMessage({ imageData, filter: filter.value });
 }
 function receiveFromWorker(e) {
   context.putImageData(e.data, 0, 0);
  }
</script>
```

# The worker file is then:

```
import * as filters from "./filters.js";
self.onmessage = e => {
  const { imageData, filter } = e.data;
  filters[filter](imageData);
  self.postMessage(imageData, [imageData.data.buffer]);
};
```

Which imports the file filters.js:

```
export function none() {}
export function grayscale({ data: d }) {
  for (let i = 0; i < d.length; i += 4) {
    const [r, g, b] = [d[i], d[i + 1], d[i + 2]];
</pre>
```

```
// CIE luminance for the RGB
// The human eye is bad at seeing red and blue, so we de-emphasize them.
d[i] = d[i + 1] = d[i + 2] = 0.2126 * r + 0.7152 * g + 0.0722 * b;
};
export function brighten({ data: d }) {
for (let i = 0; i < d.length; ++i) {
    d[i] *= 1.2;
    }
};</pre>
```

View this example online.

# 10.1.2.3 Shared workers introduction $\, \delta^{\tt pll}$

This section is non-normative.

This section introduces shared workers using a Hello World example. Shared workers use slightly different APIs, since each worker can have multiple connections.

This first example shows how you connect to a worker and how a worker can send a message back to the page when it connects to it. Received messages are displayed in a log.

## Here is the HTML page:

```
<!DOCTYPE HTML>
<html lang="en">
<meta charset="utf-8">
<title>Shared workers: demo 1</title>
Log:
<script>
var worker = new SharedWorker('test.js');
var log = document.getElementById('log');
worker.port.onmessage = function(e) { // note: not worker.onmessage!
    log.textContent += '\n' + e.data;
  }
</script>
```

Here is the JavaScript worker:

```
onconnect = function(e) {
  var port = e.ports[0];
  port.postMessage('Hello World!');
}
```

View this example online.

This second example extends the first one by changing two things: first, messages are received using addEventListener() instead of an <u>event handler IDL attribute<sup>p1118</sup></u>, and second, a message is sent *to* the worker, causing the worker to send another message in return. Received messages are again displayed in a log.

Here is the HTML page:

```
<!DOCTYPE HTML>
<html lang="en">
<meta charset="utf-8">
<title>Shared workers: demo 2</title>
Log:
```

✓ MDN

```
<script>
var worker = new SharedWorker('test.js');
var log = document.getElementById('log');
worker.port.addEventListener('message', function(e) {
    log.textContent += '\n' + e.data;
}, false);
worker.port.start(); // note: need this when using addEventListener
worker.port.postMessage('ping');
</script>
```

Here is the JavaScript worker:

```
onconnect = function(e) {
  var port = e.ports[0];
  port.postMessage('Hello World!');
  port.onmessage = function(e) {
    port.postMessage('pong'); // not e.ports[0].postMessage!
    // e.target.postMessage('pong'); would work also
  }
}
```

View this example online.

Finally, the example is extended to show how two pages can connect to the same worker; in this case, the second page is merely in an  $iframe^{p387}$  on the first page, but the same principle would apply to an entirely separate page in a separate top-level traversable <sup>p979</sup>.

Here is the outer HTML page:

```
<!DOCTYPE HTML>
<html lang="en">
<meta charset="utf-8">
<title>Shared workers: demo 3</title>
Log:
<script>
var worker = new SharedWorker('test.js');
var log = document.getElementById('log');
worker.port.addEventListener('message', function(e) {
    log.textContent += '\n' + e.data;
    }, false);
worker.port.start();
worker.port.postMessage('ping');
</script>
<iframe src="inner.html"></iframe>
```

Here is the inner HTML page:

```
<!DOCTYPE HTML>
<html lang="en">
<meta charset="utf-8">
<title>Shared workers: demo 3 inner frame</title>
Inner log:
<script>
var worker = new SharedWorker('test.js');
var log = document.getElementById('log');
worker.port.onmessage = function(e) {
    log.textContent += '\n' + e.data;
    }
</script>
```

Here is the JavaScript worker:

```
var count = 0;
onconnect = function(e) {
  count += 1;
  var port = e.ports[0];
  port.postMessage('Hello World! You are connection #' + count);
  port.onmessage = function(e) {
    port.postMessage('pong');
  }
}
```

View this example online.

# 10.1.2.4 Shared state using a shared worker $\S^{\texttt{p11}}$

This section is non-normative.

In this example, multiple windows (viewers) can be opened that are all viewing the same map. All the windows share the same map information, with a single worker coordinating all the viewers. Each viewer can move around independently, but if they set any data on the map, all the viewers are updated.

The main page isn't interesting, it merely provides a way to open the viewers:

```
<!DOCTYPE HTML>
<html lang="en">
<head>
 <meta charset="utf-8">
 <title>Workers example: Multiviewer</title>
 <script>
  function openViewer() {
    window.open('viewer.html');
  }
 </script>
</head>
<body>
 <button type=button onclick="openViewer()">Open a new
 viewer</button>
 Each viewer opens in a new window. You can have as many viewers
 as you like, they all view the same data.
</body>
</html>
```

#### The viewer is more involved:

```
<!DOCTYPE HTML>
<html lang="en">
<head>
    <meta charset="utf-8">
    <title>Workers example: Multiviewer viewer</title>
    <script>
    var worker = new SharedWorker('worker.js', 'core');

    // CONFIGURATION
    function configure(event) {
        if (event.data.substr(0, 4) != 'cfg ') return;
        var name = event.data.substr(4).split(' ', 1)[0];
        // update display to mention our name is name
        document.getElementsByTagName('h1')[0].textContent += ' ' + name;
        // no longer need this listener
        worker.port.removeEventListener('message', configure, false);
    }
```

```
worker.port.addEventListener('message', configure, false);
// MAP
function paintMap(event) {
 if (event.data.substr(0, 4) != 'map ') return;
 var data = event.data.substr(4).split(',');
  // display tiles data[0] .. data[8]
 var canvas = document.getElementById('map');
  var context = canvas.getContext('2d');
  for (var y = 0; y < 3; y += 1) {
   for (var x = 0; x < 3; x += 1) {
      var tile = data[y * 3 + x];
      if (tile == '0')
        context.fillStyle = 'green';
      else
        context.fillStyle = 'maroon';
      context.fillRect(x * 50, y * 50, 50, 50);
   }
 }
worker.port.addEventListener('message', paintMap, false);
// PUBLIC CHAT
function updatePublicChat(event) {
  if (event.data.substr(0, 4) != 'txt ') return;
  var name = event.data.substr(4).split(' ', 1)[0];
 var message = event.data.substr(4 + name.length + 1);
  // display "<name> message" in public chat
  var public = document.getElementById('public');
  var p = document.createElement('p');
  var n = document.createElement('button');
  n.textContent = '<' + name + '> ';
  n.onclick = function () { worker.port.postMessage('msg ' + name); };
  p.appendChild(n);
  var m = document.createElement('span');
 m.textContent = message;
 p.appendChild(m);
 public.appendChild(p);
1
worker.port.addEventListener('message', updatePublicChat, false);
// PRIVATE CHAT
function startPrivateChat(event) {
 if (event.data.substr(0, 4) != 'msg ') return;
  var name = event.data.substr(4).split(' ', 1)[0];
  var port = event.ports[0];
  // display a private chat UI
  var ul = document.getElementById('private');
  var li = document.createElement('li');
  var h3 = document.createElement('h3');
  h3.textContent = 'Private chat with ' + name;
  li.appendChild(h3);
  var div = document.createElement('div');
  var addMessage = function(name, message) {
    var p = document.createElement('p');
    var n = document.createElement('strong');
    n.textContent = '<' + name + '> ';
    p.appendChild(n);
    var t = document.createElement('span');
    t.textContent = message;
    p.appendChild(t);
```

div.appendChild(p);

```
};
    port.onmessage = function (event) {
      addMessage(name, event.data);
    };
    li.appendChild(div);
    var form = document.createElement('form');
    var p = document.createElement('p');
    var input = document.createElement('input');
    input.size = 50;
    p.appendChild(input);
    p.appendChild(document.createTextNode(' '));
    var button = document.createElement('button');
    button.textContent = 'Post';
    p.appendChild(button);
    form.onsubmit = function () {
      port.postMessage(input.value);
      addMessage('me', input.value);
      input.value = '';
      return false;
    }:
    form.appendChild(p);
    li.appendChild(form);
    ul.appendChild(li);
  }
  worker.port.addEventListener('message', startPrivateChat, false);
  worker.port.start();
 </script>
</head>
<body>
 <h1>Viewer</h1>
 <h2>Map</h2>
 <canvas id="map" height=150 width=150></canvas>
 <p>
  <button type=button onclick="worker.port.postMessage('mov left')">Left</button>
  <button type=button onclick="worker.port.postMessage('mov up')">Up</button>
  <button type=button onclick="worker.port.postMessage('mov down')">Down</button>
  <button type=button onclick="worker.port.postMessage('mov right')">Right</button>
  <button type=button onclick="worker.port.postMessage('set 0')">Set 0</button>
  <button type=button onclick="worker.port.postMessage('set 1')">Set 1</button>
 <h2>Public Chat</h2>
 <div id="public"></div>
 <form onsubmit="worker.port.postMessage('txt ' + message.value); message.value = ''; return false;">
  <p>
   <input type="text" name="message" size="50">
   <button>Post</button>
  </form>
 <h2>Private Chat</h2>
 </body>
</html>
```

There are several key things worth noting about the way the viewer is written.

**Multiple listeners**. Instead of a single message processing function, the code here attaches multiple event listeners, each one performing a quick check to see if it is relevant for the message. In this example it doesn't make much difference, but if multiple authors wanted to collaborate using a single port to communicate with a worker, it would allow for independent code instead of changes having to all be made to a single event handling function.

Registering event listeners in this way also allows you to unregister specific listeners when you are done with them, as is done with the configure() method in this example.

```
var nextName = 0;
function getNextName() {
 // this could use more friendly names
 // but for now just return a number
 return nextName++;
}
var map = [
[0, 0, 0, 0, 0, 0, 0],
[1, 1, 0, 1, 0, 1, 1],
[0, 1, 0, 1, 0, 0, 0],
[0, 1, 0, 1, 0, 1, 1],
[0, 0, 0, 1, 0, 0, 0],
[1, 0, 0, 1, 1, 1, 1],
[1, 1, 0, 1, 1, 0, 1],
];
function wrapX(x) {
 if (x < 0) return wrapX(x + map[0].length);</pre>
 if (x >= map[0].length) return wrapX(x - map[0].length);
  return x;
}
function wrapY(y) {
 if (y < 0) return wrapY(y + map.length);</pre>
 if (y >= map[0].length) return wrapY(y - map.length);
  return y;
}
function wrap(val, min, max) {
 if (val < min)</pre>
   return val + (max-min)+1;
 if (val > max)
   return val - (max-min)-1;
  return val;
}
function sendMapData(viewer) {
 var data = '';
 for (var y = viewer.y-1; y <= viewer.y+1; y += 1) {</pre>
   for (var x = viewer.x-1; x <= viewer.x+1; x += 1) {</pre>
     if (data != '')
       data += ',';
     data += map[wrap(y, 0, map[0].length-1)][wrap(x, 0, map.length-1)];
   }
 }
 viewer.port.postMessage('map ' + data);
}
var viewers = {};
onconnect = function (event) {
 var name = getNextName();
 event.ports[0]._data = { port: event.ports[0], name: name, x: 0, y: 0, };
 viewers[name] = event.ports[0]._data;
 event.ports[0].postMessage('cfg ' + name);
 event.ports[0].onmessage = getMessage;
  sendMapData(event.ports[0]._data);
};
function getMessage(event) {
```

```
switch (event.data.substr(0, 4)) {
   case 'mov ':
     var direction = event.data.substr(4);
     var dx = 0;
     var dy = 0;
     switch (direction) {
       case 'up': dy = -1; break;
       case 'down': dy = 1; break;
       case 'left': dx = -1; break;
       case 'right': dx = 1; break;
     }
     event.target._data.x = wrapX(event.target._data.x + dx);
     event.target._data.y = wrapY(event.target._data.y + dy);
      sendMapData(event.target. data);
      break:
   case 'set ':
     var value = event.data.substr(4);
     map[event.target. data.y][event.target. data.x] = value;
     for (var viewer in viewers)
        sendMapData(viewers[viewer]);
     break;
   case 'txt ':
     var name = event.target._data.name;
     var message = event.data.substr(4);
     for (var viewer in viewers)
       viewers[viewer].port.postMessage('txt ' + name + ' ' + message);
     break;
   case 'msg ':
     var party1 = event.target._data;
      var party2 = viewers[event.data.substr(4).split(' ', 1)[0]];
     if (party2) {
       var channel = new MessageChannel();
       party1.port.postMessage('msg ' + party2.name, [channel.port1]);
       party2.port.postMessage('msg ' + party1.name, [channel.port2]);
     break:
 }
}
```

**Connecting to multiple pages**. The script uses the <u>onconnect<sup>p1211</sup></u> event listener to listen for multiple connections.

**Direct channels**. When the worker receives a "msg" message from one viewer naming another viewer, it sets up a direct connection between the two, so that the two viewers can communicate directly without the worker having to proxy all the messages.

View this example online.

# 10.1.2.5 Delegation $S^{p12}$

This section is non-normative.

With multicore CPUs becoming prevalent, one way to obtain better performance is to split computationally expensive tasks amongst multiple workers. In this example, a computationally expensive task that is to be performed for every number from 1 to 10,000,000 is farmed out to ten subworkers.

The main page is as follows, it just reports the result:

```
<!DOCTYPE HTML>
<html lang="en">
<html lang="en">
<head>
<meta charset="utf-8">
<title>Worker example: Multicore computation</title>
```

```
</head>
<body>
Result: <output id="result"></output>
<script>
var worker = new Worker('worker.js');
worker.onmessage = function (event) {
document.getElementById('result').textContent = event.data;
};
</script>
</body>
</html>
```

The worker itself is as follows:

```
// settings
var num_workers = 10;
var items_per_worker = 1000000;
// start the workers
var result = 0;
var pending_workers = num_workers;
for (var i = 0; i < num_workers; i += 1) {</pre>
 var worker = new Worker('core.js');
 worker.postMessage(i * items_per_worker);
 worker.postMessage((i+1) * items_per_worker);
 worker.onmessage = storeResult;
}
// handle the results
function storeResult(event) {
  result += 1*event.data;
  pending workers -= 1;
  if (pending workers <= 0)</pre>
    postMessage(result); // finished!
}
```

It consists of a loop to start the subworkers, and then a handler that waits for all the subworkers to respond.

The subworkers are implemented as follows:

```
var start;
onmessage = getStart;
function getStart(event) {
 start = \mathbf{1}^* event.data;
 onmessage = getEnd;
}
var end;
function getEnd(event) {
 end = 1^* event.data;
 onmessage = null;
 work();
}
function work() {
  var result = 0:
  for (var i = start; i < end; i += 1) {</pre>
    // perform some complex calculation here
    result += 1;
  }
  postMessage(result);
  close();
```

}

They receive two numbers in two events, perform the computation for the range of numbers thus specified, and then report the result back to the parent.

View this example online.

## 10.1.2.6 Providing libraries $S^{p12}$

This section is non-normative.

Suppose that a cryptography library is made available that provides three tasks:

#### Generate a public/private key pair

Takes a port, on which it will send two messages, first the public key and then the private key.

#### Given a plaintext and a public key, return the corresponding ciphertext

Takes a port, to which any number of messages can be sent, the first giving the public key, and the remainder giving the plaintext, each of which is encrypted and then sent on that same channel as the ciphertext. The user can close the port when it is done encrypting content.

#### Given a ciphertext and a private key, return the corresponding plaintext

Takes a port, to which any number of messages can be sent, the first giving the private key, and the remainder giving the ciphertext, each of which is decrypted and then sent on that same channel as the plaintext. The user can close the port when it is done decrypting content.

The library itself is as follows:

```
function handleMessage(e) {
 if (e.data == "genkeys")
   genkeys(e.ports[0]);
 else if (e.data == "encrypt")
   encrypt(e.ports[0]);
 else if (e.data == "decrypt")
   decrypt(e.ports[0]);
}
function genkeys(p) {
 var keys = _generateKeyPair();
 p.postMessage(keys[0]);
 p.postMessage(keys[1]);
}
function encrypt(p) {
 var key, state = 0;
 p.onmessage = function (e) {
   if (state == 0) {
     key = e.data;
     state = 1;
   } else {
      p.postMessage(_encrypt(key, e.data));
    }
 };
}
function decrypt(p) {
 var key, state = \Theta;
 p.onmessage = function (e) {
   if (state == 0) {
      key = e.data;
      state = 1;
```

```
} else {
      p.postMessage(_decrypt(key, e.data));
   }
 };
}
// support being used as a shared worker as well as a dedicated worker
if ('onmessage' in this) // dedicated worker
  onmessage = handleMessage;
else // shared worker
 onconnect = function (e) { e.port.onmessage = handleMessage; }
// the "crypto" functions:
function _generateKeyPair() {
  return [Math.random(), Math.random()];
}
function _encrypt(k, s) {
  return 'encrypted-' + k + ' ' + s;
}
function _decrypt(k, s) {
  return s.substr(s.indexOf(' ')+1);
}
```

Note that the crypto functions here are just stubs and don't do real cryptography.

# This library could be used as follows:

```
<!DOCTYPE HTML>
<html lang="en">
<head>
 <meta charset="utf-8">
 <title>Worker example: Crypto library</title>
 <script>
  const cryptoLib = new Worker('libcrypto-v1.js'); // or could use 'libcrypto-v2.js'
  function startConversation(source, message) {
    const messageChannel = new MessageChannel();
    source.postMessage(message, [messageChannel.port2]);
    return messageChannel.port1;
   }
  function getKeys() {
    let state = 0;
    startConversation(cryptoLib, "genkeys").onmessage = function (e) {
      if (state === 0)
         document.getElementById('public').value = e.data;
      else if (state === 1)
        document.getElementById('private').value = e.data;
      state += 1;
    };
   }
   function enc() {
    const port = startConversation(cryptoLib, "encrypt");
     port.postMessage(document.getElementById('public').value);
    port.postMessage(document.getElementById('input').value);
    port.onmessage = function (e) {
      document.getElementById('input').value = e.data;
      port.close();
    };
   }
```

```
function dec() {
    const port = startConversation(cryptoLib, "decrypt");
    port.postMessage(document.getElementById('private').value);
    port.postMessage(document.getElementById('input').value);
    port.onmessage = function (e) {
      document.getElementById('input').value = e.data;
      port.close();
    };
  }
 </script>
 <style>
  textarea { display: block; }
 </style>
</head>
<body onload="getKeys()">
 <fieldset>
  <legend>Keys</legend>
  <label>Public Key: <textarea id="public"></textarea></label>
  <label>Private Key: <textarea id="private"></textarea></label>
 </fieldset>
 <label>Input: <textarea id="input"></textarea></label>
 <button onclick="enc()">Encrypt</button> <button onclick="dec()">Decrypt</button>
</body>
</html>
```

A later version of the API, though, might want to offload all the crypto work onto subworkers. This could be done as follows:

```
function handleMessage(e) {
 if (e.data == "genkeys")
   genkeys(e.ports[0]);
  else if (e.data == "encrypt")
   encrypt(e.ports[0]);
 else if (e.data == "decrypt")
   decrypt(e.ports[0]);
}
function genkeys(p) {
 var generator = new Worker('libcrypto-v2-generator.js');
  generator.postMessage('', [p]);
}
function encrypt(p) {
 p.onmessage = function (e) {
   var key = e.data;
   var encryptor = new Worker('libcrypto-v2-encryptor.js');
   encryptor.postMessage(key, [p]);
 };
}
function encrypt(p) {
 p.onmessage = function (e) {
   var key = e.data;
   var decryptor = new Worker('libcrypto-v2-decryptor.js');
   decryptor.postMessage(key, [p]);
 };
}
// support being used as a shared worker as well as a dedicated worker
if ('onmessage' in this) // dedicated worker
 onmessage = handleMessage;
else // shared worker
  onconnect = function (e) { e.ports[0].onmessage = handleMessage };
```

The little subworkers would then be as follows.

For generating key pairs:

```
onmessage = function (e) {
  var k = _generateKeyPair();
  e.ports[0].postMessage(k[0]);
  e.ports[0].postMessage(k[1]);
  close();
}
function _generateKeyPair() {
  return [Math.random(), Math.random()];
}
```

For encrypting:

```
onmessage = function (e) {
  var key = e.data;
  e.ports[0].onmessage = function (e) {
    var s = e.data;
    postMessage(_encrypt(key, s));
  }
}
function _encrypt(k, s) {
  return 'encrypted-' + k + ' ' + s;
}
```

For decrypting:

```
onmessage = function (e) {
  var key = e.data;
  e.ports[0].onmessage = function (e) {
    var s = e.data;
    postMessage(_decrypt(key, s));
  }
}
function _decrypt(k, s) {
  return s.substr(s.indexOf(' ')+1);
}
```

Notice how the users of the API don't have to even know that this is happening — the API hasn't changed; the library can delegate to subworkers without changing its API, even though it is accepting data using message channels.

View this example online.

# 10.1.3 Tutorials $S^{p12}$

10.1.3.1 Creating a dedicated worker  $\, \delta^{\tt p12}$ 

This section is non-normative.

Creating a worker requires a URL to a JavaScript file. The <u>Worker()<sup>p1217</sup></u> constructor is invoked with the URL to that file as its only argument; a worker is then created and returned:

```
var worker = new Worker('helper.js');
```

If you want your worker script to be interpreted as a module script  $p^{1072}$  instead of the default classic script  $p^{1072}$ , you need to use a 1206

var worker = new Worker('helper.mjs', { type: "module" });

## 10.1.3.2 Communicating with a dedicated worker $\S^{\tt p12}$

This section is non-normative.

Dedicated workers use MessagePort<sup>p1185</sup> objects behind the scenes, and thus support all the same features, such as sending structured data, transferring binary data, and transferring other ports.

To receive messages from a dedicated worker, use the <u>onmessage<sup>p1217</sup></u> event handler IDL attribute<sup>p1118</sup> on the <u>Worker<sup>p1216</sup></u> object:

```
worker.onmessage = function (event) { ... };
```

You can also use the addEventListener() method.

# Note

The implicit MessagePort<sup>p1185</sup> used by dedicated workers has its port message queue<sup>p1185</sup> implicitly enabled when it is created, so there is no equivalent to the MessagePort<sup>p1185</sup> interface's start()<sup>p1188</sup> method on the Worker<sup>p1216</sup> interface.

To send data to a worker, use the postMessage()<sup>p1217</sup> method. Structured data can be sent over this communication channel. To send ArrayBuffer objects efficiently (by transferring them rather than cloning them), list them in an array in the second argument.

```
worker.postMessage({
    operation: 'find-edges',
    input: buffer, // an ArrayBuffer object
    threshold: 0.6,
}, [buffer]);
```

To receive a message inside the worker, the <u>onmessage<sup>p1210</sup></u> event handler IDL attribute<sup>p1118</sup> is used.

```
onmessage = function (event) { ... };
```

You can again also use the <a href="https://www.addeventListener(">addEventListener()</a> method.

In either case, the data is provided in the event object's data<sup>p1169</sup> attribute.

To send messages back, you again use postMessage() p1210. It supports the structured data in the same manner.

postMessage(event.data.input, [event.data.input]); // transfer the buffer back

#### 10.1.3.3 Shared workers $S^{p12}$

This section is non-normative.

Shared workers are identified by the URL of the script used to create it, optionally with an explicit name. The name allows multiple instances of a particular shared worker to be started.

Shared workers are scoped by <u>origin<sup>p890</sup></u>. Two different sites using the same names will not collide. However, if a page tries to use the same shared worker name as another page on the same site, but with a different script URL, it will fail.

Creating shared workers is done using the <u>SharedWorker()</u><sup>p1218</sup></sup> constructor. This constructor takes the URL to the script to use for its first argument, and the name of the worker, if any, as the second argument.</sup>

MDN

Communicating with shared workers is done with explicit <u>MessagePort<sup>p1185</sup></u> objects. The object returned by the <u>SharedWorker()<sup>p1218</sup></u> constructor holds a reference to the port on its <u>port<sup>p1218</sup></u> attribute.

```
worker.port.onmessage = function (event) { ... };
worker.port.postMessage('some message');
worker.port.postMessage({ foo: 'structured', bar: ['data', 'also', 'possible']});
```

Inside the shared worker, new clients of the worker are announced using the <u>connect<sup>p1451</sup></u> event. The port for the new client is given by the event object's <u>source<sup>p1170</sup></u> attribute.

```
onconnect = function (event) {
  var newPort = event.source;
  // set up a listener
  newPort.onmessage = function (event) { ... };
  // send a message back to the port
  newPort.postMessage('ready!'); // can also send structured data, of course
};
```

# **10.2 Infrastructure** § p12

This standard defines two kinds of workers: dedicated workers, and shared workers. Dedicated workers, once created, are linked to their creator, but message ports can be used to communicate from a dedicated worker to multiple other browsing contexts or workers. Shared workers, on the other hand, are named, and once created any script running in the same origin<sup>P890</sup> can obtain a reference to that worker and communicate with it. *Service Workers* defines a third kind. [SW]<sup>p1462</sup>

## 10.2.1 The global scope §p12

The global scope is the "inside" of a worker.

# 10.2.1.1 The WorkerGlobalScope<sup>p1208</sup> common interface §<sup>p12</sup>

```
[Exposed=Worker]
interface WorkerGlobalScope : EventTarget {
  readonly attribute WorkerGlobalScope self;
  readonly attribute WorkerLocation location;
  readonly attribute WorkerNavigator navigator;
  undefined importScripts(ScriptURLString... urls);
  attribute OnErrorEventHandler onerror;
  attribute EventHandler onlanguagechange;
  attribute EventHandler onoffline;
  attribute EventHandler ononline;
  attribute EventHandler onrejectionhandled;
  attribute EventHandler onunhandledrejection;
};
```

<u>WorkerGlobalScope<sup>p1208</sup></u> serves as the base class for specific types of worker global scope objects, including <u>DedicatedWorkerGlobalScope<sup>p1210</sup></u>, <u>SharedWorkerGlobalScope<sup>p1210</sup></u>, and <u>ServiceWorkerGlobalScope</u>.

A <u>WorkerGlobalScope<sup>p1208</sup></u> object has an associated **owner set** (a <u>set</u> of <u>Document<sup>p128</sup></u> and <u>WorkerGlobalScope<sup>p1208</sup></u> objects). It is initially empty and populated when the worker is created or obtained.

Note

It is a <u>set</u>, instead of a single owner, to accommodate <u>SharedWorkerGlobalScope<sup>p1210</sup></u> objects.

( MD)

A <u>WorkerGlobalScope<sup>p1208</sup></u> object has an associated **type** ("classic" or "module"). It is set during creation.

A WorkerGlobalScope<sup>p1208</sup> object has an associated **url** (null or a URL). It is initially null.

A <u>WorkerGlobalScope<sup>p1208</sup></u> object has an associated **name** (a string). It is set during creation.

## Note

The <u>name<sup>p1209</sup></u> can have different semantics for each subclass of <u>WorkerGlobalScope<sup>p1208</sup></u>. For <u>DedicatedWorkerGlobalScope<sup>p1210</sup></u> instances, it is simply a developer-supplied name, useful mostly for debugging purposes. For <u>SharedWorkerGlobalScope<sup>p1210</sup></u> instances, it allows obtaining a reference to a common shared worker via the <u>SharedWorker()<sup>p1218</sup></u> constructor. For <u>ServiceWorkerGlobalScope</u> objects, it doesn't make sense (and as such isn't exposed through the JavaScript API at all).

A <u>WorkerGlobalScope<sup>p1208</sup></u> object has an associated **policy container** (a <u>policy container<sup>p909</sup></u>). It is initially a new <u>policy container<sup>p909</sup></u>.

A <u>WorkerGlobalScope<sup>p1208</sup></u> object has an associated **embedder policy** (an <u>embedder policy</u><sup>p904</sup>).

A WorkerGlobalScope<sup>p1208</sup> object has an associated module map. It is a module map<sup>p1101</sup>, initially empty.

A <u>WorkerGlobalScope<sup>p1208</sup></u> object has an associated **cross-origin isolated capability** boolean. It is initially false.

# For web developers (non-normative)

# workerGlobal.<u>self<sup>p1209</sup></u>

Returns workerGlobal.

#### workerGlobal.location<sup>p1209</sup>

Returns *workerGlobal*'s <u>WorkerLocation</u><sup>p1221</sup> object.

# workerGlobal.navigator<sup>p1221</sup>

Returns *workerGlobal*'s <u>WorkerNavigator</u><sup>p1221</sup> object.

# workerGlobal.importScripts<sup>p1220</sup>(...urls)

Fetches each <u>URL</u> in *urls*, executes them one-by-one in the order they are passed, and then returns (or throws if something went amiss).

The **self** attribute must return the <u>WorkerGlobalScope<sup>p1208</sup></u> object itself.

The **location** attribute must return the <u>WorkerLocation<sup>p1221</sup></u> object whose associated <u>WorkerGlobalScope object<sup>p1221</sup></u> is the <u>WorkerGlobalScope<sup>p1208</sup></u> object.

# Note

While the WorkerLocation<sup>p1221</sup> object is created after the WorkerGlobalScope<sup>p1208</sup> object, this is not problematic as it cannot be observed from script.

The following are the <u>event handlers<sup>p1117</sup></u> (and their corresponding <u>event handler event types<sup>p1120</sup></u>) that must be supported, as <u>event handler IDL attributes<sup>p1118</sup></u>, by objects implementing the <u>WorkerGlobalScope<sup>p1208</sup></u> interface:

Event handler <sup>p1117</sup>	Event handler event type <sup>p1120</sup>
onerror	error <sup>p1451</sup>
onlanguagechange	languagechange <sup>p1451</sup>
onoffline	offline <sup>p1452</sup>
ononline	online <sup>p1452</sup>
onrejectionhandled	<pre>rejectionhandled<sup>p1452</sup></pre>
onunhandledrejection	unhandledrejection <sup>p1452</sup>

# **10.2.1.2 Dedicated workers and the DedicatedWorkerGlobalScope**<sup>p1210</sup> **interface** §<sup>p12</sup>

[IDL [Global=(Worker,DedicatedWorker),Exposed=DedicatedWorker]

```
interface DedicatedWorkerGlobalScope : WorkerGlobalScope {
   [Replaceable] readonly attribute DOMString name;
   undefined postMessage(any message, sequence<object> transfer);
   undefined postMessage(any message, optional StructuredSerializeOptions options = {});
   undefined close();
   attribute EventHandler onmessage;
   attribute EventHandler onmessage;
};
```

DedicatedWorkerGlobalScope<sup>p1210</sup> objects act as if they had an implicit MessagePort<sup>p1185</sup> associated with them. This port is part of a channel that is set up when the worker is created, but it is not exposed. This object must never be garbage collected before the DedicatedWorkerGlobalScope<sup>p1210</sup> object.

All messages received by that port must immediately be retargeted at the <u>DedicatedWorkerGlobalScope<sup>p1210</sup></u> object.

#### For web developers (non-normative)

# dedicatedWorkerGlobal.name<sup>p1210</sup>

Returns *dedicatedWorkerGlobal*'s <u>name<sup>p1209</sup></u>, i.e. the value given to the <u>Worker<sup>p1216</sup></u> constructor. Primarily useful for debugging.

# dedicatedWorkerGlobal.postMessage<sup>p1210</sup>(message [, transfer ])

# dedicatedWorkerGlobal.postMessage<sup>p1210</sup>(message [, { transfer<sup>p1185</sup> } ])

Clones *message* and transmits it to the <u>Worker<sup>p1216</sup></u> object associated with *dedicatedWorkerGlobal*. *transfer* can be passed as a list of objects that are to be transferred rather than cloned.

# dedicatedWorkerGlobal.close<sup>p1210</sup>()

Aborts dedicatedWorkerGlobal.

The name getter steps are to return this's name<sup>p1209</sup>. Its value represents the name given to the worker using the <u>Worker<sup>p1216</sup></u> constructor, used primarily for debugging purposes.</u></sup>

The **postMessage**(*message*, *transfer*) and **postMessage**(*message*, *options*) methods on <u>DedicatedWorkerGlobalScope<sup>p1210</sup></u> objects act as if, when invoked, it immediately invoked the respective <u>postMessage(*message*, *transfer*)<sup>p1187</sup></u> and <u>postMessage(*message*, *options*)<sup>p1187</sup> on the port, with the same arguments, and returned the same return value.</u>

To **close a worker**, given a *workerGlobal*, run these steps:

- 1. Discard any tasks<sup>p1105</sup> that have been added to *workerGlobal*'s relevant agent<sup>p1061</sup>'s event loop<sup>p1104</sup>'s task queues<sup>p1105</sup>.
- 2. Set workerGlobal's closing<sup>1211</sup> flag to true. (This prevents any further tasks from being queued.)

The close() method steps are to close a worker plane given this.

The following are the <u>event handlers<sup>p1117</sup></u> (and their corresponding <u>event handler event types<sup>p1120</sup></u>) that must be supported, as <u>event handler IDL attributes<sup>p1118</sup></u>, by objects implementing the <u>DedicatedWorkerGlobalScope<sup>p1210</sup></u> interface:

Event handler <sup>p1117</sup>	Event handler event type <sup>p1120</sup>	
onmessage	message <sup>p1451</sup>	
onmessageerror	messageerror <sup>p1451</sup>	

# 10.2.1.3 Shared workers and the <u>SharedWorkerGlobalScope</u><sup>p1210</sup> interface §<sup>p12</sup>

```
IDL [Global=(Worker, SharedWorker), Exposed=SharedWorker]
interface SharedWorkerGlobalScope : WorkerGlobalScope {
    [Replaceable] readonly attribute DOMString name;
```

```
undefined close();
attribute EventHandler onconnect;
};
```

A <u>SharedWorkerGlobalScope<sup>p1210</sup></u> object has an associated **constructor origin**, **constructor url**, and **credentials**. They are initialized when the <u>SharedWorkerGlobalScope<sup>p1210</sup></u> object is created, in the <u>run a worker<sup>p1212</sup></u> algorithm.

Shared workers receive message ports through  $connect^{p1451}$  events on their <u>SharedWorkerGlobalScope^{p1210</u> object for each connection.

For web developers (non-normative)
sharedWorkerGlobal. <u>name<sup>p1211</sup></u>
Returns <i>sharedWorkerGlobal</i> 's <u>name<sup>p1209</sup></u> , i.e. the value given to the <u>SharedWorker<sup>p1218</sup></u> constructor. Multiple <u>SharedWorker<sup>p1218</sup></u>
objects can correspond to the same shared worker (and <u>SharedWorkerGlobalScope<sup>p1210</sup>)</u> , by reusing the same name.
<pre>sharedWorkerGlobal.close<sup>p1211</sup>()</pre>
Aborts sharedWorkerGlobal.

The name getter steps are to return this's name  $p^{1209}$ . Its value represents the name that can be used to obtain a reference to the worker using the <u>SharedWorker</u> constructor.

The **close()** method steps are to <u>close a worker<sup>p1210</sup></u> given this.

The following are the <u>event handlers<sup>p1117</sup></u> (and their corresponding <u>event handler event types<sup>p1120</sup></u>) that must be supported, as <u>event handler IDL attributes<sup>p1118</sup></u>, by objects implementing the <u>SharedWorkerGlobalScope<sup>p1210</sup></u> interface:

 Event handler<sup>p1117</sup>
 Event handler event type<sup>p1120</sup>

 onconnect
 connect<sup>p1451</sup>

# 10.2.2 The event loop $S^{p12}$

A worker event  $loop^{p1105}$ 's task queues<sup>p1105</sup> only have events, callbacks, and networking activity as tasks<sup>p1105</sup>. These worker event loops<sup>p1105</sup> are created by the <u>run a worker p1212</u> algorithm.

Each <u>WorkerGlobalScope<sup>p1208</sup></u> object has a **closing** flag, which must be initially false, but which can get set to true by the algorithms in the processing model section below.

Once the <u>WorkerGlobalScope<sup>p1208</sup></u>'s <u>closing<sup>p1211</sup></u> flag is set to true, the <u>event loop<sup>p1104</sup></u>'s <u>task queues<sup>p1105</sup></u> must discard any further <u>tasks<sup>p1105</sup></u> that would be added to them (tasks already on the queue are unaffected except where otherwise specified). Effectively, once the <u>closing<sup>p1211</sup></u> flag is true, timers stop firing, notifications for all pending background operations are dropped, etc.

# 10.2.3 The worker's lifetime $S^{p12}$

Workers communicate with other workers and with Window<sup>p913</sup>s through message channels<sup>p1182</sup> and their MessagePort<sup>p1185</sup> objects.

Each <u>WorkerGlobalScope <sup>p1208</sup></u> object *worker global scope* has a list of **the worker's ports**, which consists of all the <u>MessagePort <sup>p1185</sup></u> objects that are entangled with another port and that have one (but only one) port owned by *worker global scope*. This list includes the implicit <u>MessagePort <sup>p1185</sup></u> in the case of <u>dedicated workers <sup>p1210</sup></u>.

Given an <u>environment settings object<sup>p1064</sup></u> *o* when creating or obtaining a worker, the **relevant owner to add** depends on the type of <u>global object<sup>p1065</sup></u> specified by *o*. If *o*'s <u>global object<sup>p1065</sup></u> is a <u>WorkerGlobalScope<sup>p1208</sup></u> object (i.e., if we are creating a nested dedicated worker), then the relevant owner is that global object. Otherwise, *o*'s <u>global object<sup>p1065</sup></u> is a <u>Window<sup>p913</sup></u> object, and the relevant owner is that <u>Window<sup>p913</sup></u>'s <u>associated Document<sup>p915</sup></u>.

A worker is said to be a **permissible worker** if its <u>WorkerGlobalScope<sup>p1208</sup></u>'s <u>owner set<sup>p1208</sup></u> is not <u>empty</u> or:

- its owner set p1208 has been empty for no more than a short implementation-defined timeout value,
- its WorkerGlobalScope<sup>p1208</sup> object is a SharedWorkerGlobalScope<sup>p1210</sup> object (i.e., the worker is a shared worker), and
- the user agent has a <u>navigable<sup>p978</sup></u> whose <u>active document<sup>p978</sup></u> is not <u>completely loaded<sup>p1052</sup></u>.

## Note

The second part of this definition allows a shared worker to survive for a short time while a page is loading, in case that page is going to contact the shared worker again. This can be used by user agents as a way to avoid the cost of restarting a shared worker used by a site when the user is navigating from page to page within that site.

A worker is said to be an **active needed worker** if any of its <u>owners<sup>p1208</sup></u> are either <u>Document<sup>p128</sup></u> objects that are <u>fully active<sup>p992</sup></u> or <u>active needed workers<sup>p1212</sup></u>.

A worker is said to be a **protected worker** if it is an <u>active needed worker<sup>p1212</sup></u> and either it has outstanding timers, database transactions, or network connections, or its list of <u>the worker's ports<sup>p1211</sup></u> is not empty, or its <u>WorkerGlobalScope<sup>p1208</sup></u> is actually a <u>SharedWorkerGlobalScope<sup>p1210</sup></u> object (i.e., the worker is a shared worker).

A worker is said to be a **suspendable worker** if it is not an <u>active needed worker<sup>p1212</sup></u> but it is a <u>permissible worker<sup>p1212</sup></u>.

## 10.2.4 Processing model §p12

When a user agent is to **run a worker** for a script with <u>Worker<sup>p1216</sup></u> or <u>SharedWorker<sup>p1218</sup></u> object *worker*, <u>URL</u> *url*, <u>environment settings</u> object <u>p1064</u> *outside settings*, <u>MessagePort<sup>p1185</sup></u> *outside port*, and a <u>WorkerOptions<sup>p1216</sup></u> dictionary *options*, it must run the following steps.

- 1. Let *is shared* be true if *worker* is a <u>SharedWorker<sup>p1218</sup></u> object, and false otherwise.
- 2. Let owner be the relevant owner to add<sup>p1211</sup> given outside settings.
- 3. Let unsafeWorkerCreationTime be the unsafe shared current time.
- Let agent be the result of <u>obtaining a dedicated/shared worker agent<sup>p1062</sup></u> given *outside settings* and *is shared*. Run the rest
  of these steps in that agent.
- 5. Let *realm execution context* be the result of <u>creating a new realm<sup>p1065</sup></u> given *agent* and the following customizations:
  - For the global object, if *is shared* is true, create a new <u>SharedWorkerGlobalScope<sup>p1210</sup></u> object. Otherwise, create a new <u>DedicatedWorkerGlobalScope<sup>p1210</sup></u> object.
- 6. Let worker global scope be the global object<sup>p1065</sup> of realm execution context's Realm component.

#### Note

This is the **DedicatedWorkerGlobalScope<sup>p1210</sup>** or **SharedWorkerGlobalScope<sup>p1210</sup>** object created in the previous step.

- 7. <u>Set up a worker environment settings object<sup>p1215</sup></u> with *realm execution context, outside settings*, and *unsafeWorkerCreationTime*, and let *inside settings* be the result.
- 8. Set worker global scope's <u>name<sup>p1209</sup></u> to the value of options's name member.
- 9. <u>Append</u> owner to worker global scope's <u>owner set<sup>p1208</sup></u>.
- 10. If *is shared* is true, then:
  - 1. Set worker global scope's constructor origin<sup>p1211</sup> to outside settings's origin<sup>p1064</sup>.
  - 2. Set worker global scope's constructor url<sup>p1211</sup> to url.
  - 3. Set *worker global scope*'s <u>type<sup>p1209</sup></u> to the value of *options*'s type member.
  - 4. Set worker global scope's credentials<sup>p1211</sup> to the value of options's credentials member.
- 11. Let destination be "sharedworker" if is shared is true, and "worker" otherwise.
- 12. Obtain *script* by switching on the value of *options*'s type member:

→ "classic"

<u>Fetch a classic worker script<sup>p1075</sup></u> given *url*, *outside settings*, *destination*, *inside settings*, and with *onComplete* and *performFetch* as defined below.

⇔ "module"

<u>Fetch a module worker script graph</u><sup>p1077</sup> given *url*, *outside settings*, *destination*, the value of the credentials member of options, inside settings, and with *onComplete* and *performFetch* as defined below.

In both cases, let *performFetch* be the following <u>perform the fetch hook</u><sup>p1074</sup></sup> given*request*,*isTopLevel*<sup><math>p1074</sup></sup> and*processCustomFetchResponse*<sup><math>p1074</sup>:</sup></sup>

- If isTopLevel is false, <u>fetch</u> request with <u>processResponseConsumeBody</u> set to processCustomFetchResponse, and abort these steps.
- 2. Set request's reserved client to inside settings.
- 3. <u>Fetch request with processResponseConsumeBody</u> set to the following steps given <u>response</u> response and null, failure, or a <u>byte sequence</u> bodyBytes:
  - 1. Set worker global scope's url<sup>p1209</sup> to response's url.
  - Initialize worker global scope's policy container<sup>p910</sup> given worker global scope, response, and inside settings.
  - 3. If the <u>Run CSP initialization for a global object</u> algorithm returns "Blocked" when executed upon *worker* global scope, set response to a <u>network error</u>. [CSP]<sup>p1456</sup>
  - 4. If worker global scope's embedder policy<sup>p1209</sup>'s value<sup>p904</sup> is compatible with cross-origin isolation<sup>p904</sup> and is shared is true, then set agent's agent cluster's cross-origin isolation mode<sup>p1061</sup> to "logical<sup>p991</sup>" or "concrete<sup>p991</sup>". The one chosen is implementation-defined.

This really ought to be set when the agent cluster is created, which requires a redesign of this section.

- 5. If the result of <u>checking a global object's embedder policy</u><sup>p905</sup> with *worker global scope*, *outside settings*, and *response* is false, then set *response* to a <u>network error</u>.
- Set worker global scope's cross-origin isolated capability<sup>p1209</sup> to true if agent's agent cluster's cross-origin isolation mode<sup>p1061</sup> is "concrete<sup>p991</sup>".
- If *is shared* is false and *owner*'s <u>cross-origin isolated capability<sup>p1064</sup></u> is false, then set *worker global scope*'s <u>cross-origin isolated capability<sup>p1209</sup></u> to false.
- If *is shared* is false and *response*'s <u>url</u>'s <u>scheme</u> is "data", then set *worker global scope*'s <u>cross-origin</u> <u>isolated capability<sup>p1209</sup></u> to false.

# Note

This is a conservative default for now, while we figure out how workers in general, and data: URL workers in particular (which are cross-origin from their owner), will be treated in the context of permissions policies. See w3c/webappsec-permissions-policy issue #207 for more details.

9. Run processCustomFetchResponse with response and bodyBytes.

In both cases, let onComplete given script be the following steps:

- 1. If *script* is null or if *script*'s <u>error to rethrow</u><sup>p1072</sup> is non-null, then:
  - Queue a global task <sup>p1106</sup> on the DOM manipulation task source <sup>p1115</sup> given worker's relevant global object <sup>p1071</sup> to fire an event named error <sup>p1451</sup> at worker.
  - 2. Run the <u>environment discarding steps<sup>p1064</sup></u> for *inside settings*.
  - 3. Abort these steps.
- 2. Associate worker with worker global scope.
- 3. Let inside port be a <u>new MessagePort plass</u> object in inside settings's <u>realm plass</u>.

- 4. Associate inside port with worker global scope.
- 5. Entangle<sup>p1186</sup> outside port and inside port.
- 6. Create a new <u>WorkerLocation<sup>p1221</sup></u> object and associate it with *worker global scope*.
- Closing orphan workers: Start monitoring the worker such that no sooner than it stops being a protected worker<sup>p1212</sup>, and no later than it stops being a permissible worker<sup>p1212</sup>, worker global scope's closing<sup>p1211</sup> flag is set to true.
- 8. Suspending workers: Start monitoring the worker, such that whenever worker global scope's closing<sup>p1211</sup> flag is false and the worker is a suspendable worker<sup>p1212</sup>, the user agent suspends execution of script in that worker until such time as either the closing<sup>p1211</sup> flag switches to true or the worker stops being a suspendable worker<sup>p1212</sup>.
- 9. Set inside settings's execution ready flag<sup>p1064</sup>.
- If script is a classic script<sup>p1072</sup>, then run the classic script<sup>p1083</sup> script. Otherwise, it is a module script<sup>p1072</sup>; run the module script<sup>p1084</sup> script.

#### Note

In addition to the usual possibilities of returning a value or failing due to an exception, this could be prematurely aborted<sup>p1085</sup> by the terminate a worker<sup>p1214</sup> algorithm defined below.

- 11. Enable outside port's port message queue<sup>p1185</sup>.
- 12. If *is shared* is false, enable the port message queue<sup>p1185</sup> of the worker's implicit port.
- 13. If is shared is true, then queue a global task <sup>p1106</sup> on DOM manipulation task source<sup>p1115</sup> given worker global scope to fire an event named connect<sup>p1451</sup> at worker global scope, using MessageEvent<sup>p1169</sup>, with the data<sup>p169</sup> attribute initialized to the empty string, the ports<sup>p1170</sup> attribute initialized to a new frozen array containing inside port, and the source<sup>p1170</sup> attribute initialized to inside port.
- Enable the <u>client message queue</u> of the <u>ServiceWorkerContainer</u> object whose associated <u>service worker client</u> is worker global scope's <u>relevant settings object<sup>p1071</sup></u>.
- 15. **Event loop**: Run the <u>responsible event loop</u><sup>p1064</sup> specified by *inside settings* until it is destroyed.

# Note

The handling of events or the execution of callbacks by  $tasks^{p1105}$  run by the event loop <sup>p1104</sup> might get prematurely aborted <sup>p1085</sup> by the terminate a worker <sup>p1214</sup> algorithm defined below.

## Note

The worker processing model remains on this step until the event loop is destroyed, which happens after the closing<sup>p1211</sup></sup> flag is set to true, as described in the <u>event loop</u><sup><math>p1104</sup></sup> processing model.</sup></sup>

- 16. <u>Clear</u> the worker global scope's map of active timers<sup>p1143</sup>.
- 17. Disentangle all the ports in the list of the worker's ports<sup>p1211</sup>.
- 18. Empty worker global scope's owner set<sup>p1208</sup>.

When a user agent is to **terminate a worker** it must run the following steps in parallel<sup>p43</sup> with the worker's main loop (the "<u>run a</u> worker<sup>p1212</sup>" processing model defined above):

- 1. Set the worker's <u>WorkerGlobalScope<sup>p1208</sup></u> object's <u>closing<sup>p1211</sup></u> flag to true.
- If there are any tasks<sup>p1105</sup> queued in the WorkerGlobalScope<sup>p1208</sup> object's relevant agent<sup>p1061</sup>'s event loop<sup>p1104</sup>'s task queues<sup>p1105</sup>, discard them without processing them.
- 3. <u>Abort the script<sup>p1085</sup></u> currently running in the worker.
- If the worker's <u>WorkerGlobalScope<sup>p1208</sup></u> object is actually a <u>DedicatedWorkerGlobalScope<sup>p1210</sup></u> object (i.e. the worker is a dedicated worker), then empty the <u>port message queue<sup>p1185</sup></u> of the port that the worker's implicit port is entangled with.

User agents may invoke the terminate a worker<sup>p1214</sup> algorithm when a worker stops being an active needed worker<sup>p1212</sup> and the worker

# 10.2.5 Runtime script errors §p12

Whenever an uncaught runtime script error occurs in one of the worker's scripts, if the error did not occur while handling a previous script error, the user agent must report the error<sup>p1085</sup> for that script<sup>p1072</sup>, with the position (line number and column number) where the error occurred, using the WorkerGlobalScope<sup>p1208</sup> object as the target.

For shared workers, if the error is still not handled<sup>p1085</sup> afterwards, the error may be reported to a developer console.

For dedicated workers, if the error is still <u>not handled<sup>p1085</sup></u> afterwards, the user agent must <u>queue a task<sup>p1106</sup></u> to run these steps:

- Let notHandled be the result of firing an event named error<sup>p1451</sup> at the Worker<sup>p1216</sup> object associated with the worker, using ErrorEvent<sup>p1096</sup>, with the cancelable attribute initialized to true, the message<sup>p1087</sup>, filename<sup>p1087</sup>, lineno<sup>p1087</sup>, and colno<sup>p1087</sup> attributes initialized appropriately, and the error<sup>p1087</sup> attribute initialized to null.
- If notHandled is true, then the user agent must act as if the uncaught runtime script error had occurred in the global scope that the <u>Worker<sup>p1216</sup></u> object is in, thus repeating the entire runtime script error reporting process one level up.

If the implicit port connecting the worker to its <u>Worker<sup>p1216</sup></u> object has been disentangled (i.e. if the parent worker has been terminated), then the user agent must act as if the <u>Worker<sup>p1216</sup></u> object had no <u>error<sup>p1451</sup></u> event handler and as if that worker's <u>onerror<sup>p1209</sup></u> attribute was null, but must otherwise act as described above.

## Note

Thus, error reports propagate up to the chain of dedicated workers up to the original <u>Document<sup>p128</sup></u>, even if some of the workers along this chain have been terminated and garbage collected.

The task source<sup>p1105</sup> for the task mentioned above is the <u>DOM manipulation task source<sup>p1115</sup></u>.

## 10.2.6 Creating workers §<sup>p12</sup>

10.2.6.1 The AbstractWorker<sup>p1215</sup> mixin §<sup>p12</sup>

```
IDL interface mixin AbstractWorker {
    attribute EventHandler onerror;
};
```

The following are the <u>event handlers<sup>p1117</sup></u> (and their corresponding <u>event handler event types<sup>p1120</sup></u>) that must be supported, as <u>event handler IDL attributes<sup>p1118</sup></u>, by objects implementing the <u>AbstractWorker<sup>p1215</sup></u> interface:

Event handler <sup>p1117</sup>	Event handler event type <sup>p1120</sup>
onerror	<u>error<sup>p1451</sup></u>

MDN 🗸

# 10.2.6.2 Script settings for workers $\delta^{p12}$

To **set up a worker environment settings object**, given a JavaScript execution context execution context, an <u>environment settings</u> <u>object</u><sup>p1064</sup> *outside settings*, and a number *unsafeWorkerCreationTime*:

- 1. Let inherited origin be outside settings's origin<sup>p1064</sup>.
- 2. Let realm be the value of execution context's Realm component.
- 3. Let worker global scope be realm's global object<sup>p1065</sup>.
- 4. Let settings object be a new environment settings object<sup>p1064</sup> whose algorithms are defined as follows:

#### The realm execution context<sup>p1064</sup>

Return execution context.

# The module map<sup>p1064</sup>

Return worker global scope's module map<sup>p1209</sup>.

# The API base URL<sup>p1064</sup>

Return worker global scope's url<sup>p1209</sup>.

# The origin<sup>p1064</sup>

Return a unique opaque origin<sup>p890</sup> if worker global scope's url<sup>p1209</sup>'s scheme is "data", and inherited origin otherwise.

#### The policy container p1064

Return worker global scope's policy container<sup>p1209</sup>.

# The cross-origin isolated capability p1064

Return worker global scope's cross-origin isolated capability<sup>p1209</sup>.

#### The time origin<sup>p1064</sup>

Return the result of coarsening unsafeWorkerCreationTime with worker global scope's cross-origin isolated capability<sup>p1209</sup>.

- Set settings object's id<sup>p1063</sup> to a new unique opaque string, creation URL<sup>p1063</sup> to worker global scope's url, top-level creation URL<sup>p1063</sup> to null, target browsing context<sup>p1064</sup> to null, and active service worker<sup>p1064</sup> to null.
- If worker global scope is a <u>DedicatedWorkerGlobalScope<sup>p1210</sup></u> object, then set settings object's <u>top-level origin<sup>p1064</sup></u> to outside settings's <u>top-level origin<sup>p1064</sup></u>.
- 7. Otherwise, set *settings object*'s top-level origin<sup>p1064</sup> to an implementation-defined value.

See <u>Client-Side Storage Partitioning</u> for the latest on properly defining this.

- 8. Set realm's [[HostDefined]] field to settings object.
- 9. Return settings object.

# 10.2.6.3 Dedicated workers and the Worker<sup>p1216</sup> interface §<sup>p12</sup>

```
IDL
    [Exposed=(Window,DedicatedWorker,SharedWorker)]
    interface Worker : EventTarget {
      constructor(ScriptURLString scriptURL, optional WorkerOptions options = {});
      undefined terminate();
      undefined postMessage(any message, sequence<object> transfer);
      undefined postMessage(any message, optional <u>StructuredSerializeOptions</u> options = {});
      attribute EventHandler onmessage;
      attribute EventHandler onmessageerror;
    };
    dictionary WorkerOptions {
      WorkerType type = "classic";
      RequestCredentials = "same-origin"; // credentials is only used if type is "module"
      DOMString name = "";
    };
    enum WorkerType { "classic", "module" };
    Worker includes AbstractWorker;
```

MDN /

# For web developers (non-normative)

# worker = new Worker<sup>p1217</sup>(scriptURL [, options ])

Returns a new <u>Worker<sup>p1216</sup></u> object. *scriptURL* will be fetched and executed in the background, creating a new global environment for which *worker* represents the communication channel. *options* can be used to define the <u>name<sup>p1209</sup></u> of that global environment via the name option, primarily for debugging purposes. It can also ensure this new global environment supports JavaScript modules (specify type: "module"), and if that is specified, can also be used to specify how *scriptURL* is fetched through the credentials option.

## worker.terminate<sup>p1217</sup>()

Aborts worker's associated global environment.

# worker.postMessage<sup>p1217</sup>(message [, transfer ])

# worker.postMessage<sup>p1217</sup>(message [, { transfer<sup>p1185</sup> } ])

Clones *message* and transmits it to *worker*'s global environment. *transfer* can be passed as a list of objects that are to be transferred rather than cloned.

The **terminate()** method, when invoked, must cause the <u>terminate a worker<sup>p1214</sup></u> algorithm to be run on the worker with which the object is associated.

Worker<sup>p1216</sup> objects act as if they had an implicit MessagePort<sup>p1185</sup> associated with them. This port is part of a channel that is set up when the worker is created, but it is not exposed. This object must never be garbage collected before the Worker<sup>p1216</sup> object.

All messages received by that port must immediately be retargeted at the Worker<sup>p1216</sup> object.

The **postMessage**(*message*, *transfer*) and **postMessage**(*message*, *options*) methods on <u>Worker<sup>p1216</sup></u> objects act as if, when invoked, they immediately invoked the respective <u>postMessage(*message*, *transfer*)<sup>p1187</sup></u> and <u>postMessage(*message*, *options*)<sup>p1187</sup> on the port, with the same arguments, and returned the same return value.</u>

## Example

```
The postMessage()<sup>p1217</sup> method's first argument can be structured data:
```

worker.postMessage({opcode: 'activate', device: 1938, parameters: [23, 102]});

The following are the <u>event handlers<sup>p1117</sup></u> (and their corresponding <u>event handler event types<sup>p1120</sup></u>) that must be supported, as <u>event handler IDL attributes<sup>p1118</sup></u>, by objects implementing the <u>Worker<sup>p1216</sup></u> interface:

Event handler <sup>p1117</sup>	Event handler event type <sup>p1120</sup>	
onmessage	message <sup>p1451</sup>	
onmessageerror	messageerror <sup>p1451</sup>	

When the **Worker**(*scriptURL*, *options*) constructor is invoked, the user agent must run the following steps:

- 1. Let *outside settings* be the <u>current settings object<sup>p1070</sup></u>.
- 2. Let worker URL be the result of encoding-parsing a URL<sup>996</sup> given scriptURL, relative to outside settings.

## Note

Any <u>same-origin<sup>p891</sup></u> URL (including <u>blob</u>: URLs) can be used. <u>data</u>: URLs can also be used, but they create a worker with an <u>opaque origin<sup>p890</sup></u>.

- 3. If *worker URL* is failure, then throw a <u>"SyntaxError" DOMException</u>.
- 4. Let *worker* be a new <u>Worker<sup>p1216</sup></u> object.
- 5. Let outside port be a <u>new MessagePort <sup>p1185</sup></u> in outside settings's <u>realm<sup>p1065</sup></u>.
- 6. Associate the outside port with worker.
- 7. Run this step in parallel<sup>p43</sup>:
  - 1. <u>Run a worker<sup>p1212</sup></u> given worker, worker URL, outside settings, outside port, and options.

10.2.6.4 Shared workers and the <u>SharedWorker<sup>p1218</sup></u> interface §<sup>p12</sup>



#### For web developers (non-normative)

# sharedWorker = new SharedWorker<sup>p1218</sup>(scriptURL [, name ])

Returns a new <u>SharedWorker<sup>p1218</sup></u> object. *scriptURL* will be fetched and executed in the background, creating a new global environment for which *sharedWorker* represents the communication channel. *name* can be used to define the <u>name<sup>p1209</sup></u> of that global environment.

# sharedWorker = new SharedWorker<sup>p1218</sup>(scriptURL [, options ])

Returns a new <u>SharedWorker</u><sup>p1218</sup> object. *scriptURL* will be fetched and executed in the background, creating a new global environment for which *sharedWorker* represents the communication channel. *options* can be used to define the <u>name</u><sup>p1209</sup> of that global environment via the name option. It can also ensure this new global environment supports JavaScript modules (specify type: "module"), and if that is specified, can also be used to specify how *scriptURL* is fetched through the credentials option. Note that attempting to construct a shared worker with *options* whose type or credentials values mismatch an existing shared worker will cause the returned *sharedWorker* to fire an error event and not connect to the existing shared worker.

## sharedWorker.port<sup>p1218</sup>

Returns *sharedWorker*'s <u>MessagePort</u><sup>p1185</sup> object which can be used to communicate with the global environment.

The **port** attribute must return the value it was assigned by the object's constructor. It represents the <u>MessagePort p1185</u> for communicating with the shared worker.

A user agent has an associated shared worker manager which is the result of starting a new parallel queue p43.

# Note

Each user agent has a single <u>shared worker manager<sup>p1218</sup></u> for simplicity. Implementations could use one per <u>origin<sup>p890</sup></u>; that would not be observably different and enables more concurrency.

When the SharedWorker(scriptURL, options) constructor is invoked:

- 1. If options is a DOMString, set options to a new WorkerOptions<sup>p1216</sup> dictionary whose name member is set to the value of options and whose other members are set to their default values.
- 2. Let outside settings be the current settings object<sup>p1070</sup>.
- 3. Let *urlRecord* be the result of <u>encoding-parsing a URL<sup>p96</sup></u> given *scriptURL*, relative to *outside settings*.

#### Note

Any <u>same-origin<sup>p891</sup></u> URL (including <u>blob</u>: URLs) can be used. <u>data</u>: URLs can also be used, but they create a worker with an <u>opaque origin<sup>p890</sup></u>.

- 4. If *urlRecord* is failure, then throw a <u>"SyntaxError" DOMException</u>.
- 5. Let worker be a new <u>SharedWorker<sup>p1218</sup></u> object.
- 6. Let outside port be a <u>new MessagePort plus</u> in outside settings's <u>realm plus</u>.
- 7. Assign *outside port* to the **port**<sup>p1218</sup> attribute of *worker*.
- 8. Let *callerlsSecureContext* be true if *outside settings* is a <u>secure context</u><sup>p1071</sup>; otherwise, false.

- 9. Let outside storage key be the result of running obtain a storage key for non-storage purposes given outside settings.
- 10. Enqueue the following steps<sup>p43</sup> to the shared worker manager<sup>p1218</sup>:
  - 1. Let *worker global scope* be null.
  - 2. For each scope in the list of all <u>SharedWorkerGlobalScope<sup>p1210</sup></u> objects:
    - Let worker storage key be the result of running <u>obtain a storage key for non-storage purposes</u> given scope's relevant settings object<sup>p1071</sup>.
    - 2. If all of the following are true:
      - worker storage key equals outside storage key;
      - scope's closing<sup>p1211</sup> flag is false;
      - scope's constructor url<sup>p1211</sup> equals urlRecord; and
      - scope's name place plac

then:

- 1. Set worker global scope to scope.
- 2. Break.

# Note

data: URLs create a worker with an <u>opaque origin<sup>p890</sup></u>. Both the <u>constructor origin<sup>p1211</sup></u> and <u>constructor url<sup>p1211</sup></u> are compared so the same <u>data</u>: URL can be used within an <u>origin<sup>p890</sup></u> to get to the same <u>SharedWorkerGlobalScope<sup>p1210</sup></u> object, but cannot be used to bypass the <u>same origin<sup>p891</sup></u> restriction.

 If worker global scope is not null, but the user agent has been configured to disallow communication between the worker represented by the worker global scope and the scripts<sup>p1072</sup> whose settings object<sup>p1072</sup> is outside settings, then set worker global scope to null.

## Note

For example, a user agent could have a development mode that isolates a particular <u>top-level traversable<sup>p979</sup></u> from all other pages, and scripts in that development mode could be blocked from connecting to shared workers running in the normal browser mode.

- If worker global scope is not null, then check if worker global scope's type<sup>p1209</sup> and credentials<sup>p1211</sup> match the options values. If not, <u>queue a task<sup>p1106</sup></u> to fire an event named <u>error<sup>p1451</sup></u> and abort these steps.
- 5. If worker global scope is not null, then run these subsubsteps:
  - 1. Let settings object be the <u>relevant settings object plo71</u> for worker global scope.
  - 2. Let *workerlsSecureContext* be true if *settings object* is a <u>secure context</u><sup>p1071</sup>; otherwise, false.
  - If workerIsSecureContext is not callerIsSecureContext, then <u>queue a task plub</u> to <u>fire an event</u> named <u>error plub</u> at worker and abort these steps. [SECURE-CONTEXTS]<sup>plub</sup>
  - 4. Associate worker with worker global scope.
  - 5. Let inside port be a <u>new MessagePort<sup>p1185</sup></u> in settings object's <u>realm<sup>p1065</sup></u>.
  - 6. Entangle<sup>p1186</sup> outside port and inside port.
  - 7. Queue a task<sup>p1106</sup>, using the DOM manipulation task source<sup>p1115</sup>, to fire an event named connect<sup>p1451</sup> at worker global scope, using MessageEvent<sup>p1169</sup>, with the data<sup>p1169</sup> attribute initialized to the empty string, the ports<sup>p1170</sup> attribute initialized to a new frozen array containing only inside port, and the source<sup>p1170</sup> attribute initialized to inside port.
  - 8. <u>Append</u> the <u>relevant owner to add<sup>p1211</sup></u> given *outside settings* to *worker global scope*'s <u>owner set<sup>p1208</sup></u>.
- 6. Otherwise, in parallel<sup>p43</sup>, run a worker<sup>p1212</sup> given worker, urlRecord, outside settings, outside port, and options.

# 10.2.7 Concurrent hardware capabilities §p12

```
(IDL interface mixin NavigatorConcurrentHardware {
     readonly attribute unsigned long long hardwareConcurrency;
   };
```

## For web developers (non-normative)

# self.navigator<sup>p1151</sup>.hardwareConcurrency<sup>p1220</sup>

Returns the number of logical processors potentially available to the user agent.

The **navigator.hardwareConcurrency** attribute's getter must return a number between 1 and the number of logical processors potentially available to the user agent. If this cannot be determined, the getter must return 1.

User agents should err toward exposing the number of logical processors available, using lower values only in cases where there are user-agent specific limits in place (such as a limitation on the number of <u>workers<sup>p1216</sup></u> that can be created) or when the user agent desires to limit fingerprinting possibilities.



# 10.3 APIs available to workers §p12

# 10.3.1 Importing scripts and libraries §p12

The **importScripts**(...urls) method steps are to import scripts into worker global scope<sup>p1220</sup> given this and urls.

To **import scripts into worker global scope**, given a <u>WorkerGlobalScope</u><sup>p1208</sup> object *worker global scope*, a <u>list</u> of <u>scalar value</u> strings *urls*, and an optional perform the fetch hook<sup>p1074</sup> performFetch:

- 1. If worker global scope's type<sup>p1209</sup> is "module", throw a TypeError exception.
- 2. Let settings object be the current settings object<sup>p1070</sup>.
- 3. If urls is empty, return.
- 4. Let urlRecords be « ».
- 5. For each *url* of *urls*:
  - 1. Let *urlRecord* be the result of <u>encoding-parsing a URL<sup>p96</sup></u> given *url*, relative to *settings object*.
  - 2. If *urlRecord* is failure, then throw a "SyntaxError" DOMException.
  - 3. Append urlRecord to urlRecords.
- 6. For each *urlRecord* of *urlRecords*:
  - Fetch a classic worker-imported script<sup>p1076</sup> given *urlRecord* and *settings object*, passing along *performFetch* if provided. If this succeeds, let *script* be the result. Otherwise, rethrow the exception.
  - 2. <u>Run the classic script<sup>p1083</sup></u> script, with the rethrow errors argument set to true.

#### Note

script will run until it either returns, fails to parse, fails to catch an exception, or gets <u>prematurely aborted</u><sup>p1085</sup> by the <u>terminate a worker</u><sup>p1214</sup> algorithm defined above.

If an exception was thrown or if the script was <u>prematurely aborted</u><sup>p1085</sup>, then abort all these steps, letting the exception or aborting continue to be processed by the calling <u>script</u><sup>p1072</sup>.

#### Note

Service Workers is an example of a specification that runs this algorithm with its own perform the fetch hook<sup>p1074</sup>. [SW]<sup>p1462</sup>

# **10.3.2 The WorkerNavigator** $p^{1221}$ interface $S^{p12}_{21}$

The **navigator** attribute of the <u>WorkerGlobalScope<sup>p1208</sup></u> interface must return an instance of the <u>WorkerNavigator<sup>p1221</sup></u> interface, which represents the identity and state of the user agent (the client):

PL [Exposed=Worker]	
<pre>interface WorkerNavigator {};</pre>	
WorkerNavigator includes NavigatorID;	
WorkerNavigator includes NavigatorLanguage;	
WorkerNavigator includes NavigatorOnLine;	
WorkerNavigator includes NavigatorConcurrentHardware;	
<u>WorkerNavigator</u> includes <u>NavigatorConcurrentHardware</u> ;	

# 10.3.3 The WorkerLocation $\frac{p1221}{21}$ interface $\S_{21}^{p12}$

<pre>[IDL [Exposed=Worker]</pre>	🖌 MDN
<pre>interface WorkerLocation {</pre>	
stringifier readonly attribute USVString href;	
readonly attribute USVString origin;	
readonly attribute USVString protocol;	
readonly attribute USVString host;	
readonly attribute USVString hostname;	
readonly attribute USVString port;	
readonly attribute USVString <u>pathname;</u>	
readonly attribute USVString search;	
readonly attribute USVString <u>hash;</u>	
};	
A <u>WorkerLocation<sup>p1221</sup></u> object has an associated <b>WorkerGlobalScope object</b> (a <u>WorkerGlobalScope<sup>p1208</sup></u> object).	
A <u>workerLocation</u> object has an associated <b>workerGlobalScope object</b> (a <u>workerGlobalScope</u> and object).	
The <b>href</b> getter steps are to return <u>this</u> 's <u>WorkerGlobalScope object<sup>p1221</sup>'s url<sup>p1209</sup></u> , <u>serialized</u> .	
The <b>origin</b> getter steps are to return the serialization <sup>p890</sup> of this's WorkerGlobalScope object <sup>p1221</sup> 's url <sup>p1209</sup> 's origin.	
The <b>protocol</b> getter steps are to return this's <u>WorkerGlobalScope object<sup>p1221</sup></u> 's <u>url<sup>p1209</sup></u> 's <u>scheme</u> , followed by ":".	
The host getter steps are:	
<ol> <li>Let url be this's WorkerGlobalScope object<sup>p1221</sup>'s url<sup>p1209</sup>.</li> </ol>	
2. If <i>url</i> 's host is null, return the empty string.	
3. If <i>url</i> 's <u>port</u> is null, return <i>url</i> 's <u>host</u> , <u>serialized</u> .	
4. Return <i>url</i> 's <u>host</u> , <u>serialized</u> , followed by ":" and <i>url</i> 's <u>port</u> , <u>serialized</u> .	
The hostname getter steps are:	
<ol> <li>Let host be this's WorkerGlobalScope object<sup>p1221</sup>'s url<sup>p1209</sup>'s host.</li> </ol>	
2. If <i>host</i> is null, return the empty string.	
3. Return <i>host</i> , <u>serialized</u> .	
The <b>port</b> getter steps are:	
1. Let <i>port</i> be <u>this</u> 's <u>WorkerGlobalScope object<sup>p1221</sup></u> 's <u>url<sup>p1209</sup></u> 's <u>port</u> .	
2. If <i>port</i> is null, return the empty string.	
3. Return <i>port</i> , <u>serialized</u> .	

The **pathname** getter steps are to return the result of <u>URL path serializing this</u>'s <u>WorkerGlobalScope object<sup>p1221</sup></u>'s <u>url<sup>p1209</sup></u>.

# The **search** getter steps are:

- 1. Let *query* be this's WorkerGlobalScope object<sup>p1221</sup>'s url<sup>p1209</sup>'s query.
- 2. If *query* is either null or the empty string, return the empty string.
- 3. Return "?", followed by *query*.

The **hash** getter steps are:

- 1. Let *fragment* be <u>this</u>'s <u>WorkerGlobalScope object<sup>p1221</sup>'s url<sup>p1209</sup>'s fragment</u>.
- 2. If *fragment* is either null or the empty string, return the empty string.
- 3. Return "#", followed by *fragment*.

# 11 Worklets §p12

# **11.1 Introduction** $S^{p12}$

## This section is non-normative.

Worklets are a piece of specification infrastructure which can be used for running scripts independent of the main JavaScript execution environment, while not requiring any particular implementation model.

The worklet infrastructure specified here cannot be used directly by web developers. Instead, other specifications build upon it to create directly-usable worklet types, specialized for running in particular parts of the browser implementation pipeline.

# **11.1.1 Motivations** $S^{p12}$

## This section is non-normative.

Allowing extension points to rendering, or other sensitive parts of the implementation pipeline such as audio output, is difficult. If extension points were done with full access to the APIs available on <u>Window<sup>p913</sup></u>, engines would need to abandon previously-held assumptions for what could happen in the middle of those phases. For example, during the layout phase, rendering engines assume that no DOM will be modified.

Additionally, defining extension points in the <u>Window<sup>p913</sup></u> environment would restrict user agents to performing work in the same thread as the <u>Window<sup>p913</sup></u> object. (Unless implementations added complex, high-overhead infrastructure to allow thread-safe APIs, as well as thread-joining guarantees.)

Worklets are designed to allow extension points, while keeping guarantees that user agents currently rely on. This is done through new global environments, based on subclasses of WorkletGlobalScope<sup>p1226</sup>.

Worklets are similar to web workers. However, they:

- Are thread-agnostic. That is, they are not designed to run on a dedicated separate thread, like each worker is. Implementations can run worklets wherever they choose (including on the main thread).
- Are able to have multiple duplicate instances of the global scope created, for the purpose of parallelism.
- Do not use an event-based API. Instead, classes are registered on the global scope, whose methods are invoked by the user agent.
- Have a reduced API surface on the global scope.
- Have a lifetime for their <u>global object<sup>p1065</sup></u> which is defined by other specifications, often in an <u>implementation-defined</u> manner.

As worklets have relatively high overhead, they are best used sparingly. Due to this, a given <u>WorkletGlobalScope<sup>p1226</sup></u> is expected to be shared between multiple separate scripts. (This is similar to how a single <u>Window<sup>p913</sup></u> is shared between multiple separate scripts.)

Worklets are a general technology that serve different use cases. Some worklets, such as those defined in *CSS Painting API*, provide extension points intended for stateless, idempotent, and short-running computations, which have special considerations as described in the next couple of sections. Others, such as those defined in *Web Audio API*, are used for stateful, long-running operations. [CSSPAINT]<sup>p1457</sup> [WEBAUDIO]<sup>p1463</sup>

# 11.1.2 Code idempotence $S^{p12}$

Some specifications which use worklets are intended to allow user agents to parallelize work over multiple threads, or to move work between threads as required. In these specifications, user agents might invoke methods on a web-developer-provided class in an <u>implementation-defined</u> order.

As a result of this, to prevent interoperability issues, authors who register classes on such WorkletGlobalScope<sup>p1226</sup>s should make their

code idempotent. That is, a method or set of methods on the class should produce the same output given a particular input.

This specification uses the following techniques in order to encourage authors to write code in an idempotent way:

No reference to the global object is available (i.e., there is no counterpart to self<sup>p1209</sup> on WorkletGlobalScope<sup>p1226</sup>).

Although this was the intention when worklets were first specified, the introduction of globalThis has made it no longer true. See issue #6059 for more discussion.

Code is loaded as a module script<sup>p1072</sup>, which results in the code being executed in strict mode and with no shared this
referencing the global proxy.

Together, these restrictions help prevent two different scripts from sharing state using properties of the global object <sup>p1065</sup>.

Additionally, specifications which use worklets and intend to allow implementation-defined behavior must obey the following:

- They must require user agents to always have at least two <u>WorkletGlobalScope<sup>p1226</sup></u> instances per <u>Worklet<sup>p1229</sup></u>, and randomly assign a method or set of methods on a class to a particular <u>WorkletGlobalScope<sup>p1226</sup></u> instance. These specifications may provide an opt-out under memory constraints.
- These specifications must allow user agents to create and destroy instances of their <u>WorkletGlobalScope<sup>p1226</sup></u> subclasses at any time.

## 11.1.3 Speculative evaluation §p12

Some specifications which use worklets can invoke methods on a web-developer-provided class based on the state of the user agent. To increase concurrency between threads, a user agent may invoke a method speculatively, based on potential future states.

In these specifications, user agents might invoke such methods at any time, and with any arguments, not just ones corresponding to the current state of the user agent. The results of such speculative evaluations are not displayed immediately, but can be cached for use if the user agent state matches the speculated state. This can increase the concurrency between the user agent and worklet threads.

As a result of this, to prevent interoperability risks between user agents, authors who register classes on such WorkletGlobalScope<sup>p1226</sup>s should make their code stateless. That is, the only effect of invoking a method should be its result, and not any side effects such as updating mutable state.

The same techniques which encourage <u>code idempotence<sup>p1223</sup></u> also encourage authors to write stateless code.

## **11.2 Examples** §<sup>p12</sup>

This section is non-normative.

For these examples, we'll use a fake worklet. The  $Window^{p913}$  object provides two  $Worklet^{p1229}$  instances, which each run code in their own collection of FakeWorkletGlobalScope^{p1225}s:

```
partial interface Window {
    [SameObject, SecureContext] readonly attribute Worklet fakeWorklet1;
    [SameObject, SecureContext] readonly attribute Worklet fakeWorklet2;
};
```

Each <u>Window<sup>p913</sup></u> has two <u>Worklet<sup>p1229</sup></u> instances, **fake worklet 1** and **fake worklet 2**. Both of these have their <u>worklet global scope</u> type<sup>p1229</sup> set to <u>FakeWorkletGlobalScope<sup>p1225</sup></u>, and their <u>worklet destination type<sup>p1229</sup></u> set to "fakeworklet". User agents should create at least two <u>FakeWorkletGlobalScope<sup>p1225</sup></u> instances per worklet.

# Note

"fakeworklet" is not actually a valid <u>destination</u> per Fetch. But this illustrates how real worklets would generally have their own worklet-type-specific destination. [FETCH]<sup>p1458</sup>

The **fakeWorklet1** getter steps are to return this's fake worklet 1<sup>p1224</sup>.

The **fakeWorklet2** getter steps are to return this's fake worklet 2<sup>p1224</sup>.

```
IDL [Global=(Worklet,FakeWorklet),
Exposed=FakeWorklet,
SecureContext]
interface FakeWorkletGlobalScope : WorkletGlobalScope {
    undefined registerFake(DOMString type, Function classConstructor);
};
```

Each FakeWorkletGlobalScope<sup>p1225</sup> has a registered class constructors map, which is an ordered map, initially empty.

The **registerFake**(*type*, *classConstructor*) method steps are to set <u>this</u>'s <u>registered class constructors map<sup>p1225</sup>[type]</u> to *classConstructor*.

# **11.2.1 Loading scripts** $S^{p12}$

This section is non-normative.

To load scripts into <u>fake worklet 1<sup>p1224</sup></u>, a web developer would write:

```
window.fakeWorklet1.addModule('script1.mjs');
window.fakeWorklet1.addModule('script2.mjs');
```

Note that which script finishes fetching and runs first is dependent on network timing: it could be either script1.mjs or script2.mjs. This generally won't matter for well-written scripts intended to be loaded in worklets, if they follow the suggestions about preparing for speculative evaluation<sup>p1224</sup>.

If a web developer wants to perform a task only after the scripts have successfully run and loaded into some worklets, they could write:

```
Promise.all([
    window.fakeWorklet1.addModule('script1.mjs'),
    window.fakeWorklet2.addModule('script2.mjs')
]).then(() => {
    // Do something which relies on those scripts being loaded.
});
```

Another important point about script-loading is that loaded scripts can be run in multiple <u>WorkletGlobalScope<sup>p1226</sup></u>s per <u>Worklet<sup>p1229</sup></u>, as discussed in the section on <u>code idempotence<sup>p1223</sup></u>. In particular, the specification above for <u>fake worklet 1<sup>p1224</sup></u> and <u>fake worklet</u>  $2^{p1224}$  require this. So, consider a scenario such as the following:

```
// script.mjs
console.log("Hello from a FakeWorkletGlobalScope!");
// app.mjs
window.fakeWorklet1.addModule("script.mjs");
```

This could result in output such as the following from a user agent's console:

```
[fakeWorklet1#1] Hello from a FakeWorkletGlobalScope!
[fakeWorklet1#4] Hello from a FakeWorkletGlobalScope!
[fakeWorklet1#2] Hello from a FakeWorkletGlobalScope!
[fakeWorklet1#3] Hello from a FakeWorkletGlobalScope!
```

If the user agent at some point decided to kill and restart the third instance of <u>FakeWorkletGlobalScope<sup>p1225</sup></u>, the console would again print [fakeWorklet1#3] Hello from a FakeWorkletGlobalScope! when this occurs.

# 11.2.2 Registering a class and invoking its methods §p12

#### This section is non-normative.

Let's say that one of the intended usages of our fake worklet by web developers is to allow them to customize the highly-complex process of boolean negation. They might register their customization as follows:

```
// script.mjs
registerFake('negation-processor', class {
    process(arg) {
        return !arg;
    }
});
// app.mjs
window.fakeWorklet1.addModule("script.mjs");
```

To make use of such registered classes, the specification for fake worklets could define a **find the opposite of true** algorithm, given a <u>Worklet</u><sup>1229</sup> worklet:

- 1. Optionally, <u>create a worklet global scope<sup>p1227</sup></u> for *worklet*.
- 2. Let workletGlobalScope be one of worklet's global scopes<sup>p1229</sup>, chosen in an implementation-defined manner.
- 3. Let classConstructor be workletGlobalScope's registered class constructors map<sup>p1225</sup>["negation-processor"].
- 4. Let *classInstance* be the result of <u>constructing</u> *classConstructor*, with no arguments.
- 5. Let *function* be <u>Get(classInstance, "process"</u>). Rethrow any exceptions.
- 6. Let *callback* be the result of <u>converting</u> function to a Web IDL <u>Function</u> instance.
- 7. Return the result of invoking callback with the arguments « true » and with classInstance as the callback this value.

# Note

Another, perhaps better, specification architecture would be to extract the "process" property and convert it into a Function at registration time, as part of the registerFake() place method steps.

#### 11.3 Infrastructure §p12

#### 11.3.1 The global scope §<sup>p12</sup>

Subclasses of <u>WorkletGlobalScope<sup>p1226</sup></u> are used to create <u>global objects<sup>p1065</sup></u> wherein code loaded into a particular <u>Worklet<sup>p1229</sup></u> can execute.

```
LDL [Exposed=Worklet, SecureContext]
interface WorkletGlobalScope {};
```

# Note

Other specifications are intended to subclass WorkletGlobalScope<sup>p1226</sup>, adding APIs to register a class, as well as other APIs specific for their worklet type.

Each WorkletGlobalScope<sup>p1226</sup> has an associated module map. It is a module map<sup>p1101</sup>, initially empty.

# 11.3.1.1 Agents and event loops $\, \S^{^{p12}}$

#### This section is non-normative.

Each <u>WorkletGlobalScope<sup>p1226</sup></u> is contained in its own <u>worklet agent<sup>p1060</sup></u>, which has its corresponding <u>event loop<sup>p1104</sup></u>. However, in practice, implementation of these agents and event loops is expected to be different from most others.

A worklet agent<sup>p1060</sup> exists for each WorkletGlobalScope<sup>p1226</sup> since, in theory, an implementation could use a separate thread for each WorkletGlobalScope<sup>p1226</sup> instance, and allowing this level of parallelism is best done using agents. However, because their [[CanBlock]] value is false, there is no requirement that agents and threads are one-to-one. This allows implementations the freedom to execute scripts loaded into a worklet on any thread, including one running code from other agents with [[CanBlock]] of false, such as the thread of a similar-origin window agent<sup>p1060</sup> ("the main thread"). Contrast this with dedicated worker agents<sup>p1060</sup>, whose true value for [[CanBlock]] effectively requires them to get a dedicated operating system thread.

Worklet <u>event loops  $p^{1104}$ </u> are also somewhat special. They are only used for <u>tasks  $p^{1105}$ </u> associated with <u>addModule()</u> tasks wherein the user agent invokes author-defined methods, and <u>microtasks  $p^{1106}$ </u>. Thus, even though the <u>event loop processing model  $p^{1107}$ </u> specifies that all event loops run continuously, implementations can achieve observably-equivalent results using a simpler strategy, which just invokes author-provided methods and then relies on that process to <u>perform a microtask checkpoint  $p^{1112}$ </u>.

# 11.3.1.2 Creation and termination $\,\S^{\,{}^{p12}}$

# To create a worklet global scope for a Worklet<sup>p1229</sup> worklet:

- 1. Let *outsideSettings* be *worklet*'s <u>relevant settings object<sup>p1071</sup></u>.
- 2. Let agent be the result of obtaining a worklet agent<sup>p1062</sup> given outsideSettings. Run the rest of these steps in that agent.
- 3. Let *realmExecutionContext* be the result of <u>creating a new realm<sup>p1065</sup></u> given *agent* and the following customizations:
  - For the global object, create a new object of the type given by *worklet*'s <u>worklet global scope type<sup>p1229</sup></u>.
- 4. Let *workletGlobalScope* be the <u>global object<sup>p1065</sup></u> of *realmExecutionContext*'s Realm component.
- 5. Let *insideSettings* be the result of <u>setting up a worklet environment settings object<sup>p1228</sup></u> given *realmExecutionContext* and *outsideSettings*.
- 6. Let pendingAddedModules be a clone of worklet's added modules list<sup>p1229</sup>.
- 7. Let *runNextAddedModule* be the following steps:
  - 1. If *pendingAddedModules* is not empty, then:
    - 1. Let *moduleURL* be the result of <u>dequeueing</u> from *pendingAddedModules*.
    - 2. Fetch a worklet script graph<sup>p1077</sup> given moduleURL, insideSettings, worklet's worklet destination type<sup>p1229</sup>, what credentials mode?
       , insideSettings, worklet's module responses map<sup>p1229</sup>, and with the following steps given script:

# Note

This will not actually perform a network request, as it will just reuse <u>responses</u> from worklet's <u>module</u> <u>responses map<sup>p1229</sup></u>. The main purpose of this step is to create a new workletGlobalScope-specific <u>module script<sup>p1072</sup></u> from the <u>response</u>.

- Assert: script is not null, since the fetch succeeded and the source text was successfully parsed when worklet's module responses map<sup>p1229</sup> was initially populated with moduleURL.
- 2. <u>Run a module script<sup>p1084</sup></u> given *script*.
- 3. Run runNextAddedModule.
- 3. Abort these steps.
- Append workletGlobalScope to outsideSettings's global object<sup>p1065</sup>'s associated Document<sup>p915</sup>'s worklet global scopes<sup>p1231</sup>.
- 3. Append workletGlobalScope to worklet's global scopes<sup>p1229</sup>.

- 4. Run the <u>responsible event loop plo64</u> specified by *insideSettings*.
- 8. Run runNextAddedModule.

To **terminate a worklet global scope** given a <u>WorkletGlobalScope</u><sup>p1226</sup> workletGlobalScope:

- 1. Let eventLoop be workletGlobalScope's relevant agent<sup>p1061</sup>'s event loop<sup>p1104</sup>.
- 2. If there are any tasks<sup>p1105</sup> queued in eventLoop's task queues<sup>p1105</sup>, discard them without processing them.
- 3. Wait for *eventLoop* to complete the <u>currently running task pli06</u>.
- 4. If the previous step doesn't complete within an <u>implementation-defined</u> period of time, then <u>abort the script<sup>p1085</sup></u> currently running in the worklet.
- 5. Destroy eventLoop.
- 6. <u>Remove</u> workletGlobalScope from the <u>global scopes p1229</u> of the <u>Worklet p1229</u> whose <u>global scopes p1229</u> contains workletGlobalScope.
- 7. <u>Remove workletGlobalScope</u> from the <u>worklet global scopes<sup>p1231</sup></u> of the <u>Document<sup>p128</sup></u> whose <u>worklet global scopes<sup>p1231</sup></u> contains *workletGlobalScope*.

### 11.3.1.3 Script settings for worklets $S^{p12}$

To **set up a worklet environment settings object**, given a <u>JavaScript execution context</u> *executionContext* and an <u>environment</u> <u>settings object</u><sup>p1064</sup> *outsideSettings*:

- 1. Let *origin* be a unique <u>opaque origin</u><sup>p890</sup>.
- 2. Let inheritedAPIBaseURL be outsideSettings's API base URL<sup>p1064</sup>.
- 3. Let inheritedPolicyContainer be a clone p909 of outsideSettings's policy container p1064.
- 4. Let realm be the value of executionContext's Realm component.
- 5. Let workletGlobalScope be realm's global object<sup>p1065</sup>.
- 6. Let *settingsObject* be a new <u>environment settings object</u><sup>p1064</sup> whose algorithms are defined as follows:

#### The realm execution context<sup>p1064</sup>

Return *executionContext*.

# The module map<sup>p1064</sup>

Return workletGlobalScope's module map<sup>p1226</sup>.

### The API base URL<sup>p1064</sup>

Return inheritedAPIBaseURL.

### Note

Unlike workers or other globals derived from a single resource, worklets have no primary resource; instead, multiple scripts, each with their own URL, are loaded into the global scope via worklet.addModule().<sup>p1230</sup>. So this <u>API base</u> URL<sup>p1064</sup> is rather unlike that of other globals. However, so far this doesn't matter, as no APIs available to worklet code make use of the <u>API base URL<sup>p1064</sup></u>.

#### The origin<sup>p1064</sup>

Return origin.

The policy container p1064

Return inheritedPolicyContainer.

The cross-origin isolated capability P1064 Return TODO .

#### The time origin<sup>p1064</sup>

Assert: this algorithm is never called, because the time origin p1064 is not available in a worklet context.

- Set settingsObject's id p1063 to a new unique opaque string, creation URL p1063 to inheritedAPIBaseURL, top-level creation URL p1063 to null, top-level origin p1064 to outsideSettings's top-level origin p1064, target browsing context p1064 to null, and active service worker p1064 to null.
- 8. Set *realm*'s [[HostDefined]] field to *settingsObject*.
- 9. Return settingsObject.

# 11.3.2 The Worklet place class §pla

🖌 MDN

The <u>Worklet<sup>p1229</sup></u> class provides the capability to add module scripts into its associated <u>WorkletGlobalScope<sup>p1226</sup></u>s. The user agent can then create classes registered on the <u>WorkletGlobalScope<sup>p1226</sup></u>s and invoke their methods.

```
[Exposed=Window, SecureContext]
interface Worklet {
   [NewObject] Promise<undefined> addModule(USVString moduleURL, optional WorkletOptions options = {});
};
dictionary WorkletOptions {
   RequestCredentials credentials = "same-origin";
};
```

Specifications that create <u>Worklet</u><sup>p1229</sup> instances must specify the following for a given instance:

- its worklet global scope type, which must be a Web IDL type that inherits from WorkletGlobalScope<sup>p1226</sup>; and
- its worklet destination type, which must be a destination, and is used when fetching scripts.

#### For web developers (non-normative)

# await worklet.addModule<sup>p1230</sup>(moduleURL[, { credentials<sup>p1229</sup> }])

Loads and executes the module script<sup>p1072</sup> given by moduleURL into all of worklet's global scopes<sup>p1229</sup>. It can also create additional global scopes as part of this process, depending on the worklet type. The returned promise will fulfill once the script has been successfully loaded and run in all global scopes.

The <u>credentials<sup>p1229</sup></u> option can be set to a <u>credentials mode</u> to modify the script-fetching process. It defaults to "sameorigin".

Any failures in <u>fetching<sup>p1077</sup></u> the script or its dependencies will cause the returned promise to be rejected with an <u>"AbortError"</u> <u>DOMException</u>. Any errors in parsing the script or its dependencies will cause the returned promise to be rejected with the exception generated during parsing.

A Worklet<sup>p1229</sup> has a list of **global scopes**, which contains instances of the Worklet<sup>p1229</sup>'s worklet global scope type<sup>p1229</sup>. It is initially empty.

A <u>Worklet p1229</u> has an **added modules list**, which is a <u>list</u> of <u>URLs</u>, initially empty. Access to this list should be thread-safe.

A <u>Worklet<sup>p1229</sup></u> has a **module responses map**, which is an <u>ordered map</u> from <u>URLs</u> to either "fetching" or <u>tuples</u> consisting of a <u>response</u> and either null, failure, or a <u>byte sequence</u> representing the response body. This map is initially empty, and access to it should be thread-safe.

### Note

The <u>added modules list<sup>p1229</sup></u> and <u>module responses map<sup>p1229</sup></u> exist to ensure that <u>WorkletGlobalScope<sup>p1226</sup></u>s created at different times get equivalent <u>module scripts<sup>p1072</sup></u> run in them, based on the same source text. This allows the creation of additional <u>WorkletGlobalScope<sup>p1226</sup></u>s to be transparent to the author.

In practice, user agents are not expected to implement these data structures, and the algorithms that consult them, using threadsafe programming techniques. Instead, when addModule()<sup>p1230</sup> is called, user agents can fetch the module graph on the main thread, and send the fetched source text (i.e., the important data contained in the <u>module responses map<sup>p1229</sup></u>) to each thread which has a <u>WorkletGlobalScope<sup>p1226</sup></u>.

Then, when a user agent <u>creates<sup>p1227</sup></u> a new <u>WorkletGlobalScope<sup>p1226</sup></u> for a given <u>Worklet<sup>p1229</sup></u>, it can simply send the map of fetched source text and the list of entry points from the main thread to the thread containing the new <u>WorkletGlobalScope<sup>p1226</sup></u>.

The addModule(moduleURL, options) method steps are:

- 1. Let *outsideSettings* be the <u>relevant settings object<sup>p1071</sup></u> of <u>this</u>.
- 2. Let *moduleURLRecord* be the result of <u>encoding-parsing a URL<sup>p96</sup></u> given *moduleURL*, relative to *outsideSettings*.
- 3. If moduleURLRecord is failure, then return a promise rejected with a "SyntaxError" DOMException.
- 4. Let *promise* be a new promise.
- 5. Run the following steps in parallel<sup>p43</sup>:
  - 1. If this's global scopes<sup>p1229</sup> is empty, then:
    - 1. <u>Create a worklet global scope<sup>p1227</sup> given this</u>.
    - Optionally, <u>create<sup>p1227</sup></u> additional global scope instances given <u>this</u>, depending on the specific worklet in question and its specification.
    - Wait for all steps of the <u>creation p1227</u> process(es) including those taking place within the <u>worklet</u> agents p1060 — to complete, before moving on.
  - 2. Let *pendingTasks* be this's global scopes<sup>p1229</sup>'s size.
  - 3. Let *addedSuccessfully* be false.
  - 4. For each workletGlobalScope of this's global scopes<sup>p1229</sup>, queue a global task<sup>p1106</sup> on the networking task source<sup>p1115</sup> given workletGlobalScope to fetch a worklet script graph<sup>p1077</sup> given moduleURLRecord, outsideSettings, this's worklet destination type<sup>p1229</sup>, options["credentials<sup>p1229</sup>"], workletGlobalScope's relevant settings object<sup>p1071</sup>, this's module responses map<sup>p1229</sup>, and the following steps given script:

# Note

Only the first of these fetches will actually perform a network request; the ones for other WorkletGlobalScope<sup>p1226</sup>s will reuse <u>responses</u> from <u>this</u>'s <u>module responses</u> map<sup>p1229</sup>.

- 1. If *script* is null, then:
  - Queue a global task<sup>p1106</sup> on the networking task source<sup>p1115</sup> given this's relevant global object<sup>p1071</sup> to perform the following steps:
    - 1. If *pendingTasks* is not -1, then:
      - 1. Set *pendingTasks* to -1.
      - 2. Reject *promise* with an <u>"AbortError" DOMException</u>.
  - 2. Abort these steps.
- 2. If *script*'s <u>error to rethrow</u><sup>p1072</sup> is not null, then:
  - Queue a global task p1106 on the networking task source p1115 given this's relevant global object p1071 to perform the following steps:
    - 1. If *pendingTasks* is not -1, then:
      - 1. Set *pendingTasks* to -1.
      - 2. Reject *promise* with *script*'s <u>error to rethrow</u><sup>p1072</sup>.
  - 2. Abort these steps.

- 3. If addedSuccessfully is false, then:
  - 1. Append moduleURLRecord to this's added modules list<sup>p1229</sup>.
  - 2. Set addedSuccessfully to true.
- 4. <u>Run a module script<sup>p1084</sup></u> given *script*.
- 5. <u>Queue a global task pli06</u> on the <u>networking task source pli15</u> given this's <u>relevant global object plo71</u> to perform the following steps:
  - 1. If *pendingTasks* is not -1, then:
    - 1. Set pendingTasks to pendingTasks 1.
    - 2. If *pendingTasks* is 0, then resolve *promise*.
- 6. Return promise.

# 11.3.3 The worklet's lifetime $S^{p12}$

The lifetime of a Worklet<sup>p1229</sup> has no special considerations; it is tied to the object it belongs to, such as the Window<sup>p913</sup>.

Each <u>Document<sup>p128</sup></u> has a **worklet global scopes**, which is a <u>set</u> of <u>WorkletGlobalScope<sup>p1226</sup></u>s, initially empty.

The lifetime of a <u>WorkletGlobalScope<sup>p1226</sup></u> is, at a minimum, tied to the <u>Document<sup>p128</sup></u> whose <u>worklet global scopes<sup>p1231</sup></u> contain it. In particular, <u>destroying<sup>p1054</sup></u> the <u>Document<sup>p128</sup></u> will <u>terminate<sup>p1228</sup></u> the corresponding <u>WorkletGlobalScope<sup>p1226</sup></u> and allow it to be garbage-collected.

Additionally, user agents may, at any time,  $terminate^{p1228}$  a given <u>WorkletGlobalScope^{p1226</u>, unless the specification defining the corresponding worklet type says otherwise. For example, they might terminate them if the <u>worklet agent^{p1060}</u>'s <u>event loop^{p1104}</u> has no <u>tasks^{p1105}</u> queued, or if the user agent has no pending operations planning to make use of the worklet, or if the user agent detects abnormal operations such as infinite loops or callbacks exceeding imposed time limits.

Finally, specifications for specific worklet types can give more specific details on when to <u>create<sup>p1227</sup> WorkletGlobalScope<sup>p1226</sup></u>s for a given worklet type. For example, they might create them during specific processes that call upon worklet code, as in the <u>example<sup>p1226</sup></u>.



# 12.1 Introduction §<sup>p12</sup>

This section is non-normative.

This specification introduces two related mechanisms, similar to HTTP session cookies, for storing name-value pairs on the client side. [COOKIES]<sup>p1456</sup>

The first is designed for scenarios where the user is carrying out a single transaction, but could be carrying out multiple transactions in different windows at the same time.

Cookies don't really handle this case well. For example, a user could be buying plane tickets in two different windows, using the same site. If the site used cookies to keep track of which ticket the user was buying, then as the user clicked from page to page in both windows, the ticket currently being purchased would "leak" from one window to the other, potentially causing the user to buy two tickets for the same flight without noticing.

To address this, this specification introduces the <u>sessionStorage<sup>p1235</sup></u> getter. Sites can add data to the session storage, and it will be accessible to any page from the same site opened in that window.

#### Example

For example, a page could have a checkbox that the user ticks to indicate that they want insurance:

```
<label>
<input type="checkbox" onchange="sessionStorage.insurance = checked ? 'true' : '''>
I want insurance on this trip.
</label>
```

A later page could then check, from script, whether the user had checked the checkbox or not:

```
if (sessionStorage.insurance) { ... }
```

If the user had multiple windows opened on the site, each one would have its own individual copy of the session storage object.

The second storage mechanism is designed for storage that spans multiple windows, and lasts beyond the current session. In particular, web applications might wish to store megabytes of user data, such as entire user-authored documents or a user's mailbox, on the client side for performance reasons.

Again, cookies do not handle this case well, because they are transmitted with every request.

The <u>localStorage<sup>p1236</sup></u> getter is used to access a page's local storage area.

#### Example

The site at example.com can display a count of how many times the user has loaded its page by putting the following at the bottom of its page:

```
You have viewed this page
<span id="count">an untold number of</span>
time(s).
<script>
if (!localStorage.pageLoadCount)
localStorage.pageLoadCount = 0;
```

```
localStorage.pageLoadCount = parseInt(localStorage.pageLoadCount) + 1;
document.getElementById('count').textContent = localStorage.pageLoadCount;
</script>
```

Each site has its own separate storage area.

### <sup>▲</sup>Warning!

The localStorage<sup>p1236</sup> getter provides access to shared state. This specification does not define the interaction with other agent clusters in a multiprocess user agent, and authors are encouraged to assume that there is no locking mechanism. A site could, for instance, try to read the value of a key, increment its value, then write it back out, using the new value as a unique identifier for the session; if the site does this twice in two different browser windows at the same time, it might end up using the same "unique" identifier for both sessions, with potentially disastrous effects.

```
12.2 The API §<sup>p12</sup>
33
```

# 12.2.1 The Storage<sup>p1233</sup> interface §<sup>p12</sup>

```
IDL [Exposed=Window]
interface Storage {
   readonly attribute unsigned long length;
   DOMString? key(unsigned long index);
   getter DOMString? getItem(DOMString key);
   setter undefined setItem(DOMString key, DOMString value);
   deleter undefined removeItem(DOMString key);
   undefined clear();
};
```

# For web developers (non-normative)

# storage.length<sup>p1234</sup>

Returns the number of key/value pairs.

#### storage.key<sup>p1234</sup> (n)

Returns the name of the *n*th key, or null if *n* is greater than or equal to the number of key/value pairs.

### value = storage.getItem<sup>p1234</sup> (key)

#### value = storage[key]

Returns the current value associated with the given key, or null if the given key does not exist.

# storage.setItem<sup>p1234</sup> (key, value)

### storage[key] = value

Sets the value of the pair identified by key to value, creating a new key/value pair if none existed for key previously.

Throws a "QuotaExceededError" DOMException exception if the new value couldn't be set. (Setting could fail if, e.g., the user has disabled storage for the site, or if the quota has been exceeded.)

Dispatches a <u>storage<sup>p1452</sup></u> event on <u>Window<sup>p913</sup></u> objects holding an equivalent <u>Storage<sup>p1233</sup></u> object.

# storage.removeItem<sup>p1235</sup> (key)

### delete storage[key]

Removes the key/value pair with the given key, if a key/value pair with the given key exists.

Dispatches a storage<sup>p1452</sup> event on Window<sup>p913</sup> objects holding an equivalent Storage<sup>p1233</sup> object.

# storage.clear<sup>p1235</sup>()

Removes all key/value pairs, if there are any.

Dispatches a <u>storage<sup>p1452</sup></u> event on <u>Window<sup>p913</sup></u> objects holding an equivalent <u>Storage<sup>p1233</sup></u> object.

# A <u>Storage<sup>p1233</sup></u> object has an associated:

#### map

A storage proxy map.

#### type

"local" or "session".

To **reorder** a <u>Storage <sup>p1233</sup></u> object *storage*, reorder *storage*'s <u>map <sup>p1234</sup></u>'s <u>entries</u> in an <u>implementation-defined</u> manner.

# Note

Unfortunate as it is, iteration order is not defined and can change upon most mutations.

To **broadcast** a <u>Storage</u><sup>p1233</sup> object *storage*, given a *key*, *oldValue*, and *newValue*, run these steps:

- 1. Let thisDocument be storage's relevant global object<sup>p1071</sup>'s associated Document<sup>p915</sup>.
- 2. Let url be thisDocument's URL.
- 3. Let *remoteStorages* be all <u>Storage</u><sup>p1233</sup> objects excluding *storage* whose:
  - type<sup>p1234</sup> is storage's type<sup>p1234</sup>
  - relevant settings object<sup>p1071</sup>'s origin<sup>p890</sup> is same origin<sup>p891</sup> with storage's relevant settings object<sup>p1071</sup>'s origin<sup>p890</sup>.

and, if type  $p^{1234}$  is "session", whose relevant settings object  $p^{1071}$ 's associated Document  $p^{915}$ 's node navigable  $p^{979}$ 's traversable navigable  $p^{979}$  is thisDocument's node navigable  $p^{979}$ 's traversable navigable  $p^{979}$ .

4. For each remoteStorage of remoteStorages: queue a global task<sup>p1106</sup> on the DOM manipulation task source<sup>p1115</sup> given remoteStorage's relevant global object<sup>p1071</sup> to fire an event named storage<sup>p1452</sup> at remoteStorage's relevant global object<sup>p1071</sup>, using StorageEvent<sup>p1236</sup>, with key<sup>p1237</sup> initialized to key, oldValue<sup>p1237</sup> initialized to oldValue, newValue<sup>p1237</sup> initialized to newValue, url<sup>p1237</sup> initialized to url, and storageArea<sup>p1237</sup> initialized to remoteStorage.

#### Note

The <u>Document<sup>p128</sup></u> object associated with the resulting <u>task<sup>p1105</sup></u> is not necessarily <u>fully active<sup>p992</sup></u>, but events fired on such objects are ignored by the <u>event loop<sup>p1104</sup></u> until the <u>Document<sup>p128</sup></u> becomes <u>fully active<sup>p992</sup></u> again.

The **length** getter steps are to return this's map<sup>p1234</sup>'s size.

The **key(***index***)** method steps are:

- 1. If *index* is greater than or equal to this's map<sup>p1234</sup>'s size, then return null.
- 2. Let keys be the result of running get the keys on this's map<sup>p1234</sup>.
- 3. Return keys[index].

The supported property names on a Storage<sup>p1233</sup> object storage are the result of running get the keys on storage's map<sup>p1234</sup>.

The **getItem**(*key*) method steps are:

- 1. If this's map  $p^{1234}[key]$  does not exist, then return null.
- 2. Return this's map<sup>p1234</sup>[key].

The **setItem**(*key*, *value*) method are:

1. Let *oldValue* be null.

- 2. Let reorder be true.
- 3. If this's map<sup>p1234</sup>[key] exists:
  - 1. Set *oldValue* to this's map<sup>p1234</sup>[key].
  - 2. If oldValue is value, then return.
  - 3. Set *reorder* to false.
- 4. If value cannot be stored, then throw a <u>"QuotaExceededError" DOMException</u> exception.
- 5. Set this's map  $p^{1234}[key]$  to value.
- 6. If *reorder* is true, then <u>reorder<sup>p1234</sup> this</u>.
- 7. <u>Broadcast<sup>p1234</sup> this</u> with *key*, *oldValue*, and *value*.

The **removeItem**(*key*) method steps are:

- 1. If this's map<sup>p1234</sup>[key] does not exist, then return null.
- 2. Set *oldValue* to this's map  $p^{1234}[key]$ .
- 3. Remove this's map  $p^{1234}[key]$ .
- 4. <u>Reorder<sup>p1234</sup> this</u>.
- 5. <u>Broadcast<sup>p1234</sup> this</u> with *key*, *oldValue*, and null.

# The **clear()** method steps are:

- 1. Clear this's map  $\frac{p1234}{2}$ .
- 2. <u>Broadcast<sup>p1234</sup> this</u> with null, null, and null.

# 12.2.2 The sessionStorage<sup>p1235</sup> getter §<sup>p12</sup>

# IDL interface mixin WindowSessionStorage {

readonly attribute Storage sessionStorage;
};

Window includes WindowSessionStorage;

# For web developers (non-normative)

# window.sessionStorage<sup>p1235</sup>

Returns the **Storage**<sup>p1233</sup> object associated with that *window*'s origin's session storage area.

Throws a <u>"SecurityError" DOMException</u> if the <u>Document<sup>p128</sup></u>'s <u>origin</u> is an <u>opaque origin<sup>p890</sup></u> or if the request violates a policy decision (e.g., if the user agent is configured to not allow the page to persist data).

A <u>Document<sup>p128</sup></u> object has an associated **session storage holder**, which is null or a <u>Storage<sup>p1233</sup></u> object. It is initially null.

# The **sessionStorage** getter steps are:

- If this's associated Document<sup>p915</sup>'s session storage holder<sup>p1235</sup> is non-null, then return this's associated Document<sup>p915</sup>'s session storage holder<sup>p1235</sup>.
- Let map be the result of running obtain a session storage bottle map with this's relevant settings object p1071 and "sessionStorage".
- 3. If *map* is failure, then throw a <u>"SecurityError" DOMException</u>.
- 4. Let *storage* be a new <u>Storage<sup>p1233</sup></u> object whose <u>map<sup>p1234</sup></u> is *map*.
- 5. Set this's associated Document <sup>p915</sup>'s session storage holder <sup>p1235</sup> to storage.



- 6. Return *storage*.
- Note

};

After creating a new auxiliary browsing context and document<sup>p989</sup>, the session storage is copied<sup>p980</sup> over.

# 12.2.3 The localStorage<sup>p1236</sup> getter §<sup>p12</sup>

UDL interface mixin WindowLocalStorage {

readonly attribute Storage localStorage;

Window includes WindowLocalStorage;

### For web developers (non-normative)

# window.localStorage<sup>p1236</sup>

Returns the Storage<sup>p1233</sup> object associated with window's origin's local storage area.

Throws a <u>"SecurityError" DOMException</u> if the <u>Document<sup>p128</sup></u>'s <u>origin</u> is an <u>opaque origin<sup>p890</sup></u> or if the request violates a policy decision (e.g., if the user agent is configured to not allow the page to persist data).

A <u>Document<sup>p128</sup></u> object has an associated **local storage holder**, which is null or a <u>Storage<sup>p1233</sup></u> object. It is initially null.

#### The **localStorage** getter steps are:

- If this's associated Document<sup>p915</sup>'s local storage holder<sup>p1236</sup> is non-null, then return this's associated Document<sup>p915</sup>'s local storage holder<sup>p1236</sup>.
- Let map be the result of running <u>obtain a local storage bottle map</u> with <u>this</u>'s <u>relevant settings object<sup>p1071</sup></u> and "localStorage".
- 3. If *map* is failure, then throw a <u>"SecurityError" DOMException</u>.
- 4. Let *storage* be a new <u>Storage<sup>p1233</sup></u> object whose <u>map<sup>p1234</sup></u> is *map*.
- 5. Set this's associated Document<sup>p915</sup>'s local storage holder<sup>p1236</sup> to storage.
- 6. Return storage.

# 12.2.4 The <u>StorageEvent<sup>p1236</sup></u> interface §<sup>p12</sup>

```
IDL
    [Exposed=Window]
    interface StorageEvent : Event {
      constructor(DOMString type, optional <u>StorageEventInit</u> eventInitDict = {});
      readonly attribute DOMString? key;
      readonly attribute DOMString? oldValue;
      readonly attribute DOMString? newValue;
      readonly attribute USVString url;
      readonly attribute Storage? storageArea;
      undefined initStorageEvent(DOMString type, optional boolean bubbles = false, optional boolean
    cancelable = false, optional DOMString? key = null, optional DOMString? oldValue = null, optional
    DOMString? newValue = null, optional USVString url = "", optional Storage? storageArea = null);
    };
    dictionary StorageEventInit : EventInit {
      DOMString? key = null;
      DOMString? oldValue = null;
```

```
DOMString? newValue = null;
USVString url = "";
Storage? storageArea = null;
};
```

#### For web developers (non-normative)

# event.key<sup>p1237</sup>

Returns the key of the storage item being changed.

# event.oldValue<sup>p1237</sup>

Returns the old value of the key of the storage item whose value is being changed.

# event.newValue<sup>p1237</sup>

Returns the new value of the key of the storage item whose value is being changed.

#### event.url<sup>p1237</sup>

Returns the URL of the document whose storage item changed.

# event.storageArea<sup>p1237</sup>

Returns the <u>Storage<sup>p1233</sup></u> object that was affected.

The key, oldValue, newValue, url, and storageArea attributes must return the values they were initialized to.

The **initStorageEvent**(*type*, *bubbles*, *cancelable*, *key*, *oldValue*, *newValue*, *url*, *storageArea*) method must initialize the event in a manner analogous to the similarly-named <u>initEvent()</u> method. [DOM]<sup>p1458</sup>

# **12.3 Privacy** §<sup>p12</sup>

# 10.0.1 User the shire of

**12.3.1 User tracking** §<sup>p12</sup><sub>37</sub>

A third-party advertiser (or any entity capable of getting content distributed to multiple sites) could use a unique identifier stored in its local storage area to track a user across multiple sessions, building a profile of the user's interests to allow for highly targeted advertising. In conjunction with a site that is aware of the user's real identity (for example an e-commerce site that requires authenticated credentials), this could allow oppressive groups to target individuals with greater accuracy than in a world with purely anonymous web usage.

There are a number of techniques that can be used to mitigate the risk of user tracking:

#### Blocking third-party storage

User agents may restrict access to the <u>localStorage<sup>p1236</sup></u> objects to scripts originating at the domain of the <u>active document<sup>p978</sup></u> of the <u>top-level traversable<sup>p979</sup></u>, for instance denying access to the API for pages from other domains running in <u>iframe<sup>p387</sup></u>s.

#### **Expiring stored data**

User agents may, possibly in a manner configured by the user, automatically delete stored data after a period of time.

For example, a user agent could be configured to treat third-party local storage areas as session-only storage, deleting the data once the user had closed all the <u>navigables<sup>p978</sup></u> that could access it.

This can restrict the ability of a site to track a user, as the site would then only be able to track the user across multiple sessions when they authenticate with the site itself (e.g. by making a purchase or logging in to a service).

However, this also reduces the usefulness of the API as a long-term storage mechanism. It can also put the user's data at risk, if the user does not fully understand the implications of data expiration.

#### Treating persistent storage as cookies

If users attempt to protect their privacy by clearing cookies without also clearing data stored in the local storage area, sites can defeat those attempts by using the two features as redundant backup for each other. User agents should present the interfaces for clearing these in a way that helps users to understand this possibility and enables them to delete data in all persistent storage features simultaneously. [COOKIES]<sup>p1456</sup>

#### Site-specific safelisting of access to local storage areas

User agents may allow sites to access session storage areas in an unrestricted manner, but require the user to authorize access to local storage areas.

### Origin-tracking of stored data

User agents may record the origins peop of sites that contained content from third-party origins that caused data to be stored.

If this information is then used to present the view of data currently in persistent storage, it would allow the user to make informed decisions about which parts of the persistent storage to prune. Combined with a blocklist ("delete this data and prevent this domain from ever storing data again"), the user can restrict the use of persistent storage to sites that they trust.

### **Shared blocklists**

User agents may allow users to share their persistent storage domain blocklists.

This would allow communities to act together to protect their privacy.

While these suggestions prevent trivial use of this API for user tracking, they do not block it altogether. Within a single domain, a site can continue to track the user during a session, and can then pass all this information to the third party along with any identifying information (names, credit card numbers, addresses) obtained by the site. If a third party cooperates with multiple sites to obtain such information, a profile can still be created.

However, user tracking is to some extent possible even with no cooperation from the user agent whatsoever, for instance by using session identifiers in URLs, a technique already commonly used for innocuous purposes but easily repurposed for user tracking (even retroactively). This information can then be shared with other sites, using visitors' IP addresses and other user-specific data (e.g. user-agent headers and configuration settings) to combine separate sessions into coherent user profiles.

# 12.3.2 Sensitivity of data §p12

User agents should treat persistently stored data as potentially sensitive; it's quite possible for emails, calendar appointments, health records, or other confidential documents to be stored in this mechanism.

To this end, user agents should ensure that when deleting data, it is promptly deleted from the underlying storage.

#### **12.4 Security** §<sup>p12</sup> 38

# 12.4.1 DNS spoofing attacks §p12

Because of the potential for DNS spoofing attacks, one cannot guarantee that a host claiming to be in a certain domain really is from that domain. To mitigate this, pages can use TLS. Pages using TLS can be sure that only the user, software working on behalf of the user, and other pages using TLS that have certificates identifying them as being from the same domain, can access their storage areas.

# 12.4.2 Cross-directory attacks §p12

Different authors sharing one host name, for example users hosting content on the now defunct geocities.com, all share one local storage object. There is no feature to restrict the access by pathname. Authors on shared hosts are therefore urged to avoid using these features, as it would be trivial for other authors to read the data and overwrite it.

#### Note

Even if a path-restriction feature was made available, the usual DOM scripting security model would make it trivial to bypass this protection and access the data from any path.

# 12.4.3 Implementation risks $S^{p12}$

The two primary risks when implementing these persistent storage features are letting hostile sites read information from other domains, and letting hostile sites write information that is then read from other domains.

Letting third-party sites read data that is not supposed to be read from their domain causes *information leakage*. For example, a user's shopping wishlist on one domain could be used by another domain for targeted advertising; or a user's work-in-progress confidential documents stored by a word-processing site could be examined by the site of a competing company.

Letting third-party sites write data to the persistent storage of other domains can result in *information spoofing*, which is equally dangerous. For example, a hostile site could add items to a user's wishlist; or a hostile site could set a user's session identifier to a known ID that the hostile site can then use to track the user's actions on the victim site.

Thus, strictly following the origin<sup>p890</sup> model described in this specification is important for user security.

# **13 The HTML syntax** $S^{p12}$

### Note

This section only describes the rules for resources labeled with an <u>HTML MIME type</u>. Rules for XML resources are discussed in the section below entitled "<u>The XML syntax<sup>p1365</sup></u>".

# **13.1 Writing HTML documents** §<sup>p12</sup>

This section only applies to documents, authoring tools, and markup generators. In particular, it does not apply to conformance checkers; conformance checkers must use the requirements given in the next section ("parsing HTML documents").

Documents must consist of the following parts, in the given order:

- 1. Optionally, a single U+FEFF BYTE ORDER MARK (BOM) character.
- 2. Any number of comments<sup>p1251</sup> and ASCII whitespace.
- 3. A <u>DOCTYPE<sup>p1240</sup></u>.
- 4. Any number of <u>comments</u><sup>p1251</sup> and <u>ASCII whitespace</u>.
- 5. The <u>document element</u>, in the form of an <u>html <sup>p169</sup> element <sup>p1241</sup></u>.
- 6. Any number of comments<sup>p1251</sup> and ASCII whitespace.

The various types of content mentioned above are described in the next few sections.

In addition, there are some restrictions on how <u>character encoding declarations<sup>p196</sup></u> are to be serialized, as discussed in the section on that topic.

#### Note

<u>ASCII whitespace</u> before the <u>html<sup>p169</sup></u> element, at the start of the <u>html<sup>p169</sup></u> element and before the <u>head<sup>p170</sup></u> element, will be dropped when the document is parsed; <u>ASCII whitespace</u> after the <u>html<sup>p169</sup></u> element will be parsed as if it were at the end of the <u>body<sup>p202</sup></u> element. Thus, <u>ASCII whitespace</u> around the <u>document element</u> does not round-trip.

It is suggested that newlines be inserted after the DOCTYPE, after any comments that are before the document element, after the  $html^{p169}$  element's start tag (if it is not <u>omitted<sup>p1244</sup></u>), and after any comments that are inside the  $html^{p169}$  element but before the head p170 element.

Many strings in the HTML syntax (e.g. the names of elements and their attributes) are case-insensitive, but only for <u>ASCII upper alphas</u> and <u>ASCII lower alphas</u>. For convenience, in this section this is just referred to as "case-insensitive".

# 13.1.1 The DOCTYPE $S^{p12}$

### A **DOCTYPE** is a required preamble.

# Note

DOCTYPEs are required for legacy reasons. When omitted, browsers tend to use a different rendering mode that is incompatible with some specifications. Including the DOCTYPE in a document ensures that the browser makes a best-effort attempt at following the relevant specifications.

A DOCTYPE must consist of the following components, in this order:

- 1. A string that is an ASCII case-insensitive match for the string "<!DOCTYPE".
- 2. One or more <u>ASCII whitespace</u>.

- 3. A string that is an ASCII case-insensitive match for the string "html".
- Optionally, a <u>DOCTYPE legacy string <sup>p1241</sup></u>.
- Zero or more <u>ASCII whitespace</u>.
   A U+003E GREATER-THAN SIGN character (>).

# Note

In other words, <!DOCTYPE html>, case-insensitively.

For the purposes of HTML generators that cannot output HTML markup with the short DOCTYPE "<!DOCTYPE html>", a DOCTYPE legacy string may be inserted into the DOCTYPE (in the position defined above). This string must consist of:

- 1. One or more ASCII whitespace.
- 2. A string that is an ASCII case-insensitive match for the string "SYSTEM".
- 3. One or more ASCII whitespace.
- 4. A U+0022 QUOTATION MARK or U+0027 APOSTROPHE character (the *quote mark*).
- The literal string "about:legacy-compat<sup>p95</sup>"
- 6. A matching U+0022 QUOTATION MARK or U+0027 APOSTROPHE character (i.e. the same character as in the earlier step labeled quote mark).

# Note

In other words, <!DOCTYPE html SYSTEM "about:legacy-compat"> or <!DOCTYPE html SYSTEM 'about:legacy-compat'>, caseinsensitively except for the part in single or double quotes.

The DOCTYPE legacy string<sup>p1241</sup> should not be used unless the document is generated from a system that cannot output the shorter string.

# 13.1.2 Elements §p12

There are six different kinds of elements: void elements<sup>p1241</sup>, the template element<sup>p1241</sup>, raw text elements<sup>p1241</sup>, escapable raw text elements<sup>p1241</sup>, foreign elements<sup>p1241</sup>, and normal elements<sup>p1241</sup>.

### Void elements

area<sup>p468</sup>, base<sup>p172</sup>, br<sup>p296</sup>, col<sup>p484</sup>, embed<sup>p396</sup>, hr<sup>p228</sup>, img<sup>p343</sup>, input<sup>p517</sup>, link<sup>p174</sup>, meta<sup>p186</sup>, source<sup>p339</sup>, track<sup>p408</sup>, wbr<sup>p297</sup>

#### The template element

template<sup>p666</sup>

#### Raw text elements

script<sup>p648</sup>, style<sup>p197</sup>

#### Escapable raw text elements

textarea<sup>p575</sup>, title<sup>p171</sup>

#### Foreign elements

Elements from the MathML namespace and the SVG namespace.

#### Normal elements

All other allowed <u>HTML elements<sup>p45</sup></u> are normal elements.

Tags are used to delimit the start and end of elements in the markup. Raw text<sup>p1241</sup>, escapable raw text<sup>p1241</sup>, and normal<sup>p1241</sup> elements have a start tag<sup>p1242</sup> to indicate where they begin, and an end tag<sup>p1243</sup> to indicate where they end. The start and end tags of certain normal elements<sup>p1241</sup> can be <u>omitted</u><sup>p1244</sup>, as described below in the section on <u>optional tags</u><sup>p1244</sup>. Those that cannot be omitted must not be omitted. Void elements<sup>p1241</sup> only have a start tag; end tags must not be specified for void elements<sup>p1241</sup>. Foreign elements<sup>p1241</sup> must either have a start tag and an end tag, or a start tag that is marked as self-closing, in which case they must not have an end tag.

The contents <sup>p145</sup> of the element must be placed between just after the start tag (which might be implied, in certain cases <sup>p1244</sup>) and just before the end tag (which again, might be implied in certain cases<sup>p1244</sup>). The exact allowed contents of each individual element depend on the content model<sup>p145</sup> of that element, as described earlier in this specification. Elements must not contain content that their content model disallows. In addition to the restrictions placed on the contents by those content models, however, the five types of elements have additional syntactic requirements.

Void elements<sup>p1241</sup> can't have any contents (since there's no end tag, no content can be put between the start tag and the end tag).

The template element<sup>p1241</sup> can have template contents<sup>p667</sup>, but such template contents<sup>p667</sup> are not children of the template<sup>p666</sup> element itself. Instead, they are stored in a DocumentFragment associated with a different Document<sup>p128</sup> — without a browsing context<sup>p987</sup> — so as to avoid the template<sup>p666</sup> contents interfering with the main Document<sup>p128</sup>. The markup for the template contents<sup>p667</sup> of a template<sup>p666</sup> element is placed just after the template<sup>p666</sup> element's start tag and just before template<sup>p666</sup> element's end tag (as with other elements), and may consist of any text<sup>p1250</sup>, character references<sup>p1250</sup>, elements<sup>p1241</sup>, and comments<sup>p1251</sup>, but the text must not contain the character U+003C LESS-THAN SIGN (<) or an ambiguous ampersand<sup>p1251</sup>.

<u>Raw text elements<sup>p1241</sup></u> can have <u>text<sup>p1250</sup></u>, though it has <u>restrictions<sup>p1250</sup></u> described below.

Escapable raw text elements<sup>p1241</sup> can have  $text^{p1250}$  and character references<sup>p1250</sup>, but the text must not contain an <u>ambiguous</u> ampersand<sup>p1251</sup>. There are also further restrictions<sup>p1250</sup> described below.

<u>Foreign elements<sup>p1241</sup></u> whose start tag is marked as self-closing can't have any contents (since, again, as there's no end tag, no content can be put between the start tag and the end tag). Foreign elements<sup>p1241</sup> whose start tag is *not* marked as self-closing can have text<sup>p1250</sup>, character references<sup>p1250</sup>, CDATA sections<sup>p1251</sup>, other elements<sup>p1241</sup>, and comments<sup>p1251</sup>, but the text must not contain the character U+003C LESS-THAN SIGN (<) or an ambiguous ampersand<sup>p1251</sup>.

### Note

The HTML syntax does not support namespace declarations, even in <u>foreign elements<sup>p1241</sup></u>.

For instance, consider the following HTML fragment:

```
<svg>
<metadata>
<!-- this is invalid -->
<cdr:license xmlns:cdr="https://www.example.com/cdr/metadata" name="MIT"/>
</metadata>
</svg>
```

The innermost element, cdr:license, is actually in the SVG namespace, as the "xmlns:cdr" attribute has no effect (unlike in XML). In fact, as the comment in the fragment above says, the fragment is actually non-conforming. This is because SVG 2 does not define any elements called "cdr:license" in the SVG namespace.

Normal elements<sup>p1241</sup> can have text<sup>p1250</sup>, character references<sup>p1250</sup></sup>, other elements<sup>p1241</sup>, and comments<sup>p1251</sup>, but the text must not contain the character U+003C LESS-THAN SIGN (<) or an ambiguous ampersand<sup>p1251</sup>. Some normal elements<sup>p1241</sup> also have yet more restrictions<sup>p1250</sup> on what content they are allowed to hold, beyond the restrictions imposed by the content model and those described in this paragraph. Those restrictions are described below.

Tags contain a **tag name**, giving the element's name. HTML elements all have names that only use <u>ASCII alphanumerics</u>. In the HTML syntax, tag names, even those for <u>foreign elements</u><sup>p1241</sup>, may be written with any mix of lower- and uppercase letters that, when converted to all-lowercase, matches the element's tag name; tag names are case-insensitive.

# 13.1.2.1 Start tags $S^{p12}$

Start tags must have the following format:

- 1. The first character of a start tag must be a U+003C LESS-THAN SIGN character (<).
- 2. The next few characters of a start tag must be the element's tag name<sup>p1242</sup>.
- 3. If there are to be any attributes in the next step, there must first be one or more ASCII whitespace.
- 4. Then, the start tag may have a number of attributes, the syntax for which<sup>p1243</sup> is described below. Attributes must be separated from each other by one or more <u>ASCII whitespace</u>.
- After the attributes, or after the tag name<sup>p1242</sup> if there are no attributes, there may be one or more ASCII whitespace. (Some attributes are required to be followed by a space. See the <u>attributes section<sup>p1243</sup></u> below.)
- Then, if the element is one of the <u>void elements<sup>p1241</sup></u>, or if the element is a <u>foreign element<sup>p1241</sup></u>, then there may be a single U+002F SOLIDUS character (/), which on <u>foreign elements<sup>p1241</sup></u> marks the start tag as self-closing. On <u>void elements<sup>p1241</sup></u>, it

does not mark the start tag as self-closing but instead is unnecessary and has no effect of any kind. For such void elements, it should be used only with caution — especially since, if directly preceded by an <u>unquoted attribute value<sup>p1243</sup></u>, it becomes part of the attribute value rather than being discarded by the parser.

7. Finally, start tags must be closed by a U+003E GREATER-THAN SIGN character (>).

### 13.1.2.2 End tags $S^{p12}$

End tags must have the following format:

- 1. The first character of an end tag must be a U+003C LESS-THAN SIGN character (<).
- 2. The second character of an end tag must be a U+002F SOLIDUS character (/).
- 3. The next few characters of an end tag must be the element's tag name<sup>p1242</sup>.
- 4. After the tag name, there may be one or more ASCII whitespace.
- 5. Finally, end tags must be closed by a U+003E GREATER-THAN SIGN character (>).

# 13.1.2.3 Attributes $S^{p12}$

Attributes for an element are expressed inside the element's start tag.

Attributes have a name and a value. **Attribute names** must consist of one or more characters other than <u>controls</u>, U+0020 SPACE, U+0022 ("), U+0027 ('), U+003E (>), U+002F (/), U+003D (=), and <u>noncharacters</u>. In the HTML syntax, attribute names, even those for <u>foreign elements</u>  $p^{1241}$ , may be written with any mix of <u>ASCII lower</u> and <u>ASCII upper alphas</u>.

**Attribute values** are a mixture of  $text^{p1250}$  and character references <sup>p1250</sup>, except with the additional restriction that the text cannot contain an <u>ambiguous ampersand <sup>p1251</sup></u>.

Attributes can be specified in four different ways:

#### Empty attribute syntax

Just the <u>attribute name<sup>p1243</sup></u>. The value is implicitly the empty string.

#### Example

In the following example, the disabled<sup>p597</sup> attribute is given with the empty attribute syntax:

<input disabled>

If an attribute using the empty attribute syntax is to be followed by another attribute, then there must be <u>ASCII whitespace</u> separating the two.

#### Unquoted attribute value syntax

The attribute name<sup>p1243</sup>, followed by zero or more ASCII whitespace, followed by a single U+003D EQUALS SIGN character, followed by zero or more ASCII whitespace, followed by the attribute value<sup>p1243</sup>, which, in addition to the requirements given above for attribute values, must not contain any literal ASCII whitespace, any U+0022 QUOTATION MARK characters ("), U+0027 APOSTROPHE characters ('), U+003D EQUALS SIGN characters (=), U+003C LESS-THAN SIGN characters (<), U+003E GREATER-THAN SIGN characters (>), or U+0060 GRAVE ACCENT characters (`), and must not be the empty string.

### Example

In the following example, the <u>value<sup>p521</sup></u> attribute is given with the unquoted attribute value syntax:

<input value=yes>

If an attribute using the unquoted attribute syntax is to be followed by another attribute or by the optional U+002F SOLIDUS character (/) allowed in step 6 of the start tag<sup>p1242</sup> syntax above, then there must be ASCII whitespace separating the two.

#### Single-quoted attribute value syntax

The <u>attribute name<sup>p1243</sup></u>, followed by zero or more <u>ASCII whitespace</u>, followed by a single U+003D EQUALS SIGN character, followed by zero or more <u>ASCII whitespace</u>, followed by a single U+0027 APOSTROPHE character ('), followed by the <u>attribute value<sup>p1243</sup></u>, which, in addition to the requirements given above for attribute values, must not contain any literal U+0027 APOSTROPHE characters ('), and finally followed by a second single U+0027 APOSTROPHE character (').

#### Example

In the following example, the type<sup>p519</sup> attribute is given with the single-quoted attribute value syntax:

<input type='checkbox'>

If an attribute using the single-quoted attribute syntax is to be followed by another attribute, then there must be <u>ASCII whitespace</u> separating the two.

### Double-quoted attribute value syntax

The <u>attribute name<sup>p1243</sup></u>, followed by zero or more <u>ASCII whitespace</u>, followed by a single U+003D EQUALS SIGN character, followed by zero or more <u>ASCII whitespace</u>, followed by a single U+0022 QUOTATION MARK character ("), followed by the <u>attribute value<sup>p1243</sup></u>, which, in addition to the requirements given above for attribute values, must not contain any literal U+0022 QUOTATION MARK characters ("), and finally followed by a second single U+0022 QUOTATION MARK character (").

#### Example

In the following example, the <u>name<sup>p595</sup></u> attribute is given with the double-quoted attribute value syntax:

<input name="be evil">

If an attribute using the double-quoted attribute syntax is to be followed by another attribute, then there must be ASCII whitespace separating the two.

There must never be two or more attributes on the same start tag whose names are an ASCII case-insensitive match for each other.

When a <u>foreign element<sup>p1241</sup></u> has one of the namespaced attributes given by the local name and namespace of the first and second cells of a row from the following table, it must be written using the name given by the third cell from the same row.

Local name	Namespace	Attribute name
actuate	XLink namespace	xlink:actuate
arcrole	XLink namespace	xlink:arcrole
href	XLink namespace	xlink:href
role	XLink namespace	xlink:role
show	XLink namespace	xlink:show
title	XLink namespace	xlink:title
type	XLink namespace	xlink:type
lang	XML namespace	xml:lang
space	XML namespace	xml:space
xmlns	XMLNS namespace	xmlns
xlink	XMLNS namespace	xmlns:xlink

No other namespaced attribute can be expressed in the HTML syntax<sup>p1240</sup>.

#### Note

Whether the attributes in the table above are conforming or not is defined by other specifications (e.g. SVG 2 and MathML); this section only describes the syntax rules if the attributes are serialized using the HTML syntax.

13.1.2.4 Optional tags  $S^{p12}$ 

Certain tags can be **omitted**.

# Note

Omitting an element's <u>start tag<sup>p1242</sup></u> in the situations described below does not mean the element is not present; it is implied, but it is still there. For example, an HTML document always has a root <u>html<sup>p169</sup></u> element, even if the string <html> doesn't appear anywhere in the markup.

An <u>html<sup>p169</sup></u> element's start tag<sup>p1242</sup> may be omitted if the first thing inside the <u>html<sup>p169</sup></u> element is not a <u>comment<sup>p1251</sup></u>.

#### Example

For example, in the following case it's ok to remove the "<html>" tag:

```
<!DOCTYPE HTML>
<html>
<head>
<title>Hello</title>
</head>
<body>
Welcome to this example.
</body>
</html>
```

Doing so would make the document look like this:

```
<!DOCTYPE HTML>

<head>

<title>Hello</title>

</head>

<body>

Welcome to this example.

</body>

</html>
```

This has the exact same DOM. In particular, note that whitespace around the <u>document element</u> is ignored by the parser. The following example would also have the exact same DOM:

```
<!DOCTYPE HTML><head>
<title>Hello</title>
</head>
<body>
Welcome to this example.
</body>
</html>
```

However, in the following example, removing the start tag moves the comment to before the <u>html<sup>p169</sup></u> element:

```
<!DOCTYPE HTML>
<html>
<!-- where is this comment in the DOM? -->
<head>
<title>Hello</title>
</head>
<body>
Welcome to this example.
</body>
</html>
```

With the tag removed, the document actually turns into the same as this:

```
<!DOCTYPE HTML>
```

This is why the tag can only be removed if it is not followed by a comment: removing the tag when there is a comment there changes the document's resulting parse tree. Of course, if the position of the comment does not matter, then the tag can be omitted, as if the comment had been moved to before the start tag in the first place.

An  $html^{p169}$  element's end tag<sup>p1243</sup> may be omitted if the  $html^{p169}$  element is not immediately followed by a comment<sup>p1251</sup>.

A <u>head  $^{p170}$ </u> element's <u>start tag  $^{p1242}$ </u> may be omitted if the element is empty, or if the first thing inside the <u>head  $^{p170}$ </u> element is an element.

A <u>head<sup>p170</sup></u> element's <u>end tag<sup>p1243</sup></u> may be omitted if the <u>head<sup>p170</sup></u> element is not immediately followed by <u>ASCII whitespace</u> or a <u>comment<sup>p1251</sup></u>.

A <u>body</u><sup>p202</sup> element's <u>start tag</u><sup>p1242</sup> may be omitted if the element is empty, or if the first thing inside the <u>body</u><sup>p202</sup> element is not <u>ASCII</u> whitespace or a <u>comment</u><sup>p1251</sup>, except if the first thing inside the <u>body</u><sup>p202</sup> element is a <u>meta</u><sup>p186</sup>, <u>noscript</u><sup>p664</sup>, <u>link</u><sup>p174</sup>, <u>script</u><sup>p648</sup>, <u>style</u><sup>p197</sup>, or <u>template</u><sup>p666</sup> element.

A <u>body <sup>p202</sup></u> element's <u>end tag <sup>p1243</sup></u> may be omitted if the <u>body <sup>p202</sup></u> element is not immediately followed by a <u>comment <sup>p1251</sup></u>.

#### Example

Note that in the example above, the head  $^{p170}$  element start and end tags, and the body  $^{p202}$  element start tag, can't be omitted, because they are surrounded by whitespace:

```
<!DOCTYPE HTML>
<html>
<head>
<title>Hello</title>
</head>
<body>
Welcome to this example.
</body>
</html>
```

(The body<sup>p202</sup> and html<sup>p169</sup> element end tags could be omitted without trouble; any spaces after those get parsed into the body<sup>p202</sup> element anyway.)

Usually, however, whitespace isn't an issue. If we first remove the whitespace we don't care about:

```
<!DOCTYPE HTML><html><head><title>Hello</title></head><body>Welcome to this example.</body></html>
```

Then we can omit a number of tags without affecting the DOM:

<!DOCTYPE HTML><title>Hello</title>Welcome to this example.

At that point, we can also add some whitespace back:

```
<!DOCTYPE HTML>
<title>Hello</title>
```

```
Welcome to this example.
```

This would be equivalent to this document, with the omitted tags shown in their parser-implied positions; the only whitespace text node that results from this is the newline at the end of the head<sup>p170</sup> element:

```
<!DOCTYPE HTML>
<html><head><title>Hello</title>
</head><body>Welcome to this example.</body></html>
```

An  $li^{p238}$  element's end tag<sup>p1243</sup> may be omitted if the  $li^{p238}$  element is immediately followed by another  $li^{p238}$  element or if there is no more content in the parent element.

A  $dt^{p244}$  element's end tag<sup>p1243</sup> may be omitted if the  $dt^{p244}$  element is immediately followed by another  $dt^{p244}$  element or a  $dd^{p245}$  element.

A  $dd^{p245}$  element's end tag p1243 may be omitted if the  $dd^{p245}$  element is immediately followed by another  $dd^{p245}$  element or a  $dt^{p244}$  element, or if there is no more content in the parent element.

A  $p^{p226}$  element's end tag<sup>p1243</sup> may be omitted if the  $p^{p226}$  element is immediately followed by an address<sup>p219</sup>, article<sup>p203</sup>, aside<sup>p211</sup>, blockquote<sup>p232</sup>, details<sup>p632</sup>, div<sup>p253</sup>, dl<sup>p241</sup>, fieldset<sup>p589</sup>, figcaption<sup>p249</sup>, figure<sup>p246</sup>, footer<sup>p217</sup>, form<sup>p510</sup>, hl<sup>p213</sup>, h2<sup>p213</sup>, h3<sup>p213</sup>, h4<sup>p213</sup>, h5<sup>p213</sup>, h6<sup>p213</sup>, h6<sup>p213</sup>, header<sup>p215</sup>, hgroup<sup>p215</sup>, hr<sup>p226</sup>, main<sup>p250</sup>, menu<sup>p237</sup>, nav<sup>p208</sup>, ol<sup>p235</sup>, p<sup>p226</sup>, pre<sup>p230</sup>, search<sup>p251</sup>, section<sup>p206</sup>, table<sup>p474</sup>, or ul<sup>p236</sup> element, or if there is no more content in the parent element and the parent element is an HTML element<sup>p45</sup> that is not an a<sup>p254</sup>, audio<sup>p407</sup>, del<sup>p335</sup>, ins<sup>p334</sup>, map<sup>466</sup>, noscript<sup>p664</sup>, or video<sup>p408</sup> element, or an autonomous custom element<sup>p754</sup>.

# Example

We can thus simplify the earlier example further:

<!DOCTYPE HTML><title>Hello</title>Welcome to this example.

An <u>rt<sup>p273</sup></u> element's <u>end tag<sup>p1243</sup></u> may be omitted if the <u>rt<sup>p273</sup></u> element is immediately followed by an <u>rt<sup>p273</sup></u> or <u>rp<sup>p274</sup></u> element, or if there is no more content in the parent element.

An  $rp^{p274}$  element's end tag<sup>p1243</sup> may be omitted if the  $rp^{p274}$  element is immediately followed by an  $rt^{p273}$  or  $rp^{p274}$  element, or if there is no more content in the parent element.

An <u>optgroup<sup>p571</sup></u> element's <u>end tag<sup>p1243</sup></u> may be omitted if the <u>optgroup<sup>p571</sup></u> element is immediately followed by another <u>optgroup<sup>p571</sup></u> element, if it is immediately followed by an  $hr^{p228}$  element, or if there is no more content in the parent element.

An <u>option<sup>p572</sup></u> element's <u>end tag<sup>p1243</sup></u> may be omitted if the <u>option<sup>p572</sup></u> element is immediately followed by another <u>option<sup>p572</sup></u> element, if it is immediately followed by an <u>optgroup<sup>p571</sup></u> element, if it is immediately followed by an <u>hr<sup>p228</sup></u> element, or if there is no more content in the parent element.

A <u>colgroup<sup>p483</sup></u> element's <u>start tag<sup>p1242</sup></u> may be omitted if the first thing inside the <u>colgroup<sup>p483</sup></u> element is a <u>col<sup>p484</sup></u> element, and if the element is not immediately preceded by another <u>colgroup<sup>p483</sup></u> element whose <u>end tag<sup>p1243</sup></u> has been omitted. (It can't be omitted if the element is empty.)

A <u>colgroup</u><sup>p483</sup> element's <u>end tag</u><sup>p1243</sup> may be omitted if the <u>colgroup</u><sup>p483</sup> element is not immediately followed by <u>ASCII whitespace</u> or a <u>comment</u><sup>p1251</sup>.

A <u>caption<sup>p482</sup></u> element's <u>end tag<sup>p1243</sup></u> may be omitted if the <u>caption<sup>p482</sup></u> element is not immediately followed by <u>ASCII whitespace</u> or a <u>comment<sup>p1251</sup></u>.

A <u>thead p486</u> element's <u>end tag p1243</u> may be omitted if the <u>thead p486</u> element is immediately followed by a <u>tbody p485</u> or <u>tfoot p487</u> element.

A <u>tbody</u><sup>p485</sup> element's <u>start tag</u><sup>p1242</sup> may be omitted if the first thing inside the <u>tbody</u><sup>p485</sup> element is a <u>tr</u><sup>p488</sup> element, and if the element is not immediately preceded by a <u>tbody</u><sup>p485</sup>, <u>thead</u><sup>p486</sup>, or <u>tfoot</u><sup>p487</sup> element whose <u>end tag</u><sup>p1243</sup> has been omitted. (It can't be omitted if the element is empty.)

A  $\frac{\text{tbody}^{p485}}{\text{tbody}^{p485}}$  element's end  $\frac{\text{tag}^{p1243}}{\text{tbody}^{p485}}$  or  $\frac{\text{tbody}^{p485}}{\text{tbody}^{p485}}$  element is immediately followed by a  $\frac{\text{tbody}^{p485}}{\text{tbody}^{p485}}$  or  $\frac{\text{tbody}^{p485}}{\text{tbody}^{p485}}$  element is immediately followed by a  $\frac{\text{tbody}^{p485}}{\text{tbody}^{p485}}$  or  $\frac{\text{tbody}^{p485}}{\text{tbody}^{p485}}$  element is immediately followed by a  $\frac{\text{tbody}^{p485}}{\text{tbody}^{p485}}$  element is immediately followed

element, or if there is no more content in the parent element.

A  $\frac{1}{1001}$  element's end tag<sup>p1243</sup> may be omitted if there is no more content in the parent element.

A  $tr^{p488}$  element's end tag p1243 may be omitted if the  $tr^{p488}$  element is immediately followed by another  $tr^{p488}$  element, or if there is no more content in the parent element.

A  $td^{p490}$  element's end tag  $p^{1243}$  may be omitted if the  $td^{p490}$  element is immediately followed by a  $td^{p490}$  or  $th^{p491}$  element, or if there is no more content in the parent element.

A  $\pm h^{p491}$  element's end  $\pm ag^{p1243}$  may be omitted if the  $\pm h^{p491}$  element is immediately followed by a  $\pm d^{p490}$  or  $\pm h^{p491}$  element, or if there is no more content in the parent element.

### Example

The ability to omit all these table-related tags makes table markup much terser.

Take this example:

```
<caption>37547 TEE Electric Powered Rail Car Train Functions (Abbreviated)</caption>
<colgroup><col><col></colgroup>
<thead>
Function
 Control Unit
 Central Station
</thead>
Headlights
 /td>
 >
 Interior Lights
 /td>
 </d>
 <tr>
 Electric locomotive operating sounds
 </d>
 /td>
 Engineer's cab lighting
 /td>
 Station Announcements - Swiss
 /td>
```

The exact same table, modulo some whitespace differences, could be marked up as follows:

<caption>37547 TEE Electric Powered Rail Car Train Functions (Abbreviated)

```
<colgroup><col><col><col>
<thead>
Function
 Control Unit
 Central Station
Headlights
 √
 √
 Interior Lights
 ∢
 √
 Electric locomotive operating sounds
 ∡
 ∢
 Engineer's cab lighting
 ∢
 Station Announcements - Swiss
 √
```

Since the cells take up much less room this way, this can be made even terser by having each row on one line:

```
<caption>37547 TEE Electric Powered Rail Car Train Functions (Abbreviated)
<colgroup><col><col><col>
<thead>
  Function
                                   <<mark>th</mark>>Control Unit
                                                  Central Station
 Headlights
                                   ∡
                                                  ∢
 > Interior Lights
                                   ∢
                                                  √
  Electric locomotive operating sounds <
                                                  ∡
  Engineer's cab lighting
                                   ∡
                                  √
  Station Announcements - Swiss
```

The only differences between these tables, at the DOM level, is with the precise position of the (in any case semantically-neutral) whitespace.

**However**, a <u>start tag</u><sup>p1242</sup> must never be omitted if it has any attributes.

#### Example

Returning to the earlier example with all the whitespace removed and then all the optional tags removed:

<!DOCTYPE HTML><title>Hello</title>Welcome to this example.

If the <u>body  $p^{202}$ </u> element in this example had to have a <u>class  $p^{152}$ </u> attribute and the <u>html  $p^{169}$ </u> element had to have a <u>lang  $p^{155}$ </u> attribute, the markup would have to become:

<!DOCTYPE HTML><html lang="en"><title>Hello</title><body class="demo">Welcome to this example.

# Note

This section assumes that the document is conforming, in particular, that there are no <u>content model<sup>p145</sup></u> violations. Omitting tags in the fashion described in this section in a document that does not conform to the <u>content models<sup>p145</sup></u> described in this specification is likely to result in unexpected DOM differences (this is, in part, what the content models are designed to avoid).

# 13.1.2.5 Restrictions on content models $\,\S^{{\scriptscriptstyle P}^{12}}$

For historical reasons, certain elements have extra restrictions beyond even the restrictions given by their content model.

A <u>table<sup>p474</sup></u> element must not contain  $tr^{p488}$  elements, even though these elements are technically allowed inside <u>table<sup>p474</sup></u> elements according to the content models described in this specification. (If a  $tr^{p488}$  element is put inside a <u>table<sup>p474</sup></u> in the markup, it will in fact imply a <u>tbody<sup>p485</sup></u> start tag before it.)

A single <u>newline place</u> may be placed immediately after the <u>start tag place</u> of <u>pre place</u> and <u>textarea place</u> elements. This does not affect the processing of the element. The otherwise optional <u>newline place</u> must be included if the element's contents themselves start with a <u>newline place</u> (because otherwise the leading newline in the contents would be treated like the optional newline, and ignored).

#### Example

The following two  $pre^{p230}$  blocks are equivalent:

```
Hello
```

### 13.1.2.6 Restrictions on the contents of raw text and escapable raw text elements $S^{p12}$

The text in <u>raw text<sup>p1241</sup></u> and <u>escapable raw text elements<sup>p1241</sup></u> must not contain any occurrences of the string "</" (U+003C LESS-THAN SIGN, U+002F SOLIDUS) followed by characters that case-insensitively match the tag name of the element followed by one of U+0009 CHARACTER TABULATION (tab), U+000A LINE FEED (LF), U+000C FORM FEED (FF), U+000D CARRIAGE RETURN (CR), U+0020 SPACE, U+003E GREATER-THAN SIGN (>), or U+002F SOLIDUS (/).

# 13.1.3 Text §<sup>p12</sup>

**Text** is allowed inside elements, attribute values, and comments. Extra constraints are placed on what is and what is not allowed in text based on where the text is to be put, as described in the other sections.

### 13.1.3.1 Newlines $S^{p12}$

**Newlines** in HTML may be represented either as U+000D CARRIAGE RETURN (CR) characters, U+000A LINE FEED (LF) characters, or pairs of U+000D CARRIAGE RETURN (CR), U+000A LINE FEED (LF) characters in that order.

Where <u>character references<sup>p1250</sup></u> are allowed, a character reference of a U+000A LINE FEED (LF) character (but not a U+000D CARRIAGE RETURN (CR) character) also represents a <u>newline<sup>p1250</sup></u>.

# 13.1.4 Character references § p12

In certain cases described in other sections,  $text^{p1250}$  may be mixed with **character references**. These can be used to escape characters that couldn't otherwise legally be included in  $text^{p1250}$ .

Character references must start with a U+0026 AMPERSAND character (&). Following this, there are three possible kinds of character references:

#### Named character references

The ampersand must be followed by one of the names given in the <u>named character references<sup>p1355</sup></u> section, using the same case. The name must be one that is terminated by a U+003B SEMICOLON character (;).

#### **Decimal numeric character reference**

The ampersand must be followed by a U+0023 NUMBER SIGN character (#), followed by one or more ASCIL digits, representing a base-ten integer that corresponds to a code point that is allowed according to the definition below. The digits must then be followed by a U+003B SEMICOLON character (;).

#### Hexadecimal numeric character reference

The ampersand must be followed by a U+0023 NUMBER SIGN character (#), which must be followed by either a U+0078 LATIN SMALL LETTER X character (x) or a U+0058 LATIN CAPITAL LETTER X character (X), which must then be followed by one or more <u>ASCII hex digits</u>, representing a hexadecimal integer that corresponds to a code point that is allowed according to the definition below. The digits must then be followed by a U+003B SEMICOLON character (;).

The numeric character reference forms described above are allowed to reference any code point excluding U+000D CR, <u>noncharacters</u>, and <u>controls</u> other than <u>ASCII whitespace</u>.

An **ambiguous ampersand** is a U+0026 AMPERSAND character (&) that is followed by one or more ASCII alphanumerics, followed by a U+003B SEMICOLON character (;), where these characters do not match any of the names given in the <u>named character</u> references<sup>p1355</sup> section.

### 13.1.5 CDATA sections §p12

CDATA sections must consist of the following components, in this order:

- 1. The string "<! [CDATA[".
- 2. Optionally, text<sup>p1250</sup>, with the additional restriction that the text must not contain the string "]]>".
- 3. The string "]]>".

# Example

CDATA sections can only be used in foreign content (MathML or SVG). In this example, a CDATA section is used to escape the contents of a <u>MathML ms</u> element:

```
You can add a string to a number, but this stringifies the number:
<math>
<ms><![CDATA[x<y]]></ms>
<mo>+</mo>
<mn>3</mn>
<mo>=</mo>
<ms><![CDATA[x<y3]]></ms>
</math>
```

# 13.1.6 Comments $S^{p12}$

**Comments** must have the following format:

- 1. The string "<! -".
- Optionally, <u>text</u><sup>p1250</sup>, with the additional restriction that the text must not start with the string ">", nor contain the strings "<! -- ", "-->", or "--!>", nor end with the string "<! -".</li>
- 3. The string "-->".

# Note

The <u>text<sup>p1250</sup></u> is allowed to end with the string "<!", as in <!--My favorite operators are > and <!-->.

# 13.2 Parsing HTML documents §P12

This section only applies to user agents, data mining tools, and conformance checkers.

#### Note

The rules for parsing XML documents into DOM trees are covered by the next section, entitled "The XML syntax<sup>p1365</sup>".

User agents must use the parsing rules described in this section to generate the DOM trees from  $\frac{\text{text/html}^{p1424}}{\text{text/html}}$  resources. Together, these rules define what is referred to as the **HTML parser**.

# Note

While the HTML syntax described in this specification bears a close resemblance to SGML and XML, it is a separate language with its own parsing rules.

Some earlier versions of HTML (in particular from HTML2 to HTML4) were based on SGML and used SGML parsing rules. However, few (if any) web browsers ever implemented true SGML parsing for HTML documents; the only user agents to strictly handle HTML as an SGML application have historically been validators. The resulting confusion — with validators claiming documents to have one representation while widely deployed web browsers interoperably implemented a different representation — has wasted decades of productivity. This version of HTML thus returns to a non-SGML basis.

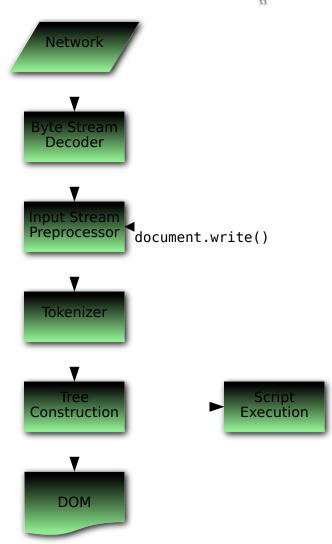
Authors interested in using SGML tools in their authoring pipeline are encouraged to use XML tools and the XML serialization of HTML.

For the purposes of conformance checkers, if a resource is determined to be in the HTML syntax<sup>p1240</sup>, then it is an HTML document.

# Note

As stated in the terminology section<sup>p45</sup>, references to element types<sup>p45</sup> that do not explicitly specify a namespace always refer to elements in the <u>HTML namespace</u>. For example, if the spec talks about "a <u>menu<sup>p237</sup></u> element", then that is an element with the local name "menu", the namespace "http://www.w3.org/1999/xhtml", and the interface <u>HTMLMenuElement<sup>p238</sup></u>. Where possible, references to such elements are hyperlinked to their definition.

# 13.2.1 Overview of the parsing model $\,\S^{\,p12}$



The input to the HTML parsing process consists of a stream of <u>code points</u>, which is passed through a <u>tokenization<sup>p1291</sup></u> stage followed by a <u>tree construction<sup>p1299</sup></u> stage. The output is a <u>Document<sup>p128</sup></u> object.

#### Note

Implementations that <u>do not support scripting<sup>p48</sup></u> do not have to actually create a DOM <u>Document<sup><math>p128</sup></u> object, but the DOM tree in such cases is still used as the model for the rest of the specification.</u></sup></u></sup>

In the common case, the data handled by the tokenization stage comes from the network, but <u>it can also come from script<sup>p1131</sup></u> running in the user agent, e.g. using the <u>document.write()</u><sup>p1134</sup> API.

There is only one set of states for the tokenizer stage and the tree construction stage, but the tree construction stage is reentrant, meaning that while the tree construction stage is handling one token, the tokenizer might be resumed, causing further tokens to be emitted and processed before the first token's processing is complete.

#### Example

In the following example, the tree construction stage will be called upon to handle a "p" start tag token while handling the "script" end tag token:

```
<script>
document.write('');
</script>
```

To handle these cases, parsers have a **script nesting level**, which must be initially set to zero, and a **parser pause flag**, which must be initially set to false.

# **13.2.2 Parse errors** $S^{p12}$

This specification defines the parsing rules for HTML documents, whether they are syntactically correct or not. Certain points in the parsing algorithm are said to be <u>parse errors p1254</u>. The error handling for parse errors is well-defined (that's the processing rules described throughout this specification), but user agents, while parsing an HTML document, may <u>abort the parser p1340</u> at the first <u>parse error p1254</u> that they encounter for which they do not wish to apply the rules described in this specification.

Conformance checkers must report at least one parse error condition to the user if one or more parse error conditions exist in the document and must not report parse error conditions if none exist in the document. Conformance checkers may report more than one parse error condition exists in the document.

Note

Parse errors are only errors with the syntax of HTML. In addition to checking for parse errors, conformance checkers will also verify that the document obeys all the other conformance requirements described in this specification.

Some parse errors have dedicated codes outlined in the table below that should be used by conformance checkers in reports.

Error descriptions in the table below are non-normative.

Code	Description		
abrupt-closing-of- empty-comment	This error occurs if the parser encounters an empty $comment^{p1251}$ that is abruptly closed by a U+003E (>) code point (i.e., or ). The parser behaves as if the comment is closed correctly.		
abrupt-doctype- public-identifier	This error occurs if the parser encounters a U+003E (>) code point in the DOCTYPE <sup>p1240</sup> public identifier (e.g., html PUBLIC "foo ). In such a case, if the DOCTYPE is correctly placed as a document preamble, the parser sets the Document <sup>p128</sup> to quirks mode.		
abrupt-doctype- system-identifier	This error occurs if the parser encounters a U+003E (>) <u>code point</u> in the <u>DOCTYPE<sup>p1240</sup></u> system identifier (e.g., html PUBLIC "-//W3C//DTD HTML 4.01//EN" "foo ). In such a case, if the DOCTYPE is correctly placed as a document preamble, the parser sets the <u>Document<sup>p128</sup></u> to <u>quirks mode</u> .		
absence-of-digits- in-numeric- character- reference	This error occurs if the parser encounters a numeric character reference <sup>p1250</sup> that doesn't contain any digits (e.g., &#qux;). In this case the parser doesn't resolve the character reference.		
cdata-in-html- content	This error occurs if the parser encounters a <u>CDATA section<sup>p1251</sup></u> outside of foreign content (SVG or MathML). The parser treats such CDATA sections (including leading "[CDATA[" and trailing "]]" strings) as comments.		
character- reference- outside-unicode- range	This error occurs if the parser encounters a numeric <u>character reference p1250</u> that references a <u>code point</u> that is greater than the valid Unicode range. The parser resolves such a character reference to a U+FFFD REPLACEMENT CHARACTER.		
control-character- in-input-stream	This error occurs if the input stream <sup>p1265</sup> contains a control code point that is not ASCII whitespace or U+0000 NULL. Such code points are parsed as-is and usually, where parsing rules don't apply any additional restrictions, make their way into the DOM.		
control-character- reference	This error occurs if the parser encounters a numeric <u>character reference<sup>p1250</sup></u> that references a <u>control code point</u> that is not <u>ASCII</u> whitespace or is a U+000D CARRIAGE RETURN. The parser resolves such character references as-is except C1 control references that are replaced according to the <u>numeric character reference end state<sup>p1298</sup></u> .		
duplicate- attribute	This error occurs if the parser encounters an <u>attribute<sup>p1243</sup></u> in a tag that already has an attribute with the same name. The parser ignores such duplicate occurrences of the attribute.		
end-tag-with- attributes	This error occurs if the parser encounters an <u>end tag <math>p1243</math></u> with <u>attributes <math>p1243</math></u> . Attributes in end tags are ignored and do not make their way into the DOM.		
end-tag-with- trailing-solidus	This error occurs if the parser encounters an end tag <sup><math>p1243</math></sup> that has a U+002F (/) code point right before the closing U+003E (>) code point (e.g., ). Such a tag is treated as a regular end tag.		
eof-before-tag- name	This error occurs if the parser encounters the end of the input stream <sup>p1265</sup> where a tag name is expected. In this case the parser treats the beginning of a start tag <sup>p1242</sup> (i.e., <) or an end tag <sup>p1243</sup> (i.e., ) as text content.</td		

Code	Description		
eof-in-cdata	This error occurs if the parser encounters the end of the input stream <sup>p1265</sup> in a CDATA section <sup>p1251</sup> . The parser treats such CDATA sections if they are closed immediately before the end of the input stream.		
eof-in-comment	This error occurs if the parser encounters the end of the input stream <sup>p1265</sup> in a comment <sup>p1251</sup> . The parser treats such comments as if they are closed immediately before the end of the input stream.		
eof-in-doctype	This error occurs if the parser encounters the end of the input stream in a DOCTYPE <sup>p1240</sup> . In such a case, if the DOCTYPE is correctly placed as a document preamble, the parser sets the Document <sup>p128</sup> to quirks mode.		
eof-in-script-html- comment-like-text	This error occurs if the parser encounters the end of the input stream <sup>p1265</sup> in text that resembles an HTML comment <sup>p1251</sup> inside script <sup>p648</sup> element content (e.g., $$		

missing-doctype- system-identifier	This error occurs if the parser encounters a U+003E (>) code point where start of the DOCTYPE <sup>p1240</sup> system identifier is expected (e.g.,		
	This error occurs if the parser encounters a U+003E (>) <u>code point</u> where start of the <u>DOCTYPE<sup>p1240</sup></u> system identifier is expected (e.g., html SYSTEM ). In such a case, if the DOCTYPE is correctly placed as a document preamble, the parser sets the <u>Document<sup>p126</sup></u> to <u>quirks mode</u> .		
missing-end-tag- name	This error occurs if the parser encounters a U+003E (>) <u>code point</u> where an <u>end tag<sup>p1243</sup></u> name is expected, i.e., . The parser ignores the whole "" code point sequence.		
missing-quote- before-doctype- public-identifier	This error occurs if the parser encounters the <u>DOCTYPE<sup>p1240</sup></u> public identifier that is not preceded by a quote (e.g., html PUBLIC<br -//W3C//DTD HTML 4.01//EN">). In such a case, the parser ignores the public identifier, and if the DOCTYPE is correctly placed as a document preamble, sets the <u>Document<sup>p128</sup></u> to <u>quirks mode</u> .		
missing-quote- before-doctype- system-identifier	This error occurs if the parser encounters the DOCTYPE <sup>p1240</sup> system identifier that is not preceded by a quote (e.g., html SYSTEM http://www.w3.org/TR/xhtml1/DTD/xhtml1-transitional.dtd" ). In such a case, the parser ignores the system identifier, and if the DOCTYPE is correctly placed as a document preamble, sets the Document <sup>p128</sup> to quirks mode.		
missing- semicolon-after- character- reference	This error occurs if the parser encounters a <u>character reference<sup>p1250</sup></u> that is not terminated by a U+003B (;) <u>code point</u> . Usually the parse behaves as if character reference is terminated by the U+003B (;) code point; however, there are some ambiguous cases in which the parser includes subsequent code points in the character reference.		
	Example For example, ¬in will be parsed as "¬in" whereas ∉ will be parsed as "∉".		
missing- whitespace-after- doctype-public- keyword	This error occurs if the parser encounters a DOCTYPE <sup>p1240</sup> whose "PUBLIC" keyword and public identifier are not separated by ASCII whitespace. In this case the parser behaves as if ASCII whitespace is present.		
missing- whitespace-after- doctype-system- keyword	This error occurs if the parser encounters a DOCTYPE <sup>p1240</sup> whose "SYSTEM" keyword and system identifier are not separated by ASCII whitespace. In this case the parser behaves as if ASCII whitespace is present.		
missing- whitespace- before-doctype- name	This error occurs if the parser encounters a DOCTYPE <sup>p1240</sup> whose "DOCTYPE" keyword and name are not separated by ASCII whitespace. In this case the parser behaves as if ASCII whitespace is present.		
missing- whitespace- between- attributes	This error occurs if the parser encounters <u>attributes<sup>p1243</sup></u> that are not separated by <u>ASCII whitespace</u> (e.g., <div class="bar" id="foo">). If this case the parser behaves as if ASCII whitespace is present.</div>		
missing- whitespace- between-doctype- public-and- system-identifiers	This error occurs if the parser encounters a <u>DOCTYPE<sup>p1240</sup></u> whose public and system identifiers are not separated by <u>ASCII whitespace</u> . In this case the parser behaves as if ASCII whitespace is present.		
nested-comment	This error occurs if the parser encounters a nested comment <sup>p1251</sup> (e.g., <! nested >). Such a comment will be closed by the first occurring ">" code point sequence and everything that follows will be treated as markup.		
noncharacter- character- reference	This error occurs if the parser encounters a numeric <u>character reference pl250</u> that references a <u>noncharacter</u> . The parser resolves such character references as-is.		
noncharacter-in- input-stream	This error occurs if the input stream <sup>p1265</sup> contains a noncharacter. Such code points are parsed as-is and usually, where parsing rules don't apply any additional restrictions, make their way into the DOM.		
non-void-html- element-start- tag-with-trailing- solidus	This error occurs if the parser encounters a <u>start tag<sup>p1242</sup></u> for an element that is not in the list of <u>void elements<sup>p1241</sup></u> or is not a part of foreign content (i.e., not an SVG or MathML element) that has a U+002F (/) <u>code point</u> right before the closing U+003E (>) code point. The parser behaves as if the U+002F (/) is not present.		
	For example, consider the following markup: <a href="https://www.consider.consider"></a> <a href="https://www.consider.consider"></a> <a href="https://www.consider.consider"></a> <a href="https://www.consider.consider"></a> <a href="https://www.consider.consider"></a> <a href="https://www.consider.consider"></a> <a href="https://www.consider.consider.consider"></a> 		

	span <sup>p295</sup> span <sup>p295</sup>				
	Note The trailing U+002F (/) in a start tag name can be used only in foreign content to specify self-closing tags. (Self-closing tags don't exist in HTML.) It is also allowed for void elements, but doesn't have any effect in this case.				
null-character- reference	This error occurs if the parser encounters a numeric <u>character reference</u> <sup>p1250</sup> that references a U+0000 NULL <u>code point</u> . The parser resolves such character references to a U+FFFD REPLACEMENT CHARACTER.				
surrogate- character- reference	This error occurs if the parser encounters a numeric <u>character reference<sup>p1250</sup></u> that references a <u>surrogate</u> . The parser resolves such character references to a U+FFFD REPLACEMENT CHARACTER.				
surrogate-in- input-stream	This error occurs if the input stream <sup>p1265</sup> contains a surrogate. Such <u>code points</u> are parsed as-is and usually, where parsing rules don't apply any additional restrictions, make their way into the DOM.				
	Note Surrogates can only find their way into the input stream via script APIs such as <u>document.write()<sup>p1134</sup></u> .				
unexpected- character-after- doctype-system- identifier	This error occurs if the parser encounters any <u>code points</u> other than <u>ASCII whitespace</u> or closing U+003E (>) after the <u>DOCTYPE<sup>p1240</sup></u> system identifier. The parser ignores these code points.				
unexpected- character-in- attribute-name	This error occurs if the parser encounters a U+0022 ("), U+0027 ('), or U+003C (<) <u>code point</u> in an <u>attribute name<sup>p1243</sup></u> . The parser includes such code points in the attribute name.				
	Note Code points that trigger this error are usually a part of another syntactic construct and can be a sign of a typo around the attribute name.				
	Example For example, consider the following markup:				
	<div foo<div=""></div>				
	Due to a forgotten U+003E (>) code point after foo the parser treats this markup as a single <u>div<sup>p253</sup></u> element with a "foo <div" attribute.<="" th=""></div">				
	As another example of this error, consider the following markup:				
	<div id'bar'=""></div>				
	Due to a forgotten U+003D (=) code point between an attribute name and value the parser treats this markup as a $div^{p253}$ element with the attribute "id'bar'" that has an empty value.				
unexpected- character-in- unquoted-	This error occurs if the parser encounters a U+0022 ("), U+0027 ('), U+003C (<), U+003D (=), or U+0060 (`) <u>code point</u> in an unquoted <u>attribute value<sup>p1243</sup></u> . The parser includes such code points in the attribute value.				
attribute-value	Note Code points that trigger this error are usually a part of another syntactic construct and can be a sign of a typo around the attribute value.				
	Note U+0060 (`) is in the list of code points that trigger this error because certain legacy user agents treat it as a quote.				
	Example For example, consider the following markup:				
	<div foo="b'ar'"></div>				
	Due to a misplaced U+0027 (') code point the parser sets the value of the "foo" attribute to "b'ar'".				

Code	Description
unexpected- equals-sign- before-attribute-	This error occurs if the parser encounters a U+003D (=) <u>code point</u> before an attribute name. In this case the parser treats U+003D (=) as the first code point of the attribute name.
name	Note The common reason for this error is a forgotten attribute name.
	Example For example, consider the following markup:
	<div ="baz"="" foo="bar"></div>
	Due to a forgotten attribute name the parser treats this markup as a $div^{p253}$ element with two attributes: a "foo" attribute with a "bar" value and a "="baz"" attribute with an empty value.
unexpected-null- character	This error occurs if the parser encounters a U+0000 NULL <u>code point</u> in the <u>input stream</u> <sup>p1265</sup> in certain positions. In general, such code points are either ignored or, for security reasons, replaced with a U+FFFD REPLACEMENT CHARACTER.
unexpected- question-mark- instead-of-tag-	This error occurs if the parser encounters a U+003F (?) <u>code point</u> where first code point of a <u>start tag<sup>p1242</sup></u> name is expected. The U+003F (?) and all content that follows up to a U+003E (>) code point (if present) or to the end of the <u>input stream<sup>p1265</sup></u> is treated as a comment.
name	Example For example, consider the following markup:
	xml-stylesheet type="text/css" href="style.css"?
	This will be parsed into:
	<pre>#comment: ?xml-stylesheet type="text/css" href="style.css"? html_p169 head_p170 - head_p170</pre>
	L pody. <sup>p202</sup>
	Note The common reason for this error is an XML processing instruction (e.g., xml-stylesheet type="text/css"<br href="style.css"?>) or an XML declaration (e.g., xml version="1.0" encoding="UTF-8"? ) being used in HTML.
unexpected- solidus-in-tag	This error occurs if the parser encounters a U+002F (/) <u>code point</u> that is not a part of a quoted <u>attribute<sup>p1243</sup></u> value and not immediately followed by a U+003E (>) code point in a tag (e.g., <div id="foo">). In this case the parser behaves as if it encountered <u>ASCII</u> whitespace.</div>
unknown-named- character- reference	This error occurs if the parser encounters an <u>ambiguous ampersand <sup>p1251</sup></u> . In this case the parser doesn't resolve the <u>character</u> reference <sup>p1250</sup> .

# 13.2.3 The input byte stream §P12

The stream of code points that comprises the input to the tokenization stage will be initially seen by the user agent as a stream of bytes (typically coming over the network or from the local file system). The bytes encode the actual characters according to a particular *character encoding*, which the user agent uses to decode the bytes into characters.

### Note

For XML documents, the algorithm user agents are required to use to determine the character encoding is given by XML. This section does not apply to XML documents. [XML]<sup>p1464</sup>

Usually, the <u>encoding sniffing algorithm<sup>p1259</sup></u> defined below is used to determine the character encoding.

Given a character encoding, the bytes in the input byte stream  $p^{1258}$  must be converted to characters for the tokenizer's input stream  $p^{1265}$ , by passing the input byte stream  $p^{1258}$  and character encoding to decode.

### Note

A leading Byte Order Mark (BOM) causes the character encoding argument to be ignored and will itself be skipped.

# Note

Bytes or sequences of bytes in the original byte stream that did not conform to the Encoding standard (e.g. invalid UTF-8 byte sequences in a UTF-8 input byte stream) are errors that conformance checkers are expected to report. [ENCODING]<sup>p1458</sup>

#### ▲Warning!

The decoder algorithms describe how to handle invalid input; for security reasons, it is imperative that those rules be followed precisely. Differences in how invalid byte sequences are handled can result in, amongst other problems, script injection vulnerabilities ("XSS").

When the HTML parser is decoding an input byte stream, it uses a character encoding and a **confidence**. The confidence is either *tentative*, *certain*, or *irrelevant*. The encoding used, and whether the confidence in that encoding is *tentative* or *certain*, is <u>used during</u> the parsing<sup>p1309</sup> to determine whether to <u>change the encoding</u><sup>p1265</sup>. If no encoding is necessary, e.g. because the parser is operating on a Unicode stream and doesn't have to use a character encoding at all, then the <u>confidence</u><sup>p1259</sup> is *irrelevant*.

# Note

Some algorithms feed the parser by directly adding characters to the input stream  $p^{1265}$  rather than adding bytes to the input byte stream  $p^{1258}$ .

#### 13.2.3.1 Parsing with a known character encoding $S^{p12}$

When the HTML parser is to operate on an input byte stream that has **a known definite encoding**, then the character encoding is that encoding and the <u>confidence<sup>p1259</sup></u> is *certain*.

# 13.2.3.2 Determining the character encoding §p12

In some cases, it might be impractical to unambiguously determine the encoding before parsing the document. Because of this, this specification provides for a two-pass mechanism with an optional pre-scan. Implementations are allowed, as described below, to apply a simplified parsing algorithm to whatever bytes they have available before beginning to parse the document. Then, the real parser is started, using a tentative encoding derived from this pre-parse and other out-of-band metadata. If, while the document is being loaded, the user agent discovers a character encoding declaration that conflicts with this information, then the parser can get reinvoked to perform a parse of the document with the real encoding.

User agents must use the following algorithm, called the **encoding sniffing algorithm**, to determine the character encoding to use when decoding a document in the first pass. This algorithm takes as input any out-of-band metadata available to the user agent (e.g. the <u>Content-Type metadata<sup>997</sup></u> of the document) and all the bytes available so far, and returns a character encoding and a <u>confidence<sup>p1259</sup></u> that is either *tentative* or *certain*.

1. If the result of <u>BOM sniffing</u> is an encoding, return that encoding with <u>confidence<sup>p1259</sup></u> certain.

#### Note

Although the <u>decode</u> algorithm will itself change the encoding to use based on the presence of a byte order mark, this algorithm sniffs the BOM as well in order to set the correct <u>document's character encoding</u> and <u>confidence<sup>p1259</sup></u>.</u></sup>

 If the user has explicitly instructed the user agent to override the document's character encoding with a specific encoding, optionally return that encoding with the confidence<sup>p1259</sup> certain.

#### Note

Typically, user agents remember such user requests across sessions, and in some cases apply them to documents in <u>iframe<sup>p387</sup>s</u> as well.

3. The user agent may wait for more bytes of the resource to be available, either in this step or at any later step in this algorithm. For instance, a user agent might wait 500ms or 1024 bytes, whichever came first. In general preparsing the source to find the encoding improves performance, as it reduces the need to throw away the data structures used when parsing upon finding the encoding information. However, if the user agent delays too long to obtain data to determine the encoding, then the cost of the delay could outweigh any performance improvements from the preparse.

# Note

The authoring conformance requirements for character encoding declarations limit them to only appearing <u>in the first</u> <u>1024 bytes</u><sup>p196</sup>. User agents are therefore encouraged to use the prescan algorithm below (as invoked by these steps) on the first 1024 bytes, but not to stall beyond that.

- 4. If the transport layer specifies a character encoding, and it is supported, return that encoding with the <u>confidence<sup>p1259</sup></u> *certain*.
- Optionally prescan the byte stream to determine its encoding <sup>p1261</sup>, with the *end condition* <sup>p1261</sup> being when the user agent decides that scanning further bytes would not be efficient. User agents are encouraged to only prescan the first 1024 bytes. User agents may decide that scanning *any* bytes is not efficient, in which case these substeps are entirely skipped.

The aforementioned algorithm returns either a character encoding or failure. If it returns a character encoding, then return the same encoding, with <u>confidence<sup>p1259</sup></u> *tentative*.

- If the <u>HTML parser<sup>p1252</sup></u> for which this algorithm is being run is associated with a <u>Document<sup>p128</sup></u> d whose <u>container</u> <u>document<sup>p981</sup></u> is non-null, then:
  - 1. Let *parentDocument* be *d*'s <u>container document</u><sup>p981</sup>.
  - If parentDocument's origin is same origin<sup>p891</sup> with d's origin and parentDocument's character encoding is not UTF-16BE/LE, then return parentDocument's character encoding, with the confidence<sup>p1259</sup> tentative.
- Otherwise, if the user agent has information on the likely encoding for this page, e.g. based on the encoding of the page when it was last visited, then return that encoding, with the <u>confidence<sup>p1259</sup></u> tentative.
- 8. The user agent may attempt to autodetect the character encoding from applying frequency analysis or other algorithms to the data stream. Such algorithms may use information about the resource other than the resource's contents, including the address of the resource. If autodetection succeeds in determining a character encoding, and that encoding is a supported encoding, then return that encoding, with the confidence<sup>p1259</sup> tentative. [UNIVCHARDET]<sup>p1462</sup>

#### Note

User agents are generally discouraged from attempting to autodetect encodings for resources obtained over the network, since doing so involves inherently non-interoperable heuristics. Attempting to detect encodings based on an HTML document's preamble is especially tricky since HTML markup typically uses only ASCII characters, and HTML documents tend to begin with a lot of markup rather than with text content.

#### Note

The UTF-8 encoding has a highly detectable bit pattern. Files from the local file system that contain bytes with values greater than 0x7F which match the UTF-8 pattern are very likely to be UTF-8, while documents with byte sequences that do not match it are very likely not. When a user agent can examine the whole file, rather than just the preamble, detecting for UTF-8 specifically can be especially effective. [PPUTF8]<sup>p1461</sup> [UTF8DET]<sup>p1463</sup>

9. Otherwise, return an implementation-defined or user-specified default character encoding, with the confidence<sup>p1259</sup> tentative.

In controlled environments or in environments where the encoding of documents can be prescribed (for example, for user agents intended for dedicated use in new networks), the comprehensive UTF-8 encoding is suggested.

In other environments, the default encoding is typically dependent on the user's locale (an approximation of the languages, and thus often encodings, of the pages that the user is likely to frequent). The following table gives suggested defaults based on the user's locale, for compatibility with legacy content. Locales are identified by BCP 47 language tags. [BCP47]<sup>p1455</sup> [ENCODING]<sup>p1458</sup>

Locale language		Suggested default encoding
ar	Arabic	windows-1256
az	Azeri	windows-1254
ba	Bashkir	windows-1251
be	Belarusian	windows-1251
bg	Bulgarian	windows-1251
CS	Czech	windows-1250
el	Greek	I <u>SO-8859-7</u>
et	Estonian	windows-1257
fa	Persian	windows-1256
he	Hebrew	windows-1255

Locale language		Suggested default encoding
hr	Croatian	windows-1250
hu	Hungarian	ISO-8859-2
ja	Japanese	Shift_JIS
kk	Kazakh	windows-1251
ko	Korean	EUC-KR
ku	Kurdish	windows-1254
ky	Kyrgyz	windows-1251
lt	Lithuanian	windows-1257
lv	Latvian	windows-1257
mk	Macedonian	windows-1251
pl	Polish	ISO-8859-2
ru	Russian	windows-1251
sah	Yakut	windows-1251
sk	Slovak	windows-1250
sl	Slovenian	ISO-8859-2
sr	Serbian	windows-1251
tg	Tajik	windows-1251
th	Thai	windows-874
tr	Turkish	windows-1254
tt	Tatar	windows-1251
uk	Ukrainian	windows-1251
vi	Vietnamese	windows-1258
zh-Hans, zh-CN, zh-SG	Chinese, Simplified	GBK
zh-Hant, zh-HK, zh-MO, zh-TW	Chinese, Traditional	Big5
All other locales		windows-1252

The contents of this table are derived from the intersection of Windows, Chrome, and Firefox defaults.

The <u>document's character encoding</u> must immediately be set to the value returned from this algorithm, at the same time as the user agent uses the returned value to select the decoder to use for the input byte stream.

When an algorithm requires a user agent to **prescan a byte stream to determine its encoding**, given some defined **end condition**, then it must run the following steps. If at any point during these steps (including during instances of the <u>get an</u> <u>attribute<sup>p1263</sup></u> algorithm invoked by this one) the user agent either runs out of bytes (meaning the *position* pointer created in the first step below goes beyond the end of the byte stream obtained so far) or reaches its *end condition*, then abort the <u>prescan a byte stream</u> to determine its encoding<sup>p1261</sup> algorithm and return the result <u>get an XML encoding<sup>p1264</sup></u> applied to the same bytes that the <u>prescan a</u> byte stream to determine its encoding<sup>p1261</sup> algorithm was applied to. Otherwise, these steps will return a character encoding.

- 1. Let *fallback encoding* be null.
- 2. Let *position* be a pointer to a byte in the input byte stream, initially pointing at the first byte.
- 3. Prescan for UTF-16 XML declarations: If *position* points to:
  - → A sequence of bytes starting with: 0x3C, 0x0, 0x3F, 0x0, 0x78, 0x0 (case-sensitive UTF-16 little-endian '<?x')
    </p>

Return UTF-16LE.

→ A sequence of bytes starting with: 0x0, 0x3C, 0x0, 0x3F, 0x0, 0x78 (case-sensitive UTF-16 big-endian '<?x')
Return UTF-16BE.
</p>

Note

For historical reasons, the prefix is two bytes longer than in <u>Appendix F</u> of XML and the encoding name is not checked.

- 4. Loop: If position points to:
  - $\hookrightarrow$  A sequence of bytes starting with: 0x3C 0x21 0x2D 0x2D (`<!--`)

Advance the *position* pointer so that it points at the first 0x3E byte which is preceded by two 0x2D bytes (i.e. at the end of an ASCII '-->' sequence) and comes after the 0x3C byte that was found. (The two 0x2D bytes can be the same

- → A sequence of bytes starting with: 0x3C, 0x4D or 0x6D, 0x45 or 0x65, 0x54 or 0x74, 0x41 or 0x61, and one
  of 0x09, 0x0A, 0x0C, 0x0D, 0x20, 0x2F (case-insensitive ASCII '<meta' followed by a space or slash)
  </p>
  - 1. Advance the *position* pointer so that it points at the next 0x09, 0x0A, 0x0C, 0x0D, 0x20, or 0x2F byte (the one in sequence of characters matched above).
  - 2. Let *attribute list* be an empty list of strings.
  - 3. Let got pragma be false.
  - 4. Let *need pragma* be null.
  - 5. Let *charset* be the null value (which, for the purposes of this algorithm, is distinct from an unrecognized encoding or the empty string).
  - 6. *Attributes*: Get an attribute<sup>p1263</sup> and its value. If no attribute was sniffed, then jump to the *processing* step below.
  - 7. If the attribute's name is already in *attribute list*, then return to the step labeled *attributes*.
  - 8. Add the attribute's name to attribute list.
  - 9. Run the appropriate step from the following list, if one applies:
    - → If the attribute's name is "http-equiv" If the attribute's value is "content-type", then set got pragma to true.
    - → If the attribute's name is "content"

Apply the <u>algorithm for extracting a character encoding from a meta element<sup>p97</sup></u>, giving the attribute's value as the string to parse. If a character encoding is returned, and if *charset* is still set to null, let *charset* be the encoding returned, and set *need pragma* to true.

#### ↔ If the attribute's name is "charset"

Let *charset* be the result of <u>getting an encoding</u> from the attribute's value, and set *need pragma* to false.

- 10. Return to the step labeled attributes.
- 11. *Processing*: If *need pragma* is null, then jump to the step below labeled *next byte*.
- 12. If need pragma is true but got pragma is false, then jump to the step below labeled next byte.
- 13. If *charset* is failure, then jump to the step below labeled *next byte*.
- 14. If charset is UTF-16BE/LE, then set charset to UTF-8.
- 15. If *charset* is <u>x-user-defined</u>, then set *charset* to <u>windows-1252</u>.
- 16. Return charset.

## → A sequence of bytes starting with a 0x3C byte (<), optionally a 0x2F byte (/), and finally a byte in the range 0x41-0x5A or 0x61-0x7A (A-Z or a-z)

- Advance the *position* pointer so that it points at the next 0x09 (HT), 0x0A (LF), 0x0C (FF), 0x0D (CR), 0x20 (SP), or 0x3E (>) byte.
- Repeatedly <u>get an attribute<sup>p1263</sup></u> until no further attributes can be found, then jump to the step below labeled next byte.
- $\hookrightarrow$  A sequence of bytes starting with: 0x3C 0x21 (`<!`)
- $\hookrightarrow$  A sequence of bytes starting with: 0x3C 0x2F (`</`)
- $\hookrightarrow$  A sequence of bytes starting with: 0x3C 0x3F (`<?`)

Advance the position pointer so that it points at the first 0x3E byte (>) that comes after the 0x3C byte that was found.

→ Any other byte

Do nothing with that byte.

5. Next byte: Move position so it points at the next byte in the input byte stream, and return to the step above labeled loop.

When the prescan a byte stream to determine its encoding<sup>p1261</sup> algorithm says to **get an attribute**, it means doing this:

- 1. If the byte at *position* is one of 0x09 (HT), 0x0A (LF), 0x0C (FF), 0x0D (CR), 0x20 (SP), or 0x2F (/) then advance *position* to the next byte and redo this step.
- 2. If the byte at *position* is 0x3E (>), then abort the <u>get an attribute <sup>p1263</sup></u> algorithm. There isn't one.
- 3. Otherwise, the byte at position is the start of the attribute name. Let attribute name and attribute value be the empty string.
- 4. Process the byte at *position* as follows:
  - $\hookrightarrow$  If it is 0x3D (=), and the attribute name is longer than the empty string

Advance *position* to the next byte and jump to the step below labeled *value*.

 $\hookrightarrow$  If it is 0x09 (HT), 0x0A (LF), 0x0C (FF), 0x0D (CR), or 0x20 (SP)

Jump to the step below labeled spaces.

 $\hookrightarrow$  If it is 0x2F (/) or 0x3E (>)

Abort the <u>get an attribute<sup>p1263</sup></u> algorithm. The attribute's name is the value of *attribute name*, its value is the empty string.

 $\hookrightarrow$  If it is in the range 0x41 (A) to 0x5A (Z)

Append the code point b+0x20 to *attribute name* (where *b* is the value of the byte at *position*). (This converts the input to lowercase.)

→ Anything else

Append the code point with the same value as the byte at *position* to *attribute name*. (It doesn't actually matter how bytes outside the ASCII range are handled here, since only ASCII bytes can contribute to the detection of a character encoding.)

- 5. Advance *position* to the next byte and return to the previous step.
- 6. *Spaces*: If the byte at *position* is one of 0x09 (HT), 0x0A (LF), 0x0C (FF), 0x0D (CR), or 0x20 (SP) then advance *position* to the next byte, then, repeat this step.
- If the byte at *position* is *not* 0x3D (=), abort the <u>get an attribute<sup>p1263</sup></u> algorithm. The attribute's name is the value of *attribute name*, its value is the empty string.
- 8. Advance *position* past the 0x3D (=) byte.
- 9. Value: If the byte at position is one of 0x09 (HT), 0x0A (LF), 0x0C (FF), 0x0D (CR), or 0x20 (SP) then advance position to the next byte, then, repeat this step.
- 10. Process the byte at *position* as follows:
  - $\hookrightarrow$  If it is 0x22 (") or 0x27 (')
    - 1. Let *b* be the value of the byte at *position*.
    - 2. *Quote loop*: Advance *position* to the next byte.
    - 3. If the value of the byte at *position* is the value of *b*, then advance *position* to the next byte and abort the "get an attribute" algorithm. The attribute's name is the value of *attribute name*, and its value is the value of *attribute value*.
    - 4. Otherwise, if the value of the byte at *position* is in the range 0x41 (A) to 0x5A (Z), then append a code point to *attribute value* whose value is 0x20 more than the value of the byte at *position*.
    - 5. Otherwise, append a code point to *attribute value* whose value is the same as the value of the byte at *position*.
    - 6. Return to the step above labeled *quote loop*.

# $\hookrightarrow$ If it is 0x3E (>)

Abort the <u>get an attribute <sup>p1263</sup></u> algorithm. The attribute's name is the value of *attribute name*, its value is the empty string.

## $\hookrightarrow$ If it is in the range 0x41 (A) to 0x5A (Z)

Append a code point b+0x20 to *attribute value* (where b is the value of the byte at *position*). Advance *position* to the next byte.

### → Anything else

Append a code point with the same value as the byte at *position* to *attribute value*. Advance *position* to the next byte.

11. Process the byte at *position* as follows:

### $\Rightarrow$ If it is 0x09 (HT), 0x0A (LF), 0x0C (FF), 0x0D (CR), 0x20 (SP), or 0x3E (>)

Abort the <u>get an attribute<sup>p1263</sup></u> algorithm. The attribute's name is the value of *attribute name* and its value is the value of *attribute value*.

### $\leftrightarrow$ If it is in the range 0x41 (A) to 0x5A (Z)

Append a code point b+0x20 to attribute value (where b is the value of the byte at position).

→ Anything else

Append a code point with the same value as the byte at *position* to *attribute value*.

12. Advance *position* to the next byte and return to the previous step.

When the prescan a byte stream to determine its encoding<sup>p1261</sup> algorithm is aborted without returning an encoding, **get an XML** encoding means doing this.

# Note

Looking for syntax resembling an XML declaration, even in text/html<sup>p1424</sup>, is necessary for compatibility with existing content.

- 1. Let *encodingPosition* be a pointer to the start of the stream.
- 2. If *encodingPosition* does not point to the start of a byte sequence 0x3C, 0x3F, 0x78, 0x6D, 0x6C (`<?xml`), then return failure.
- 3. Let *xmlDeclarationEnd* be a pointer to the next byte in the input byte stream which is 0x3E (>). If there is no such byte, then return failure.
- 4. Set *encodingPosition* to the position of the first occurrence of the subsequence of bytes 0x65, 0x6E, 0x63, 0x6F, 0x64, 0x69, 0x6E, 0x67 (`encoding`) at or after the current *encodingPosition*. If there is no such sequence, then return failure.
- 5. Advance encodingPosition past the 0x67 (g) byte.
- 6. While the byte at *encodingPosition* is less than or equal to 0x20 (i.e., it is either an ASCII space or control character), advance *encodingPosition* to the next byte.
- 7. If the byte at *encodingPosition* is not 0x3D (=), then return failure.
- 8. Advance *encodingPosition* to the next byte.
- 9. While the byte at *encodingPosition* is less than or equal to 0x20 (i.e., it is either an ASCII space or control character), advance *encodingPosition* to the next byte.
- 10. Let *quoteMark* be the byte at *encodingPosition*.
- 11. If quoteMark is not either 0x22 (") or 0x27 ('), then return failure.
- 12. Advance encodingPosition to the next byte.
- 13. Let *encodingEndPosition* be the position of the next occurrence of *quoteMark* at or after *encodingPosition*. If *quoteMark* does not occur again, then return failure.
- 14. Let *potentialEncoding* be the sequence of the bytes between *encodingPosition* (inclusive) and *encodingEndPosition* (exclusive).
- 15. If potentialEncoding contains one or more bytes whose byte value is 0x20 or below, then return failure.
- 16. Let encoding be the result of getting an encoding given potentialEncoding isomorphic decoded.
- 17. If the encoding is UTF-16BE/LE, then change it to UTF-8.
- 18. Return encoding.

For the sake of interoperability, user agents should not use a pre-scan algorithm that returns different results than the one described above. (But, if you do, please at least let us know, so that we can improve this algorithm and benefit everyone...)

# 13.2.3.3 Character encodings $S^{p12}$

User agents must support the encodings defined in *Encoding*, including, but not limited to, **UTF-8**, **ISO-8859-2**, **ISO-8859-7**, **ISO-8859-8**, **windows-1250**, **windows-1251**, **windows-1252**, **windows-1254**, **windows-1255**, **windows-1256**, **windows-1257**, **windows-1258**, **GBK**, **Big5**, **ISO-2022-JP**, **Shift\_JIS**, **EUC-KR**, **UTF-16BE**, **UTF-16LE**, **UTF-16BE/LE**, and **x-user-defined**. User agents must not support other encodings.

# Note

The above prohibits supporting, for example, CESU-8, UTF-7, BOCU-1, SCSU, EBCDIC, and UTF-32. This specification does not make any attempt to support prohibited encodings in its algorithms; support and use of prohibited encodings would thus lead to unexpected behavior. [CESU8]<sup>p1455</sup> [UTF7]<sup>p1463</sup> [BOCU1]<sup>p1455</sup> [SCSU]<sup>p1462</sup>

### 13.2.3.4 Changing the encoding while parsing $\S^{\tt p12}$

When the parser requires the user agent to **change the encoding**, it must run the following steps. This might happen if the <u>encoding</u> sniffing algorithm<sup>p1259</sup> described above failed to find a character encoding, or if it found a character encoding that was not the actual encoding of the file.

- If the encoding that is already being used to interpret the input stream is <u>UTF-16BE/LE</u>, then set the <u>confidence<sup>p1259</sup></u> to <u>certain</u> and return. The new encoding is ignored; if it was anything but the same encoding, then it would be clearly incorrect.
- 2. If the new encoding is <u>UTF-16BE/LE</u>, then change it to <u>UTF-8</u>.
- 3. If the new encoding is x-user-defined, then change it to windows-1252.
- 4. If the new encoding is identical or equivalent to the encoding that is already being used to interpret the input stream, then set the <u>confidence<sup>p1259</sup></u> to <u>certain</u> and return. This happens when the encoding information found in the file matches what the <u>encoding sniffing algorithm<sup>p1259</sup></u> determined to be the encoding, and in the second pass through the parser if the first pass found that the encoding sniffing algorithm described in the earlier section failed to find the right encoding.
- 5. If all the bytes up to the last byte converted by the current decoder have the same Unicode interpretations in both the current encoding and the new encoding, and if the user agent supports changing the converter on the fly, then the user agent may change to the new converter for the encoding on the fly. Set the document's character encoding and the encoding used to convert the input stream to the new encoding, set the confidence<sup>p1259</sup> to certain, and return.
- 6. Otherwise, restart the <u>navigate <sup>p1003</sup></u> algorithm, with <u>historyHandling <sup>p1003</sup></u> set to "<u>replace <sup>p1003</sup></u>" and other inputs kept the same, but this time skip the <u>encoding sniffing algorithm <sup>p1259</sup></u> and instead just set the encoding to the new encoding and the <u>confidence<sup>p1259</sup></u> to <u>certain</u>. Whenever possible, this should be done without actually contacting the network layer (the bytes should be re-parsed from memory), even if, e.g., the document is marked as not being cacheable. If this is not possible and contacting the network layer would involve repeating a request that uses a method other than `GET`, then instead set the <u>confidence<sup>p1259</sup></u> to <u>certain</u> and ignore the new encoding. The resource will be misinterpreted. User agents may notify the user of the situation, to aid in application development.

#### Note

This algorithm is only invoked when a new encoding is found declared on a meta<sup>p186</sup> element.

# 13.2.3.5 Preprocessing the input stream §P12

The **input stream** consists of the characters pushed into it as the <u>input byte stream</u><sup>p1258</sup> is decoded or from the various APIs that directly manipulate the input stream.

Any occurrences of <u>surrogates</u> are <u>surrogate-in-input-stream</u><sup>p1257</sup> <u>parse errors</u><sup>p1254</sup>. Any occurrences of <u>noncharacters</u> are <u>noncharacters</u> in-input-stream<sup>p1256</sup> <u>parse errors</u><sup>p1254</sup> and any occurrences of <u>controls</u> other than <u>ASCII whitespace</u> and U+0000 NULL characters are <u>control-character-in-input-stream</u><sup>p1254</sup> <u>parse errors</u><sup>p1254</sup>.

## Note

The handling of U+0000 NULL characters varies based on where the characters are found and happens at the later stages of the parsing. They are either ignored or, for security reasons, replaced with a U+FFFD REPLACEMENT CHARACTER. This handling is, by necessity, spread across both the tokenization stage and the tree construction stage.

Before the tokenization  $p^{1271}$  stage, the input stream must be preprocessed by normalizing newlines. Thus, newlines in HTML DOMs are represented by U+000A LF characters, and there are never any U+000D CR characters in the input to the tokenization  $p^{1271}$  stage.

The **next input character** is the first character in the <u>input stream</u><sup>p1265</sup> that has not yet been **consumed** or explicitly ignored by the requirements in this section. Initially, the <u>next input character</u><sup>p1266</sup> is the first character in the input. The **current input character** is the last character to have been *consumed*.

The **insertion point** is the position (just before a character or just before the end of the input stream) where content inserted using <u>document.write()</u><sup>p1134</sup> is actually inserted. The insertion point is relative to the position of the character immediately after it, it is not an absolute offset into the input stream. Initially, the insertion point is undefined.

The "EOF" character in the tables below is a conceptual character representing the end of the <u>input stream place</u>. If the parser is a <u>script-created parser place</u>, then the end of the <u>input stream place</u> is reached when an **explicit "EOF" character** (inserted by the <u>document.close()</u> method) is consumed. Otherwise, the "EOF" character is not a real character in the stream, but rather the lack of any further characters.

# 13.2.4 Parse state $S^{p12}$

# 13.2.4.1 The insertion mode $\, \$^{\tt p12}$

The insertion mode is a state variable that controls the primary operation of the tree construction stage.

Initially, the insertion mode<sup>p1266</sup> is "initial<sup>p1306</sup>". It can change to "before html<sup>p1307</sup>", "before head<sup>p1308</sup>", "in head<sup>p1309</sup>", "in head noscript<sup>p1311</sup>", "after head<sup>p1312</sup>", "in body<sup>p1313</sup>", "text<sup>p1323</sup>", "in table<sup>p1325</sup>", "in table text<sup>p1327</sup>", "in caption<sup>p1327</sup>", "in column group<sup>p1328</sup>", "in table body<sup>p1328</sup>", "in row<sup>p1329</sup>", "in cell<sup>p1330</sup>", "in select<sup>p1331</sup>", "in select in table<sup>p1333</sup>", "in template<sup>p1333</sup>", "after body<sup>p1334</sup>", "in frameset<sup>p1335</sup>", "after frameset<sup>p1336</sup>", "after after body<sup>p1336</sup>", and "after after frameset<sup>p1337</sup>" during the course of the parsing, as described in the tree construction<sup>p1299</sup> stage. The insertion mode affects how tokens are processed and whether CDATA sections are supported.

Several of these modes, namely "in head<sup>p1309</sup>", "in body<sup>p1313</sup>", "in table<sup>p1325</sup>", and "in select<sup>p1331</sup>", are special, in that the other modes defer to them at various times. When the algorithm below says that the user agent is to do something "**using the rules for** the *m* insertion mode", where *m* is one of these modes, the user agent must use the rules described under the *m* insertion mode<sup>p1266</sup>'s section, but must leave the insertion mode<sup>p1266</sup> unchanged unless the rules in *m* themselves switch the insertion mode<sup>p1266</sup> to a new value.

When the insertion mode is switched to " $text^{p1323}$ " or "in table  $text^{p1327}$ ", the **original insertion mode** is also set. This is the insertion mode to which the tree construction stage will return.

Similarly, to parse nested template<sup>p666</sup> elements, a **stack of template insertion modes** is used. It is initially empty. The **current template insertion mode** is the insertion mode that was most recently added to the <u>stack of template insertion modes</u><sup>p1266</sup>. The algorithms in the sections below will *push* insertion modes onto this stack, meaning that the specified insertion mode is to be added to the stack, and *pop* insertion modes from the stack, which means that the most recently added insertion mode must be removed from the stack.

When the steps below require the UA to reset the insertion mode appropriately, it means the UA must follow these steps:

- 1. Let *last* be false.
- 2. Let node be the last node in the stack of open elements<sup>p1267</sup>.
- Loop: If node is the first node in the stack of open elements, then set *last* to true, and, if the parser was created as part of the <u>HTML fragment parsing algorithm<sup>p1354</sup></u> (fragment case<sup>p1354</sup>), set node to the <u>context<sup>p1354</sup></u> element passed to that algorithm.
- 4. If *node* is a <u>select<sup>p564</sup></u> element, run these substeps:

- 1. If *last* is true, jump to the step below labeled *done*.
- 2. Let ancestor be node.
- 3. Loop: If ancestor is the first node in the stack of open elements<sup>p1267</sup>, jump to the step below labeled done.
- 4. Let ancestor be the node before ancestor in the stack of open elements<sup>p1267</sup>.
- 5. If *ancestor* is a <u>template<sup>p666</sup></u> node, jump to the step below labeled *done*.
- 6. If *ancestor* is a <u>table<sup>p474</sup></u> node, switch the <u>insertion mode<sup>p1266</sup></u> to "<u>in select in table<sup>p1333</sup></u>" and return.
- 7. Jump back to the step labeled loop.
- 8. Done: Switch the insertion mode<sup>p1266</sup> to "in select<sup>p1331</sup>" and return.
- 5. If node is a  $td^{p499}$  or  $th^{p491}$  element and *last* is false, then switch the insertion mode<sup>p1266</sup> to "in cell<sup>p1330</sup>" and return.
- 6. If *node* is a  $tr^{p488}$  element, then switch the insertion mode <sup>p1266</sup> to "in row <sup>p1329</sup>" and return.
- 7. If node is a tbody <sup>p485</sup>, thead <sup>p486</sup>, or tfoot <sup>p487</sup> element, then switch the insertion mode <sup>p1266</sup> to "in table body <sup>p1328</sup>" and return.
- 8. If node is a <u>caption<sup>p482</sup></u> element, then switch the <u>insertion mode<sup>p1266</sup></u> to "<u>in caption<sup>p1327</sup></u>" and return.
- 9. If node is a colgroup<sup>p483</sup> element, then switch the insertion mode<sup>p1266</sup> to "in column group<sup>p1328</sup>" and return.
- 10. If node is a <u>table<sup>p474</sup></u> element, then switch the <u>insertion mode<sup>p1266</sup></u> to "<u>in table<sup>p1325</sup></u>" and return.
- 11. If node is a template <sup>p666</sup> element, then switch the insertion mode <sup>p1266</sup> to the current template insertion mode <sup>p1266</sup> and return.
- 12. If node is a head  $^{p170}$  element and last is false, then switch the insertion mode  $^{p1266}$  to "in head  $^{p1309}$ " and return.
- 13. If node is a <u>body product product</u> element, then switch the insertion mode product to "in body product" and return.
- 14. If node is a <u>frameset<sup>p1413</sup></u> element, then switch the <u>insertion mode<sup>p1266</sup></u> to "<u>in frameset<sup>p1335</sup></u>" and return. (<u>fragment case<sup>p1354</sup></u>)
- 15. If *node* is an <u>html<sup>p169</sup></u> element, run these substeps:
  - If the <u>head element pointer<sup>p1270</sup></u> is null, switch the <u>insertion mode<sup>p1266</sup></u> to "<u>before head<sup>p1308</sup></u>" and return. (<u>fragment case<sup>p1354</sup></u>)
  - 2. Otherwise, the <u>head element pointer<sup>p1270</sup></u> is not null, switch the <u>insertion mode<sup>p1266</sup></u> to "after head<sup>p1312</sup>" and return.
- 16. If *last* is true, then switch the insertion mode<sup>p1266</sup> to "in body<sup>p1313</sup>" and return. (fragment case<sup>p1354</sup>)
- 17. Let node now be the node before node in the stack of open elements<sup>p1267</sup>.
- 18. Return to the step labeled *loop*.

# 13.2.4.2 The stack of open elements $\, \delta^{\tt pl2}$

Initially, the **stack of open elements** is empty. The stack grows downwards; the topmost node on the stack is the first one added to the stack, and the bottommost node of the stack is the most recently added node in the stack (notwithstanding when the stack is manipulated in a random access fashion as part of <u>the handling for misnested tags</u><sup>p1322</sup>).

#### Note

The "before  $html^{p1307}$ " insertion mode <sup>p1266</sup> creates the  $html^{p169}$  document element, which is then added to the stack.

# Note

In the fragment case<sup>p1354</sup></sup>, the stack of open elements<sup><math>p1267</sup></sup> is initialized to contain an html<sup>p169</sup></sup> element that is created as part of that algorithm<sup><math>p1354</sup>. (The fragment case<sup>p1354</sup></sup> skips the "before html<sup><math>p1307</sup>" insertion mode<sup>p1266</sup>.)</sup></sup></sup>

The  $html^{p169}$  node, however it is created, is the topmost node of the stack. It only gets popped off the stack when the parser finishes p1339.

The current node is the bottommost node in this stack of open elements<sup>p1267</sup>.

The **adjusted current node** is the <u>context<sup>p1354</sup></u> element if the parser was created as part of the <u>HTML fragment parsing algorithm<sup>p1354</sup></u> and the <u>stack of open elements<sup>p1267</sup></u> has only one element in it (<u>fragment case<sup>p1354</sup></u>); otherwise, the <u>adjusted current node<sup>p1268</sup></u> is the <u>current node<sup>p1267</sup></u>.

When the current node  $p^{1267}$  is removed from the stack of open elements  $p^{1267}$ , process internal resource links  $p^{315}$  given the current node  $p^{1267}$ 's node document.

Elements in the <u>stack of open elements</u><sup>p1267</sup> fall into the following categories:

#### Special

The following elements have varying levels of special parsing rules: HTML's address <sup>p219</sup>, applet <sup>p1406</sup>, area <sup>p468</sup>, article <sup>p283</sup>, aside <sup>p211</sup>, base <sup>p172</sup>, basefont <sup>p1407</sup>, bgsound <sup>p1406</sup>, blockquote <sup>p232</sup>, body <sup>p202</sup>, br <sup>p296</sup>, button <sup>p561</sup>, caption <sup>p482</sup>, center <sup>p1407</sup>, col <sup>p484</sup>, colgroup <sup>p483</sup>, dd <sup>p245</sup>, details <sup>p632</sup>, dir <sup>p1406</sup>, div <sup>p253</sup>, dl <sup>p241</sup>, dt <sup>p244</sup>, embed <sup>p396</sup>, fieldset <sup>p589</sup>, figcaption <sup>p249</sup>, figure <sup>p246</sup>, footer <sup>p217</sup>, form <sup>p510</sup>, frame <sup>p1413</sup>, frameset <sup>p1413</sup>, h1 <sup>p213</sup>, h2 <sup>p213</sup>, h3 <sup>p213</sup>, h5 <sup>p213</sup>, h6 <sup>p213</sup>, head <sup>p170</sup>, header <sup>p215</sup>, hgroup <sup>p215</sup>, hr <sup>p228</sup>, html <sup>p169</sup>, iframe <sup>p387</sup>, img <sup>p343</sup>, input <sup>p517</sup>, keygen <sup>p1406</sup>, li <sup>p238</sup>, link <sup>p174</sup>, listing <sup>p1406</sup>, main <sup>p259</sup>, marquee <sup>p1411</sup>, menu <sup>p237</sup>, meta <sup>p186</sup>, nav <sup>p208</sup>, noembed <sup>p1406</sup>, noframes <sup>p1406</sup>, noscript <sup>p664</sup>, object <sup>p398</sup>, ol <sup>p225</sup>, p <sup>p226</sup>, param <sup>p1406</sup>, plaintext <sup>p1406</sup>, pre <sup>p230</sup>, script <sup>p648</sup>, search <sup>p251</sup>, section <sup>p266</sup>, select <sup>p564</sup>, source <sup>p339</sup>, style <sup>p197</sup>, summary <sup>p639</sup>, table <sup>p474</sup>, tbody <sup>p485</sup>, td <sup>p490</sup>, template <sup>p666</sup>, textarea <sup>p575</sup>, tfoot <sup>p487</sup>, th <sup>p491</sup>, thead <sup>p486</sup>, title <sup>p171</sup>, tr <sup>p488</sup>, track <sup>p408</sup>, ul <sup>p236</sup>, wbr <sup>p297</sup>, xmp <sup>p1407</sup>; MathML mi, MathML mo, MathML ms, MathML mtext, and MathML annotation-xml; and SVG foreignObject, SVG desc, and SVG title.

#### Note

An image start tag token is handled by the tree builder, but it is not in this list because it is not an element; it gets turned into an  $img^{p343}$  element.

#### Formatting

The following HTML elements are those that end up in the list of active formatting elements<sup>p1269</sup>:  $a^{p254}$ ,  $b^{p289}$ ,  $big^{p1407}$ ,  $code^{p283}$ ,  $em^{p257}$ , font<sup>p1407</sup>,  $i^{p288}$ ,  $nobr^{p1407}$ ,  $s^{p261}$ ,  $small^{p259}$ ,  $strike^{p1407}$ ,  $strong^{p258}$ ,  $tt^{p1407}$ , and  $u^{p290}$ .

#### Ordinary

All other elements found while parsing an HTML document.

### Note

Typically, the <u>special<sup>p1268</sup></u> elements have the start and end tag tokens handled specifically, while <u>ordinary<sup>p1268</sup></u> elements' tokens fall into "any other start tag" and "any other end tag" clauses, and some parts of the tree builder check if a particular element in the <u>stack of open elements<sup>p1267</sup></u> is in the <u>special<sup>p1268</sup></u> category. However, some elements (e.g., the <u>option<sup>p572</sup></u> element) have their start or end tag tokens handled specifically, but are still not in the <u>special<sup>p1268</sup></u> category, so that they get the <u>ordinary<sup>p1268</sup></u> handling elsewhere.

The stack of open elements<sup>p1267</sup> is said to **have an element** *target node* in a specific scope consisting of a list of element types *list* when the following algorithm terminates in a match state:

- 1. Initialize node to be the <u>current node<sup>p1267</sup></u> (the bottommost node of the stack).
- 2. If node is the target node, terminate in a match state.
- 3. Otherwise, if node is one of the element types in *list*, terminate in a failure state.
- Otherwise, set *node* to the previous entry in the <u>stack of open elements<sup>p1267</sup></u> and return to step 2. (This will never fail, since the loop will always terminate in the previous step if the top of the stack — an <u>html<sup>p169</sup></u> element — is reached.)

The stack of open elements<sup>p1267</sup> is said to **have a particular element in scope** when it <u>has that element in the specific scope<sup>p1268</sup></u> consisting of the following element types:</u></sup>

- applet<sup>p1406</sup>
- caption<sup>p482</sup>
- <u>html</u><sup>p169</sup>
- table<sup>p474</sup>
- <u>td</u><sup>p490</sup>
- <u>th</u><sup>p491</sup>
- marquee<sup>p1411</sup>
- object<sup>p398</sup>
- template<sup>p666</sup>
- <u>MathML mi</u>
   <u>MathML mo</u>

- MathML mn
- MathML ms
- MathML mtext
- MathML annotation-xml
- SVG foreignObject
- SVG desc
- SVG title

The stack of open elements<sup>p1267</sup> is said to have a particular element in list item scope when it has that element in the specific scope<sup>p1268</sup> consisting of the following element types:

- All the element types listed above for the has an element in scope place algorithm.
- ol<sup>p235</sup> in the HTML namespace
- ul<sup>p236</sup> in the <u>HTML namespace</u>

The stack of open elements<sup>p1267</sup> is said to have a particular element in button scope when it has that element in the specific scope<sup>p1268</sup> consisting of the following element types:

- All the element types listed above for the has an element in scope<sup>p1268</sup> algorithm.
- <u>button<sup>p561</sup></u> in the <u>HTML namespace</u>

The stack of open elements<sup>p1267</sup> is said to have a particular element in table scope when it has that element in the specific scope<sup>p1268</sup> consisting of the following element types:

- <u>html<sup>p169</sup></u> in the <u>HTML namespace</u>
- table<sup>p474</sup> in the HTML namespace
   template<sup>p666</sup> in the HTML namespace

The stack of open elements<sup>p1267</sup> is said to have a particular element in select scope when it has that element in the specific scope<sup>p1268</sup> consisting of all element types *except* the following:

- optgroup<sup>p571</sup> in the HTML namespace
- option<sup>p572</sup> in the HTML namespace

Nothing happens if at any time any of the elements in the stack of open elements<sup>p1267</sup> are moved to a new location in, or removed from, the Document <sup>p128</sup> tree. In particular, the stack is not changed in this situation. This can cause, amongst other strange effects, content to be appended to nodes that are no longer in the DOM.

# Note

Note

In some cases (namely, when closing misnested formatting elements<sup>p1322</sup>), the stack is manipulated in a random-access fashion.

# 13.2.4.3 The list of active formatting elements §p12

Initially, the **list of active formatting elements** is empty. It is used to handle mis-nested formatting element tags<sup>p1268</sup>.

The list contains elements in the formatting<sup>p1268</sup> category, and markers<sup>p1269</sup>. The markers are inserted when entering applet<sup>p1406</sup>, object<sup>p398</sup>, marquee<sup>p1411</sup>, template<sup>p666</sup>, td<sup>p490</sup>, th<sup>p491</sup>, and caption<sup>p482</sup> elements, and are used to prevent formatting from "leaking" into applet  $p^{1406}$ , object  $p^{398}$ , marguee  $p^{1411}$ , template  $p^{6666}$ , td  $p^{499}$ , th  $p^{491}$ , and caption  $p^{482}$  elements.

In addition, each element in the list of active formatting elements<sup>p1269</sup> is associated with the token for which it was created, so that further elements can be created for that token if necessary.

When the steps below require the UA to **push onto the list of active formatting elements** an element element, the UA must perform the following steps:

1. If there are already three elements in the list of active formatting elements<sup>p1269</sup> after the last marker<sup>p1269</sup>, if any, or anywhere in the list if there are no markers<sup>p1269</sup>, that have the same tag name, namespace, and attributes as *element*, then remove the earliest such element from the list of active formatting elements<sup>p1269</sup>. For these purposes, the attributes must be compared as they were when the elements were created by the parser; two elements have the same attributes if all their parsed attributes can be paired such that the two attributes in each pair have identical names, namespaces, and values (the order of the attributes does not matter).

This is the Noah's Ark clause. But with three per family instead of two.

2. Add *element* to the list of active formatting elements<sup>p1269</sup>.

When the steps below require the UA to reconstruct the active formatting elements, the UA must perform the following steps:

- 1. If there are no entries in the list of active formatting elements<sup>p1269</sup>, then there is nothing to reconstruct; stop this algorithm.
- If the last (most recently added) entry in the list of active formatting elements<sup>p1269</sup> is a marker<sup>p1269</sup>, or if it is an element that is in the stack of open elements<sup>p1267</sup>, then there is nothing to reconstruct; stop this algorithm.
- 3. Let *entry* be the last (most recently added) element in the list of active formatting elements<sup>p1269</sup>.
- 4. *Rewind*: If there are no entries before *entry* in the <u>list of active formatting elements</u><sup>p1269</sup>, then jump to the step labeled *create*.
- 5. Let *entry* be the entry one earlier than *entry* in the list of active formatting elements<sup>p1269</sup>.
- 6. If entry is neither a marker<sup>p1269</sup> nor an element that is also in the stack of open elements<sup>p1267</sup>, go to the step labeled rewind.
- 7. Advance: Let entry be the element one later than entry in the list of active formatting elements<sup>p1269</sup>.
- 8. Create: Insert an HTML element<sup>p1302</sup> for the token for which the element entry was created, to obtain new element.
- 9. Replace the entry for *entry* in the list with an entry for *new element*.
- 10. If the entry for *new element* in the list of active formatting elements<sup>p1269</sup> is not the last entry in the list, return to the step labeled *advance*.

This has the effect of reopening all the formatting elements that were opened in the current body, cell, or caption (whichever is youngest) that haven't been explicitly closed.

#### Note

The way this specification is written, the list of active formatting elements<sup>p1269</sup> always consists of elements in chronological order with the least recently added element first and the most recently added element last (except for while steps 7 to 10 of the above algorithm are being executed, of course).

When the steps below require the UA to clear the list of active formatting elements up to the last marker, the UA must perform the following steps:

- 1. Let entry be the last (most recently added) entry in the list of active formatting elements <sup>p1269</sup>.
- 2. Remove *entry* from the list of active formatting elements<sup>p1269</sup>.
- 3. If entry was a marker<sup>p1269</sup>, then stop the algorithm at this point. The list has been cleared up to the last marker<sup>p1269</sup>.
- 4. Go to step 1.

# 13.2.4.4 The element pointers $S^{p12}$

Initially, the **head element pointer** and the **form element pointer** are both null.

Once a head<sup>p170</sup> element has been parsed (whether implicitly or explicitly) the head element pointer<sup>p1270</sup> gets set to point to this node.

The <u>form element pointer<sup>p1270</sup></u> points to the last <u>form<sup>p510</sup></u> element that was opened and whose end tag has not yet been seen. It is used to make form controls associate with forms in the face of dramatically bad markup, for historical reasons. It is ignored inside <u>template<sup>p666</sup></u> elements.

# 13.2.4.5 Other parsing state flags $\,\S^{_{p12}}$

The **scripting flag** is set to "enabled" if <u>scripting was enabled<sup>p1071</sup></u> for the <u>Document<sup>p128</sup></u> with which the parser is associated when the parser was created, and "disabled" otherwise.

The scripting flag<sup>p1270</sup></sup> can be enabled even when the parser was created as part of the HTML fragment parsing algorithm<sup><math>p1354</sup>, even though script<sup>p648</sup> elements don't execute in that case.</sup></sup>

The frameset-ok flag is set to "ok" when the parser is created. It is set to "not ok" after certain tokens are seen.

# 13.2.5 Tokenization §<sup>p12</sup>

Implementations must act as if they used the following state machine to tokenize HTML. The state machine must start in the <u>data</u> <u>state<sup>p1272</sup></u>. Most states consume a single character, which may have various side-effects, and either switches the state machine to a new state to <u>reconsume<sup>p1271</sup></u> the <u>current input character<sup>p1266</sup></u>, or switches it to a new state to consume the <u>next character<sup>p1266</sup></u>, or stays in the same state to consume the next character. Some states have more complicated behavior and can consume several characters before switching to another state. In some cases, the tokenizer state is also changed by the tree construction stage.

When a state says to **reconsume** a matched character in a specified state, that means to switch to that state, but when it attempts to consume the <u>next input character<sup>p1266</sup></u>, provide it with the <u>current input character<sup>p1266</sup></u> instead.

The exact behavior of certain states depends on the insertion mode<sup>p1266</sup> and the stack of open elements<sup>p1267</sup>. Certain states also use a **temporary buffer** to track progress, and the character reference state<sup>p1296</sup> uses a **return state** to return to the state it was invoked from.

The output of the tokenization step is a series of zero or more of the following tokens: DOCTYPE, start tag, end tag, comment, character, end-of-file. DOCTYPE tokens have a name, a public identifier, a system identifier, and a *force-quirks flag*. When a DOCTYPE token is created, its name, public identifier, and system identifier must be marked as missing (which is a distinct state from the empty string), and the *force-quirks flag*<sup>p1271</sup> must be set to *off* (its other state is *on*). Start and end tag tokens have a tag name, a **self-closing flag**, and a list of attributes, each of which has a name and a value. When a start or end tag token is created, its *self-closing flag*<sup>p1271</sup> must be unset (its other state is that it be set), and its attributes list must be empty. Comment and character tokens have data.

When a token is emitted, it must immediately be handled by the <u>tree construction <sup>p1299</sup></u> stage. The tree construction stage can affect the state of the tokenization stage, and can insert additional characters into the stream. (For example, the <u>script <sup>p648</sup></u> element can result in scripts executing and using the <u>dynamic markup insertion <sup>p1131</sup></u> APIs to insert characters into the stream being tokenized.)

## Note

Creating a token and emitting it are distinct actions. It is possible for a token to be created but implicitly abandoned (never emitted), e.g. if the file ends unexpectedly while processing the characters that are being parsed into a start tag token.

When a start tag token is emitted with its <u>self-closing flag</u><sup>p1271</sup></sup> set, if the flag is not**acknowledged**when it is processed by the tree construction stage, that is a <u>non-void-html-element-start-tag-with-trailing-solidus</u><sup><math>p1256</sup></sup> parse error<sup><math>p1254</sup>.</sup></sup>

When an end tag token is emitted with attributes, that is an <u>end-tag-with-attributes<sup>p1254</sup></u> parse error<sup>p1254</sup>.

When an end tag token is emitted with its <u>self-closing flag<sup>p1271</sup></u> set, that is an <u>end-tag-with-trailing-solidus<sup>p1254</sup></u> parse error<sup>p1254</sup>.

An **appropriate end tag token** is an end tag token whose tag name matches the tag name of the last start tag to have been emitted from this tokenizer, if any. If no start tag has been emitted from this tokenizer, then no end tag token is appropriate.

A <u>character reference  $p^{1250}$ </u> is said to be **consumed as part of an attribute** if the <u>return state  $p^{1271}$ </u> is either <u>attribute value (double-quoted) state  $p^{1283}$ , attribute value (single-quoted) state  $p^{1284}$  or attribute value (unquoted) state  $p^{1284}$ .</u>

When a state says to **flush code points consumed as a character reference**, it means that for each <u>code point</u> in the <u>temporary</u> <u>buffer<sup>p1271</sup></u> (in the order they were added to the buffer) user agent must append the code point from the buffer to the current attribute's value if the character reference was <u>consumed as part of an attribute</u><sup>p1271</sup>, or emit the code point as a character token otherwise.

Before each step of the tokenizer, the user agent must first check the <u>parser pause flag<sup>p1254</sup></u>. If it is true, then the tokenizer must abort the processing of any nested invocations of the tokenizer, yielding control back to the caller.

The tokenizer state machine consists of the states defined in the following subsections.

# 13.2.5.1 Data state $S^{p12}$

Consume the <u>next input character<sup>p1266</sup></u>:

### → U+0026 AMPERSAND (&)

Set the <u>return state<sup>p1271</sup></u> to the <u>data state<sup>p1272</sup></u>. Switch to the <u>character reference state<sup>p1296</sup></u>.

## → U+003C LESS-THAN SIGN (<)

Switch to the tag open state<sup>p1273</sup>.

# ⇔ U+0000 NULL

This is an <u>unexpected-null-character<sup>p1258</sup></u> parse error<sup>p1254</sup>. Emit the <u>current input character<sup>p1266</sup></u> as a character token.

#### ⇔ EOF

Emit an end-of-file token.

#### → Anything else

Emit the <u>current input character place</u> as a character token.

## 13.2.5.2 RCDATA state $S^{p12}$

Consume the <u>next input character</u><sup>p1266</sup>:

#### ↔ U+0026 AMPERSAND (&)

Set the return state<sup>p1271</sup> to the <u>RCDATA state<sup>p1272</sup></u>. Switch to the <u>character reference state<sup>p1296</sup></u>.

# $\leftrightarrow$ U+003C LESS-THAN SIGN (<)

Switch to the <u>RCDATA less-than sign state p1274</u>.

### $\hookrightarrow$ U+0000 NULL

This is an <u>unexpected-null-character<sup>p1258</sup></u> parse error<sup>p1254</sup>. Emit a U+FFFD REPLACEMENT CHARACTER character token.

#### ⇔ EOF

Emit an end-of-file token.

#### → Anything else

Emit the <u>current input character</u><sup>p1266</sup> as a character token.

# 13.2.5.3 RAWTEXT state $S^{p12}$

Consume the <u>next input character<sup>p1266</sup></u>:

### → U+003C LESS-THAN SIGN (<)

Switch to the <u>RAWTEXT less-than sign state</u><sup>p1275</sup>.

### $\hookrightarrow \text{ U+0000 NULL}$

This is an <u>unexpected-null-character p1258</u> parse error p1254. Emit a U+FFFD REPLACEMENT CHARACTER character token.

# ⇔ EOF

Emit an end-of-file token.

# → Anything else

Emit the <u>current input character p1266</u> as a character token.

# 13.2.5.4 Script data state §p12

Consume the <u>next input character<sup>p1266</sup></u>:

# $\hookrightarrow$ U+003C LESS-THAN SIGN (<)

Switch to the script data less-than sign state<sup>p1276</sup>.

### -→ U+0000 NULL

This is an <u>unexpected-null-character<sup>p1258</sup></u> parse error<sup>p1254</sup>. Emit a U+FFFD REPLACEMENT CHARACTER character token.

### ⇔ EOF

Emit an end-of-file token.

### → Anything else

Emit the <u>current input character <sup>p1266</sup></u> as a character token.

# 13.2.5.5 PLAINTEXT state §<sup>p12</sup>

Consume the <u>next input character<sup>p1266</sup></u>:

# $\hookrightarrow$ U+0000 NULL

This is an <u>unexpected-null-character p1258</u> parse error p1254. Emit a U+FFFD REPLACEMENT CHARACTER character token.

# Generation → EOF

Emit an end-of-file token.

# → Anything else

Emit the <u>current input character <sup>p1266</sup></u> as a character token.

### 13.2.5.6 Tag open state $S^{p12}$

Consume the <u>next input character<sup>p1266</sup></u>:

## → U+0021 EXCLAMATION MARK (!)

Switch to the markup declaration open state<sup>p1286</sup>.

→ U+002F SOLIDUS (/)

Switch to the end tag open state<sup>p1273</sup>.

# → ASCII alpha

Create a new start tag token, set its tag name to the empty string. Reconsume<sup>p1271</sup> in the tag name state<sup>p1274</sup>.

#### → U+003F QUESTION MARK (?)

This is an <u>unexpected-question-mark-instead-of-tag-name<sup>p1258</sup></sub> parse error<sup>p1254</sup></sub>. Create a comment token whose data is the empty string. <u>Reconsume<sup><math>p1271</sup></u> in the <u>bogus comment state<sup>p1285</sup></u>.</u></sup></sup></u></sup></u></sup>

#### Generation → EOF

This is an <u>eof-before-tag-name<sup>p1254</sup></u> parse error<sup>p1254</sup>. Emit a U+003C LESS-THAN SIGN character token and an end-of-file token.

# → Anything else

This is an invalid-first-character-of-tag-name<sup>p1255</sup> parse error<sup>p1254</sup>. Emit a U+003C LESS-THAN SIGN character token. Reconsume<sup>p1271</sup> in the data state<sup>p1272</sup>.

# 13.2.5.7 End tag open state $S^{p12}$

Consume the <u>next input character<sup>p1266</sup></u>:

### → ASCII alpha

Create a new end tag token, set its tag name to the empty string. <u>Reconsume<sup>p1271</sup></u> in the <u>tag name state<sup>p1274</sup></u>.

# $\hookrightarrow$ U+003E GREATER-THAN SIGN (>)

This is a missing-end-tag-name  $p^{1256}$  parse error  $p^{1254}$ . Switch to the data state  $p^{1272}$ .

#### ⇔ EOF

This is an <u>eof-before-tag-name<sup>p1254</sup></u> parse error<sup>p1254</sup>. Emit a U+003C LESS-THAN SIGN character token, a U+002F SOLIDUS character token and an end-of-file token.

### → Anything else

This is an invalid-first-character-of-tag-name<sup>p1255</sup></sup> parse error<sup><math>p1254</sup>. Create a comment token whose data is the empty string. Reconsume<sup>p1271</sup></sup> in the bogus comment state<sup><math>p1285</sup></sup>.</sup></sup></sup>

### 13.2.5.8 Tag name state $S^{p12}$

Consume the <u>next input character<sup>p1266</sup></u>:

# → U+0009 CHARACTER TABULATION (tab)

- → U+000A LINE FEED (LF)
- → U+000C FORM FEED (FF)

#### 

Switch to the before attribute name state p1282.

#### 

Switch to the self-closing start tag state<sup>p1285</sup>.

# → U+003E GREATER-THAN SIGN (>)

Switch to the data state  $p^{1272}$ . Emit the current tag token.

### → ASCII upper alpha

Append the lowercase version of the <u>current input character<sup>p1266</sup></u> (add 0x0020 to the character's code point) to the current tag token's tag name.

## → U+0000 NULL

This is an <u>unexpected-null-character<sup>p1258</sup></u> parse error<sup>p1254</sup>. Append a U+FFFD REPLACEMENT CHARACTER character to the current tag token's tag name.

#### General distance Ge

This is an eof-in-tag plass parse error plass. Emit an end-of-file token.

# → Anything else

Append the <u>current input character p1266</u> to the current tag token's tag name.

# 13.2.5.9 RCDATA less-than sign state § P12

Consume the <u>next input character<sup>p1266</sup></u>:

## $\rightarrow$ U+002F SOLIDUS (/)

Set the *temporary buffer*<sup>p1271</sup> to the empty string. Switch to the <u>RCDATA end tag open state</u><sup>p1274</sup>.

#### → Anything else

Emit a U+003C LESS-THAN SIGN character token. Reconsume<sup>p1271</sup> in the RCDATA state<sup>p1272</sup>.

### 13.2.5.10 RCDATA end tag open state §p12

Consume the <u>next input character<sup>p1266</sup></u>:

#### → ASCII alpha

Create a new end tag token, set its tag name to the empty string. Reconsume p1271 in the RCDATA end tag name state p1275.

## Anything else

Emit a U+003C LESS-THAN SIGN character token and a U+002F SOLIDUS character token. Reconsume<sup>p1271</sup> in the RCDATA state<sup>p1272</sup>.

### 13.2.5.11 RCDATA end tag name state $\delta^{p12}$

Consume the <u>next input character<sup>p1266</sup></u>:

### 

## ↔ U+000C FORM FEED (FF)

### ⇔ U+0020 SPACE

If the current end tag token is an <u>appropriate end tag token<sup>p1271</sup></u>, then switch to the <u>before attribute name state<sup>p1282</sup></u>. Otherwise, treat it as per the "anything else" entry below.

# 

If the current end tag token is an <u>appropriate end tag token<sup>p1271</sup></u>, then switch to the <u>self-closing start tag state<sup>p1285</sup></u>. Otherwise, treat it as per the "anything else" entry below.

# ↔ U+003E GREATER-THAN SIGN (>)

If the current end tag token is an <u>appropriate end tag token<sup>p1271</sup></u>, then switch to the <u>data state<sup>p1272</sup></u> and emit the current tag token. Otherwise, treat it as per the "anything else" entry below.

#### → ASCII upper alpha

Append the lowercase version of the <u>current input character</u><sup>p1266</sup> (add 0x0020 to the character's code point) to the current tag token's tag name. Append the <u>current input character</u><sup>p1266</sup> to the <u>temporary buffer</u><sup>p1271</sup>.

### → ASCII lower alpha

Append the <u>current input character<sup>p1266</sup></u> to the current tag token's tag name. Append the <u>current input character<sup><math>p1266</sup></u> to the <u>temporary buffer<sup>p1271</sup></u>.</u></sup></u></sup></u></sup>

## → Anything else

Emit a U+003C LESS-THAN SIGN character token, a U+002F SOLIDUS character token, and a character token for each of the characters in the <u>temporary buffer<sup>p1271</sup></u> (in the order they were added to the buffer). <u>Reconsume<sup>p1271</sup></u> in the <u>RCDATA state<sup>p1272</sup></u>.

# 13.2.5.12 RAWTEXT less-than sign state $S^{p12}$

Consume the next input character<sup>p1266</sup>:

#### ↔ U+002F SOLIDUS (/)

Set the temporary buffer<sup>p1271</sup> to the empty string. Switch to the RAWTEXT end tag open state<sup>p1275</sup>.

### → Anything else

Emit a U+003C LESS-THAN SIGN character token. Reconsume<sup>p1271</sup> in the RAWTEXT state<sup>p1272</sup>.

# 13.2.5.13 RAWTEXT end tag open state $\delta^{p12}$

Consume the <u>next input character</u><sup>p1266</sup>:

#### → ASCII alpha

Create a new end tag token, set its tag name to the empty string. <u>Reconsume<sup>p1271</sup></u> in the <u>RAWTEXT end tag name state<sup>p1275</sup></u>.

→ Anything else

Emit a U+003C LESS-THAN SIGN character token and a U+002F SOLIDUS character token. Reconsume  $p^{1271}$  in the RAWTEXT state  $p^{1272}$ .

# 13.2.5.14 RAWTEXT end tag name state $\,\delta^{\tt p12}$

Consume the <u>next input character</u><sup>p1266</sup>:

# → U+0009 CHARACTER TABULATION (tab)

# 

# → U+000C FORM FEED (FF)

# → U+0020 SPACE

If the current end tag token is an <u>appropriate end tag token<sup>p1271</sup></u>, then switch to the <u>before attribute name state<sup>p1282</sup></u>. Otherwise, treat it as per the "anything else" entry below.

## ↔ U+002F SOLIDUS (/)

If the current end tag token is an <u>appropriate end tag token<sup>p1271</sup></u>, then switch to the <u>self-closing start tag state<sup>p1285</sup></u>. Otherwise, treat it as per the "anything else" entry below.

## 

If the current end tag token is an <u>appropriate end tag token<sup>p1271</sup></u>, then switch to the <u>data state<sup>p1272</sup></u> and emit the current tag token. Otherwise, treat it as per the "anything else" entry below.

### → ASCII upper alpha

Append the lowercase version of the <u>current input character</u><sup>p1266</sup> (add 0x0020 to the character's code point) to the current tag token's tag name. Append the <u>current input character</u><sup>p1266</sup> to the <u>temporary buffer</u><sup>p1271</sup>.

### → ASCII lower alpha

Append the <u>current input character<sup>p1266</sup></u> to the current tag token's tag name. Append the <u>current input character<sup>p1266</sup></u> to the <u>temporary buffer<sup>p1271</sup></u>.

# Anything else

Emit a U+003C LESS-THAN SIGN character token, a U+002F SOLIDUS character token, and a character token for each of the characters in the <u>temporary buffer<sup>p1271</sup></u> (in the order they were added to the buffer). <u>Reconsume<sup>p1271</sup></u> in the <u>RAWTEXT state<sup>p1272</sup></u>.

# 13.2.5.15 Script data less-than sign state $\,\S^{{\tt p12}}$

Consume the <u>next input character<sup>p1266</sup></u>:

#### → U+002F SOLIDUS (/)

Set the *temporary buffer*<sup>p1271</sup> to the empty string. Switch to the script data end tag open state<sup>p1276</sup>.

### ↔ U+0021 EXCLAMATION MARK (!)

Switch to the <u>script data escape start state<sup>p1277</sup></u>. Emit a U+003C LESS-THAN SIGN character token and a U+0021 EXCLAMATION MARK character token.

#### → Anything else

Emit a U+003C LESS-THAN SIGN character token. Reconsume<sup>p1271</sup> in the script data state<sup>p1272</sup>.

# 13.2.5.16 Script data end tag open state $\, \S^{\, \text{pl2}} \,$

Consume the <u>next input character<sup>p1266</sup></u>:

#### → ASCII alpha

Create a new end tag token, set its tag name to the empty string. Reconsume<sup>p1271</sup> in the script data end tag name state<sup>p1276</sup>.

→ Anything else

Emit a U+003C LESS-THAN SIGN character token and a U+002F SOLIDUS character token. Reconsume  $p^{1271}$  in the script data state  $p^{1272}$ .

# 13.2.5.17 Script data end tag name state $\delta^{p12}$

Consume the <u>next input character<sup>p1266</sup></u>:

# → U+0009 CHARACTER TABULATION (tab)

# 

# → U+000C FORM FEED (FF)

# → U+0020 SPACE

If the current end tag token is an <u>appropriate end tag token<sup>p1271</sup></u>, then switch to the <u>before attribute name state<sup>p1282</sup></u>. Otherwise, treat it as per the "anything else" entry below.

# → U+002F SOLIDUS (/)

If the current end tag token is an <u>appropriate end tag token<sup>p1271</sup></u>, then switch to the <u>self-closing start tag state<sup>p1285</sup></u>. Otherwise, treat it as per the "anything else" entry below.

## 

If the current end tag token is an <u>appropriate end tag token<sup>p1271</sup></u>, then switch to the <u>data state<sup>p1272</sup></u> and emit the current tag token. Otherwise, treat it as per the "anything else" entry below.

### → ASCII upper alpha

Append the lowercase version of the <u>current input character</u><sup>p1266</sup> (add 0x0020 to the character's code point) to the current tag token's tag name. Append the <u>current input character</u><sup>p1266</sup> to the <u>temporary buffer</u><sup>p1271</sup>.

## → ASCII lower alpha

Append the <u>current input character<sup>p1266</sup></u> to the current tag token's tag name. Append the <u>current input character<sup><math>p1266</sup></u> to the <u>temporary buffer<sup>p1271</sup></u>.</u></sup></u></sup></u></sup>

# Anything else

Emit a U+003C LESS-THAN SIGN character token, a U+002F SOLIDUS character token, and a character token for each of the characters in the <u>temporary buffer<sup>p1271</sup></u> (in the order they were added to the buffer). <u>Reconsume<sup>p1271</sup></u> in the <u>script data state<sup>p1272</sup></u>.

# 13.2.5.18 Script data escape start state $S^{p12}$

Consume the <u>next input character</u><sup>p1266</sup>:

#### 

Switch to the script data escape start dash state<sup>p1277</sup>. Emit a U+002D HYPHEN-MINUS character token.

#### → Anything else

<u>Reconsume  $p^{1271}$  in the script data state  $p^{1272}$ .</u>

# 13.2.5.19 Script data escape start dash state $\,\S^{{\scriptscriptstyle P}^{12}}$

Consume the <u>next input character<sup>p1266</sup></u>:

# 

Switch to the script data escaped dash dash state<sup>p1278</sup>. Emit a U+002D HYPHEN-MINUS character token.

→ Anything else

Reconsume  $p^{1271}$  in the script data state  $p^{1272}$ .

# 13.2.5.20 Script data escaped state $\delta^{p12}$

Consume the <u>next input character<sup>p1266</sup></u>:

### ↔ U+002D HYPHEN-MINUS (-)

Switch to the script data escaped dash state<sup>p1278</sup>. Emit a U+002D HYPHEN-MINUS character token.

## 

Switch to the script data escaped less-than sign state<sup>p1278</sup>.

#### 

This is an <u>unexpected-null-character<sup>p1258</sup></u> parse error<sup>p1254</sup>. Emit a U+FFFD REPLACEMENT CHARACTER character token.

#### ⇔ EOF

This is an <u>eof-in-script-html-comment-like-text<sup>p1255</sup></u> parse error<sup>p1254</sup>. Emit an end-of-file token.

#### Anything else

Emit the <u>current input character p1266</u> as a character token.

# 13.2.5.21 Script data escaped dash state §p12

Consume the <u>next input character<sup>p1266</sup></u>:

# 

Switch to the script data escaped dash dash state<sup>p1278</sup>. Emit a U+002D HYPHEN-MINUS character token.

#### → U+003C LESS-THAN SIGN (<)

Switch to the script data escaped less-than sign state<sup>p1278</sup>.

### $\hookrightarrow \text{ U+0000 NULL}$

This is an <u>unexpected-null-character<sup>p1258</sup></u> parse error<sup>p1254</sup>. Switch to the <u>script data escaped state<sup>p1277</sup></u>. Emit a U+FFFD REPLACEMENT CHARACTER character token.

#### $\hookrightarrow$ EOF

This is an <u>eof-in-script-html-comment-like-text<sup>p1255</sup></u> parse error<sup>p1254</sup>. Emit an end-of-file token.

### → Anything else

Switch to the script data escaped state<sup>p1277</sup>. Emit the current input character<sup>p1266</sup> as a character token.

# 13.2.5.22 Script data escaped dash dash state $\,\S^{{\scriptscriptstyle P}^{12}}$

Consume the <u>next input character<sup>p1266</sup></u>:

### → U+002D HYPHEN-MINUS (-)

Emit a U+002D HYPHEN-MINUS character token.

# → U+003C LESS-THAN SIGN (<)

Switch to the script data escaped less-than sign state<sup>p1278</sup>.

# $\hookrightarrow$ U+003E GREATER-THAN SIGN (>)

Switch to the script data state<sup>p1272</sup>. Emit a U+003E GREATER-THAN SIGN character token.

### → U+0000 NULL

This is an <u>unexpected-null-character<sup>p1258</sup></u> parse error<sup>p1254</sup>. Switch to the <u>script data escaped state<sup>p1277</sup></u>. Emit a U+FFFD REPLACEMENT CHARACTER character token.

### ⇔ EOF

This is an <u>eof-in-script-html-comment-like-text<sup>p1255</sup></u> parse error<sup>p1254</sup>. Emit an end-of-file token.

#### → Anything else

Switch to the script data escaped state<sup>p1277</sup>. Emit the current input character<sup>p1266</sup> as a character token.

# 13.2.5.23 Script data escaped less-than sign state $\ensuremath{\mathbb{S}}^{\ensuremath{\text{pl}}\ensuremath{\mathbb{S}}}$

Consume the next input character<sup>p1266</sup>:

## $\hookrightarrow$ U+002F SOLIDUS (/)

Set the *temporary buffer*<sup>p1271</sup> to the empty string. Switch to the script data escaped end tag open state<sup>p1279</sup>.

#### → ASCII alpha

Set the <u>temporary buffer<sup>p1271</sup></u> to the empty string. Emit a U+003C LESS-THAN SIGN character token. <u>Reconsume<sup>p1271</sup></u> in the <u>script data double escape start state<sup>p1279</sup></u>.

### → Anything else

Emit a U+003C LESS-THAN SIGN character token. Reconsume p1271 in the script data escaped state p1277.

## 13.2.5.24 Script data escaped end tag open state $S^{p12}$

Consume the <u>next input character<sup>p1266</sup></u>:

### → ASCII alpha

Create a new end tag token, set its tag name to the empty string. Reconsume  $p^{1271}$  in the script data escaped end tag name state  $p^{1279}$ .

# → Anything else

Emit a U+003C LESS-THAN SIGN character token and a U+002F SOLIDUS character token. Reconsume<sup>p1271</sup> in the script data escaped state<sup>p1277</sup>.

# 13.2.5.25 Script data escaped end tag name state $S^{p12}$

Consume the <u>next input character<sup>p1266</sup></u>:

# → U+0009 CHARACTER TABULATION (tab)

### → U+000C FORM FEED (FF)

### → U+0020 SPACE

If the current end tag token is an <u>appropriate end tag token<sup>p1271</sup></u>, then switch to the <u>before attribute name state<sup>p1282</sup></u>. Otherwise, treat it as per the "anything else" entry below.

# ↔ U+002F SOLIDUS (/)

If the current end tag token is an <u>appropriate end tag token<sup>p1271</sup></u>, then switch to the <u>self-closing start tag state<sup>p1285</sup></u>. Otherwise, treat it as per the "anything else" entry below.

#### 

If the current end tag token is an <u>appropriate end tag token<sup>p1271</sup></u>, then switch to the <u>data state<sup>p1272</sup></u> and emit the current tag token. Otherwise, treat it as per the "anything else" entry below.

### → ASCII upper alpha

Append the lowercase version of the <u>current input character</u><sup>p1266</sup> (add 0x0020 to the character's code point) to the current tag token's tag name. Append the <u>current input character</u><sup>p1266</sup> to the <u>temporary buffer</u><sup>p1271</sup>.

### → ASCII lower alpha

Append the <u>current input character<sup>p1266</sup></u> to the current tag token's tag name. Append the <u>current input character<sup><math>p1266</sup></u> to the <u>temporary buffer<sup>p1271</sup></u>.</u></sup></u></sup></u></sup>

# → Anything else

Emit a U+003C LESS-THAN SIGN character token, a U+002F SOLIDUS character token, and a character token for each of the characters in the <u>temporary buffer</u>  $p^{1271}$  (in the order they were added to the buffer). <u>Reconsume</u>  $p^{1271}$  in the <u>script data escaped</u> state  $p^{1277}$ .

# 13.2.5.26 Script data double escape start state $S^{p12}$

Consume the <u>next input character</u><sup>p1266</sup>:

# 

- $\hookrightarrow$  U+000A LINE FEED (LF)

# $\hookrightarrow$ U+003E GREATER-THAN SIGN (>)

If the <u>temporary buffer<sup>p1271</sup></u> is the string "script", then switch to the <u>script data double escaped state<sup>p1280</sup></u>. Otherwise, switch to the <u>script data escaped state<sup>p1277</sup></u>. Emit the <u>current input character<sup>p1266</sup></u> as a character token.

# → ASCII upper alpha

Append the lowercase version of the <u>current input character<sup>p1266</sup></u> (add 0x0020 to the character's code point) to the <u>temporary</u> <u>buffer<sup>p1271</sup></u>. Emit the <u>current input character<sup>p1266</sup></u> as a character token.

### → ASCII lower alpha

Append the <u>current input character<sup>p1266</sup></u> to the <u>temporary buffer<sup>p1271</sup></u>. Emit the <u>current input character<sup>p1266</sup></u> as a character token.

### → Anything else

<u>Reconsume  $p^{1271}$  in the script data escaped state  $p^{1277}$ .</u>

# 13.2.5.27 Script data double escaped state $S^{p12}$

Consume the <u>next input character<sup>p1266</sup></u>:

### → U+002D HYPHEN-MINUS (-)

Switch to the script data double escaped dash state<sup>p1280</sup>. Emit a U+002D HYPHEN-MINUS character token.

# ↔ U+003C LESS-THAN SIGN (<)

Switch to the script data double escaped less-than sign state<sup>p1281</sup>. Emit a U+003C LESS-THAN SIGN character token.

### → U+0000 NULL

This is an <u>unexpected-null-character<sup>p1258</sup></u> parse error<sup>p1254</sup>. Emit a U+FFFD REPLACEMENT CHARACTER character token.

#### ↔ EOF

This is an <u>eof-in-script-html-comment-like-text<sup>p1255</sup></u> parse error<sup>p1254</sup>. Emit an end-of-file token.

#### → Anything else

Emit the <u>current input character</u><sup>p1266</sup> as a character token.

# 13.2.5.28 Script data double escaped dash state $\,\$^{{\tt p12}}$

Consume the <u>next input character<sup>p1266</sup></u>:

# 

Switch to the script data double escaped dash dash state<sup>p1281</sup>. Emit a U+002D HYPHEN-MINUS character token.

# $\rightarrow$ U+003C LESS-THAN SIGN (<)

Switch to the script data double escaped less-than sign state<sup>p1281</sup>. Emit a U+003C LESS-THAN SIGN character token.

### → U+0000 NULL

This is an <u>unexpected-null-character<sup>p1258</sup></u> parse error<sup>p1254</sup>. Switch to the <u>script data double escaped state<sup>p1280</sup></u>. Emit a U+FFFD REPLACEMENT CHARACTER character token.

#### General distance Ge

This is an <u>eof-in-script-html-comment-like-text<sup>p1255</sup></u> parse error<sup>p1254</sup>. Emit an end-of-file token.

#### → Anything else

Switch to the <u>script data double escaped state<sup>p1280</sup></u>. Emit the <u>current input character<sup>p1266</sup></u> as a character token.

# 13.2.5.29 Script data double escaped dash dash state $\, {\rm S}^{{\scriptscriptstyle P}^{12}}$

Consume the next input character<sup>p1266</sup>:

## ↔ U+002D HYPHEN-MINUS (-)

Emit a U+002D HYPHEN-MINUS character token.

## $\hookrightarrow$ U+003C LESS-THAN SIGN (<)

Switch to the script data double escaped less-than sign state<sup>p1281</sup>. Emit a U+003C LESS-THAN SIGN character token.

# → U+003E GREATER-THAN SIGN (>)

Switch to the script data state<sup>p1272</sup>. Emit a U+003E GREATER-THAN SIGN character token.

#### → U+0000 NULL

This is an <u>unexpected-null-character<sup>p1258</sup></u> parse error<sup>p1254</sup>. Switch to the <u>script data double escaped state<sup>p1280</sup></u>. Emit a U+FFFD REPLACEMENT CHARACTER character token.

#### Second secon

This is an <u>eof-in-script-html-comment-like-text<sup>p1255</sup></u> parse error<sup>p1254</sup>. Emit an end-of-file token.

### → Anything else

Switch to the <u>script data double escaped state<sup>p1280</sup></u>. Emit the <u>current input character<sup>p1266</sup></u> as a character token.

# 13.2.5.30 Script data double escaped less-than sign state $\ensuremath{\S}^{\ensuremath{\text{plan}}\xspace}$

Consume the <u>next input character<sup>p1266</sup></u>:

### → U+002F SOLIDUS (/)

Set the <u>temporary buffer<sup>p1271</sup></u> to the empty string. Switch to the <u>script data double escape end state<sup>p1281</sup></u>. Emit a U+002F SOLIDUS character token.

#### → Anything else

<u>Reconsume p1271</u> in the script data double escaped state p1280.

# 13.2.5.31 Script data double escape end state $\,\S^{\tt p12}$

Consume the <u>next input character<sup>p1266</sup></u>:

#### → U+0009 CHARACTER TABULATION (tab)

- ↔ U+000A LINE FEED (LF)
- → U+000C FORM FEED (FF)
- → U+0020 SPACE

### → U+003E GREATER-THAN SIGN (>)

If the <u>temporary buffer<sup>p1271</sup></u> is the string "script", then switch to the <u>script data escaped state<sup>p1277</sup></u>. Otherwise, switch to the <u>script data double escaped state<sup>p1280</sup></u>. Emit the <u>current input character<sup>p1266</sup></u> as a character token.

# → ASCII upper alpha

Append the lowercase version of the <u>current input character<sup>p1266</sup></u> (add 0x0020 to the character's code point) to the <u>temporary</u> <u>buffer<sup>p1271</sup></u>. Emit the <u>current input character<sup>p1266</sup></u> as a character token.

### → ASCII lower alpha

Append the <u>current input character<sup>p1266</sup></u> to the <u>temporary buffer<sup>p1271</sup></u>. Emit the <u>current input character<sup>p1266</sup></u> as a character token.

#### → Anything else

<u>Reconsume p1271</u> in the script data double escaped state p1280.

# 13.2.5.32 Before attribute name state $S^{p12}$

Consume the <u>next input character<sup>p1266</sup></u>:

### 

- ↔ U+000A LINE FEED (LF)
- → U+0020 SPACE

Ignore the character.

- ↔ U+002F SOLIDUS (/)
- → U+003E GREATER-THAN SIGN (>)
- ⇔ EOF

Reconsume<sup>p1271</sup> in the after attribute name state<sup>p1283</sup>.

### $\leftrightarrow$ U+003D EQUALS SIGN (=)

This is an <u>unexpected-equals-sign-before-attribute-name p1258</u> parse error p1254. Start a new attribute in the current tag token. Set that attribute's name to the <u>current input character p1266</u>, and its value to the empty string. Switch to the <u>attribute name state p1282</u>.

#### → Anything else

Start a new attribute in the current tag token. Set that attribute name and value to the empty string. Reconsume<sup>p1271</sup> in the attribute name state<sup>p1282</sup>.

# 13.2.5.33 Attribute name state $S^{p12}$

Consume the <u>next input character</u><sup>p1266</sup>:

# → U+0009 CHARACTER TABULATION (tab)

- ↔ U+000A LINE FEED (LF)
- → U+000C FORM FEED (FF)
- → U+002F SOLIDUS (/)
- ↔ U+003E GREATER-THAN SIGN (>)
- ⇔ EOF

Reconsume<sup>p1271</sup> in the after attribute name state<sup>p1283</sup>.

# → U+003D EQUALS SIGN (=)

Switch to the before attribute value state<sup>p1283</sup>.

#### → ASCII upper alpha

Append the lowercase version of the <u>current input character<sup>p1266</sup></u> (add 0x0020 to the character's code point) to the current attribute's name.

### → U+0000 NULL

This is an <u>unexpected-null-character<sup>p1258</sup></u> parse error<sup><math>p1254</sup>. Append a U+FFFD REPLACEMENT CHARACTER character to the current attribute's name.</u></sup></sup>

### → U+0022 QUOTATION MARK (")

#### ↔ U+0027 APOSTROPHE (')

# → U+003C LESS-THAN SIGN (<)

This is an <u>unexpected-character-in-attribute-name<sup>p1257</sup></u> parse error<sup>p1254</sup>. Treat it as per the "anything else" entry below.

# → Anything else

Append the <u>current input character<sup>p1266</sup></u> to the current attribute's name.

When the user agent leaves the attribute name state (and before emitting the tag token, if appropriate), the complete attribute's name must be compared to the other attributes on the same token; if there is already an attribute on the token with the exact same name, then this is a <u>duplicate-attribute place</u> parse error<sup>place</sup> and the new attribute must be removed from the token.

# Note

If an attribute is so removed from a token, it, and the value that gets associated with it, if any, are never subsequently used by the parser, and are therefore effectively discarded. Removing the attribute in this way does not change its status as the "current attribute" for the purposes of the tokenizer, however.

# 13.2.5.34 After attribute name state $S^{p12}$

Consume the next input character<sup>p1266</sup>:

### ↔ U+0009 CHARACTER TABULATION (tab)

↔ U+000A LINE FEED (LF)

#### 

⇔ U+0020 SPACE

Ignore the character.

#### → U+002F SOLIDUS (/)

Switch to the self-closing start tag state<sup>p1285</sup>.

#### → U+003D EQUALS SIGN (=)

Switch to the before attribute value state<sup>p1283</sup>.

# → U+003E GREATER-THAN SIGN (>)

Switch to the data state<sup>p1272</sup>. Emit the current tag token.

## ↔ EOF

This is an <u>eof-in-tag<sup>p1255</sup> parse error<sup>p1254</sup></u>. Emit an end-of-file token.

# → Anything else

Start a new attribute in the current tag token. Set that attribute name and value to the empty string. Reconsume<sup>p1271</sup> in the attribute name state<sup>p1282</sup>.

## 13.2.5.35 Before attribute value state §p12

Consume the next input character<sup>p1266</sup>:

#### ↔ U+0009 CHARACTER TABULATION (tab)

#### → U+000C FORM FEED (FF)

Ignore the character.

#### → U+0022 QUOTATION MARK (")

Switch to the attribute value (double-quoted) state<sup>p1283</sup>.

#### → U+0027 APOSTROPHE (')

Switch to the attribute value (single-quoted) state<sup>p1284</sup>.

# ↔ U+003E GREATER-THAN SIGN (>)

This is a missing-attribute-value<sup>p1255</sup> parse error<sup>p1254</sup>. Switch to the data state<sup>p1272</sup>. Emit the current tag token.

→ Anything else

Reconsume<sup>p1271</sup> in the attribute value (unquoted) state<sup>p1284</sup>.

### 13.2.5.36 Attribute value (double-quoted) state §p12

Consume the <u>next input character<sup>p1266</sup></u>:

#### ↔ U+0022 QUOTATION MARK (")

Switch to the after attribute value (quoted) state<sup>p1285</sup>.

# ↔ U+0026 AMPERSAND (&)

Set the return state<sup>p1271</sup> to the attribute value (double-quoted) state<sup>p1283</sup>. Switch to the character reference state<sup>p1296</sup>

# ⇔ U+0000 NULL

This is an <u>unexpected-null-character<sup>p1258</sup></u> parse error<sup>p1254</sup>. Append a U+FFFD REPLACEMENT CHARACTER character to the current attribute's value.

### Secoretic distance Secoretic distance

This is an <u>eof-in-tag<sup>p1255</sup> parse error<sup>p1254</sup></u>. Emit an end-of-file token.

# → Anything else

Append the <u>current input character<sup>p1266</sup></u> to the current attribute's value.

# 13.2.5.37 Attribute value (single-quoted) state $\,\S^{\,\text{pl2}}$

Consume the <u>next input character</u><sup>p1266</sup>:

### $\hookrightarrow$ U+0027 APOSTROPHE (')

Switch to the after attribute value (quoted) state<sup>p1285</sup>.

# $\hookrightarrow$ U+0026 AMPERSAND (&)

Set the *return state*<sup>p1271</sup> to the <u>attribute value (single-quoted) state</u><sup>p1284</sup>. Switch to the <u>character reference state</u><sup>p1296</sup>.

# -→ U+0000 NULL

This is an <u>unexpected-null-character<sup>p1258</sup></u> parse error<sup>p1254</sup>. Append a U+FFFD REPLACEMENT CHARACTER character to the current attribute's value.

#### General distance Ge

This is an <u>eof-in-tag place</u> parse error place. Emit an end-of-file token.

## Anything else

Append the <u>current input character<sup>p1266</sup></u> to the current attribute's value.

# 13.2.5.38 Attribute value (unquoted) state $\,\S^{{\tt p12}}$

Consume the next input character<sup>p1266</sup>:

## → U+0009 CHARACTER TABULATION (tab)

### ↔ U+000A LINE FEED (LF)

↔ U+000C FORM FEED (FF)

# 

Switch to the before attribute name state<sup>p1282</sup>.

#### → U+0026 AMPERSAND (&)

Set the *return state*<sup>p1271</sup> to the <u>attribute value (unquoted) state</u><sup>p1284</sup>. Switch to the <u>character reference state</u><sup>p1296</sup>.

# → U+003E GREATER-THAN SIGN (>)

Switch to the data state<sup>p1272</sup>. Emit the current tag token.

### → U+0000 NULL

This is an <u>unexpected-null-character<sup>p1258</sup></u> parse error<sup><math>p1254</sup>. Append a U+FFFD REPLACEMENT CHARACTER character to the current attribute's value.</u></sup></sup>

# 

- ↔ U+003C LESS-THAN SIGN (<)
- $\leftrightarrow$  U+003D EQUALS SIGN (=)

# $\hookrightarrow$ U+0060 GRAVE ACCENT (`)

This is an <u>unexpected-character-in-unquoted-attribute-value<sup>p1257</sup> parse error<sup>p1254</sup></u>. Treat it as per the "anything else" entry below.

#### ⇔ EOF

This is an <u>eof-in-tag place</u> parse error place. Emit an end-of-file token.

#### → Anything else

Append the <u>current input character p1266</u> to the current attribute's value.

## 13.2.5.39 After attribute value (quoted) state $S^{p12}$

Consume the <u>next input character<sup>p1266</sup></u>:

## ↔ U+0009 CHARACTER TABULATION (tab)

- → U+000A LINE FEED (LF)
- ↔ U+000C FORM FEED (FF)

Switch to the before attribute name state<sup>p1282</sup>.

#### → U+002F SOLIDUS (/)

Switch to the self-closing start tag state<sup>p1285</sup>.

# ↔ U+003E GREATER-THAN SIGN (>)

Switch to the data state<sup>p1272</sup>. Emit the current tag token.

#### General Sector Sect

This is an <u>eof-in-tag<sup>p1255</sup> parse error<sup>p1254</sup></u>. Emit an end-of-file token.

# Anything else

This is a missing-whitespace-between-attributes p1256 parse error p1254. Reconsume p1271 in the before attribute name state p1282.

# 13.2.5.40 Self-closing start tag state $S^{p12}$

Consume the <u>next input character<sup>p1266</sup></u>:

### 

Set the <u>self-closing flag</u><sup>p1271</sup> of the current tag token. Switch to the <u>data state<sup>p1272</sup></u>. Emit the current tag token.

#### Second secon

This is an <u>eof-in-tag<sup>p1255</sup> parse error<sup>p1254</sup></u>. Emit an end-of-file token.

# Anything else

This is an unexpected-solidus-in-tag  $p_{1258}$  parse error  $p_{1254}$ . Reconsume  $p_{1271}$  in the before attribute name state  $p_{1282}$ .

# 13.2.5.41 Bogus comment state $\delta^{p12}$

Consume the <u>next input character<sup>p1266</sup></u>:

# ↔ U+003E GREATER-THAN SIGN (>)

Switch to the data state p1272. Emit the current comment token.

# $\hookrightarrow$ EOF

Emit the comment. Emit an end-of-file token.

# $\hookrightarrow$ U+0000 NULL

This is an <u>unexpected-null-character<sup>p1258</sup></u> parse error<sup>p1254</sup>. Append a U+FFFD REPLACEMENT CHARACTER character to the comment token's data.

# Anything else

Append the <u>current input character<sup>p1266</sup></u> to the comment token's data.

## 13.2.5.42 Markup declaration open state $S^{p12}$

If the next few characters are:

# → Two U+002D HYPHEN-MINUS characters (-)

Consume those two characters, create a comment token whose data is the empty string, and switch to the <u>comment start</u> state <sup>p1286</sup>.

#### → ASCII case-insensitive match for the word "DOCTYPE"

Consume those characters and switch to the DOCTYPE state<sup>p1288</sup>.

→ The string "[CDATA[" (the five uppercase letters "CDATA" with a U+005B LEFT SQUARE BRACKET character before and after)

Consume those characters. If there is an <u>adjusted current node<sup>p1268</sup></u> and it is not an element in the <u>HTML namespace</u>, then switch to the <u>CDATA section state<sup>p1295</sup></u>. Otherwise, this is a <u>cdata-in-html-content<sup>p1254</sup></u> parse error<sup>p1254</sup>. Create a comment token whose data is the "[CDATA[" string. Switch to the <u>bogus comment state<sup>p1285</sup></u>.

#### Anything else

This is an incorrectly-opened-comment<sup>p1255</sup> parse error<sup>p1254</sup>. Create a comment token whose data is the empty string. Switch to the bogus comment state<sup>p1285</sup> (don't consume anything in the current state).

#### 13.2.5.43 Comment start state §p12

Consume the <u>next input character<sup>p1266</sup></u>:

#### 

Switch to the comment start dash state<sup>p1286</sup>.

# $\leftrightarrow$ U+003E GREATER-THAN SIGN (>)

This is an <u>abrupt-closing-of-empty-comment<sup>p1254</sup></u> parse error<sup>p1254</sup>. Switch to the <u>data state<sup>p1272</sup></u>. Emit the current comment token.

→ Anything else

<u>Reconsume  $p^{1271}$  in the comment state  $p^{1286}$ .</u>

#### 13.2.5.44 Comment start dash state §p12

Consume the <u>next input character</u><sup>p1266</sup>:

#### 

Switch to the comment end state<sup>p1288</sup>.

### $\hookrightarrow$ U+003E GREATER-THAN SIGN (>)

This is an <u>abrupt-closing-of-empty-comment<sup>p1254</sup></u> parse error<sup>p1254</sup>. Switch to the <u>data state<sup>p1272</sup></u>. Emit the current comment token.

# ⊶ EOF

This is an <u>eof-in-comment<sup>p1255</sup> parse error<sup>p1254</sup></u>. Emit the current comment token. Emit an end-of-file token.

# → Anything else

Append a U+002D HYPHEN-MINUS character (-) to the comment token's data. Reconsume<sup>p1271</sup> in the comment state<sup>p1286</sup>.

# 13.2.5.45 Comment state $S^{p12}$

Consume the <u>next input character<sup>p1266</sup></u>:

# ightarrow U+003C LESS-THAN SIGN (<)

Append the <u>current input character<sup>p1266</sup></u> to the comment token's data. Switch to the <u>comment less-than sign state<sup>p1287</sup></u>.

 $\hookrightarrow$  U+002D HYPHEN-MINUS (-)

Switch to the <u>comment end dash state</u><sup>p1288</sup>.

## -→ U+0000 NULL

This is an <u>unexpected-null-character<sup>p1258</sup></u> parse error<sup>p1254</sup>. Append a U+FFFD REPLACEMENT CHARACTER character to the comment token's data.

## General distance Ge

This is an <u>eof-in-comment<sup>p1255</sup> parse error<sup>p1254</sup></u>. Emit the current comment token. Emit an end-of-file token.

### → Anything else

Append the <u>current input character<sup>p1266</sup></u> to the comment token's data.

# 13.2.5.46 Comment less-than sign state $S^{p12}$

Consume the next input character<sup>p1266</sup>:

# ↔ U+0021 EXCLAMATION MARK (!)

Append the <u>current input character<sup>p1266</sup></u> to the comment token's data. Switch to the <u>comment less-than sign bang state<sup>p1287</sup></u>.

### ↔ U+003C LESS-THAN SIGN (<)</p>

Append the <u>current input character<sup>p1266</sup></u> to the comment token's data.

# → Anything else

<u>Reconsume  $p^{1271}$  in the comment state  $p^{1286}$ .</u>

# 13.2.5.47 Comment less-than sign bang state $\,\S^{\,{\mbox{\tiny pl2}}}\,$

Consume the <u>next input character<sup>p1266</sup></u>:

### → U+002D HYPHEN-MINUS (-)

Switch to the comment less-than sign bang dash state<sup>p1287</sup>.

## → Anything else

Reconsume  $p^{1271}$  in the comment state  $p^{1286}$ .

# 13.2.5.48 Comment less-than sign bang dash state $\ensuremath{\S}^{\ensuremath{\texttt{p}}\xspace12}$

Consume the <u>next input character<sup>p1266</sup></u>:

# → U+002D HYPHEN-MINUS (-)

Switch to the comment less-than sign bang dash dash state<sup>p1287</sup>.

#### → Anything else

Reconsume  $p^{1271}$  in the comment end dash state  $p^{1288}$ .

# 13.2.5.49 Comment less-than sign bang dash dash state $\,\$^{_{p12}}$

Consume the <u>next input character<sup>p1266</sup></u>:

# ↔ U+003E GREATER-THAN SIGN (>)

#### ⇔ EOF

Reconsume<sup>p1271</sup> in the comment end state<sup>p1288</sup>.

## → Anything else

This is a <u>nested-comment p1256</u> parse error p1254. Reconsume p1271 in the comment end state p1288.

# 13.2.5.50 Comment end dash state $S^{p12}$

Consume the <u>next input character</u><sup>p1266</sup>:

### ↔ U+002D HYPHEN-MINUS (-)

Switch to the <u>comment end state<sup>p1288</sup></u>.

#### Second secon

This is an <u>eof-in-comment<sup>p1255</sup> parse error<sup>p1254</sup></u>. Emit the current comment token. Emit an end-of-file token.

### → Anything else

Append a U+002D HYPHEN-MINUS character (-) to the comment token's data. Reconsume<sup>p1271</sup> in the comment state<sup>p1286</sup>.

### 13.2.5.51 Comment end state §P12

Consume the <u>next input character<sup>p1266</sup></u>:

## $\hookrightarrow$ U+003E GREATER-THAN SIGN (>)

Switch to the  $\frac{\text{data state}^{p1272}}{\text{data state}}$ . Emit the current comment token.

## 

Switch to the <u>comment end bang state <sup>p1288</sup></u>.

# → U+002D HYPHEN-MINUS (-)

Append a U+002D HYPHEN-MINUS character (-) to the comment token's data.

#### ↔ EOF

This is an <u>eof-in-comment<sup>p1255</sup> parse error<sup>p1254</sup></u>. Emit the current comment token. Emit an end-of-file token.

### → Anything else

Append two U+002D HYPHEN-MINUS characters (-) to the comment token's data. Reconsume<sup>p1271</sup> in the comment state<sup>p1286</sup>.

#### 13.2.5.52 Comment end bang state §p12

Consume the <u>next input character<sup>p1266</sup></u>:

### → U+002D HYPHEN-MINUS (-)

Append two U+002D HYPHEN-MINUS characters (-) and a U+0021 EXCLAMATION MARK character (!) to the comment token's data. Switch to the comment end dash state<sup>p1288</sup>.

### ↔ U+003E GREATER-THAN SIGN (>)

This is an incorrectly-closed-comment<sup>p1255</sup></sup> parse error<sup><math>p1254</sup>. Switch to the data state<sup>p1272</sup>. Emit the current comment token.</sup>

### ↔ EOF

This is an <u>eof-in-comment<sup>p1255</sup> parse error<sup>p1254</sup></u>. Emit the current comment token. Emit an end-of-file token.

#### → Anything else

Append two U+002D HYPHEN-MINUS characters (-) and a U+0021 EXCLAMATION MARK character (!) to the comment token's data. Reconsume  $p^{1271}$  in the comment state  $p^{1286}$ .

### **13.2.5.53 DOCTYPE state** § p12

Consume the <u>next input character<sup>p1266</sup></u>:

- ↔ U+0009 CHARACTER TABULATION (tab)

- → U+0020 SPACE
  - Switch to the before DOCTYPE name state<sup>p1289</sup>.

# → U+003E GREATER-THAN SIGN (>)

<u>Reconsume p1271</u> in the before DOCTYPE name state p1289.

### ⇔ EOF

This is an <u>eof-in-doctype<sup>p1255</sup> parse error<sup>p1254</sup></u>. Create a new DOCTYPE token. Set its *force-quirks flag*<sup>p1271</sup> to *on*. Emit the current token. Emit an end-of-file token.

## → Anything else

This is a missing-whitespace-before-doctype-name<sup>p1256</sup> parse error<sup>p1254</sup>. Reconsume<sup>p1271</sup> in the before DOCTYPE name state<sup>p1289</sup>.

### 13.2.5.54 Before DOCTYPE name state $S^{p12}$

Consume the next input character<sup>p1266</sup>:

### ⇔ U+0009 CHARACTER TABULATION (tab)

# → U+000C FORM FEED (FF)

#### ⇔ U+0020 SPACE

Ignore the character.

#### → ASCII upper alpha

Create a new DOCTYPE token. Set the token's name to the lowercase version of the <u>current input character<sup>p1266</sup></u> (add 0x0020 to the character's code point). Switch to the <u>DOCTYPE name state<sup>p1289</sup></u>.

#### → U+0000 NULL

This is an <u>unexpected-null-character<sup>p1258</sup></u> parse error<sup>p1254</sup>. Create a new DOCTYPE token. Set the token's name to a U+FFFD REPLACEMENT CHARACTER character. Switch to the <u>DOCTYPE name state<sup>p1289</sup></u>.

# 

This is a missing-doctype-name<sup>p1255</sup> parse error<sup>p1254</sup>. Create a new DOCTYPE token. Set its *force-quirks flag*<sup>p1271</sup> to *on*. Switch to the <u>data state<sup>p1272</sup></u>. Emit the current token.

#### ⇔ EOF

This is an <u>eof-in-doctype plass</u> parse error plass. Create a new DOCTYPE token. Set its <u>force-quirks flag plass</u> to on. Emit the current token. Emit an end-of-file token.

## → Anything else

Create a new DOCTYPE token. Set the token's name to the <u>current input character<sup>p1266</sup></u>. Switch to the <u>DOCTYPE name state<sup>p1289</sup></u>.

# 13.2.5.55 DOCTYPE name state $S^{p12}$

Consume the <u>next input character<sup>p1266</sup></u>:

#### → U+0009 CHARACTER TABULATION (tab)

- ↔ U+000C FORM FEED (FF)
- → U+0020 SPACE

Switch to the after DOCTYPE name state<sup>p1290</sup>.

## ↔ U+003E GREATER-THAN SIGN (>)

Switch to the data state<sup>p1272</sup>. Emit the current DOCTYPE token.

#### → ASCII upper alpha

Append the lowercase version of the <u>current input character<sup>p1266</sup></u> (add 0x0020 to the character's code point) to the current DOCTYPE token's name.

# → U+0000 NULL

This is an <u>unexpected-null-character<sup>p1258</sup></u> parse error<sup>p1254</sup>. Append a U+FFFD REPLACEMENT CHARACTER character to the current DOCTYPE token's name.

#### General Sector Sect

This is an <u>eof-in-doctype<sup>p1255</sup> parse error<sup>p1254</sup></u>. Set the current DOCTYPE token's *force-quirks flag<sup>p1271</sup>* to *on*. Emit the current DOCTYPE token. Emit an end-of-file token.

# → Anything else

Append the <u>current input character</u><sup>p1266</sup> to the current DOCTYPE token's name.

# 13.2.5.56 After DOCTYPE name state $S^{p12}$

Consume the next input character<sup>p1266</sup>:

## → U+0009 CHARACTER TABULATION (tab)

### ↔ U+000C FORM FEED (FF)

→ U+0020 SPACE

Ignore the character.

# $\hookrightarrow$ U+003E GREATER-THAN SIGN (>)

Switch to the data state<sup>p1272</sup>. Emit the current DOCTYPE token.

### ⇔ EOF

This is an <u>eof-in-doctype plass</u> parse error plass. Set the current DOCTYPE token's *force-quirks flag* to *on*. Emit the current DOCTYPE token. Emit an end-of-file token.

### → Anything else

If the six characters starting from the <u>current input character<sup>p1266</sup></u> are an <u>ASCII case-insensitive</u> match for the word "PUBLIC", then consume those characters and switch to the <u>after DOCTYPE public keyword state<sup>p1290</sup></u>.

Otherwise, if the six characters starting from the <u>current input character<sup>p1266</sup></u> are an <u>ASCII case-insensitive</u> match for the word "SYSTEM", then consume those characters and switch to the <u>after DOCTYPE system keyword state<sup>p1293</sup></u>.

Otherwise, this is an <u>invalid-character-sequence-after-doctype-name<sup>p1255</sup></u> parse error<sup>p1254</sup>. Set the current DOCTYPE token's *force-quirks flag*<sup>p1271</sup> to *on*. Reconsume<sup>p1271</sup> in the bogus DOCTYPE state<sup>p1295</sup>.

# 13.2.5.57 After DOCTYPE public keyword state §p12

Consume the <u>next input character<sup>p1266</sup></u>:

# → U+0009 CHARACTER TABULATION (tab)

↔ U+000A LINE FEED (LF)

# ↔ U+000C FORM FEED (FF)

→ U+0020 SPACE

Switch to the before DOCTYPE public identifier state<sup>p1291</sup>.

## → U+0022 QUOTATION MARK (")

This is a missing-whitespace-after-doctype-public-keyword  $p_{1256}$  parse error  $p_{1254}$ . Set the current DOCTYPE token's public identifier to the empty string (not missing), then switch to the DOCTYPE public identifier (double-quoted) state  $p_{1291}$ .

### → U+0027 APOSTROPHE (')

This is a missing-whitespace-after-doctype-public-keyword p1256 parse error p1254. Set the current DOCTYPE token's public identifier to the empty string (not missing), then switch to the DOCTYPE public identifier (single-quoted) state p1291.

# $\hookrightarrow$ U+003E GREATER-THAN SIGN (>)

This is a missing-doctype-public-identifier<sup>p1255</sup> parse error<sup>p1254</sup>. Set the current DOCTYPE token's *force-quirks flag*<sup>p1271</sup> to *on*. Switch to the <u>data state p1272</u>. Emit the current DOCTYPE token.

#### $\hookrightarrow$ EOF

This is an <u>eof-in-doctype<sup>p1255</sup></u> parse error<sup>p1254</sup>. Set the current DOCTYPE token's *force-quirks flag*<sup>p1271</sup> to *on*. Emit the current DOCTYPE token. Emit an end-of-file token.

### → Anything else

This is a missing-quote-before-doctype-public-identifier<sup>p1256</sup> parse error<sup>p1254</sup>. Set the current DOCTYPE token's *force-quirks flag*<sup>p1271</sup> to *on*. Reconsume<sup>p1271</sup> in the bogus DOCTYPE state<sup>p1295</sup>.

# 13.2.5.58 Before DOCTYPE public identifier state §P12

Consume the <u>next input character<sup>p1266</sup></u>:

# → U+0009 CHARACTER TABULATION (tab)

→ U+000A LINE FEED (LF)

→ U+000C FORM FEED (FF)

#### 

Ignore the character.

## ↔ U+0022 QUOTATION MARK (")

Set the current DOCTYPE token's public identifier to the empty string (not missing), then switch to the <u>DOCTYPE public identifier</u> (double-quoted) state<sup>p1291</sup>.

# → U+0027 APOSTROPHE (')

Set the current DOCTYPE token's public identifier to the empty string (not missing), then switch to the <u>DOCTYPE public identifier</u> (single-quoted) state<sup>p1291</sup>.

## → U+003E GREATER-THAN SIGN (>)

This is a missing-doctype-public-identifier<sup>p1255</sup> parse error<sup>p1254</sup>. Set the current DOCTYPE token's *force-quirks flag*<sup>p1271</sup> to *on*. Switch to the <u>data state<sup>p1272</sup></u>. Emit the current DOCTYPE token.

#### ⇔ EOF

This is an <u>eof-in-doctype p1255</u> parse error p1254. Set the current DOCTYPE token's *force-quirks flag* p1271 to *on*. Emit the current DOCTYPE token. Emit an end-of-file token.

#### → Anything else

This is a missing-quote-before-doctype-public-identifier<sup>p1256</sup> parse error<sup>p1254</sup>. Set the current DOCTYPE token's *force-quirks flag*<sup>p1271</sup> to *on*. Reconsume<sup>p1271</sup> in the bogus DOCTYPE state<sup>p1295</sup>.

# 13.2.5.59 DOCTYPE public identifier (double-quoted) state $\, \$^{\tt p12}$

Consume the <u>next input character<sup>p1266</sup></u>:

# ↔ U+0022 QUOTATION MARK (")

Switch to the after DOCTYPE public identifier state<sup>p1292</sup>.

### -→ U+0000 NULL

This is an <u>unexpected-null-character<sup>p1258</sup></u> parse error<sup><math>p1254</sup>. Append a U+FFFD REPLACEMENT CHARACTER character to the current DOCTYPE token's public identifier.</u></sup></sup>

# $\hookrightarrow$ U+003E GREATER-THAN SIGN (>)

This is an <u>abrupt-doctype-public-identifier parse error p1254</u>. Set the current DOCTYPE token's *force-quirks flag* to *on*. Switch to the <u>data state p1272</u>. Emit the current DOCTYPE token.

#### ⇔ EOF

This is an <u>eof-in-doctype p1255</u> parse error p1254. Set the current DOCTYPE token's *force-quirks flag* p1271 to *on*. Emit the current DOCTYPE token. Emit an end-of-file token.

## → Anything else

Append the <u>current input character<sup>p1266</sup></u> to the current DOCTYPE token's public identifier.

#### 13.2.5.60 DOCTYPE public identifier (single-quoted) state Sp12

### → U+0027 APOSTROPHE (')

Switch to the after DOCTYPE public identifier state p1292

### ⇔ U+0000 NULL

This is an <u>unexpected-null-character<sup>p1258</sup></u> parse error<sup>p1254</sup>. Append a U+FFFD REPLACEMENT CHARACTER character to the current DOCTYPE token's public identifier.

### 

This is an <u>abrupt-doctype-public-identifier<sup>p1254</sup></u> parse error<sup>p1254</sup>. Set the current DOCTYPE token's <u>force-quirks flag</u><sup>p1271</sup> to on. Switch to the <u>data state<sup>p1272</sup></u>. Emit the current DOCTYPE token.

### ⇔ EOF

This is an <u>eof-in-doctype p1255</u> parse error<sup>p1254</sup>. Set the current DOCTYPE token's *force-quirks flag*<sup>p1271</sup> to *on*. Emit the current DOCTYPE token. Emit an end-of-file token.

### → Anything else

Append the <u>current input character<sup>p1266</sup></u> to the current DOCTYPE token's public identifier.

# 13.2.5.61 After DOCTYPE public identifier state $S^{p12}$

Consume the <u>next input character<sup>p1266</sup></u>:

# 

- → U+000C FORM FEED (FF)

Switch to the between DOCTYPE public and system identifiers state<sup>p1292</sup>.

# → U+003E GREATER-THAN SIGN (>)

Switch to the data state<sup>p1272</sup>. Emit the current DOCTYPE token.

## ↔ U+0022 QUOTATION MARK (")

This is a missing-whitespace-between-doctype-public-and-system-identifiers  $p^{1256}$  parse error  $p^{1254}$ . Set the current DOCTYPE token's system identifier to the empty string (not missing), then switch to the DOCTYPE system identifier (double-quoted) state  $p^{1294}$ .

# → U+0027 APOSTROPHE (')

This is a missing-whitespace-between-doctype-public-and-system-identifiers  $p^{1256}$  parse error  $p^{1254}$ . Set the current DOCTYPE token's system identifier to the empty string (not missing), then switch to the DOCTYPE system identifier (single-quoted) state  $p^{1294}$ .

#### ⇔ EOF

This is an <u>eof-in-doctype plass</u> parse error plass. Set the current DOCTYPE token's *force-quirks flag* to *on*. Emit the current DOCTYPE token. Emit an end-of-file token.

## → Anything else

This is a missing-quote-before-doctype-system-identifier<sup>p1256</sup> parse error<sup>p1254</sup>. Set the current DOCTYPE token's *force-quirks*  $flag^{p1271}$  to *on*. Reconsume<sup>p1271</sup> in the bogus DOCTYPE state<sup>p1295</sup>.

# 13.2.5.62 Between DOCTYPE public and system identifiers state $\,\S^{{}^{p12}}$

Consume the <u>next input character</u><sup>p1266</sup>:

### ↔ U+0009 CHARACTER TABULATION (tab)

- ↔ U+000A LINE FEED (LF)
- → U+0020 SPACE

# Ignore the character.

# $\hookrightarrow$ U+003E GREATER-THAN SIGN (>)

Switch to the data state<sup>p1272</sup>. Emit the current DOCTYPE token.

# 

Set the current DOCTYPE token's system identifier to the empty string (not missing), then switch to the <u>DOCTYPE system</u> identifier (double-quoted) state<sup>p1294</sup>.

# ↔ U+0027 APOSTROPHE (')

Set the current DOCTYPE token's system identifier to the empty string (not missing), then switch to the <u>DOCTYPE system</u> identifier (single-quoted) state<sup>p1294</sup>.

#### ⇔ EOF

This is an <u>eof-in-doctype p1255</u> parse error<sup>p1254</sup>. Set the current DOCTYPE token's *force-quirks flag*<sup>p1271</sup> to *on*. Emit the current DOCTYPE token. Emit an end-of-file token.

### → Anything else

This is a missing-quote-before-doctype-system-identifier<sup>p1256</sup> parse error<sup>p1254</sup>. Set the current DOCTYPE token's *force-quirks flag*<sup>p1271</sup> to *on*. Reconsume<sup>p1271</sup> in the bogus DOCTYPE state<sup>p1295</sup>.

# 13.2.5.63 After DOCTYPE system keyword state §P12

Consume the <u>next input character<sup>p1266</sup></u>:

#### → U+0009 CHARACTER TABULATION (tab)

- ↔ U+000A LINE FEED (LF)
- ↔ U+000C FORM FEED (FF)
- → U+0020 SPACE

Switch to the before DOCTYPE system identifier state p1293.

#### ↔ U+0022 QUOTATION MARK (")

This is a missing-whitespace-after-doctype-system-keyword<sup>p1256</sup> parse error<sup>p1254</sup>. Set the current DOCTYPE token's system identifier to the empty string (not missing), then switch to the <u>DOCTYPE system identifier (double-quoted) state<sup>p1294</sup></u>.

#### 

This is a <u>missing-whitespace-after-doctype-system-keyword<sup>p1256</sup></u> parse error<sup>p1254</sup>. Set the current DOCTYPE token's system identifier to the empty string (not missing), then switch to the <u>DOCTYPE system identifier (single-quoted) state<sup>p1294</sup></u>.

### ↔ U+003E GREATER-THAN SIGN (>)

This is a missing-doctype-system-identifier  $p^{1256}$  parse error  $p^{1254}$ . Set the current DOCTYPE token's *force-quirks flag*  $p^{1271}$  to *on*. Switch to the <u>data state</u>  $p^{1272}$ . Emit the current DOCTYPE token.

#### General Sector Sect

This is an <u>eof-in-doctype pl255</u> parse error pl254. Set the current DOCTYPE token's *force-quirks flag* pl271 to *on*. Emit the current DOCTYPE token. Emit an end-of-file token.

#### → Anything else

This is a missing-quote-before-doctype-system-identifier<sup>p1256</sup> parse error<sup>p1254</sup>. Set the current DOCTYPE token's *force-quirks flag*<sup>p1271</sup> to *on*. Reconsume<sup>p1271</sup> in the bogus DOCTYPE state<sup>p1295</sup>.

## 13.2.5.64 Before DOCTYPE system identifier state §P12

Consume the <u>next input character<sup>p1266</sup></u>:

#### ↔ U+0009 CHARACTER TABULATION (tab)

- $\hookrightarrow$  U+000A LINE FEED (LF)
- $\hookrightarrow$  U+000C FORM FEED (FF)
- ⇔ U+0020 SPACE

Ignore the character.

#### → U+0022 QUOTATION MARK (")

Set the current DOCTYPE token's system identifier to the empty string (not missing), then switch to the <u>DOCTYPE system</u> identifier (double-quoted) state<sup>p1294</sup>.

## → U+0027 APOSTROPHE (')

Set the current DOCTYPE token's system identifier to the empty string (not missing), then switch to the <u>DOCTYPE system</u> identifier (single-quoted) state<sup>p1294</sup>.

# → U+003E GREATER-THAN SIGN (>)

This is a missing-doctype-system-identifier  $p^{1256}$  parse error  $p^{1254}$ . Set the current DOCTYPE token's *force-quirks flag*  $p^{1271}$  to *on*. Switch to the <u>data state</u>  $p^{1272}$ . Emit the current DOCTYPE token.

#### ↔ EOF

This is an <u>eof-in-doctype p1255</u> parse error<sup>p1254</sup>. Set the current DOCTYPE token's *force-quirks flag*<sup>p1271</sup> to *on*. Emit the current DOCTYPE token. Emit an end-of-file token.

# → Anything else

This is a missing-quote-before-doctype-system-identifier<sup>p1256</sup> parse error<sup>p1254</sup>. Set the current DOCTYPE token's *force-quirks*  $flag^{p1271}$  to *on*. Reconsume<sup>p1271</sup> in the bogus DOCTYPE state<sup>p1295</sup>.

### 13.2.5.65 DOCTYPE system identifier (double-quoted) state §p12

Consume the <u>next input character</u><sup>p1266</sup>:

### → U+0022 QUOTATION MARK (")

Switch to the after DOCTYPE system identifier state<sup>p1295</sup>.

#### → U+0000 NULL

This is an <u>unexpected-null-character<sup>p1258</sup></u> parse error<sup>p1254</sup>. Append a U+FFFD REPLACEMENT CHARACTER character to the current DOCTYPE token's system identifier.

### → U+003E GREATER-THAN SIGN (>)

This is an <u>abrupt-doctype-system-identifier<sup>p1254</sup></u> parse error<sup>p1254</sup>. Set the current DOCTYPE token's <u>force-quirks flag</u><sup>p1271</sup> to on. Switch to the <u>data state<sup>p1272</sup></u>. Emit the current DOCTYPE token.

#### Generation → EOF

This is an <u>eof-in-doctype plass</u> parse error plass. Set the current DOCTYPE token's *force-quirks flag* plass to *on*. Emit the current DOCTYPE token. Emit an end-of-file token.

#### Anything else

Append the <u>current input character</u><sup>p1266</sup> to the current DOCTYPE token's system identifier.

# 13.2.5.66 DOCTYPE system identifier (single-quoted) state §p12

Consume the <u>next input character<sup>p1266</sup></u>:

#### → U+0027 APOSTROPHE (')

Switch to the after DOCTYPE system identifier state<sup>p1295</sup>.

# -→ U+0000 NULL

This is an <u>unexpected-null-character<sup>p1258</sup></u> parse error<sup><math>p1254</sup>. Append a U+FFFD REPLACEMENT CHARACTER character to the current DOCTYPE token's system identifier.</u></sup></sup>

# → U+003E GREATER-THAN SIGN (>)

This is an <u>abrupt-doctype-system-identifier<sup>p1254</sup></u> parse error<sup>p1254</sup>. Set the current DOCTYPE token's *force-quirks flag*<sup>p1271</sup> to *on*. Switch to the <u>data state<sup>p1272</sup></u>. Emit the current DOCTYPE token.

# General distance → EOF

This is an <u>eof-in-doctype p1255</u> parse error p1254. Set the current DOCTYPE token's *force-quirks flag* to *on*. Emit the current DOCTYPE token. Emit an end-of-file token.

## → Anything else

Append the <u>current input character<sup>p1266</sup></u> to the current DOCTYPE token's system identifier.

# 13.2.5.67 After DOCTYPE system identifier state $S^{p12}$

Consume the next input character<sup>p1266</sup>:

### 

- → U+000C FORM FEED (FF)

### 

Ignore the character.

## → U+003E GREATER-THAN SIGN (>)

Switch to the data state<sup>p1272</sup>. Emit the current DOCTYPE token.

#### General Sector Sect

This is an <u>eof-in-doctype plass</u> parse error plass. Set the current DOCTYPE token's <u>force-quirks flag</u> to on. Emit the current DOCTYPE token. Emit an end-of-file token.

#### → Anything else

This is an <u>unexpected-character-after-doctype-system-identifier<sup>p1257</sup></u> parse error<sup>p1254</sup>. Reconsume<sup>p1271</sup> in the <u>bogus DOCTYPE</u> state<sup>p1295</sup>. (This does *not* set the current DOCTYPE token's *force-quirks flag*<sup>p1271</sup> to *on*.)

### 13.2.5.68 Bogus DOCTYPE state §p12

Consume the <u>next input character<sup>p1266</sup></u>:

# ↔ U+003E GREATER-THAN SIGN (>)

Switch to the data state  $p^{1272}$ . Emit the DOCTYPE token.

# ⇔ U+0000 NULL

This is an <u>unexpected-null-character<sup>p1258</sup> parse error<sup>p1254</sup></u>. Ignore the character.

#### ↔ EOF

Emit the DOCTYPE token. Emit an end-of-file token.

#### → Anything else

Ignore the character.

# 13.2.5.69 CDATA section state $S^{p12}$

Consume the <u>next input character<sup>p1266</sup></u>:

# ↔ U+005D RIGHT SQUARE BRACKET (])

Switch to the <u>CDATA section bracket state</u><sup>p1295</sup>.

#### General distance Ge

This is an <u>eof-in-cdata<sup>p1255</sup> parse error<sup>p1254</sup></u>. Emit an end-of-file token.

#### → Anything else

Emit the <u>current input character</u><sup>p1266</sup> as a character token.

### Note

U+0000 NULL characters are handled in the tree construction stage, as part of the <u>in foreign content<sup>p1337</sup></u> insertion mode, which is the only place where CDATA sections can appear.

# 13.2.5.70 CDATA section bracket state $S^{p12}$

Consume the <u>next input character<sup>p1266</sup></u>:

### → U+005D RIGHT SQUARE BRACKET (])

Switch to the CDATA section end state<sup>p1296</sup>.

### → Anything else

Emit a U+005D RIGHT SQUARE BRACKET character token. Reconsume<sup>p1271</sup> in the CDATA section state<sup>p1295</sup>.

#### 13.2.5.71 CDATA section end state §p12

Consume the <u>next input character<sup>p1266</sup></u>:

#### → U+005D RIGHT SQUARE BRACKET (])

Emit a U+005D RIGHT SQUARE BRACKET character token.

#### ⇔ U+003E GREATER-THAN SIGN character

Switch to the data state<sup>p1272</sup>.

# Anything else

Emit two U+005D RIGHT SQUARE BRACKET character tokens. <u>Reconsume<sup>p1271</sup></u> in the <u>CDATA section state<sup>p1295</sup></u>.

### 13.2.5.72 Character reference state §p12

Set the <u>temporary buffer<sup>p1271</sup></u> to the empty string. Append a U+0026 AMPERSAND (&) character to the <u>temporary buffer<sup>p1271</sup></u>. Consume the <u>next input character<sup>p1266</sup></u>:

### → ASCII alphanumeric

Reconsume<sup>p1271</sup> in the named character reference state<sup>p1296</sup>.

# → U+0023 NUMBER SIGN (#)

Append the <u>current input character place</u> to the <u>temporary buffer place</u>. Switch to the <u>numeric character reference state place</u>.

### → Anything else

Flush code points consumed as a character reference  $p^{1271}$ . Reconsume  $p^{1271}$  in the return state  $p^{1271}$ .

## 13.2.5.73 Named character reference state §p12

Consume the maximum number of characters possible, where the consumed characters are one of the identifiers in the first column of the <u>named character references</u><sup>p1355</sup> table. Append each character to the <u>temporary buffer<sup>p1271</sup></u> when it's consumed.

# $\hookrightarrow$ If there is a match

If the character reference was consumed as part of an attribute  $p^{1271}$ , and the last character matched is not a U+003B SEMICOLON character (;), and the next input character  $p^{1266}$  is either a U+003D EQUALS SIGN character (=) or an ASCII alphanumeric, then, for historical reasons, flush code points consumed as a character reference  $p^{1271}$  and switch to the return state  $p^{1271}$ .

Otherwise:

- If the last character matched is not a U+003B SEMICOLON character (;), then this is a missing-semicolon-aftercharacter-reference<sup>p1256</sup> parse error<sup>p1254</sup>.
- Set the <u>temporary buffer<sup>p1271</sup></u> to the empty string. Append one or two characters corresponding to the character references name (as given by the second column of the <u>named character references<sup>p1355</sup></u> table) to the <u>temporary buffer<sup>p1271</sup></u>.
- 3. Flush code points consumed as a character reference<sup>p1271</sup>. Switch to the *return state*<sup>p1271</sup>.

#### → Otherwise

Flush code points consumed as a character reference<sup>p1271</sup>. Switch to the ambiguous ampersand state<sup>p1297</sup>.

Example

If the markup contains (not in an attribute) the string I'm &notit; I tell you, the character reference is parsed as "not", as in, I'm ¬it; I tell you (and this is a parse error). But if the markup was I'm ∉ I tell you, the character reference would be parsed as "notin;", resulting in I'm & I tell you (and no parse error).

However, if the markup contains the string I'm &notit; I tell you in an attribute, no character reference is parsed and string remains intact (and there is no parse error).

## 13.2.5.74 Ambiguous ampersand state $\,\S^{{\scriptscriptstyle \text{P}}{\scriptscriptstyle 12}}$

Consume the <u>next input character</u><sup>p1266</sup>:

#### → ASCII alphanumeric

If the character reference was <u>consumed as part of an attribute<sup>p1271</sup></u>, then append the <u>current input character<sup><math>p1266</sup></u> to the current attribute's value. Otherwise, emit the <u>current input character<sup>p1266</sup></u> as a character token.</u></sup></u></sup></u></sup>

# → U+003B SEMICOLON (;)

This is an <u>unknown-named-character-reference<sup>p1258</sup></u> parse error<sup>p1254</sup>. Reconsume<sup>p1271</sup> in the <u>return state<sup>p1271</sup></u>.

# Anything else

Reconsume<sup>p1271</sup> in the *return state*<sup>p1271</sup>.

#### 13.2.5.75 Numeric character reference state §p12

Set the character reference code to zero (0).

Consume the <u>next input character<sup>p1266</sup></u>:

#### → U+0078 LATIN SMALL LETTER X

#### → U+0058 LATIN CAPITAL LETTER X

Append the current input character  $p^{1266}$  to the *temporary buffer*  $p^{1271}$ . Switch to the hexadecimal character reference start state  $p^{1297}$ .

## → Anything else

<u>Reconsume p1271</u> in the <u>decimal character reference start state</u> p1297.

## 13.2.5.76 Hexadecimal character reference start state §P12

Consume the <u>next input character<sup>p1266</sup></u>:

#### → ASCII hex digit

Reconsume<sup>p1271</sup> in the hexadecimal character reference state<sup>p1298</sup>.

## → Anything else

This is an absence-of-digits-in-numeric-character-reference<sup>p1254</sup> parse error<sup>p1254</sup>. Flush code points consumed as a character reference<sup>p1271</sup>. Reconsume<sup>p1271</sup> in the *return state*<sup>p1271</sup>.</sup>

#### 13.2.5.77 Decimal character reference start state §P12

Consume the <u>next input character<sup>p1266</sup></u>:

→ ASCII digit

Reconsume<sup>p1271</sup> in the decimal character reference state<sup>p1298</sup>.

→ Anything else

This is an absence-of-digits-in-numeric-character-reference<sup>p1254</sup> parse error<sup>p1254</sup>. Flush code points consumed as a character reference<sup>p1271</sup>. Reconsume<sup>p1271</sup> in the *return state<sup>p1271</sup>*.

# 13.2.5.78 Hexadecimal character reference state §p12

Consume the next input character<sup>p1266</sup>:

#### → ASCII digit

Multiply the <u>character reference code<sup>p1297</sup></u> by 16. Add a numeric version of the <u>current input character<sup>p1266</sup></u> (subtract 0x0030 from the character's code point) to the <u>character reference code<sup>p1297</sup></u>.</u></sup></u></sup>

#### → ASCII upper hex digit

Multiply the <u>character reference code<sup>p1297</sup></u> by 16. Add a numeric version of the <u>current input character<sup>p1266</sup></u> as a hexadecimal digit (subtract 0x0037 from the character's code point) to the <u>character reference code<sup>p1297</sup></u>.

#### → ASCII lower hex digit

Multiply the <u>character reference code<sup>p1297</sup></u> by 16. Add a numeric version of the <u>current input character<sup>p1266</sup></u> as a hexadecimal digit (subtract 0x0057 from the character's code point) to the <u>character reference code<sup>p1297</sup></u>.

#### → U+003B SEMICOLON

Switch to the numeric character reference end state<sup>p1298</sup>.

#### → Anything else

This is a missing-semicolon-after-character-reference  $p^{1256}$  parse error  $p^{1254}$ . Reconsume  $p^{1271}$  in the numeric character reference end state  $p^{1298}$ .

#### 13.2.5.79 Decimal character reference state §p12

Consume the next input character<sup>p1266</sup>:

## → ASCII digit

Multiply the <u>character reference code<sup>p1297</sup></u> by 10. Add a numeric version of the <u>current input character<sup>p1266</sup></u> (subtract 0x0030 from the character's code point) to the <u>character reference code<sup>p1297</sup></u>.

## → U+003B SEMICOLON

Switch to the <u>numeric character reference end state<sup>p1298</sup></u>.

## → Anything else

This is a missing-semicolon-after-character-reference  $p^{1256}$  parse error  $p^{1254}$ . Reconsume  $p^{1271}$  in the numeric character reference end state  $p^{1298}$ .

# 13.2.5.80 Numeric character reference end state §p12

Check the *character reference code*<sup>*p*1297</sup>:

- If the number is 0x00, then this is a <u>null-character-reference<sup>p1257</sup></u> parse error<sup>p1254</sup>. Set the <u>character reference code<sup>p1297</sup></u> to 0xFFFD.
- If the number is greater than 0x10FFFF, then this is a <u>character-reference-outside-unicode-range<sup>p1254</sup></u> parse error<sup>p1254</sup>. Set the <u>character reference code<sup>p1297</sup></u> to 0xFFFD.
- If the number is a <u>surrogate</u>, then this is a <u>surrogate-character-reference</u><sup>p1257</sup> parse error<sup>p1254</sup>. Set the <u>character reference</u> <u>code</u><sup>p1297</sup> to 0xFFFD.
- If the number is a noncharacter, then this is a noncharacter-character-reference plass parse error plass.
- If the number is 0x0D, or a <u>control</u> that's not <u>ASCII whitespace</u>, then this is a <u>control-character-reference<sup>p1254</sup></u> parse error<sup>p1254</sup>.
   If the number is one of the numbers in the first column of the following table, then find the row with that number in the first column, and set the <u>character reference code<sup>p1297</sup></u> to the number in the second column of that row.

Number	Code point		
0x80	0x20AC	EURO SIGN (€)	
0x82	0x201A	SINGLE LOW-9 QUOTATION MARK (,)	
0x83	0x0192	LATIN SMALL LETTER F WITH HOOK (f)	
0x84	0x201E	DOUBLE LOW-9 QUOTATION MARK (")	

Number	Code point		
0x85	0x2026	HORIZONTAL ELLIPSIS ()	
0x86	0x2020	DAGGER (†)	
0x87	0x2021	DOUBLE DAGGER (‡)	
0x88	0x02C6	MODIFIER LETTER CIRCUMFLEX ACCENT (^)	
0x89	0x2030	PER MILLE SIGN (‰)	
0x8A	0x0160	LATIN CAPITAL LETTER S WITH CARON (Š)	
0x8B	0x2039	SINGLE LEFT-POINTING ANGLE QUOTATION MARK (<)	
0x8C	0x0152	LATIN CAPITAL LIGATURE OE (Œ)	
0x8E	0x017D	LATIN CAPITAL LETTER Z WITH CARON (Ž)	
0x91	0x2018	LEFT SINGLE QUOTATION MARK (')	
0x92	0x2019	RIGHT SINGLE QUOTATION MARK (')	
0x93	0x201C	LEFT DOUBLE QUOTATION MARK (")	
0x94	0x201D	RIGHT DOUBLE QUOTATION MARK (")	
0x95	0x2022	BULLET (•)	
0x96	0x2013	EN DASH (-)	
0x97	0x2014	EM DASH (—)	
0x98	0x02DC	SMALL TILDE ( <sup>~</sup> )	
0x99	0x2122	TRADE MARK SIGN (™)	
0x9A	0x0161	LATIN SMALL LETTER S WITH CARON (Š)	
0x9B	0x203A	SINGLE RIGHT-POINTING ANGLE QUOTATION MARK (>)	
0x9C	0x0153	LATIN SMALL LIGATURE OE (œ)	
0x9E	0x017E	LATIN SMALL LETTER Z WITH CARON (ž)	
0x9F	0x0178	LATIN CAPITAL LETTER Y WITH DIAERESIS (Ÿ)	

Set the <u>temporary buffer<sup>p1271</sup></u> to the empty string. Append a code point equal to the <u>character reference code<sup>p1297</sup></u> to the <u>temporary</u> <u>buffer<sup>p1271</sup></u>. Flush code points consumed as a character reference<sup>p1271</sup>. Switch to the <u>return state<sup>p1271</sup></u>.

# 13.2.6 Tree construction $S^{p12}$

The input to the tree construction stage is a sequence of tokens from the <u>tokenization p1271</u> stage. The tree construction stage is associated with a DOM <u>Document p128</u> object when a parser is created. The "output" of this stage consists of dynamically modifying or extending that document's DOM tree.

This specification does not define when an interactive user agent has to render the <u>Document<sup>p128</sup></u> so that it is available to the user, or when it has to begin accepting user input.

As each token is emitted from the tokenizer, the user agent must follow the appropriate steps from the following list, known as the **tree construction dispatcher**:

- $\hookrightarrow$  If the stack of open elements<sup>p1267</sup> is empty
- $\rightarrow$  If the <u>adjusted current node<sup>p1268</sup></u> is an element in the <u>HTML namespace</u>
- → If the <u>adjusted current node<sup>p1268</sup></u> is a <u>MathML text integration point<sup>p1300</sup></u> and the token is a start tag whose tag name is neither "mglyph" nor "malignmark"
- $\Rightarrow$  If the adjusted current node<sup>p1268</sup> is a MathML text integration point<sup>p1300</sup> and the token is a character token
- → If the <u>adjusted current node<sup>p1268</sup></u> is a <u>MathML annotation-xml</u> element and the token is a start tag whose tag name is "svg"
- $\Rightarrow$  If the adjusted current node<sup>p1268</sup> is an HTML integration point<sup>p1300</sup> and the token is a start tag
- ↔ If the adjusted current node<sup>p1268</sup> is an <u>HTML integration point<sup>p1300</sup></u> and the token is a character token
- → If the token is an end-of-file token

Process the token according to the rules given in the section corresponding to the current insertion mode<sup>p1266</sup> in HTML content.

→ Otherwise

Process the token according to the rules given in the section for parsing tokens in foreign content plass.

The **next token** is the token that is about to be processed by the <u>tree construction dispatcher<sup>p1299</sup></u> (even if the token is subsequently

#### just ignored).

#### A node is a MathML text integration point if it is one of the following elements:

- A MathML mi element
- A <u>MathML mo</u> element
- A <u>MathML mn</u> element
- A <u>MathML ms</u> element
- A <u>MathML mtext</u> element

#### A node is an HTML integration point if it is one of the following elements:

- A MathML annotation-xml element whose start tag token had an attribute with the name "encoding" whose value was an ASCII case-insensitive match for the string "text/html"
- A <u>MathML annotation-xml</u> element whose start tag token had an attribute with the name "encoding" whose value was an <u>ASCII case-insensitive</u> match for the string "application/xhtml+xml"
- An <u>SVG foreignObject</u> element
- An <u>SVG desc</u> element
- An <u>SVG title</u> element

# Note

If the node in question is the context<sup>p1354</sup> element passed to the <u>HTML fragment parsing algorithm<sup>p1354</sup></u>, then the start tag token for that element is the "fake" token created during by that <u>HTML fragment parsing algorithm<sup>p1354</sup></u>.

## Note

Not all of the tag names mentioned below are conformant tag names in this specification; many are included to handle legacy content. They still form part of the algorithm that implementations are required to implement to claim conformance.

## Note

The algorithm described below places no limit on the depth of the DOM tree generated, or on the length of tag names, attribute names, attribute values, <u>Text</u> nodes, etc. While implementers are encouraged to <u>avoid arbitrary limits</u>, it is recognized that practical concerns will likely force user agents to impose nesting depth constraints.

## 13.2.6.1 Creating and inserting nodes $\,\delta^{\tt p13}$

While the parser is processing a token, it can enable or disable **foster parenting**. This affects the following algorithm.

The **appropriate place for inserting a node**, optionally using a particular *override target*, is the position in an element returned by running the following steps:

1. If there was an override target specified, then let target be the override target.

Otherwise, let *target* be the <u>current node<sup>p1267</sup></u>.

2. Determine the adjusted insertion location using the first matching steps from the following list:

 $\rightarrow$  If <u>foster parenting p1300</u> is enabled and *target* is a <u>table p474</u>, <u>tbody p485</u>, <u>tfoot p487</u>, <u>thead p486</u>, or <u>tr p488</u> element

## Note

Foster parenting happens when content is misnested in tables.

Run these substeps:

- 1. Let *last template* be the last template<sup>p666</sup> element in the stack of open elements<sup>p1267</sup>, if any.
- 2. Let *last table* be the last <u>table</u><sup>p474</sup> element in the <u>stack of open elements</u><sup>p1267</sup>, if any.
- If there is a *last template* and either there is no *last table*, or there is one, but *last template* is lower (more recently added) than *last table* in the stack of open elements<sup>p1267</sup>, then: let *adjusted insertion location* be inside *last template*'s template contents<sup>p667</sup>, after its last child (if any), and abort these steps.
- If there is no last table, then let adjusted insertion location be inside the first element in the stack of open elements<sup>p1267</sup> (the html<sup>p169</sup> element), after its last child (if any), and abort these steps. (fragment case<sup>p1354</sup>)

- 5. If *last table* has a parent node, then let *adjusted insertion location* be inside *last table*'s parent node, immediately before *last table*, and abort these steps.
- 6. Let previous element be the element immediately above last table in the stack of open elements<sup>p1267</sup>.
- 7. Let *adjusted insertion location* be inside *previous element*, after its last child (if any).

## Note

These steps are involved in part because it's possible for elements, the <u>table<sup>p474</sup></u> element in this case in particular, to have been moved by a script around in the DOM, or indeed removed from the DOM entirely, after the element was inserted by the parser.

#### → Otherwise

Let adjusted insertion location be inside target, after its last child (if any).

- If the *adjusted insertion location* is inside a <u>template<sup>p666</sup></u> element, let it instead be inside the <u>template<sup>p666</sup></u> element's <u>template contents<sup>p667</sup></u>, after its last child (if any).
- 4. Return the *adjusted insertion location*.

When the steps below require the UA to **create an element for a token** in a particular *given namespace* and with a particular *intended parent*, the UA must run the following steps:

- If the <u>active speculative HTML parser<sup>p1341</sup></u> is not null, then return the result of <u>creating a speculative mock element<sup>p1342</sup></u> given given namespace, the tag name of the given token, and the attributes of the given token.
- Otherwise, optionally <u>create a speculative mock element<sup>p1342</sup></u> given given namespace, the tag name of the given token, and the attributes of the given token.

## Note

The result is not used. This step allows for a <u>speculative fetch<sup>p1341</sup></u> to be initiated from non-speculative parsing. The fetch is still speculative at this point, because, for example, by the time the element is inserted, intended parent might have been removed from the document.

- 3. Let *document* be *intended parent*'s <u>node document</u>.
- 4. Let local name be the tag name of the token.
- 5. Let is be the value of the "is<sup>p754</sup>" attribute in the given token, if such an attribute exists, or null otherwise.
- 6. Let *definition* be the result of <u>looking up a custom element definition<sup>p756</sup></u> given *document*, *given namespace*, *local name*, and *is*.
- If *definition* is non-null and the parser was not created as part of the <u>HTML fragment parsing algorithm<sup>p1354</sup></u>, then let *will* execute script be true. Otherwise, let it be false.
- 8. If will execute script is true, then:
  - 1. Increment *document*'s <u>throw-on-dynamic-markup-insertion counter</u><sup>p1131</sup>.
  - 2. If the JavaScript execution context stack is empty, then perform a microtask checkpoint<sup>p1112</sup>.
  - Push a new element queue<sup>p763</sup> onto document's relevant agent<sup>p1061</sup>'s custom element reactions stack<sup>p763</sup>.
- 9. Let *element* be the result of <u>creating an element</u> given *document*, *localName*, *given namespace*, null, and *is*. If *will execute script* is true, set the *synchronous custom elements flag*; otherwise, leave it unset.

## Note

This will cause <u>custom element constructors</u><sup>p754</sup></sup> to run, if will execute script is true. However, since we incremented the throw-on-dynamic-markup-insertion counter<sup><math>p1131</sup>, this cannot cause <u>new characters to be inserted into the tokenizer</u><sup>p1134</sup>, or the document to be blown away<sup>p1133</sup>.</sup></sup></sup>

10. <u>Append</u> each attribute in the given token to *element*.

# Note

This can <u>enqueue a custom element callback reaction<sup>p764</sup></u> for the attributeChangedCallback, which might run immediately (in the next step).

# Note

Even though the  $is^{p754}$  attribute governs the <u>creation</u> of a <u>customized built-in element^{p754</u>, it is not present during the execution of the relevant <u>custom element constructor</u><sup>p754</sup>; it is appended in this step, along with all other attributes.

- 11. If will execute script is true, then:
  - Let *queue* be the result of popping from *document*'s <u>relevant agent<sup>p1061</sup></u>'s <u>custom element reactions stack<sup>p763</sup></u>. (This will be the same <u>element queue<sup>p763</sup></u> as was pushed above.)
  - 2. <u>Invoke custom element reactions<sup>p764</sup></u> in *queue*.
  - 3. Decrement document's throw-on-dynamic-markup-insertion counter p1131.
- 12. If element has an xmlns attribute in the <u>XMLNS namespace</u> whose value is not exactly the same as the element's namespace, that is a <u>parse error<sup>p1254</sup></u>. Similarly, if element has an xmlns:xlink attribute in the <u>XMLNS namespace</u> whose value is not the <u>XLink Namespace</u>, that is a <u>parse error<sup>p1254</sup></u>.
- If element is a resettable element<sup>p510</sup>, invoke its reset algorithm<sup>p632</sup>. (This initializes the element's value<sup>p593</sup> and checkedness<sup>p593</sup> based on the element's attributes.)
- 14. If element is a form-associated element<sup>p510</sup> and not a form-associated custom element<sup>p755</sup>, the form element pointer<sup>p1270</sup> is not null, there is no template<sup>p666</sup> element on the stack of open elements<sup>p1267</sup>, element is either not listed<sup>p510</sup> or doesn't have a form<sup>p593</sup> attribute, and the *intended parent* is in the same tree as the element pointed to by the form element pointer<sup>p1270</sup>, then associate<sup>p594</sup> element with the form<sup>p510</sup> element pointed to by the form element pointer<sup>p1270</sup> and set element's parser inserted flag<sup>p593</sup>.
- 15. Return element.

#### To insert an element at the adjusted insertion location with an element element:

- 1. Let the *adjusted insertion location* be the appropriate place for inserting a node<sup>p1300</sup>.
- 2. If it is not possible to insert element at the adjusted insertion location, abort these steps.
- If the parser was not created as part of the <u>HTML fragment parsing algorithm<sup>p1354</sup></u>, then push a new <u>element queue<sup>p763</sup></u> onto element's relevant agent<sup>p1061</sup>'s custom element reactions stack<sup>p763</sup>.
- 4. Insert element at the adjusted insertion location.
- If the parser was not created as part of the <u>HTML fragment parsing algorithm<sup>p1354</sup></u>, then pop the <u>element queue<sup>p763</sup></u> from *element*'s <u>relevant agent<sup>p1061</sup></u>'s <u>custom element reactions stack<sup>p763</sup></u>, and <u>invoke custom element reactions<sup>p764</sup></u> in that queue.

#### Note

If the adjusted insertion location cannot accept more elements, e.g., because it's a <u>Document <sup>p128</sup></u> that already has an element child, then element is dropped on the floor.

When the steps below require the user agent to **insert a foreign element** for a token in a given namespace and with a boolean *onlyAddToElementStack*, the user agent must run these steps:

- 1. Let the adjusted insertion location be the appropriate place for inserting a node p1300.
- Let *element* be the result of <u>creating an element for the token<sup>p1301</sup></u> in the given namespace, with the intended parent being the element in which the *adjusted insertion location* finds itself.
- 3. If onlyAddToElementStack is false, then run insert an element at the adjusted insertion location<sup>p1302</sup> with element.
- 4. Push element onto the stack of open elements<sup>p1267</sup> so that it is the new current node<sup>p1267</sup>.
- 5. Return element.

When the steps below require the user agent to insert an HTML element for a token, the user agent must insert a foreign

When the steps below require the user agent to **adjust MathML attributes** for a token, then, if the token has an attribute named definitionurl, change its name to definitionURL (note the case difference).

When the steps below require the user agent to **adjust SVG attributes** for a token, then, for each attribute on the token whose attribute name is one of the ones in the first column of the following table, change the attribute's name to the name given in the corresponding cell in the second column. (This fixes the case of SVG attributes that are not all lowercase.)

Attribute name on token	Attribute name on elemen
attributename	attributeName
attributetype	attributeType
basefrequency	baseFrequency
baseprofile	baseProfile
calcmode	calcMode
clippathunits	clipPathUnits
diffuseconstant	diffuseConstant
edgemode	edgeMode
filterunits	filterUnits
glyphref	glyphRef
gradienttransform	gradientTransform
gradientunits	gradientUnits
kernelmatrix	kernelMatrix
kernelunitlength	kernelUnitLength
keypoints	keyPoints
keysplines	keySplines
keytimes	keyTimes
lengthadjust	lengthAdjust
limitingconeangle	limitingConeAngle
markerheight	markerHeight
markerunits	markerUnits
markerwidth	markerWidth
maskcontentunits	maskContentUnits
maskunits	maskUnits
numoctaves	numOctaves
pathlength	pathLength
patterncontentunits	patternContentUnits
patterntransform	patternTransform
patternunits	patternUnits
pointsatx	pointsAtX
pointsaty	pointsAtY
pointsatz	pointsAtZ
preservealpha	preserveAlpha
preserveaspectratio	preserveAspectRatio
primitiveunits	primitiveUnits
refx	refX
refy	refY
repeatcount	repeatCount
repeatdur	repeatDur
requiredextensions	requiredExtensions
requiredfeatures	requiredFeatures
specularconstant	specularConstant
specularexponent	specularExponent
spreadmethod	spreadMethod
startoffset	start0ffset
stddeviation	stdDeviation

surfacescale	surfaceScale	
systemlanguage	systemLanguage	
tablevalues	tableValues	
targetx	targetX	
targety	targetY	
textlength	textLength	
viewbox	viewBox	
viewtarget	viewTarget	
xchannelselector	xChannelSelector	
ychannelselector	yChannelSelector	
zoomandpan	zoomAndPan	

When the steps below require the user agent to **adjust foreign attributes** for a token, then, if any of the attributes on the token match the strings given in the first column of the following table, let the attribute be a namespaced attribute, with the prefix being the string given in the corresponding cell in the second column, the local name being the string given in the corresponding cell in the third column, and the namespace being the namespace given in the corresponding cell in the fourth column. (This fixes the use of namespaced attributes, in particular lang attributes in the XML namespace.)

Attribute name	Prefix	Local name	Namespace
xlink:actuate	xlink	actuate	XLink namespace
xlink:arcrole	xlink	arcrole	XLink namespace
xlink:href	xlink	href	XLink namespace
xlink:role	xlink	role	XLink namespace
xlink:show	xlink	show	XLink namespace
xlink:title	xlink	title	XLink namespace
xlink:type	xlink	type	XLink namespace
xml:lang	xml	lang	XML namespace
xml:space	xml	space	XML namespace
xmlns	(none)	xmlns	XMLNS namespace
xmlns:xlink	xmlns	xlink	XMLNS namespace

When the steps below require the user agent to **insert a character** while processing a token, the user agent must run the following steps:

- 1. Let *data* be the characters passed to the algorithm, or, if no characters were explicitly specified, the character of the character token being processed.
- 2. Let the adjusted insertion location be the appropriate place for inserting a node p1300.
- 3. If the *adjusted insertion location* is in a <u>Document<sup>p128</sup></u> node, then return.

## Note

The DOM will not let **Document**<sup>p128</sup> nodes have **Text** node children, so they are dropped on the floor.

4. If there is a Text node immediately before the adjusted insertion location, then append data to that Text node's data.

Otherwise, create a new <u>Text</u> node whose <u>data</u> is *data* and whose <u>node document</u> is the same as that of the element in which the *adjusted insertion location* finds itself, and insert the newly created node at the *adjusted insertion location*.

#### Example

Here are some sample inputs to the parser and the corresponding number of <u>Text</u> nodes that they result in, assuming a user agent that executes scripts.

Input	Number of <u>Text</u> nodes
<pre>A<script> var script = document.getElementsByTagName('script')[0]; document.body.removeChild(script);</pre></td><td>One <u>Text</u> node in the document, containing "AB".</td></tr></tbody></table></script></pre>	

Input	Number of <u>Text</u> nodes
B	
A <script> var text = document.createTextNode('B'); document.body.appendChild(text); </script> C	Three <u>Text</u> nodes; "A" before the script, the script's contents, and "BC" after the script (the parser appends to the <u>Text</u> node created by the script).
<pre>A<script> var text = document.getElementsByTagName('script')[0].firstChild; text.data = 'B'; document.body.appendChild(text); </script>C</pre>	Two adjacent <u>Text</u> nodes in the document, containing "A" and "BC".
ABCD	One <u>Text</u> node before the table, containing "ABCD". (This is caused by <u>foster parenting <math>^{p1300}</math>.)</u>
A B C	One <u>Text</u> node before the table, containing "A B C" (A-space-B-space-C). (This is caused by <u>foster parenting <math>p^{1300}</math>.)</u>
A B C	One <u>Text</u> node before the table, containing "A BC" (A-space-B-C), and one <u>Text</u> node inside the table (as a child of a <u>tbody</u> <sup>p485</sup> ) with a single space character. (Space characters separated from non- space characters by non-character tokens are not affected by <u>foster parenting</u> <sup>p1300</sup> , even if those other tokens then get ignored.)

When the steps below require the user agent to **insert a comment** while processing a comment token, optionally with an explicitly insertion position *position*, the user agent must run the following steps:

- 1. Let *data* be the data given in the comment token being processed.
- 2. If *position* was specified, then let the *adjusted insertion location* be *position*. Otherwise, let *adjusted insertion location* be the appropriate place for inserting a node<sup>p1300</sup>.
- 3. Create a <u>Comment</u> node whose data attribute is set to *data* and whose <u>node document</u> is the same as that of the node in which the *adjusted insertion location* finds itself.
- 4. Insert the newly created node at the *adjusted insertion location*.

DOM mutation events must not fire for changes caused by the UA parsing the document. This includes the parsing of any content inserted using <u>document.write()</u><sup>p1134</sup> and <u>document.writeln()</u><sup>p1135</sup> calls. [UIEVENTS]<sup>p1462</sup>

However, mutation observers do fire, as required by DOM .

# 13.2.6.2 Parsing elements that contain only text $\,\S^{\,{}^{p13}}$

The **generic raw text element parsing algorithm** and the **generic RCDATA element parsing algorithm** consist of the following steps. These algorithms are always invoked in response to a start tag token.

- 1. Insert an HTML element  $p_{1302}$  for the token.
- If the algorithm that was invoked is the <u>generic raw text element parsing algorithm plane</u>, switch the tokenizer to the <u>RAWTEXT</u> state plane, switch the algorithm invoked was the <u>generic RCDATA element parsing algorithm plane</u>, switch the tokenizer to the <u>RCDATA state plane</u>, switch the tokenizer to the <u>RCDATA state plane</u>.
- 3. Let the <u>original insertion mode<sup>p1266</sup></u> be the current <u>insertion mode<sup>p1266</sup></u>.
- 4. Then, switch the insertion mode<sup>p1266</sup> to "text<sup>p1323</sup>".

# 13.2.6.3 Closing elements that have implied end tags $\, \S^{{}^{p13}}$

When the steps below require the UA to generate implied end tags, then, while the current node<sup>p1267</sup> is a  $dd^{p245}$  element, a  $dt^{p244}$ element, an li<sup>p238</sup> element, an optgroup<sup>p571</sup> element, an option<sup>p572</sup> element, a p<sup>p226</sup> element, an rb<sup>p1407</sup> element, an rp<sup>p274</sup> element, an rt<sup>p273</sup> element, or an rtc<sup>p1407</sup> element, the UA must pop the <u>current node p1267</u> off the <u>stack of open elements p1267</u>.

If a step requires the UA to generate implied end tags but lists an element to exclude from the process, then the UA must perform the above steps as if that element was not in the above list.

When the steps below require the UA to generate all implied end tags thoroughly, then, while the current node pizer is a caption<sup>p482</sup> element, a colgroup<sup>p483</sup> element, a dd<sup>p245</sup> element, a dt<sup>p244</sup> element, an li<sup>p238</sup> element, an optgroup<sup>p571</sup> element, an</sup></sup> option<sup>p572</sup> element, a  $p^{p226}$  element, an  $rb^{p1407}$  element, an  $rp^{p274}$  element, an  $rt^{p273}$  element, an  $rtc^{p1407}$  element, a  $tbody^{p485}$  element, a  $td^{p490}$  element, a  $tfoot^{p487}$  element, a  $th^{p491}$  element, a  $thead^{p486}$  element, or a  $tr^{p488}$  element, the UA must pop the current node  $p^{1267}$  off the stack of open elements  $p^{1267}$ .

## 13.2.6.4 The rules for parsing tokens in HTML content §P13

## 13.2.6.4.1 The "initial" insertion mode §P13

A Document<sup>p128</sup> object has an associated parser cannot change the mode flag (a boolean). It is initially false.

When the user agent is to apply the rules for the "initial<sup>p1306</sup>" insertion mode<sup>p1266</sup>, the user agent must handle the token as follows:

# → A character token that is one of U+0009 CHARACTER TABULATION, U+000A LINE FEED (LF), U+000C FORM FEED (FF), U+000D CARRIAGE RETURN (CR), or U+0020 SPACE

lanore the token.

#### → A comment token

Insert a comment<sup>p1305</sup> as the last child of the <u>Document<sup>p128</sup></u> object.

#### → A DOCTYPE token

If the DOCTYPE token's name is not "html", or the token's public identifier is not missing, or the token's system identifier is neither missing nor "about: legacy-compat<sup>p95</sup>", then there is a parse error<sup>p1254</sup>.

Append a DocumentType node to the Document<sup>p128</sup> node, with its name set to the name given in the DOCTYPE token, or the empty string if the name was missing; its public ID set to the public identifier given in the DOCTYPE token, or the empty string if the public identifier was missing; and its system ID set to the system identifier given in the DOCTYPE token, or the empty string if the system identifier was missing.

# Note

This also ensures that the <u>DocumentType</u> node is returned as the value of the <u>doctype</u> attribute of the <u>Document<sup>p128</sup></u> object.

Then, if the document is not an iframe srcdoc document<sup>p388</sup>, and the parser cannot change the mode flag<sup>p1306</sup> is false, and the DOCTYPE token matches one of the conditions in the following list, then set the Document  $p^{128}$  to quirks mode:

- The *force-quirks flag*<sup>p1271</sup> is set to *on*.
- The name is not "html".
- The public identifier is set to: "-//W30//DTD W3 HTML Strict 3.0//EN//"
- The public identifier is set to: "-/W3C/DTD HTML 4.0 Transitional/EN"
- The public identifier is set to: "HTML"
- The system identifier is set to: "http://www.ibm.com/data/dtd/v11/ibmxhtml1-transitional.dtd"
- The public identifier starts with: "+//Silmaril//dtd html Pro v0r11 19970101//"
- The public identifier starts with: "-//AS//DTD HTML 3.0 asWedit + extensions//"
- The public identifier starts with: "-//AdvaSoft Ltd//DTD HTML 3.0 asWedit + extensions//" The public identifier starts with: "-//IETF//DTD HTML 2.0 Level 1//"
- The public identifier starts with: "-//IETF//DTD HTML 2.0 Level 2//" The public identifier starts with: "-//IETF//DTD HTML 2.0 Strict Level 1//"
- The public identifier starts with: "-//IETF//DTD HTML 2.0 Strict Level 2//"
- The public identifier starts with: "-//IETF//DTD HTML 2.0 Strict//"
- The public identifier starts with: "-//IETF//DTD HTML 2.0//" The public identifier starts with: "-//IETF//DTD HTML 2.1E//"
- The public identifier starts with: "-//IETF//DTD HTML 3.0//" The public identifier starts with: "-//IETF//DTD HTML 3.2 Final//"
- The public identifier starts with: "-//IETF//DTD HTML 3.2//"
- The public identifier starts with: "-//IETF//DTD HTML 3//" The public identifier starts with: "-//IETF//DTD HTML Level 0//"
- The public identifier starts with: "-//IETF//DTD HTML Level 1//"

The public identifier starts with: "-//IETF//DTD HTML Level 2//" The public identifier starts with: "-//IETF//DTD HTML Level 3//" The public identifier starts with: "-//IETF//DTD HTML Strict Level 0//" The public identifier starts with: "-//IETF//DTD HTML Strict Level 1//" The public identifier starts with: "-//IETF//DTD HTML Strict Level 1//" The public identifier starts with: "-//IETF//DTD HTML Strict Level 2//" The public identifier starts with: "-//IETF//DTD HTML Strict//" The public identifier starts with: "-//IETF//DTD HTML//" The public identifier starts with: "-//IETF//DTD HTML//" The public identifier starts with: "-//Microsoft//DTD Internet Explorer 2.0 HTML Strict//" The public identifier starts with: "-//Microsoft//DTD Internet Explorer 2.0 HTML//" The public identifier starts with: "-//Microsoft//DTD Internet Explorer 2.0 Tables//" The public identifier starts with: "-//Microsoft//DTD Internet Explorer 3.0 HTML Strict//" The public identifier starts with: "-//Microsoft//DTD Internet Explorer 3.0 HTML//" The public identifier starts with: "-//Microsoft//DTD Internet Explorer 3.0 Tables//" The public identifier starts with: "-//Netscape Comm. Corp.//DTD HTML//" The public identifier starts with: "-//Netscape Comm. Corp.//DTD Strict HTML//" The public identifier starts with: "-//O'Reilly and Associates//DTD HTML 2.0//" The public identifier starts with: "-//0'Reilly and Associates//DTD HTML Extended 1.0//" The public identifier starts with: "-//0'Reilly and Associates//DTD HTML Extended Relaxed 1.0//" The public identifier starts with: "-//0'Reilly and Associates//DTD HTML Extended Relaxed 1.0//" The public identifier starts with: "-//SoftQuad Software//DTD HoTMetaL PR0 6.0::19990601::extensions to HTML 4.0/ The public identifier starts with: "-//SoftQuad//DTD HoTMetaL PRO 4.0::19971010::extensions to HTML 4.0//" The public identifier starts with: "-//Spyglass//DTD HTML 2.0 Extended//" The public identifier starts with: "-//Sun Microsystems Corp.//DTD HotJava HTML//" The public identifier starts with: "-//Sun Microsystems Corp.//DTD HotJava Strict HTML//" The public identifier starts with: "-//W3C//DTD HTML 3 1995-03-24//" The public identifier starts with: "-//W3C//DTD HTML 3.2 Draft//" The public identifier starts with: "-//W3C//DTD HTML 3.2 Final//" The public identifier starts with: "-//W3C//DTD HTML 3.2//" The public identifier starts with: "-//W3C//DTD HTML 3.2S Draft//" The public identifier starts with: "-//W3C//DTD HTML 4.0 Frameset//" The public identifier starts with: "-//W3C//DTD HTML 4.0 Transitional//" The public identifier starts with: "-//W3C//DTD HTML 4.0 Transitional//" The public identifier starts with: "-//W3C//DTD HTML Experimental 19960712//" The public identifier starts with: "-//W3C//DTD HTML Experimental 970421//" The public identifier starts with: "-//W3C//DTD W3 HTML/" The public identifier starts with: "-//W3C//DTD W3 HTML 3.0//" The public identifier starts with: "-//W4C//DTD W3 HTML 3.0//" The public identifier starts with: "-//WebTechS//DTD Mozilla HTML//" The system identifier is missing and the public identifier starts with: "-//W3C//DTD HTML 4.01 Frameset//" The system identifier is missing and the public identifier starts with: "-//W3C//DTD HTML 4.01 Transitional//"

Otherwise, if the document is not an if rame srcdoc document<sup>p388</sup>, and the parser cannot change the mode flag<sup>p1306</sup> is false, and the DOCTYPE token matches one of the conditions in the following list, then then set the Document p128 to limited-quirks mode:

- The public identifier starts with: "-//W3C//DTD XHTML 1.0 Frameset//" The public identifier starts with: "-//W3C//DTD XHTML 1.0 Transitional//"
- The system identifier is not missing and the public identifier starts with: "-//W3C//DTD HTML 4.01 Frameset//" The system identifier is not missing and the public identifier starts with: "-//W3C//DTD HTML 4.01 Transitional//"

The system identifier and public identifier strings must be compared to the values given in the lists above in an ASCII caseinsensitive manner. A system identifier whose value is the empty string is not considered missing for the purposes of the conditions above.

Then, switch the insertion mode<sup>p1266</sup> to "before html<sup>p1307</sup>".

#### → Anything else

If the document is not an iframe srcdoc document<sup>p388</sup>, then this is a parse error<sup>p1254</sup>; if the parser cannot change the mode  $flag^{p1306}$  is false, set the <u>Document <sup>p128</sup></u> to <u>quirks mode</u>.

In any case, switch the insertion mode<sup>p1266</sup> to "before html<sup>p1307</sup>", then reprocess the token.

# 13.2.6.4.2 The "before html" insertion mode §P13

When the user agent is to apply the rules for the "before html<sup>p1307</sup>" insertion mode<sup>p1266</sup>, the user agent must handle the token as follows:

# → A DOCTYPE token

Parse error<sup>p1254</sup>. Ignore the token.

#### → A comment token

Insert a comment<sup>p1305</sup> as the last child of the Document<sup>p128</sup> object.

# → A character token that is one of U+0009 CHARACTER TABULATION, U+000A LINE FEED (LF), U+000C FORM FEED (FF), U+000D CARRIAGE RETURN (CR), or U+0020 SPACE

Ignore the token.

#### → A start tag whose tag name is "html"

<u>Create an element for the token  $p^{1301}$  in the HTML namespace</u>, with the <u>Document  $p^{128}$ </u> as the intended parent. Append it to the <u>Document  $p^{128}$ </u> object. Put this element in the <u>stack of open elements  $p^{1267}$ </u>.

Switch the insertion mode p1266 to "before head p1308".

#### $\hookrightarrow$ An end tag whose tag name is one of: "head", "body", "html", "br"

Act as described in the "anything else" entry below.

#### → Any other end tag

Parse error<sup>p1254</sup>. Ignore the token.

#### → Anything else

Create an  $html^{p169}$  element whose node document is the Document<sup>p128</sup> object. Append it to the Document<sup>p128</sup> object. Put this element in the stack of open elements<sup>p1267</sup>.

Switch the insertion mode<sup>p1266</sup> to "before head<sup>p1308</sup>", then reprocess the token.

The <u>document element</u> can end up being removed from the <u>Document<sup>p128</sup></u> object, e.g. by scripts; nothing in particular happens in such cases, content continues being appended to the nodes as described in the next section.

## 13.2.6.4.3 The "before head" insertion mode Sp13

When the user agent is to apply the rules for the "before head<sup>p1308</sup>" insertion mode<sup>p1266</sup>, the user agent must handle the token as follows:

# → A character token that is one of U+0009 CHARACTER TABULATION, U+000A LINE FEED (LF), U+000C FORM FEED (FF), U+000D CARRIAGE RETURN (CR), or U+0020 SPACE

Ignore the token.

#### → A comment token

Insert a comment<sup>p1305</sup>.

#### → A DOCTYPE token

Parse error<sup>p1254</sup>. Ignore the token.

# → A start tag whose tag name is "html"

Process the token using the rules for p1266 the "in body p1313" insertion mode p1266.

## → A start tag whose tag name is "head"

Insert an HTML element<sup>p1302</sup> for the token.

Set the <u>head element pointer  $p^{1270}$ </u> to the newly created <u>head  $p^{170}$ </u> element.

Switch the insertion mode<sup>p1266</sup> to "in head<sup>p1309</sup>".

## $\hookrightarrow$ An end tag whose tag name is one of: "head", "body", "html", "br"

Act as described in the "anything else" entry below.

## → Any other end tag

Parse error<sup>p1254</sup>. Ignore the token.

## → Anything else

Insert an HTML element<sup>p1302</sup> for a "head" start tag token with no attributes.

Set the <u>head element pointer  $p^{1270}$ </u> to the newly created <u>head  $p^{170}$ </u> element.

Switch the insertion mode<sup>p1266</sup> to "in head<sup>p1309</sup>".

Reprocess the current token.

#### 13.2.6.4.4 The "in head" insertion mode $\delta^{p13}$

When the user agent is to apply the rules for the "in head<sup>p1309</sup>" insertion mode<sup>p1266</sup>, the user agent must handle the token as follows:

# → A character token that is one of U+0009 CHARACTER TABULATION, U+000A LINE FEED (LF), U+000C FORM FEED (FF), U+000D CARRIAGE RETURN (CR), or U+0020 SPACE

Insert the character<sup>p1304</sup>.

→ A comment token

Insert a comment<sup>p1305</sup>.

## → A DOCTYPE token

Parse error<sup>p1254</sup>. Ignore the token.

#### → A start tag whose tag name is "html"

Process the token using the rules for  $p^{1266}$  the "in body  $p^{1313}$ " insertion mode  $p^{1266}$ .

## → A start tag whose tag name is one of: "base", "basefont", "bgsound", "link"

Insert an HTML element<sup>p1302</sup> for the token. Immediately pop the <u>current node<sup>p1267</sup></u> off the <u>stack of open elements<sup>p1267</sup></u>.

Acknowledge the token's self-closing flag<sup>p1271</sup>, if it is set.

#### → A start tag whose tag name is "meta"

Insert an HTML element<sup>p1302</sup> for the token. Immediately pop the <u>current node<sup>p1267</sup></u> off the <u>stack of open elements<sup>p1267</sup></u>.

Acknowledge the token's self-closing flag.p1271, if it is set.

If the <u>active speculative HTML parser<sup>p1341</sup></u> is null, then:

- If the element has a <u>charset<sup>p187</sup></u> attribute, and <u>getting an encoding</u> from its value results in an <u>encoding</u>, and the <u>confidence<sup>p1259</sup></u> is currently <u>tentative</u>, then <u>change the encoding</u><sup>p1265</sup> to the resulting encoding.
- 2. Otherwise, if the element has an <u>http-equiv<sup>p192</sup></u> attribute whose value is an <u>ASCII case-insensitive</u> match for the string "Content-Type", and the element has a <u>content<sup>p187</sup></u> attribute, and applying the <u>algorithm for extracting a</u> <u>character encoding from a meta element<sup>p97</sup></u> to that attribute's value returns an <u>encoding</u>, and the <u>confidence<sup>p1259</sup></u> is currently <u>tentative</u>, then <u>change the encoding<sup>p1265</sup></u> to the extracted encoding.

#### Note

The <u>speculative HTML parser<sup>p1341</sup></u> doesn't speculatively apply character encoding declarations in order to reduce implementation complexity.

## → A start tag whose tag name is "title"

Follow the generic RCDATA element parsing algorithm<sup>p1305</sup>.

→ A start tag whose tag name is "noscript", if the scripting flag<sup>p1270</sup> is enabled

# → A start tag whose tag name is one of: "noframes", "style"

Follow the generic raw text element parsing algorithm<sup>p1305</sup>.

→ A start tag whose tag name is "noscript", if the <u>scripting flag<sup>p1270</sup></u> is disabled <u>Insert an HTML element<sup>p1302</sup></u> for the token.

Switch the insertion mode<sup>p1266</sup> to "in head noscript<sup>p1311</sup>".

#### ↔ A start tag whose tag name is "script"

Run these steps:

- 1. Let the adjusted insertion location be the appropriate place for inserting a node p1300.
- 2. <u>Create an element for the token<sup>p1301</sup></u> in the <u>HTML namespace</u>, with the intended parent being the element in which the *adjusted insertion location* finds itself.
- 3. Set the element's parser document<sup>p654</sup> to the Document<sup>p128</sup>, and set the element's force async<sup>p654</sup></sup> to false.</sup></sup>

## Note

This ensures that, if the script is external, any <u>document.write()</u><sup>p1134</sup> calls in the script will execute in-line, instead of blowing the document away, as would happen in most other cases. It also prevents the script from executing until the end tag is seen.

- If the parser was created as part of the <u>HTML fragment parsing algorithm<sup>p1354</sup></u>, then set the <u>script<sup>p648</sup></u> element's <u>already started<sup>p654</sup></u> to true. (<u>fragment case<sup>p1354</sup></u>)
- 5. If the parser was invoked via the <u>document.write()<sup>p1134</sup></u> or <u>document.writeln()<sup>p1135</sup></u> methods, then optionally set the <u>script<sup>p648</sup></u> element's <u>already started<sup>p654</sup></u> to true. (For example, the user agent might use this clause to prevent execution of <u>cross-origin<sup>p890</sup></u> scripts inserted via <u>document.write()<sup>p1134</sup></u> under slow network conditions, or when the page has already taken a long time to load.)
- 6. Insert the newly created element at the *adjusted insertion location*.
- 7. Push the element onto the stack of open elements<sup>p1267</sup> so that it is the new current node<sup>p1267</sup>.
- 8. Switch the tokenizer to the script data state<sup>p1272</sup>.
- 9. Let the original insertion mode<sup>p1266</sup> be the current insertion mode<sup>p1266</sup>.
- 10. Switch the insertion mode<sup>p1266</sup> to "text<sup>p1323</sup>".

#### → An end tag whose tag name is "head"

Pop the <u>current node  $p^{1267}$ </u> (which will be the <u>head  $p^{170}$ </u> element) off the <u>stack of open elements  $p^{1267}$ </u>.

Switch the insertion mode<sup>p1266</sup> to "after head<sup>p1312</sup>".

#### → An end tag whose tag name is one of: "body", "html", "br"

Act as described in the "anything else" entry below.

#### → A start tag whose tag name is "template"

Let *template start tag* be the start tag.

Insert a marker<sup>p1269</sup> at the end of the list of active formatting elements<sup>p1269</sup>.

Set the frameset-ok flag p1271 to "not ok".

Switch the insertion mode<sup>p1266</sup> to "in template<sup>p1333</sup>".

Push "in template  $p^{1333}$ " onto the stack of template insertion modes  $p^{1266}$  so that it is the new current template insertion mode  $p^{1266}$ .

Let the *adjusted insertion location* be the <u>appropriate place for inserting a node<sup>p1300</sup></u>.

Let intended parent be the element in which the adjusted insertion location finds itself.

Let *document* be *intended parent*'s <u>node document</u>.

If any of the following are false:

- template start tag's <u>shadowrootmode<sup>p666</sup></u> is not in the <u>none<sup>p667</sup></u> state;
- Document's allow declarative shadow roots is true; or
- the adjusted current node<sup>p1268</sup> is not the topmost element in the stack of open elements<sup>p1267</sup>,

then insert an HTML element<sup>p1302</sup> for the token.

Otherwise:

- 1. Let declarative shadow host element be adjusted current node<sup>p1268</sup>.
- 2. Let *template* be the result of insert a foreign element<sup>p1302</sup> for *template start tag*, with HTML namespace and true.
- 3. Let *mode* be *template start tag*'s <u>shadowrootmode</u><sup>p666</sup> attribute's value.
- 4. Let *clonable* be true if *template start tag* has a <u>shadowrootclonable</u><sup>p667</sup> attribute; otherwise false.
- 5. Let *serializable* be true if *template start tag* has a <u>shadowrootserializable</u><sup>p667</sup> attribute; otherwise false.
- 6. Let *delegatesFocus* be true if *template start tag* has a <u>shadowrootdelegatesfocus</u><sup>p667</sup> attribute; otherwise false.
- If declarative shadow host element is a shadow host, then insert an element at the adjusted insertion location<sup>p1302</sup> with template.
- 8. Otherwise:
  - Attach a shadow root with declarative shadow host element, mode, clonable, serializable, delegatesFocus, and "named". If an exception is thrown, then catch it, report the exception<sup>p1086</sup>, insert an element at the adjusted insertion location<sup>p1302</sup> with template, and return.
  - 2. Let shadow be declarative shadow host element's shadow root.
  - 3. Set *shadow*'s <u>declarative</u> to true.
  - 4. Set template p666's template contents p667 property to shadow.
  - 5. Set shadow's available to element internals to true.

#### → An end tag whose tag name is "template"

If there is no template<sup>p666</sup> element on the stack of open elements<sup>p1267</sup>, then this is a parse error<sup>p1254</sup>; ignore the token.

Otherwise, run these steps:

- 1. Generate all implied end tags thoroughly<sup>p1306</sup>.
- 2. If the <u>current node<sup>p1267</sup></u> is not a <u>template<sup>p666</sup></u> element, then this is a <u>parse error<sup>p1254</sup></u>.
- 3. Pop elements from the stack of open elements  $p^{1267}$  until a <u>template  $p^{666}$ </u> element has been popped from the stack.
- 4. <u>Clear the list of active formatting elements up to the last marker<sup>p1270</sup></u>.
- 5. Pop the <u>current template insertion mode<sup>p1266</sup></u> off the <u>stack of template insertion modes<sup>p1266</sup></u>.
- 6. <u>Reset the insertion mode appropriately <sup>p1266</sup></u>.

#### → A start tag whose tag name is "head"

## → Any other end tag

Parse error<sup>p1254</sup>. Ignore the token.

#### → Anything else

Pop the current node p1267 (which will be the head p170 element) off the stack of open elements p1267.

Switch the insertion mode<sup>p1266</sup> to "after head<sup>p1312</sup>".

Reprocess the token.

# 13.2.6.4.5 The "in head noscript" insertion mode $\, \S^{\scriptscriptstyle {\text{p13}}}$

When the user agent is to apply the rules for the "in head noscript<sup>p1311</sup>" insertion mode<sup>p1266</sup>, the user agent must handle the token as follows:

## → A DOCTYPE token

Parse error<sup>p1254</sup>. Ignore the token.

# → A start tag whose tag name is "html"

Process the token using the rules for  $p^{1266}$  the "in body  $p^{1313}$ " insertion mode  $p^{1266}$ .

## → An end tag whose tag name is "noscript"

Pop the <u>current node<sup>p1267</sup></u> (which will be a <u>noscript<sup>p664</sup></u> element) from the <u>stack of open elements<sup>p1267</sup></u>; the new <u>current node<sup>p1267</sup></u> will be a <u>head<sup>p170</sup></u> element.

Switch the insertion mode<sup>p1266</sup> to "in head<sup>p1309</sup>".

# → A character token that is one of U+0009 CHARACTER TABULATION, U+000A LINE FEED (LF), U+000C FORM FEED (FF), U+000D CARRIAGE RETURN (CR), or U+0020 SPACE

#### → A comment token

A start tag whose tag name is one of: "basefont", "bgsound", "link", "meta", "noframes", "style" Process the token using the rules for<sup>p1266</sup> the "in head<sup>p1309</sup>" insertion mode<sup>p1266</sup>.

#### → An end tag whose tag name is "br"

Act as described in the "anything else" entry below.

#### → A start tag whose tag name is one of: "head", "noscript"

#### → Any other end tag

Parse error<sup>p1254</sup>. Ignore the token.

#### → Anything else

Parse error<sup>p1254</sup>.

Pop the <u>current node<sup>p1267</sup></u> (which will be a <u>noscript<sup>p664</sup></u> element) from the <u>stack of open elements<sup>p1267</sup></u>; the new <u>current node<sup>p1267</sup></u> will be a <u>head<sup>p170</sup></u> element.

Switch the insertion mode<sup>p1266</sup> to "in head<sup>p1309</sup>".

Reprocess the token.

# 13.2.6.4.6 The "after head" insertion mode $S^{p13}$

When the user agent is to apply the rules for the "after head<sup>p1312</sup>" insertion mode<sup>p1266</sup>, the user agent must handle the token as follows:

# → A character token that is one of U+0009 CHARACTER TABULATION, U+000A LINE FEED (LF), U+000C FORM FEED (FF), U+000D CARRIAGE RETURN (CR), or U+0020 SPACE

Insert the character<sup>p1304</sup>.

## → A comment token

Insert a comment<sup>p1305</sup>.

#### → A DOCTYPE token

Parse error<sup>p1254</sup>. Ignore the token.

#### → A start tag whose tag name is "html"

Process the token using the rules for  $p^{1266}$  the "in body  $p^{1313}$ " insertion mode  $p^{1266}$ .

## → A start tag whose tag name is "body"

Insert an HTML element<sup>p1302</sup> for the token.

Set the <u>frameset-ok flag</u><sup>p1271</sup> to "not ok".

Switch the insertion mode  $p^{1266}$  to "in body  $p^{1313}$ ".

## → A start tag whose tag name is "frameset"

Insert an HTML element<sup>p1302</sup> for the token.

Switch the insertion mode<sup>p1266</sup> to "in frameset<sup>p1335</sup>".

# → A start tag whose tag name is one of: "base", "basefont", "bgsound", "link", "meta", "noframes", "script", "style", "template", "title"

Parse error<sup>p1254</sup>.

Push the node pointed to by the head element pointer<sup>p1270</sup> onto the stack of open elements<sup>p1267</sup>.

Process the token using the rules for<sup>p1266</sup> the "in head<sup>p1309</sup>" insertion mode<sup>p1266</sup>.

Remove the node pointed to by the <u>head element pointer  $p^{1270}$ </u> from the <u>stack of open elements  $p^{1267}$ </u>. (It might not be the <u>current</u> <u>node  $p^{1267}$ </u> at this point.)

## Note

The head element pointer<sup>p1270</sup> cannot be null at this point.

## → An end tag whose tag name is "template"

Process the token using the rules for  $p^{1266}$  the "in head  $p^{1309}$ " insertion mode  $p^{1266}$ .

## → An end tag whose tag name is one of: "body", "html", "br"

Act as described in the "anything else" entry below.

#### → A start tag whose tag name is "head"

#### → Any other end tag

Parse error<sup>p1254</sup>. Ignore the token.

#### → Anything else

Insert an HTML element<sup>p1302</sup> for a "body" start tag token with no attributes.

Switch the insertion mode<sup>p1266</sup> to "in body<sup>p1313</sup>".

Reprocess the current token.

## 13.2.6.4.7 The "in body" insertion mode $S^{p13}$

When the user agent is to apply the rules for the "in body<sup>p1313</sup>" insertion mode<sup>p1266</sup>, the user agent must handle the token as follows:

# $\hookrightarrow$ A character token that is U+0000 NULL

Parse error<sup>p1254</sup>. Ignore the token.

# → A character token that is one of U+0009 CHARACTER TABULATION, U+000A LINE FEED (LF), U+000C FORM FEED (FF), U+000D CARRIAGE RETURN (CR), or U+0020 SPACE

Reconstruct the active formatting elements<sup>p1270</sup>, if any.

Insert the token's character<sup>p1304</sup>.

## → Any other character token

<u>Reconstruct the active formatting elements p1270</u>, if any.

Insert the token's character<sup>p1304</sup>.

Set the frameset-ok flag p1271 to "not ok".

#### → A comment token

Insert a comment<sup>p1305</sup>.

#### → A DOCTYPE token

Parse error<sup>p1254</sup>. Ignore the token.

#### → A start tag whose tag name is "html"

Parse error<sup>p1254</sup>.

If there is a <u>template<sup>p666</sup></u> element on the <u>stack of open elements<sup>p1267</sup></u>, then ignore the token.

Otherwise, for each attribute on the token, check to see if the attribute is already present on the top element of the stack of open elements<sup>p1267</sup>. If it is not, add the attribute and its corresponding value to that element.

# → A start tag whose tag name is one of: "base", "basefont", "bgsound", "link", "meta", "noframes", "script", "style", "template", "title"

#### → An end tag whose tag name is "template"

Process the token using the rules for  $p_{1266}^{p_{1266}}$  the "in head  $p_{1309}$ " insertion mode  $p_{1266}^{p_{1266}}$ .

#### → A start tag whose tag name is "body"

Parse error<sup>p1254</sup>.

If the stack of open elements<sup>p1267</sup> has only one node on it, if the second element on the stack of open elements<sup>p1267</sup> is not a body<sup>p202</sup> element, or if there is a template<sup>p666</sup> element on the stack of open elements<sup>p1267</sup>, then ignore the token. (fragment case<sup>p1354</sup> or there is a template<sup>p666</sup> element on the stack)

Otherwise, set the <u>frameset-ok flag</u><sup>p1271</sup> to "not ok"; then, for each attribute on the token, check to see if the attribute is already present on the <u>body</u><sup>p202</sup> element (the second element) on the <u>stack of open elements</u><sup>p1267</sup>, and if it is not, add the attribute and its corresponding value to that element.

#### → A start tag whose tag name is "frameset"

Parse error<sup>p1254</sup>.

If the stack of open elements<sup>p1267</sup> has only one node on it, or if the second element on the stack of open elements<sup>p1267</sup> is not a body.<sup>p202</sup> element, then ignore the token. (fragment case<sup>p1354</sup> or there is a template<sup>p666</sup> element on the stack)

If the <u>frameset-ok flag p1271</u> is set to "not ok", ignore the token.

Otherwise, run the following steps:

- 1. Remove the second element on the stack of open elements<sup>p1267</sup> from its parent node, if it has one.
- Pop all the nodes from the bottom of the stack of open elements<sup>p1267</sup>, from the current node<sup>p1267</sup> up to, but not including, the root html<sup>p169</sup> element.
- 3. Insert an HTML element<sup>p1302</sup> for the token.
- 4. Switch the insertion mode<sup>p1266</sup> to "in frameset<sup>p1335</sup>".

#### → An end-of-file token

If the stack of template insertion modes  $p^{1266}$  is not empty, then process the token using the rules for  $p^{1266}$  the "in template  $p^{1333}$ " insertion mode  $p^{1266}$ .

Otherwise, follow these steps:

- 1. If there is a node in the stack of open elements<sup>p1267</sup> that is not either a  $dd^{p245}$  element, a  $dt^{p244}$  element, an  $li^{p238}$  element, an  $optgroup^{p571}$  element, an  $optgroup^{p572}$  element, a  $p^{p226}$  element, an  $rb^{p1407}$  element, an  $rp^{p274}$  element, an  $rt^{p273}$  element, an  $rtc^{p1407}$  element, a  $tbody^{p485}$  element, a  $td^{p499}$  element, a  $tfoot^{p487}$  element, a  $th^{p491}$  element, a  $th^{p491}$  element, a  $th^{p492}$  element, a  $tfoot^{p487}$  element, a  $th^{p491}$  element, a  $th^{p491}$  element, a  $th^{p492}$  element, a th
- 2. Stop parsing<sup>p1339</sup>.

## → An end tag whose tag name is "body"

If the stack of open elements<sup>p1267</sup> does not have a body element in scope<sup>p1268</sup>, this is a parse error<sup>p1254</sup>; ignore the token.

Otherwise, if there is a node in the stack of open elements<sup>p1267</sup> that is not either a  $dd^{p245}$  element, a  $dt^{p244}$  element, an  $li^{p238}$  element, an  $optgroup^{p571}$  element, an  $optgroup^{p572}$  element, a  $p^{p226}$  element, an  $rb^{p1407}$  element, an  $rp^{p274}$  element, an  $rt^{p273}$  element, an  $rtc^{p1407}$  element, a  $tbody^{p485}$  element, a  $td^{p490}$  element, a  $tfoot^{p487}$  element, a  $thead^{p486}$  element, a  $td^{p490}$  element, a  $tfoot^{p487}$  element, a  $thead^{p486}$  element, a  $td^{p490}$  element, a  $tfoot^{p487}$  element, a  $thead^{p486}$  element, a  $td^{p490}$  element, a  $tfoot^{p487}$  element, a  $thead^{p486}$  element, a  $td^{p490}$  element, a  $tfoot^{p487}$  element, a  $thead^{p486}$  element, a  $td^{p490}$  element, a  $tfoot^{p487}$  element, a  $thead^{p486}$  element, a  $td^{p490}$  element, a  $tfoot^{p487}$  element, a  $thead^{p486}$  element, a  $td^{p490}$  element, a  $tfoot^{p487}$  element, a  $thead^{p486}$  element, a  $td^{p490}$  element, a  $tfoot^{p487}$  element, a  $thead^{p486}$  element, a  $td^{p490}$  element, a  $tfoot^{p487}$  element, a  $thead^{p486}$  element, a  $td^{p490}$  element, a  $tfoot^{p487}$  element, a  $thead^{p486}$  element, a  $td^{p490}$  element, a  $tfoot^{p487}$  element, a  $thead^{p486}$  element, a  $td^{p490}$  element, a  $tfoot^{p487}$  element, a  $thead^{p486}$  element, a  $td^{p490}$  element, a  $tfoot^{p487}$  element, a tfoot

a  $tr^{p488}$  element, the body p202 element, or the  $html^{p169}$  element, then this is a parse error p1254.

Switch the insertion mode<sup>p1266</sup> to "after body<sup>p1334</sup>".

# → An end tag whose tag name is "html"

If the stack of open elements<sup>p1267</sup> does not have a body element in scope<sup>p1268</sup>, this is a parse error<sup>p1254</sup>; ignore the token.

Otherwise, if there is a node in the stack of open elements<sup>p1267</sup> that is not either a  $dd^{p245}$  element, a  $dt^{p244}$  element, an  $li^{p238}$  element, an  $optgroup^{p571}$  element, an  $optgroup^{p571}$  element, an  $optgroup^{p572}$  element, a  $p^{p226}$  element, an  $rb^{p1407}$  element, an  $rp^{p274}$  element, an  $rt^{p273}$  element, an  $rtc^{p1407}$  element, a  $tbody^{p485}$  element, a  $td^{p490}$  element, a  $tfoot^{p487}$  element, a  $thead^{p486}$  element, a  $tr^{p488}$  element, the  $body^{p202}$  element, or the  $html^{p169}$  element, then this is a parse error  $p^{1254}$ .

Switch the insertion mode  $p^{1266}$  to "after body"<sup>1334</sup>".

Reprocess the token.

→ A start tag whose tag name is one of: "address", "article", "aside", "blockquote", "center", "details", "dialog", "dir", "div", "dl", "fieldset", "figcaption", "figure", "footer", "header", "hgroup", "main", "menu", "nav", "ol", "p", "search", "section", "summary", "ul"

If the stack of open elements  $^{p1267}$  has a p element in button scope  $^{p1269}$ , then close a p element  $^{p1322}$ .

Insert an HTML element<sup>p1302</sup> for the token.

## ↔ A start tag whose tag name is one of: "h1", "h2", "h3", "h4", "h5", "h6"

If the stack of open elements  $^{p1267}$  has a p element in button scope  $^{p1269}$ , then close a p element  $^{p1322}$ .

If the <u>current node<sup>p1267</sup></u> is an <u>HTML element<sup>p45</sup></u> whose tag name is one of "h1", "h2", "h3", "h4", "h5", or "h6", then this is a <u>parse</u> error<sup>p1254</sup>; pop the <u>current node<sup>p1267</sup></u> off the <u>stack of open elements<sup>p1267</sup></u>.

Insert an HTML element<sup>p1302</sup> for the token.

#### → A start tag whose tag name is one of: "pre", "listing"

If the stack of open elements  $p^{1267}$  has a p element in button scope  $p^{1269}$ , then close a p element  $p^{1322}$ .

Insert an HTML element<sup>p1302</sup> for the token.

If the <u>next token<sup>p1299</sup></u> is a U+000A LINE FEED (LF) character token, then ignore that token and move on to the next one. (Newlines at the start of <u>pre<sup>p230</sup></u> blocks are ignored as an authoring convenience.)

Set the <u>frameset-ok flag</u><sup>p1271</sup> to "not ok".

#### → A start tag whose tag name is "form"

If the <u>form element pointer  $p^{1270}$ </u> is not null, and there is no <u>template  $p^{666}$ </u> element on the <u>stack of open elements  $p^{1267}$ </u>, then this is a <u>parse error  $p^{1254}$ </u>; ignore the token.

Otherwise:

If the stack of open elements  $p^{1267}$  has a p element in button scope  $p^{1269}$ , then close a p element  $p^{1322}$ .

Insert an HTML element  $p^{1302}$  for the token, and, if there is no template  $p^{666}$  element on the stack of open elements  $p^{1267}$ , set the form element pointer  $p^{1270}$  to point to the element created.

#### → A start tag whose tag name is "li"

Run these steps:

- 1. Set the <u>frameset-ok flag p1271</u> to "not ok".
- 2. Initialize node to be the current node p1267 (the bottommost node of the stack).
- 3. Loop: If node is an li<sup>p238</sup> element, then run these substeps:
  - 1. <u>Generate implied end tags p1306</u>, except for lip238 elements.
  - 2. If the current node  $p^{1267}$  is not an  $lip^{238}$  element, then this is a parse error  $p^{1254}$ .

- 3. Pop elements from the stack of open elements<sup>p1267</sup> until an  $\lim_{n \to \infty} 2^{238}$  element has been popped from the stack.
- 4. Jump to the step labeled *done* below.
- If node is in the special<sup>p1268</sup> category, but is not an address<sup>p219</sup>, div<sup>p253</sup>, or p<sup>p226</sup> element, then jump to the step labeled *done* below.
- 5. Otherwise, set *node* to the previous entry in the <u>stack of open elements<sup>p1267</sup></u> and return to the step labeled *loop*.
- 6. Done: If the stack of open elements<sup>p1267</sup> has a p element in button scope<sup>p1269</sup>, then close a p element<sup>p1322</sup>.
- 7. Finally, insert an HTML element<sup>p1302</sup> for the token.

## → A start tag whose tag name is one of: "dd", "dt"

Run these steps:

- 1. Set the <u>frameset-ok flag p1271</u> to "not ok".
- 2. Initialize node to be the current node p1267 (the bottommost node of the stack).
- 3. Loop: If node is a  $dd^{p245}$  element, then run these substeps:
  - 1. Generate implied end tags  $p_{1306}$ , except for  $dd_{p_{245}}$  elements.
  - 2. If the <u>current node<sup>p1267</sup></u> is not a  $dd^{p245}$  element, then this is a <u>parse error<sup>p1254</sup></u>.
  - 3. Pop elements from the stack of open elements<sup>p1267</sup></sup> until a dd<sup><math>p245</sup> element has been popped from the stack.</sup>
  - 4. Jump to the step labeled *done* below.
- 4. If *node* is a  $dt^{p244}$  element, then run these substeps:
  - 1. Generate implied end tags  $p^{1306}$ , except for  $dt^{p244}$  elements.
  - 2. If the <u>current node place</u> is not a  $dt^{p244}$  element, then this is a <u>parse error place</u>.
  - 3. Pop elements from the stack of open elements  $p^{1267}$  until a  $dt^{p244}$  element has been popped from the stack.
  - 4. Jump to the step labeled *done* below.
- If node is in the special<sup>p1268</sup> category, but is not an <u>address<sup>p219</sup></u>, <u>div<sup>p253</sup></u>, or <u>p<sup>p226</sup></u> element, then jump to the step labeled *done* below.
- 6. Otherwise, set *node* to the previous entry in the <u>stack of open elements<sup>p1267</sup></u> and return to the step labeled *loop*.
- 7. Done: If the stack of open elements place has a p element in button scope place, then close a p element place.
- 8. Finally, insert an HTML element<sup>p1302</sup> for the token.

# → A start tag whose tag name is "plaintext"

If the stack of open elements  $p^{1267}$  has a p element in button scope  $p^{1269}$ , then close a p element  $p^{1322}$ .

Insert an HTML element<sup>p1302</sup> for the token.

Switch the tokenizer to the PLAINTEXT state<sup>p1273</sup>.

# Note

Once a start tag with the tag name "plaintext" has been seen, that will be the last token ever seen other than character tokens (and the end-of-file token), because there is no way to switch out of the <u>PLAINTEXT state</u><sup>p1273</sup>.

# → A start tag whose tag name is "button"

- 1. If the stack of open elements<sup>p1267</sup> has a button element in scope<sup>p1268</sup>, then run these substeps:
  - 1. Parse error<sup>p1254</sup>.
  - 2. <u>Generate implied end tags<sup>p1306</sup></u>.
  - Pop elements from the <u>stack of open elements p1267</u> until a <u>button p561</u> element has been popped from the stack.

- 2. <u>Reconstruct the active formatting elements<sup>p1270</sup></u>, if any.
- 3. Insert an HTML element  $p_{1302}$  for the token.
- 4. Set the <u>frameset-ok flag</u><sup>p1271</sup> to "not ok".

An end tag whose tag name is one of: "address", "article", "aside", "blockquote", "button", "center", "details", "dialog", "dir", "div", "dl", "fieldset", "figcaption", "figure", "footer", "header", "hgroup", "listing", "main", "menu", "nav", "ol", "pre", "search", "section", "summary", "ul"

If the stack of open elements<sup>p1267</sup> does not have an element in scope<sup>p1268</sup> that is an <u>HTML element<sup>p45</sup></u> with the same tag name as that of the token, then this is a <u>parse error<sup>p1254</sup></u>; ignore the token.

Otherwise, run these steps:

- 1. <u>Generate implied end tags<sup>p1306</sup></u>.
- If the <u>current node<sup>p1267</sup></u> is not an <u>HTML element<sup>p45</sup></u> with the same tag name as that of the token, then this is a <u>parse</u> error<sup>p1254</sup>.
- Pop elements from the stack of open elements<sup>p1267</sup> until an <u>HTML element<sup>p45</sup></u> with the same tag name as the token has been popped from the stack.

#### → An end tag whose tag name is "form"

If there is no template<sup>p666</sup> element on the stack of open elements<sup>p1267</sup>, then run these substeps:

- 1. Let node be the element that the <u>form element pointer<sup>p1270</sup></u> is set to, or null if it is not set to an element.
- 2. Set the <u>form element pointer  $p^{1270}$ </u> to null.
- If node is null or if the stack of open elements<sup>p1267</sup> does not have node in scope<sup>p1268</sup>, then this is a parse error<sup>p1254</sup>; return and ignore the token.
- 4. Generate implied end tags<sup>p1306</sup>.
- 5. If the <u>current node<sup>p1267</sup></u> is not *node*, then this is a <u>parse error<sup>p1254</sup></u>.
- 6. Remove *node* from the <u>stack of open elements</u><sup>p1267</sup>.

If there is a template<sup>p666</sup> element on the stack of open elements<sup>p1267</sup>, then run these substeps instead:

- If the stack of open elements<sup>p1267</sup> does not have a form element in scope<sup>p1268</sup>, then this is a parse error<sup>p1254</sup>; return and ignore the token.
- 2. Generate implied end tags<sup>p1306</sup>.
- 3. If the <u>current node<sup>p1267</sup></u> is not a <u>form<sup>p510</sup></u> element, then this is a <u>parse error<sup>p1254</sup></u>.
- 4. Pop elements from the stack of open elements<sup>p1267</sup> until a <u>form<sup>p510</sup></u> element has been popped from the stack.

#### → An end tag whose tag name is "p"

If the stack of open elements<sup>p1267</sup> does not have a p element in button scope<sup>p1269</sup>, then this is a parse error<sup>p1254</sup>; insert an HTML element<sup>p1302</sup> for a "p" start tag token with no attributes.

Close a p element<sup>p1322</sup>.

#### → An end tag whose tag name is "li"

If the stack of open elements<sup>p1267</sup> does not have an li element in list item scope<sup>p1269</sup>, then this is a parse error<sup>p1254</sup>; ignore the token.

Otherwise, run these steps:

- 1. <u>Generate implied end tags <sup>p1306</sup></u>, except for <u>li<sup>p238</sup></u> elements.
- 2. If the <u>current node<sup>p1267</sup></u> is not an <u>li<sup>p238</sup></u> element, then this is a <u>parse error<sup>p1254</sup></u>.
- 3. Pop elements from the stack of open elements<sup> $p1267</sup></sup> until an <math>li^{p238}$  element has been popped from the stack.</sup>

#### ↔ An end tag whose tag name is one of: "dd", "dt"

If the stack of open elements<sup>p1267</sup> does not have an element in scope<sup>p1268</sup> that is an HTML element<sup>p45</sup> with the same tag name as that of the token, then this is a parse error<sup>p1254</sup>; ignore the token.

Otherwise, run these steps:

- 1. Generate implied end tags<sup>p1306</sup>, except for <u>HTML elements<sup>p45</sup></u> with the same tag name as the token.
- If the <u>current node<sup>p1267</sup></u> is not an <u>HTML element<sup>p45</sup></u> with the same tag name as that of the token, then this is a <u>parse</u> error<sup>p1254</sup>.
- 3. Pop elements from the <u>stack of open elements<sup>p1267</sup></u> until an <u>HTML element<sup>p45</sup></u> with the same tag name as the token has been popped from the stack.

## ↔ An end tag whose tag name is one of: "h1", "h2", "h3", "h4", "h5", "h6"

If the stack of open elements<sup>p1267</sup> does not have an element in scope <sup>p1268</sup> that is an HTML element<sup>p45</sup> and whose tag name is one of "h1", "h2", "h3", "h4", "h5", or "h6", then this is a parse error<sup>p1254</sup>; ignore the token.

Otherwise, run these steps:

- 1. Generate implied end tags<sup>p1306</sup>.
- If the <u>current node<sup>p1267</sup></u> is not an <u>HTML element<sup>p45</sup></u> with the same tag name as that of the token, then this is a <u>parse</u> <u>error<sup>p1254</sup></u>.
- Pop elements from the stack of open elements<sup>p1267</sup> until an <u>HTML element<sup>p45</sup></u> whose tag name is one of "h1", "h2", "h3", "h4", "h5", or "h6" has been popped from the stack.

#### → An end tag whose tag name is "sarcasm"

Take a deep breath, then act as described in the "any other end tag" entry below.

#### → A start tag whose tag name is "a"

If the list of active formatting elements<sup>p1269</sup> contains an  $a^{p254}$  element between the end of the list and the last marker<sup>p1269</sup> on the list (or the start of the list if there is no marker<sup>p1269</sup> on the list), then this is a parse error<sup>p1254</sup>; run the adoption agency algorithm<sup>p1322</sup> for the token, then remove that element from the list of active formatting elements<sup>p1269</sup> and the stack of open elements<sup>p1267</sup> if the adoption agency algorithm<sup>p1322</sup> didn't already remove it (it might not have if the element is not in table scope<sup>p1269</sup>).

# Example

In the non-conforming stream <a href="a">a<a href="b">bx, the first  $a^{p254}$  element would be closed upon seeing the second one, and the "x" character would be inside a link to "b", not to "a". This is despite the fact that the outer  $a^{p254}$  element is not in table scope (meaning that a regular </a> end tag at the start of the table wouldn't close the outer  $a^{p254}$  element). The result is that the two  $a^{p254}$  elements are indirectly nested inside each other — non-conforming markup will often result in non-conforming DOMs when parsed.

Reconstruct the active formatting elements<sup>p1270</sup>, if any.

Insert an HTML element<sup>p1302</sup> for the token. Push onto the list of active formatting elements<sup>p1269</sup> that element.

→ A start tag whose tag name is one of: "b", "big", "code", "em", "font", "i", "s", "small", "strike", "strong", "tt", "u" <u>Reconstruct the active formatting elements<sup>p1270</sup></u>, if any.

Insert an HTML element<sup>p1302</sup> for the token. Push onto the list of active formatting elements<sup>p1269</sup> that element.

#### → A start tag whose tag name is "nobr"

Reconstruct the active formatting elements<sup>p1270</sup>, if any.

If the stack of open elements  $p^{1267}$  has a nobr element in scope  $p^{1268}$ , then this is a parse error  $p^{1254}$ ; run the adoption agency algorithm  $p^{1322}$  for the token, then once again reconstruct the active formatting elements  $p^{1270}$ , if any.

Insert an HTML element<sup>p1302</sup> for the token. Push onto the list of active formatting elements<sup>p1269</sup> that element.

↔ An end tag whose tag name is one of: "a", "b", "big", "code", "em", "font", "i", "nobr", "s", "small", "strike", "strong",

#### "tt", "u"

Run the adoption agency algorithm<sup>p1322</sup> for the token.

#### ↔ A start tag whose tag name is one of: "applet", "marquee", "object"

Reconstruct the active formatting elements<sup>p1270</sup>, if any.

Insert an HTML element<sup>p1302</sup> for the token.

Insert a marker<sup>p1269</sup> at the end of the list of active formatting elements<sup>p1269</sup>.

Set the frameset-ok flag p1271 to "not ok".

# ↔ An end tag token whose tag name is one of: "applet", "marquee", "object"

If the stack of open elements<sup>p1267</sup> does not have an element in scope<sup>p1268</sup> that is an HTML element<sup>p45</sup> with the same tag name as that of the token, then this is a parse error<sup>p1254</sup>; ignore the token.

Otherwise, run these steps:

- 1. <u>Generate implied end tags<sup>p1306</sup></u>.
- If the <u>current node<sup>p1267</sup></u> is not an <u>HTML element<sup>p45</sup></u> with the same tag name as that of the token, then this is a <u>parse</u> error<sup>p1254</sup>.
- 3. Pop elements from the <u>stack of open elements<sup>p1267</sup></u> until an <u>HTML element<sup>p45</sup></u> with the same tag name as the token has been popped from the stack.
- 4. <u>Clear the list of active formatting elements up to the last marker plane</u>.

#### → A start tag whose tag name is "table"

If the <u>Document<sup>p128</sup></u> is not set to <u>quirks mode</u>, and the <u>stack of open elements<sup>p1267</sup></u> has a <u>p</u> element in button scope<sup>p1269</sup>, then close a <u>p</u> element<sup>p1322</sup>.

Insert an HTML element<sup>p1302</sup> for the token.

Set the frameset-ok flag p1271 to "not ok".

Switch the insertion mode<sup>p1266</sup> to "in table<sup>p1325</sup>".

#### → An end tag whose tag name is "br"

Parse error<sup>p1254</sup>. Drop the attributes from the token, and act as described in the next entry; i.e. act as if this was a "br" start tag token with no attributes, rather than the end tag token that it actually is.

#### → A start tag whose tag name is one of: "area", "br", "embed", "img", "keygen", "wbr"

Reconstruct the active formatting elements<sup>p1270</sup>, if any.

Insert an HTML element<sup>p1302</sup> for the token. Immediately pop the current node<sup>p1267</sup> off the stack of open elements<sup>p1267</sup>.

Acknowledge the token's self-closing flag<sup>p1271</sup>, if it is set.

Set the frameset-ok flag<sup>p1271</sup> to "not ok".

#### → A start tag whose tag name is "input"

Reconstruct the active formatting elements<sup>p1270</sup>, if any.

Insert an HTML element<sup>p1302</sup> for the token. Immediately pop the <u>current node<sup>p1267</sup></u> off the <u>stack of open elements<sup>p1267</sup></u>.

Acknowledge the token's self-closing flag.p1271, if it is set.

If the token does not have an attribute with the name "type", or if it does, but that attribute's value is not an <u>ASCII case-insensitive</u> match for the string "hidden", then: set the <u>frameset-ok flag<sup>p1271</sup></u> to "not ok".

#### ↔ A start tag whose tag name is one of: "param", "source", "track"

Insert an HTML element<sup>p1302</sup> for the token. Immediately pop the current node<sup>p1267</sup> off the stack of open elements<sup>p1267</sup>.

Acknowledge the token's self-closing flag<sup>p1271</sup>, if it is set.

#### → A start tag whose tag name is "hr"

If the stack of open elements  $^{p1267}$  has a p element in button scope  $^{p1269}$ , then close a p element  $^{p1322}$ .

Insert an HTML element<sup>p1302</sup> for the token. Immediately pop the <u>current node<sup>p1267</sup></u> off the <u>stack of open elements<sup>p1267</sup></u>.

Acknowledge the token's *self-closing flag*<sup>p1271</sup>, if it is set.

Set the frameset-ok flag<sup>p1271</sup> to "not ok".

#### → A start tag whose tag name is "image"

Parse error<sup>p1254</sup>. Change the token's tag name to "img" and reprocess it. (Don't ask.)

# → A start tag whose tag name is "textarea"

Run these steps:

- 1. Insert an HTML element<sup>p1302</sup> for the token.
- If the <u>next token<sup>p1299</sup></u> is a U+000A LINE FEED (LF) character token, then ignore that token and move on to the next one. (Newlines at the start of <u>textarea<sup>p575</sup></u> elements are ignored as an authoring convenience.)
- 3. Switch the tokenizer to the <u>RCDATA state<sup>p1272</sup></u>.
- 4. Let the <u>original insertion mode<sup>p1266</sup></u> be the current <u>insertion mode<sup>p1266</sup></u>.
- 5. Set the <u>frameset-ok flag p1271</u> to "not ok".
- 6. Switch the insertion mode<sup>p1266</sup> to "text<sup>p1323</sup>".

# → A start tag whose tag name is "xmp"

If the stack of open elements<sup>p1267</sup> has a p element in button scope<sup>p1269</sup>, then close a p element<sup>p1322</sup>.

Reconstruct the active formatting elements<sup>p1270</sup>, if any.

Set the <u>frameset-ok flag</u><sup>p1271</sup> to "not ok".

Follow the generic raw text element parsing algorithm<sup>p1305</sup>.

## → A start tag whose tag name is "iframe"

Set the <u>frameset-ok flag</u><sup>p1271</sup> to "not ok".

Follow the generic raw text element parsing algorithm<sup>p1305</sup>.

## → A start tag whose tag name is "noembed"

→ A start tag whose tag name is "noscript", if the <u>scripting flag</u><sup>p1270</sup> is enabled Follow the generic raw text element parsing algorithm<sup>p1305</sup>.

## → A start tag whose tag name is "select"

Reconstruct the active formatting elements<sup>p1270</sup>, if any.

Insert an HTML element<sup>p1302</sup> for the token.

Set the frameset-ok flag<sup>p1271</sup> to "not ok".

If the insertion mode  $p^{1266}$  is one of "in table  $p^{1325}$ ", "in caption  $p^{1327}$ ", "in table body  $p^{1328}$ ", "in row  $p^{1329}$ ", or "in cell  $p^{1330}$ ", then switch the insertion mode  $p^{1266}$  to "in select in table  $p^{1333}$ ". Otherwise, switch the insertion mode  $p^{1266}$  to "in select  $p^{1331}$ ".

#### → A start tag whose tag name is one of: "optgroup", "option"

If the <u>current node<sup>p1267</sup></u> is an <u>option<sup>p572</sup></u> element, then pop the <u>current node<sup>p1267</sup></u> off the <u>stack of open elements<sup>p1267</sup></u>.

Reconstruct the active formatting elements<sup>p1270</sup>, if any.

Insert an HTML element<sup>p1302</sup> for the token.

# → A start tag whose tag name is one of: "rb", "rtc"

If the stack of open elements<sup>p1267</sup> has a ruby element in scope<sup>p1268</sup>, then generate implied end tags<sup>p1306</sup>. If the current node<sup>p1267</sup>

is not now a <u>ruby <sup>p267</sup></u> element, this is a <u>parse error <sup>p1254</sup></u>.

Insert an HTML element<sup>p1302</sup> for the token.

## → A start tag whose tag name is one of: "rp", "rt"

If the stack of open elements  $p^{1267}$  has a ruby element in scope  $p^{1268}$ , then generate implied end tags  $p^{1306}$ , except for  $rtc^{p1407}$  elements. If the current node  $p^{1267}$  is not now a  $rtc^{p1407}$  element or a  $ruby p^{267}$  element, this is a parse error  $p^{1254}$ .

Insert an HTML element<sup>p1302</sup> for the token.

## → A start tag whose tag name is "math"

Reconstruct the active formatting elements<sup>p1270</sup>, if any.

Adjust MathML attributes p1303 for the token. (This fixes the case of MathML attributes that are not all lowercase.)

Adjust foreign attributes<sup>p1304</sup> for the token. (This fixes the use of namespaced attributes, in particular XLink.)

Insert a foreign element<sup>p1302</sup> for the token, with <u>MathML namespace</u> and false.

If the token has its <u>self-closing flag</u><sup>p1271</sup> set, pop the <u>current node</u><sup>p1267</sup> off the <u>stack of open elements</u><sup>p1267</sup> and <u>acknowledge the</u> token's <u>self-closing flag</u><sup>p1271</sup>.

## → A start tag whose tag name is "svg"

Reconstruct the active formatting elements<sup>p1270</sup>, if any.

Adjust SVG attributes p1303 for the token. (This fixes the case of SVG attributes that are not all lowercase.)

Adjust foreign attributes<sup>p1304</sup> for the token. (This fixes the use of namespaced attributes, in particular XLink in SVG.)

Insert a foreign element  $p^{1302}$  for the token, with <u>SVG namespace</u> and false.

If the token has its <u>self-closing flag</u><sup>p1271</sup> set, pop the <u>current node</u><sup>p1267</sup> off the <u>stack of open elements</u><sup><math>p1267</sup> and <u>acknowledge the</u> token's <u>self-closing flag</u><sup><math>p1271</sup>.</sup></sup>

→ A start tag whose tag name is one of: "caption", "col", "colgroup", "frame", "head", "tbody", "td", "tfoot", "th", "thead", "tr"

Parse error<sup>p1254</sup>. Ignore the token.

## → Any other start tag

Reconstruct the active formatting elements<sup>p1270</sup>, if any.

Insert an HTML element<sup>p1302</sup> for the token.

#### Note

This element will be an <u>ordinary<sup>p1268</sup></u> element. With one exception: if the <u>scripting flag<sup>p1270</sup></u> is disabled, it can also be a <u>noscript<sup>p664</sup></u> element.

## → Any other end tag

Run these steps:

- 1. Initialize *node* to be the current node  $p^{1267}$  (the bottommost node of the stack).
- 2. Loop: If node is an HTML element  $p^{45}$  with the same tag name as the token, then:
  - 1. <u>Generate implied end tags<sup>p1306</sup></u>, except for <u>HTML elements<sup><math>p45</sup></u> with the same tag name as the token.</u></sup></u></sup>
  - 2. If node is not the <u>current node<sup>p1267</sup></u>, then this is a <u>parse error<sup>p1254</sup></u>.
  - 3. Pop all the nodes from the <u>current node<sup>p1267</sup></u> up to *node*, including *node*, then stop these steps.
- 3. Otherwise, if *node* is in the <u>special <sup>p1268</sup></u> category, then this is a <u>parse error <sup>p1254</sup></u>; ignore the token, and return.
- 4. Set node to the previous entry in the stack of open elements<sup>p1267</sup>.
- 5. Return to the step labeled loop.

When the steps above say the user agent is to **close a p element**, it means that the user agent must run the following steps:

- 1. Generate implied end tags<sup>p1306</sup>, except for  $p^{p226}$  elements.
- 2. If the <u>current node  $p^{1267}$  is not a  $p^{p226}$  element, then this is a <u>parse error  $p^{1254}$ </u>.</u>
- 3. Pop elements from the stack of open elements<sup>p1267</sup> until a  $p^{p226}$  element has been popped from the stack.

The **adoption agency algorithm**, which takes as its only argument a token *token* for which the algorithm is being run, consists of the following steps:

- 1. Let *subject* be *token*'s tag name.
- If the <u>current node<sup>p1267</sup></u> is an <u>HTML element<sup>p45</sup></u> whose tag name is *subject*, and the <u>current node<sup>p1267</sup></u> is not in the <u>list of active</u> formatting elements<sup>p1269</sup>, then pop the <u>current node<sup>p1267</sup></u> off the <u>stack of open elements<sup>p1267</sup></u> and return.
- 3. Let outerLoopCounter be 0.
- 4. While true:
  - 1. If *outerLoopCounter* is greater than or equal to 8, then return.
  - 2. Increment *outerLoopCounter* by 1.
  - 3. Let *formattingElement* be the last element in the <u>list of active formatting elements</u> <sup>p1269</sup> that:
    - is between the end of the list and the last marker<sup>p1269</sup> in the list, if any, or the start of the list otherwise, and
    - has the tag name *subject*.

If there is no such element, then return and instead act as described in the "any other end tag" entry above.

- 4. If *formattingElement* is not in the <u>stack of open elements <sup>p1267</sup></u>, then this is a <u>parse error <sup>p1254</sup></u>; remove the element from the list, and return.
- If *formattingElement* is in the <u>stack of open elements<sup>p1267</sup></u>, but the element is not <u>in scope<sup>p1268</sup></u>, then this is a <u>parse</u> <u>error<sup>p1254</sup></u>; return.
- 6. If formattingElement is not the <u>current node<sup>p1267</sup></u>, this is a <u>parse error<sup>p1254</sup></u>. (But do not return.)
- Let *furthestBlock* be the topmost node in the <u>stack of open elements<sup>p1267</sup></u> that is lower in the stack than *formattingElement*, and is an element in the <u>special<sup>p1268</sup></u> category. There might not be one.
- If there is no *furthestBlock*, then the UA must first pop all the nodes from the bottom of the <u>stack of open</u> elements<sup>p1267</sup>, from the <u>current node<sup>p1267</sup></u> up to and including *formattingElement*, then remove *formattingElement* from the <u>list of active formatting elements<sup>p1269</sup></u>, and finally return.
- 9. Let commonAncestor be the element immediately above formattingElement in the stack of open elements<sup>p1267</sup>.
- Let a bookmark note the position of *formattingElement* in the <u>list of active formatting elements</u> relative to the elements on either side of it in the list.
- 11. Let node and lastNode be furthestBlock.
- 12. Let *innerLoopCounter* be 0.
- 13. While true:
  - 1. Increment innerLoopCounter by 1.
  - Let node be the element immediately above node in the stack of open elements<sup>p1267</sup>, or if node is no longer in the stack of open elements<sup>p1267</sup> (e.g. because it got removed by this algorithm), the element that was immediately above node in the stack of open elements<sup>p1267</sup> before node was removed.
  - 3. If node is formattingElement, then break.
  - 4. If *innerLoopCounter* is greater than 3 and *node* is in the <u>list of active formatting elements<sup>p1269</sup></u>, then remove *node* from the <u>list of active formatting elements<sup>p1269</sup></u>.
  - 5. If *node* is not in the list of active formatting elements<sup>p1269</sup>, then remove *node* from the stack of open

elements<sup>p1267</sup> and continue.

- 6. <u>Create an element for the token<sup>p1301</sup></u> for which the element *node* was created, in the <u>HTML namespace</u>, with *commonAncestor* as the intended parent; replace the entry for *node* in the <u>list of active formatting</u> elements<sup>p1269</sup> with an entry for the new element, replace the entry for *node* in the <u>stack of open</u> elements<sup>p1267</sup> with an entry for the new element, and let *node* be the new element.
- If *last node* is *furthestBlock*, then move the aforementioned bookmark to be immediately after the new *node* in the <u>list of active formatting elements</u><sup>p1269</sup>.
- 8. Append lastNode to node.
- 9. Set lastNode to node.
- 14. Insert whatever *lastNode* ended up being in the previous step at the <u>appropriate place for inserting a node<sup>p1300</sup></u>, but using *commonAncestor* as the *override target*.
- 15. <u>Create an element for the token<sup>p1301</sup></u> for which *formattingElement* was created, in the <u>HTML namespace</u>, with *furthestBlock* as the intended parent.
- 16. Take all of the child nodes of *furthestBlock* and append them to the element created in the last step.
- 17. Append that new element to *furthestBlock*.
- Remove *formattingElement* from the list of active formatting elements<sup>p1269</sup>, and insert the new element into the list of active formatting elements<sup>p1269</sup> at the position of the aforementioned bookmark.
- Remove *formattingElement* from the <u>stack of open elements<sup>p1267</sup></u>, and insert the new element into the <u>stack of open elements<sup>p1267</sup></u> immediately below the position of *furthestBlock* in that stack.

## Note

This algorithm's name, the "adoption agency algorithm", comes from the way it causes elements to change parents, and is in contrast with <u>other possible algorithms</u> for dealing with misnested content.

# 13.2.6.4.8 The "text" insertion mode Sp13

When the user agent is to apply the rules for the "text<sup>p1323</sup>" insertion mode<sup>p1266</sup>, the user agent must handle the token as follows:

#### → A character token

Insert the token's character<sup>p1304</sup>.

#### Note

This can never be a U+0000 NULL character; the tokenizer converts those to U+FFFD REPLACEMENT CHARACTER characters.

#### → An end-of-file token

Parse error<sup>p1254</sup>.

If the <u>current node<sup>p1267</sup></u> is a <u>script<sup>p648</sup></u> element, then set its <u>already started<sup>p654</sup></u> to true.

Pop the current node  $p^{1267}$  off the stack of open elements  $p^{1267}$ .

Switch the insertion mode<sup>p1266</sup> to the original insertion mode<sup>p1266</sup> and reprocess the token.

#### → An end tag whose tag name is "script"

If the <u>active speculative HTML parser<sup>p1341</sup></u> is null and the <u>JavaScript execution context stack</u> is empty, then <u>perform a microtask</u> <u>checkpoint<sup><math>p1112</sup></u>.</u></sup></u></sup>

Let *script* be the <u>current node<sup>p1267</sup></u> (which will be a <u>script<sup>p648</sup></u> element).

Pop the current node  $p^{1267}$  off the stack of open elements  $p^{1267}$ .

Switch the insertion mode<sup>p1266</sup> to the original insertion mode<sup>p1266</sup>.

Let the *old insertion point* have the same value as the current insertion point<sup>p1266</sup>. Let the insertion point<sup>p1266</sup> be just before the next input character<sup>p1266</sup>.

Increment the parser's <u>script nesting level p1254</u> by one.

If the <u>active speculative HTML parser<sup>p1341</sup></u> is null, then prepare the script element<sup>p655</sup> script. This might cause some script to execute, which might cause <u>new characters to be inserted into the tokenizer<sup>p1134</sup></u>, and might cause the tokenizer to output more tokens, resulting in a <u>reentrant invocation of the parser<sup>p1253</sup></u>.

Decrement the parser's <u>script nesting level<sup>p1254</sup></u> by one. If the parser's <u>script nesting level<sup>p1254</sup></u> is zero, then set the <u>parser pause</u> flag<sup>p1254</sup> to false.

Let the insertion point<sup>p1266</sup> have the value of the *old insertion point*. (In other words, restore the insertion point<sup>p1266</sup> to its previous value. This value might be the "undefined" value.)

At this stage, if the pending parsing-blocking script<sup>p659</sup> is not null, then:

# $\leftrightarrow$ If the <u>script nesting level p1254</u> is not zero:

Set the parser pause flag<sup>p1254</sup> to true, and abort the processing of any nested invocations of the tokenizer, yielding control back to the caller. (Tokenization will resume when the caller returns to the "outer" tree construction stage.)

#### Note

The tree construction stage of this particular parser is <u>being called reentrantly</u><sup>p1253</sup>, say from a call to <u>document.write()</u><sup>p1134</sup>.</sup></sup>

## → Otherwise:

While the pending parsing-blocking script<sup>p659</sup> is not null:

- 1. Let the script be the pending parsing-blocking script<sup>p659</sup>.
- 2. Set the <u>pending parsing-blocking script<sup>p659</sup></u> to null.
- 3. <u>Start the speculative HTML parser<sup>p1341</sup></u> for this instance of the HTML parser.
- Block the tokenizer<sup>p1271</sup> for this instance of the <u>HTML parser<sup>p1252</sup></u>, such that the <u>event loop<sup>p1104</sup></u> will not run tasks<sup>p1105</sup> that invoke the tokenizer<sup>p1271</sup>.
- 5. If the parser's <u>Document<sup>p128</sup></u> has a style sheet that is blocking scripts<sup>p201</sup> or the script's ready to be parserexecuted<sup>p654</sup> is false: spin the event loop<sup>p1113</sup> until the parser's <u>Document<sup>p128</sup></u> has no style sheet that is blocking scripts<sup>p201</sup> and the script's ready to be parser-executed<sup>p654</sup> becomes true.
- 6. If this parser has been aborted <sup>p1340</sup> in the meantime, return.

## Note

This could happen if, e.g., while the <u>spin the event loop</u><sup>p1113</sup> algorithm is running, the <u>Document</u><sup>p128</sup> gets <u>destroyed</u><sup>p1054</sup>, or the <u>document.open()</u><sup>p1133</sup> method gets invoked on the <u>Document</u><sup>p128</sup>.

- 7. <u>Stop the speculative HTML parser<sup>p1342</sup></u> for this instance of the HTML parser.
- Unblock the tokenizer<sup>p1271</sup> for this instance of the HTML parser<sup>p1252</sup>, such that tasks<sup>p1105</sup> that invoke the tokenizer<sup>p1271</sup> can again be run.
- 9. Let the insertion point<sup>p1266</sup> be just before the next input character<sup>p1266</sup>.
- 10. Increment the parser's script nesting level<sup>p1254</sup> by one (it should be zero before this step, so this sets it to one).
- 11. Execute the script element<sup>p659</sup> the script.
- 12. Decrement the parser's <u>script nesting level<sup>p1254</sup></u> by one. If the parser's <u>script nesting level<sup>p1254</sup></u> is zero (which it always should be at this point), then set the <u>parser pause flag<sup>p1254</sup></u> to false.
- 13. Let the insertion point  $p^{1266}$  be undefined again.

## → Any other end tag

Pop the current node  $p^{1267}$  off the stack of open elements  $p^{1267}$ .

## 13.2.6.4.9 The "in table" insertion mode §P13

When the user agent is to apply the rules for the "in table<sup>p1325</sup>" insertion mode<sup>p1266</sup>, the user agent must handle the token as follows:

→ A character token, if the <u>current node<sup>p1267</sup></u> is <u>table<sup>p474</sup></u>, <u>tbody<sup>p485</sup></u>, <u>template<sup>p666</sup></u>, <u>tfoot<sup>p487</sup></u>, <u>thead<sup>p486</sup></u>, or <u>tr<sup>p488</sup></u> element Let the *pending table character tokens* be an empty list of tokens.

Let the <u>original insertion mode<sup>p1266</sup></u> be the current insertion mode<sup>p1266</sup>.

Switch the insertion mode<sup>p1266</sup> to "in table text<sup>p1327</sup>" and reprocess the token.

## → A comment token

Insert a comment<sup>p1305</sup>.

#### → A DOCTYPE token

<u>Parse error  $p^{1254}$ </u>. Ignore the token.

#### → A start tag whose tag name is "caption"

<u>Clear the stack back to a table context<sup>p1326</sup></u>. (See below.)

Insert a marker<sup>p1269</sup> at the end of the list of active formatting elements<sup>p1269</sup>.

Insert an HTML element<sup>p1302</sup> for the token, then switch the insertion mode<sup>p1266</sup> to "in caption<sup>p1327</sup>".

## → A start tag whose tag name is "colgroup"

<u>Clear the stack back to a table context<sup>p1326</sup></u>. (See below.)

Insert an HTML element<sup>p1302</sup> for the token, then switch the insertion mode<sup>p1266</sup> to "in column group<sup>p1328</sup>".

#### → A start tag whose tag name is "col"

<u>Clear the stack back to a table context<sup>p1326</sup></u>. (See below.)

Insert an HTML element<sup>p1302</sup> for a "colgroup" start tag token with no attributes, then switch the insertion mode<sup>p1266</sup> to "in column group<sup>p1328</sup>".

Reprocess the current token.

# → A start tag whose tag name is one of: "tbody", "tfoot", "thead"

<u>Clear the stack back to a table context<sup>p1326</sup></u>. (See below.)

Insert an HTML element<sup>p1302</sup></sup> for the token, then switch the insertion mode<sup><math>p1266</sup></sup> to "in table body<sup><math>p1328</sup>".</sup></sup></sup>

#### → A start tag whose tag name is one of: "td", "th", "tr"

<u>Clear the stack back to a table context<sup>p1326</sup></u>. (See below.)

Insert an HTML element<sup>p1302</sup> for a "tbody" start tag token with no attributes, then switch the insertion mode<sup>p1266</sup> to "in table body<sup>p1328</sup>".

Reprocess the current token.

## → A start tag whose tag name is "table"

Parse error<sup>p1254</sup>.

If the stack of open elements<sup>p1267</sup> does not have a table element in table scope<sup>p1269</sup>, ignore the token.

Otherwise:

Pop elements from this stack until a <u>table<sup>p474</sup></u> element has been popped from the stack.

Reprocess the token.

# → An end tag whose tag name is "table"

If the stack of open elements<sup>p1267</sup> does not have a table element in table scope<sup>p1269</sup>, this is a parse error<sup>p1254</sup>; ignore the token.

Otherwise:

Pop elements from this stack until a <u>table<sup>p474</sup></u> element has been popped from the stack.</u></sup>

Reset the insertion mode appropriately<sup>p1266</sup>.

# An end tag whose tag name is one of: "body", "caption", "col", "colgroup", "html", "tbody", "td", "tfoot", "th", "thead", "tr"

Parse error<sup>p1254</sup>. Ignore the token.

#### → A start tag whose tag name is one of: "style", "script", "template"

#### → An end tag whose tag name is "template"

Process the token using the rules for<sup>p1266</sup> the "in head<sup>p1309</sup>" insertion mode<sup>p1266</sup>.

## → A start tag whose tag name is "input"

If the token does not have an attribute with the name "type", or if it does, but that attribute's value is not an <u>ASCII case-insensitive</u> match for the string "hidden", then: act as described in the "anything else" entry below.

Otherwise:

Parse error<sup>p1254</sup>.

Insert an HTML element<sup>p1302</sup> for the token.

Pop that <u>input<sup>p517</sup></u> element off the <u>stack of open elements<sup>p1267</sup></u>.

Acknowledge the token's *self-closing flag*<sup>p1271</sup>, if it is set.

#### → A start tag whose tag name is "form"

Parse error<sup>p1254</sup>.

If there is a <u>template<sup>p666</sup></u> element on the <u>stack of open elements<sup>p1267</sup></u>, or if the <u>form element pointer<sup>p1270</sup></u> is not null, ignore the token.

Otherwise:

Insert an HTML element<sup>p1302</sup> for the token, and set the <u>form element pointer<sup>p1270</sup></u> to point to the element created.

Pop that <u>form<sup>p510</sup></u> element off the <u>stack of open elements<sup>p1267</sup></u>.

#### → An end-of-file token

Process the token using the rules for  $p^{1266}$  the "in body  $p^{1313}$ " insertion mode  $p^{1266}$ .

#### → Anything else

<u>Parse error  $p^{1254}$ </u>. Enable foster parenting  $p^{1300}$ , process the token using the rules for  $p^{1266}$  the "in body  $p^{1313}$ " insertion mode  $p^{1266}$ , and then disable foster parenting  $p^{1300}$ .

When the steps above require the UA to **clear the stack back to a table context**, it means that the UA must, while the <u>current</u> node  $p^{1267}$  is not a <u>table  $p^{474}$ , template  $p^{666}$ , or <u>html  $p^{169}$ </u> element, pop elements from the <u>stack of open elements</u>  $p^{1267}$ .</u>

# Note

This is the same list of elements as used in the has an element in table scope<sup>p1269</sup> steps.

# Note

The current node<sup>p1267</sup> being an html<sup>p169</sup> element after this process is a fragment case<sup>p1354</sup>.

# 13.2.6.4.10 The "in table text" insertion mode §<sup>p13</sup>

When the user agent is to apply the rules for the "in table text<sup>p1327</sup>" insertion mode<sup>p1266</sup>, the user agent must handle the token as follows:

# → A character token that is U+0000 NULL

Parse error<sup>p1254</sup>. Ignore the token.

## → Any other character token

Append the character token to the *pending table character tokens*<sup>p1325</sup> list.

## → Anything else

If any of the tokens in the *pending\_table character tokens*<sup>p1325</sup> list are character tokens that are not ASCII whitespace, then this is a <u>parse error</u><sup>p1254</sup>: reprocess the character tokens in the *pending table character tokens*<sup>p1325</sup> list using the rules given in the "anything else" entry in the "in table<sup>p1325</sup>" insertion mode.

Otherwise, insert the characters<sup>p1304</sup> given by the *pending table character tokens*<sup>p1325</sup> list.

Switch the insertion mode<sup>p1266</sup> to the original insertion mode<sup>p1266</sup> and reprocess the token.

# 13.2.6.4.11 The "in caption" insertion mode $S^{p13}$

When the user agent is to apply the rules for the "in caption<sup>p1327</sup>" insertion mode<sup>p1266</sup>, the user agent must handle the token as follows:

## → An end tag whose tag name is "caption"

If the stack of open elements  $p^{1267}$  does not have a caption element in table scope  $p^{1269}$ , this is a parse error  $p^{1254}$ ; ignore the token. (fragment case  $p^{1354}$ )

Otherwise:

Generate implied end tags<sup>p1306</sup>.

Now, if the <u>current node<sup>p1267</sup></u> is not a <u>caption<sup>p482</sup></u> element, then this is a <u>parse error<sup>p1254</sup></u>.

Pop elements from this stack until a <u>caption<sup>p482</sup></u> element has been popped from the stack.

<u>Clear the list of active formatting elements up to the last marker<sup>p1270</sup></u>.

Switch the insertion mode<sup>p1266</sup> to "in table<sup>p1325</sup>".

# A start tag whose tag name is one of: "caption", "col", "colgroup", "tbody", "td", "tfoot", "th", "thead", "tr" An end tag whose tag name is "table"

If the stack of open elements  $p^{1267}$  does not have a caption element in table scope  $p^{1269}$ , this is a parse error  $p^{1254}$ ; ignore the token. (fragment case  $p^{1354}$ )

Otherwise:

Generate implied end tags<sup>p1306</sup>.

Now, if the <u>current node<sup>p1267</sup></u> is not a <u>caption<sup>p482</sup></u> element, then this is a <u>parse error<sup>p1254</sup></u>.

Pop elements from this stack until a <u>caption<sup>p482</sup></u> element has been popped from the stack.

<u>Clear the list of active formatting elements up to the last marker<sup>p1270</sup></u>.

Switch the insertion mode<sup>p1266</sup> to "in table<sup>p1325</sup>".

Reprocess the token.

An end tag whose tag name is one of: "body", "col", "colgroup", "html", "tbody", "td", "tfoot", "th", "thead", "tr" Parse error<sup>p1254</sup>. Ignore the token.

#### → Anything else

Process the token using the rules for p1266 the "in body p1313" insertion mode p1266.

# 13.2.6.4.12 The "in column group" insertion mode $S^{p13}$

When the user agent is to apply the rules for the "in column group<sup>p1328</sup>" insertion mode<sup>p1266</sup>, the user agent must handle the token as follows:

# → A character token that is one of U+0009 CHARACTER TABULATION, U+000A LINE FEED (LF), U+000C FORM FEED (FF), U+000D CARRIAGE RETURN (CR), or U+0020 SPACE

Insert the character<sup>p1304</sup>.

#### → A comment token

Insert a comment<sup>p1305</sup>.

# → A DOCTYPE token

Parse error<sup>p1254</sup>. Ignore the token.

#### → A start tag whose tag name is "html"

Process the token using the rules for p1266 the "in body p1313" insertion mode p1266.

## → A start tag whose tag name is "col"

Insert an HTML element<sup>p1302</sup> for the token. Immediately pop the current node<sup>p1267</sup> off the stack of open elements<sup>p1267</sup>.

Acknowledge the token's self-closing flag<sup>p1271</sup>, if it is set.

#### → An end tag whose tag name is "colgroup"

If the <u>current node<sup>p1267</sup></u> is not a <u>colgroup<sup>9483</sup></u> element, then this is a <u>parse error<sup>p1254</sup></u>; ignore the token.

Otherwise, pop the current node<sup>p1267</sup> from the stack of open elements<sup>p1267</sup>. Switch the insertion mode<sup>p1266</sup> to "in table<sup>p1325</sup>".

#### → An end tag whose tag name is "col"

Parse error<sup>p1254</sup>. Ignore the token.

#### → A start tag whose tag name is "template"

#### → An end tag whose tag name is "template"

Process the token using the rules for <sup>p1266</sup> the "in head <sup>p1309</sup>" insertion mode <sup>p1266</sup>.

## → An end-of-file token

Process the token using the rules for <sup>p1266</sup> the "in body <sup>p1313</sup>" insertion mode <sup>p1266</sup>.

#### → Anything else

If the <u>current node<sup>p1267</sup></u> is not a <u>colgroup<sup>p483</sup></u> element, then this is a <u>parse error<sup>p1254</sup></u>; ignore the token.

Otherwise, pop the current node  $p^{1267}$  from the stack of open elements  $p^{1267}$ .

Switch the insertion mode  $p^{1266}$  to "in table  $p^{1325}$ ".

Reprocess the token.

# 13.2.6.4.13 The "in table body" insertion mode $S^{p13}$

When the user agent is to apply the rules for the "in table body<sup>p1328</sup>" insertion mode<sup>p1266</sup>, the user agent must handle the token as follows:

## → A start tag whose tag name is "tr"

<u>Clear the stack back to a table body context<sup>p1329</sup></u>. (See below.)

Insert an HTML element<sup>p1302</sup> for the token, then switch the insertion mode<sup>p1266</sup> to "in row<sup>p1329</sup>".

#### → A start tag whose tag name is one of: "th", "td"

Parse error<sup>p1254</sup>.

Clear the stack back to a table body context<sup>p1329</sup>. (See below.)

Insert an HTML element<sup>p1302</sup> for a "tr" start tag token with no attributes, then switch the insertion mode<sup>p1266</sup> to "in row<sup>p1329</sup>".

Reprocess the current token.

#### ↔ An end tag whose tag name is one of: "tbody", "tfoot", "thead"

If the stack of open elements<sup>p1267</sup> does not have an element in table scope<sup>p1269</sup> that is an HTML element<sup>p45</sup> with the same tag name as the token, this is a parse error<sup>p1254</sup>; ignore the token.

Otherwise:

<u>Clear the stack back to a table body context<sup>p1329</sup></u>. (See below.)

Pop the current node<sup>p1267</sup> from the stack of open elements<sup>p1267</sup>. Switch the insertion mode<sup>p1266</sup> to "in table<sup>p1325</sup>".

## ↔ A start tag whose tag name is one of: "caption", "col", "colgroup", "tbody", "tfoot", "thead"

#### → An end tag whose tag name is "table"

If the stack of open elements<sup>p1267</sup> does not have a tbody, thead, or tfoot element in table scope<sup>p1269</sup>, this is a parse error<sup>p1254</sup>; ignore the token.

Otherwise:

<u>Clear the stack back to a table body context<sup>p1329</sup></u>. (See below.)

Pop the current node<sup>p1267</sup> from the stack of open elements<sup>p1267</sup>. Switch the insertion mode<sup>p1266</sup> to "in table<sup>p1325</sup>".

Reprocess the token.

 $\hookrightarrow$  An end tag whose tag name is one of: "body", "caption", "col", "colgroup", "html", "td", "th", "tr"

Parse error<sup>p1254</sup>. Ignore the token.

#### → Anything else

Process the token using the rules for p1266 the "in table p1325" insertion mode p1266.

When the steps above require the UA to **clear the stack back to a table body context**, it means that the UA must, while the current node<sup>p1267</sup> is not a <u>tbody<sup>p485</sup></u>, <u>tfoot<sup>p487</sup></u>, <u>thead<sup>p486</sup></u>, <u>template<sup>p666</sup></u>, or <u>html<sup>p169</sup></u> element, pop elements from the <u>stack of open</u> elements<sup>p1267</sup>.

## Note

The <u>current node<sup>p1267</sup></u> being an <u>html<sup>p169</sup></u> element after this process is a <u>fragment case<sup>p1354</sup></u>.

#### 13.2.6.4.14 The "in row" insertion mode §p13

When the user agent is to apply the rules for the "in row<sup>p1329</sup>" insertion mode<sup>p1266</sup>, the user agent must handle the token as follows:

#### → A start tag whose tag name is one of: "th", "td"

<u>Clear the stack back to a table row context<sup>p1330</sup></u>. (See below.)

Insert an HTML element<sup>p1302</sup> for the token, then switch the insertion mode<sup>p1266</sup> to "in cell<sup>p1330</sup>".

Insert a marker<sup>p1269</sup> at the end of the list of active formatting elements<sup>p1269</sup>.

#### → An end tag whose tag name is "tr"

If the stack of open elements<sup>p1267</sup> does not have a tr element in table scope<sup>p1269</sup>, this is a parse error<sup>p1254</sup>; ignore the token.

Otherwise:

<u>Clear the stack back to a table row context<sup>p1330</sup></u>. (See below.)

Pop the current node  $p^{1267}$  (which will be a  $tr^{p488}$  element) from the stack of open elements  $p^{1267}$ . Switch the insertion mode  $p^{1266}$  to "in table body  $p^{1328}$ ".

## ↔ A start tag whose tag name is one of: "caption", "col", "colgroup", "tbody", "tfoot", "thead", "tr"

# → An end tag whose tag name is "table"

If the stack of open elements<sup>p1267</sup> does not have a tr element in table scope<sup>p1269</sup>, this is a parse error<sup>p1254</sup>; ignore the token.

Otherwise:

<u>Clear the stack back to a table row context<sup>p1330</sup></u>. (See below.)

Pop the <u>current node<sup>p1267</sup></u> (which will be a <u>tr<sup>p488</sup></u> element) from the <u>stack of open elements<sup>p1267</sup></u>. Switch the <u>insertion mode<sup>p1266</sup></u> to "in table body<sup>p1328</sup>".

Reprocess the token.

#### ↔ An end tag whose tag name is one of: "tbody", "tfoot", "thead"

If the stack of open elements<sup>p1267</sup> does not have an element in table scope<sup>p1269</sup> that is an <u>HTML element<sup>p45</sup></u> with the same tag name as the token, this is a <u>parse error<sup>p1254</sup></u>; ignore the token.

If the stack of open elements<sup>p1267</sup> does not have a tr element in table scope<sup>p1269</sup>, ignore the token.

Otherwise:

<u>Clear the stack back to a table row context<sup>p1330</sup></u>. (See below.)

Pop the <u>current node place</u> (which will be a  $tr^{p488}$  element) from the <u>stack of open elements place</u>. Switch the <u>insertion mode place</u> to "in table body place".

Reprocess the token.

#### ↔ An end tag whose tag name is one of: "body", "caption", "col", "colgroup", "html", "td", "th"

Parse error<sup>p1254</sup>. Ignore the token.

## → Anything else

Process the token using the rules for  $p^{1266}$  the "in table  $p^{1325}$ " insertion mode  $p^{1266}$ .

When the steps above require the UA to **clear the stack back to a table row context**, it means that the UA must, while the <u>current</u> node  $p^{1267}$  is not a  $tr^{p488}$ , template  $p^{666}$ , or  $html^{p169}$  element, pop elements from the stack of open elements  $p^{1267}$ .

#### Note

The current node<sup>p1267</sup> being an <u>html<sup>p169</sup></u> element after this process is a <u>fragment case<sup>p1354</sup></u>.</u></sup>

# 13.2.6.4.15 The "in cell" insertion mode $S^{p^{13}}$

When the user agent is to apply the rules for the "in cell<sup>p1330</sup>" insertion mode<sup>p1266</sup>, the user agent must handle the token as follows:

## $\hookrightarrow$ An end tag whose tag name is one of: "td", "th"

If the stack of open elements<sup>p1267</sup> does not have an element in table scope<sup>p1269</sup> that is an HTML element<sup>p45</sup> with the same tag name as that of the token, then this is a <u>parse error<sup>p1254</sup></u>; ignore the token.

Otherwise:

Generate implied end tags<sup>p1306</sup>.

Now, if the current node<sup>p1267</sup> is not an HTML element<sup>p45</sup> with the same tag name as the token, then this is a parse error<sup>p1254</sup>.

Pop elements from the stack of open elements<sup>p1267</sup> stack until an <u>HTML element<sup>p45</sup></u> with the same tag name as the token has been popped from the stack.</u></sup>

Clear the list of active formatting elements up to the last marker<sup>p1270</sup>.

Switch the insertion mode<sup>p1266</sup> to "in row<sup>p1329</sup>".

→ A start tag whose tag name is one of: "caption", "col", "colgroup", "tbody", "td", "tfoot", "th", "thead", "tr" Assert: The stack of open elements<sup>p1267</sup> has a td or th element in table scope<sup>p1269</sup>.

<u>Close the cell<sup>p1331</sup></u> (see below) and reprocess the token.

↔ An end tag whose tag name is one of: "body", "caption", "col", "colgroup", "html"

Parse error<sup>p1254</sup>. Ignore the token.

↔ An end tag whose tag name is one of: "table", "tbody", "tfoot", "thead", "tr"

If the stack of open elements<sup>p1267</sup> does not have an element in table scope<sup>p1269</sup> that is an HTML element<sup>p45</sup> with the same tag name as that of the token, then this is a <u>parse error<sup>p1254</sup></u>; ignore the token.

Otherwise, <u>close the cell<sup>p1331</sup></u> (see below) and reprocess the token.

## → Anything else

Process the token using the rules for  $p^{1266}$  the "in body  $p^{1313}$ " insertion mode  $p^{1266}$ .

Where the steps above say to **close the cell**, they mean to run the following algorithm:

- 1. <u>Generate implied end tags<sup>p1306</sup></u>.
- 2. If the current node<sup>p1267</sup> is not now a  $td^{p490}$  element or a  $th^{p491}$  element, then this is a parse error<sup>p1254</sup>.
- 3. Pop elements from the stack of open elements  $p^{1267}$  stack until a  $td^{p490}$  element or a  $th^{p491}$  element has been popped from the stack.
- 4. <u>Clear the list of active formatting elements up to the last marker<sup>p1270</sup></u>.
- 5. Switch the insertion mode<sup>p1266</sup> to "in row<sup>p1329</sup>".

# Note

The stack of open elements<sup>p1267</sup></sup> cannot have both a td<sup><math>p490</sup> and a th<sup>p491</sup> element in table scope<sup>p1269</sup></sup> at the same time, nor can it have neither when the close the cell<sup><math>p1331</sup> algorithm is invoked.</sup></sup></sup>

# 13.2.6.4.16 The "in select" insertion mode $S^{p13}$

When the user agent is to apply the rules for the "in select<sup>p1331</sup>" insertion mode<sup>p1266</sup>, the user agent must handle the token as follows:

#### → A character token that is U+0000 NULL

Parse error<sup>p1254</sup>. Ignore the token.

→ Any other character token

Insert the token's character<sup>p1304</sup>.

→ A comment token

Insert a comment<sup>p1305</sup>.

# → A DOCTYPE token

<u>Parse error p1254</u>. Ignore the token.

#### → A start tag whose tag name is "html"

Process the token using the rules for  $p^{1266}$  the "in body  $p^{1313}$ " insertion mode  $p^{1266}$ .

## → A start tag whose tag name is "option"

If the <u>current node<sup>p1267</sup></u> is an <u>option<sup>p572</sup></u> element, pop that node from the <u>stack of open elements<sup>p1267</sup></u>.

Insert an HTML element<sup>p1302</sup> for the token.

#### → A start tag whose tag name is "optgroup"

If the <u>current node<sup>p1267</sup></u> is an <u>option<sup>p572</sup></u> element, pop that node from the <u>stack of open elements<sup>p1267</sup></u>.

If the <u>current node  $p^{1267}$  is an <u>optgroup  $p^{571}$  element</u>, pop that node from the <u>stack of open elements</u>  $p^{1267}$ .</u>

Insert an HTML element<sup>p1302</sup> for the token.

#### → A start tag whose tag name is "hr"

If the <u>current node<sup>p1267</sup></u> is an <u>option<sup>p572</sup></u> element, pop that node from the <u>stack of open elements<sup>p1267</sup></u>.

If the <u>current node  $p_{1267}^{p_{1267}}$  is an <u>optgroup  $p_{571}^{p_{571}}$  element, pop that node from the stack of open elements  $p_{1267}^{p_{1267}}$ .</u></u>

Insert an HTML element<sup>p1302</sup> for the token. Immediately pop the <u>current node<sup>p1267</sup></u> off the <u>stack of open elements<sup>p1267</sup></u>.

Acknowledge the token's *self-closing flag*<sup>p1271</sup>, if it is set.

# → An end tag whose tag name is "optgroup"

First, if the current node<sup>p1267</sup> is an option<sup>p572</sup> element, and the node immediately before it in the stack of open elements<sup>p1267</sup> is an optgroup<sup>p571</sup> element, then pop the current node<sup>p1267</sup> from the stack of open elements<sup>p1267</sup>.

If the current node  $p^{1267}$  is an optgroup  $p^{571}$  element, then pop that node from the stack of open elements  $p^{1267}$ . Otherwise, this is a parse error  $p^{1254}$ ; ignore the token.

## → An end tag whose tag name is "option"

If the <u>current node<sup>p1267</sup></u> is an <u>option<sup>p572</sup></u> element, then pop that node from the <u>stack of open elements<sup>p1267</sup></u>. Otherwise, this is a <u>parse error<sup>p1254</sup></u>; ignore the token.

#### → An end tag whose tag name is "select"

If the stack of open elements  $p^{1267}$  does not have a select element in select scope  $p^{1269}$ , this is a parse error  $p^{1254}$ ; ignore the token. (fragment case  $p^{1354}$ )

Otherwise:

Pop elements from the stack of open elements<sup>p1267</sup> until a select<sup>p564</sup> element has been popped from the stack.

Reset the insertion mode appropriately<sup>p1266</sup>.

#### → A start tag whose tag name is "select"

Parse error<sup>p1254</sup>.

If the stack of open elements<sup>p1267</sup> does not have a select element in select scope<sup>p1269</sup>, ignore the token. (fragment case<sup>p1354</sup>)

Otherwise:

Pop elements from the stack of open elements  $p^{1267}$  until a select  $p^{564}$  element has been popped from the stack.

Reset the insertion mode appropriately<sup>p1266</sup>.

#### Note

It just gets treated like an end tag.

# → A start tag whose tag name is one of: "input", "keygen", "textarea"

Parse error<sup>p1254</sup>.

If the stack of open elements<sup>p1267</sup> does not have a select element in select scope<sup>p1269</sup>, ignore the token. (fragment case<sup>p1354</sup>)

Otherwise:

Pop elements from the stack of open elements<sup>p1267</sup> until a select<sup>p564</sup> element has been popped from the stack.

Reset the insertion mode appropriately<sup>p1266</sup>.

Reprocess the token.

## → A start tag whose tag name is one of: "script", "template"

## ↔ An end tag whose tag name is "template"

Process the token using the rules for  $p^{1266}$  the "in head  $p^{1309}$ " insertion mode  $p^{1266}$ .

## → An end-of-file token

Process the token using the rules for  $p_{1266}$  the "in body  $p_{1313}$ " insertion mode  $p_{1266}$ .

## $\hookrightarrow$ Anything else

<u>Parse error  $p^{1254}$ </u>. Ignore the token.

## 13.2.6.4.17 The "in select in table" insertion mode $\,\S^{{\scriptscriptstyle P}^{13}}$

When the user agent is to apply the rules for the "in select in table<sup>p1333</sup>" insertion mode<sup>p1266</sup>, the user agent must handle the token as follows:

## ightarrow A start tag whose tag name is one of: "caption", "table", "tbody", "tfoot", "thead", "tr", "td", "th"

Parse error<sup>p1254</sup>.

Pop elements from the <u>stack of open elements place</u> until a <u>select place</u> element has been popped from the stack.

Reset the insertion mode appropriately<sup>p1266</sup>.

Reprocess the token.

## ↔ An end tag whose tag name is one of: "caption", "table", "tbody", "tfoot", "thead", "tr", "td", "th

Parse error<sup>p1254</sup>.

If the stack of open elements<sup>p1267</sup> does not have an element in table scope<sup>p1269</sup> that is an HTML element<sup>p45</sup> with the same tag name as that of the token, then ignore the token.

Otherwise:

Pop elements from the <u>stack of open elements p1267</u> until a <u>select p564</u> element has been popped from the stack.

Reset the insertion mode appropriately<sup>p1266</sup>.

Reprocess the token.

#### → Anything else

Process the token using the rules for  $p^{1266}$  the "in select  $p^{1331}$ " insertion mode  $p^{1266}$ .

## 13.2.6.4.18 The "in template" insertion mode $S^{p13}$

When the user agent is to apply the rules for the "in template<sup>p1333</sup>" insertion mode<sup>p1266</sup>, the user agent must handle the token as follows:

- → A character token
- → A comment token
- → A DOCTYPE token

Process the token using the rules for<sup>p1266</sup> the "in body<sup>p1313</sup>" insertion mode<sup>p1266</sup>.

- → A start tag whose tag name is one of: "base", "basefont", "bgsound", "link", "meta", "noframes", "script", "style", "template", "title"
- An end tag whose tag name is "template"
  Process the token using the rules for<sup>p1266</sup> the "in head<sup>p1309</sup>" insertion mode<sup>p1266</sup>.
- → A start tag whose tag name is one of: "caption", "colgroup", "tbody", "tfoot", "thead" Pop the <u>current template insertion mode<sup>p1266</sup></u> off the <u>stack of template insertion modes<sup>p1266</sup></u>.

Push "in table<sup>p1325</sup>" onto the stack of template insertion modes<sup>p1266</sup> so that it is the new current template insertion mode<sup>p1266</sup>.

Switch the insertion mode  $p^{1266}$  to "in table  $p^{1325}$ ", and reprocess the token.

## → A start tag whose tag name is "col"

Pop the current template insertion mode<sup>p1266</sup> off the stack of template insertion modes<sup>p1266</sup>.

Push "in column group<sup>p1328</sup>" onto the stack of template insertion modes<sup>p1266</sup> so that it is the new current template insertion mode<sup>p1266</sup>.

Switch the insertion mode<sup>p1266</sup> to "in column group<sup>p1328</sup>", and reprocess the token.

#### → A start tag whose tag name is "tr"

Pop the current template insertion mode<sup>p1266</sup> off the stack of template insertion modes<sup>p1266</sup>.

Push "in table body  $p^{1328}$ " onto the stack of template insertion modes  $p^{1266}$  so that it is the new current template insertion mode  $p^{1266}$ .

Switch the insertion mode<sup>p1266</sup> to "in table body<sup>p1328</sup>", and reprocess the token.

#### → A start tag whose tag name is one of: "td", "th"

Pop the <u>current template insertion mode<sup>p1266</sup></u> off the <u>stack of template insertion modes<sup>p1266</sup></u>.

Push "in row<sup>p1329</sup>" onto the stack of template insertion modes<sup>p1266</sup> so that it is the new current template insertion mode<sup>p1266</sup>.

Switch the insertion mode  $p^{1266}$  to "in row  $p^{1329}$ ", and reprocess the token.

## → Any other start tag

Pop the current template insertion mode<sup>p1266</sup> off the stack of template insertion modes<sup>p1266</sup>.

Push "in body<sup>p1313</sup>" onto the stack of template insertion modes<sup>p1266</sup> so that it is the new current template insertion mode<sup>p1266</sup>.

Switch the insertion mode  $p^{1266}$  to "in body  $p^{1313}$ ", and reprocess the token.

## → Any other end tag

Parse error<sup>p1254</sup>. Ignore the token.

## → An end-of-file token

If there is no template performed element on the stack of open elements place, then stop parsing place. (fragment case place)

Otherwise, this is a parse error<sup>p1254</sup>.

Pop elements from the <u>stack of open elements p1267</u> until a <u>template p666</u> element has been popped from the stack.

<u>Clear the list of active formatting elements up to the last marker <sup>p1270</sup></u>.

Pop the <u>current template insertion mode p1266</u> off the <u>stack of template insertion modes p1266</u>.

Reset the insertion mode appropriately<sup>p1266</sup>.

Reprocess the token.

## 13.2.6.4.19 The "after body" insertion mode Sp13

When the user agent is to apply the rules for the "after body<sup>p1334</sup>" insertion mode<sup>p1266</sup>, the user agent must handle the token as follows:

# → A character token that is one of U+0009 CHARACTER TABULATION, U+000A LINE FEED (LF), U+000C FORM FEED (FF), U+000D CARRIAGE RETURN (CR), or U+0020 SPACE

Process the token using the rules for  $p^{1266}$  the "in body  $p^{1313}$ " insertion mode  $p^{1266}$ .

#### → A comment token

Insert a comment  $p^{1305}$  as the last child of the first element in the stack of open elements  $p^{1267}$  (the html pile element).

## → A DOCTYPE token

Parse error<sup>p1254</sup>. Ignore the token.

## → A start tag whose tag name is "html"

Process the token using the rules for<sup>p1266</sup> the "in body<sup>p1313</sup>" insertion mode<sup>p1266</sup>.

## → An end tag whose tag name is "html"

If the parser was created as part of the HTML fragment parsing algorithm  $p^{1354}$ , this is a parse error  $p^{1254}$ ; ignore the token. (fragment case  $p^{1354}$ )

Otherwise, switch the insertion mode<sup>p1266</sup> to "after after body<sup>p1336</sup>".

#### → An end-of-file token

Stop parsing<sup>p1339</sup>.

## → Anything else

Parse error<sup>p1254</sup>. Switch the insertion mode<sup>p1266</sup> to "in body<sup>p1313</sup>" and reprocess the token.

## 13.2.6.4.20 The "in frameset" insertion mode $S^{p13}$

When the user agent is to apply the rules for the "in frameset<sup>p1335</sup>" insertion mode<sup>p1266</sup>, the user agent must handle the token as follows:

# → A character token that is one of U+0009 CHARACTER TABULATION, U+000A LINE FEED (LF), U+000C FORM FEED (FF), U+000D CARRIAGE RETURN (CR), or U+0020 SPACE

Insert the character<sup>p1304</sup>.

## → A comment token

Insert a comment<sup>p1305</sup>.

## → A DOCTYPE token

Parse error<sup>p1254</sup>. Ignore the token.

## → A start tag whose tag name is "html"

Process the token using the rules for p1266 the "in body p1313" insertion mode p1266.

## ↔ A start tag whose tag name is "frameset"

Insert an HTML element<sup>p1302</sup> for the token.

## → An end tag whose tag name is "frameset"

If the current node<sup>p1267</sup> is the root html<sup>p169</sup> element, then this is a parse error<sup>p1254</sup>; ignore the token. (fragment case<sup>p1354</sup>)

Otherwise, pop the current node  $p^{1267}$  from the stack of open elements  $p^{1267}$ .

If the parser was not created as part of the HTML fragment parsing algorithm<sup>p1354</sup> (fragment case<sup>p1354</sup>), and the <u>current node<sup>p1267</sup></u> is no longer a <u>frameset<sup>p1413</sup></u> element, then switch the <u>insertion mode<sup>p1266</sup></u> to "after frameset<sup>p1336</sup>".

## → A start tag whose tag name is "frame"

Insert an HTML element<sup>p1302</sup> for the token. Immediately pop the <u>current node<sup>p1267</sup></u> off the <u>stack of open elements<sup>p1267</sup></u>.

Acknowledge the token's self-closing flag p1271, if it is set.

## → A start tag whose tag name is "noframes"

Process the token using the rules for <sup>p1266</sup> the "in head <sup>p1309</sup>" insertion mode <sup>p1266</sup>.

## → An end-of-file token

If the current node  $p_{1267}^{p_{1267}}$  is not the root <u>html  $p_{169}^{p_{169}}$ </u> element, then this is a <u>parse error</u>  $p_{1254}^{p_{1254}}$ .

Note

The <u>current node<sup>p1267</sup></u> can only be the root <u>html<sup>p169</sup></u> element in the <u>fragment case<sup>p1354</sup></u>.

Stop parsing<sup>p1339</sup>.

#### Anything else

Parse error<sup>p1254</sup>. Ignore the token.

## 13.2.6.4.21 The "after frameset" insertion mode §P13

When the user agent is to apply the rules for the "after frameset<sup>p1336</sup>" insertion mode<sup>p1266</sup>, the user agent must handle the token as follows:

## → A character token that is one of U+0009 CHARACTER TABULATION, U+000A LINE FEED (LF), U+000C FORM FEED (FF), U+000D CARRIAGE RETURN (CR), or U+0020 SPACE

Insert the character<sup>p1304</sup>.

#### → A comment token

Insert a comment<sup>p1305</sup>.

## → A DOCTYPE token

Parse error<sup>p1254</sup>. Ignore the token.

#### → A start tag whose tag name is "html"

Process the token using the rules for <sup>p1266</sup> the "in body <sup>p1313</sup>" insertion mode <sup>p1266</sup>.

## → An end tag whose tag name is "html"

Switch the insertion mode<sup>p1266</sup> to "after after frameset<sup>p1337</sup>".

## → A start tag whose tag name is "noframes"

Process the token using the rules for<sup>p1266</sup> the "in head<sup>p1309</sup>" insertion mode<sup>p1266</sup>.

## → An end-of-file token

Stop parsing<sup>p1339</sup>.

## → Anything else

<u>Parse error  $p^{1254}$ </u>. Ignore the token.

## 13.2.6.4.22 The "after after body" insertion mode $S^{p13}$

When the user agent is to apply the rules for the "after after body  $p^{1336}$ " insertion mode  $p^{1266}$ , the user agent must handle the token as follows:

#### → A comment token

Insert a comment<sup>p1305</sup> as the last child of the Document<sup>p128</sup> object.

## → A DOCTYPE token

→ A character token that is one of U+0009 CHARACTER TABULATION, U+000A LINE FEED (LF), U+000C FORM FEED
(FF), U+000D CARRIAGE RETURN (CR), or U+0020 SPACE

## → A start tag whose tag name is "html"

Process the token using the rules for <sup>p1266</sup> the "in body <sup>p1313</sup>" insertion mode <sup>p1266</sup>.

## → An end-of-file token

Stop parsing<sup>p1339</sup>.

## → Anything else

Parse error<sup>p1254</sup>. Switch the insertion mode<sup>p1266</sup> to "in body<sup>p1313</sup>" and reprocess the token.

## 13.2.6.4.23 The "after after frameset" insertion mode §P13

When the user agent is to apply the rules for the "after after frameset<sup>p1337</sup>" insertion mode<sup>p1266</sup>, the user agent must handle the token as follows:

#### → A comment token

Insert a comment<sup>p1305</sup> as the last child of the Document<sup>p128</sup> object.

## → A DOCTYPE token

- → A character token that is one of U+0009 CHARACTER TABULATION, U+000A LINE FEED (LF), U+000C FORM FEED
  (FF), U+000D CARRIAGE RETURN (CR), or U+0020 SPACE
- → A start tag whose tag name is "html"

Process the token using the rules for p1266 the "in body p1313" insertion mode p1266.

## → An end-of-file token

Stop parsing<sup>p1339</sup>.

## → A start tag whose tag name is "noframes"

Process the token using the rules for  $p^{1266}$  the "in head  $p^{1309}$ " insertion mode  $p^{1266}$ .

## → Anything else

Parse error<sup>p1254</sup>. Ignore the token.

## 13.2.6.5 The rules for parsing tokens in foreign content $\,\S^{{\tt p13}}$

When the user agent is to apply the rules for parsing tokens in foreign content, the user agent must handle the token as follows:

## ↔ A character token that is U+0000 NULL

Parse error<sup>p1254</sup>. Insert a U+FFFD REPLACEMENT CHARACTER character<sup>p1304</sup>.

→ A character token that is one of U+0009 CHARACTER TABULATION, U+000A LINE FEED (LF), U+000C FORM FEED
(FF), U+000D CARRIAGE RETURN (CR), or U+0020 SPACE

Insert the token's character<sup>p1304</sup>.

#### → Any other character token

Insert the token's character<sup>p1304</sup>.

Set the <u>frameset-ok flag</u><sup>p1271</sup> to "not ok".

#### → A comment token

Insert a comment<sup>p1305</sup>.

## → A DOCTYPE token

Parse error<sup>p1254</sup>. Ignore the token.

→ A start tag whose tag name is one of: "b", "big", "blockquote", "body", "br", "center", "code", "dd", "div", "dl", "dt", "em", "embed", "h1", "h2", "h3", "h4", "h5", "h6", "head", "hr", "i", "img", "li", "listing", "menu", "meta", "nobr", "ol", "p", "pre", "ruby", "s", "small", "span", "strong", "strike", "sub", "sup", "table", "tt", "u", "ul", "var"

ightarrow A start tag whose tag name is "font", if the token has any attributes named "color", "face", or "size"

#### → An end tag whose tag name is "br", "p"

Parse error<sup>p1254</sup>.

While the <u>current node<sup>p1267</sup></u> is not a <u>MathML text integration point<sup>p1300</sup></u>, an <u>HTML integration point<sup>p1300</sup></u>, or an element in the <u>HTML</u> <u>namespace</u>, pop elements from the <u>stack of open elements<sup>p1267</sup></u>.

Reprocess the token according to the rules given in the section corresponding to the current insertion mode<sup>p1266</sup> in HTML content.

## → Any other start tag

If the adjusted current node<sup>p1268</sup> is an element in the MathML namespace, adjust MathML attributes<sup>p1303</sup> for the token. (This fixes

the case of MathML attributes that are not all lowercase.)

If the <u>adjusted current node<sup>p1268</sup></u> is an element in the <u>SVG namespace</u>, and the token's tag name is one of the ones in the first column of the following table, change the tag name to the name given in the corresponding cell in the second column. (This fixes the case of SVG elements that are not all lowercase.)

Tag name	Element name
altglyph	altGlyph
altglyphdef	altGlyphDef
altglyphitem	altGlyphItem
animatecolor	animateColor
animatemotion	animateMotion
animatetransform	animateTransform
clippath	clipPath
feblend	feBlend
fecolormatrix	feColorMatrix
fecomponenttransfer	feComponentTransfer
fecomposite	feComposite
feconvolvematrix	feConvolveMatrix
fediffuselighting	feDiffuseLighting
fedisplacementmap	feDisplacementMap
fedistantlight	feDistantLight
fedropshadow	feDropShadow
feflood	feFlood
fefunca	feFuncA
fefuncb	feFuncB
fefuncg	feFuncG
fefuncr	feFuncR
fegaussianblur	feGaussianBlur
feimage	feImage
femerge	feMerge
femergenode	feMergeNode
femorphology	feMorphology
feoffset	feOffset
fepointlight	fePointLight
fespecularlighting	feSpecularLighting
fespotlight	feSpotLight
fetile	feTile
feturbulence	feTurbulence
foreignobject	foreignObject
glyphref	glyphRef
lineargradient	linearGradient
radialgradient	radialGradient
textpath	textPath

If the <u>adjusted current node<sup>p1268</sup></u> is an element in the <u>SVG namespace</u>, <u>adjust SVG attributes<sup>p1303</sup></u> for the token. (This fixes the case of SVG attributes that are not all lowercase.)

Adjust foreign attributes<sup>p1304</sup> for the token. (This fixes the use of namespaced attributes, in particular XLink in SVG.)

Insert a foreign element<sup>p1302</sup> for the token, with <u>adjusted current node<sup>p1268</sup></u>'s namespace and false.

If the token has its <u>self-closing flag</u><sup>p1271</sup> set, then run the appropriate steps from the following list:

→ If the token's tag name is "script", and the new <u>current node<sup>p1267</sup></u> is in the <u>SVG namespace</u> <u>Acknowledge the token's self-closing flag<sup>p1271</sup></u>, and then act as described in the steps for a "script" end tag below.

#### → Otherwise

Pop the current node<sup>p1267</sup> off the stack of open elements<sup>p1267</sup> and acknowledge the token's self-closing flag<sup>p1271</sup>.

## ↔ An end tag whose tag name is "script", if the current node<sup>p1267</sup> is an SVG script element

Pop the current node  $p^{1267}$  off the stack of open elements  $p^{1267}$ .

Let the *old insertion point* have the same value as the current insertion point  $p^{1266}$ . Let the insertion point  $p^{1266}$  be just before the next input character  $p^{1266}$ .

Increment the parser's script nesting level<sup>p1254</sup> by one. Set the parser pause flag<sup>p1254</sup> to true.

If the <u>active speculative HTML parser<sup>p1341</sup></u> is null and the user agent supports SVG, then <u>Process the SVG script element</u> according to the SVG rules. [SVG]<sup>p1462</sup>

## Note

Even if this causes <u>new characters to be inserted into the tokenizer<sup>p1134</sup></u>, the parser will not be executed reentrantly, since the <u>parser pause flag<sup><math>p1254</sup></u> is true.</u></sup></u></sup>

Decrement the parser's script nesting level<sup>p1254</sup> by one. If the parser's script nesting level<sup>p1254</sup> is zero, then set the parser pause flag<sup>p1254</sup> to false.

Let the insertion point<sup>p1266</sup> have the value of the *old insertion point*. (In other words, restore the insertion point<sup>p1266</sup> to its previous value. This value might be the "undefined" value.)

## → Any other end tag

Run these steps:

- 1. Initialize node to be the <u>current node place</u> (the bottommost node of the stack).
- If node's tag name, converted to ASCII lowercase, is not the same as the tag name of the token, then this is a parse error<sup>p1254</sup>.
- 3. Loop: If node is the topmost element in the stack of open elements<sup>p1267</sup>, then return. (fragment case<sup>p1354</sup>)
- If node's tag name, <u>converted to ASCII lowercase</u>, is the same as the tag name of the token, pop elements from the stack of open elements<sup>p1267</sup> until node has been popped from the stack, and then return.
- 5. Set *node* to the previous entry in the <u>stack of open elements<sup>p1267</sup></u>.
- 6. If node is not an element in the HTML namespace, return to the step labeled loop.
- Otherwise, process the token according to the rules given in the section corresponding to the current insertion mode<sup>p1266</sup> in HTML content.

## **13.2.7 The end** §<sup>p13</sup>

Once the user agent **stops parsing** the document, the user agent must run the following steps:

- 1. If the <u>active speculative HTML parser<sup>p1341</sup></u> is not null, then <u>stop the speculative HTML parser<sup>p1342</sup></u> and return.
- 2. Set the insertion point  $p_{1266}$  to undefined.
- 3. Update the current document readiness<sup>p132</sup> to "interactive".
- 4. Pop *all* the nodes off the <u>stack of open elements</u><sup>p1267</sup>.
- 5. While the list of scripts that will execute when the document has finished parsing <sup>p659</sup> is not empty:
  - Spin the event loop<sup>p1113</sup> until the first script<sup>p648</sup> in the list of scripts that will execute when the document has finished parsing<sup>p659</sup> has its ready to be parser-executed<sup>p654</sup> set to true and the parser's Document<sup>p128</sup> has no style sheet that is blocking scripts<sup>p201</sup>.
  - Execute the script element<sup>p659</sup>/<sub>p659</sub> given by the first script<sup>p648</sup> in the list of scripts that will execute when the document has finished parsing<sup>p659</sup>.
  - 3. Remove the first script<sup>p648</sup> element from the list of scripts that will execute when the document has finished

parsing<sup>p659</sup> (i.e. shift out the first entry in the list).

- 6. <u>Queue a global task<sup>p1106</sup></u> on the DOM manipulation task source<sup>p1115</sup> given the <u>Document<sup>p128</sup></u>'s relevant global object<sup>p1071</sup> to run the following substeps:
  - Set the Document<sup>p128</sup>'s load timing info<sup>p132</sup>'s DOM content loaded event start time<sup>p132</sup> to the current high resolution time given the Document<sup>p128</sup>'s relevant global object<sup>p1071</sup>.
  - Fire an event named DOMContentLoaded<sup>p1450</sup> at the Document<sup>p128</sup> object, with its <u>bubbles</u> attribute initialized to true.
  - Set the Document<sup>p128</sup>'s load timing info<sup>p132</sup>'s DOM content loaded event end time<sup>p132</sup> to the current high resolution time given the Document<sup>p128</sup>'s relevant global object<sup>p1071</sup>.
  - Enable the <u>client message queue</u> of the <u>ServiceWorkerContainer</u> object whose associated <u>service worker client</u> is the <u>Document<sup>p128</sup></u> object's <u>relevant settings object<sup>p1071</sup></u>.
  - Invoke WebDriver BiDi DOM content loaded with the Document<sup>p128</sup>'s browsing context<sup>p988</sup>, and a new WebDriver BiDi navigation status whose id is the Document<sup>p128</sup> object's during-loading navigation ID for WebDriver BiDi<sup>p129</sup>, status is "pending", and url is the Document<sup>p128</sup> object's URL.
- Spin the event loop<sup>p1113</sup> until the set of scripts that will execute as soon as possible<sup>p659</sup> and the list of scripts that will execute in order as soon as possible<sup>p659</sup> are empty.
- 8. <u>Spin the event loop plill</u> until there is nothing that **delays the load event** in the <u>Document place</u>.
- Queue a global task<sup>p1106</sup> on the DOM manipulation task source<sup>p1115</sup> given the Document<sup>p128</sup>'s relevant global object<sup>p1071</sup> to run the following steps:
  - 1. Update the current document readiness<sup>p132</sup> to "complete".
  - 2. If the <u>Document<sup>p128</sup></u> object's <u>browsing context<sup>p988</sup></u> is null, then abort these steps.
  - 3. Let window be the Document <sup>p128</sup>'s relevant global object <sup>p1071</sup>.
  - Set the <u>Document<sup>p128</sup></u>'s load timing info<sup>p132</sup>'s load event start time<sup>p132</sup> to the current high resolution time given window.
  - 5. <u>Fire an event named load plass</u> at *window*, with *legacy target override flag* set.
  - Invoke WebDriver BiDi load complete with the Document<sup>p128</sup>'s browsing context<sup>p988</sup>, and a new WebDriver BiDi navigation status whose id is the Document<sup>p128</sup> object's during-loading navigation ID for WebDriver BiDi<sup>p129</sup>, status is "complete", and url is the Document<sup>p128</sup> object's URL.
  - 7. Set the <u>Document<sup>p128</sup></u> object's <u>during-loading navigation ID for WebDriver BiDi<sup>p129</sup></u> to null.
  - Set the <u>Document<sup>p128</sup>'s load timing info<sup>p132</sup>'s load event end time<sup>p132</sup></u> to the <u>current high resolution time</u> given window.
  - 9. Assert: Document<sup>p128</sup>'s page showing<sup>p1052</sup> is false.
  - 10. Set the <u>Document<sup>p128</sup></u>'s <u>page showing<sup>p1052</sup></u> flag to true.
  - 11. Fire a page transition event<sup>p974</sup> named pageshow<sup>p1452</sup> at window with false.
  - 12. <u>Completely finish loading p1052</u> the <u>Document p128</u>.
  - 13. <u>Queue the navigation timing entry</u> for the <u>Document<sup>p128</sup></u>.
- 10. If the Document <sup>p128</sup>'s print when loaded <sup>p1149</sup> flag is set, then run the printing steps <sup>p1150</sup>.
- 11. The <u>Document p128</u> is now ready for post-load tasks.

When the user agent is to **abort a parser**, it must run the following steps:

- 1. Throw away any pending content in the input stream<sup>p1265</sup>, and discard any future content that would have been added to it.
- 2. <u>Stop the speculative HTML parser<sup>p1342</sup></u> for this HTML parser.

- 3. Update the current document readiness<sup>p132</sup> to "interactive".
- 4. Pop all the nodes off the stack of open elements<sup>p1267</sup>.
- 5. Update the current document readiness<sup>p132</sup> to "complete".

## 13.2.8 Speculative HTML parsing §p13

User agents may implement an optimization, as described in this section, to speculatively fetch resources that are declared in the HTML markup while the HTML parser is waiting for a pending parsing-blocking script<sup>p659</sup> to be fetched and executed, or during normal parsing, at the time an element is created for a token<sup>p1301</sup>. While this optimization is not defined in precise detail, there are some rules to consider for interoperability.

Each <u>HTML parser<sup>p1252</sup></u> can have an **active speculative HTML parser**. It is initially null.

The **speculative HTML parser** must act like the normal HTML parser (e.g., the tree builder rules apply), with some exceptions:

• The state of the normal HTML parser and the document itself must not be affected.

## Example

For example, the <u>next input character<sup>p1266</sup></u> or the <u>stack of open elements<sup>p1267</sup></u> for the normal HTML parser is not affected by the speculative HTML parser<sup>p1341</sup>.

- Bytes pushed into the HTML parser's input byte stream<sup>p1258</sup> must also be pushed into the speculative HTML parser's input byte stream<sup>p1258</sup>. Bytes read from the streams must be independent.
- The result of the speculative parsing is primarily a series of <u>speculative fetches<sup>p1341</sup></u>. Which kinds of resources to speculatively fetch is implementation-defined, but user agents must not speculatively fetch resources that would not be fetched with the normal HTML parser, under the assumption that the script that is blocking the HTML parser does nothing.

#### Note

It is possible that the same markup is seen multiple times from the speculative HTML parser<sup>p1341</sup> and then the normal HTML parser. It is expected that duplicated fetches will be prevented by caching rules, which are not yet fully specified.

A **speculative fetch** for a <u>speculative mock element p1342</u> *element* must follow these rules:

Should some of these things be applied to the document "for real", even though they are found speculatively?

- If the speculative HTML parser<sup>p1341</sup> encounters one of the following elements, then act as if that element is processed for the purpose of its effect of subsequent speculative fetches.
  - A <u>base<sup>p172</sup></u> element.

  - A meta<sup>p186</sup> element whose http-equiv<sup>p192</sup> attribute is in the <u>Content security policy<sup>p196</sup></u> state.
     A meta<sup>p186</sup> element whose name<sup>p187</sup> attribute is an <u>ASCII case-insensitive</u> match for "referrer<sup>p189</sup>".
     A meta<sup>p186</sup> element whose name<sup>p187</sup> attribute is an <u>ASCII case-insensitive</u> match for "viewport". (This can affect whether a media query list matches the environment<sup>p94</sup>.) [CSSDEVICEADAPT]<sup>p1456</sup>
- Let url be the URL that element would fetch if it was processed normally. If there is no such URL or if it is the empty string, then do nothing. Otherwise, if <u>url</u> is already in the list of speculative fetch URLs<sup>p1341</sup>, then do nothing. Otherwise, fetch <u>url</u> as if the element was processed normally, and add url to the list of speculative fetch URLs<sup>p1341</sup>.

Each Document<sup>p128</sup> has a list of speculative fetch URLs, which is a list of URLs, initially empty.

To start the speculative HTML parser for an instance of an HTML parser parser:

1. Optionally, return.

#### Note

This step allows user agents to opt out of speculative HTML parsing.

2. If *parser*'s active speculative HTML parser<sup>p1341</sup> is not null, then stop the speculative HTML parser<sup>p1342</sup> for *parser*.

## Note

This can happen when <u>document.write()<sup>p1134</sup></u> writes another parser-blocking script. For simplicity, this specification always restarts speculative parsing, but user agents can implement a more efficient strategy, so long as the end result is equivalent.

- 3. Let *speculativeParser* be a new <u>speculative HTML parser<sup>p1341</sup></u>, with the same state as *parser*.
- Let speculativeDoc be a new isomorphic representation of parser's <u>Document<sup>p128</sup></u>, where all elements are instead <u>speculative</u> mock elements<sup>p1342</sup>. Let speculativeParser parse into speculativeDoc.
- 5. Set *parser*'s <u>active speculative HTML parser<sup>p1341</sup></u> to *speculativeParser*.
- 6. In parallel<sup>p43</sup>, run speculativeParser until it is stopped or until it reaches the end of its input stream<sup>p1265</sup>.

#### To stop the speculative HTML parser for an instance of an HTML parser parser:

- 1. Let speculativeParser be parser's <u>active speculative HTML parser<sup>p1341</sup></u>.
- 2. If *speculativeParser* is null, then return.
- Throw away any pending content in speculativeParser's input stream<sup>p1265</sup>, and discard any future content that would have been added to it.
- 4. Set *parser*'s <u>active speculative HTML parser<sup>p1341</sup></u> to null.

The <u>speculative HTML parser<sup>p1341</sup></u> will create <u>speculative mock elements<sup><math>p1342</sup></u> instead of normal elements. DOM operations that the tree builder normally does on elements are expected to work appropriately on speculative mock elements.</u></sup></u></sup>

#### A **speculative mock element** is a struct with the following items:

- A string namespace, corresponding to an element's namespace.
- A string local name, corresponding to an element's local name.
- A list attribute list, corresponding to an element's attribute list.
- A list children, corresponding to an element's children.

## To create a speculative mock element given a namespace, tagName, and attributes:

- 1. Let *element* be a new <u>speculative mock element</u><sup>p1342</sup>.
- 2. Set *element*'s <u>namespace<sup>p1342</sup></u> to *namespace*.
- 3. Set *element*'s local name  $p^{1342}$  to *tagName*.
- 4. Set *element*'s <u>attribute list<sup>p1342</sup></u> to attributes.
- 5. Set *element*'s <u>children<sup>p1342</sup></u> to a new empty <u>list</u>.
- 6. Optionally, perform a <u>speculative fetch<sup>p1341</sup></u> for *element*.
- 7. Return element.

When the tree builder says to insert an element into a  $template^{p666}$  element's  $template contents^{p667}$ , if that is a speculative mock element<sup>p1342</sup>, and the  $template^{p666}$  element's  $template contents^{p667}$  is not a <u>ShadowRoot</u> node, instead do nothing. URLs found speculatively inside non-declarative-shadow-root  $template^{p666}$  elements might themselves be templates, and must not be speculatively fetched.

## 13.2.9 Coercing an HTML DOM into an infoset §P13

When an application uses an <u>HTML parser<sup>p1252</sup></u> in conjunction with an XML pipeline, it is possible that the constructed DOM is not compatible with the XML tool chain in certain subtle ways. For example, an XML toolchain might not be able to represent attributes with the name xmlns, since they conflict with the Namespaces in XML syntax. There is also some data that the <u>HTML parser<sup>p1252</sup></u> generates that isn't included in the DOM itself. This section specifies some rules for handling these issues.

If the XML API being used doesn't support DOCTYPEs, the tool may drop DOCTYPEs altogether.

If the XML API doesn't support attributes in no namespace that are named "xmlns", attributes whose names start with "xmlns:", or attributes in the XMLNS namespace, then the tool may drop such attributes.

The tool may annotate the output with any namespace declarations required for proper operation.

If the XML API being used restricts the allowable characters in the local names of elements and attributes, then the tool may map all element and attribute local names that the API wouldn't support to a set of names that *are* allowed, by replacing any character that isn't supported with the uppercase letter U and the six digits of the character's code point when expressed in hexadecimal, using digits 0-9 and capital letters A-F as the symbols, in increasing numeric order.

#### Example

For example, the element name foo<bar, which can be output by the <u>HTML parser<sup>p1252</sup></u>, though it is neither a legal HTML element name nor a well-formed XML element name, would be converted into fooU00003Cbar, which *is* a well-formed XML element name (though it's still not legal in HTML by any means).

#### Example

As another example, consider the attribute xlink:href. Used on a MathML element, it becomes, after being <u>adjusted pl304</u>, an attribute with a prefix "xlink" and a local name "href". However, used on an HTML element, it becomes an attribute with no prefix and the local name "xlink:href", which is not a valid NCName, and thus might not be accepted by an XML API. It could thus get converted, becoming "xlinkU00003Ahref".

## Note

The resulting names from this conversion conveniently can't clash with any attribute generated by the <u>HTML parser<sup>p1252</sup></u>, since those are all either lowercase or those listed in the <u>adjust foreign attributes <sup>p1304</sup></u> algorithm's table.</u></sup></u></sup>

If the XML API restricts comments from having two consecutive U+002D HYPHEN-MINUS characters (--), the tool may insert a single U+0020 SPACE character between any such offending characters.

If the XML API restricts comments from ending in a U+002D HYPHEN-MINUS character (-), the tool may insert a single U+0020 SPACE character at the end of such comments.

If the XML API restricts allowed characters in character data, attribute values, or comments, the tool may replace any U+000C FORM FEED (FF) character with a U+0020 SPACE character, and any other literal non-XML character with a U+FFFD REPLACEMENT CHARACTER.

If the tool has no way to convey out-of-band information, then the tool may drop the following information:

- · Whether the document is set to no-quirks mode, limited-quirks mode, or quirks mode
- The association between form controls and forms that aren't their nearest <u>form<sup>p510</sup></u> element ancestor (use of the <u>form</u> element pointer<sup>p1270</sup> in the parser)
- The template contents<sup>p667</sup> of any template<sup>p666</sup> elements.

#### Note

The mutations allowed by this section apply after the <u>HTML parser</u><sup>p1252</sup>'s rules have been applied. For example, a <a::> start tag will be closed by a </a::> end tag, and never by a </aU00003AU00003A> end tag, even if the user agent is using the rules above to then generate an actual element in the DOM with the name aU00003AU00003A for that start tag.

#### 13.2.10 An introduction to error handling and strange cases in the parser §P13

This section is non-normative.

This section examines some erroneous markup and discusses how the <u>HTML parser<sup>p1252</sup></u> handles these cases.

## **13.2.10.1 Misnested tags: <b><i></b></i>**

This section is non-normative.

The most-often discussed example of erroneous markup is as follows:

1<b>2<i>3</b>4</i>5

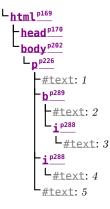
The parsing of this markup is straightforward up to the "3". At this point, the DOM looks like this:

```
html<sup>p169</sup>
head<sup>p179</sup>
body<sup>p202</sup>
#<u>p<sup>p226</sup></u>
#text: 1
<u>b<sup>p289</sup></u>
#text: 2
<u>i<sup>p288</sup></u>
#text: 3
```

Here, the stack of open elements<sup>p1267</sup> has five elements on it:  $html^{p169}$ ,  $body^{p202}$ ,  $p^{p226}$ ,  $b^{p289}$ , and  $i^{p288}$ . The list of active formatting elements<sup>p1269</sup> just has two:  $b^{p289}$  and  $i^{p288}$ . The insertion mode<sup>p1266</sup> is "in body<sup>p1313</sup>".

Upon receiving the end tag token with the tag name "b", the "adoption agency algorithm  $p^{1322}$ " is invoked. This is a simple case, in that the *formatting element* is the  $p^{289}$  element, and there is no *furthest block*. Thus, the stack of open elements  $p^{1267}$  ends up with just three elements:  $html^{p169}$ ,  $body^{p202}$ , and  $p^{p226}$ , while the list of active formatting elements  $p^{1269}$  has just one:  $p^{288}$ . The DOM tree is unmodified at this point.

The next token is a character ("4"), triggers the reconstruction of the active formatting elements  $p^{1270}$ , in this case just the  $1^{p288}$  element. A new  $1^{p288}$  element is thus created for the "4" Text node. After the end tag token for the "i" is also received, and the "5" Text node is inserted, the DOM looks as follows:



## 13.2.10.2 Misnested tags: <b></b>

This section is non-normative.

A case similar to the previous one is the following:

<b>12</b>3

Up to the "2" the parsing here is straightforward:

```
html<sup>p169</sup>

head<sup>p170</sup>

body<sup>p202</sup>

h<sup>p289</sup>

#text: 1

p<sup>226</sup>
```

L<u>#text</u>: 2

The interesting part is when the end tag token with the tag name "b" is parsed.

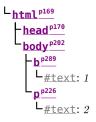
Before that token is seen, the stack of open elements<sup>p1267</sup> has four elements on it:  $html^{p169}$ ,  $body^{p202}$ ,  $b^{p209}$ , and  $p^{p226}$ . The list of active formatting elements<sup>p1269</sup> just has the one:  $b^{p209}$ . The insertion mode<sup>p1266</sup> is "in body<sup>p1313</sup>".

Upon receiving the end tag token with the tag name "b", the "adoption agency algorithm<sup>p1322</sup>" is invoked, as in the previous example. However, in this case, there *is* a *furthest block*, namely the  $p^{p226}$  element. Thus, this time the adoption agency algorithm isn't skipped over.

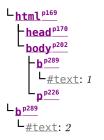
The *common ancestor* is the <u>body</u><sup>p202</sup> element. A conceptual "bookmark" marks the position of the  $b^{p289}$  in the <u>list of active formatting</u> elements<sup>p1269</sup>, but since that list has only one element in it, the bookmark won't have much effect.

As the algorithm progresses, node ends up set to the formatting element ( $b^{p289}$ ), and last node ends up set to the furthest block ( $p^{p226}$ ).

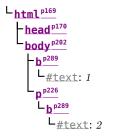
The *last node* gets appended (moved) to the *common ancestor*, so that the DOM looks like:



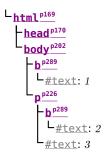
A new  $b^{p289}$  element is created, and the children of the  $p^{p226}$  element are moved to it:



Finally, the new  $\mathbf{b}^{p289}$  element is appended to the  $\mathbf{p}^{p226}$  element, so that the DOM looks like:



The  $b^{p289}$  element is removed from the list of active formatting elements<sup>p1269</sup> and the stack of open elements<sup>p1267</sup>, so that when the "3" is parsed, it is appended to the  $p^{p226}$  element:



## 13.2.10.3 Unexpected markup in tables $S^{p13}$

This section is non-normative.

Error handling in tables is, for historical reasons, especially strange. For example, consider the following markup:

```
<b>aaa<bbb</table>ccc
```

The highlighted  $b^{p289}$  element start tag is not allowed directly inside a table like that, and the parser handles this case by placing the element *before* the table. (This is called *foster parenting*<sup>p1300</sup>.) This can be seen by examining the DOM tree as it stands just after the <u>table</u><sup>p474</sup> element's start tag has been seen:

html<sup>p169</sup> head<sup>p170</sup>

> body<sup>p202</sup> Lable<sup>p474</sup>

...and then immediately after the  $b^{p289}$  element start tag has been seen:

html<sup>p169</sup> head<sup>p170</sup> body<sup>p202</sup> b<sup>p289</sup> table<sup>p474</sup>

At this point, the stack of open elements<sup>p1267</sup> has on it the elements  $html^{p169}$ ,  $body^{p202}$ ,  $table^{p474}$ , and  $b^{p289}$  (in that order, despite the resulting DOM tree); the list of active formatting elements<sup>p1269</sup> just has the  $b^{p289}$  element in it; and the insertion mode<sup>p1266</sup> is "in table<sup>p1325</sup>".

The  $tr^{p488}$  start tag causes the  $b^{p289}$  element to be popped off the stack and a  $tbody^{p485}$  start tag to be implied; the  $tbody^{p485}$  and  $tr^{p488}$  elements are then handled in a rather straight-forward manner, taking the parser through the "in table body<sup>p1328</sup>" and "in row<sup>p1329</sup>" insertion modes, after which the DOM looks as follows:

html<sup>p169</sup> head<sup>p170</sup> body<sup>p202</sup> b<sup>p289</sup> table<sup>p474</sup> tbody<sup>p485</sup> tr<sup>p488</sup>

Here, the stack of open elements <sup>p1267</sup> has on it the elements  $html^{p169}$ ,  $body^{p202}$ ,  $table^{p474}$ ,  $tbody^{p485}$ , and  $tr^{p488}$ ; the list of active formatting elements <sup>p1269</sup> still has the  $b^{p289}$  element in it; and the insertion mode <sup>p1266</sup> is "in row <sup>p1329</sup>".

The  $td^{p490}$  element start tag token, after putting a  $td^{p490}$  element on the tree, puts a marker<sup>p1269</sup> on the list of active formatting elements<sup>p1269</sup> (it also switches to the "in cell<sup>p1330</sup>" insertion mode<sup>p1266</sup>).

html<sup>p169</sup> head<sup>p170</sup> body<sup>p202</sup> b<sup>p289</sup> table<sup>p474</sup> tbody<sup>p485</sup> tr<sup>p488</sup> td<sup>p490</sup>

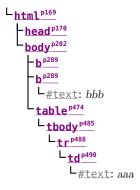
The marker<sup>p1269</sup> means that when the "aaa" character tokens are seen, no **b**<sup>p289</sup> element is created to hold the resulting <u>Text</u> node:

html<sup>p169</sup> head<sup>p170</sup> body<sup>p202</sup> b<sup>p289</sup> table<sup>p474</sup> L tbody <sup>p485</sup> L tr<sup>p488</sup> L td <sup>p499</sup> L #text: aaa

The end tags are handled in a straight-forward manner; after handling them, the <u>stack of open elements <sup>p1267</sup></u> has on it the elements <u>html<sup>p169</sup></u>, <u>body<sup>p202</sup></u>, <u>table<sup>p474</sup></u>, and <u>tbody<sup>p485</sup></u>; the <u>list of active formatting elements<sup>p1269</sup></u> still has the <u>b<sup>p289</sup></u> element in it (the <u>marker<sup>p1269</sup></u> having been removed by the "td" end tag token); and the <u>insertion mode<sup>p1266</sup></u> is "in table body<sup>p1328</sup>".

Thus it is that the "bbb" character tokens are found. These trigger the "in table text<sup>p1327</sup>" insertion mode to be used (with the original insertion mode<sup>p1266</sup> set to "in table body<sup>p1328</sup>"). The character tokens are collected, and when the next token (the table<sup>p474</sup> element end tag) is seen, they are processed as a group. Since they are not all spaces, they are handled as per the "anything else" rules in the "in table<sup>p1325</sup>" insertion mode, which defer to the "in body<sup>p1313</sup>" insertion mode but with foster parenting<sup>p1300</sup>.

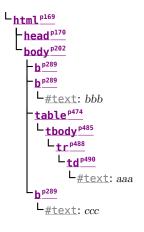
When the active formatting elements are reconstructed  $p^{1270}$ , a  $b^{p^{289}}$  element is created and foster parented  $p^{1300}$ , and then the "bbb" Text node is appended to it:



The stack of open elements<sup>p1267</sup> has on it the elements  $html^{p169}$ ,  $body^{p202}$ ,  $table^{p474}$ ,  $tbody^{p485}$ , and the new  $b^{p289}$  (again, note that this doesn't match the resulting tree!); the list of active formatting elements<sup>p1269</sup> has the new  $b^{p289}$  element in it; and the insertion mode<sup>p1266</sup> is still "in table body<sup>p1328</sup>".

Had the character tokens been only <u>ASCII whitespace</u> instead of "bbb", then that <u>ASCII whitespace</u> would just be appended to the <u>tbody</u><sup>p485</sup> element.

Finally, the <u>table<sup>p474</sup></u> is closed by a "table" end tag. This pops all the nodes from the <u>stack of open elements<sup>p1267</sup></u> up to and including the <u>table<sup>p474</sup></u> element, but it doesn't affect the <u>list of active formatting elements<sup>p1269</sup></u>, so the "ccc" character tokens after the table result in yet another <u>b<sup>p289</sup></u> element being created, this time after the table:



## 13.2.10.4 Scripts that modify the page as it is being parsed $\, \$^{{\rm p13}}$

This section is non-normative.

Consider the following markup, which for this example we will assume is the document with <u>URL</u> https://example.com/inner, being rendered as the content of an <u>iframe<sup>p387</sup></u> in another document with the <u>URL</u> https://example.com/outer:

```
<div id=a>
<script>
var div = document.getElementById('a');
parent.document.body.appendChild(div);
</script>
alert(document.URL);
</div>
<script>
alert(document.URL);
</script>
alert(document.URL);
```

Up to the first "script" end tag, before the script is parsed, the result is relatively straightforward:

After the script is parsed, though, the  $div^{p253}$  element and its child script element are gone:

Lhtml<sup>p169</sup> Lhead<sup>p170</sup> body<sup>p202</sup>

They are, at this point, in the <u>Document<sup>p128</sup></u> of the aforementioned outer <u>browsing context<sup>p987</sup></u>. However, the <u>stack of open elements<sup>p1267</sup></u> still contains the <u>div<sup>p253</sup></u> element.

Thus, when the second <u>script<sup>p648</sup></u> element is parsed, it is inserted *into the outer* <u>Document<sup>p128</sup></u> *object*.

Those parsed into different <u>Document<sup>p128</sup></u>s than the one the parser was created for do not execute, so the first alert does not show.

Once the  $div^{p253}$  element's end tag is parsed, the  $div^{p253}$  element is popped off the stack, and so the next  $script^{p648}$  element is in the inner Document<sup>p128</sup>:

```
html<sup>p169</sup>
head<sup>p170</sup>
body<sup>p202</sup>
script<sup>p648</sup>
L#text: alert(document.URL);
```

This script does execute, resulting in an alert that says "https://example.com/inner".

## 13.2.10.5 The execution of scripts that are moving across multiple documents $\,\S^{{\scriptscriptstyle p}13}$

This section is non-normative.

Elaborating on the example in the previous section, consider the case where the second <u>script<sup>p648</sup></u> element is an external script (i.e. one with a <u>src<sup>p649</sup></u> attribute). Since the element was not in the parser's <u>Document<sup>p128</sup></u> when it was created, that external script is not even downloaded.

In a case where a <u>script<sup>p648</sup></u> element with a <u>src<sup>p649</sup></u> attribute is parsed normally into its parser's <u>Document<sup>p128</sup></u>, but while the external script is being downloaded, the element is moved to another document, the script continues to download, but does not execute.

## Note

In general, moving script<sup>p648</sup> elements between Document<sup>p128</sup>s is considered a bad practice.

## 13.2.10.6 Unclosed formatting elements $\delta^{p13}$

This section is non-normative.

The following markup shows how nested formatting elements (such as  $b^{p289}$ ) get collected and continue to be applied even as the elements they are contained in are closed, but that excessive duplicates are thrown away.

```
<!DOCTYPE html>
<b class=x><b class=x><b>class=x><b>X
X
<b><b class=x><b>X
</b></b></b>X
</b></b>X
```

The resulting DOM tree is as follows:

```
DOCTYPE: html
    -head<sup>p170</sup>
    body<sup>p202</sup>
          p<sup>p226</sup>
            L_{b^{p289}} class^{p152} = "x"
                 Lb<sup>p289</sup> class<sup>p152</sup>="x"
                     -h<sup>p289</sup>
                         Lb<sup>p289</sup> class<sup>p152</sup>="x"
                             L_{b^{p289}} \underline{class}^{p152} = "x"
                                  b<sup>p289</sup>
                                      L<u>#text</u>: X∉
           p<sup>p226</sup>
            Lb<sup>p289</sup> class<sup>p152</sup>="x"
                 Lh<sup>p289</sup>
                     b^{p289} <u>class</u> b^{p152} = x^{m}
                         Lb<sup>p289</sup> class<sup>p152</sup>="x"
                             Lb<sup>p289</sup>
                                  ∟<u>#text</u>: X¢
           p<sup>p226</sup>
            <u>b</u><sup>p289</sup> <u>class</u><sup>p152</sup>="x"
                 Lh<sup>p289</sup>
                     Lb<sup>p289</sup> class<sup>p152</sup>="x"
                         L<u>b<sup>p289</sup></u> <u>class<sup>p152</sup></u>="x"
                              Lb<sup>p289</sup>
                                  b<sup>p289</sup>
                                      L <u>b</u><sup>p289</sup> <u>class</u><sup>p152</sup>="X"
                                           L<sub>b</sub><sup>p289</sup>
                                               ∟<sub>#text: X</sub>¢
            0<sup>p226</sup>
            ∟<u>#text</u>: X¢
```

Note how the second  $p^{p226}$  element in the markup has no explicit  $b^{p289}$  elements, but in the resulting DOM, up to three of each kind of formatting element (in this case three  $b^{p289}$  elements with the class attribute, and two unadorned  $b^{p289}$  elements) get reconstructed before the element's "X".

Also note how this means that in the final paragraph only six  $b^{p289}$  end tags are needed to completely clear the list of active formatting elements <sup>p1269</sup>, even though nine  $b^{p289}$  start tags have been seen up to this point.

## 13.3 Serializing HTML fragments §p13

For the purposes of the following algorithm, an element **serializes as void** if its element type is one of the <u>void elements<sup>p1241</sup></u>, or is <u>basefont<sup>p1407</sup></u>, <u>bgsound<sup>p1406</sup></u>, <u>frame<sup>p1413</sup></u>, <u>keygen<sup>p1406</sup></u>, or <u>param<sup>p1406</sup></u>.

The following steps form the HTML fragment serialization algorithm. The algorithm takes as input a DOM Element, Document<sup>p128</sup>,

or <u>DocumentFragment</u> referred to as the node, a boolean serializableShadowRoots, and a sequence<ShadowRoot> shadowRoots, and returns a string.

## Note

This algorithm serializes the children of the node being serialized, not the node itself.

- 1. If the node serializes as void <sup>p1349</sup>, then return the empty string.
- 2. Let *s* be a string, and initialize it to the empty string.
- If the node is a template<sup>p666</sup> element, then let the node instead be the template<sup>p666</sup> element's template contents<sup>p667</sup> (a DocumentFragment node).
- 4. If current node is a shadow host, then:
  - 1. Let shadow be current node's shadow root.
  - 2. If one of the following is true:
    - serializableShadowRoots is true and shadow's serializable is true; or
    - shadowRoots contains shadow,

#### then:

- 1. Append "<template shadowrootmode="".
- 2. If shadow's mode is "open", then append "open". Otherwise, append "closed".
- 3. Append """.
- 4. If shadow's delegates focus is set, then append " shadowrootdelegates focus=""".
- 5. If shadow's serializable<sup>p115</sup> is set, then append " shadowrootserializable=""".
- 6. If shadow's clonable is set, then append " shadowrootclonable=""".
- 7. Append ">".
- 8. Append the value of running the <u>HTML fragment serialization algorithm<sup>p1349</sup></u> with *shadow*, *serializableShadowRoots*, and *shadowRoots* (thus recursing into this algorithm for that element).
- 9. Append "</template>".
- 5. For each child node of the node, in tree order, run the following steps:
  - 1. Let *current node* be the child node being processed.
  - 2. Append the appropriate string from the following list to s:

#### ↔ If current node is an Element

If current node is an element in the <u>HTML namespace</u>, the <u>MathML namespace</u>, or the <u>SVG namespace</u>, then let *tagname* be *current node*'s local name. Otherwise, let *tagname* be *current node*'s qualified name.

Append a U+003C LESS-THAN SIGN character (<), followed by tagname.

## Note

For <u>HTML elements<sup>p45</sup></u> created by the <u>HTML parser<sup>p1252</sup></u> or <u>createElement()</u>, tagname will be lowercase.

If *current node*'s <u>is value</u> is not null, and the element does not have an <u>is<sup>p754</sup></u> attribute in its attribute list, then append the string " is="", followed by *current node*'s <u>is value escaped as described below<sup>p1354</sup></u> in *attribute mode*, followed by a U+0022 QUOTATION MARK character (").

For each attribute that the element has, append a U+0020 SPACE character, the <u>attribute's serialized name</u> as described below<sup>p1351</sup>, a U+003D EQUALS SIGN character (=), a U+0022 QUOTATION MARK character ("), the attribute's value, <u>escaped as described below<sup>p1354</sup></u> in *attribute mode*, and a second U+0022 QUOTATION MARK character (").

An **attribute's serialized name** for the purposes of the previous paragraph must be determined as follows:

## ↔ If the attribute has no namespace

The attribute's serialized name is the attribute's local name.

#### Note

For attributes on <u>HTML elements<sup>p45</sup></u> set by the <u>HTML parser<sup>p1252</sup></u> or by <u>setAttribute()</u>, the local name will be lowercase.

#### → If the attribute is in the XML namespace

The attribute's serialized name is the string "xml:" followed by the attribute's local name.

- → If the attribute is in the <u>XMLNS namespace</u> and the attribute's local name is xmlns The attribute's serialized name is the string "xmlns".
- → If the attribute is in the XMLNS namespace and the attribute's local name is not xmlns The attribute's serialized name is the string "xmlns:" followed by the attribute's local name.

#### ↔ If the attribute is in the XLink namespace

The attribute's serialized name is the string "xlink:" followed by the attribute's local name.

#### → If the attribute is in some other namespace

The attribute's serialized name is the attribute's qualified name.

While the exact order of attributes is <u>implementation-defined</u>, and may depend on factors such as the order that the attributes were given in the original markup, the sort order must be stable, such that consecutive invocations of this algorithm serialize an element's attributes in the same order.

Append a U+003E GREATER-THAN SIGN character (>).

If current node serializes as void <sup>p1349</sup>, then continue on to the next child node at this point.

Append the value of running the HTML fragment serialization algorithm<sup>p1349</sup> with *current node*, *serializableShadowRoots*, and *shadowRoots* (thus recursing into this algorithm for that node), followed by a U+003C LESS-THAN SIGN character (<), a U+002F SOLIDUS character (/), *tagname* again, and finally a U+003E GREATER-THAN SIGN character (>).

#### → If current node is a <u>Text</u> node

If the parent of *current node* is a <u>style<sup>p197</sup></u>, <u>script<sup>p648</sup></u>, <u>xmp<sup>p1407</sup></u>, <u>iframe<sup>p387</sup></u>, <u>noembed<sup>p1406</sup></u>, <u>noframes<sup>p1406</sup></u>, or <u>plaintext<sup>p1406</sup></u> element, or if the parent of *current node* is a <u>noscript<sup>p664</sup></u> element and <u>scripting is</u> <u>enabled<sup>p1071</sup></u> for the node, then append the value of *current node*'s <u>data</u> literally.

Otherwise, append the value of *current node*'s data, escaped as described below<sup>p1354</sup>.

## ↔ If current node is a <u>Comment</u>

Append "<! --" (U+003C LESS-THAN SIGN, U+0021 EXCLAMATION MARK, U+002D HYPHEN-MINUS, U+002D HYPHEN-MINUS), followed by the value of *current node*'s data, followed by the literal string "-->" (U+002D HYPHEN-MINUS, U+002D HYPHEN-MINUS, U+003E GREATER-THAN SIGN).

#### ↔ If current node is a ProcessingInstruction

Append "<?" (U+003C LESS-THAN SIGN, U+003F QUESTION MARK), followed by the value of *current node*'s target IDL attribute, followed by a single U+0020 SPACE character, followed by the value of *current node*'s <u>data</u>, followed by a single U+003E GREATER-THAN SIGN character (>).

#### → If current node is a <u>DocumentType</u>

Append "<!DOCTYPE" (U+003C LESS-THAN SIGN, U+0021 EXCLAMATION MARK, U+0044 LATIN CAPITAL LETTER D, U+004F LATIN CAPITAL LETTER O, U+0043 LATIN CAPITAL LETTER C, U+0054 LATIN CAPITAL LETTER T, U+0059 LATIN CAPITAL LETTER Y, U+0050 LATIN CAPITAL LETTER P, U+0045 LATIN CAPITAL LETTER E), followed by a space (U+0020 SPACE), followed by the value of *current node*'s <u>name</u>, followed by ">" (U+003E GREATER-THAN SIGN).

#### ∆Warning!

It is possible that the output of this algorithm, if parsed with an <u>HTML parser<sup>p1252</sup></u>, will not return the original tree structure. Tree structures that do not roundtrip a serialize and reparse step can also be produced by the <u>HTML</u> <u>parser<sup>p1252</sup></u> itself, although such cases are typically non-conforming.

## Example

For instance, if a <u>textarea<sup>p575</sup></u> element to which a Comment node has been appended is serialized and the output is then reparsed, the comment will end up being displayed in the text control. Similarly, if, as a result of DOM manipulation, an element contains a comment that contains "-->", then when the result of serializing the element is parsed, the comment will be truncated at that point and the rest of the comment will be interpreted as markup. More examples would be making a <u>script<sup>p648</sup></u> element contain a <u>Text</u> node with the text string "</script>", or having a  $p^{p226}$  element that contains a <u>ul<sup>p236</sup></u> element (as the <u>ul<sup>p236</sup></u> element's <u>start</u> tag<sup>p1242</sup> would imply the end tag for the  $p^{p226}$ ).

This can enable cross-site scripting attacks. An example of this would be a page that lets the user enter some font family names that are then inserted into a CSS style<sup>p197</sup> block via the DOM and which then uses the innerHTML<sup>p139</sup> IDL attribute to get the HTML serialization of that style<sup>p197</sup> element: if the user enters "</style><script>attack</script>" as a font family name, innerHTML<sup>p1139</sup> will return markup that, if parsed in a different context, would contain a script<sup>p648</sup> node, even though no script<sup>p648</sup> node existed in the original DOM.

#### Example

For example, consider the following markup:

<form id="outer"><div></form><form id="inner"><input>

This will be parsed into:

```
L html <sup>p169</sup>

head <sup>p170</sup>

body <sup>p202</sup>

L form <sup>p510</sup> id <sup>p152</sup>="outer"

L div <sup>p253</sup>

L form <sup>p510</sup> id <sup>p152</sup>="inner"

L input <sup>p517</sup>
```

The  $input^{p517}$  element will be associated with the inner  $form^{p510}$  element. Now, if this tree structure is serialized and reparsed, the <form id="inner"> start tag will be ignored, and so the  $input^{p517}$  element will be associated with the outer  $form^{p510}$  element instead.

```
<html><head></head><form id="outer"><div><form
id="inner"><input></form></div></form></body></html>

<html<sup>p169</sup>

head<sup>p170</sup>
```

```
-body<sup>p202</sup>
└<u>form<sup>p510</sup> id<sup>p152</sup></u>="outer"
└<u>div<sup>p253</sup></u>
└input<sup>p517</sup>
```

## Example

As another example, consider the following markup:

<a><a>

This will be parsed into:

```
 \underbrace{\begin{array}{c} html^{p169} \\ head^{p170} \\ body^{p202} \\ a^{p254} \end{array}}
```

```
<u>a<sup>p254</sup></u>
table<sup>p474</sup>
```

That is, the  $a^{p254}$  elements are nested, because the second  $a^{p254}$  element is <u>foster parented</u><sup>p1300</sup>. After a serialize-reparse roundtrip, the  $a^{p254}$  elements and the <u>table</u><sup>p474</sup> element would all be siblings, because the second <a> start tag implicitly closes the first  $a^{p254}$  element.

<html><head></head></body><a><a></a></a></body></html>

html<sup>p169</sup>
head<sup>p170</sup>
body<sup>p202</sup>
a<sup>p254</sup>
a<sup>p254</sup>
table<sup>p474</sup>

For historical reasons, this algorithm does not round-trip an initial U+000A LINE FEED (LF) character in  $pre^{p230}$ ,  $textarea^{p575}$ , or listing<sup>p1406</sup> elements, even though (in the first two cases) the markup being round-tripped can be conforming. The HTML parser<sup>p1252</sup> will drop such a character during parsing, but this algorithm does *not* serialize an extra U+000A LINE FEED (LF) character.

#### Example

For example, consider the following markup:

Hello.

When this document is first parsed, the  $pre^{p230}$  element's <u>child text content</u> starts with a single newline character. After a serialize-reparse roundtrip, the <u>pre<sup>p230</sup></u> element's <u>child text content</u> is simply "Hello.".

Because of the special role of the  $\underline{is}^{p754}$  attribute in signaling the creation of <u>customized built-in elements</u><sup>p754</sup>, in that it provides a mechanism for parsed HTML to set the element's <u>is value</u>, we special-case its handling during serialization. This ensures that an element's <u>is value</u> is preserved through serialize-parse roundtrips.

## Example

When creating a <u>customized built-in element<sup>p754</sup></u> via the parser, a developer uses the <u>is<sup>p754</sup></u> attribute directly; in such cases serialize-parse roundtrips work fine.

```
<script>
```

```
window.SuperP = class extends HTMLParagraphElement {};
customElements.define("super-p", SuperP, { extends: "p" });
</script>
```

<div id="container">Superb!</div>

```
<script>
console.log(container.innerHTML); // 
container.innerHTML = container.innerHTML;
console.log(container.innerHTML); // 
console.assert(container.firstChild instanceof SuperP);
</script>
```

But when creating a customized built-in element via its <u>constructor<sup>p754</sup></u> or via <u>createElement()</u>, the <u>is<sup>p754</sup></u> attribute is not added. Instead, the <u>is value</u> (which is what the custom elements machinery uses) is set without intermediating through an attribute.

```
<script>
container.innerHTML = "";
const p = document.createElement("p", { is: "super-p" });
```

```
container.appendChild(p);
// The is attribute is not present in the DOM:
console.assert(!p.hasAttribute("is"));
// But the element is still a super-p:
console.assert(p instanceof SuperP);
```

</script>

To ensure that serialize-parse roundtrips still work, the serialization process explicitly writes out the element's <u>is value</u> as an <u>is produce</u> attribute:

```
<script>
console.log(container.innerHTML); // 
container.innerHTML = container.innerHTML;
console.log(container.innerHTML); // 
console.assert(container.firstChild instanceof SuperP);
</script>
```

Escaping a string (for the purposes of the algorithm above) consists of running the following steps:

- 1. Replace any occurrence of the "&" character by the string "&".
- 2. Replace any occurrences of the U+00A0 NO-BREAK SPACE character by the string " ".
- 3. If the algorithm was invoked in the attribute mode, replace any occurrences of the """ character by the string """.
- 4. If the algorithm was *not* invoked in the *attribute mode*, replace any occurrences of the "<" character by the string "&lt;", and any occurrences of the ">" character by the string "&gt;".

## 13.4 Parsing HTML fragments §p13

The following steps form the **HTML fragment parsing algorithm**. The algorithm takes as input an <u>Element</u> node, referred to as the **context** element, which gives the context for the parser, *input*, a string to parse, and an optional boolean *allowDeclarativeShadowRoots* (default false). It returns a list of zero or more nodes.

## Note

Parts marked **fragment case** in algorithms in the parser section are parts that only occur if the parser was created for the purposes of this algorithm. The algorithms have been annotated with such markings for informational purposes only; such markings have no normative weight. If it is possible for a condition described as a <u>fragment case<sup>p1354</sup></u> to occur even when the parser wasn't created for the purposes of handling this algorithm, then that is an error in the specification.

- 1. Create a new <u>Document<sup>p128</sup></u> node, and mark it as being an <u>HTML document</u>.
- If the node document of the context<sup>p1354</sup> element is in quirks mode, then let the Document<sup>p128</sup> be in quirks mode. Otherwise, the node document of the context<sup>p1354</sup> element is in limited-quirks mode, then let the Document<sup>p128</sup> be in limited-quirks mode. Otherwise, leave the Document<sup>p128</sup> in no-quirks mode.
- 3. If allowDeclarativeShadowRoots is true, then set the Document<sup>p128</sup>'s allow declarative shadow roots to true.
- 4. Create a new <u>HTML parser<sup>p1252</sup></u>, and associate it with the just created <u>Document<sup>p128</sup></u> node.
- 5. Set the state of the HTML parser<sup>p1252</sup>'s tokenization<sup>p1271</sup> stage as follows, switching on the context<sup>p1354</sup> element:
  - $\hookrightarrow$  **title**<sup>p171</sup>
  - → <u>textarea</u><sup>p575</sup>

Switch the tokenizer to the <u>RCDATA state<sup>p1272</sup></u>.

- Style<sup>p197</sup>
- → xmp<sup>p1407</sup>
- → noembed<sup>p1406</sup>
- → noframes<sup>p1406</sup>

Switch the tokenizer to the <u>RAWTEXT state p1272</u>.

→ script<sup>p648</sup>

Switch the tokenizer to the script data state<sup>p1272</sup>.

→ noscript<sup>p664</sup>

If the scripting flag<sup>p1270</sup> is enabled, switch the tokenizer to the <u>RAWTEXT state<sup>p1272</sup></u>. Otherwise, leave the tokenizer in the <u>data state<sup>p1272</sup></u>.

→ plaintext<sup>p1406</sup>

Switch the tokenizer to the PLAINTEXT state p1273.

→ Any other element

Leave the tokenizer in the data state<sup>p1272</sup>.

## Note

For performance reasons, an implementation that does not report errors and that uses the actual state machine described in this specification directly could use the PLAINTEXT state instead of the RAWTEXT and script data states where those are mentioned in the list above. Except for rules regarding parse errors, they are equivalent, since there is no appropriate end tag token<sup>p1271</sup> in the fragment case, yet they involve far fewer state transitions.

- 6. Let *root* be a new <u>html<sup>p169</sup></u> element with no attributes.
- 7. Append the element *root* to the <u>Document<sup>p128</sup></u> node created above.
- 8. Set up the parser's <u>stack of open elements p1267</u> so that it contains just the single element *root*.
- If the <u>context<sup>p1354</sup></u> element is a <u>template<sup>p666</sup></u> element, push "in template<sup>p1333</sup>" onto the <u>stack of template insertion mode<sup>p1266</sup></u> so that it is the new <u>current template insertion mode<sup>p1266</sup></u>.
- 10. Create a start tag token whose name is the local name of <u>context<sup>p1354</sup></u> and whose attributes are the attributes of <u>context<sup>p1354</sup></u>.

Let this start tag token be the start tag token of the <u>context<sup>p1354</sup></u> node, e.g. for the purposes of determining if it is an <u>HTML</u> integration point<sup><math>p1300</sup>.</u></sup>

11. Reset the parser's insertion mode appropriately<sup>p1266</sup>.

#### Note

The parser will reference the context<sup>p1354</sup> element as part of that algorithm.

- 12. Set the parser's <u>form element pointer<sup>p1270</sup></u> to the nearest node to the <u>context<sup>p1354</sup></u> element that is a <u>form<sup>p510</sup></u> element (going straight up the ancestor chain, and including the element itself, if it is a <u>form<sup>p510</sup></u> element), if any. (If there is no such <u>form<sup>p510</sup></u> element, the <u>form element pointer<sup>p1270</sup></u> keeps its initial value, null.)
- 13. Place the *input* into the <u>input stream place</u> for the <u>HTML parser place</u> just created. The encoding <u>confidence place</u> is *irrelevant*.
- 14. Start the parser and let it run until it has consumed all the characters just inserted into the input stream.
- 15. Return the child nodes of *root*, in tree order.

## 13.5 Named character references §p13

This table lists the <u>character reference<sup>p1250</sup></u> names that are supported by HTML, and the code points to which they refer. It is referenced by the previous sections.

#### Note

## appear both with and without the trailing semicolon, or with different capitalizations.

Name	Character(s)	Glyph
Aacute;	U+000C1	Á
Aacute	U+000C1	Á
aacute;	U+000E1	á
aacute	U+000E1	á
Abreve;	U+00102	Ă
abreve;	U+00103	ă
ac;	U+0223E	~
acd;	U+0223F	v
acE;	U+0223E U+00333	2 2
Acirc;	U+000C2	Â
Acirc	U+000C2	Â
acirc; acirc	U+000E2 U+000E2	â â
acute:	U+000E2	a ,
acute,	U+000B4	,
Acy;	U+00410	Α
acy;	U+00430	a
AElig;	U+000C6	Æ
AElig	U+000C6	Æ
aelig;	U+000E6	æ
aelig	U+000E6	æ
af;	U+02061	
Afr;	U+1D504	શ
afr;	U+1D51E	a
Agrave;	U+000C0	À
Agrave	U+000C0	À
agrave;	U+000E0	à
agrave	U+000E0	à
alefsym;	U+02135	ж
aleph;	U+02135	ж
Alpha;	U+00391	A
alpha; Amacr;	U+003B1 U+00100	α Ã
	U+00100	Ā
amacr; amalg;	U+00101 U+02A3F	а Ш
AMP;	U+00026	Ш &
AMP	U+00026	&
amp;	U+00026	۵ ۵
amp,	U+00026	۵ ۵
And;	U+02A53	A
and;	U+02227	٨
andand;	U+02A55	A
andd;	U+02A5C	Α
andslope;	U+02A58	~
andv;	U+02A5A	
ang;	U+02220	L
ange;	U+029A4	∠
angle;	U+02220	۷
angmsd;	U+02221	٨
angmsdaa;	U+029A8	2
angmsdab;	U+029A9	2
angmsdac;	U+029AA	2
angmsdad;	U+029AB	8
angmsdae;	U+029AC	D4
angmsdaf;	U+029AD U+029AE	74 N
angmsdag; angmsdah;	U+029AE U+029AF	44 15
angrt;	U+0221F	e.
angrt; angrtvb;	U+0221F	L 
angrtvbd;	U+0299D	b.
angsph;	U+02222	<
angst;	U+000C5	Â
angzarr;	U+0237C	1
Aogon;	U+00104	Ą
aogon;	U+00105	ą
Aopf;	U+1D538	A
aopf;	U+1D552	а
ap;	U+02248	~
apacir;	U+02A6F	ŝ
apE;	U+02A70	≊
ape;	U+0224A	æ
apid;	U+0224B	≋
apos;	U+00027	•
ApplyFunction;	U+02061	<b> </b>
approx;	U+02248	~
approxeq;	U+0224A	≅
Aring;	U+000C5	Â
Aring	U+000C5	Å
aring;	U+000E5	å
aring	U+000E5	å
Ascr;	U+1D49C	А
ascr;	U+1D4B6	a
Assign;	U+02254	*
ast;	U+0002A	<u> </u>
asymp;	U+02248 U+0224D	*
asympeq;		- ă

Name	Character(s) U+000C3	Glyph Ã
Atilde; Atilde	U+000C3 U+000C3	Ã
atilde;	U+000E3	ã
atilde	U+000E3	ã
Auml;	U+000C4	Ä
Auml	U+000C4	Ä
auml;	U+000C4 U+000E4	ä
		-
auml	U+000E4	ä
awconint;	U+02233	ý
awint;	U+02A11	ł
backcong;	U+0224C	8
backepsilon;	U+003F6	э
backprime;	U+02035	`
backsim;	U+0223D	5
backsimeq;	U+022CD	ß
Backslash;	U+02216	١
Barv;	U+02AE7	$\overline{\tau}$
barvee;	U+022BD	v
Barwed;	U+02306	
barwed;	U+02305	~
barwedge;	U+02305	~
		-
bbrk;	U+023B5	_
bbrktbrk;	U+023B6	I
bcong;	U+0224C	8
Bcy;	U+00411	Б
bcy;	U+00431	б
bdquo;	U+0201E	2
becaus;	U+02235	÷
Because;	U+02235	- V
because;	U+02235	÷
bemptyv;	U+029B0	0
bepsi;	U+003F6	э
bernou;	U+0212C	B
	U+0212C	B
Bernoullis;		-
Beta;	U+00392	В
beta;	U+003B2	β
beth;	U+02136	Г
between;	U+0226C	0
Bfr;	U+1D505	B
bfr;	U+1D51F	ь
bigcap;	U+022C2	Π
bigcirc;	U+025EF	0
bigcup;	U+022C3	U
bigodot;	U+02A00	0
bigoplus;	U+02A01	⊕
bigotimes;	U+02A02	8
bigsqcup;	U+02A06	
		⊔ ★
bigstar;	U+02605	
bigtriangledown;	U+025BD	$\nabla$
bigtriangleup;	U+025B3	Δ
biguplus;	U+02A04	H
bigvee;	U+022C1	V
bigwedge;	U+022C0	Λ
bkarow;	U+0290D	->
blacklozenge;	U+029EB	٠
blacksquare;	U+025AA	•
blacktriangle;	U+025B4	
blacktriangledown;	U+025BE	•
blacktriangleleft;	U+025C2	
blacktriangleright;	U+025B8	•
blank;	U+02423	
		- 
blk12;	U+02592	
blk14;	U+02591	
blk34;	U+02593	
block;	U+02588	
bne;	U+0003D U+020E5	ŧ
bnequiv;	U+02261 U+020E5	ŧ
bNot;	U+02AED	-
bnot;	U+02310	-
Bopf;	U+1D539	В
bopf;	U+1D553	b
bopi;	U+022A5	1
	U+022A5	1
bottom;		
bowtie;	U+022C8	×
boxbox;	U+029C9	中
boxDL;	U+02557	٦
boxDl;	U+02556	1
boxdL;	U+02555	٦
boxdl;	U+02510	1
boxDR;	U+02554	F
boxDr;	U+02553	-
	U+02552	r
boxdR;		F
boxdr;	U+0250C	Г
boxH;	U+02550	=
boxh;	U+02500	-

Name boxHd;	Character(s) U+02564	Glyph ∓
boxhD;	U+02565	T
boxhd;	U+0252C	т
boxHU;	U+02569	Ŧ
boxHu;	U+02567	4
boxhU;	U+02568	T
boxhu;	U+02534	T
boxminus;	U+0229F	Β
boxplus;	U+0229E	⊞
boxtimes;	U+022A0	
boxUL;	U+0255D	1
boxUl;	U+0255C	1
boxuL;	U+0255B	-
boxul; boxUR;	U+02518	Ŀ
boxUr;	U+02559	L
boxuR;	U+02558	-
boxur;	U+02514	L
boxV;	U+02551	1
boxv;	U+02502	÷
boxVH;	U+0256C	÷
boxVh;	U+0256B	÷
boxvH;	U+0256A	+
boxvh;	U+0253C	+
boxVL;	U+02563	4
boxVl;	U+02562	1
boxvL;	U+02561	Ŧ
boxvl;	U+02524	Ŧ
boxVR;	U+02560	*
boxVr;	U+0255F	÷
boxvR;	U+0255E	F
boxvr;	U+0251C	ŀ
bprime;	U+02035	`
Breve;	U+002D8	Ŭ
breve;	U+002D8	, i
brvbar;	U+000A6	1
brvbar Bscr;	U+000A6 U+0212C	B
bscr;	U+1D4B7	6
bsemi;	U+0204F	
bsim;	U+0223D	;
bsim;	U+022CD	20
bsol;	U+0005C	١
bsolb;	U+029C5	
bsolhsub;	U+027C8	\⊂
bull;	U+02022	•
bullet;	U+02022	•
bump;	U+0224E	٥
bumpE;	U+02AAE	4
bumpe;	U+0224F	4
Bumpeq;	U+0224E	\$
bumpeq;	U+0224F	<b>^</b>
Cacute;	U+00106	Ć
cacute;	U+00107	ć
Cap;	U+022D2	6
cap;	U+02229	n
capand;	U+02A44	R
capbrcup;	U+02A49	8
capcap;	U+02A4B U+02A47	m
capcup; capdot;	U+02A47 U+02A40	0
CapitalDifferentialD;	U+02145	D
caps:	U+02229 U+0FE00	0
caret;	U+02041	
caron;	U+002C7	÷
Cayleys;	U+0212D	¢
ccaps;	U+02A4D	
Ccaron;	U+0010C	Č
ccaron;	U+0010D	č
Ccedil;	U+000C7	Ç
Ccedil	U+000C7	Ç
ccedil;	U+000E7	ç
ccedil	U+000E7	ç
Ccirc;	U+00108	Ĉ
ccirc;	U+00109	ĉ
Cconint;	U+02230	∰
ccups;	U+02A4C	Ο
	U+02A50	
ccupssm;	U+0010A	Ċ
		ċ
Cdot; cdot;	U+0010B	c
Cdot; cdot; cedil;	U+000B8	
Cdot; cdot; cedil; cedil	U+000B8 U+000B8	
Cdot; cdot; cedil; cedil Cedilla;	U+000B8 U+000B8 U+000B8	
ccupssm; Cdot; cdot; cedil; cedila; cedilla; cemptyv; cent;	U+000B8 U+000B8	ر ¢

	_	_
Name	Character(s)	Glyph
CenterDot; centerdot;	U+000B7 U+000B7	· ·
Cfr;	U+0212D	¢
cfr;	U+1D520	c
CHcy;	U+00427	ч
chcy;	U+00447	ч
check;	U+02713	1
checkmark;	U+02713	~
Chi;	U+003A7	X
chi; cir;	U+003C7 U+025CB	<u>х</u>
circ;	U+002C6	· ·
circeq;	U+02257	<u>۽</u>
circlearrowleft;	U+021BA	J
circlearrowright;	U+021BB	υ
circledast;	U+0229B	۲
circledcirc;	U+0229A	0
circleddash;	U+0229D	Θ
CircleDot;	U+02299	0
circledR;	U+000AE	8
circledS;	U+024C8	S
CircleMinus;	U+02296 U+02295	0
CirclePlus; CircleTimes;	U+02295 U+02297	@ &
cirE;	U+029C3	©
cire;	U+02257	
cirfnint;	U+02A10	
cirmid;	U+02AEF	Ŷ
cirscir;	U+029C2	0*
ClockwiseContourIntegral;	U+02232	ş
CloseCurlyDoubleQuote;	U+0201D	"
CloseCurlyQuote;	U+02019	'
clubs;	U+02663	٠
clubsuit;	U+02663	٠
Colon;	U+02237	::
colon;	U+0003A	:
Colone;	U+02A74 U+02254	
coloneq;	U+02254	
comma;	U+0002C	,
commat;	U+00040	@
comp;	U+02201	С
compfn;	U+02218	۰
complement;	U+02201	С
complexes;	U+02102	C
cong;	U+02245	≅
congdot;	U+02A6D U+02261	÷
Congruent; Conint;	U+02281 U+0222F	= ∯
conint;	U+0222E	л ф
ContourIntegral;	U+0222E	é
Copf;	U+02102	C
copf;	U+1D554	C
coprod;	U+02210	Ц
Coproduct;	U+02210	Ш
COPY;	U+000A9	C
COPY	U+000A9	C
copy;	U+000A9 U+000A9	© ©
copysr;	U+02117	e
CounterClockwiseContourIntegral;	U+02233	ý
crarr;	U+021B5	ر ب
Cross;	U+02A2F	×
cross;	U+02717	×
Cscr;	U+1D49E	C
cscr;	U+1D4B8	c
csub;	U+02ACF	D
csube;	U+02AD1	⊴
csup;	U+02AD0 U+02AD2	D
csupe; ctdot;	U+02AD2 U+022EF	 
cudarrl;	U+0222EF	)
cudarrr;	U+02935	~
cuepr;	U+022DE	*
cuesc;	U+022DF	٨
cularr;	U+021B6	ş
cularrp;	U+0293D	\$
Cup;	U+022D3	⊎
cup;	U+0222A	U
cupbrcap;	U+02A48	X
CupCap;	U+0224D	×
cupcap; cupcup;	U+02A46 U+02A4A	х ш
cupcup; cupdot:	U+0228D	w
cupor;	U+02A45	U
cups;	U+0222A U+0FE00	U
curarr;	U+021B7	Ŷ
curarrm;	U+0293C	$\sim$
curlyeqprec;	U+022DE	۲
curlyeqsucc;	U+022DF	>
curlyvee;	U+022CE	Y

curlywedge;	Character(s) U+022CF	Glyph
curren;	U+022CF	× ×
curren	U+000A4	, n
curvearrowleft;	U+021B6	ş
curvearrowright;	U+021B7	۰,
cuvee;	U+022CE	Y
cuwed;	U+022CF	٨
cwconint;	U+02232	ý
cwint;	U+02231	ŕ
cylcty;	U+0232D	<i>,</i> 0/
Dagger;	U+02021	‡
dagger;	U+02020	t
daleth;	U+02138	٦
Darr;	U+021A1	*
dArr;	U+021D3	ţ
darr;	U+02193	Ļ
dash;	U+02010	-
Dashv;	U+02AE4	=
dashv;	U+022A3	Т
dbkarow;	U+0290F	$\rightarrow$
dblac;	U+002DD	
Dcaron;	U+0010E	Ď
dcaron;	U+0010F	ď
Dcy;	U+00414	Д
dcy;	U+00434	д
DD;	U+02145	D
dd;	U+02146	d
ddagger;	U+02021	+
ddarr;	U+021CA	щ
DDotrahd;	U+02911	$\rightarrow$
ddotseq;	U+02A77	÷
deg;	U+000B0	•
deg	U+000B0	•
Del;	U+02207	
Delta;	U+00394	Δ
delta;	U+003B4	δ
demptyv;	U+029B1	Ø
dfisht;	U+0297F	ىلى •
Dfr;	U+1D507	Ð
dfr;	U+1D521	ð
dHar;	U+02965	1
dharl; dharr;	U+021C3 U+021C2	1
DiacriticalAcute;	U+000B4	
DiacriticalDot;	U+002D9	
DiacriticalDoubleAcute;	U+002DD	
DiacriticalGrave;	U+00060	· ·
DiacriticalTilde;	U+002DC	~
diam;	U+022C4	•
Diamond:	U+022C4	•
diamond;	U+022C4	•
diamondsuit;	U+02666	•
diams:	U+02666	•
die;	U+000A8	-
DifferentialD;	U+02146	d
digamma;	U+003DD	f
disin;	U+022F2	. ∈
div;	U+000F7	÷
divide;	U+000F7	÷
divide	U+000F7	÷
divideontimes;	U+022C7	*
divonx;	U+022C7	*
DJcy;	U+00402	Ђ
djcy;	U+00452	ħ
dlcorn;	U+0231E	L
dlcrop;	U+0230D	2
dollar;	U+00024	\$
Dopf;	U+1D53B	D
dopf;	U+1D555	d
Dot;	U+000A8	-
dot;	U+002D9	
DotDot;	U+020DC	S
doteq;	U+02250	÷
doteqdot;	U+02251	÷
DotEqual;	U+02250	÷
dotminus;	U+02238	-
dotplus;	U+02214	+
dotsquare;	U+022A1	
doublebarwedge;	U+02306	×
DoubleContourIntegral;	U+0222F	∯
DoubleDot;	U+000A8	
DoubleDownArrow;	U+021D3	ţ
DoubleLeftArrow;	U+021D0	¢
DoubleLeftRightArrow;	U+021D4	⇔
DoubleLeftTee;	U+02AE4	÷
DoubleLongLeftArrow;	U+027F8	÷
DoubleLongLeftRightArrow;	U+027FA	⇔
DoubleLongRightArrow;	U+027F9	$\rightarrow$
DoubleRightArrow;	U+021D2	⇒
DoubleRightTee;	U+022A8	⊨
	U+021D1	

DoubleUpDownArrow;	Character(s) U+021D5	Glyph ‡
DoubleVerticalBar;	U+02225	•
DownArrow;	U+02193	1
Downarrow;	U+021D3	ų
downarrow;	U+02193	1
DownArrowBar;	U+02913	Ļ
DownArrowUpArrow;	U+021F5	ţ,
DownBreve;	U+00311	Ċ
downdownarrows;	U+021CA	Ħ
downharpoonleft;	U+021C3	1
downharpoonright;	U+021C2	L
DownLeftRightVector;	U+02950	57
DownLeftTeeVector;	U+0295E	1
DownLeftVector;	U+021BD	-
DownLeftVectorBar;	U+02956	k—
DownRightTeeVector;	U+0295F	$\rightarrow$
DownRightVector;	U+021C1	~
DownRightVectorBar;	U+02957	$\rightarrow$
DownTee;	U+022A4	Т
DownTeeArrow;	U+021A7	î
drbkarow;	U+02910	>>>
drcorn;	U+0231F	
drcrop;	U+0230C	<i>c</i> .
Dscr;	U+1D49F	Q
dscr;	U+1D4B9	đ
DScy;	U+00405	S
dscy;	U+00455	s
dsol;	U+029F6	7
Dstrok;	U+00110	Ð
dstrok;	U+00111	đ
dtdot;	U+022F1	1.1
dtri;	U+025BF	⊽
dtrif;	U+025BE	•
duarr;	U+021F5	11
duhar;	U+0296F	11
dwangle;	U+029A6	~
DZcy;	U+0040F	Ų
dzcy;	U+0045F	Ų
dzigrarr;	U+027FF	
Eacute;	U+000C9	É
Eacute	U+000C9	É
eacute;	U+000E9	é
eacute	U+000E9	é
easter;	U+02A6E	÷.
Ecaron;	U+0011A	Ĕ
ecaron:	U+0011B	ě
ecir;	U+02256	=
Ecirc;	U+000CA	Ê
Ecirc	U+000CA	Ê
ecirc;	U+000FA	ê
ecirc,	U+000EA	ê
ecolon;	U+02255	
Ecy;	U+0042D	Э
ecy;	U+0044D	Э
eDDot;	U+02A77	
Edot;	U+00116	É
eDot;	U+02251	- -
edot;	U+00117	ė
ee;	U+02147	e
efDot;	U+02252	
Efr;	U+1D508	= 6
efr;	U+1D522	-
eg;	U+1D522 U+02A9A	د ج
		È
Egrave; Egrave	U+000C8 U+000C8	È
	U+000C8 U+000E8	è
egrave; egrave	U+000E8 U+000E8	e è
-	U+000E8 U+02A96	-
egs;	U+02A96	>
egsdot;		>
el; Element:	U+02A99	₹
Element;	U+02208	€
elinters;	U+023E7	*
ell;	U+02113	l
els;	U+02A95	<
elsdot;	U+02A97	\$
Emacr;	U+00112	Ê
emacr;	U+00113	ē
empty;	U+02205	Ø
emptyset;	U+02205	Ø
EmptySmallSquare;	U+025FB	
emptyv;	U+02205	Ø
EmptyVerySmallSquare;	U+025AB	
emsp;	U+02003	
emsp13;	U+02004	
emsp14;	U+02005	
ENG;	U+0014A	ŋ
eng;	U+0014B	ŋ
ensp;	U+02002	
Eogon;	U+00118	Ę
eogon;	U+00119	ę
Eopf;	U+1D53C	E

		I
Name eonf:	Character(s)	Glyph
eopf; epar;	U+022D5	e #
eparsl;	U+029E3	#
eplus;	U+02A71	Ŧ
epsi;	U+003B5	ε
Epsilon;	U+00395	Е
epsilon;	U+003B5	ε
epsiv;	U+003F5	e
eqcirc;	U+02256	-
eqcolon; eqsim;	U+02255 U+02242	=
eqslantgtr;	U+02A96	~
eqslantless;	U+02A95	<pre></pre>
Equal;	U+02A75	
equals;	U+0003D	-
EqualTilde;	U+02242	=
equest;	U+0225F	1
Equilibrium;	U+021CC	4
equiv;	U+02261	=
equivDD;	U+02A78	=
eqvparsl; erarr;	U+029E5 U+02971	# →
erDot;	U+02253	=
Escr;	U+02130	3
escr;	U+0212F	е
esdot;	U+02250	÷
Esim;	U+02A73	R
esim;	U+02242	~
Eta;	U+00397	н
eta;	U+003B7	η Đ
ETH; ETH	U+000D0 U+000D0	Ð
eth;	U+000D0 U+000F0	ð
eth	U+000F0	ð
Euml;	U+000CB	Ë
Euml	U+000CB	Ë
euml;	U+000EB	ë
euml	U+000EB	ë
euro;	U+020AC	€
excl;	U+00021	!
exist; Exists;	U+02203 U+02203	3
expectation;	U+02130	3
ExponentialE;	U+02147	e
exponentiale;	U+02147	e
fallingdotseq;	U+02252	۲
Fcy;	U+00424	Φ
fcy;	U+00444	ф
female;	U+02640	Ŷ
ffilig;	U+0FB03	ffi
fflig; ffllig;	U+0FB00 U+0FB04	ff
Ffr;	U+1D509	8
ffr;	U+1D523	f
filig;	U+0FB01	fi
FilledSmallSquare;	U+025FC	
FilledVerySmallSquare;	U+025AA	
fjlig;	U+00066 U+0006A	fj
flat;	U+0266D	b
fllig;	U+0FB02	fl
fltns; fnof;	U+025B1 U+00192	f
Fopf;	U+1D53D	F
fopf;	U+1D557	f
ForAll;	U+02200	A
forall;	U+02200	A
fork;	U+022D4	Ŵ
forkv;	U+02AD9	Ŵ
Fouriertrf;	U+02131	Ŧ
fpartint;	U+02A0D	f
fracl2; fracl2	U+000BD U+000BD	1/2
frac13;	U+000BD	1/3
frac14;	U+000BC	1/4
frac14	U+000BC	1/4
frac15;	U+02155	1∕5
frac16;	U+02159	1/6
frac18;	U+0215B	1/8
frac23;	U+02154	2/3
frac25;	U+02156	⅔
frac34;	U+000BE	3⁄4
frac34	U+000BE	3/4
frac35; frac38;	U+02157 U+0215C	∛s ∛s
frac38; frac45;	U+0215C U+02158	3%8 4%5
frac56;	U+02158	5%
frac58;	U+0215D	5%
frac78;	U+0215E	7∕s
frasl;	U+02044	/
frown;	U+02322	~
Fscr;	U+02131	F
358		

Name	Character(s) U+1D4BB	Glyph
fscr; gacute:	U+1D4BB U+001F5	/ 
gacute; Gamma;	U+001F5 U+00393	ģ Г
gamma; Gammad;	U+003B3 U+003DC	Υ F
gammad;	0+003DC U+003DD	F
gammad, gap;	U+02A86	J ≧
Gbreve:	U+0011E	Ğ
qbreve;	U+0011E	ğ
Gcedil;	U+00122	Ģ
Gcirc;	U+0011C	Ĝ
gcirc;	U+0011D	ĝ
Gcy;	U+00413	г Г
qcy;	U+00433	r
Gdot;	U+00120	Ġ
gdot;	U+00121	ģ
qE;	U+02267	2
ge;	U+02265	2
gEl;	U+02A8C	NIV
gel;	U+022DB	N
geq;	U+02265	2
geqq;	U+02267	2
geqslant;	U+02A7E	>
qes;	U+02A7E	>
gescc;	U+02AA9	0
gesdot;	U+02A80	2
gesdoto;	U+02A82	*
gesdotol;	U+02A84	>
gesl;	U+022DB U+0FE00	Ň
gesles;	U+02A94	m
Gfr;	U+1D50A	6
gfr;	U+1D524	g
Gg;	U+022D9	**
99;	U+0226B	*
ggg;	U+022D9	**
gimel;	U+02137	J
GJcy;	U+00403	ŕ
gjcy;	U+00453	ŕ
gl;	U+02277	N
gla;	U+02AA5	$\sim$
glE;	U+02A92	NI
glj;	U+02AA4	×
gnap;	U+02A8A	/#
gnapprox;	U+02A8A	/#
gnE;	U+02269	≩
gne;	U+02A88	≱
gneq;	U+02A88	⋧
gneqq;	U+02269	≩
gnsim;	U+022E7	ht
Gopf;	U+1D53E	G
gopf;	U+1D558	g
grave;	U+00060	
GreaterEqual;	U+02265	≥
GreaterEqualLess;	U+022DB	NV
GreaterFullEqual;	U+02267	≥
GreaterGreater;	U+02AA2	>
GreaterLess;	U+02277	2
GreaterSlantEqual;	U+02A7E	≥
GreaterTilde;	U+02273	≥
Gscr;	U+1D4A2	S
gscr;	U+0210A	g
gsim;	U+02273	2
gsime;	U+02A8E	RV
gsiml;	U+02A90	WN
GT;	U+0003E	>
GT	U+0003E	>
Gt;	U+0226B	≫
gt;	U+0003E	>
gt	U+0003E	>
gtcc;	U+02AA7	⊳
gtcir;	U+02A7A	>
gtdot;	U+022D7	۵
gtlPar;	U+02995	¢
gtquest;	U+02A7C	3
gtrapprox;	U+02A86	Nit
gtrarr;	U+02978	≥
gtrdot;	U+022D7	A
gtreqless;	U+022DB	NV
gtreqqless;	U+02A8C	NIN
gtrless;	U+02277	N
gtrsim;	U+02273	≳
gvertneqq;	U+02269 U+0FE00	łk/
gvnE;	U+02269 U+0FE00	\$
Hacek;	U+002C7	ř
	U+0200A	
hairsp;	_	1/2
	U+000BD	
half;	U+0210B	н
half; hamilt; HARDcy;		
half; hamilt;	U+0210B	н
half; hamilt; HARDcy;	U+0210B U+0042A	ж Ъ

Name	Character(s)	Glyph
harrcir;	U+02948	(0)
harrw;	U+021AD	••
Hat;	U+0005E	Â
hbar;	U+0210F	ħ
Hcirc;	U+00124	Ĥ
hcirc;	U+00125	ĥ
hearts;	U+02665	· ·
heartsuit;	U+02665	*
hellip;	U+02026	
hercon;	U+022B9	÷
Hfr; hfr;	U+0210C U+1D525	5)
		h
HilbertSpace; hksearow;	U+0210B U+02925	H
hkswarow;	U+02925	2
hoarr:	U+021FF	*
homtht;	U+0223B	*
hookleftarrow;	U+021A9	7 4
hookrightarrow;	U+021AA	4
Hopf;	U+0210D	н
hopf;	U+1D559	h
horbar;	U+02015	
HorizontalLine;	U+02500	-
Hscr;	U+0210B	н
hscr;	U+1D4BD	л 4
hslash;	U+0210F	ħ
nstasn; Hstrok;	U+0210F U+00126	n Ħ
Hstrok; hstrok:	U+00126 U+00127	н ħ
hstrok; HumpDownHump;	U+00127 U+0224E	h ≎
	-	≎
HumpEqual; hybull;	U+0224F U+02043	<u> </u>
		<u> </u>
hyphen;	U+02010	-
Iacute;	U+000CD	1
Iacute	U+000CD	Í
iacute;	U+000ED	í
iacute	U+000ED	í
ic;	U+02063	
Icirc;	U+000CE	Î
Icirc	U+000CE	Î
icirc;	U+000EE	î
icirc	U+000EE	î
Icy;	U+00418	И
icy;	U+00438	и
Idot;	U+00130	
IEcy;	U+00415	E
iecy;	U+00435	e
iexcl;	U+000A1	i
iexcl	U+000A1	i
iff;	U+021D4	⇔
Ifr;	U+02111	3
ifr;	U+1D526	i
Igrave;	U+000CC	1
Igrave	U+000CC U+000EC	1
-3,		
igrave	U+000EC	)
ii;	U+02148	i
iiiint;	U+02A0C	Ш
iiint;	U+0222D	Ш
iinfin;	U+029DC	$\sim$
iiota;	U+02129	۱
IJlig;	U+00132	IJ
ijlig;	U+00133	ij
Im;	U+02111	з
Imacr;	U+0012A	Ĩ
imacr;	U+0012B	ĩ
image;	U+02111	з
ImaginaryI;	U+02148	i
imagline;	U+02110	J
imagpart;	U+02111	З
imath;	U+00131	1
imof;	U+022B7	••
imped;	U+001B5	z
Implies;	U+021D2	⇒
in;	U+02208	∈
incare;	U+02105	%
infin;	U+0221E	
infintie;	U+029DD	$\widehat{\infty}$
inodot;	U+00131	1
Int;	U+0222C	IJ
int;	U+0222B	1
intcal;	U+022BA	T
integers;	U+02124	Z
Integral;	U+0222B	ſ
intercal;	U+022BA	T
Intersection;	U+022C2	Ω
intlarhk;	U+02A17	f
intprod;	U+02A3C	-
InvisibleComma;	U+02063	1
InvisibleTimes;	U+02062	1
	1	Ë
IOcy;	U+00401	E

Name	Character(s)	Glyph
Iogon;	U+0012E	l
iogon;	U+0012F	i
Iopf;	U+1D540	I
iopf;	U+1D55A	i
Iota;	U+00399 U+003B9	<u> </u>
iota; iprod;	U+02A3C	۱. پ
iquest;	U+000BF	ž
iquest	U+000BF	د د
Iscr;	U+02110	2 J
iscr:	U+1D4BE	i
isin;	U+02208	€
isindot;	U+022F5	ė
isinE;	U+022F9	€
isins;	U+022F4	е
isinsv;	U+022F3	0
isinv;	U+02208	∈
it;	U+02062	
Itilde;	U+00128	Ĩ
itilde;	U+00129	ĩ
Iukcy;	U+00406	1
iukcy;	U+00456	i
Iuml;	U+000CF	Ï
Iuml	U+000CF	Ĩ
iuml;	U+000EF	ï
iuml	U+000EF	ï
Jcirc;	U+00134	Ĵ
jcirc;	U+00135	ĵ
Jcy;	U+00419	Й
jcy;	U+00439	й
Jfr;	U+1D50D	3
jfr;	U+1D527	i
jmath;	U+00237	J
Jopf;	U+1D541	J
jopf;	U+1D55B	j
Jscr;	U+1D4A5	I
jscr;	U+1D4BF	1
Jsercy;	U+00408	
jsercy;	U+00458	j
Jukcy;	U+00404	E E
jukcy;	U+00454 U+0039A	е К
Kappa; kappa;	U+003BA	к К
kappav;	U+003F0	x
Kcedil;	U+00136	Ķ
kcedil;	U+00137	ķ
Kcy;	U+0041A	ĸ
kcy;	U+0043A	к
Kfr;	U+1D50E	я
kfr;	U+1D528	k
kgreen;	U+00138	к
KHcy;	U+00425	х
khcy;	U+00445	х
KJcy;	U+0040C	Ŕ
kjcy;	U+0045C	Ŕ
Kopf;	U+1D542	K
konfi		
KUP1;	U+1D55C	k
	U+1D4A6	
Kscr; kscr;	U+1D4A6 U+1D4C0	k
Kscr; kscr;	U+1D4A6 U+1D4C0 U+021DA	k .% &
Kscr; kscr; lAarr; Lacute;	U+1D4A6 U+1D4C0 U+021DA U+00139	k * * Ĺ
Kscr; kscr; LAarr; Lacute; Lacute;	U+1D4A6 U+1D4C0 U+021DA U+00139 U+0013A	k <i>K</i> ć í
Kscr; kscr; lAarr; Lacute; lacute; laeute;	U+1D4A6 U+1D4C0 U+021DA U+00139 U+0013A U+029B4	k <i>K</i> <i>k</i> <i>k</i> <i>k</i> <i>k</i> <i>k</i> <i>k</i> <i>k</i> <i>k</i>
Kscr; kscr; LAarr; Lacute; Lacute; Lacute; Laemptyv; Lagran;	U+1D4A6           U+1D4C0           U+021DA           U+00139           U+0013A           U+02984           U+02112	k ℋ ↓ Ĺ Ĺ Ĺ
Kscr; kscr; Lacıte; Lacute; Lacute; Lacmptyv; Lagran; Lambda;	U+1D4A6 U+1D4C0 U+021DA U+00139 U+0013A U+029B4 U+029B4 U+02112 U+0039B	k ℋ ↓ Ĺ Ĺ Ĺ ん
Kscr; kscr; Lacute; Lacute; Lacute; Laemptyv; Lagran; Lambda; Lambda;	U+1D4A6 U+1D4C0 U+021DA U+00139 U+0013A U+02984 U+02112 U+00398 U+00388	k           %           %           L           Í           Ø           L           Λ           λ
Kscr; kscr; LAarr; Lacute; Lacute; Lacute; Lacute; Lacute; Lampta; Lambda; Lambda; Lambda;	U+1D4A6 U+104C0 U+021DA U+00139 U+0013A U+02984 U+02122 U+0039B U+0038B U+0038B	k <i>X</i> <b>ℓ</b> <b>ℓ</b> <b>Γ</b> <i>Λ</i> <i>λ</i> ((
Kscr; kscr; Lacrt; Lacute; Lacute; Laemptyv; Laggan; Lambda; Lambda; Lamda; Lang;	U+1D4A6 U+1D4C0 U+021DA U+00139 U+0013A U+02984 U+02984 U+00398 U+00398 U+00388 U+027EA U+027E8	k <i>K</i> <i>K</i> <i>K</i> <i>K</i> <i>Λ</i> <i>λ</i> <i>K</i> <i>K</i> <i>K</i> <i>K</i> <i>K</i> <i>K</i> <i>K</i> <i>K</i>
Kscr; kscr; Lacute; Lacute; Laeute; Laemptyv; Lampda; Lambda; Lang; Lang; Lang; Lang;	U+1D4A6 U+1D4C0 U+021DA U+00139 U+0013A U+02984 U+02112 U+00398 U+0038B U+0027EA U+027E8 U+02991	k           X           i           i           δ           L           i           δ           L           i
Kscr; kscr; Lacute; Lacute; Lacute; Lamptyv; Lampta; Lambda; Lang; Lang; Lang; Lang; Langle;	U+1D4A6 U+1D4C0 U+021DA U+00139 U+0013A U+02984 U+02984 U+02984 U+0038B U+0038B U+027EA U+027E8 U+027E8	k           X           L           I           Ø           L           I           Ø           L           I           Ø           L           I           Ø           L           I           Ø           L           I           Ø           I
Kscr; kscr; Laarr; Lacute; Lacute; Lacute; Lamptyv; Langta; Lambda; Lambda; Lambda; Lambda; Langt;	U+1D4A6 U+104C0 U+021DA U+00139 U+0013A U+02984 U+02122 U+0039B U+0038B U+027E8 U+027E8 U+027E8 U+027E8 U+027E8	k           %              L
Kscr; kscr; Lacute; Lacute; Lacute; Lamptyv; Lamptyv; Lambda; Lambda; Lambda; Lambda; Lambd; Lamb; Lambd; Lambd; Lambd; Lambd; Lamb; La	U+1D4A6 U+1D4C0 U+021DA U+00139 U+0013A U+02984 U+02112 U+0039B U+0038B U+0038B U+0038B U+027EA U+027E8 U+027E8 U+027E8 U+02A85 U+02112	k           %           ί           Í           Ø           L           Í           Ø           L           í           Ø           L           Í           Ø           L           Í           Ø           L           Í           Ø           L           Š           Č           Č           Č
Kscr; kscr; Lacute; Lacute; Lacute; Lamptyv; Lamptyv; Lampda; Lambda; Lambda; Lang;	U+1D4A6 U+1D4C0 U+021DA U+00139 U+0013A U+02984 U+02112 U+00398 U+00388 U+027EA U+027E8 U+027E8 U+027E8 U+027E8 U+027E8 U+02268 U+0285 U+02112 U+000A8	k           %              L           I           Ø           L           I           Ø           L           I           Ø           L           I           Ø           L           I           Ø           L           L           L           I
Kscr; kscr; Lacute; Lacute; Lacute; Lamptyv; Lambda; Lambda; Lambda; Land; Lang; Lang; Lang; Lang; Lang; Langle; Laplacetrf; Laquo; Laquo	U+1D4A6 U+1D4C0 U+021DA U+00139 U+0013A U+02984 U+02112 U+0039B U+0038B U+0038B U+0038B U+027EA U+027E8 U+027E8 U+027E8 U+02A85 U+02112	k           %           L           j           Δ           %           (           %
Kscr; kscr; LAarr; Lacute; Lacute; Lacute; Lambda; Lambda; Lambda; Lambda; Langd; Langl; L	U+1D4A6 U+1D4C0 U+021DA U+00139 U+0013A U+02984 U+02112 U+00398 U+0038B U+0027E8 U+027E8 U+027E8 U+027E8 U+027E8 U+027E8 U+0278 U+02048 U+000AB	k           ℋ           ✔           L           I           ⊘           L           Λ           Λ           ζ
<pre>Kscr; kscr; LAarr; Lacute; Lacute; Lacute; Lambda; Lambda; Lambda; Lambda; Lambda; Lambda; Lambda; Lambda; Lambda; Lambda; Lambda; Lambda; Lambda; Lambda; Langl; Lan</pre>	U+1D4A6 U+1D4C0 U+021DA U+00139 U+0013A U+02984 U+02984 U+00398 U+00398 U+02788 U+02788 U+02778 U+02778 U+02778 U+0278 U+0278 U+000AB U+000AB U+0019E	k           X           ℓ           L           I           Ø           L           I           Ø           L           I           Ø           L           I
<pre>Kscr; kscr; Laar; Lacute; Lacute; Lambda; Lapi Lapi Lapi Lapi Lapi Lar; Lapi Lapi Lapi Lapi Lapi Lapi; Lapi Lapi;</pre>	U+1D4A6 U+1D4C0 U+201DA U+00139 U+0013A U+02984 U+02784 U+0038B U+0038B U+027E8 U+027E8 U+027E8 U+027E8 U+027E8 U+027E8 U+027E8 U+027E91 U+00AB U+00AB U+00AB	k         X           X         4           Φ         1           I         I           I         I           X         X
Kscr; kscr; Lacute; Lacute; Lacute; Lamptyv; Lampda; Lambda; Lamda; Lang; Larr; Larr; Larr; Larr;	U+1D4A6 U+1D4C0 U+201DA U+00139 U+0013A U+003A U+003BB U+003BB U+003BB U+003BB U+027EA U+027E8 U+027E8 U+027E8 U+02A85	k         3/           4         -           -         -           L         I           J         -           L         -           J         -           L         -           J         -           L         -
<pre>Kscr; kscr; LAarr; Lacute; Lacute; Lacute; Lambda; Lambda; Lambda; Lambda; Langb; Langle;</pre>	U+1D4A6           U+1D4C0           U+00139           U+00139           U+00134           U+02984           U+02122           U+00398           U+027EA           U+027E8           U+027E8           U+0227E8           U+02112           U+02200AB           U+02112           U+02112           U+02112           U+02112           U+000AB           U+0219E           U+0219E           U+02190           U+02164 <td>k         X           A         •           L         I           Ø         L           X         X           X         (           (         (           (         (           X         X</td>	k         X           A         •           L         I           Ø         L           X         X           X         (           (         (           (         (           X         X
<pre>Kscr; kscr; LAarr; Lacute; Lacute; Lacute; Lacute; Lambda; Lambda; Lambda; Lambda; Lambda; Lambda; Lambda; Lambda; Lambda; Lambda; Lambda; Langl; Langl; Langl; Langl; Langl; Langl; Laquo; Laquo; Laquo; Laquo; Larr; Larr; Larr; Larrbfs; Larrbfs;</pre>	U+1D4A6 U+1D4C0 U+1021DA U+00139 U+0013A U+0013A U+02182 U+02182 U+027E8 U+027E8 U+027E8 U+027E8 U+027E8 U+02911 U+02128 U+02112 U+000A8 U+000A8 U+000A8 U+02190 U+02190 U+02190 U+02191F	k         37           4         e           L         1           δ         L           Λ         λ           (         (
<pre>Kscr; kscr; LAarr; Lacute; Lacute; Lacute; Lambda</pre>	U+1D4A6           U+1D4C0           U+021DA           U+0013A           U+0033A           U+02984           U+02984           U+02788           U+027E8           U+02788           U+02788           U+027891           U+02788           U+027891           U+02788           U+027891           U+027891           U+0278           U+02112           U+000AB           U+0219E           U+0219E           U+02190           U+02191           U+0291F           U+0291D	k           J           4           e           L           I           Š           L           I           Š           L           I           J           I
<pre>Kscr; kscr; Laar; Lacute; Lacute; Lacute; Lambda;</pre>	U+1D4A6 U+1D4C0 U+021DA U+00139 U+0013A U+02984 U+02112 U+0039B U+0038B U+0038B U+027E8 U+027E8 U+027E8 U+027E8 U+02285 U+02112 U+000AB U+0018 U+0019E U+02190 U+02190 U+02191 U+0291D U+021A9	k           X           4           •           L           Ω           Ω           Ω           Q
<pre>Kscr; kscr; LAarr; Lacute; Lacute; Lacute; Lacute; Lambda; Lambda; Lambda; Lambda; Langd; Langd; Langd; Langle; Langle; Langle; Langle; Langle; Langle; Langle; Langle; Langle; Langl; Lan</pre>	U+1D4A6           U+1D4C0           U+0130           U+00137           U+00138           U+02984           U+02788           U+02776           U+02776           U+02776           U+02776           U+02778           U+0278           U+0278           U+0278           U+0278           U+0278           U+0212           U+02085           U+0212           U+000A8           U+0219           U+02100           U+02190           U+02191           U+02194           U+02194           U+02194           U+02194           U+02194           U+02148	k         x           δ         x           L         L           J         J
<pre>Kscr; kscr; lAarr; Lacute; lacute; lacute; lacute; lambda; Lambda</pre>	U+1D4A6           U+1D4C0           U+00139           U+00139           U+00134           U+02984           U+02984           U+0212           U+02984           U+02984           U+02768           U+027E8           U+027E8           U+027E8           U+0212           U+0219           U+0219E           U+02190           U+02191           U+02192           U+02101           U+02102           U+02103           U+02104           U+02105           U+02104           U+02105           U+02104           U+02105           U+02104           U+02105           U+02105           U+02104           U+02105	k         X           X         4           G         L           L         L           X         X
<pre>Kscr; kscr; LAarr; Lacute; Lacute; Lacute; Lacute; Lambda; Lambda; Lambda; Lambda; Lambda; Lambda; Lambda; Lambda; Lambda; Lambda; Lambda; Lambda; Langl; Langl; Langl; Langl; Langl; Langl; Langl; Langl; Langl; Langl; Langl; Larr; Larr; Larr; Larr; Larrfs; L</pre>	U+1D4A6 U+1D4A6 U+104C0 U+0013A U+0013A U+003A U+02984 U+0038B U+0038B U+027EA U+027EA U+027EB U+027E8 U+027E8 U+027E8 U+027E8 U+027E8 U+027E8 U+02112 U+000AB U+02190 U+02190 U+02190 U+02191 U+0291F U+0291F U+02939 U+0293	$\begin{array}{c} k\\ \textbf{x}\\ \textbf{x}\\ \textbf{a}\\ $
<pre>Kscr; kscr; lAarr; Lacute; lacute; laemptyv; lagran; Lambda; lambda; lambda; lambda; lambda; lambda; lambda; lambda; lambda; lambda; lambda; lambda; lambda; lambda; lang; lagle; lagle; lagle; lagle; lagle; lagle; lagle; lagle; lagle; lagle; lagle; larrb; larrb; larrb; larrb; larrb; larrh; larrh; larrh; larrh; larri; larrh; larri; larrh; larrh; larri; larrh; larrh; larri; larrh; larri; larrh; larri; larrb; larrh; larrb; larrh; larrb; larrh; larrb; larrh; larrh; larrb; larrh; larrb; larrh; larrb; larrh; larrb; larrh; larrh; larrh; larri; larrh; larr; larrh; larrb; larrh; larrh; larrh; larr; larrh; larrh; larr; larrh; larr; larrh;</pre>	U+1D4A6 U+1D4C0 U+104C0 U+021DA U+0013A U+0013A U+02984 U+02984 U+02385 U+0038B U+0038B U+0038B U+027E8 U+027E8 U+027E8 U+027E8 U+027E8 U+02182 U+02182 U+02190 U+02190 U+02190 U+02190 U+02191 U+02100 U+02124 U+0293 U+0273 U+0273 U+0273	k         X           X         X           X         X           X         X           C         C           C         C           C         C           C         C           X         X
<pre>Kscr; kscr; kscr; LAarr; Lacute; Lacute; Lacute; Lacute; Lambda; Lambda; Lambda; Lambda; Lambda; Lambda; Lambda; Lambda; Lambda; Lambda; Lambda; Lambda; Langl; Langl; Langl; Langl; Langl; Laquo; Laquo; Laquo; Laquo; Larr; Larr; Larr; Larrh; L</pre>	U+1D4A6           U+1D4C0           U+021DA           U+00139           U+0038B           U+027EA           U+027EA           U+027EA           U+027EB           U+027EB           U+027E8           U+027E8           U+020A85           U+0210           U+02100           U+02100           U+02164           U+0219E           U+02190           U+02191           U+02192           U+02194           U+02190           U+02191           U+02192           U+02193           U+02149           U+021A9           U+021A9           U+021A9           U+021A8	k         X         4           w         L         1           δ         L         .           ζ         .         .           ζ         .         .           ψ         .         .           ψ         .         .           ψ         .         .           ψ         .         .           ψ         .         .
<pre>Kscr; kscr; kscr; Laar; Lacute; Lacute; Lacute; Lambda; Lambda; Lambda; Lambda; Lambda; Lambda; Lambda; Lambda; Lambda; Lambda; Lambda; Lambda; Lambda; Lambda; Lampd; Langl; Langl; Langl; Langl; Langl; Langl; Langl; Langl; Langl; Langl; Langl; Langl; Larr; Larr; Larr; Larrfs; Larfs; Larrf</pre>	U+1D4A6           U+1D4C0           U+021DA           U+00139           U+0013A           U+02984           U+02984           U+02788           U+02776           U+02728           U+02728           U+02788           U+02485           U+02112           U+000A8           U+0219E           U+0219E           U+0219E           U+0219D           U+02194           U+02194           U+02194           U+02194           U+02190           U+02191           U+02184           U+02193           U+02148           U+02148           U+02148           U+02148           U+02148           U+02148           U+02148           U+02148           U+02142           U+02142	$\begin{array}{c} k \\ \mathcal{K} \\ \mathcal{A} \\ \mathcal{A} \\ \mathcal{C} \\ \mathcal{L} \\ \mathcal{L} \\ \mathcal{A} \\ \mathcal{K} \\ \mathcal{C} $
kopf;           Kscr;           Kscr;           Lacute;           Lacute;           Lacute;           Lacute;           Lacute;           Lacute;           Lacy;           Lambda;           Lang;           Laquo;           Laquo;           Larr;           Larrb;           Larrb;           Larrb;           Larrb;           Larrb;           Larrb;           Larrb;           Larrb;           Larrb;           Lar;           Lart;           Late;           Lates;	U+1D4A6           U+1D4C0           U+0013A           U+0013A           U+0013A           U+02984           U+02781           U+02768           U+02768           U+02788           U+02788           U+027891           U+0278           U+0278           U+0278           U+0278           U+0278           U+02112           U+000A8           U+02190           U+02190           U+02190           U+02184           U+0291D           U+02142           U+02148           U+02148           U+02139           U+02148           U+02391           U+02184           U+02391           U+02318           U+02184           U+0	$\begin{array}{c} k \\ \mathcal{K} \\ \mathcal{A} \\ \mathcal{A} \\ \mathcal{C} \\ \mathcal{L} \\ \mathcal{A} \\ \mathcal{C} $

Name	Character(s)	Glyph
lbarr;	U+0290C	÷
lbbrk;	U+02772	(
lbrace;	U+0007B	{
lbrack;	U+0005B	[
lbrke;	U+0298B	[
lbrksld;	U+0298F	
lbrkslu;	U+0298D	]
Lcaron;	U+0013D	Ľ
lcaron;	U+0013E	r
Lcedil;	U+0013B	Ļ
lcedil;	U+0013C	ļ
lceil;	U+02308	1
lcub;	U+0007B	{
Lcy;	U+0041B	Л
lcy;	U+0043B	л
ldca;	U+02936	4J
ldquo;	U+0201C	"
ldquor;	U+0201E	
ldrdhar;	U+02967	57
ldrushar;	U+0294B	
ldsh;	U+021B2	ę,
lE;	U+02266	≦
le:	U+02264	-
LeftAngleBracket;	U+027E8	(
LeftArrow;	U+02190	, +
Leftarrow;		
	U+021D0 U+02190	⇒ +
leftarrow;		
LeftArrowBar;	U+021E4	₩- -
LeftArrowRightArrow;	U+021C6	4
leftarrowtail;	U+021A2	↔
LeftCeiling;	U+02308	1
LeftDoubleBracket;	U+027E6	]
LeftDownTeeVector;	U+02961	1
LeftDownVector;	U+021C3	4
LeftDownVectorBar;	U+02959	1
LeftFloor;	U+0230A	L
leftharpoondown;	U+021BD	١
leftharpoonup;	U+021BC	-
leftleftarrows;	U+021C7	ŧ
LeftRightArrow;	U+02194	¢
Leftrightarrow;	U+021D4	\$
leftrightarrow;	U+02194	↔
leftrightarrows;	U+021C6	\$
leftrightharpoons;	U+021CB	≒
leftrightsquigarrow;	U+021AD	
LeftRightVector;	U+0294E	
LeftTee;	U+022A3	-
LeftTeeArrow;	U+021A4	4
LeftTeeVector;	U+0295A	4
leftthreetimes;	U+022CB	~
	U+022B2	Â
LeftTriangle;		4
LeftTriangleBar;	U+029CF U+022B4	4
LeftTriangleEqual;	U+022B4	_⊴ 1
LeftUpDownVector;	0102551	· ·
LeftUpTeeVector;	U+02960	1
LeftUpVector;	U+021BF	1
LeftUpVectorBar;	U+02958	Ť
LeftVector;	U+021BC	-
LeftVectorBar;	U+02952	۲
lEg;	U+02A8B	VIIA
leg;	U+022DA	VIA
leq;	U+02264	vi
leqq;	U+02266	м
leqslant;	U+02A7D	¥
les;	U+02A7D	¥
lescc;	U+02AA8	\$
lesdot;	U+02A7F	\$
lesdoto;	U+02A81	*
lesdotor;	U+02A83	~
lesg;	U+022DA U+0FE00	NN V
lesges;	U+02A93	
lessapprox;	U+02A85	¶ \2
lessdot;	U+022D6	*
lesseqgtr;	U+022DA	~ ~
lesseqqgtr;	U+02A8B	N NIV
LessEqualGreater;	U+022DA	IN NI
		-
LessGreater:	U+02266	≦ <
LessGreater;	U+02276	\$
lessgtr;	U+02276	\$
LessLess;	U+02AA1	~
lesssim;	U+02272	≲
LessSlantEqual;	U+02A7D	~
LessTilde;	U+02272	Ŵ
lfisht;	U+0297C	E
lfloor;	U+0230A	ι
Lfr;	U+1D50F	2
	U+1D529	I
lfr;		
		≶
lg;	U+02276 U+02A91	-
lg; lgE;	U+02276 U+02A91	ž
lg;	U+02276	-

Name	Character(s)	Glyph
lharu;	U+021BC	-
lharul;	U+0296A	
lhblk;	U+02584	•
LJcy;	U+00409	љ
ljcy;	U+00459	љ
L1;	U+022D8	***
11;	U+0226A	*
llarr;	U+021C7	ŧ
llcorner;	U+0231E	L
Lleftarrow; llhard;	U+021DA U+0296B	-
lltri;	U+0296B U+025FA	=
Lmidot;	U+0013F	Ŀ
lmidot:	U+0013P	+
lmoust;	U+023B0	ſ
lmoustache;	U+023B0	ſ
lnap;	U+02A89	s.
lnapprox;	U+02A89	÷ s
lnE;	U+02268	≨
lne;	U+02A87	≨
lneq;	U+02A87	≨
lneqq;	U+02268	≨
lnsim;	U+022E6	≴
loang;	U+027EC	(
loarr;	U+021FD	+
lobrk;	U+027E6	[
LongLeftArrow;	U+027F5	Ļ
Longleftarrow;	U+027F8	Ļ
longleftarrow;	U+027F5	Ļ
LongLeftRightArrow;	U+027F7	↔
Longleftrightarrow;	U+027FA	₽
longleftrightarrow;	U+027F7	$\leftrightarrow$
longmapsto;	U+027FC	→
LongRightArrow;	U+027F6	
Longrightarrow;	U+027F9	
longrightarrow;	U+027F6	_→
looparrowleft;	U+021AB	4
looparrowright;	U+021AC	••
lopar; Lopf;	U+02985 U+1D543	( L
	U+1D55D	
lopf; loplus;	U+02A2D	0
lotimes;	U+02A34	6- 0-
lowast;	U+02217	*
lowbar;	U+0005F	
LowerLeftArrow;	U+02199	-
LowerRightArrow;	U+02198	~
loz;	U+025CA	0
lozenge;	U+025CA	0
lozf;	U+029EB	٠
lpar;	U+00028	(
lparlt;	U+02993	<
lrarr;	U+021C6	<b>\$</b>
lrcorner;	U+0231F	
lrhar;	U+021CB	4
lrhard;	U+0296D	=
lrm;	U+0200E	
lrtri;	U+022BF	⊿
lsaquo;	U+02039	< C
Lscr;	0102112	£
lscr; Lsh;	U+1D4C1 U+021B0	/ 1
lsh:	U+021B0	1 1
lsim;	U+02272	\$
lsime;	U+02A8D	28
lsimg;	U+02A8F	NA B
lsqb;	U+0005B	[
lsquo;	U+02018	
lsquor;	U+0201A	,
Lstrok;	U+00141	Ł
lstrok;	U+00142	ł
LT;	U+0003C	<
LT	U+0003C	<
Lt;	U+0226A	*
lt;	U+0003C	<
lt	U+0003C	<
ltcc;	U+02AA6	<
ltcir;	U+02A79	<
ltdot;	U+022D6	<
lthree;	U+022CB	~
ltimes;	U+022C9	×
ltlarr;	U+02976	\$
ltquest;		~
	U+02A7B	-
ltri;	U+025C3	4
ltri; ltrie;	U+025C3 U+022B4	⊴
ltri; ltrie; ltrif;	U+025C3 U+022B4 U+025C2	4
ltri; ltrie; ltrif; ltrPar;	U+025C3 U+022B4 U+025C2 U+02996	지 🔹 🕫
ltri; ltrie; ltrif;	U+025C3 U+022B4 U+025C2	4
ltri; ltrie; ltrif; ltrPar; lurdshar;	U+025C3 U+022B4 U+025C2 U+02996 U+0294A	vi ▲ *
ltri; ltrië; ltrif; ltrPar; lurdshar; luruhar;	U+025C3 U+022B4 U+025C2 U+02996 U+0294A U+02946	<b>VI V W 1</b>

Name	Character(s)	Glynh
Name macr;	Character(s) U+000AF	Glyph
macr.	U+000AF	-
male;	U+02642	ď
malt;	U+02720	Ð
maltese;	U+02720	Ð
Map;	U+02905	⊢»
map;	U+021A6	↔
mapsto;	U+021A6	↔
mapstodown;	U+021A7	î
mapstoleft;	U+021A4	н
mapstoup;	U+021A5	î
marker;	U+025AE	•
mcomma;	U+02A29	2
Mcy;	U+0041C	М
mcy;	U+0043C	м
mdash;	U+02014	-
mDDot;	U+0223A	н
measuredangle;	U+02221	4
MediumSpace;	U+0205F	
Mellintrf;	U+02133	м
Mfr;	U+1D510	M
mfr;	U+1D52A	m
mho;	U+02127	σ
micro;	U+000B5	μ
micro	U+000B5	μ
mid;	U+02223	Ι
midast;	U+0002A	*
midcir;	U+02AF0	ł
middot;	U+000B7	•
middot	U+000B7	·
minus;	U+02212	-
minusb;	U+0229F	Β
minusd;	U+02238	-
minusdu;	U+02A2A	-
MinusPlus;	U+02213	Ŧ
mlcp;	U+02ADB	Λ
mldr;	U+02026	
mnplus;	U+02213	Ŧ
models;	U+022A7	F
Mopf;	U+1D544 U+1D55E	M
mopf;	U+02213	m Ŧ
mp;		+ M
Mscr; mscr:	U+02133 U+1D4C2	л. <i>т</i>
	U+0223E	~~~~~~~~~~~~~~~~~~~~~~~~~~~~~~~~~~~~~~~
mstpos; Mu;	U+0039C	M
	U+0039C	
mu;	U+003BC	μ
<pre>multimap; mumap;</pre>	U+022B8	~
nabla;	U+02207	V
Nacute;	U+00143	Ń
nacute;	U+00145	ń
nang;	U+02220 U+020D2	4
nang;	U+02249	#
napE;	U+02A70 U+00338	ž
napid;	U+0224B U+00338	¥
napos;	U+00149	'n
napprox;	U+02249	*
natur;	U+0266E	
natural;	U+0266E	1
naturals;	U+02115	N
nbsp;	U+000A0	
nbsp	U+000A0	<u> </u>
nbump;	U+0224E U+00338	ź
nbumpe;	U+0224F U+00338	¥
ncap;	U+02A43	ñ
Ncaron;	U+00147	Ň
ncaron;	U+00148	ň
Ncedil;	U+00145	Ņ
ncedil;	U+00146	ņ
ncong;	U+02247	≇
ncongdot;	U+02A6D U+00338	Ż
ncup;	U+02A42	Ū
Ncy;	U+0041D	н
ncy;	U+0043D	н
ndash;	U+02013	-
ne;	U+02260	≠
nearhk;	U+02924	2
neArr;	U+021D7	1
nearr;	U+02197	7
nearrow;	U+02197	7
nedot;	U+02250 U+00338	¥
	U+0200B	
NegativeMediumSpace;	U+0200B	
NegativeMediumSpace; NegativeThickSpace;		
	U+0200B	
NegativeThickSpace;	U+0200B U+0200B	
NegativeThickSpace; NegativeThinSpace;		₹
NegativeThickSpace; NegativeThinSpace; NegativeVeryThinSpace;	U+0200B	≢ X
NegativeThickSpace; NegativeThinSpace; NegativeVeryThinSpace; nequiv;	U+0200B U+02262	· ·
NegativeThickSpace; NegativeThinSpace; NegativeVeryThinSpace; nequiv; nesear;	U+0200B U+02262 U+02928	×

NewLine;	Character(s)	Glyph
	U+0000A	<u>1</u>
nexist;	U+02204	7
nexists;	U+02204	A
Nfr;	U+1D511	N
nfr;	U+1D52B	n
ngE;	U+02267 U+00338	¥
nge;	U+02271	≵
ngeq;	U+02271	≵
ngeqq;	U+02267 U+00338	ž
ngeqslant;	U+02A7E U+00338	¥
nges;	U+02A7E U+00338	×
nGg;	U+022D9 U+00338	**
ngsim;	U+02275	≵
nGt;	U+0226B U+020D2	≫
ngt;	U+0226F	*
ngtr;	U+0226F	≯
nGtv;	U+0226B U+00338	≯
nhArr;	U+021CE	8
nharr;	U+021AE	÷
nhpar;	U+02AF2	к
ni;	U+0220B	∋
nis;	U+022FC	Ð
nisd;	U+022FA	ψ
niv;	U+0220B	€
NJcy;	U+0040A	њ
njcy;	U+0045A	њ
nlArr;	U+021CD	¢
nlarr;	U+0219A	÷
nldr;	U+02025	
nlE;	U+02266 U+00338	¥
nle;	U+02270	_ ≴
nLeftarrow;	U+021CD	¢±
nleftarrow;	U+0219A	₩
nLeftrightarrow;	U+021CE	ø
nleftrightarrow;	U+021AE	φ.
nleq;	U+02270	≴
nleqq;	U+02266 U+00338	₹
nleqslant;	U+02A7D U+00338	4
nles;	U+02A7D U+00338	<
nless;	U+0226E	*
nLl;	U+022D8 U+00338	≪≮
nlsim;	U+02274	≴
nLt:	U+0226A U+020D2	*
nlt;	U+0226E	<
nltri;	U+022EA	4
nltrie;	U+022EC	#
nLtv;	U+0226A U+00338	*
nmid;	U+02224	ł
NoBreak;	U+02060	-
NonBreakingSpace;	U+000A0	
Nopf;	U+02115	N
nopf;	U+1D55F	n
Not;	U+02AEC	_
not;	U+000AC	
not	U+000AC	
NotCongruent;	U+02262	≢
NotCupCap;	U+0226D	* *
NotDoubleVerticalBar;	U+02226	1
NotElement;	U+02209	1∉
NotEqual;	U+02260	≁ ≠
NotEqualTilde;	U+02242 U+00338	≁ ≠
NotExists;	U+02204	7
NotGreater;	U+0226F	 ≯
NotGreaterEqual;	U+02271	ž
	U+02267 U+00338	≠ ≱
		-
NotGreaterFullEqual;	U+0226B U+00338	×
NotGreaterFullEqual; NotGreaterGreater;	U+0226B U+00338 U+02279	* *
NotGreaterFullEqual; NotGreaterGreater; NotGreaterLess;	U+02279	¥
NotGreaterFullEqual; NotGreaterGreater; NotGreaterLess; NotGreaterSlantEqual;	U+02279 U+02A7E U+00338	*
NotGreaterFullEqual; NotGreaterGreater; NotGreaterLess; NotGreaterSlantEqual; NotGreaterTilde;	U+02279 U+02A7E U+00338 U+02275	* *
NotGreaterFullEqual; NotGreaterGreater; NotGreaterLess; NotGreaterSlantEqual; NotGreaterTilde; NotHumpDownHump;	U+02279 U+02A7E U+00338 U+02275 U+0224E U+00338	*
NotGreaterFullEqual; NotGreaterGreater; NotGreaterLess; NotGreaterSlantEqual; NotGreaterTilde; NotHumpDownHump; NotHumpDownHump;	U+02279 U+02A7E U+00338 U+02275 U+0224E U+00338 U+0224F U+00338	* * *
NotGreaterFullEqual; NotGreaterGreater; NotGreaterLess; NotGreaterSlantEqual; NotGreaterFilde; NotGreaterFilde; NotHumpDerMump; NotHumpDequal; notin;	U+02279 U+02A7E U+00338 U+02275 U+0224E U+00338 U+0224F U+00338 U+02209	* ≥ * * *
NotGreaterFullEqual; NotGreaterGreater; NotGreaterLess; NotGreaterSlantEqual; NotGreaterFilde; NotHumpDownHump; NotHumpEqual; notin; notindt;	U+02279 U+02A7E U+00338 U+02275 U+0224E U+00338 U+0224F U+00338 U+02209 U+022F5 U+00338	** ** ** **
NotGreaterFullEqual; NotGreaterfcreater; NotGreaterLess; NotGreaterLids; NotGreaterTilde; NotHumpDownHump; NotHumpEqual; notin; notin; notinf;	U+02279 U+02A7E U+00338 U+02275 U+0224E U+00338 U+0224F U+00338 U+02209 U+022F5 U+00338 U+022F9 U+00338	** ** ** ** ** **
NotGreaterFullEqual; NotGreaterfeater; NotGreaterLess; NotGreaterSlantEqual; NotGreaterTilde; NotHumpDownHump; NotHumpEqual; notin; notind; notint; notinto; notinty;	U+02279 U+02A7E U+00338 U+02275 U+0224E U+00338 U+0224F U+00338 U+0229 U+02295 U+00338 U+022F9 U+00338 U+02299	₩ % % % ♥ & & &
NotGreaterFullEqual; NotGreaterGreater; NotGreaterLess; NotGreaterIlade; NotHumpDownHump; NotHumpEqual; NotHumpEqual; notind; notind; notind; notinva; notinva;	U+02279 U+02A7E U+00338 U+02275 U+0224E U+00338 U+0224F U+00338 U+0229 U+022F5 U+00338 U+0229 U+00338 U+0229 U+022F7	* % * % ₩ % ₩ ₩ ₩
NotGreaterFullEqual; NotGreaterGreater; NotGreaterLess; NotGreaterSlantEqual; NotGreaterFilde; NotHumpEqual; NotHumpEqual; noting; notind; notinf; notinf; notinf; notinf; notinv; notinvo;	U+02279 U+02A7E U+00338 U+02275 U+0224E U+00338 U+0224F U+00338 U+02209 U+022F5 U+00338 U+022F9 U+00338 U+0229 U+0022F7 U+0022F7 U+0022F6	* % * % & 4 % % ™ □
NotGreaterFullEqual; NotGreaterfreater; NotGreaterLess; NotGreaterLess; NotGreaterTilde; NotHumpDownHump; NotHumpEqual; notin; notin; notinf; notinf; notinf; notinv; notinv; NotHumpEqual; NotHumpEqual; NotHomEqual; NotHomEqual; NotHomEqual; NotHomEqual; NotHomEqual; NotHeftTriangle;	U+02279 U+02A7E U+00338 U+02275 U+0224E U+00338 U+0224F U+00338 U+0224F U+00338 U+0229 U+022F5 U+00338 U+0229 U+022F5 U+022F6 U+022F6 U+022FA	* % * % ♥ & & & □ □ ₹
NotGreaterFullEqual; NotGreaterCreater; NotGreaterCsater; NotGreaterSlantEqual; NotGreaterSlantEqual; NotHumpEqual; NotHumpEqual; notin; notin(; notin(; notin(; notin(; notin(; notin(; notin(; notin(; notin(; NotLeftTriangleBar;	U+02279 U+02A7E U+00338 U+02275 U+0224E U+00338 U+0224F U+00338 U+02269 U+02255 U+00338 U+02209 U+02275 U+00338 U+02277 U+02276 U+0222A U+0222A U+0226F U+00338	* * * * * * * * * * * *
NotGreaterFullEqual; NotGreaterCreater; NotGreaterCleater; NotGreaterSlantEqual; NotGreaterSlantEqual; NotHumpEqual; NotHumpEqual; notin; notind; notint; notintv; notinvb; notinvb; NotLeftTriangle; NotLeftTriangleEqual;	U+02279 U+02A7E U+00338 U+02275 U+0224E U+00338 U+0224F U+00338 U+02209 U+02255 U+00338 U+02259 U+002259 U+002267 U+02267 U+02276 U+0226C	
NotGreaterFullEqual; NotGreaterCeater; NotGreaterCes; NotGreaterLess; NotGreaterTilde; NotHumpDownHump; NotHumpEqual; notind; notind; notind; notinv; notinv; notinv; NotLefTriangleBar; NotLefTriangleBar; NotLefTriangleBar; NotLefTriangleBar; NotLefTriangleBar;	U+02279 U+02A7E U+00338 U+02275 U+0224E U+00338 U+0224F U+00338 U+02209 U+022F5 U+00338 U+022F9 U+00338 U+022F0 U+022F7 U+022F6 U+022FA U+022EA U+022EA U+022EC U+022EC	* * * * * * * * * * * * * * *
NotGreaterFullEqual; NotGreaterfreater; NotGreaterLess; NotGreaterLess; NotGreaterLide; NotGreaterLide; NotHumpDownHump; NotHumpEqual; notind; notind; notind; notind; notind; notinv; NotLeftTriangle; NotLeftTriangleEqual; NotLessEqual;	U+02279 U+02A7E U+00338 U+02275 U+0224E U+00338 U+02249 U+02209 U+022F5 U+00338 U+0229 U+0229 U+0022F7 U+0022F7 U+0022F7 U+0022F4 U+0022F4 U+0022F4 U+0022F6 U+0022F6 U+00226E U+00226E U+00226	* % * % & & & & & = U * * *
NotGreaterFullEqual; NotGreaterFreater; NotGreaterStantEqual; NotGreaterStantEqual; NotGreaterStantEqual; NotHumpDownHump; NotHumpEqual; notin; notin; notin; notin; notin; notink; notinv; notinv; notinv; NotLeftTriangleBar; NotLeftTriangleBar; NotLeftTriangleEqual; NotLess; NotLessGreater;	U+02279 U+02A7E U+00338 U+02275 U+0224E U+00338 U+0224F U+00338 U+02209 U+022F5 U+00338 U+022F9 U+00338 U+022F9 U+022F7 U+022F6 U+022F6 U+022F6 U+022F6 U+022F6 U+022F0 U+02270 U+02278	* * * * * * * * * * * * * * *
NotGreaterFullEqual; NotGreaterFeater; NotGreaterCeater; NotGreaterSlantEqual; NotGreaterSlantEqual; NotGreaterTilde; NotHumpEqual; notin; notin(; notin(; notin(; notin(; notin(; notin(; notin(; Notlef; NotLeftTriangleBar; NotLeftTriangleEqual; NotLefs; NotLefs; NotLefs; NotLes; NotLess; NotLess; NotLess; NotLess; NotLess; No	U+02279 U+02A7E U+00338 U+0224E U+00338 U+0224E U+00338 U+02209 U+02259 U+00338 U+02279 U+022F9 U+022F0 U+022F0 U+022F0 U+022F0 U+022EC U+022EC U+02270 U+02278 U+02278 U+02278	* % * % & & & & & = U * * *
NotGreaterFullEqual; NotGreaterFater; NotGreaterLess; NotGreaterSlantEqual; NotGreaterSlantEqual; NotHumpEqual; NotHumpEqual; notin; notind; notink; notinvb; notinvb; notinvb; NotLeftTriangleEqual; NotLeftTriangleEqual; NotLefs; NotLeftTriangleEqual; NotLess; NotLes; NotLess; NotLe	U+02279 U+02A7E U+00338 U+02275 U+0224E U+00338 U+0224F U+00338 U+02209 U+022F5 U+00338 U+022F9 U+00338 U+022F9 U+022F7 U+022F6 U+022F6 U+022F6 U+022F6 U+022F6 U+022F0 U+02270 U+02278	* * * * * * * * * * * * * * *
NotGreaterFullEqual; NotGreaterFater; NotGreaterLess; NotGreaterSlantEqual; NotGreaterSlantEqual; NotHumpEqual; NotHumpEqual; notin; notind; notink; notinvb; notinvb; notinvb; NotLeftTriangleEqual; NotLeftTriangleEqual; NotLefs; NotLeftTriangleEqual; NotLess; NotLes; NotLess; NotLe	U+02279 U+02A7E U+00338 U+0224E U+00338 U+0224E U+00338 U+02209 U+02259 U+00338 U+02279 U+022F9 U+022F0 U+022F0 U+022F0 U+022F0 U+022EC U+022EC U+02270 U+02278 U+02278 U+02278	* * * * * * * * * * * * * * * * * * * *
NotGreaterfullEqual; NotGreaterfreater; NotGreaterCreater; NotGreaterLess; NotGreaterLide; NotGreaterSlantEqual; NotHumpEqual; notinde; notinde; notinde; notinde; notinv; NotLeftTriangleBar; NotLeftTriangleEqual; NotLessTriangleEqual; NotLessGreater; NotLess; NotLessS; NotLessS; NotLessS; NotLessS; NotLessS; NotLessS; NotLessS; NotLessTilde;	U+02279 U+02A7E U+00338 U+02275 U+0224E U+00338 U+0224E U+00338 U+02209 U+022F5 U+00338 U+022F9 U+00338 U+022F7 U+022F6 U+022F6 U+022EA U+022EC U+022EC U+022EC U+022EC U+02278 U+02278 U+02278 U+02278 U+0238 U+0238 U+0238	* * * * * * * * * * * * * * * * * * * *
NotGreaterFullEqual; NotGreaterForeater; NotGreaterCeater; NotGreaterClantEqual; NotGreaterClantEqual; NotGreaterClantEqual; NotHumpDownHump; NotHempEqual; notin; notin; notin; notin; notin(; NotleftTriangle; NotLeftTriangleEqual; NotLessTriangleEqual; NotLessEqual; NotLessEless; NotLessEless; NotLessEless; NotLessEles;	U+02279 U+02A7E U+00338 U+02275 U+0224E U+00338 U+0224F U+00338 U+02209 U+022F5 U+00338 U+0229 U+0022F0 U+0022F0 U+0022F6 U+0022F6 U+0022F6 U+0022F0 U+0022F0 U+0022F0 U+0022F0 U+0022F0 U+00278 U+00278 U+00274	* * * * * * * * * * * * * * * * * * * *
NotGreaterFullEqual; NotGreaterCreater; NotGreaterLess; NotGreaterSlantEqual; NotGreaterTilde; NotHumpEqual; NotHumpEqual; notin; notindot; notindot; notinf; notinva; notinvb;	U+02279 U+02A7E U+00338 U+02275 U+0224E U+00338 U+0224F U+00338 U+02209 U+022F5 U+00338 U+0229 U+02277 U+022F6 U+022F6 U+022F6 U+022F6 U+0226E U+02270 U+0226E U+02270 U+02278 U+0226A U+00338 U+02274 U+02274 U+02274 U+02274	* * * * * * * * * * * * * * * * * * * *

Name	Character(s)	Glyph
notnivc;	U+022FD	Э
NotPrecedes;	U+02280	*
NotPrecedesEqual; NotPrecedesSlantEqual;	U+02AAF U+00338 U+022E0	∡ ≰
NotPrecedesstantEqual; NotReverseElement;	U+022E0	*
NotRightTriangle;	U+022EB	₽
NotRightTriangleBar;	U+029D0 U+00338	₹
NotRightTriangleEqual;	U+022ED	⊭
NotSquareSubset;	U+0228F U+00338	⊄ ⊈
NotSquareSubsetEqual; NotSquareSuperset;	U+022E2 U+02290 U+00338	¥ zí
NotSquareSupersetEqual;	U+022E3	⊉
NotSubset;	U+02282 U+020D2	¢
NotSubsetEqual;	U+02288	⊈
NotSucceeds;	U+02281	*
NotSucceedsEqual; NotSucceedsSlantEqual;	U+02AB0 U+00338 U+022E1	×
NotSucceedsTilde;	U+0227F U+00338	ž
NotSuperset;	U+02283 U+020D2	⇒
NotSupersetEqual;	U+02289	⊉
NotTilde; NotTildeEqual;	U+02241 U+02244	≁ ≠
NotTildeFullEqual;	U+02244 U+02247	≠
NotTildeTilde;	U+02249	≠
NotVerticalBar;	U+02224	ł
npar;	U+02226	ł
nparallel;	U+02226 U+02AFD U+020E5	1
nparsl; npart;	U+02202 U+00338	N.
npolint;	U+02A14	5
npr;	U+02280	*
nprcue;	U+022E0	×
npre;	U+02AAF U+00338 U+02280	_≾
nprec; npreceq;	U+02280 U+02AAF U+00338	*
nrArr;	U+021CF	*
nrarr;	U+0219B	*
nrarrc;	U+02933 U+00338	4
nrarrw;	U+0219D U+00338	*
nRightarrow; nrightarrow;	U+021CF U+0219B	*
nrtri;	U+022EB	₽
nrtrie;	U+022ED	⊭
nsc;	U+02281	⊁
nsccue;	U+022E1	≯ ⊻
nsce; Nscr:	U+02AB0 U+00338 U+1D4A9	2
nscr;	U+1D4C3	<i>n</i>
nshortmid;	U+02224	ł
nshortparallel;	U+02226	ł
nsim; nsime:	U+02241 U+02244	+
nsimeq;	U+02244	*
nsmid;	U+02224	ł
nspar;	U+02226	ł
nsqsube;	U+022E2	⊈
nsqsupe; nsub;	U+022E3 U+02284	⊉
nsubE;	U+02AC5 U+00338	¥ Z
nsube;	U+02288	⊈
nsubset;	U+02282 U+020D2	¢
nsubseteq;	U+02288	⊈
nsubseteqq; nsucc;	U+02AC5 U+00338 U+02281	⊻
nsucceq;	U+02AB0 U+00338	ž
nsup;	U+02285	⊅
nsupE;	U+02AC6 U+00338	Z
nsupe;	U+02289	⊉
nsupset; nsupseteq;	U+02283 U+020D2 U+02289	⇒ ⊉
nsupseteqq;	U+02AC6 U+00338	ž
ntgl;	U+02279	¥
Ntilde;	U+000D1	Ñ
Ntilde	U+000D1	Ñ
ntilde; ntilde	U+000F1 U+000F1	ñ
ntlg;	U+02278	\$
ntriangleleft;	U+022EA	,≉
ntrianglelefteq;	U+022EC	≴
ntriangleright;	U+022EB	*
ntrianglerighteq; Nu:	U+022ED U+0039D	l≱ N
Nu; nu;	U+0039D U+003BD	N V
num;	U+00023	#
numero;	U+02116	Ne
numsp;	U+02007	
nvap; nVDash;	U+0224D U+020D2 U+022AF	*
nVDash;	U+022AF U+022AE	l⊯ I⊬
nvDash;	U+022AD	⊭
nvdash;	U+022AC	⊬
		-

Name	Character(s) U+02265 U+020D2	Glyph ≥
nvge; nvgt;	U+02265 U+020D2	*
nvHarr;	U+02904	\$
nvinfin;	U+029DE	œ
nvlArr;	U+02902	ŧ
nvle;	U+02264 U+020D2	\$
nvlt;	U+0003C U+020D2	4
nvltrie;	U+022B4 U+020D2	4
nvrArr; nvrtrie;	U+02903 U+022B5 U+020D2	*
nvsim:	U+0223C U+020D2	₽ +
nwarhk;	U+02923	5
nwArr;	U+021D6	~
nwarr;	U+02196	۲
nwarrow;	U+02196	۲.
nwnear;	U+02927	×
Oacute;	U+000D3	Ó
Oacute	U+000D3	Ó
oacute;	U+000F3	ó
oacute	U+000F3 U+0229B	0
oast; ocir;	U+0229B	0
Ocirc;	U+000D4	Ô
Ocirc	U+000D4	Ô
ocirc;	U+000F4	ô
ocirc	U+000F4	ô
0cy;	U+0041E	0
ocy;	U+0043E	0
odash;	U+0229D	Θ
Odblac;	U+00150	Ő
odblac;	U+00151	ő
odiv; odot;	U+02A38 U+02299	0
odol;	U+02299	8
OElig;	U+00152	Œ
oelig;	U+00153	œ
ofcir;	U+029BF	۲
Ofr;	U+1D512	Ð
ofr;	U+1D52C	o
ogon;	U+002DB	
Ograve;	U+000D2	Ò
Ograve	U+000D2 U+000F2	ò
ograve; ograve	U+000F2	ò
ogt;	U+029C1	0
ohbar;	U+029B5	0
ohm;	U+003A9	Ω
oint;	U+0222E	ý
olarr;	U+021BA	J
olcir;	U+029BE	0
olcross;	U+029BB	8
oline;	U+0203E	
olt; Omacr;	U+029C0 U+0014C	Ō
omacr;	U+0014C	ō
Omega;	U+003A9	Ω
omega;	U+003C9	ω
Omicron;	U+0039F	0
omicron;	U+003BF	0
omid;	U+029B6	Ð
ominus;	U+02296	Θ
Dopf;	U+1D546	0
oopf;	U+1D560	0
opar; OpenCurlyDoubleQuote;	U+029B7 U+0201C	1
OpenCurlyQuote;	U+0201C	
operp;	U+029B9	Ð
oplus;	U+02295	⊕
Or;	U+02A54	¥
or;	U+02228	v
orarr;	U+021BB	υ
ord;	U+02A5D	v
order;	U+02134	0
orderof;	U+02134 U+000AA	o a
ordf; ordf	U+000AA U+000AA	e e
ordm;	U+000AA	0
ordm;	U+000BA	0
origof;	U+022B6	••
oror;	U+02A56	v
orslope;	U+02A57	V
orv;	U+02A5B	V
oS;	U+024C8	S
Oscr;	U+1D4AA	Ø
oscr;	U+02134	0
Oslash;	U+000D8	ø
Oslash	U+000D8	ø
oslash; oslash	U+000F8 U+000F8	ø
osol;	U+02298	0
Otilde;	U+000D5	ō

Name	Character(s) U+000D5	<b>Glyph</b> Õ
otilde;	U+000F5	õ
otilde	U+000F5	õ
Otimes;	U+02A37	0
otimes;	U+02297	8
otimesas;	U+02A36	8
Ouml;	U+000D6	Ö
Ouml	U+000D6	Ö
ouml;	U+000F6	ö
ouml	U+000F6	ö
ovbar;	U+0233D	Φ
OverBar;	U+0203E	-
OverBrace;	U+023DE	
OverBracket;	U+023B4	_
OverParenthesis;	U+023DC	~
par;	U+02225	1
para;	U+000B6	1
para	U+000B6	1
parallel;	U+02225	1
parsim;	U+02AF3	+
parsl;	U+02AFD	//
part;	U+02202	9
PartialD;	U+02202	9
Pcy;	U+0041F	П
pcy;	U+0043F	п
percnt;	U+00025	%
period;	U+0002E	
permil;	U+02030	‰
perp;	U+022A5	1
pertenk;	U+02031	‱
Pfr;	U+1D513	Ŗ
pfr;	U+1D52D	p
Phi;	U+003A6	Φ
phi;	U+003C6	φ
phiv;	U+003D5	φ
phmmat;	U+02133	м
phone;	U+0260E	6
Pi;	U+003A0	П
pi;	U+003C0	π
pitchfork;	U+022D4	Ŵ
piv;	U+003D6	ω
planck;	U+0210F	ħ
planckh;	U+0210E	h
plankv;	U+0210F	ħ
plus;	U+0002B	+
plusacir;	U+02A23	÷
plusb;	U+0229E	⊞
pluscir;	U+02A22	÷
plusdo;	U+02214	+
plusdu;	U+02A25	+
pluse:	U+02A72	±
PlusMinus;	U+000B1	±
plusmn;	U+000B1	±
plusmn	U+000B1	±
plussim;	U+02A26	÷
plustwo;	U+02A27	+
pm:	U+000B1	±
Poincareplane;	U+0210C	- 5
pointint;	U+02A15	ş
Popf;	U+02119	P
popf;	U+1D561	p
pound;	U+000A3	۳ £
pound,	U+000A3	£
Pr;	U+02ABB	*
pr;	U+0227A	~
pr; prap;	U+0227A U+02AB7	× ×
prap; prcue;	U+0227C	÷ ≼
prE;	U+0227C	° ≍
pre;	U+02AB3	
prec;	U+0227A	~
	U+0227A U+02AB7	_
precapprox;	U+02AB7 U+0227C	*
preccurlyeq; Precedes;	U+0227C	× ≺
Precedes; PrecedesEqual;	U+0227A U+02AAF	≺ ≾
PrecedesSlantEqual;	U+0227C	^ ≼
PrecedesTilde;	U+0227C	^
	U+02AAF	~ ≾
preceq;	U+02AAF U+02AB9	
precnapprox;	-	¥ ×
precneqq;	U+02AB5	<b>⇒</b>
precnsim;	U+022E8	⋨
precsim;	U+0227E	≾ ,
Prime;	U+02033	<u> </u>
prime;	U+02032	
primes;	U+02119	Р
	U+02AB9	¥.
prnap;	U+02AB5	*
prnE;	U+022E8	⋨
prnE;		≴ ∏
prnE; prnsim;	U+022E8	
prnE; prnsim; prod;	U+022E8 U+0220F	П

Name	Character(s)	Glyph
profsurf;	U+02313	٥
prop;	U+0221D	×
Proportion;	U+02237	.:
Proportional;	U+0221D	×
propto;	U+0221D	×
prsim;	U+0227E	≾
prurel;	U+022B0	3
Pscr;	U+1D4AB	P
pscr;	U+1D4C5	μ Ψ
Psi;	U+003A8	
psi;	U+003C8	Ψ
puncsp;	U+02008	
Qfr;	U+1D514	ຄ
qfr;	U+1D52E	q
qint;	U+02A0C	m
Qopf;	U+0211A	Q
qopf;	U+1D562	p
qprime;	U+02057	***
Qscr;	U+1D4AC	2
qscr;	U+1D4C6	9
quaternions;	U+0210D	Н
quatint;	U+02A16	ý
quest;	U+0003F	?
questeq;	U+0225F	1
QUOT;	U+00022	
QUOT	U+00022	
quot;	U+00022	
quot	U+00022	
rAarr;	U+021DB	⇒
race;	U+0223D U+00331	~
Racute;	U+00154	Ŕ
racute;	U+00155	ŕ
radic;	U+0221A	√
raemptyv;	U+029B3	ð
Rang;	U+027EB	2
rang;	U+027E9	>
rangd;	U+02992	>
range;	U+029A5	>
rangle;	U+027E9	>
	U+000BB	/
raquo; raquo	U+000BB	»
	U+021A0	<i>"</i>
Rarr;		
rArr;	U+021D2	⇒
rarr;	U+02192	→
rarrap;	U+02975	2
rarrb;	U+021E5	-*
rarrbfs;	U+02920	÷
rarrc;	U+02933	$\sim$
rarrfs;	U+0291E	$\rightarrow$
rarrhk;	U+021AA	4
rarrlp;	U+021AC	۰,
rarrpl;	U+02945	$\rightarrow$
rarrsim;	U+02974	$\sim$
Rarrtl;	U+02916	>>>
rarrtl;	U+021A3	⇒
rarrw;	U+0219D	~*
rAtail;	U+0291C	>−
ratail;	U+0291A	$\rightarrow$
ratio;	U+02236	:
rationals;	U+0211A	Q
RBarr;	U+02910	>>>
rBarr;	U+0290F	$\rightarrow$
rbarr;	U+0290D	->
rbbrk;	U+02773	)
rbrace;	U+0007D	}
rbrack;	U+0005D	1
rbrke;	U+0298C	1
rbrksld;	U+0298E	1
rbrkslu;	U+02990	1
Rcaron;	U+00158	Ř
rcaron;	U+00159	ř
Rcedil;	U+00156	R
rcedil;	U+00157	r
rceil;	U+02309	,
rcub;	U+0007D	}
Rcy;	U+00420	P
rcy;	U+00440	р
rdca;	U+02937	р ц
rdldhar;	U+02969	~ ~
rdquo;	U+0201D	<del>, 7</del> "
	U+0201D	"
rdquor;		
rdsh;	U+021B3	ц. 19
Re;	U+0211C	я
real;	U+0211C	я
realine;	U+0211B	R
realpart;	U+0211C	я
reals;	U+0211D	R
rect;	U+025AD	-
REG;	U+000AE	8
REG	U+000AE	®
reg;	U+000AE	R

reg U+000AE # Reversellement; U+0220B P Reversellement; U+0220B / rfisht; U+0220F / rfisht; U+0290F / rfisht; U+0290F / rfisht; U+0200E / rfisht; U+0200E / rhard; U+0201C / rhard; U+0202C / Rightarow; U+0212C / Rightaroon; U+022A / Rightaroon; U+022A / Rightaroon; U+022A / Rightaroon; U+0212B / Rightaroon; U+022A / Rightaroon; U+0218 / Rightaroon; U+0228 / Rightaroon; U+0218 / Rightaroon; U+0218 / Rightaroon; U+0218 / Rightaroon; U+0218 / Rightaroon; U+0218 / Rightaroon; U+0218 / Rightaroon; U+0228 / Rightaroon; U+0228			
ReverseElement;U+02208PReverseUpEquilibrium;U+02106MReverseUpEquilibrium;U+022067Jrfisht;U+02308JRfr;U+02308Jrfind;U+02308Jrfr;U+02308Jrfr;U+02308Jrfr;U+02308Jrhard;U+02100rhard;U+02101rharu;U+02102Rho;U+00311Prho;U+00311PRho;U+00311PRho;U+00311PRightArrow;U+02122RightArrow;U+02129RightArrow;U+02120RightArrowi;U+02120RightArrowi,U+02120RightOm/sector;U+02250JRightOm/sector;U+02200RightDom/sector;U+02100RightDom/sector;U+02100rightRipondom;U+02100rightRipondom;U+02100rightRipondom;U+02100rightRipondom;U+02100RightPor;U+02285JRightPor;U+02200PRightPor;U+02200PRightPor;U+02285PRightPor;U+02285PRightPor;U+02285PRightPor;U+02285PRightPor;U+02285PRightPor;U	Name	Character(s)	Glyph
ReverseEquilibrium;U+021CB=ReverseEquilibrium;U+029FDIIrfisht;U+0236FIIrfisht;U+0236FIIRfr;U+0211CSIrfr;U+1052FTrhard;U+0211CTrhard;U+0211CTrhard;U+0211CTrharu;U+0211CTrharu;U+0211CTrharu;U+0212CTRho;U+0031Prho;U+0031Prho;U+0031PRho;U+0031Prho;U+01212TRightarrow;U+02122TRightarrow;U+02125TRightarrow;U+02124TRightarrow;U+02125TRightowneetcor;U+02239TRightBowneetcor;U+02120TRightBowneetcor;U+02120TRightBowneetcor;U+02120TRightBowneetcor;U+02120TRightBowneetcor;U+02120TRightBrown;U+02120TRightBrown;U+02120TRightBrown;U+02120TRightBrown;U+02120TRightBrown;U+02120TRightBrown;U+02120TRightBrown;U+02120TRightBrown;U+02120TRightBrown;U+02120TRightBrown;U+02214TRightBrown;U+02220T			
rfisht;     U+0297D     s       rflor;     U+0230B     J       Rfr;     U+0211C     s       rfr;     U+0211C     s       rhar;     U+0211C     s       rhar;     U+0211C     s       rhar;     U+0211C     s       rharu;     U+02101     s       rharu;     U+0211C     s       Rho;     U+00311     P       rho;     U+00311     P       Rho;     U+00311     P       Rho;     U+00311     P       RightArrow;     U+02122     s       RightArrow;     U+02120     s       rightarrow;     U+02120     s       rightarrow;     U+02120     s       rightarrow;     U+02143     s       RightConting;     U+02144     s       rightarrow;     U+02102     s       RightDownYectors;     U+02205     I       RightDownYectors;     U+02308     J       rightarrow;     U+02100     s       righthroponop;     U+02100     s       righthrow;     U+02100     s       righthrow;     U+02100     s       righthrow;     U+02100     s       RightDownYector;     U+02100			=
rfloor;         U+0230B         J           Rfr;         U+0211C         R           rfr;         U+0221C         R           rhard;         U+0221C            rhard;         U+021C1            rhard;         U+021C1            rhard;         U+003C1         P           rhor;         U+003C1         P           rhor;         U+003C1         P           Rightarow;         U+02192            Rightarow;         U+02192            Rightarow;         U+02192            Rightarow;         U+02192            Rightarow;         U+02192            Rightarow;         U+02192            Rightarow;         U+02102            Rightowneeketor;         U+02202         1-           Rightowneeketor;         U+02102            Rightowneeketor;         U+02104            rightrightarow;         U+02104            rightrightarow;         U+02104            rightheeketor;         U+02104            rightht		U+0296F	1
Rfr;U+0211CRrfr;U+0211Crrfri;U+0211Crrhard;U+021C0rharu;U+021C0rharu;U+021C0RightU+003A1Prho;U+003A1Prho;U+003A1PRightarow;U+021C2Rightarow;U+02122Rightarow;U+02122Rightarow;U+02122Rightarow;U+02122Rightarow;U+02122Rightarow;U+02124Rightarow,U+02125Rightarow,U+02126Rightarow,U+02126Rightarow,U+021271RightbownYector;U+02120Rightarow;U+02120rightharpoonp;U+02120rightharpoons;U+02120rightharpoons;U+02120rightrightarrow;U+02120rightrightarrow;U+02120Rightrow;U+02120Rightree:U+02282Rightree:U+02282Rightrow;U+0214Rightrow;U+02285Rightrow;U+02285Rightrow;U+02285Rightrow;U+02285Rightrow;U+02285Rightrow;U+02994Rightrow;U+02954 <td>rfisht;</td> <td>U+0297D</td> <td>÷</td>	rfisht;	U+0297D	÷
rfr;U+1052Frrkar;U+02964⇒rhard;U+021C1¬rharu;U+021C1¬rharu;U+021C1¬Rho;U+003A1Prho;U+003C1Prho;U+003C1PRho;U+021E2¬RightArrow;U+02122¬RightArrow;U+02122¬Rightarrow;U+02122¬Rightarrow;U+02122¬Rightarrow;U+02123¬Rightarrow;U+02124#Rightarrowi;U+02124#RightGenders;U+021251RightOwnTeeVector;U+021261RightDownYectorBar;U+02126#RightFloor;U+02126#rightFarrows;U+02126#rightFlarrows;U+02120~rightFlarrows;U+02120#rightReevector;U+02283#RightTeo;U+02283#RightTeo;U+02283#RightTeringle:U+02283#RightTringleBar;U+02283#RightTeringleGaul;U+02283#RightUpeCtor;U+02184TRightUpeCtor;U+02184TRightUpeCtor;U+02184TRightUpeCtor;U+02285#RightUpeCtor;U+02186TRightUpeCtor;U+02186TRightUpeCtor;U+02186TRightUpeCtor;U+02186T <t< td=""><td></td><td></td><td><u> </u></td></t<>			<u> </u>
rHar;U+02964=rhard;U+021C1~rharu;U+021C1~rharu;U+021C1~Rho;U+003A1Prho;U+003A1Prho;U+003C1Prho;U+003C1Prho;U+003C1PRightarick;U+02192-Rightarrow;U+02192-Rightarrow;U+02192-Rightarrow;U+02192-Rightarrow;U+02192-Rightarrow;U+02192-Rightarrow;U+02164rrightarrow;U+02164rRightowhar;U+02309IRightowheetor;U+02309IRightowheetor;U+02160-Rightowheetor;U+02161-rightfarpoong;U+02161-rightfarpoong;U+02160-rightfarpoong;U+02160-Rightrow;U+02160-Rightrow;U+02160-Rightree:U+02262-Rightree:U+02262-Rightree:U+02262-Rightree:U+02260-Rightriangle:U+02260-Rightreetimes;U+02260-RightUpector;U+02263-RightUpector:U+02264-RightUpector:U+02264-RightUpector:U+02264-RightUpector:U+02264-RightUpector:U+02264<			
nard;         U+021C1            rharu;         U+022C0            rharu;         U+023C1            Rho;         U+003C1         P           rho;         U+003C1         P           rho;         U+003C1         P           Rightarow;         U+021D2            Rightarow;         U+021D2            Rightarow;         U+021D2            Rightarow;         U+021D2            Rightarow;         U+021D2            Rightarowa;         U+021D2            Rightarowa;         U+021D2            Rightarowa;         U+021D3            Rightarowa;         U+021C4            Rightarowa;         U+021C1            Rightaroon;         U+021C1            Rightaroon;         U+021C1            rightaroon;         U+021C4            Rightaroon;         U+021C4		1	
rharu;         U+021C0            rharu;         U+003A1         P           rho;         U+003C1         P           rho;         U+003F1         Q           RightArrow;         U+02192            RightArrow;         U+02192            RightArrow;         U+02102            RightArrow;         U+02102            RightArrowi;         U+02112            RightArrowi;         U+02102            RightArrowi;         U+02102            RightOwicker;         U+02103            RightOwicker;         U+02103            RightOwicker;         U+02209         T           RightOwicker;         U+02102            RightOwicker;         U+02102            RightToor;         U+02102            rightrightarrow;         U+02102            rightrightarrow;         U+02104         #           rightrow;         U+02104         #           rightrow;         U+02104         #           rightrow;         U+02104         #			
rharul;U+0296C=Rho;U+003A1Prho;U+003C1prho;U+003C1pRightarno;U+02192-Rightarrow;U+02192-Rightarrow;U+02192-Rightarrow;U+02192-Rightarrow;U+02192-Rightarrow;U+02102-Rightarrow;U+02102-Rightarrow;U+02103-Rightarrow;U+02104-RightobubEaracket;U+027771RightobubEaracket;U+022051RightoonTeeVector;U+023081rightarrow;U+02102-RightoonWectors;U+02104-rightfarpoonup;U+02105-rightfarpoonup;U+02105-rightfrianglear;U+02105-Rightre;U+02105-Rightre;U+02106-Rightre;U+02205-Rightre;U+02205-Rightrianglear;U+02205-RightTrianglear;U+02205-RightUpbownVector;U+02205-RightUpbownVector;U+02205-RightUpbownVector;U+02205-RightUpbownVector;U+02205-RightUpbownVector;U+02205-RightUpbownVector;U+02205-RightUpbownVector;U+02205-RightUpbownVector;U+02205-RightUpbownVector;U+02205			
rho:U+003C1prhoy:U+003F1QRightArrow:U+02192RightArrow:U+02102RightArrow:U+02102RightArrow:U+02102RightArrow:U+02102RightArrow:U+02102RightArrow:U+02102RightArrow:U+02102RightArrow:U+02102RightArrow:U+02103RightArrow:U+02103RightOownector:U+022091RightOownector:U+02102RightDownector:U+02102RightDomy:U+02102RightFloor:U+02102rightarpoonup:U+02102rightarpoonup:U+02102rightiftightarrows:U+02104rightiftightarrows:U+02104RightTeianglear:U+02105RightTrianglear:U+02204RightTrianglear:U+02204RightUpVector:U+02204RightUpVector:U+02205RightUpVector:U+02205RightUpVector:U+02205RightUpVector:U+02205RightUpVector:U+02205RightUpVector:U+02205RightUpVector:U+02253RightUpVector:U+02253RightUpVector:U+02264RightUpV	rharul;		$\rightarrow$
rhow;         U+003F1         Q           RightAngleBracket;         U+02192	Rho;	U+003A1	Р
RightAngleBracket;U+027E9IRightArrow;U+02192RightArrow;U+02102RightArrowErrow;U+02102RightArrowEftArrow;U+02104RightArrowEftArrow;U+021071RightObubleBracket;U+020771RightObubleBracket;U+0203081RightObubleBracket;U+02102RightDobubleBracket;U+02101RightDobubleBracket;U+02100RightDobubleBracket;U+02100RightDobubleBracket;U+02100RightFarrows;U+02100rightArrows;U+02100rightArrows;U+02100RightFee;U+02100RightFee;U+02100RightFee;U+02100RightFreime;U+02100RightFreime;U+02100RightFreime;U+02205E-RightTriangleEau;U+02205E-RightUpDewtector;U+02205RightUpDewtector;U+02205RightUpdector]U+02100RightVectorBar;U+02205RightVectorBar;U+02205RightVectorBar;U+02205RightVectorBar;U+02205RightVectorBar;U+02205RightVectorBar;U+02205RightVectorBar;U+02205RightVectorBar;U+02205<	rho;		ρ
RightArrow;U+02192Rightarrow;U+02102RightArrowBar;U+02124RightArrowEar;U+02124RightArrowLeftArrow;U+02124RightCouleftArrow;U+02127JRightObuleBracket;U+02767JRightDownFeeVetor;U+02950IRightDownFeeVetor;U+02955LRightDownFeeVetor;U+02102RightFloor;U+02100rightFloor;U+02100rightFloor;U+02100rightFloor;U+02100rightEftArrow;U+02100RightFloor;U+02109RightFloor;U+02109RightFloor;U+02109RightFloor;U+02109RightFloor;U+02100RightFloor;U+02100RightFloor;U+02283RightFloor;U+02283RightUpGevetor;U+02285ERightUpGevetor;U+02285ERightUpGevetor;U+02285RightUpGevetor;U+02285RightUpGevetor;U+02285RightUpGevetor;U+02285RightUpGevetor;U+02285RightUpGevetor;U+02283RightUpGevetor;U+02283RightUpGevetor;U+02283RightUpGevetor;U+02283RightUpGevetor;U+02284 <td></td> <td></td> <td></td>			
Rightarrow;U+021D2=rightarrow;U+021P2-RightArrowBar;U+021E5-RightArrowLeftArrow;U+021C4#RightCelling;U+022091RightOubLeEracket;U+022091RightOubLeEracket;U+022051RightDowNector;U+021C2IRightDowNectors;U+021C1rightTarpoonduw;U+021C1rightTarpoonduw;U+021C1rightLeftarrows;U+021C4#rightTarpoons;U+021C4#rightTarpoons;U+021C4#rightGigharrow;U+021D9RightGearrow;U+021D9RightGearrow;U+021A6+-RightTriangle;U+022A2RightTriangle;U+022A5RightTriangle;U+022A6RightUpOwetor;U+022B5ERightUpOwetor;U+022B5ERightUpOwetor;U+022B5RightUpVector;U+022B5RightUpVector;U+022B5RightUpVector;U+022B5RightUpVector;U+022B5RightUpVector;U+022B61risingdotse;U+022B7ring;U+022B61ring;U+022B7RightUpVector;U+022B61ring;U+022B7RightUpVector;U+022B7RightUpVector;U+022B7 <tr< td=""><td></td><td>1</td><td>)</td></tr<>		1	)
rightarrow;U+02192RightArrowertArrow;U+021C4RightArrowertArrow;U+021C4RightArrowertArrow;U+021C4RightCoultar;U+02309IRightDoubleBracket;U+02309IRightDownFeevector;U+02950IRightDownFeevector;U+02950IRightDownVectorBar;U+021C1rightTarpoondown;U+021C1rightTarpoondown;U+021C2rightTarrows;U+021C4rightTarpoondown;U+021C6rightTarpoondown;U+021C6rightTarpoondow;U+021C6RightTee;U+02202RightTee;U+02202RightTarpoons;U+021A6+-RightTargle;U+022A2RightTriangle;U+022A3RightTargle;U+022A3RightTriangle;U+022A3RightTriangle:U+022B3RightTriangle:U+022B3RightUpowretor;U+022B5PRightUpowretor;U+022B3RightUpowretor;U+022B3RightUpowretor;U+022B3RightUpowretor;U+022B3RightUpowretor;U+022B3RightUpowretor;U+022B3RightUpowretor;U+022B3RightUpowretor;U+022B3RightUpowretor;U+022B3 </td <td></td> <td></td> <td>→ ⇒</td>			→ ⇒
RightArrowBar;U+021E5			
rightarrowtail;U+021A3>Rightcelling;U+023091RightbomRevector;U+027E71RightbomRevector;U+022551RightbomRevector;U+022551RightbomrevectorBar;U+021C1-rightarpoonup;U+021C1-rightleftarrows;U+021C2#rightleftarrows;U+021C2#rightrightarrows;U+021C3#rightrightarrow;U+021C9#rightrightarrow;U+02129#RightFee;U+022A2+RightFee;U+022B5#RightFeexrow;U+021B0\$RightFeexrow;U+022B3>RightFeexrow;U+022B5#RightFriangleEqual;U+022B5#RightUpOwector;U+022B5#RightUpOwector;U+022B5#RightUpOwector;U+022B5#RightVectorBar;U+022B5#RightVectorFar;U+022B5#ring;U+022B41RightVectorFar;U+022B5#ring;U+022B3#ring;U+022B41RightVector;U+022B5#ring;U+022B3#ring;U+022B3#ring;U+022B3#ring;U+022B41RightVectorBar;U+022B5#ring;U+022B5#ring;U+022B3#ring;U+022B41romoustac		U+021E5	-*
RightCeiling;U+023091RightDoubleBracket;U+027E7JRightDoubleBracket;U+0295DTRightDowTeeVector;U+0295DJRightDownYectorBar;U+021C2IRightTownYectorSar;U+021C1rightTarpondown;U+021C4#rightTarponop;U+021C4#rightTetharpoons;U+021C4#rightTetharpoons;U+021C4#rightTetharpoons;U+021C4#rightTetharpoons;U+021C4#RightTe;U+021C4#RightTe;U+021C4#RightTe;U+021C4#RightTe;U+021A6#>RightTeeYector;U+022A2 -RightTriangles;U+022A2 -RightTriangles;U+022A2 -RightTriangles;U+022A3 -RightTriangles;U+022A5 -RightUpeVector;U+022B5 -RightUpeVector;U+022B5 -RightUpeVector;U+02953RightUpeVector;U+02953RightUpeVector;U+022B5 -RightUpeVector;U+022B5 -RightUpeVector;U+022B5 -RightUpeVector;U+022B3-ring;U+02D6 -RightUpeVector;U+022B3 -ring;U+02D6 -ring;U+02D6 -ring;U+021C4#ring;U+022C6 -ri	RightArrowLeftArrow;	U+021C4	₽
RightboubleBracket;U+027E7IRightbowTeeVector;U+0295DTRightbowTeeVector;U+0295DTRightbowTeeVector;U+02205JRightbowTeetorBar;U+02308Jrightfarpoonup;U+021C1rightfarpoonup;U+021C24rightfarpoonup;U+021C2rightfarpoonup;U+021C2rightfarpoonup;U+021C2rightfarpoonup;U+021C3rightguigarrow;U+021A6+-Rightree;U+022A2Rightree;U+022A5Rightree;U+022B3Rightriangle1;U+022B3RightTriangle6ar;U+022B5RightUpDowNector;U+022B5RightUpZeevector;U+022B5RightUpZeevector;U+022B5RightUpZeevector;U+022B5RightUpZeevector;U+022B5RightUpZeevector;U+022B3ring;U+02DA-ring;U+02DA-rightowsector;U+022B3rightgitU+022B3rightgitU+022B3rightgitU+022B3rightgitU+022B3rightgitU+022B3rightgitU+022B3rightgitU+022B3rightgitU+022B3rightgitU+022B3rightgit		U+021A3	¢
RightbownTeeVector;U+0295DTRightbownVectorBar;U+021C1RightbownVectorBar;U+0220BJRightbownVectorBar;U+021C1rightharpoondum;U+021C1rightharpoonup;U+021C0rightleftarrows;U+021C1rightleftarrows;U+021C0rightleftarrows;U+021C3RightFe;U+021C4Rightree;U+02125Rightree;U+02126Rightree;U+02283Rightree;U+02283Rightree;U+02285Rightree;U+02285RightriangleBar;U+02285RightUpDeevector;U+02285RightUpTeeVector;U+0294F[RightUpVectorBar;U+02285RightUpVectorBar;U+02283RightVectorBar;U+02283RightVectorBar;U+02283RightVectorBar;U+02283RightVectorBar;U+02283RightVectorBar;U+022811rmoustch;U+022811rmost;U+022811rmost;U+02285Probrk;U+02285Probrk;U+0277Jropar;U+02285Propt;U+02285Propt;U+02285Propt;U+02285Propt;U+02285P <td></td> <td></td> <td>· · ·</td>			· · ·
Rightbowwector;U+021C2IRightbowwectorBar;U+02308Irighthroor;U+021C1righthroonup;U+021C1righthroonup;U+021C2rightfettarrows;U+021C3rightrightarrows;U+021C9rightrightarrow;U+02109RightFee;U+02109RightFee;U+02180RightFee;U+02283RightFee/rrow;U+02283RightFraingleE;U+02285ERightFraingleE;U+02285ERightUpOwector;U+02285ERightUpOwector;U+02287IRightUpOwector;U+02287IRightUpOwector;U+02287IRightUpOwector;U+02287IRightUpOwector;U+02283ring;U+02283ring;U+02283ring;U+02283ring;U+02283ring;U+02283ring;U+02283ring;U+02283ring;U+02164ring;U+022811reoustache;U+023811romid;U+02286robrk;U+02110Rropr;U+02286robrk;U+02285robrk;U+02285ropr;U+02084rar;U+02285rad			
RightDownWectorBar;U+02955IRightFloor;U+021C1rightharpoondown;U+021C1rightharpoondown;U+021C4rightharpoondown;U+021C4rightharpoondown;U+021C4rightleftharpoons;U+021C9rightleftharpoons;U+021C9RightTee;U+021A6RightTee;U+022A2RightTee;U+022A2RightTee;U+022A2RightTeevector;U+022B3RightTriangleBar;U+022A2RightTriangleBar;U+022B3RightTriangleEqual;U+022B3RightUpector;U+022B5ERightUpector;U+022B5FRightUpector;U+02953RightUpector;U+02953RightUpector;U+022B5FRightUpector;U+022B3RightUpector;U+022B3RightUpector;U+022B3riar;U+02D6riar;U+022C1ring;U+022B3ring;U+02D6ring;U+022B3ring;U+02D6ring;U+022C2ring;U+022C2ring;U+022C2romost;U+022C2ropf;U+023A3ropf;U+023A5->ropin; <t< td=""><td></td><td></td><td><u> </u></td></t<>			<u> </u>
RightFloor;         U+02308         I           rightharpoonup;         U+021C0            rightfarpoonup;         U+021C0            rightfarpoonup;         U+021C0            rightfarpoonup;         U+021C0            rightfarpoons;         U+021C2         +-           rightsquigarrow;         U+021A6         +-           RightTee;         U+022A6         +-           RightTeevector;         U+022B3            RightTriangleBar;         U+022B3            RightTriangleBar;         U+022B5         E           RightUpDownVector;         U+022B5         E           RightUpdector;         U+022B5         F           RightUpdector;         U+022B5            RightUpdector;         U+022B5         F           RightUpdector;         U+022B5            RightUpdector;         U+022B5            RightUpdector;         U+022B5            RightUpdector;         U+022B5            risingdotse;         U+022CC            risingdotse;         U+022CC            risingo			
rightharpoondown;         U+021C1            rightharpoonup;         U+021C0            righteftarrows;         U+021C4            righteftarrows;         U+021C9            rightsquigarrow;         U+02100            RightTee;         U+02180            RightTee;         U+02180            RightTee;         U+02283            RightTee;         U+02283            RightTriangle;         U+02285         E-           RightTriangleBar;         U+02285         E-           RightUpDowtVector;         U+02285         E-           RightUpDowtVector;         U+02285         E-           RightUpVectorBar;         U+02285            RightVectorBar;         U+02285            RightVectorBar;         U+02285            RightVectorBar;         U+02285            RightVectorBar;         U+02285            ring;         U+02104            risingdotseq;         U+02283            rlnr;         U+02102            rowar;			
rightleftarrows;U+021C4#rightleftharpoons;U+021CC#rightrightarrows;U+021C9#rightrightarrows;U+02129*RightTes;U+02242 -RightTes;U+02246++RightreeVector;U+02285 -righttineetimes;U+02287 -RightTriangles;U+02287 -RightTrianglefqual;U+02283 -RightTrianglefqual;U+02285 -RightUpDowNector;U+02956[-RightUpVector;U+02957RightUpVector;U+02954[-RightUpVector;U+02953RightUpVector;U+02253RightUpVector;U+02253RightUpVector;U+02253RightUpVector;U+02253ring;U+02253ring;U+02104#rlan;U+02057ring;U+02253ring;U+02253ring;U+02253ring;U+02253ring;U+02067ring;U+02067ring;U+02164#ring;U+02255ring;U+02266ring;U+02276robrk;U+02110Rropr;U+02286>-ropr;U+02276ring;U+02276ring;U+02276 <trr< td=""><td></td><td>U+021C1</td><td>~</td></trr<>		U+021C1	~
rightteftharpoons;         U+021CC         #           rightrightarrow;         U+02129         #           RightTee;         U+021A5         #           RightTee;         U+022A5         F           RightTee;         U+022A5         F           RightTeeVector;         U+022B3         F           RightTeaVector;         U+022B3         F           RightTriangleEqual;         U+022B5         F           RightTriangleEqual;         U+022B5         F           RightUpDownVector;         U+022B5         F           RightUpTeeVector;         U+022B5         F           RightUpVector:         U+022B5         F           RightUpVector:         U+022B5         T           RightUpVector:         U+022B5         T           RightUpVector:         U+022B5         T           risingdotseq;         U+022B5         T           risingdotseq;         U+022B5         T           rlar;         U+022CC         #	rightharpoonup;		-
rightrightarrows;         U+021C9         i           Rightraguigarrow;         U+0219D         ∞           Rightraguigarrow;         U+02140         i           Rightraguigarrow;         U+02242         i           Rightraguigarrow;         U+02242         i           Rightraguigarrow;         U+02246         i+           Rightraguigarrow;         U+02283         i>           Rightrianglear;         U+02285         i>           RightTrianglear;         U+02285         i>           RightUpdownVector;         U+02285         i           RightUpdector;         U+02285         i           RightUpdector;         U+02285         i           RightUpdector;         U+02285         i           RightUpdectors;         U+02285         i           RightUpdectors;         U+02253         -4           rlar;         U+02264         i           rlar;         U+02253         -4           rlsingdotseq;         U+02264         i           rlar;         U+02026         i           romoust;         U+02164         i           romust;         U+02162         i           romid;         U+02267<			₽
rightsquigarrow;U+0219D→RightTe;U+022A2⊢RightTec%rrow;U+022A5⊢RightTec%rrow;U+022B3⊢RightTriangle;U+022B3⊢RightTriangleBar;U+022B3⊢RightTriangleBar;U+022B5€RightUpOwetcor;U+022B5€RightUpOwetcor;U+0295C[RightUpOwetcor;U+0294F[RightUpCetor;U+0295ATRightUpCetor;U+022B3¬RightUpCetor;U+022DA*RightVectorBar;U+022DA*rins;U+02DA*risingdotseq;U+022D3¬rln;U+02DC#rln;U+02DC#rln;U+02D6*rowstach;U+021CC#rln;U+0200F*rowstach;U+021B11rowstach;U+021EF*robrk;U+021EF*robrk;U+022E60robrk;U+021DDRropf;U+021DDRropf;U+022A5\$Roug;U+022A5\$rar;U+022A6\$rar;U+022B3\$RightTrow;U+022B4\$roplus;U+022B5\$rar;U+022B1\$rar;U+022B3\$rar;U+022B3\$rar;U+022B4\$rar;U+021B1\$rar;U+021B1 <td></td> <td></td> <td></td>			
RightTee;U+022A2I=RightTeeXector;U+022A6I=RightTeeVector;U+022B3I=rightthreetimes;U+022B3I=RightTriangle8ar;U+022B3I=RightTriangleEquit;U+022B3I=RightUpomVector;U+022B5IERightUpdeeVector;U+0295CIRightUpVector;U+021BErRightUpVector;U+021BErRightUpVectorPar;U+021C0I=RightUpVectorPar;U+021C1I=rling;U+02D33I=rling;U+021C1I=rling;U+02DA?risingdotseq;U+02DA?risingdotseq;U+02DA?rling;U+02DA?rowstache;U+02DFIrowstache;U+02DFIropar;U+02DFJropri;U+02DFJropri;U+02TEDJropri;U+02TEIropri;U+02TEIropri;U+02TEIropri;U+02TEJropri;U+02AEPrightarrow;U+02AEPrightarrow;U+021DRrscr;U+021DRrscr;U+021BIrskh;U+021BPrsightarrow;U+021BPrsightarrow;U+021BPrscr;U+021BPrsquo;U+021BPrsquo;U+021BP<			<u> </u>
RightTeeArrow;         U+021A6         #           RightTeeVector;         U+0225B          =>           rightTriangleBar;         U+02285         P           RightTriangleBar;         U+02285         P           RightTriangleBar;         U+02285         P           RightTriangleBar;         U+02285         P           RightUpDowNector;         U+0295C         I           RightUpDeeVector;         U+0218E         P           RightUpVectorBar;         U+02253         =           RightUpVectorBar;         U+02253         =           RightUpVectorBar;         U+02253         =           ring;         U+02253         =           ring;         U+02253         =           risingdotseq;         U+02253         =           ring;         U+02253         =           rlarr;         U+02253         =           rlarr;         U+02253         =           rlarr;         U+02251         #           rlarr;         U+02251         1           rowst;         U+02381         1           rmoust;         U+02381         1           rowst;         U+02381         1 <tr< td=""><td></td><td></td><td></td></tr<>			
RightTeeVector;         U+0295B         i=           rightTrianglei;         U+022CC         K           RightTrianglei;         U+022B3         P           RightTriangleEqual;         U+022B3         P           RightTriangleEqual;         U+022B3         P           RightTriangleEqual;         U+022B5         P           RightUpDownVector;         U+022B5         F           RightUpTeeVector;         U+02954         T           RightUpectorBar;         U+02253            RightVectorBar;         U+022CC            RightVectorBar;         U+022CC            rlar;         U+022CC            rlar;         U+022CC            rlar;         U+022B1         1           rmoust;         U+023B1         1           rmoust;         U+023B1         1           rmoust;         U+023B1         1           rmoust;         U+023B1         1           roar;         U+023B1         1           roar;         U+023B1         1           roar;         U+023B1         1           roar;         U+023B1         1      <			⊢ 
RightTriangle;         U+02283         P           RightTriangleEqual;         U+02200         P           RightTriangleEqual;         U+02285         E           RightUpOwector;         U+02287         [           RightUpOwector;         U+02284         [           RightUpOwector;         U+02954         [           RightUpVectorBar;         U+02204         [           RightVectorBar;         U+02204         [           RightVectorBar;         U+02203			
RightTriangleBar;         U+029D0         P           RightTriangleEqual;         U+02285         P           RightUpDowWector;         U+0294F         [;           RightUpDowWector;         U+0295C         [;           RightUpDevector;         U+0218E         [;           RightUpVectorBar;         U+02954         [;           RightVectorBar;         U+02253            ring;         U+02020A         [;           risingdotseq;         U+02253            ring;         U+0202A         [;           risingdotseq;         U+02253            rilar;         U+02253            ring;         U+02006         [;           risingdotseq;         U+02253            rlar;         U+0200F         [;           roust;         U+0200F         [;           roust;         U+0200F         [;           roust;         U+023B1         [;           roang;         U+0201F         ;           roang;         U+021FE         ;           ropsr;         U+0211D         R           ropf;         U+02285         ?		1	~
RightTriangleEqual;         U+02285         E           RightUpDownVector;         U+0294F         F           RightUpTeeVector;         U+0295C         F           RightUpVector;         U+0295A         F           RightUpVector;         U+02100            RightUpVector;         U+02253            RightUpVector;         U+02253            RightVectorBar;         U+02253            rling;         U+02251         1           rmoustache;         U+02381         1           roar;         U+02381         1           roar;         U+0226E            roar;         U+0227C            ropf;         U+02222E            rot	RightTriangle;	U+022B3	⊳
RightlupDow/Wector;         U+0294F         [           RightlupTeeVector;         U+0295C         [           RightUpTeeVector;         U+021BE         [           RightUpVectorBar;         U+02953            RightVectorBar;         U+02253            rlisingdotseq;         U+02253            rlar;         U+02206            rmsis;         U+02381         1           rmoustache;         U+02281         1           robsrk;         U+02281            robrk;         U+027ED         )           roar;         U+021D         R           ropf;         U+021D         R           ropf;         U+02285         >           RoundImplies;         U+022035         >           Reightarrow;         U+02212	RightTriangleBar;		⊳
RightUpTeeVector;         U+029SC         [           RightUpVector;         U+021BE         f           RightUpVectorBar;         U+02954         7           RightVectorBar;         U+02953            ring;         U+0202DA         *           ring;         U+022DA         *           ring;         U+022C3         r           rlar;         U+021C4         r           rlar;         U+021C4         r           rlar;         U+021C5         r           rlar;         U+021C4         r           rlar;         U+021C4         r           rlar;         U+021C4         r           rlar;         U+022B1         1           rmoustache;         U+023B1         1           rmoust;         U+023B1         1           robrk;         U+022B6         )           ropr;         U+022B6         )           Ropf;         U+022B6         ?           ropr;         U+022B6         ?           ropr;         U+022B5         ?           ropr;         U+022B5         ?           ropr;         U+022B5         ?			
RightUpVector;         U+0218E         I           RightUpVectorBar;         U+02954         T           RightVectorBar;         U+02253            ring;         U+02020A         T           risingdotseq;         U+02253            rlar;         U+02264            rlar;         U+02102            rlar;         U+0200F            roust;         U+023B1         1           rmoust;         U+023B1         1           roan;         U+023B1         1           roan;         U+021E            roar;         U+021FE            robrk;         U+021FE            rops;         U+021DE            ropf;         U+02355         ->           RoundImpLies;         U+02365         ->     <			<u> </u>
RightUpVectorBar;         U+02954         T           RightVectorBar;         U+021C0            RightVectorBar;         U+02020            ring;         U+0220A            ring;         U+02253            ring;         U+0220A            rlarr;         U+0220A            rlarr;         U+0220A            rlarr;         U+0220A            rlarr;         U+0221C4            rlarr;         U+021C4            rlarr;         U+02381         1           rmoust;         U+02381         1           rmoustache;         U+02381         1           robrk;         U+02381         1           robr;         U+02381         1           robr;         U+02281         1           ropar;         U+02286         )           Ropf;         U+022767         1           ropar;         U+02286         >           ropf;         U+02270            ropf;         U+02287         >           rpar;         U+02287         >			
RightVector:         U+021C0            RightVectorBar;         U+02953            ring;         U+002DA            ring;         U+002DA            ring;         U+002DA            ring;         U+002DA            ring;         U+022S3            rlnr;         U+021C4            rhm;         U+021C2            rlnr;         U+021C2            rmoust;         U+021C2            rmoust;         U+02381         1           rmoust;         U+02381         1           rmostache;         U+02381         1           rmostache;         U+027ED         )           roar;         U+027E7         1           ropar;         U+021D         R           roplus;         U+02253         P           roplus;         U+0242E         P           rotimes;         U+02210            rpar;         U+020212         >           rpar;         U+020212         >           rpar;         U+02125         =			<u> </u>
ring;         U+002DA         *           risingdotseq;         U+02253         #           rlarr;         U+021C4         #           rlarr;         U+021C4         #           rlhr;         U+021C4         #           rlhr;         U+021C4         #           rlhr;         U+0200F         #           rmoust;         U+023B1         1           rmoust;         U+023B1         1           rmoust;         U+023B1         1           rmad;         U+023B1         1           rmad;         U+023B1         1           roang;         U+023B1         1           roang;         U+023B1         1           roang;         U+021FE         #           robrk;         U+021FE         #           ropp;         U+021D1         R           ropf;         U+021D1         R           ropf;         U+0235         #           rolines;         U+02370         #           rppl;         U+02370         #           rppl;         U+02370         #           rppl;         U+02370         #           rpplint;         <	RightVector;	U+021C0	
110;         0.0020A           risingdotseq;         0.0020A           risingdotseq;         0.0020A           rilarr;         0.0020A           rilarr;         0.0020A           rilarr;         0.0020A           rilarr;         0.0020A           rilarr;         0.0020A           rilar;         0.0020A           rmoust;         0.0020A           rmoust;         0.0020A           rmoust;         0.0023B1           rmoustache;         0.0023B1           rmoustache;         0.0023B1           roar;         0.0023B1           roar;         0.0023B1           roar;         0.0023B1           roar;         0.0027ED           roar;         0.0027E7           roph;         0.0022E           roppar;         0.0022E           roppi;         0.0022E           roproplus;         0.402035           rpar;         0.400202           rpar;         0.400202           rpar;         0.400202           rpar;         0.4002012           rscr;         0.402010           rsquo;         0.402010           rsquo;	RightVectorBar;	U+02953	-1
rlar;         U+021C4         #           rlm;         U+021CC         #           rlm;         U+0200F         #           rmoust;         U+023B1         1           rmoust;         U+023B1         1           rmoust;         U+023B1         1           rmoust;         U+023B1         1           rmoustache;         U+023B1         1           rmoust;         U+023B1         1           rmoust;         U+023B1         1           roar;         U+023B1         1           roar;         U+023B1         1           roar;         U+027E0         )           roar;         U+027E7         1           ropf;         U+021D         R           ropf;         U+021D         R           ropf;         U+02A35         %           Boundimplies;         U+02A35         %           rpar;         U+02A35         %           rpar;         U+02A35         %           Roundimplies;         U+02A35         %           rpar;         U+02A35         %           rpar;         U+02A35         %           rpar;	ring;	U+002DA	•
rlhar;         U+021CC         #           rlm;         U+0200F			
rlm; U+0200F rmoust; U+023B1 1 rmoustache; U+023B1 1 rmoustache; U+023B1 1 roarn; U+022E 7 robrk; U+027E7 1 ropr; U+022E 7 ropr; U+022E 7 ropr; U+022E 9 ropf; U+10563 r ropf; U+10563 r ropf; U+10563 r ropf; U+10563 r ropt; U+0235 % RoundImplies; U+0235 % RoundImplies; U+0235 % RoundImplies; U+02970 = rpar; U+00029 ) rpar; U+00029 ) rpar; U+00029 ) rpar; U+00029 ) rpar; U+00029 ) rpar; U+00029 3 rsquo; U+02108 = rsaquo; U+02108 = rsaquo; U+02118 % rscr; U+00118 % rscr; U+02181 r rsh; U+02181 r rsh; U+02181 r rsh; U+02181 r rsquo; U+02218 % rtrie; U+02258 b rtrif; U+02264 b rtrif; U+02268 c rx; U+00158 ś sacute; U+00158 ś sacute; U+00158 ś sacute; U+00158 ś sacute; U+00204 /- Sc; U+02040 /-			<u> </u>
rmoust;         U+023B1         1           rmoustache;         U+023B1         1           rmoustache;         U+023B1         1           rmoustache;         U+023B1         1           rmoustache;         U+023B1         1           rmoid;         U+023B1         1           roang;         U+023B1         1           roang;         U+027ED         )           robrk;         U+027E7         1           ropar;         U+02986         )           Ropf;         U+02563         r           roplus;         U+0235         >           Roundmplies;         U+020270         =           rpar;         U+02094         >           rpar;         U+02094         >           rpar;         U+02094         >           rpar;         U+020203         =           rpar;         U+020203         =           rraquo;         U+0218         =           rsaquo;         U+02018         =           rsaquo;         U+02018         f           rsquo;         U+02018         f           rsquo;         U+02019         r			⇒
rmoustache;         U+023B1         1           rmmd;         U+024EE         r           roar;         U+027ED         )           roar;         U+027E7         ]           ropar;         U+027E7         ]           ropar;         U+027E7         ]           ropar;         U+021F2         -           roprh;         U+02102         \$           ropf;         U+0222E         0           rotimes;         U+02235         \$           RoundImplies;         U+02435         \$           RoundImplies;         U+0242E         0           ropar;         U+02435         \$           RoundImplies;         U+02435         \$           RoundImplies;         U+02425         \$           rparg;         U+02019         >           rsaguo;         U+02118         \$           Rscr;         U+02118         \$           rsquo;         U+02181         \$           rsquo;         U+02181         \$           rsquo;         U+02019         \$           rsquo;         U+02019         \$           rthris;         U+02258         \$			1
roang;         U+027ED         )           roarr;         U+021FE         →           robrk;         U+027E7         1           roppar;         U+02286         )           Ropf;         U+0211D         R           ropt;         U+10563         r           ropt;         U+02286         )           ropt;         U+10563         r           ropt;         U+02285         >           RundImplies;         U+02970         ⇒           rpar;         U+002994         >           rppolint;         U+02102         j           rppolint;         U+02108         ⇒           raightarrow;         U+02108         ⇒           rsaquo;         U+02108         ⇒           rsaquo;         U+02118         R           rscr;         U+02181         r           rsh;         U+02181         r           rsquo;         U+02019         r           rthree;         U+022019         r           rthree;         U+02226         ×           rtrig;         U+02258         >           rtrif;         U+02258         >           rtrif			· · ·
roarr;         U+021FE            robrk;         U+021FE            robrk;         U+022E7         ]           ropr;         U+021D         R           popf;         U+021D         R           roplus;         U+02A2E         0           roplus;         U+02A35         >           RoundImplies;         U+02029         )           rpar;         U+02029         )           rpargt;         U+02029         )           rpargt;         U+02029         )           rppolint;         U+0212         \$           rrarr;         U+02034         >           rsightarrow;         U+0218         =           rsaquo;         U+0203A         >           Rsh;         U+02118         R           rscr;         U+104C7         -           Rsh;         U+02181         r           rsquo;         U+02019         '           rsquo;         U+02019         '           rsquo;         U+02204         >           rtri;         U+02205         P           rtrie;         U+02265         P           rtri;	rnmid;	U+02AEE	1
robrk;         U+027E7         I           ropar;         U+02986         )           Ropf;         U+0211D         R           ropf;         U+0212D         R           roptus;         U+02A2E         P           rotimes;         U+02A2E         P           rotimes;         U+02A25         >           Roundimplies;         U+02425         >           rpar;         U+02970         >           rpar;         U+029294         >           rparg;         U+0212         j           rrarr;         U+021294         >           rsaquo;         U+02129         =           rsaquo;         U+02109         =           rsaquo;         U+0211B         R           rscr;         U+0211B         R           rscr;         U+0211B         r           rsqb;         U+02181         r           rsquo;         U+02181         r           rsquo;         U+02019         '           rsquo;         U+02019         '           rthes;         U+022CC         >           rtris;         U+022BS         >           rtris;	roang;	U+027ED	)
ropar;         U+02986         )           Ropf;         U+0211D         R           rapf;         U+10563         r           roplus;         U+02A3E         P           rotimes;         U+02A35         S           Boundimplies;         U+02070         P           rparg;         U+002970         P           rparg;         U+02070         P           rparg;         U+02102         J           rrar;         U+02109         P           rsaquo;         U+0211B         P           rssh;         U+021B1         P           rsquo;         U+021B1         P           rsquo;         U+02019         '           rsquo;         U+02019         '           rthree;         U+02258         P           rtri;         U+02258         P           rtri;	roarr;		→
Ropf;         U+0211D         R           ropf;         U+10563         r           roplus;         U+02A2E         0           rotimes;         U+02A35         >           RoundImplies;         U+02970         >           rpar;         U+02029         )           rparg;         U+02029         )           rparg;         U+02029         )           rppolint;         U+02102         #           rrarr;         U+02108         >           rsaquo;         U+02108         >           rscr;         U+02108         *           rssr;         U+02118         R           rssh;         U+02181         r           rsh;         U+02181         r           rsquo;         U+02181         r           rsquo;         U+02181         r           rsquo;         U+02019         r           rtrke;         U+02019         r           rtrke;         U+022CC         X           rtrig;         U+02258         E           rtrig;         U+02258         E           rtrif;         U+02268         >           rtrif;			
ropf;         U+1D563         r           roplus;         U+02A2E         0           rotimes;         U+02A35         %           RoundImplies;         U+02970			· ·
roplus;         U+02A2E         0           rotimes;         U+02A35         >>           RoundImplies;         U+02070         =           rpar;         U+00029         )           rpar;         U+00294         >>           rpplint;         U+02122         j           rrar;         U+02108         =           rsaquo;         U+02108         =           rsaquo;         U+02118         R           rscr;         U+10203A         >           Rsh;         U+02118         R           rscr;         U+104C7         ,           Rsh;         U+02181         P           rssh;         U+02181         P           rssh;         U+02019         '           rsquo;         U+02019         '           rsquo;         U+020204         >           rthree;         U+022CA         >           rtri;         U+022B5         >           rtri;			
rotimes; U+02A35 ≫ RoundImplies; U+02970 ⇒ rpar; U+002970 ⇒ rpargt; U+00294 → rpargt; U+02109 ≠ rrarr; U+02109 ≠ Rrightarrow; U+02108 ⇒ rsaquo; U+02118 ℜ Rscr; U+02118 ℜ rscr; U+104C7 , Rsh; U+02118 ℜ rscr; U+104C7 , Rsh; U+02181 ₱ rsquo; U+002181 ₱ rsquo; U+002181 ₱ rsquo; U+00219 ↑ rthree; U+00205 ↓ rthree; U+00258 ↓ rtrig; U+00258 ↓ rtrig; U+00258 ↓ rtrig; U+00258 ↓ rtrile; U+00258 ↓ rtrilt; U+00258 ↓			
rpar;     U+00029     )       rpar;     U+02944     >       rppolint;     U+0212     j       rrarr;     U+02108     =       Rrightarrow;     U+021D8     =       rsaquo;     U+021D8     =       rsaquo;     U+02118     %       Rscr;     U+02118     %       rsf;     U+02181     r       rsh;     U+02181     r       rsquo;     U+02181     r       rsqt;     U+02019     '       rthree;     U+02209     '       rthres;     U+02209     '       rtris;     U+02019     '       rtris;     U+02209     >       rtris;     U+02209     >       rtris;     U+02209     >       rtrit;     U+02208     >       rtrit;     U+02285     >       rtrif;     U+02968     >       rtrif;     U+02968     >       rtrif;     U+02968     >       rx;     U+0211E     A       Sacute;     U+0015A     <			
rpargt;         U+02994         >           rppolint;         U+0212         \$           rrarr;         U+02129         \$           Rrightarrow;         U+02108         =           rsaquo;         U+0203A         >           Rscr;         U+0211B         \$           rscr;         U+104C7         *           Rsh;         U+02181         \$           rscr;         U+104C7         *           Rsh;         U+02181         \$           rsdp;         U+02019         \$           rsquo;         U+02019         \$           rsquo;         U+02019         \$           rsquo;         U+02020A         >           rthree;         U+02205         \$           rtri;         U+02265         \$           rtri;         U+02265         \$           rtri;         U+02268         \$           rtri;         U+02268         \$           rtri;         U+02968         \$           ruluhar;         U+02968         \$           sacute;         U+0015A         \$           sacute;         U+0015A         \$      sacute;         U+0	RoundImplies;	U+02970	-
rppolint;         U+02A12         j           rrarr;         U+021C9         #           Rrightarrow;         U+021DB         #           rsaquo;         U+021DB         #           rsaquo;         U+021DB         #           Rscr;         U+021B         R           rscr;         U+021B         R           rscr;         U+021B         P           rsh;         U+021B1         P           rsquo;         U+02019         r           rsquo;         U+02019         r           rsquo;         U+02019         r           rthee;         U+022CA         X           rtris;         U+022BS         E           rtri;         U+022BS         E           rtri;         U+022B5         E           rtrig;         U+022B5         E           rtrig;         U+02264         F>           ruluhar;         U+02968         =           rx;         U			
rrarr;         U+021C9         H           Rrightarrow;         U+021DB         H           Rrightarrow;         U+020DA         H           Rscr;         U+021DB         H           Sscr;         U+021B1         R           rsquo;         U+021B1         P           rsh;         U+021B1         P           rsquo;         U+021B1         P           rsh;         U+021B1         P           rsquo;         U+02019         /           rsquo;         U+02019         /           rthree;         U+02219         /           rthres;         U+02219         /           rtris;         U+022019         /           rtrig;         U+022019         /           rtrig;         U+02205         E           rtrig;         U+02258         E           rtrig;         U+02258         E           rtrif;         U+02265         E           rtrif;         U+02265         E           rtrig;         U+0296E         E           rx;         U+0216         A           rx;         U+0216         A           rx; <td< td=""><td></td><td></td><td></td></td<>			
Rrightarrow;         U+021DB         =           rsaquo;         U+0203A         >           Rscr;         U+0211B         R           rscr;         U+104C7         ,           Rsh;         U+021B1         r           rsh;         U+021B1         r           rsq0;         U+021B1         r           rsq0;         U+021B1         r           rsq0;         U+02019         '           rsquo;         U+02019         '           rsquo;         U+02019         '           rthree;         U+022CC         ×           rtris;         U+022CA         ×           rtris;         U+022CA         ×           rtri;         U+022CA         ×           rtri;         U+022CA         ×           rtri;         U+022CB         >           rtrif;         U+022B8         >           rtrif;         U+022B8         >           rtrif;         U+022B8         >           rtrig;         U+029F4         +>           ruluhar;         U+021B         \$           Sacute;         U+0015B         \$           saquo; <td< td=""><td></td><td></td><td></td></td<>			
rsaquo;         U+0203A         >           Rscr;         U+0211B         R           rscr;         U+104C7         ,           Bsh;         U+021B1         r           rsh;         U+021B1         r           rsh;         U+021B1         r           rsquo;         U+021B1         r           rsqb;         U+021B1         r           rsqb;         U+021B1         r           rsquo;         U+021B1         r           rsquo;         U+0201B         1           rsquo;         U+02019         '           rthree;         U+0202C         K           rtris;         U+022CA         X           rtri;         U+022CB5         E           rtrif;         U+022B5         E           ruluhar;         U+02964         +           ruluhar;         U+02968         =           rx;         U+0211E         R           Sacute;         U+00			
Rscr;         U+02118         R           rscr;         U+104C7         ,           Rsh;         U+02181         f'           rsh;         U+02181         f'           rsh;         U+02181         f'           rsquo;         U+02191         f'           rsquo;         U+02019         f'           rsquo;         U+02019         f'           rthree;         U+022CA         xd           rtri;         U+02258         b           rtrif;         U+02285         b           rtrif;         U+02288         r           rtrif;         U+02264         r4           ruluhar;         U+02964         r4           ruluhar;         U+02968         zd           rx;         U+0211E         R           Sacute;         U+0015A         Ś           sacute;         U+0015A         Ś           stquo;         U+0201A         r			
rscr;         U+1D4C7         ,           Rsh;         U+021B1         r           rsh;         U+021B1         r           rsqup;         U+02019         r           rsquo;         U+02019         r           rthree;         U+022019         r           rtris;         U+02019         r           rtris;         U+022CC         X           rtri;         U+022B5         E           rtri;         U+022B5         E           rtri;         U+022B5         E           rtrif;         U+022B5         E           rtrilt;         U+022B5         E           rx;         U+0216         K           Sacute;         U+0015A         S           sacute;         <			
rsh;         U+021B1         r           rsq0;         U+0005D         ]           rsquo;         U+02019         '           rsquor;         U+02019         '           rthree;         U+022CC         ×           rtris;         U+022CA         ×           rtri;         U+022B5         ≥           rtrif;         U+022B5         ≥           rtrif;         U+022B8         >           rtrif;         U+029CE         ≥           RuleDelayed;         U+029E4         ⇒           ruluhar;         U+029E4         ⇒           rx;         U+0218         ≥           Sacute;         U+0015A         \$           sacute;         U+0015B         \$           sbquo;         U+0201A         ,           Sc;         U+020AC         >	rscr;		•
rsqb;         U+0005D         ]           rsquo;         U+02019         '           rsquo;;         U+02019         '           rthres;         U+022019         '           rthres;         U+02202         '           rtris;         U+022CA         '           rtri;         U+02265         E           rtrif;         U+02265         E           rtrif;         U+02268         >           rtrif;         U+02264         !>           ruluhar;         U+02964         !>           ruluhar;         U+02968         :=           rx;         U+02185         \$           sacute;         U+0015A         \$           sacute;         U+0015A         \$           shquo;         U+0201A         ,           Sc;         U+020AC         >	Rsh;	U+021B1	r)
rsquo;         U+02019         '           rsquo;         U+02019         '           rthree;         U+02202         '           rthree;         U+022C2         '           rtris;         U+022CA         '           rtri;         U+022B5         E           rtrif;         U+022B5         E           rtrif;         U+022B5         E           rtrili;         U+022B5         E           ruluhar;         U+02964         I+           ruluhar;         U+02968         I           rx;         U+02968         I           Sacute;         U+0015A         Ś           sacute;         U+0015A         Ś           squo;         U+0201A         ,           Sc;         U+02ABC         >		U+021B1	r)
rsquor;         U+02019         '           rthree;         U+022CC         X           rtimes;         U+022CA         X           rtri;         U+022BS         >           rtri;         U+022BS         >           rtri;         U+022BS         >           rtri;         U+022BS         >           rtrif;         U+022BE         >           rtrif;         U+029CE         N           RuleDelayed;         U+029F4         +>           ruluhar;         U+02968         =           rx;         U+0211E         N           Sacute;         U+0015A         \$           saque;         U+0015B         \$           shquo;         U+0201A         ,           Sc;         U+02ABC         >			· ·
Import         Import           Import         U+022CC         ×           rtimes;         U+022CA         ×           rtri;         U+022CB         >           rtri;         U+022BS         >           rtri;         U+022BS         >           rtri;         U+022BS         >           rtrif;         U+029CE         N           rulubar;         U+029CE         N           rulubar;         U+029CE         N           rx;         U+029CE         N           Sacute;         U+021E         N           Sacute;         U+0015B         S           sbquo;         U+0201A         ,           Sc;         U+020AC         >		1	
rtimes; U+022CA × rtri; U+025B9 > rtri; U+025B9 > rtri; U+022B5 ≥ rtrif; U+022B5 > rtrif; U+029CE § RuleDelayed; U+029F4 ↔ ruluhar; U+029E8 ≠ rx; U+021E k Sacute; U+0015B ś sbquo; U+021A , Sc; U+02A8C >>			
rtri; U+02589 ▷ rtri; U+02285 È rtrif; U+02285 ▷ rtrif; U+02968 ▷ rtriltri; U+02968 ▷ ruluhar; U+02968 ▷ ruluhar; U+02968 ▷ rx; U+0218 Å Sacute; U+0015A Ś sacute; U+0015B Ś			
rtrie;         U+02285         E           rtrif;         U+02588         •           rtriltr;         U+029CE         %           RuleBelayed;         U+029F4         •>           ruluhar;         U+02968         =>           rx;         U+0211E         %           Sacute;         U+0015A         \$           sacute;         U+0015B         \$           Shquo;         U+0201A         ,           Sc;         U+020AC         >>			
rtriltri; U+029CE kg RuleDelayed; U+029F4 ↔ ruluhar; U+029F4 ↔ rx; U+021E R Sacute; U+0015A Ś sacute; U+0015B Ś sbquo; U+0201A , Sc; U+02ABC ≫		U+022B5	₽
RuleDelayed;         U+029F4         i→           ruluhar;         U+02968         i⇒           rx;         U+0211E         Rx           Sacute;         U+0015A         S           sacute;         U+0015B         S           sbquo;         U+0201A         ,           Sc;         U+020ABC         >		U+025B8	•
rutuhar; U+02968 ≓ rx; U+0211E A Sacute; U+0015A Š sacute; U+0015B Š sbquo; U+0201A , Sc; U+02ABC ≻			_
V+0211E         R.           Sacute;         U+0015A         Ś           sacute;         U+0015B         ś           sbquo;         U+0201A         ,           Sc;         U+02ABC         >			
Sacute;         U+0015A         Ś           sacute;         U+0015B         ś           sbquo;         U+0201A         ,           Sc;         U+02ABC         >>			
sacute; U+0015B ś sbquo; U+0201A , Sc; U+02ABC >>			
sbquo; U+0201A , Sc; U+02ABC ≫			-
Sc; U+02ABC >>			
		1	<u> </u>
sc; U+0227B >		U+0227B	>

Name	Character(s)	Glyph
scap;	U+02AB8	×.
Scaron;	U+00160	Š
scaron;	U+00161	Š
sccue;	U+0227D	≥
scE;	U+02AB4	≥
sce;	U+02AB0	≥
Scedil;	U+0015E	Ş
scedil;	U+0015F	Ş
Scirc;	U+0015C	Ŝ
scirc;	U+0015D	ŝ
scnap;	U+02ABA	٨æ
scnE;	U+02AB6	٨ŝ
scnsim;	U+022E9	₩
scpolint;	U+02A13	ş
scsim;	U+0227F	≿
Scy;	U+00421	С
scy;	U+00441	с
sdot;	U+022C5	
sdotb;	U+022A1	
sdote;	U+02A66	=
searhk;	U+02925	S
seArr;	U+021D8	~
searr;	U+02198	~
searrow;	U+02198	~
sect;	U+000A7	ş Ş
sect,	U+000A7	-
sect semi:	U+0003B	§
	U+02929	;
seswar;		×
setminus;	U+02216 U+02216	\
setmn;		١
sext;	U+02736	*
Sfr;	U+1D516	S
sfr;	U+1D530	5
sfrown;	U+02322	~
sharp;	U+0266F	×
SHCHcy;	U+00429	Щ
shchcy;	U+00449	щ
SHcy;	U+00428	ш
shcy;	U+00448	ш
ShortDownArrow;	U+02193	Ļ
ShortLeftArrow;	U+02190	4
shortmid;	U+02223	- 1
shortparallel;	U+02225	-
ShortRightArrow;	U+02192	→
ShortUpArrow;	U+02191	î
shy;	U+000AD	
shy	U+000AD	
Sigma;	U+003A3	Σ
sigma;	U+003C3	σ
sigmaf:	U+003C2	ς
sigmav;	U+003C2	ς
sim;	U+0223C	~
simdot;	U+02A6A	~
sime;	U+02243	~
sime;	U+02243	-
simeq,	U+02245	s
simgE;	U+02AA0	SA I
siml;	U+02A9D	×
simlE;	U+02A9F	NI Ni
simne;	U+02246	¥
simplus;	U+02A24	-
simrarr;	U+02972	$\simeq$
slarr;	U+02190	-
SmallCircle;	U+02218	°
smallsetminus;	U+02216	١.
smashp;	U+02A33	*
smeparsl;	U+029E4	¥
smid;	U+02223	- 1
smile;	U+02323	)
smt;	U+02AAA	<
smte;	U+02AAC	≤
smtes;	U+02AAC U+0FE00	♦
SOFTcy;	U+0042C	ь
softcy;	U+0044C	ь
sol;	U+0002F	/
solb;	U+029C4	Ø
solbar;	U+0233F	+
	U+1D54A	5
Sopf;	U+1D564	5
Sopf;	0710304	 ♦
sopf;	11+02660	
sopf; spades;	U+02660	
sopf; spades; spadesuit;	U+02660	•
sopf; spades; spadesuit; spar;	U+02660 U+02225	I
sopf; spades; spadesuit; spar; sqcap;	U+02660 U+02225 U+02293	П
sopf; spades; spadesuit; spar; sqcap; sqcap;	U+02660 U+02225 U+02293 U+02293 U+0FE00	I n n
sopf; spades; spadesuit; spar; sqcap;	U+02660 U+02225 U+02293	П
sopf; spades; spadesuit; spar; sqcap; sqcap;	U+02660 U+02225 U+02293 U+02293 U+0FE00	I n n
sopf; spades; spadesuit; spar; sqcap; sqcap; sqcaps; sqcup;	U+02660           U+02225           U+02293           U+02293           U+02293           U+02294	I п п
sopf; spades; spadesuit; spar; sqcap; sqcap; sqcup; sqcup; sqcups;	U+02660           U+02225           U+02293           U+02293 U+0FE00           U+02294           U+02294	
sopf; spades; spadesuit; spar; sqcap; sqcap; sqcup; sqcup; sqcups; Sqrt;	U+02660           U+02225           U+02293           U+02293           U+02293           U+02294           U+02294           U+0221A	П П Ц Ц

Name	Character(s)	Glyph
sqsup;	U+02290	-
sqsupe;	U+02292	⊒
sqsupset;	U+02290	3
sqsupseteq;	U+02292	⊒
squ;	U+025A1	
Square; square;	U+025A1 U+025A1	
SquareIntersection;	U+02293	
SquareSubset;	U+0228F	
SquareSubsetEqual;	U+02291	E
SquareSuperset;	U+02290	3
SquareSupersetEqual;	U+02292	⊒
SquareUnion;	U+02294	ш
squarf;	U+025AA	•
squf;	U+025AA	•
srarr;	U+02192	→
Sscr;	U+1D4AE	S
SSCF;	U+1D4C8	<u>د</u>
ssetmn; ssmile;	U+02216 U+02323	\
sstarf;	U+022C6	· ·
Star;	U+022C6	•
star;	U+02606	\$
starf;	U+02605	*
straightepsilon;	U+003F5	e
straightphi;	U+003D5	φ
strns;	U+000AF	<u> </u>
Sub;	U+022D0	€
sub;	U+02282	C
subdot;	U+02ABD	©
sube;	U+02AC5	<u> </u>
sube; subedot;	U+02286 U+02AC3	⊆ ċ
subedot;	U+02AC3	ç ç
subnE;	U+02ACB	ç
subne;	U+0228A	ç
subplus;	U+02ABF	Ę
subrarr;	U+02979	Ş
Subset;	U+022D0	€
subset;	U+02282	C
subseteq;	U+02286	⊆
subseteqq;	U+02AC5	⊆
SubsetEqual;	U+02286	⊆
subsetneq;	U+0228A	ç
subsetneqq; subsim;	U+02ACB U+02AC7	ç
subsub;	U+02AD5	2
subsup;	U+02AD3	S
succ;	U+0227B	>
succapprox;	U+02AB8	ž
succcurlyeq;	U+0227D	≥
Succeeds;	U+0227B	>
SucceedsEqual;	U+02AB0	≥
SucceedsSlantEqual;	U+0227D	>
SucceedsTilde;	U+0227F U+02AB0	≳
succeq; succnapprox;	U+02AB0	. ∠
succneqq;	U+02AB6	*
succnsim;	U+022E9	≩
succsim;	U+0227F	≿
SuchThat;	U+0220B	∋
Sum;	U+02211	Σ
sum;	U+02211	Σ
sung;	U+0266A	1
Sup;	U+022D1	۲
sup;	U+02283	1
supl; supl	U+000B9 U+000B9	1
sup2;	U+000B2	2
sup2	U+000B2	2
sup3;	U+000B3	3
sup3	U+000B3	3
supdot;	U+02ABE	Э
supdsub;	U+02AD8	×
supE;	U+02AC6	⊇
supe;	U+02287	2
supedot;	U+02AC4	ż
Superset;	U+02283 U+02287	2
<pre>SupersetEqual; suphsol;</pre>	U+02287 U+027C9	2
suphsub;	U+027C9	_/
suplarr;	U+0297B	2
supmult;	U+02AC2	
supnE;	U+02ACC	2
supne;	U+0228B	⊋
supplus;	U+02AC0	⊋
Supset;	U+022D1	۲
supset;	U+02283	>
supseteq;	U+02287	2
supseteqq;	U+02AC6	2
supsetneq;	U+0228B	⊋

Name	Character(s)	Glyph
supsetnegq;	U+02ACC	2
supsim;	U+02AC8	2
supsub;	U+02AD4	5
supsup;	U+02AD6	3
swarhk;	U+02926	2
swArr;	U+021D9	l
swarr;	U+02199	۷
swarrow;	U+02199	ć
swnwar;	U+0292A	×
szlig;	U+000DF	ß
szlig	U+000DF	ß
Tab;	U+00009	<b>H</b>
target;	U+02316	*
Tau;	U+003A4	T
tau;	U+003C4	τ
tbrk;	U+023B4	_
Tcaron;	U+00164	Ť
tcaron;	U+00165	ť
Tcedil;	U+00162	Ţ
tcedil;	U+00163	ţ
Tcy;	U+00422	T
tcy;	U+00442	т
tdot;	U+020DB	ី
telrec;	U+02315	p or
Tfr;	U+1D517	ĩ
tfr;	0110551	t
there4;	U+02234	- A-
Therefore; therefore;	U+02234 U+02234	- A- - A-
Theta;	U+00398	Θ
theta;	U+003B8 U+003D1	0 0
thetasym;	0+003D1 0+003D1	8
thetav; thickapprox;		-
thickapprox; thicksim:	U+02248 U+0223C	~
ThickSpace;	U+0205F U+0200A	~
thinsp;	U+02009	
ThinSpace;	U+02009	
thkap;	U+02009	~
thksim;	U+0223C	~
THORN;	U+000DE	Þ
THORN	U+000DE	Þ
thorn;	U+000FE	b
thorn	U+000FE	þ
Tilde;	U+0223C	~
tilde;	U+002DC	~
TildeEqual;	U+02243	~
TildeFullEqual;	U+02245	=
TildeTilde;	U+02248	~
times;	U+000D7	×
times	U+000D7	×
timesb;	U+022A0	8
timesbar;	U+02A31	×
timesd;	U+02A30	×
tint;	U+0222D	m
toea;	U+02928	×
top;	U+022A4	т
topbot;	U+02336	I
topcir;	U+02AF1	Î
Topf;	U+1D54B	T
topf;	U+1D565	t
topfork;	U+02ADA	ň
tosa;	U+02929	$\times$
tprime;	U+02034	~
TRADE;	U+02122	тм
trade;	U+02122	тм
triangle;	U+025B5	Δ
triangledown;	U+025BF	
triangleleft;	U+025C3	4
trianglelefteq;	U+022B4	⊴
triangleq;	U+0225C	≜
triangleright;	U+025B9	⊳
trianglerighteq;	U+022B5	₽
tridot;	U+025EC	A
trie;	U+0225C	≜
triminus;	U+02A3A	A
TripleDot;	U+020DB	ڻ ا
triplus;	U+02A39	A
trisb;	U+029CD	Δ
tritime;	U+02A3B	A
trpezium;	U+023E2	
Tscr;	U+1D4AF	Ŧ
tscr;	U+1D4C9	1
TScy;	U+00426	ц
tscy;	U+00446	ц
TSHcy;	U+0040B	Ћ
tshcy;	U+0045B	ħ
Tstrok;	U+00166	Ŧ
tstrok;	U+00167	ŧ
twixt;	U+0226C	0
twoheadleftarrow;	U+0219E	*

Name	Character(s)	Glyph
twoheadrightarrow;	U+021A0	-**
Uacute;	U+000DA	Ú
Uacute	U+000DA	Ú
uacute;	U+000FA	ú
uacute	U+000FA	ú
Uarr;	U+0219F	+
uArr;	U+021D1	î
uarr;	U+02191	Ť
Uarrocir;	U+02949	*
Ubrcy;	U+0040E	ÿ
ubrcy;	U+0045E	ÿ
Ubreve;	U+0016C	Ŭ
ubreve;	U+0016D	ŭ
Ucirc;	U+000DB	Û
Ucirc	U+000DB	Û
ucirc;	U+000FB	û
ucirc	U+000FB	û
Ucy;	U+00423	У
ucy;	U+00443	У
udarr;	U+021C5	11
Udblac;	U+00170	Ű
udblac;	U+00171	ű
udhar;	U+0296E	11.
ufisht;	U+0297E	T
Ufr;	U+1D518	u
ufr;	U+1D532	u
Uqrave;	U+000D9	ů
Ugrave,	U+000D9	Ú
ugrave;	U+000F9	ù
ugrave,	U+000F9	ù
ugrave uHar;	U+000F9 U+02963	-
		1
uharl; uharr:	U+021BF	1
	U+021BE	1
uhblk;	U+02580	-
ulcorn;	U+0231C	ľ,
ulcorner;	U+0231C	
ulcrop;	U+0230F	
ultri;	U+025F8	7
Umacr;	U+0016A	Ũ
umacr;	U+0016B	ũ
uml;	U+000A8	-
uml	U+000A8	-
UnderBar;	U+0005F	-
UnderBrace;	U+023DF	÷
UnderBracket;	U+023B5	J
UnderParenthesis;	U+023DD	(
Union;	U+022C3	U
UnionPlus;	U+0228E	⊌
Uogon;	U+00172	Ų
uogon;	U+00173	ų
Uopf;	U+1D54C	U
uopf;	U+1D566	u
UpArrow;	U+02191	Ť
Uparrow;	U+021D1	î
uparrow;	U+02191	î
UpArrowBar;	U+02912	Ť
UpArrowDownArrow;	U+021C5	t↓
UpDownArrow;	U+02195	t
Updownarrow; Updownarrow;	U+02195 U+021D5	1 2
	-	
updownarrow;	U+02195	\$ -11
UpEquilibrium;	U+0296E	11.
upharpoonleft;	U+021BF	1
upharpoonright;	U+021BE	1
uplus;	U+0228E	⊌
UpperLeftArrow;	U+02196	~
UpperRightArrow;	U+02197	~
Upsi;	U+003D2	r
upsi;	U+003C5	υ
upsih;	U+003D2	Ϋ́
Upsilon;	U+003A5	Y
upsilon;	U+003C5	υ
UpTee;	U+022A5	T
UpTeeArrow;	U+021A5	1
upuparrows;	U+021C8	Ħ
urcorn;	U+0231D	٦
urcorner;	U+0231D	٦
urcrop;	U+0230E	ς.
Uring;	U+0016E	Û
uring;	U+0016F	ů
urtri;	U+025F9	u V
Uscr;	U+1D4B0	A.
uscr;	U+1D4CA	"
utdot;	U+022F0	12
Utilde;	U+00168	Ũ
utilde;	U+00169	ũ
utri;	U+025B5	۵
utrif;	U+025B4	
uuarr;	U+021C8	Ħ
Uuml;	U+000DC	Ü
		0
Uuml	U+000DC	Ü

Name	Character(s)	Glyph
uuml	U+000FC	ü
uwangle;	U+029A7	~
vangrt;	U+0299C	Ŀ.
varepsilon;	U+003F5	e
varkappa;	U+003F0	х
varnothing;	U+02205	Ø
varphi;	U+003D5	ф
varpi;	U+003D6	Ξ
varpropto;	U+0221D	α
vArr;	U+021D5	8
varr;	U+02195	¢
varrho;	U+003F1	ę
varsigma;	U+003C2	-
		ς
varsubsetneq;	U+0228A U+0FE00	ç
varsubsetneqq;	U+02ACB U+0FE00	♦
varsupsetneq;	U+0228B U+0FE00	⊋
varsupsetneqq;	U+02ACC U+0FE00	۵
vartheta;	U+003D1	θ
vartriangleleft;	U+022B2	⊲
vartriangleright;	U+022B3	Δ
Vbar;	U+02AEB	Ш
vBar;	U+02AE8	+
vBarv;	U+02AE9	+
Vcy;	U+00412	B
		-
vcy;	U+00432	B
VDash;	U+022AB	Þ
Vdash;	U+022A9	⊩
vDash;	U+022A8	⊢
vdash;	U+022A2	F
Vdashl;	U+02AE6	⊬
Vee;	U+022C1	V
vee;	U+02228	v
veebar:	U+022BB	v
		¥
veeeq;	U+0225A	_
vellip;	U+022EE	:
Verbar;	U+02016	
verbar;	U+0007C	
Vert;	U+02016	1
vert;	U+0007C	1
VerticalBar;	U+02223	1
VerticalLine;	U+0007C	1
VerticalSeparator;	U+02758	1
	U+02240	7
VerticalTilde;		i
VeryThinSpace;	U+0200A	
Vfr;	U+1D519	B
vfr;	U+1D533	υ
vltri;	U+022B2	⊲
vnsub;	U+02282 U+020D2	¢
vnsup;	U+02283 U+020D2	⇒
Vopf;	U+1D54D	V
vopf;	U+1D567	v
vprop;	U+0221D	×
vrtri;	U+022B3	~
Vscr;	U+1D4B1	V
vscr;	U+1D4CB	v
vsubnE;	U+02ACB U+0FE00	♦
vsubne;	U+0228A U+0FE00	⊊
vsupnE;	U+02ACC U+0FE00	۵
vsupne;	U+0228B U+0FE00	⊋
Vvdash;	U+022AA	⊪
vzigzag;	U+0299A	}
Wcirc;	U+00174	ŵ
	U+00174	ŵ
wcirc;	_	
wedbar;	U+02A5F	
Wedge;	U+022C0	Λ
wedge;	U+02227	٨
wedgeq;	U+02259	≜
	U+02118	p
weierp;	U+1D51A	215
weierp; Wfr;	0+1051A	w
	U+1D534	
Wfr;	_	w
Wfr; wfr;	U+1D534	W
Wfr; wfr; Wopf; wopf;	U+1D534 U+1D54E U+1D568	w
Wfr; wfr; Wopf; wopf; wp;	U+1D534 U+1D54E U+1D568 U+02118	w p
Wfr; wfr; Wopf; wopf; wp; wr;	U+1D534 U+1D54E U+1D568 U+02118 U+02240	₩ ¢
Wfr; wfr; Wopf; wopf; wp; wr; wr; wreath;	U+1D534 U+1D54E U+1D568 U+02118 U+02240 U+02240	₩ چ ۱
<pre>Wfr; wfr; Wopf; wp; wp; wr; wr; wr; wr; wr; Wscr;</pre>	U+1D534 U+1D54E U+1D568 U+02118 U+02240 U+02240 U+02240 U+1D482	₩ ¢
Wfr; wfr; Wopf; wopf; wp; wr; wr; wreath;	U+1D534 U+1D54E U+1D568 U+02118 U+02240 U+02240 U+1D4B2 U+1D4B2 U+1D4CC	₩ چ ۱
<pre>Wfr; wfr; Wopf; wp; wp; wr; wr; wr; wr; wr; Wscr;</pre>	U+1D534 U+1D54E U+1D568 U+02118 U+02240 U+02240 U+02240 U+1D482	ש פ ו ו
<pre>Wfr; wfr; Wopf; wp; wp; wr; wreath; Wscr; wscr; xcap;</pre>	U+1D534 U+1D54E U+1D568 U+02118 U+02240 U+02240 U+1D4B2 U+1D4B2 U+1D4CC	W P 1 1 W
<pre>Wfr; wfr; Wopf; wopf; wp; wr; wreath; Wscr; wscr; xcap; xcip;</pre>	U+1D534 U+1D54E U+1D568 U+02118 U+02240 U+02240 U+1D482 U+1D482 U+1D4CC U+022C2	₩ ₽ ↓ ₩ ₩
<pre>Wfr; wfr; Wopf; wopf; wr; wr; wr; wr; wr; wr; wr; xca;; xca;; xca;; xcu;; xcu;;</pre>	U+1D534 U+1D54E U+10568 U+02118 U+02240 U+02240 U+10482 U+10482 U+10482 U+104CC U+025EF U+025C3	₩ \$ \$ \$ \$ \$ \$ \$ \$ \$ \$ \$ \$ \$
<pre>Wfr; wfr; Wopf; wopf; wrp; wr; wreath; Wscr; wscr; xcap; xcirc; xcup; xdtri;</pre>	U+1D534 U+1D54E U+10568 U+02118 U+02240 U+02240 U+1D482 U+104CC U+022C2 U+025EF U+022C3 U+0258D	₩ <i>p</i> <i>i</i> <i>i</i> <i>i</i> <i>i</i> <i>i</i> <i>i</i> <i>i</i>
<pre>Wfr; wfr; Wopf; wp; wp; wr; wreath; Wscr; wscr; xcap; xcap; xcir; xcup; xcup; xcup; Xfr;</pre>	U+1D534 U+1D54E U+1D568 U+02118 U+02240 U+102240 U+10482 U+1046C U+022C2 U+022C2 U+0225F U+022C3 U+0258D U+1D518	₩ <i>p</i> <i>i</i> <i>W</i> <i>w</i> ∩ ○ U V <i>x</i>
<pre>Wfr; wfr; Wopf; wopf; wp; wr; wreath; Wscr; wscr; xcap; xcap; xcirc; xcup; xdtri; Xfr; xfr;</pre>	U+1D534 U+1D54E U+1D568 U+0218 U+02240 U+02240 U+10482 U+1D482 U+1D482 U+10482 U+022C2 U+0225F U+0258D U+10518 U+1D535	₩ <i>p</i> <i>i</i> <i>i</i> <i>i</i> <i>i</i> <i>i</i> <i>i</i> <i>i</i>
<pre>Wfr; wfr; Wopf; wopf; wr; wr; wr; wreath; Wscr; wscr; wscr; xcap; xcirc; xcup; xdtri; Xfr; xfr; xhArr;</pre>	U+1D534 U+1D54E U+1D568 U+02118 U+02240 U+02240 U+1D482 U+1D482 U+1D482 U+102C2 U+022C3 U+025EF U+0258D U+10518 U+1D535 U+027FA	₩ <i>p</i> <i>i</i> <i>W</i> <i>w</i> ∩ ○ U V <i>x</i>
<pre>Wfr; wfr; Wopf; wopf; wr; wr; wreath; Wscr; wscr; wscr; xcap; xcirc; xcup; xdtri; Xfr; xfr; xhArr;</pre>	U+1D534 U+1D54E U+1D568 U+0218 U+02240 U+02240 U+10482 U+1D482 U+1D482 U+10482 U+022C2 U+0225F U+0258D U+10518 U+1D535	₩ <i>p</i> <i>i</i> <i>W</i> <i>w</i> ∩ ○ U V <i>x</i>
<pre>Wfr; wfr; Wopf; wopf; wr; wr; wr: wr: wr: wr: wcr; wscr; wscr; xcap; xcirc; xcap; xcirc; xcup; xdtri; Xfr; xdri; xhrr; xhar;</pre>	U+1D534 U+1D54E U+1D568 U+02118 U+02240 U+02240 U+1D482 U+1D482 U+1D482 U+102C2 U+022C3 U+025EF U+0258D U+10518 U+1D535 U+027FA	₩ <i>p</i> <i>i</i> <i>W</i> <i>w</i> ∩ ○ U V <i>x</i>
<pre>Wfr; wfr; Wopf; wopf; wp; wreath; wscr; wscr; xcap; xcap; xcip; xcip; xcip; xcir; xfr; xfr; xhArr; xhArr; Xi;</pre>	U+1D534 U+1D54E U+10568 U+02118 U+02240 U+102240 U+10482 U+10482 U+10482 U+0258F U+0258F U+0258F U+0258D U+10535 U+10535 U+027FA U+027F7	
<pre>Wfr; wfr; Wopf; wopf; wp; wreath; wscr; wscr; wscr; xcap; xcap; xcup; xcup; xcup; xcup; xcup; xcup; xcup; xcup; xcup; xcup; xfr;</pre>	U+1D534 U+1D54E U+1D568 U+02118 U+02240 U+02240 U+1D482 U+1D482 U+10482 U+0258F U+0258F U+0258B U+0258D U+1D518 U+1D518 U+1D535 U+027FA U+027F7 U+0039E	₩           𝔅           Ξ
<pre>Wfr; wfr; Wopf; wopf; wp; wreath; Wscr; wscr; xcap; xcirc; xcup; xdtri; xfr; xfr; xfr; xharr; xharr; xi; xi; xi; xl; xl;</pre>	U+1D534 U+1D54E U+1D568 U+0218 U+02240 U+02240 U+10482 U+1D482 U+1D482 U+10482 U+0258F U+0258F U+0258D U+10518 U+1D518 U+1D518 U+10535 U+027FA U+0039E U+0038E	₩           𝔅           Ξ
<pre>Wfr; wfr; Wopf; wopf; wp; wr; wreath; Wscr; wscr; xcap; xcap; xcirc; xcup; xdtri; xfr; xfr; xhrr; xharr; xharr; xh; xi;</pre>	U+1D534 U+1D54E U+1D568 U+02118 U+02240 U+02240 U+10482 U+10482 U+10482 U+025EF U+025EF U+025EF U+025BD U+1D53B U+1D53B U+1D53B U+1053B U+027F7 U+0039E U+0038E U+027F8	$ \begin{array}{c} \mathbb{W} \\ \mathbb{P} \\ \mathbb$

Name	Character(s)	Glyph
xodot;	U+02A00	$\odot$
Xopf;	U+1D54F	х
xopf;	U+1D569	х
xoplus;	U+02A01	Ð
xotime;	U+02A02	8
xrArr;	U+027F9	$\rightarrow$
xrarr;	U+027F6	$\rightarrow$
Xscr;	U+1D4B3	X
xscr;	U+1D4CD	x
xsqcup;	U+02A06	Ш
xuplus;	U+02A04	H
xutri;	U+025B3	Δ
xvee;	U+022C1	V
xwedge;	U+022C0	Λ
Yacute;	U+000DD	Ý
Yacute	U+000DD	Ý
yacute;	U+000FD	ý
yacute	U+000FD	ý
YAcy;	U+0042F	я
yacy;	U+0044F	я
Ycirc;	U+00176	Ŷ

Name	Character(s)	Glyph
ycirc;	U+00177	ŷ
Ycy;	U+0042B	ы
усу;	U+0044B	ы
yen;	U+000A5	¥
yen	U+000A5	¥
Yfr;	U+1D51C	Ŋ
yfr;	U+1D536	ŋ
YIcy;	U+00407	Ĩ
yicy;	U+00457	ï
Yopf;	U+1D550	Υ
yopf;	U+1D56A	У
Yscr;	U+1D4B4	¥
yscr;	U+1D4CE	y
YUcy;	U+0042E	ю
yucy;	U+0044E	ю
Yuml;	U+00178	Ÿ
yuml;	U+000FF	ÿ
yuml	U+000FF	ÿ
Zacute;	U+00179	Ź
zacute;	U+0017A	ź
Zcaron;	U+0017D	Ž

Name	Character(s)	Glyph
zcaron;	U+0017E	ž
Zcy;	U+00417	3
zcy;	U+00437	3
Zdot;	U+0017B	Ż
zdot;	U+0017C	ż
zeetrf;	U+02128	3
ZeroWidthSpace;	U+0200B	
Zeta;	U+00396	Z
zeta;	U+003B6	ζ
Zfr;	U+02128	3
zfr;	U+1D537	3
ZHcy;	U+00416	ж
zhcy;	U+00436	ж
zigrarr;	U+021DD	
Zopf;	U+02124	Z
zopf;	U+1D56B	z
Zscr;	U+1D4B5	3
zscr;	U+1D4CF	ĩ
zwj;	U+0200D	
zwnj;	U+0200C	

This data is also available as a JSON file.

The glyphs displayed above are non-normative. Refer to Unicode for formal definitions of the characters listed above.

## Note

The character reference names originate from XML Entity Definitions for Characters, though only the above is considered normative. [XMLENTITY]<sup>p1464</sup>

## Note

This list is static and will not be expanded or changed in the future.

## **14 The XML syntax** §<sup>p13</sup>

## Note

This section only describes the rules for XML resources. Rules for  $text/html^{p1424}$  resources are discussed in the section above entitled "The HTML syntax<sup>p1240</sup>".

#### Marning!

Using the XML syntax is not recommended, for reasons which include the fact that there is no specification which defines the rules for how an XML parser must map a string of bytes or characters into a <u>Document<sup>p128</sup></u> object, as well as the fact that the XML syntax is essentially unmaintained — in that, it's not expected that any further features will ever be added to the XML syntax (even when such features have been added to the <u>HTML syntax<sup>p1240</sup></u>).

## 14.1 Writing documents in the XML syntax §<sup>p13</sup>

#### Note

The XML syntax for HTML was formerly referred to as "XHTML", but this specification does not use that term (among other reasons, because no such term is used for the HTML syntaxes of MathML and SVG).

The syntax for XML is defined in XML and Namespaces in XML. [XML]<sup>p1464</sup> [XMLNS]<sup>p1464</sup>

This specification does not define any syntax-level requirements beyond those defined for XML proper.

XML documents may contain a DOCTYPE if desired, but this is not required to conform to this specification. This specification does not define a public or system identifier, nor provide a formal DTD.

#### Note

According to XML, XML processors are not guaranteed to process the external DTD subset referenced in the DOCTYPE. This means, for example, that using <u>entity references</u> for characters in XML documents is unsafe if they are defined in an external file (except for &lt;, &gt;, &amp;, &quot;, and &apos;).

## 14.2 Parsing XML documents §p13

This section describes the relationship between XML and the DOM, with a particular emphasis on how this interacts with HTML.

An **XML parser**, for the purposes of this specification, is a construct that follows the rules given in *XML* to map a string of bytes or characters into a <u>Document</u><sup>p128</sup> object.

## Note

At the time of writing, no such rules actually exist.

An XML parser<sup>p1365</sup> is either associated with a Document<sup>p128</sup> object when it is created, or creates one implicitly.

This Document<sup>p128</sup> must then be populated with DOM nodes that represent the tree structure of the input passed to the parser, as defined by *XML*, *Namespaces in XML*, and *DOM*. When creating DOM nodes representing elements, the <u>create an element for a</u> token<sup>p1301</sup> algorithm or some equivalent that operates on appropriate XML data structures must be used, to ensure the proper <u>element</u> interfaces are created and that <u>custom elements<sup>p754</sup></u> are set up correctly.

DOM mutation events must not fire for the operations that the  $\underline{XML parser^{p1365}}$  performs on the <u>Document^{p128}</u>'s tree, but the user agent must act as if elements and attributes were individually appended and set respectively so as to trigger rules in this specification regarding what happens when an element is inserted into a document or has its attributes set, and *DOM*'s requirements regarding

mutation observers mean that mutation observers *are* fired (unlike mutation events). [XML]<sup>p1464</sup> [XMLNS]<sup>p1464</sup> [DOM]<sup>p1458</sup> [UIEVENTS]<sup>p1462</sup>

Between the time an element's start tag is parsed and the time either the element's end tag is parsed or the parser detects a wellformedness error, the user agent must act as if the element was in a <u>stack of open elements</u><sup>p1267</sup>.

#### Note

This is used by various elements to only start certain processes once they are popped off of the stack of open elements<sup>p1267</sup>.

This specification provides the following additional information that user agents should use when retrieving an external entity: the public identifiers given in the following list all correspond to the URL given by this link. (This URL is a DTD containing the entity declarations for the names listed in the named character references<sup>p1355</sup> section.) [XML]<sup>p1464</sup>

- -//W3C//DTD XHTML 1.0 Transitional//EN
- -//W3C//DTD XHTML 1.1//EN
- -//W3C//DTD XHTML 1.0 Strict//EN
   -//W3C//DTD XHTML 1.0 Frameset//EN
- -//W3C//DTD XHTML 1.0 Frameset//L
   -//W3C//DTD XHTML Basic 1.0//EN
- -//W3C//DTD XHTML 1.1 plus MathML 2.0//EN
- -//W3C//DTD XHTML 1.1 plus MathML 2.0 plus SVG 1.1//EN
- -//W3C//DTD MathML 2.0//EN
- -//WAPFORUM//DTD XHTML Mobile 1.0//EN

Furthermore, user agents should attempt to retrieve the above external entity's content when one of the above public identifiers is used, and should not attempt to retrieve any other external entity's content.

## Note

This is not strictly a <u>violation<sup>p28</sup></u> of XML, but it does contradict the spirit of XML's requirements. This is motivated by a desire for user agents to all handle entities in an interoperable fashion without requiring any network access for handling external subsets. [XML]<sup>p1464</sup>

XML parsers can be invoked with **XML scripting support enabled** or **XML scripting support disabled**. Except where otherwise specified, XML parsers are invoked with <u>XML scripting support enabled</u><sup>p1366</sup>.

When an XML parser<sup>p1365</sup> with XML scripting support enabled<sup>p1366</sup> creates a script<sup>p648</sup> element, it must have its parser document<sup>p654</sup> set and its force async<sup>p654</sup> set to false. If the parser was created as part of the XML fragment parsing algorithm<sup>p1368</sup>, then the element's already started<sup>p654</sup> must be set to true. When the element's end tag is subsequently parsed, the user agent must perform a microtask checkpoint<sup>p1112</sup>, and then prepare<sup>p655</sup> the script<sup>p648</sup> element. If this causes there to be a pending parsing-blocking script<sup>p659</sup>, then the user agent must run the following steps:

- 1. Block this instance of the XML parser<sup>p1365</sup>, such that the event loop<sup>p1104</sup> will not run tasks<sup>p1105</sup> that invoke it.
- Spin the event loop<sup>p1113</sup> until the parser's <u>Document<sup>p128</sup></u> has no style sheet that is blocking scripts<sup>p201</sup> and the pending parsingblocking script<sup>p659</sup>'s ready to be parser-executed<sup>p654</sup> is true.
- 3. Unblock this instance of the XML parser<sup>p1365</sup>, such that tasks<sup>p1105</sup> that invoke it can again be run.
- 4. Execute the script element<sup>p659</sup> given by the pending parsing-blocking script<sup>p659</sup>.
- 5. Set the <u>pending parsing-blocking script<sup>p659</sup></u> to null.

## Note

Since the <u>document.write()</u><sup>p1134</sup> API is not available for <u>XML documents</u>, much of the complexity in the <u>HTML parser</u><sup>p1252</sup> is not needed in the <u>XML parser</u><sup>p1365</sup>.

## Note

When the <u>XML parser<sup>p1365</sup></u> has <u>XML scripting support disabled<sup>p1366</sup></u>, none of this happens.

When an <u>XML parser<sup>p1365</sup></u> would append a node to a <u>template<sup>p666</sup></u> element, it must instead append it to the <u>template<sup>p666</sup></u> element's <u>template contents<sup>p667</sup></u> (a <u>DocumentFragment</u> node).

#### Note

This is a willful violation<sup>, p28</sup> of XML; unfortunately, XML is not formally extensible in the manner that is needed for template<sup>, p666</sup>

#### processing. [XML]<sup>p1464</sup>

When an XML parser<sup>p1365</sup> creates a Node object, its node document must be set to the node document of the node into which the newly created node is to be inserted.

Certain algorithms in this specification **spoon-feed the parser** characters one string at a time. In such cases, the  $\underline{XML \ parser}^{p1365}$  must act as it would have if faced with a single string consisting of the concatenation of all those characters.

When an <u>XML parser<sup>p1365</sup></u> reaches the end of its input, it must <u>stop parsing<sup>p1339</sup></u>, following the same rules as the <u>HTML parser<sup>p1252</sup></u>. An <u>XML parser<sup>p1365</sup></u> can also be <u>aborted<sup>p1340</sup></u>, which must again be done in the same way as for an <u>HTML parser<sup>p1252</sup></u>.

For the purposes of conformance checkers, if a resource is determined to be in the XML syntax<sup>p1365</sup>, then it is an XML document.

## 14.3 Serializing XML fragments §p13

The **XML fragment serialization algorithm** for a <u>Document<sup>p128</sup></u> or <u>Element</u> node either returns a fragment of XML that represents that node or throws an exception.

For Document<sup>p128</sup>s, the algorithm must return a string in the form of a document entity, if none of the error cases below apply.

For **Elements**, the algorithm must return a string in the form of an internal general parsed entity, if none of the error cases below apply.

In both cases, the string returned must be XML namespace-well-formed and must be an isomorphic serialization of all of that node's relevant child nodes<sup>p1367</sup>, in tree order. User agents may adjust prefixes and namespace declarations in the serialization (and indeed might be forced to do so in some cases to obtain namespace-well-formed XML). User agents may use a combination of regular text and character references to represent Text nodes in the DOM.

A node's **relevant child nodes** are those that apply given the following rules:

## For template<sup>p666</sup> elements

The relevant child nodes p1367 are the child nodes of the template p666 element's template contents p667, if any.

#### For all other nodes

The relevant child nodes p1367 are the child nodes of node itself, if any.

For <u>Elements</u>, if any of the elements in the serialization are in no namespace, the default namespace in scope for those elements must be explicitly declared as the empty string. (This doesn't apply in the <u>Document <sup>p128</sup></u> case.) [XML]<sup>p1464</sup> [XMLNS]<sup>p1464</sup>

For the purposes of this section, an internal general parsed entity is considered XML namespace-well-formed if a document consisting of an element with no namespace declarations whose contents are the internal general parsed entity would itself be XML namespacewell-formed.

If any of the following error cases are found in the DOM subtree being serialized, then the algorithm must throw an "InvalidStateError" DOMException instead of returning a string:

- A <u>Document<sup>p128</sup></u> node with no child element nodes.
- A <u>DocumentType</u> node that has an external subset public identifier that contains characters that are not matched by the XML PubidChar production. [XML]<sup>p1464</sup>
- A <u>DocumentType</u> node that has an external subset system identifier that contains both a U+0022 QUOTATION MARK (") and a U+0027 APOSTROPHE (') or that contains characters that are not matched by the XML Char production. [XML]<sup>p1464</sup>
- A node with a local name containing a U+003A COLON (:).
- A node with a local name that does not match the XML <u>Name</u> production. [XML]<sup>p1464</sup>
- An Attr node with no namespace whose local name is the lowercase string "xmlns". [XMLNS]<sup>p1464</sup>
- An **Element** node with two or more attributes with the same local name and namespace.
- An <u>Attr</u> node, <u>Text</u> node, <u>Comment</u> node, or <u>ProcessingInstruction</u> node whose data contains characters that are not

matched by the XML Char production. [XML]<sup>p1464</sup>

- A <u>Comment</u> node whose data contains two adjacent U+002D HYPHEN-MINUS characters (-) or ends with such a character.
- A ProcessingInstruction node whose target name is an ASCII case-insensitive match for the string "xml".
- A ProcessingInstruction node whose target name contains a U+003A COLON (:).
- A ProcessingInstruction node whose data contains the string "?>".

#### Note

These are the only ways to make a DOM unserialisable. The DOM enforces all the other XML constraints; for example, trying to append two elements to a Document<sup>p128</sup> node will throw a "HierarchyRequestError" DOMException.

## 14.4 Parsing XML fragments §p13

The **XML fragment parsing algorithm** either returns a <u>Document<sup>p128</sup></u> or throws a <u>"SyntaxError" DOMException</u>. Given a string *input* and a context element <u>context<sup>p1354</sup></u>, the algorithm is as follows:

- 1. Create a new XML parser<sup>p1365</sup>.
- Feed the parser<sup>p1367</sup> just created the string corresponding to the start tag of the <u>context<sup>p1354</sup></u> element, declaring all the namespace prefixes that are in scope on that element in the DOM, as well as declaring the default namespace (if any) that is in scope on that element in the DOM.

A namespace prefix is in scope if the DOM lookupNamespaceURI() method on the element would return a non-null value for that prefix.

The default namespace is the namespace for which the DOM isDefaultNamespace() method on the element would return true.

#### Note

No DOCTYPE is passed to the parser, and therefore no external subset is referenced, and therefore no entities will be recognized.

- 3. Feed the parser<sup>p1367</sup> just created the string *input*.
- 4. <u>Feed the parser<sup>p1367</sup></u> just created the string corresponding to the end tag of the <u>context<sup>p1354</sup></u> element.
- 5. If there is an XML well-formedness or XML namespace well-formedness error, then throw a "SyntaxError" DOMException.
- 6. If the <u>document element</u> of the resulting <u>Document <sup>p128</sup></u> has any sibling nodes, then throw a <u>"SyntaxError"</u> <u>DOMException</u>.
- 7. Return the child nodes of the <u>document element</u> of the resulting <u>Document <sup>p128</sup></u>, in <u>tree order</u>.

# 15 Rendering §<sup>p13</sup>

User agents are not required to present HTML documents in any particular way. However, this section provides a set of suggestions for rendering HTML documents that, if followed, are likely to lead to a user experience that closely resembles the experience intended by the documents' authors. So as to avoid confusion regarding the normativity of this section, "must" has not been used. Instead, the term "expected" is used to indicate behavior that will lead to this experience. For the purposes of conformance for user agents designated as <u>supporting the suggested default rendering</u><sup>p48</sup>, the term "expected" in this section has the same conformance implications as "must".

# 15.1 Introduction $S^{p13}$

The suggestions in this section are generally expressed in CSS terms. User agents are expected to either support CSS, or translate from the CSS rules given in this section to approximations for other presentation mechanisms.

In the absence of style-layer rules to the contrary (e.g. author style sheets), user agents are expected to render an element so that it conveys to the user the meaning that the element represents<sup>p139</sup>, as described by this specification.

The suggestions in this section generally assume a visual output medium with a resolution of 96dpi or greater, but HTML is intended to apply to multiple media (it is a *media-independent* language). User agent implementers are encouraged to adapt the suggestions in this section to their target media.

An element is **being rendered** if it has any associated CSS layout boxes, SVG layout boxes, or some equivalent in other styling languages.

### Note

Just being off-screen does not mean the element is not <u>being rendered  $p^{1369}$ </u>. The presence of the <u>hidden  $p^{818}$ </u> attribute normally means the element is not <u>being rendered  $p^{1369}$ </u>, though this might be overridden by the style sheets.

### Note

The fully active<sup>p992</sup> state does not affect whether an element is being rendered<sup>p1369</sup> or not. Even if a document is not fully active<sup>p992</sup> and not shown at all to the user, elements within it can still qualify as "being rendered".

An element is said to **intersect the viewport** when it is <u>being rendered</u><sup>p1369</sup> and its associated CSS layout box intersects the <u>viewport</u>.

# Note

Similar to the <u>being rendered<sup>p1369</sup></u> state, elements in non-<u>fully active<sup>p992</sup></u> documents can still <u>intersect the viewport<sup>p1369</sup></u>. The <u>viewport</u> is not shared between documents and might not always be shown to the user, so an element in a non-<u>fully active<sup>p992</sup></u> document can still intersect the <u>viewport</u> associated with its document.

#### Note

This specification does not define the precise timing for when the intersection is tested, but it is suggested that the timing match that of the Intersection Observer API. [INTERSECTIONOBSERVER]<sup>p1459</sup>

An element is **delegating its rendering to its children** if it is not <u>being rendered <sup>p1369</sup></u> but its children (if any) could <u>be rendered <sup>p1369</sup></u>, as a result of CSS 'display: contents', or some equivalent in other styling languages. [CSSDISPLAY]<sup>p1456</sup>

User agents that do not honor author-level CSS style sheets are nonetheless expected to act as if they applied the CSS rules given in these sections in a manner consistent with this specification and the relevant CSS and Unicode specifications. [CSS]<sup>p1456</sup> [UNICODE]<sup>p1462</sup> [BIDI]<sup>p1455</sup>

# 15.2 The CSS user agent style sheet and presentational hints $S^{p13}$

The CSS rules given in these subsections are, except where otherwise specified, expected to be used as part of the user-agent level style sheet defaults for all documents that contain <u>HTML elements<sup>p45</sup></u>.

Some rules are intended for the author-level zero-specificity presentational hints part of the CSS cascade; these are explicitly called out as **presentational hints**.

When the text below says that an attribute *attribute* on an element *element* **maps to the pixel length property** (or properties) *properties*, it means that if *element* has an attribute *attribute* set, and parsing that attribute's value using the <u>rules for parsing non-</u><u>negative integers<sup>p75</sup></u> doesn't generate an error, then the user agent is expected to use the parsed value as a pixel length for a <u>presentational hint<sup>p1370</sup></u> for *properties*.

When the text below says that an attribute *attribute* on an element *element* **maps to the dimension property** (or properties) *properties*, it means that if *element* has an attribute *attribute* set, and parsing that attribute's value using the <u>rules for parsing</u> dimension values<sup>p77</sup> doesn't generate an error, then the user agent is expected to use the parsed dimension as the value for a <u>presentational hint<sup>p1370</sup></u> for *properties*, with the value given as a pixel length if the dimension was a length, and with the value given as a percentage if the dimension was a percentage.

When the text below says that an attribute *attribute* on an element *element* **maps to the dimension property (ignoring zero)** (or properties) *properties*, it means that if *element* has an attribute *attribute* set, and parsing that attribute's value using the <u>rules for</u> parsing nonzero dimension values<sup>p78</sup> doesn't generate an error, then the user agent is expected to use the parsed dimension as the value for a <u>presentational hint<sup>p1370</sup></u> for *properties*, with the value given as a pixel length if the dimension was a length, and with the value given as a percentage if the dimension was a percentage.

When the text below says that a pair of attributes w and h on an element *element* **map to the aspect-ratio property**, it means that if *element* has both attributes w and h, and parsing those attributes' values using the <u>rules for parsing non-negative integers</u><sup>p75</sup> doesn't generate an error for either, then the user agent is expected to use the parsed integers as a <u>presentational hint</u><sup>p1370</sup> for the <u>'aspect-ratio</u>' property of the form auto w / h.

When the text below says that a pair of attributes w and h on an element *element* **map to the aspect-ratio property (using dimension rules)**, it means that if *element* has both attributes w and h, and parsing those attributes' values using the <u>rules for</u> parsing dimension values<sup>p77</sup> doesn't generate an error or return a percentage for either, then the user agent is expected to use the parsed dimensions as a <u>presentational hint<sup>p1370</sup></u> for the <u>'aspect-ratio'</u> property of the form auto w / h.

When a user agent is to **align descendants** of a node, the user agent is expected to align only those descendants that have both their <u>'margin-inline-start'</u> and <u>'margin-inline-end'</u> properties computing to a value other than 'auto', that are over-constrained and that have one of those two margins with a <u>used value</u> forced to a greater value, and that do not themselves have an applicable align attribute. When multiple elements are to <u>align<sup>p1370</sup></u> a particular descendant, the most deeply nested such element is expected to override the others. Aligned elements are expected to be aligned by having the <u>used values</u> of their margins on the <u>line-left</u> and <u>line-right</u> sides be set accordingly. [CSSLOGICAL]<sup>p1457</sup> [CSSWM]<sup>p1457</sup>

# 15.3 Non-replaced elements §<sup>p13</sup>

@namespace "http://www.w3.org/1999/xhtml";

```
15.3.1 Hidden elements \delta^{p13}
```

```
area, base, basefont, datalist, head, link, meta, noembed,
noframes, param, rp, script, style, template, title {
    display: none;
}
```

CSS

```
[hidden]:not([hidden=until-found i]):not(embed) {
   display: none;
}
[hidden=until-found i]:not(embed) {
   content-visibility: hidden;
}
embed[hidden] { display: inline; height: 0; width: 0; }
input[type=hidden i] { display: none !important; }
@media (scripting) {
   noscript { display: none !important; }
}
```

### **15.3.2 The page** §<sup>p13</sup>

```
ccss @namespace "http://www.w3.org/1999/xhtml";
html, body { display: block; }
```

For each property in the table below, given a  $body^{p202}$  element, the first attribute that exists maps to the pixel length property  $p^{1370}$  on the  $body^{p202}$  element. If none of the attributes for a property are found, or if the value of the attribute that was found cannot be parsed successfully, then a default value of 8px is expected to be used for that property instead.

Property	Source
'margin-top'	The <u>body <sup>p202</sup></u> element's <u>marginheight <sup>p1410</sup></u> attribute
	The <u>body<sup>p202</sup></u> element's <u>topmargin<sup>p1410</sup></u> attribute
	The <u>body <math>p^{202}</math></u> element's <u>container frame element <math>p^{1371}</math>'s marginheight <math>p^{1410}</math> attribute</u>
<u>'margin-right'</u>	The <u>body <math>p^{202}</math></u> element's <u>marginwidth <math>p^{1410}</math></u> attribute
	The body <sup>p202</sup> element's rightmargin <sup>p1410</sup> attribute
	The <u>body<sup>p202</sup></u> element's <u>container frame element<sup>p1371</sup>'s marginwidth<sup>p1410</sup></u> attribute
'margin-bottom'	The <u>body<sup>p202</sup></u> element's <u>marginheight<sup>p1410</sup></u> attribute
	The <u>body<sup>p202</sup></u> element's <u>bottommargin<sup>p1410</sup></u> attribute
	The <u>body <math>p^{202}</math></u> element's <u>container frame element <math>p^{1371}</math>'s marginheight <math>p^{1410}</math> attribute</u>
'margin-left'	The <u>body<sup>p202</sup></u> element's <u>marginwidth<sup>p1410</sup></u> attribute
	The <u>body<sup>p202</sup></u> element's <u>leftmargin<sup>p1419</sup></u> attribute
	The <u>body prop</u> element's <u>container frame element prise</u> 's <u>marginwidth prise</u> attribute

If the  $body^{p202}$  element's node document's node navigable<sup>p979</sup> is a child navigable<sup>p981</sup>, and the container<sup>p981</sup> of that navigable<sup>p978</sup> is a <u>frame<sup>p1413</sup></u> or <u>iframe<sup>p387</sup></u> element, then the **container frame element** of the <u>body<sup>p202</sup></u> element is that <u>frame<sup>p1413</sup></u> or <u>iframe<sup>p387</sup></u> element. Otherwise, there is no container frame element<sup>p1371</sup>.

### <sup>▲</sup>Warning!

The above requirements imply that a page can change the margins of another page (including one from another origin<sup>p890</sup>) using, for example, an iframe<sup>p387</sup>. This is potentially a security risk, as it might in some cases allow an attack to contrive a situation in which a page is rendered not as the author intended, possibly for the purposes of phishing or otherwise misleading the user.

If a <u>Document<sup>p128</sup>'s node navigable<sup>p979</sup></u> is a <u>child navigable<sup>p981</sup></u>, then it is expected to be positioned and sized to fit inside the <u>content box</u> of the <u>container<sup>p981</sup></u> of that <u>navigable<sup>p978</sup></u>. If the <u>container<sup>p981</sup></u> is not <u>being rendered<sup>p1369</sup></u>, the <u>navigable<sup>p978</sup></u> is expected to have a <u>viewport</u> with zero width and zero height.

If a <u>Document<sup>p128</sup></u>'s <u>node navigable<sup>p979</sup></u> is a <u>child navigable<sup>p981</sup></u>, the <u>container<sup>p981</sup></u> of that <u>navigable<sup>p978</sup></u> is a <u>frame<sup>p1413</sup></u> or <u>iframe<sup>p387</sup></u> element, that element has a scrolling attribute, and that attribute's value is an <u>ASCII case-insensitive</u> match for the string "off",

"noscroll", or "no", then the user agent is expected to prevent any scrollbars from being shown for the <u>viewport</u> of the <u>Document<sup>p128</sup></u>'s <u>node navigable<sup>p979</sup></u>, regardless of the <u>'overflow'</u> property that applies to that <u>viewport</u>.

When a <u>body<sup>p202</sup></u> element has a <u>background<sup>p1411</sup></u> attribute set to a non-empty value, the new value is expected to be <u>encoding-parsed-and-serialized<sup>p96</sup></u> relative to the element's <u>node document</u>, and if that does not return failure, the user agent is expected to treat the attribute as a <u>presentational hint<sup>p1370</sup></u> setting the element's <u>'background-image'</u> property to the return value.

When a <u>body</u><sup>p202</sup> element has a <u>bgcolor</u><sup>p1410</sup> attribute set, the new value is expected to be parsed using the <u>rules for parsing a legacy</u> <u>color value</u><sup>p92</sup>, and if that does not return an error, the user agent is expected to treat the attribute as a <u>presentational hint</u><sup>p1370</sup> setting the element's <u>background-color</u> property to the resulting color.

When a <u>body <sup>p202</sup></u> element has a <u>text <sup>p1410</sup></u> attribute, its value is expected to be parsed using the <u>rules for parsing a legacy color value <sup>p92</sup></u>, and if that does not return an error, the user agent is expected to treat the attribute as a <u>presentational hint <sup>p1370</sup></u> setting the element's <u>'color'</u> property to the resulting color.

When a <u>body <sup>p202</sup></u> element has a <u>link <sup>p1410</sup></u> attribute, its value is expected to be parsed using the <u>rules for parsing a legacy color value <sup>p92</sup></u>, and if that does not return an error, the user agent is expected to treat the attribute as a <u>presentational hint <sup>p1370</sup></u> setting the <u>'color'</u> property of any element in the <u>Document <sup>p128</sup></u> matching the <u>:link <sup>p777</sup></u> pseudo-class to the resulting color.

When a <u>body<sup>p202</sup></u> element has a <u>vlink<sup>p1410</sup></u> attribute, its value is expected to be parsed using the <u>rules for parsing a legacy color</u> <u>value<sup>p92</sup></u>, and if that does not return an error, the user agent is expected to treat the attribute as a <u>presentational hint<sup>p1370</sup></u> setting the <u>'color'</u> property of any element in the <u>Document<sup>p128</sup></u> matching the <u>:visited<sup>p777</sup> pseudo-class</u> to the resulting color.

When a body<sup>p202</sup> element has an alink<sup>p1410</sup> attribute, its value is expected to be parsed using the <u>rules for parsing a legacy color</u> value<sup>p92</sup>, and if that does not return an error, the user agent is expected to treat the attribute as a <u>presentational hint<sup>p1370</sup></u> setting the <u>'color'</u> property of any element in the <u>Document<sup>p128</sup></u> matching the <u>:active<sup>p778</sup> pseudo-class</u> and either the <u>:link<sup>p777</sup> pseudo-class</u> or the <u>:visited<sup>p777</sup> pseudo-class</u> to the resulting color.

### 15.3.3 Flow content §p13

```
CSS
    @namespace "http://www.w3.org/1999/xhtml";
    address, blockquote, center, dialog, div, figure, figcaption, footer, form,
    header, hr, legend, listing, main, p, plaintext, pre, search, xmp {
      display: block;
    }
    blockquote, figure, listing, p, plaintext, pre, xmp {
      margin-block: lem;
    blockquote, figure { margin-inline: 40px; }
    address { font-style: italic; }
    listing, plaintext, pre, xmp {
      font-family: monospace; white-space: pre;
    }
    dialog:not([open]) { display: none; }
    dialog {
      position: absolute;
      inset-inline-start: 0; inset-inline-end: 0;
      width: fit-content;
      height: fit-content;
      margin: auto;
      border: solid;
      padding: lem;
      background-color: Canvas;
      color: CanvasText;
```

```
dialog:modal {
 position: fixed;
 overflow: auto:
 inset-block: 0
 max-width: calc(100% - 6px - 2em);
 max-height: calc(100% - 6px - 2em);
dialog::backdrop {
 background: rgba(0,0,0,0.1);
}
[popover]:not(:popover-open):not(dialog[open]) {
 display:none;
}
dialog:popover-open {
 display:block;
}
[popover] {
 position: fixed;
 inset: 0;
 width: fit-content;
 height: fit-content;
 margin: auto;
 border: solid;
 padding: 0.25em;
 overflow: auto;
 color: CanvasText;
 background-color: Canvas;
}
:popover-open::backdrop {
 position: fixed;
 inset: 0;
 pointer-events: none !important;
 background-color: transparent;
}
slot {
 display: contents;
}
```

The following rules are also expected to apply, as presentational hints<sup>p1370</sup>:

```
CSS @namespace "http://www.w3.org/1999/xhtml";
pre[wrap] { white-space: pre-wrap; }
```

In quirks mode, the following rules are also expected to apply:

```
css @namespace "http://www.w3.org/1999/xhtml";
form { margin-block-end: lem; }
```

The <u>center<sup>p1407</sup></u> element, and the <u>div<sup>p253</sup></u> element when it has an <u>align<sup>p1410</sup></u> attribute whose value is an <u>ASCII case-insensitive</u> match for either the string "center" or the string "middle", are expected to center text within themselves, as if they had their <u>'text-align'</u> property set to 'center' in a <u>presentational hint<sup>p1370</sup></u>, and to <u>align descendants<sup>p1370</sup></u> to the center. The  $\underline{\text{div}}^{p253}$  element, when it has an  $\underline{\text{align}}^{p1410}$  attribute whose value is an <u>ASCII case-insensitive</u> match for the string "left", is expected to left-align text within itself, as if it had its <u>'text-align'</u> property set to 'left' in a <u>presentational hint<sup>p1370</sup></u>, and to <u>align</u> <u>descendants<sup>p1370</sup></u> to the left.

The  $\underline{\text{div}}^{p253}$  element, when it has an  $\underline{\text{align}}^{p1410}$  attribute whose value is an <u>ASCII case-insensitive</u> match for the string "right", is expected to right-align text within itself, as if it had its <u>'text-align'</u> property set to 'right' in a presentational hint<sup>p1370</sup>, and to align <u>descendants<sup>p1370</sup></u> to the right.

The  $\underline{\text{dix}}^{p253}$  element, when it has an  $\underline{\text{align}}^{p1410}$  attribute whose value is an <u>ASCII case-insensitive</u> match for the string "justify", is expected to full-justify text within itself, as if it had its <u>'text-align'</u> property set to 'justify' in a <u>presentational hint</u><sup>p1370</sup>, and to <u>align</u> <u>descendants</u><sup>p1370</sup> to the left.

# 15.3.4 Phrasing content §<sup>p13</sup>

```
CSS
    @namespace "http://www.w3.org/1999/xhtml";
    cite, dfn, em, i, var { font-style: italic; }
    b, strong { font-weight: bolder; }
    code, kbd, samp, tt { font-family: monospace; }
    big { font-size: larger; }
    small { font-size: smaller; }
    sub { vertical-align: sub; }
    sup { vertical-align: super; }
    sub, sup { line-height: normal; font-size: smaller; }
    ruby { display: ruby; }
    rt { display: ruby-text; }
    :link { color: #0000EE; }
    :visited { color: #551A8B; }
    :link:active, :visited:active { color: #FF0000; }
    :link, :visited { text-decoration: underline; cursor: pointer; }
    :focus-visible { outline: auto; }
    mark { background: yellow; color: black; } /* this color is just a suggestion and can be changed based
    on implementation feedback */
    abbr[title], acronym[title] { text-decoration: dotted underline; }
    ins, u { text-decoration: underline; }
    del, s, strike { text-decoration: line-through; }
    q::before { content: open-quote; }
    q::after { content: close-quote; }
    br { display-outside: newline; } /* this also has bidi implications */
    nobr { white-space: nowrap; }
    wbr { display-outside: break-opportunity; } /* this also has bidi implications */
    nobr wbr { white-space: normal; }
```

The following rules are also expected to apply, as presentational hints<sup>p1370</sup>:

```
css @namespace "http://www.w3.org/1999/xhtml";
br[clear=left i] { clear: left; }
br[clear=right i] { clear: right; }
br[clear=all i], br[clear=both i] { clear: both; }
```

For the purposes of the CSS ruby model, runs of children of <u>ruby</u><sup>p267</sup> elements that are not  $rt^{p273}$  or  $rp^{p274}$  elements are expected to be 1374

wrapped in anonymous boxes whose 'display' property has the value 'ruby-base'. [CSSRUBY]<sup>p1457</sup>

When a particular part of a ruby has more than one annotation, the annotations should be distributed on both sides of the base text so as to minimize the stacking of ruby annotations on one side.

#### Note

When it becomes possible to do so, the preceding requirement will be updated to be expressed in terms of CSS ruby. (Currently, CSS ruby does not handle nested ruby<sup>p267</sup> elements or multiple sequential  $rt^{p273}$  elements, which is how this semantic is expressed.)

User agents that do not support correct ruby rendering are expected to render parentheses around the text of  $rt^{p273}$  elements in the absence of  $rp^{p274}$  elements.

User agents are expected to support the <u>'clear'</u> property on inline elements (in order to render  $br^{p296}$  elements with <u>clear</u> attributes) in the manner described in the non-normative note to this effect in *CSS*.

The initial value for the <u>'color'</u> property is expected to be black. The initial value for the <u>'background-color'</u> property is expected to be 'transparent'. The canvas's background is expected to be white.

When a <u>font<sup>p1407</sup></u> element has a color attribute, its value is expected to be parsed using the <u>rules for parsing a legacy color value<sup>p92</sup></u>, and if that does not return an error, the user agent is expected to treat the attribute as a <u>presentational hint<sup>p1370</sup></u> setting the element's <u>'color'</u> property to the resulting color.

When a <u>font<sup>p1407</sup></u> element has a face attribute, the user agent is expected to treat the attribute as a <u>presentational hint<sup>p1370</sup></u> setting the element's <u>'font-family'</u> property to the attribute's value.

When a <u>font plan</u> element has a size attribute, the user agent is expected to use the following steps, known as the **rules for parsing a legacy font size**, to treat the attribute as a <u>presentational hint plan</u> setting the element's <u>'font-size'</u> property:

- 1. Let *input* be the attribute's value.
- 2. Let position be a pointer into input, initially pointing at the start of the string.
- 3. <u>Skip ASCII whitespace</u> within *input* given *position*.
- 4. If *position* is past the end of *input*, there is no <u>presentational hint<sup>p1370</sup></u>. Return.
- 5. If the character at *position* is a U+002B PLUS SIGN character (+), then let *mode* be *relative-plus*, and advance *position* to the next character. Otherwise, if the character at *position* is a U+002D HYPHEN-MINUS character (-), then let *mode* be *relative-minus*, and advance *position* to the next character. Otherwise, let *mode* be *absolute*.
- 6. Collect a sequence of code points that are ASCII digits from input given position, and let the resulting sequence be digits.
- 7. If *digits* is the empty string, there is no presentational hint<sup>p1370</sup>. Return.
- 8. Interpret *digits* as a base-ten integer. Let *value* be the resulting number.
- 9. If *mode* is *relative-plus*, then increment *value* by 3. If *mode* is *relative-minus*, then let *value* be the result of subtracting *value* from 3.
- 10. If *value* is greater than 7, let it be 7.
- 11. If value is less than 1, let it be 1.
- 12. Set 'font-size' to the keyword corresponding to the value of value according to the following table:

### value <u>'font-size'</u> keyword

1		'x-small'	
2	2	'small'	
З	8	'medium'	
4	Ļ	'large'	
5	6	'x-large'	
6	5	'xx-large'	

# 15.3.5 Bidirectional text §p13

```
( css
    @namespace "http://www.w3.org/1999/xhtml";
     [dir]:dir(ltr), bdi:dir(ltr), input[type=tel i]:dir(ltr) { direction: ltr; }
     [dir]:dir(rtl), bdi:dir(rtl) { direction: rtl; }
     address, blockquote, center, div, figure, figcaption, footer, form, header, hr,
     legend, listing, main, p, plaintext, pre, summary, xmp, article, aside, h1, h2,
     h3, h4, h5, h6, hgroup, nav, section, search, table, caption, colgroup, col,
     thead, tbody, tfoot, tr, td, th, dir, dd, dl, dt, menu, ol, ul, li, bdi, output,
     [dir=ltr i], [dir=rtl i], [dir=auto i] {
      unicode-bidi: isolate;
    bdo, bdo[dir] { unicode-bidi: isolate-override; }
     input[dir=auto i]:is([type=search i], [type=tel i], [type=url i],
     [type=email i]), textarea[dir=auto i], pre[dir=auto i] {
      unicode-bidi: plaintext;
     /* see prose for input elements whose type attribute is in the Text state */
     /* the <u>rules setting the 'content' property</u> on <u>br</u> and <u>wbr</u> elements also has bidi implications */
```

When an <u>input<sup>p517</sup></u> element's <u>dir<sup>p158</sup></u> attribute is in the <u>auto<sup>p158</sup></u> state and its <u>type<sup>p519</sup></u> attribute is in the <u>Text<sup>p524</sup></u> state, then the user agent is expected to act as if it had a user-agent-level style sheet rule setting the <u>'unicode-bidi'</u> property to 'plaintext'.

Input fields (i.e. <u>textarea<sup>p575</sup></u> elements, and <u>input<sup>p517</sup></u> elements when their <u>type<sup>p519</sup></u> attribute is in the <u>Text<sup>p524</sup></u>, <u>Search<sup>p524</sup></u>, <u>Telephone<sup>p524</sup></u>, <u>URL<sup>p525</sup></u>, or <u>Email<sup>p526</sup></u> state) are expected to present an editing user interface with a directionality that matches the element's <u>'direction'</u> property.

When the document's character encoding is <u>ISO-8859-8</u>, the following rules are additionally expected to apply, following those above: [ENCODING]<sup>p1458</sup>

# CSS @namespace "http://www.w3.org/1999/xhtml";

```
address, blockquote, center, div, figure, figcaption, footer, form, header, hr,
legend, listing, main, p, plaintext, pre, summary, xmp, article, aside, h1, h2,
h3, h4, h5, h6, hgroup, nav, section, search, table, caption, colgroup, col,
thead, tbody, tfoot, tr, td, th, dir, dd, dl, dt, menu, ol, ul, li, [dir=ltr i],
[dir=rtl i], [dir=auto i], *|* {
    unicode-bidi: bidi-override;
}
input:not([type=submit i]):not([type=reset i]):not([type=button i]),
textarea {
    unicode-bidi: normal;
```

# 15.3.6 Sections and headings §p13

```
CSS @namespace "http://www.w3.org/1999/xhtml";
article, aside, h1, h2, h3, h4, h5, h6, hgroup, nav, section {
```

```
display: block;
}
h1 { margin-block: 0.67em; font-size: 2.00em; font-weight: bold; }
h2 { margin-block: 0.83em; font-size: 1.50em; font-weight: bold; }
h3 { margin-block: 1.00em; font-size: 1.17em; font-weight: bold; }
h4 { margin-block: 1.33em; font-size: 1.00em; font-weight: bold; }
h5 { margin-block: 1.67em; font-size: 0.83em; font-weight: bold; }
h6 { margin-block: 2.33em; font-size: 0.67em; font-weight: bold; }
```

In the following CSS block, x is shorthand for the following selector: :is(article, aside, nav, section)

## Note

The shorthand is used to keep this block at least mildly readable.

# 15.3.7 Lists $S^{p13}$

```
CSS
    @namespace "http://www.w3.org/1999/xhtml";
    dir, dd, dl, dt, menu, ol, ul { display: block; }
    li { display: list-item; text-align: match-parent; }
    dir, dl, menu, ol, ul { margin-block: lem; }
    :is(dir, dl, menu, ol, ul) :is(dir, dl, menu, ol, ul) {
      margin-block: 0;
    dd { margin-inline-start: 40px; }
    dir, menu, ol, ul { padding-inline-start: 40px; }
    ol, ul, menu { counter-reset: list-item; }
    ol { list-style-type: decimal; }
    dir, menu, ul {
      list-style-type: disc;
    :is(dir, menu, ol, ul) :is(dir, menu, ul) {
      list-style-type: circle;
    :is(dir, menu, ol, ul) :is(dir, menu, ol, ul) :is(dir, menu, ul) {
      list-style-type: square;
```

The following rules are also expected to apply, as presentational hints<sup>p1370</sup>:

```
css @namespace "http://www.w3.org/1999/xhtml";
ol[type="1"], li[type="1"] { list-style-type: decimal; }
```

```
ol[type=a s], li[type=a s] { list-style-type: lower-alpha; }
ol[type=A s], li[type=A s] { list-style-type: upper-alpha; }
ol[type=i s], li[type=i s] { list-style-type: lower-roman; }
ol[type=I s], li[type=I s] { list-style-type: upper-roman; }
ul[type=none i], li[type=disc i] { list-style-type: none; }
ul[type=disc i], li[type=disc i] { list-style-type: disc; }
ul[type=circle i], li[type=square i] { list-style-type: square; }
```

When rendering  $li^{p238}$  elements, non-CSS user agents are expected to use the <u>ordinal value^{p239}</u> of the  $li^{p238}$  element to render the counter in the list item marker.

For CSS user agents, some aspects of rendering list items are defined by the CSS Lists specification. Additionally, the following attribute mappings are expected to apply: [CSSLISTS]<sup>p1457</sup>

When an  $li^{p238}$  element has a value<sup>p239</sup> attribute, and parsing that attribute's value using the <u>rules for parsing integers<sup>p74</sup></u> doesn't generate an error, the user agent is expected to use the parsed value value as a <u>presentational hint<sup>p1370</sup></u> for the <u>'counter-set'</u> property of the form list-item value.

When an  $ol^{p235}$  element has a start <sup>p235</sup> attribute or a <u>reversed</u> <sup>p235</sup> attribute, or both, the user agent is expected to use the following steps to treat the attributes as a <u>presentational hint</u> <sup>p1370</sup> for the <u>'counter-reset'</u> property:

- 1. Let value be null.
- If the element has a <u>start<sup>p235</sup></u> attribute, then set *value* to the result of parsing the attribute's value using the <u>rules for</u> parsing integers<sup>p74</sup>.
- 3. If the element has a <u>reversed  $p^{235}$ </u> attribute, then:
  - 1. If value is an integer, then increment value by 1 and return reversed(list-item) value.
  - Otherwise, return reversed(list-item).

Note

Either the start<sup>p235</sup> attribute was absent, or parsing its value resulted in an error.

- 4. Otherwise:
  - 1. If value is an integer, then decrement value by 1 and return list-item value.
  - 2. Otherwise, there is no presentational hint<sup>p1370</sup>.

### 15.3.8 Tables § p13

```
CSS @namespace "http://www.w3.org/1999/xhtml";
table { display: table; }
caption { display: table-caption; }
colgroup, colgroup[hidden] { display: table-column-group; }
col, col[hidden] { display: table-column; }
thead, thead[hidden] { display: table-header-group; }
tbody, tbody[hidden] { display: table-row-group; }
tfoot, tfoot[hidden] { display: table-footer-group; }
tr, tr[hidden] { display: table-row; }
td, th { display: table-cell; }
colgroup[hidden], col[hidden], thead[hidden], tbody[hidden],
tfoot[hidden], tr[hidden] {
visibility: collapse;
}
```

```
table {
 box-sizing: border-box;
 border-spacing: 2px;
 border-collapse: separate;
 text-indent initial
td, th { padding: lpx; }
th { font-weight: bold; }
caption { text-align: center; }
thead, tbody, tfoot, table > tr { vertical-align: middle; }
tr, td, th { vertical-align: inherit; }
thead, tbody, tfoot, tr { border-color: inherit; }
table[rules=none i], table[rules=groups i], table[rules=rows i],
table[rules=cols i], table[rules=all i], table[frame=void i],
table[frame=above i], table[frame=below i], table[frame=hsides i],
table[frame=lhs i], table[frame=rhs i], table[frame=vsides i],
table[frame=box i], table[frame=border i],
table[rules=none i] > tr > td, table[rules=none i] > tr > th,
table[rules=groups i] > tr > td, table[rules=groups i] > tr > th,
table[rules=rows i] > tr > td, table[rules=rows i] > tr > th,
table[rules=cols i] > tr > td, table[rules=cols i] > tr > th,
table[rules=all i] > tr > td, table[rules=all i] > tr > th,
table[rules=none i] > thead > tr > td, table[rules=none i] > thead > tr > th,
table[rules=groups i] > thead > tr > td, table[rules=groups i] > thead > tr > th,
table[rules=rows i] > thead > tr > td, table[rules=rows i] > thead > tr > th,
table[rules=cols i] > thead > tr > td, table[rules=cols i] > thead > tr > th,
table[rules=all i] > thead > tr > td, table[rules=all i] > thead > tr > th,
table[rules=none i] > tbody > tr > td, table[rules=none i] > tbody > tr > th,
table[rules=groups i] > tbody > tr > td, table[rules=groups i] > tbody > tr > th,
table[rules=rows i] > tbody > tr > td, table[rules=rows i] > tbody > tr > th,
table[rules=cols i] > tbody > tr > td, table[rules=cols i] > tbody > tr > th,
table[rules=all i] > tbody > tr > td, table[rules=all i] > tbody > tr > th,
table[rules=none i] > tfoot > tr > td, table[rules=none i] > tfoot > tr > th,
table[rules=groups i] > tfoot > tr > td, table[rules=groups i] > tfoot > tr > th,
table[rules=rows i] > tfoot > tr > td, table[rules=rows i] > tfoot > tr > th,
table[rules=cols i] > tfoot > tr > td, table[rules=cols i] > tfoot > tr > th,
table[rules=all i] > tfoot > tr > td, table[rules=all i] > tfoot > tr > th {
 border-color: black;
```

The following rules are also expected to apply, as presentational hints<sup>p1370</sup>:

```
CSS
    @namespace "http://www.w3.org/1999/xhtml";
    table[align=left i] { float: left; }
    table[align=right i] { float: right; }
    table[align=center i] { margin-inline: auto; }
    thead[align=absmiddle i], tbody[align=absmiddle i], tfoot[align=absmiddle i],
    tr[align=absmiddle i], td[align=absmiddle i], th[align=absmiddle i] {
      text-align: center;
    }
    caption[align=bottom i] { caption-side: bottom; }
    p[align=left i], h1[align=left i], h2[align=left i], h3[align=left i],
    h4[align=left i], h5[align=left i], h6[align=left i] {
      text-align: left;
    p[align=right i], h1[align=right i], h2[align=right i], h3[align=right i],
    h4[align=right i], h5[align=right i], h6[align=right i] {
      text-align: right;
```

```
p[align=center i], h1[align=center i], h2[align=center i], h3[align=center i],
h4[align=center i], h5[align=center i], h6[align=center i] {
  text-align: center;
p[align=justify i], h1[align=justify i], h2[align=justify i], h3[align=justify i],
h4[align=justify i], h5[align=justify i], h6[align=justify i] {
  text-align: justify;
thead[valign=top i], tbody[valign=top i], tfoot[valign=top i],
tr[valign=top i], td[valign=top i], th[valign=top i] {
  vertical-align: top;
thead[valign=middle i], tbody[valign=middle i], tfoot[valign=middle i],
tr[valign=middle i], td[valign=middle i], th[valign=middle i] {
 vertical-align: middle;
thead[valign=bottom i], tbody[valign=bottom i], tfoot[valign=bottom i],
tr[valign=bottom i], td[valign=bottom i], th[valign=bottom i] {
  vertical-align: bottom;
thead[valign=baseline i], tbody[valign=baseline i], tfoot[valign=baseline i],
tr[valign=baseline i], td[valign=baseline i], th[valign=baseline i] {
  vertical-align: baseline;
td[nowrap], th[nowrap] { white-space: nowrap; }
table[rules=none i], table[rules=groups i], table[rules=rows i],
table[rules=cols i], table[rules=all i] {
  border-style: hidden;
  border-collapse: collapse;
table[border] { border-style: outset; } /* only if border is not equivalent to zero */
table[frame=void i] { border-style: hidden; }
table[frame=above i] { border-style: outset hidden hidden hidden; }
table[frame=below i] { border-style: hidden hidden outset hidden; }
table[frame=hsides i] { border-style: outset hidden outset hidden; }
table[frame=lhs i] { border-style: hidden hidden hidden outset; }
table[frame=rhs i] { border-style: hidden outset hidden hidden; }
table[frame=vsides i] { border-style: hidden outset; }
table[frame=box i], table[frame=border i] { border-style: outset; }
table[border] > tr > td, table[border] > tr > th,
table[border] > thead > tr > td, table[border] > thead > tr > th,
table[border] > tbody > tr > td, table[border] > tbody > tr > th,
table[border] > tfoot > tr > td, table[border] > tfoot > tr > th {
  /* only if border is not equivalent to zero */
  border-width: 1px;
  border-style: inset;
table[rules=none i] > tr > td, table[rules=none i] > tr > th,
table[rules=none i] > thead > tr > td, table[rules=none i] > thead > tr > th,
table[rules=none i] > tbody > tr > td, table[rules=none i] > tbody > tr > th,
table[rules=none i] > tfoot > tr > td, table[rules=none i] > tfoot > tr > th,
table[rules=groups i] > tr > td, table[rules=groups i] > tr > th,
table[rules=groups i] > thead > tr > td, table[rules=groups i] > thead > tr > th,
table[rules=groups i] > tbody > tr > td, table[rules=groups i] > tbody > tr > th,
table[rules=groups i] > tfoot > tr > td, table[rules=groups i] > tfoot > tr > th,
table[rules=rows i] > tr > td, table[rules=rows i] > tr > th,
table[rules=rows i] > thead > tr > td, table[rules=rows i] > thead > tr > th,
table[rules=rows i] > tbody > tr > td, table[rules=rows i] > tbody > tr > th,
```

```
table[rules=rows i] > tfoot > tr > td, table[rules=rows i] > tfoot > tr > th {
 border-width: 1px;
 border-style: none;
table[rules=cols i] > tr > td, table[rules=cols i] > tr > th,
table[rules=cols i] > thead > tr > td, table[rules=cols i] > thead > tr > th,
table[rules=cols i] > tbody > tr > td, table[rules=cols i] > tbody > tr > th,
table[rules=cols i] > tfoot > tr > td, table[rules=cols i] > tfoot > tr > th {
 border-width: 1px;
 border-block-style: none;
 border-inline-style: solid;
table[rules=all i] > tr > td, table[rules=all i] > tr > th,
table[rules=all i] > thead > tr > td, table[rules=all i] > thead > tr > th,
table[rules=all i] > tbody > tr > td, table[rules=all i] > tbody > tr > th,
table[rules=all i] > tfoot > tr > td, table[rules=all i] > tfoot > tr > th {
 border-width: 1px;
 border-style: solid;
table[rules=groups i] > colgroup {
 border-inline-width: 1px;
 border-inline-style: solid;
table[rules=groups i] > thead,
table[rules=groups i] > tbody,
table[rules=groups i] > tfoot {
 border-block-width: 1px;
 border-block-style: solid;
table[rules=rows i] > tr, table[rules=rows i] > thead > tr,
table[rules=rows i] > tbody > tr, table[rules=rows i] > tfoot > tr {
 border-block-width: 1px;
 border-block-style: solid;
```

In quirks mode, the following rules are also expected to apply:

```
CSS @namespace "http://www.w3.org/1999/xhtml";
table {
   font-weight: initial;
   font-style: initial;
   font-variant: initial;
   font-size: initial;
   line-height: initial;
   white-space: initial;
   text-align: initial;
}
```

For the purposes of the CSS table model, the <u>col<sup>p484</sup></u> element is expected to be treated as if it was present as many times as its <u>span<sup>p485</sup></u> attribute <u>specifies<sup>p75</sup></u>.

For the purposes of the CSS table model, the <u>colgroup</u><sup>P483</sup> element, if it contains no <u>col</u><sup>P484</sup> element, is expected to be treated as if it had as many such children as its <u>span</u><sup>P484</sup> attribute <u>specifies</u><sup>P75</sup>.

For the purposes of the CSS table model, the <u>colspan<sup>p493</sup></u> and <u>rowspan<sup>p493</sup></u> attributes on <u>td<sup>p490</sup></u> and <u>th<sup>p491</sup></u> elements are expected to <u>provide<sup>p75</sup></u> the *special knowledge* regarding cells spanning rows and columns.

CSS @namespace "http://www.w3.org/1999/xhtml";

:is(table, thead, tbody, tfoot, tr) > form { display: none !important; }

The table<sup>p474</sup> element's cellspacing<sup>p1411</sup> attribute maps to the pixel length property<sup>p1370</sup> 'border-spacing' on the element.

The <u>table<sup>p474</sup></u> element's <u>cellpadding<sup>p1411</sup></u> attribute <u>maps to the pixel length properties<sup>p1370</sup></u> 'padding-top', 'padding-right', 'paddingbottom', and 'padding-left' of any <u>td<sup>p490</sup></u> and <u>th<sup>p491</sup></u> elements that have corresponding <u>cells<sup>p494</sup></u> in the <u>table<sup>p494</sup></u> corresponding to the <u>table<sup>p474</sup></u> element.

The <u>table<sup>p474</sup></u> element's <u>height<sup><math>p1411</sup></u> attribute maps to the dimension property<sup><math>p1370</sup> 'height' on the <u>table<sup><math>p474</sup></u> element.</u></sup></u></sup></sup></u></sup>

The <u>table<sup>p474</sup></u> element's <u>width<sup>p1411</sup></u> attribute <u>maps to the dimension property (ignoring zero)<sup>p1370</sup></u> <u>'width'</u> on the <u>table<sup>p474</sup></u> element.

The <u>col<sup>p484</sup></u> element's <u>width<sup>p1410</sup></u> attribute <u>maps to the dimension property<sup>p1370</sup></u> <u>'width'</u> on the <u>col<sup>p484</sup></u> element.

The thead <sup>p486</sup>, tbody <sup>p485</sup>, and tfoot <sup>p487</sup> elements' height <sup>p1411</sup> attribute maps to the dimension property <sup>p1370</sup> 'height' on the element.

The tr<sup>p488</sup> element's height<sup>p1411</sup> attribute maps to the dimension property<sup>p1370</sup> 'height' on the tr<sup>p488</sup> element.

The td<sup>p490</sup> and th<sup>p491</sup> elements' height<sup>p1411</sup> attributes map to the dimension property (ignoring zero)<sup>p1370</sup> 'height' on the element.

The  $td^{p490}$  and  $th^{p491}$  elements' width<sup>p1411</sup> attributes map to the dimension property (ignoring zero)<sup>p1370</sup> width' on the element.

The <u>thead <sup>p486</sup></u>, <u>tbody <sup>p485</sup></u>, <u>tfoot <sup>p487</sup></u>, <u>tr<sup>p488</sup></u>, <u>td <sup>p490</sup></u>, and <u>th <sup>p491</sup></u> elements, when they have an align attribute whose value is an <u>ASCII</u> <u>case-insensitive</u> match for either the string "center" or the string "middle", are expected to center text within themselves, as if they had their <u>'text-align'</u> property set to 'center' in a <u>presentational hint <sup>p1370</sup></u>, and to <u>align descendants <sup>p1370</sup></u> to the center.

The <u>thead <sup>p486</sup></u>, <u>tbody <sup>p485</sup></u>, <u>tfoot <sup>p487</sup></u>, <u>tr <sup>p488</sup></u>, <u>td <sup>p490</sup></u>, and <u>th <sup>p491</sup></u> elements, when they have an align attribute whose value is an <u>ASCII</u> <u>case-insensitive</u> match for the string "left", are expected to left-align text within themselves, as if they had their <u>'text-align'</u> property set to 'left' in a <u>presentational hint <sup>p1370</sup></u>, and to <u>align descendants <sup>p1370</sup></u> to the left.

The <u>thead <sup>p486</sup></u>, <u>tbody <sup>p485</sup></u>, <u>tfoot <sup>p487</sup></u>, <u>tr <sup>p488</sup></u>, <u>td <sup>p499</sup></u>, and <u>th <sup>p491</sup></u> elements, when they have an align attribute whose value is an <u>ASCII</u> <u>case-insensitive</u> match for the string "right", are expected to right-align text within themselves, as if they had their <u>'text-align'</u> property set to 'right' in a <u>presentational hint <sup>p1370</sup></u>, and to <u>align descendants <sup>p1370</sup></u> to the right.

The <u>thead</u><sup>p486</sup>, <u>tbody</u><sup>p485</sup>, <u>tfoot</u><sup>p487</sup>, <u>tr</u><sup>p488</sup>, <u>td</u><sup>p490</sup>, and <u>th</u><sup>p491</sup> elements, when they have an align attribute whose value is an ASCII <u>case-insensitive</u> match for the string "justify", are expected to full-justify text within themselves, as if they had their <u>'text-align'</u> property set to 'justify' in a presentational hint<sup>p1370</sup>, and to <u>align descendants<sup>p1370</sup></u> to the left.

User agents are expected to have a rule in their user agent style sheet that matches  $\frac{th^{p491}}{t}$  elements that have a parent node whose computed value for the 'text-align' property is its initial value, whose declaration block consists of just a single declaration that sets the 'text-align' property to the value 'center'.

When a <u>table<sup>p474</sup></u>, <u>thead<sup>p486</sup></u>, <u>tbody<sup>p485</sup></u>, <u>tfoot<sup>p487</sup></u>, <u>tr<sup>p488</sup></u>, <u>td<sup>p490</sup></u>, or <u>th<sup>p491</sup></u> element has a <u>background<sup>p1411</sup></u> attribute set to a non-empty value, the new value is expected to be <u>encoding-parsed-and-serialized<sup>p96</sup></u> relative to the element's <u>node document</u></u>, and if that does not return failure, the user agent is expected to treat the attribute as a <u>presentational hint<sup>p1370</sup></u> setting the element's <u>'background-image'</u> property to the return value.

When a <u>table<sup>p474</sup></u>, <u>thead<sup>p486</sup></u>, <u>tbody<sup>p485</sup></u>, <u>tfoot<sup>p487</sup></u>, <u>tr<sup>p488</sup></u>, <u>td<sup>p490</sup></u>, or <u>th<sup>p491</sup></u> element has a bgcolor attribute set, the new value is expected to be parsed using the <u>rules for parsing a legacy color value<sup>p92</sup></u>, and if that does not return an error, the user agent is expected to treat the attribute as a <u>presentational hint<sup>p1370</sup></u> setting the element's <u>'background-color'</u> property to the resulting color.

When a <u>table<sup>p474</sup></u> element has a <u>bordercolor<sup>p1411</sup></u> attribute, its value is expected to be parsed using the <u>rules for parsing a legacy</u> <u>color value<sup>p92</sup></u>, and if that does not return an error, the user agent is expected to treat the attribute as a <u>presentational hint<sup>p1370</sup></u> setting the element's <u>'border-top-color'</u>, <u>'border-right-color'</u>, <u>'border-bottom-color'</u>, and <u>'border-left-color'</u> properties to the resulting color.

The <u>table<sup>p474</sup></u> element's <u>border<sup>p1411</sup></u> attribute maps to the pixel length properties<sup>p1370</sup> 'border-top-width', 'border-right-width', 'borderbottom-width', 'border-left-width' on the element. If the attribute is present but parsing the attribute's value using the <u>rules for parsing</u> non-negative integers<sup>p75</sup> generates an error, a default value of 1px is expected to be used for that property instead.

Rules marked **"only if border is not equivalent to zero**" in the CSS block above is expected to only be applied if the <u>border<sup>p1411</sup></u> attribute mentioned in the selectors for the rule is not only present but, when parsed using the <u>rules for parsing non-negative</u> integers<sup>p75</sup>, is also found to have a value other than zero or to generate an error.

In quirks mode, a  $td^{p499}$  element or a  $th^{p491}$  element that has a nowrap<sup>p1411</sup> attribute but also has a width<sup>p1411</sup> attribute whose value, when parsed using the rules for parsing nonzero dimension values<sup>p78</sup>, is found to be a length (not an error or a number classified as a percentage), is expected to have a presentational hint<sup>p1370</sup> setting the element's <u>white-space</u> property to 'normal', overriding the rule in the CSS block above that sets it to 'nowrap'.

# 15.3.9 Margin collapsing quirks §P13

A node is **substantial** if it is a text node that is not <u>inter-element whitespace<sup>p145</sup></u>, or if it is an element node.

A node is **blank** if it is an element that contains no <u>substantial place</u> nodes.

The **elements with default margins** are the following elements: <u>blockquote<sup>p232</sup></u>, <u>dir<sup>p1406</sup></u>, <u>dl<sup>p241</sup></u>, <u>hl<sup>p213</sup></u>, <u>h2<sup>p213</sup></u>, <u>h3<sup>p213</sup></u>, <u>h4<sup>p213</sup></u>, <u>h5<sup>p213</sup></u>, <u>h5<sup>p213</sup></u>, <u>h6<sup>p213</sup></u>, <u>listing<sup>p1406</sup></u>, <u>menu<sup>p237</sup></u>, <u>ol<sup>p235</sup></u>, <u>p<sup>p226</sup></u>, <u>plaintext<sup>p1406</sup></u>, <u>pre<sup>p230</sup></u>, <u>ul<sup>p236</sup></u>, <u>xmp<sup>p1407</sup></u>

In quirks mode, any element with default margins<sup>p1383</sup> that is the <u>child</u> of a <u>body<sup>p202</sup></u>, <u>td<sup>p490</sup></u>, or <u>th<sup>p491</sup></u> element and has no <u>substantial<sup>p1383</sup></u> previous siblings is expected to have a user-agent level style sheet rule that sets its <u>'margin-block-start'</u> property to zero.

In quirks mode, any element with default margins<sup>p1383</sup> that is the child of a body<sup>p202</sup>,  $td^{p499}$ , or  $th^{p491}$  element, has no substantial<sup>p1383</sup> previous siblings, and is blank<sup>p1383</sup>, is expected to have a user-agent level style sheet rule that sets its 'margin-block-end' property to zero also.

In <u>quirks mode</u>, any <u>element with default margins<sup>p1383</sup></u> that is the <u>child</u> of a  $td^{p490}$  or  $th^{p491}$  element, has no <u>substantial p1383</u> following siblings, and is <u>blank p1383</u>, is expected to have a user-agent level style sheet rule that sets its <u>'margin-block-start'</u> property to zero.

In <u>quirks mode</u>, any  $p^{p226}$  element that is the <u>child</u> of a <u>td<sup>p490</sup></u> or <u>th<sup>p491</sup></u> element and has no <u>substantial<sup>p1383</sup></u> following siblings, is expected to have a user-agent level style sheet rule that sets its <u>'margin-block-end'</u> property to zero.

### 15.3.10 Form controls $S^{p13}$

```
CSS
    @namespace "http://www.w3.org/1999/xhtml";
    input, select, button, textarea {
      letter-spacing: initial;
      word-spacing: initial;
      line-height: initial;
      text-transform: initial;
      text-indent: initial;
      text-shadow: initial;
      appearance: auto;
    input:not([type=image i], [type=range i], [type=checkbox i], [type=radio i]) {
      overflow: clip !important;
      overflow-clip-margin: 0 !important;
    }
    input, select, textarea {
      text-align: initial;
    }
```

```
:autofill {
 field-sizing: fixed !important;
}
input:is([type=reset i], [type=button i], [type=submit i]), button {
 text-align: center;
}
input, button {
 display: inline-block;
}
input[type=hidden i], input[type=file i], input[type=image i] {
 appearance: none;
}
input:is([type=radio i], [type=checkbox i], [type=reset i], [type=button i],
[type=submit i], [type=color i], [type=search i]), select, button {
 box-sizing: border-box;
}
textarea { white-space: pre-wrap; }
```

In quirks mode, the following rules are also expected to apply:

```
Css @namespace "http://www.w3.org/1999/xhtml";
input:not([type=image i]), textarea { box-sizing: border-box; }
```

Each kind of form control is also described in the Widgets<sup>p1391</sup> section, which describes the look and feel of the control.

For <u>input<sup>p517</sup></u> elements where the <u>type<sup>p519</sup></u> attribute is not in the <u>Hidden<sup>p523</sup></u> state or the <u>Image Button<sup>p543</sup></u> state, and that are <u>being</u> rendered <sup>p1369</sup>, are expected to act as follows:

• The inner display type is always 'flow-root'.

# 15.3.11 The hr<sup>p228</sup> element §<sup>p13</sup>

```
Css @namespace "http://www.w3.org/1999/xhtml";
hr {
    color: gray;
    border-style: inset;
    border-width: 1px;
    margin-block: 0.5em;
    margin-inline: auto;
    overflow: hidden;
}
```

The following rules are also expected to apply, as presentational hints<sup>p1370</sup>:

```
Cess @namespace "http://www.w3.org/1999/xhtml";
hr[align=left i] { margin-left: 0; margin-right: auto; }
hr[align=right i] { margin-left: auto; margin-right: 0; }
hr[align=center i] { margin-left: auto; margin-right: auto; }
hr[color], hr[noshade] { border-style: solid; }
```

If an  $hr^{p228}$  element has either a <u>color<sup>p1410</sup></u> attribute or a <u>noshade<sup>p1410</sup></u> attribute, and furthermore also has a <u>size<sup>p1410</sup></u> attribute, and 1384

parsing that attribute's value using the <u>rules for parsing non-negative integers<sup>p75</sup></u> doesn't generate an error, then the user agent is expected to use the parsed value divided by two as a pixel length for <u>presentational hints<sup>p1370</sup></u> for the properties <u>'border-top-width'</u>, <u>'border-right-width'</u>, <u>'border-bottom-width'</u>, and <u>'border-left-width'</u> on the element.

Otherwise, if an  $hr^{p228}$  element has neither a <u>color</u><sup>p1410</sup> attribute nor a <u>noshade</u><sup>p1410</sup> attribute, but does have a <u>size</u><sup>p1410</sup> attribute, and parsing that attribute's value using the <u>rules for parsing non-negative integers</u><sup>p75</sup> doesn't generate an error, then: if the parsed value is one, then the user agent is expected to use the attribute as a <u>presentational hint</u><sup>p1370</sup> setting the element's <u>'border-bottom-width'</u> to 0; otherwise, if the parsed value is greater than one, then the user agent is expected to use the parsed value is a presentational hints of the parsed value minus two as a pixel length for <u>presentational hints</u><sup>p1370</sup> for the <u>'height'</u> property on the element.

The width<sup>p1410</sup> attribute on an hr<sup>p228</sup> element maps to the dimension property<sup>p1370</sup> 'width' on the element.

When an  $hr^{p228}$  element has a <u>color</u><sup>p1410</sup> attribute, its value is expected to be parsed using the <u>rules for parsing a legacy color value</u><sup>p92</sup>, and if that does not return an error, the user agent is expected to treat the attribute as a <u>presentational hint</u><sup>p1370</sup> setting the element's <u>'color'</u> property to the resulting color.

# 15.3.12 The <u>fieldset $p^{589}$ </u> and <u>legend</u> $p^{592}$ elements $S^{p^{13}}$

```
CSS
    @namespace "http://www.w3.org/1999/xhtml";
    fieldset {
      display: block;
      margin-inline: 2px;
      border: groove 2px ThreeDFace;
      padding-block: 0.35em 0.625em;
      padding-inline: 0.75em;
      min-inline-size: min-content;
    legend {
      padding-inline: 2px;
    legend[align=left i] {
      justify-self: left;
    }
    legend[align=center i] {
      justify-self: center;
    legend[align=right i] {
      justify-self: right;
```

The <u>fieldset</u><sup>p589</sup> element, when it generates a <u>CSS box</u>, is expected to act as follows:

- The element is expected to establish a new block formatting context.
- The 'display' property is expected to act as follows:
  - If the computed value of <u>'display'</u> is a value such that the <u>outer display type</u> is 'inline', then behave as 'inlineblock'.
  - Otherwise, behave as 'flow-root'.

#### Note

This does not change the computed value.

• If the element's box has a child box that matches the conditions in the list below, then the first such child box is the 'fieldset' element's **rendered legend**:

- The child is a <u>legend<sup>p592</sup></u> element.
   The child's used value of <u>'float'</u> is 'none'.
- The child's used value of 'position' is not 'absolute' or 'fixed'.
- If the element has a rendered legend <sup>p1385</sup>, then the border is expected to not be painted behind the rectangle defined as follows, using the writing mode of the fieldset:
  - 1. The block-start edge of the rectangle is the smaller of the block-start edge of the rendered legend<sup>p1385</sup>'s margin rectangle at its static position (ignoring transforms), and the block-start outer edge of the fieldset<sup>p589</sup>'s border.
  - 2. The block-end edge of the rectangle is the larger of the block-end edge of the rendered legend<sup>p1385</sup>'s margin rectangle at its static position (ignoring transforms), and the block-end outer edge of the fieldset<sup>p589</sup>'s border.
  - 3. The inline-start edge of the rectangle is the smaller of the inline-start edge of the rendered legend<sup>p1385</sup>'s border rectangle at its static position (ignoring transforms), and the inline-start outer edge of the <u>fieldset</u><sup>p589</sup>'s border.
  - 4. The inline-end edge of the rectangle is the larger of the inline-end edge of the rendered legend <sup>p1385</sup>'s border rectangle at its static position (ignoring transforms), and the inline-end outer edge of the fieldset<sup>p589</sup>'s border.
- The space allocated for the element's border on the block-start side is expected to be the element's <u>'border-block-start-width'</u> or the rendered legend<sup>p1385</sup>'s margin box size in the fieldset<sup>p589</sup>'s block-flow direction, whichever is greater.
- For the purpose of calculating the used 'block-size', if the computed 'block-size' is not 'auto', the space allocated for the rendered legend<sup>p1385</sup>'s margin box that spills out past the border, if any, is expected to be subtracted from the 'block-size'. If the content box's block-size would be negative, then let the content box's block-size be zero instead.
- If the element has a <u>rendered legend p1385</u>, then that element is expected to be the first child box.
- The anonymous fieldset content box<sup>p1386</sup> is expected to appear after the rendered legend<sup>p1385</sup> and is expected to contain the content (including the '::before' and '::after' pseudo-elements) of the fieldset pseudo-element except for the rendered legend<sup>p1385</sup>, if there is one.
- The used value of the <u>'padding-top'</u>, <u>'padding-right'</u>, <u>'padding-bottom'</u>, and <u>'padding-left'</u> properties are expected to be zero.
- For the purpose of calculating the min-content inline size, use the greater of the min-content inline size of the rendered legend<sup>p1385</sup> and the min-content inline size of the anonymous fieldset content box<sup>p1386</sup>.
- For the purpose of calculating the max-content inline size, use the greater of the max-content inline size of the rendered legend<sup>p1385</sup> and the max-content inline size of the anonymous fieldset content box<sup>p1386</sup>.

A <u>fieldset<sup>p589</sup></u> element's <u>rendered legend<sup>p1385</sup></u>, if any, is expected to act as follows:

- The element is expected to establish a new formatting context for its contents. The type of this formatting context is determined by its <u>'display'</u> value, as usual.
- The <u>'display'</u> property is expected to behave as if its computed value was blockified.



This does not change the computed value.

- If the computed value of 'inline-size' is 'auto', then the used value is the fit-content inline size.
- The element is expected to be positioned in the inline direction as is normal for blocks (e.g., taking into account margins and the 'justify-self' property).
- The element's box is expected to be constrained in the inline direction by the inline content size of the fieldset<sup>p589</sup> as if it had used its computed inline padding.

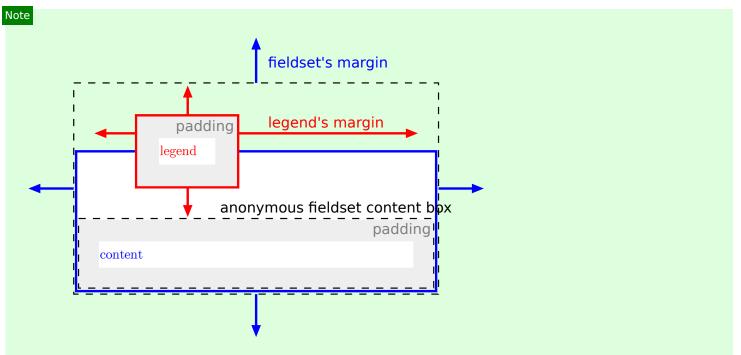
#### Example

For example, if the fieldset<sup>p589</sup> has a specified padding of 50px, then the rendered legend<sup>p1385</sup> will be positioned 50px in from the fieldset p<sup>589</sup>'s border. The padding will further apply to the anonymous fieldset content box p<sup>1386</sup> instead of the fieldset<sup>p589</sup> element itself.

• The element is expected to be positioned in the block-flow direction such that its border box is centered over the border on the block-start side of the <u>fieldset p589</u> element.

A <u>fieldset</u><sup>p589</sup> element's **anonymous fieldset content box** is expected to act as follows:

- The <u>'display'</u> property is expected to act as follows:
  - If the computed value of <u>'display'</u> on the <u>fieldset<sup>p589</sup></u> element is 'grid' or 'inline-grid', then set the used value to 'grid'.
  - If the computed value of <u>'display'</u> on the <u>fieldset<sup>p589</sup></u> element is 'flex' or 'inline-flex', then set the used value to 'flex'.
  - Otherwise, set the used value to 'flow-root'.
- The following properties are expected to inherit from the **fieldset**<sup>p589</sup> element:
  - <u>'align-content'</u>
  - <u>'align-items'</u>
  - 'border-radius'
  - <u>'column-count'</u>
     'column-fill'
  - <u>'column-fill'</u>
  - 'column-gap'
     'column-rule'
  - <u>column-rule</u>
     <u>'column-width'</u>
  - <u>'flex-direction'</u>
  - 'flex-wrap'
  - 'grid-auto-columns'
  - 'grid-auto-flow'
  - 'grid-auto-rows'
  - 'grid-column-gap'
  - 'grid-row-gap'
  - 'grid-template-areas'
  - 'grid-template-columns'
  - 'grid-template-rows'
  - 'justify-content'
  - 'justify-items'
  - 'overflow'
  - 'padding-bottom'
  - 'padding-left'
  - 'padding-right'
  - <u>'padding-top'</u>
     'text-overflow
  - <u>'text-overflow'</u>
     <u>'unicode-bidi'</u>
- The <u>'block-size'</u> property is expected to be set to '100%'.
- For the purpose of calculating percentage padding, act as if the padding was calculated for the fieldset<sup>p389</sup> element.



The legend is rendered over the top border, and the top border area reserves vertical space for the legend. The fieldset's top margin starts at the top margin edge of the legend. The legend's horizontal margins, or the 'justify-self' property, gives its horizontal position. The anonymous fieldset content box<sup>p1386</sup> appears below the legend.

# 15.4 Replaced elements §p13

#### Note

The following elements can be replaced elements: audio<sup>p407</sup>, canvas<sup>p671</sup>, embed<sup>p396</sup>, iframe<sup>p387</sup>, img<sup>p343</sup>, input<sup>p517</sup>, object<sup>p398</sup>, and video<sup>p403</sup>.

# 15.4.1 Embedded content § p13

The embed<sup>p396</sup>, iframe<sup>p387</sup>, and video<sup>p403</sup> elements are expected to be treated as replaced elements.

A <u>canvas<sup>p671</sup></u> element that <u>represents<sup>p139</sup></u> <u>embedded content<sup>p148</sup></u> is expected to be treated as a <u>replaced element</u>; the contents of such elements are the element's bitmap, if any, or else a <u>transparent black</u> bitmap with the same <u>natural dimensions</u> as the element. Other <u>canvas<sup>p671</sup></u> elements are expected to be treated as ordinary elements in the rendering model.

An <u>object<sup>p398</sup></u> element that <u>represents<sup>p139</sup></u> an image, plugin, or its <u>content navigable<sup>p981</sup></u> is expected to be treated as a <u>replaced</u> element. Other <u>object<sup>p398</sup></u> elements are expected to be treated as ordinary elements in the rendering model.

The <u>audio<sup>p407</sup></u> element, when it is <u>exposing a user interface<sup>p460</sup></u>, is expected to be treated as a <u>replaced element</u> about one line high, as wide as is necessary to expose the user agent's user interface features. When an <u>audio<sup>p407</sup></u> element is not <u>exposing a user</u> interface<sup>p460</sup>, the user agent is expected to force its <u>'display'</u> property to compute to 'none', irrespective of CSS rules.

Whether a <u>video<sup>p403</sup></u> element is <u>exposing a user interface<sup>p460</sup></u> is not expected to affect the size of the rendering; controls are expected to be overlaid above the page content without causing any layout changes, and are expected to disappear when the user does not need them.

When a <u>video</u><sup>p403</sup> element represents a poster frame or frame of video, the poster frame or frame of video is expected to be rendered at the largest size that maintains the aspect ratio of that poster frame or frame of video without being taller or wider than the <u>video</u><sup>p403</sup> element itself, and is expected to be centered in the <u>video</u><sup>p403</sup> element.

Any subtitles or captions are expected to be overlaid directly on top of their <u>video<sup>p403</sup></u> element, as defined by the relevant rendering rules; for WebVTT, those are the <u>rules for updating the display of WebVTT text tracks</u>. [WEBVTT]<sup>p1464</sup></u></sup>

When the user agent starts exposing a user interface  $^{p460}$  for a video  $^{p403}$  element, the user agent should run the <u>rules for updating the</u> text track rendering  $^{p447}$  of each of the text tracks  $^{p446}$  in the video  $^{p403}$  element's list of text tracks  $^{p446}$  that are showing  $^{p447}$  and whose text track kind  $^{p446}$  is one of <u>subtitles</u> or <u>captions</u>  $^{p446}$  (e.g., for text tracks  $^{p446}$  based on WebVTT, the <u>rules for updating the display</u> of WebVTT text tracks). [WEBVTT]  $^{p1464}$ 

### Note

Resizing video<sup>p403</sup> and canvas<sup>p671</sup> elements does not interrupt video playback or clear the canvas.

The following CSS rules are expected to apply:

```
ccss @namespace "http://www.w3.org/1999/xhtml";
iframe { border: 2px inset; }
video { object-fit: contain; }
```

# 15.4.2 Images §<sup>p13</sup>

User agents are expected to render  $img^{p343}$  elements and  $input^{p517}$  elements whose  $type^{p519}$  attributes are in the Image Button p543 state, according to the first applicable rules from the following list:

#### ↔ If the element represents<sup>p139</sup> an image

The user agent is expected to treat the element as a <u>replaced element</u> and render the image according to the rules for doing so defined in CSS.

### → If the element does not represent<sup>p139</sup> an image and either:

- the user agent has reason to believe that the image will become <u>available<sup>p360</sup></u> and be rendered in due course, or
- the element has no alt attribute, or
- the <u>Document<sup>p128</sup></u> is in <u>quirks mode</u>, and the element already has <u>natural dimensions</u> (e.g., from the <u>dimension</u> <u>attributes<sup>p474</sup></u> or CSS rules)

The user agent is expected to treat the element as a <u>replaced element</u> whose content is the text that the element represents, if any, optionally alongside an icon indicating that the image is being obtained (if applicable). For <u>input<sup>p517</sup></u> elements, the element is expected to appear button-like to indicate that the element is a <u>button<sup>p510</sup></u>.

#### ightarrow If the element is an $img^{p343}$ element that represents<sup>p139</sup> some text and the user agent does not expect this to change

The user agent is expected to treat the element as a non-replaced phrasing element whose content is the text, optionally with an icon indicating that an image is missing, so that the user can request the image be displayed or investigate why it is not rendering. In non-graphical contexts, such an icon should be omitted.

### $\rightarrow$ If the element is an <u>img<sup>p343</sup></u> element that <u>represents<sup>p139</sup></u> nothing and the user agent does not expect this to change

The user agent is expected to treat the element as a <u>replaced element</u> whose <u>natural dimensions</u> are 0. (In the absence of further styles, this will cause the element to essentially not be rendered.)

→ If the element is an input<sup>p517</sup> element that does not represent<sup>p139</sup> an image and the user agent does not expect this to change

The user agent is expected to treat the element as a <u>replaced element</u> consisting of a button whose content is the element's alternative text. The <u>natural dimensions</u> of the button are expected to be about one line in height and whatever width is necessary to render the text on one line.

The icons mentioned above are expected to be relatively small so as not to disrupt most text but be easily clickable. In a visual environment, for instance, icons could be 16 pixels by 16 pixels square, or 1em by 1em if the images are scalable. In an audio environment, the icon could be a short bleep. The icons are intended to indicate to the user that they can be used to get to whatever options the UA provides for images, and, where appropriate, are expected to provide access to the context menu that would have come up if the user interacted with the actual image.

All animated images with the same absolute URL and the same image data are expected to be rendered synchronized to the same timeline as a group, with the timeline starting at the time of the least recent addition to the group.

#### Note

In other words, when a second image with the same <u>absolute URL</u> and animated image data is inserted into a document, it jumps to the point in the animation cycle that is currently being displayed by the first image.

When a user agent is to **restart the animation** for an  $\underline{img}^{p343}$  element showing an animated image, all animated images with the same <u>absolute URL</u> and the same image data in that  $\underline{img}^{p343}$  element's <u>node document</u> are expected to restart their animation from the beginning.

The following CSS rules are expected to apply:

```
css @namespace "http://www.w3.org/1999/xhtml";
img:is([sizes="auto" i], [sizes^="auto," i]) {
    contain: size !important;
    contain-intrinsic-size: 300px 150px;
}
```

The following CSS rules are expected to apply when the <u>Document<sup>p128</sup></u> is in <u>quirks mode</u>:

```
@namespace "http://www.w3.org/1999/xhtml";
img[align=left i] { margin-right: 3px; }
img[align=right i] { margin-left: 3px; }
```

# 15.4.3 Attributes for embedded content and images $S^{p13}$

The following CSS rules are expected to apply as presentational hints<sup>p1370</sup>:

```
( css
    @namespace "http://www.w3.org/1999/xhtml";
    iframe[frameborder='0'], iframe[frameborder=no i] { border: none; }
     embed[align=left i], iframe[align=left i], img[align=left i],
     input[type=image i][align=left i], object[align=left i] {
      float: left;
    }
    embed[align=right i], iframe[align=right i], img[align=right i],
    input[type=image i][align=right i], object[align=right i] {
      float: right;
     embed[align=top i], iframe[align=top i], img[align=top i],
     input[type=image i][align=top i], object[align=top i] {
      vertical-align: top;
    }
     embed[align=baseline i], iframe[align=baseline i], img[align=baseline i],
    input[type=image i][align=baseline i], object[align=baseline i] {
      vertical-align: baseline;
     embed[align=texttop i], iframe[align=texttop i], img[align=texttop i],
    input[type=image i][align=texttop i], object[align=texttop i] {
      vertical-align: text-top;
    }
     embed[align=absmiddle i], iframe[align=absmiddle i], img[align=absmiddle i],
     input[type=image i][align=absmiddle i], object[align=absmiddle i],
    embed[align=abscenter i], iframe[align=abscenter i], img[align=abscenter i],
    input[type=image i][align=abscenter i], object[align=abscenter i] {
      vertical-align: middle;
    }
    embed[align=bottom i], iframe[align=bottom i], img[align=bottom i],
     input[type=image i][align=bottom i], object[align=bottom i] {
      vertical-align: bottom;
```

When an <u>embed<sup>p396</sup></u>, <u>iframe<sup>p387</sup></u>, <u>img<sup>p343</sup></u>, or <u>object<sup>p398</sup></u> element, or an <u>input<sup>p517</sup></u> element whose <u>type<sup>p519</sup></u> attribute is in the <u>Image</u> <u>Button<sup>p543</sup></u> state, has an align attribute whose value is an <u>ASCII case-insensitive</u> match for the string "center" or the string "middle", the user agent is expected to act as if the element's <u>vertical-align</u> property was set to a value that aligns the vertical middle of the element with the parent element's baseline.

The hspace attribute of  $\underline{embed^{p396}}$ ,  $\underline{img^{p343}}$ , or  $\underline{object^{p398}}$  elements, and  $\underline{input^{p517}}$  elements with a  $\underline{type^{p519}}$  attribute in the <u>Image</u> <u>Button p543</u> state, <u>maps to the dimension properties p1370</u> 'margin-left' and 'margin-right' on the element.

The vspace attribute of  $\underline{embed}^{p396}$ ,  $\underline{img}^{p343}$ , or  $\underline{object}^{p398}$  elements, and  $\underline{input}^{p517}$  elements with a  $\underline{type}^{p519}$  attribute in the Image Button  $\underline{p543}$  state, maps to the dimension properties  $\underline{p1370}$  'margin-top' and 'margin-bottom' on the element.

When an img<sup>p343</sup> element, object<sup>p398</sup> element, or input<sup>p517</sup> element with a type<sup>p519</sup> attribute in the Image Button<sup>p543</sup> state has a border attribute whose value, when parsed using the rules for parsing non-negative integers<sup>p75</sup>, is found to be a number greater than zero, the user agent is expected to use the parsed value for eight presentational hints<sup>p1370</sup>: four setting the parsed value as a pixel length for the element's 'border-top-width', 'border-right-width', 'border-bottom-width', and 'border-left-width' properties, and four setting the element's 'border-top-style', 'border-right-style', 'border-bottom-style', and 'border-left-style' properties to the value 'solid'.

The width<sup>p474</sup> and height<sup>p474</sup> attributes on an img<sup>p343</sup> element's dimension attribute source<sup>p344</sup> map to the dimension properties<sup>p1370</sup>

<u>'width'</u> and <u>'height'</u> on the  $\underline{img}^{p343}$  element respectively. They similarly <u>map to the aspect-ratio property (using dimension rules)</u><sup>p1370</sup> of the  $\underline{img}^{p343}$  element.

The width<sup>p474</sup> and height<sup>p474</sup> attributes on embed<sup>p396</sup>, iframe<sup>p387</sup>, object<sup>p398</sup>, and video<sup>p403</sup> elements, and input<sup>p517</sup> elements with a type<sup>p519</sup> attribute in the Image Button<sup>p543</sup> state and that either represents an image or that the user expects will eventually represent an image, map to the dimension properties<sup>p1370</sup> width' and 'height' on the element respectively.

The width<sup>p474</sup> and height<sup>p474</sup> attributes map to the aspect-ratio property (using dimension rules)<sup>p1370</sup> on  $img^{p343}$  and  $video^{p403}$  elements, and  $input^{p517}$  elements with a type<sup>p519</sup> attribute in the Image Button<sup>p543</sup> state.

The width  $p^{672}$  and height  $p^{672}$  attributes map to the aspect-ratio property  $p^{1370}$  on canvas  $p^{671}$  elements.

# 15.4.4 Image maps $S^{p13}$

Shapes on an image map<sup>p470</sup> are expected to act, for the purpose of the CSS cascade, as elements independent of the original area<sup>p468</sup> element that happen to match the same style rules but inherit from the  $img^{p343}$  or  $object^{p398}$  element.

For the purposes of the rendering, only the 'cursor' property is expected to have any effect on the shape.

### Example

Thus, for example, if an <u>area<sup>p468</sup></u> element has a <u>style<sup>p161</sup></u> attribute that sets the <u>'cursor'</u> property to 'help', then when the user designates that shape, the cursor would change to a Help cursor.

#### Example

Similarly, if an area<sup>p468</sup> element had a CSS rule that set its <u>'cursor'</u> property to 'inherit' (or if no rule setting the <u>'cursor'</u> property matched the element at all), the shape's cursor would be inherited from the <u>img<sup>p343</sup></u> or <u>object<sup>p398</sup></u> element of the <u>image map<sup>p470</sup></u>, not from the parent of the <u>area<sup>p468</sup></u> element.

# 15.5 Widgets §<sup>p13</sup>

### 15.5.1 Native appearance §p13

The CSS Basic User Interface specification calls elements that can have a <u>native appearance widgets</u>, and defines whether to use that <u>native appearance</u> depending on the <u>'appearance'</u> property. That logic, in turn, depends on whether on whether each the element is classified as a <u>devolvable widget</u> or <u>non-devolvable widget</u>. This section defines which elements match these concepts for HTML, what their <u>native appearance</u> is, and any particularity of their <u>devolved</u> state or <u>primitive appearance</u>. [CSSU]<sup>p1457</sup>

The following elements can have a native appearance for the purpose of the CSS 'appearance' property.

- button<sup>p561</sup>
- input<sup>p517</sup>
- meter<sup>p584</sup>
- progress<sup>p582</sup>
- select<sup>p564</sup>
- textarea<sup>p575</sup>

## 15.5.2 Writing mode §p13

Several widgets have their rendering controlled by the <u>'writing-mode'</u> CSS property. For the purposes of those widgets, we have the following definitions.

A horizontal writing mode is when resolving the 'writing-mode' property of the control results in a computed value of 'horizontal-tb'.

A **vertical writing mode** is when resolving the <u>writing-mode</u> property of the control results in a computed value of either 'vertical-rl', 'vertical-lr', 'sideways-rl' or 'sideways-lr'.

# 15.5.3 Button layout §p13

When an element uses button layout<sup>p1392</sup>, it is a devolvable widget, and it's native appearance is that of a button.

Button layout is as follows:

- If the element is a <u>button<sup>p561</sup></u> element, then the <u>'display'</u> property is expected to act as follows:
  - If the computed value of <u>'display'</u> is 'inline-grid', 'grid', 'inline-flex', 'flex', 'none', or 'contents', then behave as the computed value.
  - Otherwise, if the computed value of <u>'display'</u> is a value such that the <u>outer display type</u> is 'inline', then behave as 'inline-block'.
  - Otherwise, behave as 'flow-root'.
- The element is expected to establish a new <u>formatting context</u> for its contents. The type of this formatting context is determined by its <u>'display'</u> value, as usual.
- If the element is <u>absolutely-positioned</u>, then for the purpose of the <u>CSS visual formatting model</u>, act as if the element is a replaced element. [<u>CSS</u>]<sup>p1456</sup>
- If the computed value of 'inline-size' is 'auto', then the used value is the fit-content inline size.
- · For the purpose of the 'normal' keyword of the 'align-self' property, act as if the element is a replaced element.
- If the element is an <u>input<sup>p517</sup></u> element, or if it is a <u>button<sup>p561</sup></u> element and its computed value for <u>'display'</u> is not 'inline-grid', 'grid', 'inline-flex', or 'flex', then the element's box has a child **anonymous button content box** with the following behaviors:
  - The box is a block-level block container that establishes a new block formatting context (i.e., 'display' is 'flow-root').
  - If the box does not overflow in the horizontal axis, then it is centered horizontally.
  - If the box does not overflow in the vertical axis, then it is centered vertically.

Otherwise, there is no anonymous button content box<sup>p1392</sup>.

Need to define the expected primitive appearance.

# 15.5.4 The button<sup>p561</sup> element §<sup>p13</sup>

The <u>button<sup>p561</sup></u> element, when it generates a <u>CSS box</u>, is expected to depict a button and to use <u>button layout<sup>p1392</sup></u> whose <u>anonymous</u> <u>button content box<sup>p1392</sup></u>'s contents (if there is an <u>anonymous button content box<sup>p1392</sup></u>) are the child boxes the element's box would otherwise have.

# 15.5.5 The details<sup>p632</sup> and summary<sup>p639</sup> elements §<sup>p13</sup>

```
CSS @namespace "http://www.w3.org/1999/xhtml";
details > summary:first-of-type {
    display: list-item;
    counter-increment: list-item 0;
    list-style: disclosure-closed inside;
  }
  details[open] > summary:first-of-type {
    list-style-type: disclosure-open;
  }
```

The details<sup>p632</sup> element is expected to render as a block box. The element is also expected to have an internal shadow tree with two slots. The first slot is expected to take the details<sup>p632</sup> element's first summary<sup>p639</sup> element child, if any. The second slot is expected to take the details<sup>p632</sup> element's first summary<sup>p639</sup> element child, if any. The second slot is expected to take the details<sup>p632</sup> element's first summary<sup>p639</sup> element child, if any. The second slot is expected to take the details<sup>p632</sup> element's first summary<sup>p639</sup> element child, if any.

take the details<sup>p632</sup> element's remaining descendants, if any.

The <u>details<sup>p632</sup></u> element's first <u>summary<sup>p639</sup></u> element child, if any, is expected to allow the user to request the details be shown or hidden.

The <u>details<sup>p632</sup></u> element's second <u>slot</u> is expected to have its <u>style<sup>p161</sup></u> attribute set to "display: block; content-visibility: hidden;" when the <u>details<sup>p632</sup></u> element does not have an <u>open<sup>p633</sup></u> attribute. When it does have the <u>open<sup>p633</sup></u> attribute, the <u>style<sup>p161</sup></u> attribute is expected to be removed from the second <u>slot</u>.

### Note

Because the slots are hidden inside a shadow tree, this style<sup>p161</sup> attribute is not directly visible to author code. Its impacts, however, are visible. Notably, the choice of content-visibility: hidden instead of, e.g., display: none, impacts the results of various APIs that query layout information.

# 15.5.6 The input<sup>p517</sup> element as a text entry widget §<sup>p13</sup>

An <u>input<sup>p517</sup></u> element whose <u>type<sup>p519</sup></u> attribute is in the <u>Text<sup>p524</sup></u>, <u>Telephone<sup>p524</sup></u>, <u>URL<sup>p525</sup></u>, or <u>Email<sup>p526</sup></u> state, is a <u>devolvable widget</u>. Its expected <u>native appearance</u> is to render as an <u>'inline-block'</u> box depicting a one-line text control.

An <u>input<sup>p517</sup></u> element whose <u>type<sup>p519</sup></u> attribute is in the <u>Search<sup>p524</sup></u> state is a <u>devolvable widget</u>. Its expected <u>native appearance</u> is to render as an <u>'inline-block'</u> box depicting a one-line text control. If the <u>computed value</u> of the element's <u>'appearance'</u> property is not <u>'textfield'</u>, it may have a distinct style indicating that it is a search field.

An <u>input<sup>p517</sup></u> element whose <u>type<sup>p519</sup></u> attribute is in the <u>Password<sup>p528</sup></u> state is a <u>devolvable widget</u>. Its expected <u>native appearance</u> is to render as an <u>'inline-block'</u> box depicting a one-line text control that obscures data entry.

For <u>input<sup>p517</sup></u> elements whose <u>type<sup>p519</sup></u> attribute is in one of the above states, the <u>used value</u> of the <u>'line-height'</u> property must be a length value that is no smaller than what the <u>used value</u> would be for 'line-height: normal'.

#### Note

The used value will not be the actual keyword 'normal'. Also, this rule does not affect the computed value.

If these text controls provide a text selection, then, when the user changes the current selection, the user agent is expected to queue an element  $task^{p1107}$  on the user interaction task source<sup>p1115</sup> given the input<sup>p517</sup> element to fire an event named select<sup>p1452</sup> at the element, with the <u>bubbles</u> attribute initialized to true.

An <u>input<sup>p517</sup></u> element whose <u>type<sup>p519</sup></u> attribute is in one of the above states is an <u>element with default preferred size</u>, and user agents are expected to apply the <u>'field-sizing'</u> CSS property to the element. User agents are expected to determine the <u>inline size</u> of its <u>intrinsic size</u> by the following steps:

- If the <u>'field-sizing'</u> property on the element has a <u>computed value</u> of <u>'content'</u>, the <u>inline size</u> is determined by the text which the element shows. The text is either a <u>value<sup>p593</sup></u> or a short hint specified by the <u>placeholder<sup>p555</sup></u> attribute. User agents may take the text caret size into account in the <u>inline size</u>.
- If the element has a <u>size<sup>p547</sup></u> attribute, and parsing that attribute's value using the <u>rules for parsing non-negative integers<sup>p75</sup></u> doesn't generate an error, return the value obtained from applying the <u>converting a character width to pixels<sup>p1393</sup></u> algorithm to the value of the attribute.
- Otherwise, return the value obtained from applying the <u>converting a character width to pixels <sup>p1393</sup></u> algorithm to the number 20.

The **converting a character width to pixels** algorithm returns  $(size-1) \times avg + max$ , where *size* is the character width to convert, *avg* is the average character width of the primary font for the element for which the algorithm is being run, in pixels, and *max* is the maximum character width of that same font, also in pixels. (The element's <u>'letter-spacing'</u> property does not affect the result.)

These text controls are expected to be scroll containers and support scrolling in the inline axis, but not the block axis.

Need to detail the expected native appearance and primitive appearance.

# 15.5.7 The input<sup>p517</sup> element as domain-specific widgets §<sup>p13</sup>

An <u>input<sup>p517</sup></u> element whose <u>type<sup>p519</sup></u> attribute is in the <u>Date<sup>p528</sup></u> state is a <u>devolvable widget</u> expected to render as an <u>'inline-block'</u> box depicting a date control.

An  $input^{p517}$  element whose  $type^{p519}$  attribute is in the Month<sup>p529</sup> state is a <u>devolvable widget</u> expected to render as an <u>'inline-block'</u> box depicting a month control.

An <u>input<sup>p517</sup></u> element whose <u>type<sup>p519</sup></u> attribute is in the <u>Week<sup>p530</sup></u> state is a <u>devolvable widget</u> expected to render as an <u>'inline-block'</u> box depicting a week control.

An <u>input<sup>p517</sup></u> element whose <u>type<sup>p519</sup></u> attribute is in the <u>Time<sup>p531</sup></u> state is a <u>devolvable widget</u> expected to render as an <u>'inline-block'</u> box depicting a time control.

An <u>input<sup>p517</sup></u> element whose <u>type<sup>p519</sup></u> attribute is in the <u>Local Date and Time<sup>p532</sup></u> state is a <u>devolvable widget</u> expected to render as an <u>'inline-block'</u> box depicting a local date and time control.

An  $input^{p517}$  element whose  $type^{p519}$  attribute is in the Number  $p^{533}$  state is a <u>devolvable widget</u> expected to render as an <u>'inline-block'</u> box depicting a number control.

An <u>input<sup>p517</sup></u> element whose <u>type<sup>p519</sup></u> attribute is in the <u>Number<sup>p533</sup></u> state is an <u>element with default preferred size</u>, and user agents are expected to apply the <u>'field-sizing'</u> CSS property to the element. The <u>block size</u> of the <u>intrinsic size</u> is about one line high. If the <u>'field-sizing'</u> property on the element has a <u>computed value</u> of <u>'content'</u>, the <u>inline size</u> of the <u>intrinsic size</u> is expected to be about as wide as necessary to show the current <u>value<sup>p593</sup></u>. Otherwise, the <u>inline size</u> of the <u>intrinsic size</u> is expected to be about as wide as necessary to show the videst possible value.

An <u>input<sup>p517</sup></u> element whose <u>type<sup>p519</sup></u> attribute is in the <u>Date<sup>p528</sup></u>, <u>Month<sup>p529</sup></u>, <u>Week<sup>p530</sup></u>, <u>Time<sup>p531</sup></u>, or <u>Local Date and Time<sup>p532</sup></u> state, is expected to be about one line high, and about as wide as necessary to show the widest possible value.

Need to detail the expected native appearance and primitive appearance.

# 15.5.8 The input<sup>p517</sup> element as a range control §<sup>p13</sup>

An  $input^{p517}$  element whose  $type^{p519}$  attribute is in the Range<sup>p535</sup> state is a non-devolvable widget. Its expected native appearance is to render as an <u>'inline-block'</u> box depicting a slider control.

When this control has a <u>horizontal writing mode<sup>p1391</sup></u>, the control is expected to be a horizontal slider. Its lowest value is on the right ifthe <u>'direction'</u> property has a <u>computed value</u> of 'rtl', and on the left otherwise. When this control has a <u>vertical writing mode<sup><math>p1391</sup></u>, it is expected to be a vertical slider. Its lowest value is on the bottom if the <u>'direction'</u> property has a <u>computed value</u> of 'rtl', and on the top otherwise.</u></sup></u></sup>

Predefined suggested values (provided by the <u>list<sup>p553</sup></u> attribute) are expected to be shown as tick marks on the slider, which the slider can snap to.

Need to detail the expected primitive appearance.

# 15.5.9 The input<sup>p517</sup> element as a color well §<sup>p13</sup>

An <u>input<sup>p517</sup></u> element whose <u>type<sup>p519</sup></u> attribute is in the <u>Color<sup>p537</sup></u> state is expected to depict a color well, which, when activated, provides the user with a color picker (e.g. a color wheel or color palette) from which the color can be changed. The element, when it generates a <u>CSS box</u>, is expected to use <u>button layout<sup>p1392</sup></u>, that has no child boxes of the <u>anonymous button content box<sup>p1392</sup></u>. The <u>anonymous button content box<sup>p1392</sup></u> is expected to have a <u>presentational hint<sup>p1370</sup></u> setting the <u>'background-color'</u> property to the element's <u>value<sup>p593</sup></u>.

Predefined suggested values (provided by the <u>list<sup>p553</sup></u> attribute) are expected to be shown in the color picker interface, not on the color well itself.

# 15.5.10 The input<sup>p517</sup> element as a checkbox and radio button widgets §<sup>p13</sup>

An <u>input<sup>p517</sup></u> element whose <u>type<sup>p519</sup></u> attribute is in the <u>Checkbox<sup>p538</sup></u> state is a <u>non-devolvable widget</u> expected to render as an <u>'inline-block'</u> box containing a single checkbox control, with no label.

Need to detail the expected native appearance and primitive appearance.

An <u>input<sup>p517</sup></u> element whose <u>type<sup>p519</sup></u> attribute is in the <u>Radio Button<sup>p539</sup></u> state is a <u>non-devolvable widget</u> expected to render as an <u>'inline-block'</u> box containing a single radio button control, with no label.

Need to detail the expected native appearance and primitive appearance.

# 15.5.11 The input<sup>p517</sup> element as a file upload control §<sup>p13</sup>

An <u>input<sup>p517</sup></u> element whose <u>type<sup>p519</sup></u> attribute is in the <u>File\_Upload<sup>p540</sup></u> state, when it generates a <u>CSS box</u>, is expected to render as an <u>'inline-block'</u> box containing a span of text giving the filename(s) of the <u>selected files<sup>p540</sup></u>, if any, followed by a button that, when activated, provides the user with a file picker from which the selection can be changed. The button is expected to use <u>button</u> layout<sup>p1392</sup> and match the <u>'::file-selector-button'</u> pseudo-element. The contents of its <u>anonymous button content box<sup>p1392</sup></u> are expected to be implementation-defined (and possibly locale-specific) text, for example "Choose file".

User agents may handle an <u>input<sup>p517</sup></u> element whose <u>type<sup>p519</sup></u> attribute is in the <u>File Upload<sup>p540</sup></u> state as an <u>element with default</u> <u>preferred size</u>, and user agents may apply the <u>'field-sizing'</u> CSS property to the element. If the <u>'field-sizing'</u> property on the element has a <u>computed value</u> of <u>'content'</u>, the <u>intrinsic size</u> of the element is expected to depend on its content such as the <u>'::file-selector-button'</u> pseudo-element and chosen file names.

# 15.5.12 The input<sup>p517</sup> element as a button §<sup>p13</sup>

An <u>input<sup>p517</sup></u> element whose <u>type<sup>p519</sup></u> attribute is in the <u>Submit Button<sup>p542</sup></u>, <u>Reset Button<sup>p545</sup></u>, or <u>Button<sup>p545</sup></u> state, when it generates a <u>CSS box</u>, is expected to depict a button and use <u>button layout<sup>p1392</sup></u> and the contents of the <u>anonymous button content box<sup>p1392</sup></u> are expected to be the text of the element's <u>value<sup>p521</sup></u> attribute, if any, or text derived from the element's <u>type<sup>p519</sup></u> attribute in an <u>implementation-defined</u> (and probably locale-specific) fashion, if not.

# 15.5.13 The marquee plane element $S^{plane}$

```
CSS @namespace "http://www.w3.org/1999/xhtml";
marquee {
    display: inline-block;
    text-align: initial;
    overflow: hidden !important;
}
```

The marquee<sup>p1411</sup> element, while turned on<sup>p1412</sup>, is expected to render in an animated fashion according to its attributes as follows:

## If the element's <u>behavior<sup>p1412</sup></u> attribute is in the <u>scroll<sup>p1412</sup></u> state

Slide the contents of the element in the direction described by the <u>direction<sup>p1412</sup></u> attribute as defined below, such that it begins off the start side of the <u>marquee<sup>p1411</sup></u>, and ends flush with the inner end side.

#### Example

For example, if the direction<sup>p1412</sup> attribute is left<sup>p1412</sup> (the default), then the contents would start such that their left edge are off the side of the right edge of the marquee<sup>p1411</sup>'s content area, and the contents would then slide up to the point where the left edge of the contents are flush with the left inner edge of the marquee<sup>p1411</sup>'s content area.

Once the animation has ended, the user agent is expected to increment the marquee current loop index plus. If the element is still turned on p1412 after this, then the user agent is expected to restart the animation.

# If the element's <u>behavior<sup>p1412</sup></u> attribute is in the <u>slide<sup>p1412</sup></u> state

Slide the contents of the element in the direction described by the direction<sup>p1412</sup> attribute as defined below, such that it begins off the start side of the marquee  $p^{1411}$ , and ends off the end side of the marquee  $p^{1411}$ .

#### Example

For example, if the direction<sup>p1412</sup> attribute is left<sup>p1412</sup> (the default), then the contents would start such that their left edge are off the side of the right edge of the marquee<sup>p1411</sup>'s content area, and the contents would then slide up to the point where the *right* edge of the contents are flush with the left inner edge of the <u>marquee<sup>p1411</sup></u>'s <u>content area</u>.

Once the animation has ended, the user agent is expected to increment the marguee current loop index pi413. If the element is still turned on p1412 after this, then the user agent is expected to restart the animation.

### If the element's <u>behavior<sup>p1412</sup></u> attribute is in the <u>alternate<sup>p1412</sup></u> state

When the marquee current loop index<sup>p1413</sup> is even (or zero), slide the contents of the element in the direction described by the direction p1412 attribute as defined below, such that it begins flush with the start side of the marquee p1411, and ends flush with the end side of the marquee<sup>p1411</sup>.

When the marquee current loop index<sup>p1413</sup> is odd, slide the contents of the element in the opposite direction than that described by the direction<sup>p1412</sup> attribute as defined below, such that it begins flush with the end side of the marguee<sup>p1411</sup>, and ends flush with the start side of the marquee<sup>p1411</sup>.

#### Example

For example, if the direction<sup>p1412</sup> attribute is left<sup>p1412</sup> (the default), then the contents would with their right edge flush with the right inner edge of the marquee p1411's content area, and the contents would then slide up to the point where the left edge of the contents are flush with the left inner edge of the marquee<sup>p1411</sup>'s content area.

Once the animation has ended, the user agent is expected to increment the marguee current loop index p1413. If the element is still turned on  $p^{1412}$  after this, then the user agent is expected to continue the animation.

direction <sup>p1412</sup> attribute state	Direction of animation	Start edge	End edge	Opposite direction
left <sup>p1412</sup>	← Right to left	Right	Left	→ Left to Right
right <sup>p1412</sup>	$\rightarrow$ Left to Right	Left	Right	← Right to left
up <sup>p1412</sup>	↑ Up (Bottom to Top)	Bottom	Тор	↓ Down (Top to Bottom)
down <sup>p1412</sup>	↓ Down (Top to Bottom)	Тор	Bottom	↑ Up (Bottom to Top)

The direction <sup>p1412</sup>	attribute has the	meanings describe	d in the following table:

In any case, the animation should proceed such that there is a delay given by the marguee scroll interval<sup>p1412</sup> between each frame, and such that the content moves at most the distance given by the marquee scroll distance<sup>p1412</sup> with each frame.

When a marquee<sup>p1411</sup> element has a bgcolor attribute set, the value is expected to be parsed using the rules for parsing a legacy color value<sup>p92</sup>, and if that does not return an error, the user agent is expected to treat the attribute as a presentational hint<sup>p1370</sup> setting the element's 'background-color' property to the resulting color.

The width and height attributes on a marguee<sup>p1411</sup> element map to the dimension properties<sup>p1370</sup> 'width' and 'height' on the element respectively.

The natural height of a marquee<sup>p1411</sup> element with its direction<sup>p1412</sup> attribute in the up<sup>p1412</sup> or down<sup>p1412</sup> states is 200 CSS pixels.

The vspace attribute of a marguee<sup>p1411</sup> element maps to the dimension properties<sup>p1370</sup> 'margin-top' and 'margin-bottom' on the element. The hspace attribute of a marquee<sup>p1411</sup> element maps to the dimension properties<sup>p1370</sup> 'margin-left' and 'margin-right' on the element.

# 15.5.14 The meter<sup>p584</sup> element §<sup>p13</sup>

```
css @namespace "http://www.w3.org/1999/xhtml";
meter { appearance: auto; }
```

The meter<sup>p584</sup> element is a <u>devolvable widget</u>. Its expected <u>native appearance</u> is to render as an <u>'inline-block'</u> box with a <u>'block-size'</u> of '1em' and a <u>'inline-size'</u> of '5em', a <u>'vertical-align'</u> of '-0.2em', and with its contents depicting a gauge.

When this element has a <u>horizontal writing mode<sup>p1391</sup></u>, the depiction is expected to be of a horizontal gauge. Its minimum value is on the right if the <u>'direction'</u> property has a <u>computed value</u> of 'rtl', and on the left otherwise. When this element has a <u>vertical writing</u> mode<sup>p1391</sup>, it is expected to depict a vertical gauge. Its minimum value is on the bottom if the <u>'direction'</u> property has a <u>computed</u> value of 'rtl', and on the bottom if the <u>'direction'</u> property has a <u>computed</u> value of 'rtl', and on the top otherwise.

User agents are expected to use a presentation consistent with platform conventions for gauges, if any.

#### Note

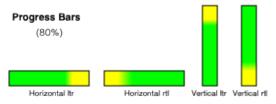
Requirements for what must be depicted in the gauge are included in the definition of the meter<sup>p584</sup> element.

Need to detail the expected primitive appearance.

## 15.5.15 The progress p582 element Sp13

CSS	<pre>@namespace "http://www.w3.org/1999/xhtml";</pre>	
	<pre>progress { appearance: auto; }</pre>	,

The progress<sup>p582</sup> element is a <u>devolvable widget</u>. Its expected <u>native appearance</u> is to render as an <u>'inline-block'</u> box with a <u>'block-size'</u> of '1em' and a <u>'inline-size'</u> of '10em', and a <u>'vertical-align'</u> of '-0.2em'.



When the this element has a horizontal writing mode<sup>p1391</sup>, the element is expected to be depicted as a horizontal progress bar. The start is on the right and the end is on the left if the <u>'direction'</u> property on this element has a computed value of 'rtl', and with the start on the left and the end on the right otherwise. When this element has a <u>vertical writing</u> mode<sup>p1391</sup>, it is expected to be depicted as a vertical progress bar. The start is on the bottom and the end is on the top if the <u>'direction'</u> property on this element has a <u>computed value</u> of 'rtl', and with the start on the start on the top and the end on the bottom otherwise.

User agents are expected to use a presentation consistent with platform conventions for progress bars. In particular, user agents are expected to use different presentations for determinate and indeterminate progress bars. User agents are also expected to vary the presentation based on the dimensions of the element.

#### Note

Requirements for how to determine if the progress bar is determinate or indeterminate, and what progress a determinate progress bar is to show, are included in the definition of the progress<sup>p582</sup> element.

Need to detail the expected primitive appearance.

# 15.5.16 The select p564 element § p13

The <u>select<sup>p564</sup></u> element is an <u>element with default preferred size</u>, and user agents are expected to apply the <u>'field-sizing'</u> CSS property to <u>select<sup>p564</sup></u> elements.

A <u>select<sup>p564</sup></u> element is either a **list box** or a **drop-down box**, depending on its attributes.

A <u>select<sup>p564</sup></u> element whose <u>multiple<sup>p565</sup></u> attribute is present is expected to render as a multi-select <u>list box<sup>p1398</sup></u>.

A <u>select<sup>p564</sup></u> element whose <u>multiple<sup>p565</sup></u> attribute is absent, and whose <u>display size<sup>p565</sup></u> is greater than 1, is expected to render as a single-select <u>list box<sup>p1398</sup></u>.

When the element renders as a list box<sup>p1398</sup>, it is a <u>devolvable widget</u> expected to render as an <u>'inline-block'</u> box. The <u>inline-size</u> of its <u>intrinsic size</u> is the <u>width of the select's labels<sup>p1398</sup></u> plus the width of a scrollbar. The <u>block size</u> of its <u>intrinsic size</u> is determined by the following steps:

- 1. If the <u>'field-sizing'</u> property on the element has a <u>computed value</u> of <u>'content'</u>, return the height necessary to contain all rows for items.
- 2. If the <u>size<sup>p565</sup></u> attribute is absent or it has no valid value, return the height necessary to contain four rows.
- 3. Otherwise, return the height necessary to contain as many rows for items as given by the element's display size<sup>p565</sup>.

A <u>select<sup>p564</sup></u> element whose <u>multiple<sup>p565</sup></u> attribute is absent, and whose <u>display size<sup>p565</sup></u> is 1, is expected to render as an <u>'inline-block'</u> one-line <u>drop-down box<sup>p1398</sup></u>. The inline size of its intrinsic size is the width of the <u>select's labels<sup>p1398</sup></u>. If the <u>'field-sizing'</u> property on the element has a <u>computed value</u> of <u>'content'</u>, the inline size of the intrinsic size depends on the shown text. The shown text is typically the label of an <u>option<sup>p572</sup></u> of which <u>selectedness<sup>p574</sup></u> is set to true.

When the element renders as a <u>drop-down box<sup>p1398</sup></u>, it is a <u>devolvable widget</u>. Its appearance in the devolved state, as well as its appearance when the <u>computed value</u> of the element's <u>'appearance'</u> property is <u>'menulist-button'</u>, is that of a drop-down box, including a "drop-down button", but not necessarily rendered using a native control of the host operating system. In such a state, CSS properties such as <u>'color'</u>, <u>'background-color'</u>, and 'border' should not be disregarded (as is generally permissible when rendering an element according to its <u>native appearance</u>).

In either case (list box  $p^{1398}$  or drop-down box  $p^{1398}$ ), the element's items are expected to be the element's list of options  $p^{565}$ , with the element's optgroup  $p^{571}$  element children providing headers for groups of options where applicable.

An optgroup<sup>p571</sup> element is expected to be rendered by displaying the element's label<sup>p572</sup> attribute.

An <u>option<sup>p572</sup></u> element is expected to be rendered by displaying the element's <u>label<sup>p573</sup></u>, indented under its <u>optgroup<sup>p571</sup></u> element if it has one.

Each sequence of one or more child  $hr^{p228}$  element siblings may be rendered as a single separator.

The **width of the select's labels** is the wider of the width necessary to render the widest  $optgroup^{p571}$ , and the width necessary to render the widest  $optgroup^{p572}$  element in the element's list of options <sup>p565</sup> (including its indent, if any).

If a <u>select<sup>p564</sup></u> element contains a <u>placeholder label option<sup>p565</sup></u>, the user agent is expected to render that <u>option<sup>p572</sup></u> in a manner that conveys that it is a label, rather than a valid option of the control. This can include preventing the <u>placeholder label option<sup>p565</sup></u> from being explicitly selected by the user. When the <u>placeholder label option<sup>p565</sup></u>'s <u>selectedness<sup>p574</sup></u> is true, the control is expected to be displayed in a fashion that indicates that no valid option is currently selected.

User agents are expected to render the labels in a <u>select<sup>p564</sup></u> in such a manner that any alignment remains consistent whether the label is being displayed as part of the page or in a menu control.

Need to detail the expected <u>native appearance</u> and <u>primitive appearance</u>.

# 15.5.17 The textarea<sup>p575</sup> element §<sup>p13</sup>

The <u>textarea<sup>p575</sup></u> element is a <u>devolvable widget</u> expected to render as an <u>'inline-block'</u> box depicting a multiline text control. If this multiline text control provides a selection, then, when the user changes the current selection, the user agent is expected to <u>queue an</u> <u>element task <sup>p1107</sup></u> on the <u>user interaction task source <sup>p1115</sup></u> given the <u>textarea <sup>p575</sup></u> element to <u>fire an event</u> named <u>select <sup>p1452</sup></u> at the <sup>1398</sup>

element, with the **bubbles** attribute initialized to true.

The <u>textarea<sup>p575</sup></u> element is an <u>element with default preferred size</u>, and user agents are expected to apply the <u>'field-sizing'</u> CSS property to <u>textarea<sup>p575</sup></u> elements.

If the <u>'field-sizing'</u> property on the element has a <u>computed value</u> of <u>'content'</u>, the <u>intrinsic size</u> is determined from the text which the element shows. The text is either a <u>raw value</u><sup>p576</sup> or a short hint specified by the <u>placeholder</u><sup>p578</sup> attribute. User agents may take the text caret size into account in the <u>intrinsic size</u>. Otherwise, its <u>intrinsic size</u> is computed from <u>textarea effective width</u><sup>p1399</sup> and <u>textarea</u> <u>effective height</u><sup>p1399</sup> (as defined below).

The **textarea effective width** of a  $\frac{\text{textarea}^{p575}}{\text{textarea}}$  element is  $size \times avg + sbw$ , where size is the element's  $\frac{\text{character width}^{p577}}{\text{character width}}$ , avg is the average character width of the primary font of the element, in <u>CSS pixels</u>, and *sbw* is the width of a scrollbar, in <u>CSS pixels</u>. (The element's <u>'letter-spacing'</u> property does not affect the result.)

The **textarea effective height** of a <u>textarea<sup>p575</sup></u> element is the height in <u>CSS pixels</u> of the number of lines specified the element's <u>character height p577</u>, plus the height of a scrollbar in <u>CSS pixels</u>.

User agents are expected to apply the <u>'white-space'</u> CSS property to <u>textarea</u><sup>p575</sup> elements. For historical reasons, if the element has a <u>wrap</u><sup>p577</sup> attribute whose value is an <u>ASCII case-insensitive</u> match for the string "off", then the user agent is expected to treat the attribute as a <u>presentational hint</u><sup>p1370</sup> setting the element's <u>'white-space'</u> property to 'pre'.

Need to detail the expected native appearance and primitive appearance.

# 15.6 Frames and framesets §p13

User agent are expected to render  $\underline{frameset}^{p1413}$  elements as a box with the height and width of the <u>viewport</u>, with a surface rendered according to the following layout algorithm:

1. The *cols* and *rows* variables are lists of zero or more pairs consisting of a number and a unit, the unit being one of *percentage*, *relative*, and *absolute*.

Use the <u>rules for parsing a list of dimensions</u><sup>p79</sup> to parse the value of the element's cols attribute, if there is one. Let *cols* be the result, or an empty list if there is no such attribute.

Use the <u>rules for parsing a list of dimensions<sup>p79</sup></u> to parse the value of the element's rows attribute, if there is one. Let *rows* be the result, or an empty list if there is no such attribute.

- 2. For any of the entries in cols or rows that have the number zero and the unit relative, change the entry's number to one.
- 3. If cols has no entries, then add a single entry consisting of the value 1 and the unit relative to cols.

If rows has no entries, then add a single entry consisting of the value 1 and the unit relative to rows.

4. Invoke the algorithm defined below to <u>convert a list of dimensions to a list of pixel values<sup>p1400</sup></u> using *cols* as the input list, and the width of the surface that the <u>frameset<sup>p1413</sup></u> is being rendered into, in <u>CSS pixels</u>, as the input dimension. Let *sized cols* be the resulting list.

Invoke the algorithm defined below to convert a list of dimensions to a list of pixel values  $p^{1400}$  using *rows* as the input list, and the height of the surface that the <u>frameset  $p^{1413}$ </u> is being rendered into, in <u>CSS pixels</u>, as the input dimension. Let *sized rows* be the resulting list.

5. Split the surface into a grid of *w*×*h* rectangles, where *w* is the number of entries in *sized cols* and *h* is the number of entries in *sized rows*.

Size the columns so that each column in the grid is as many CSS pixels wide as the corresponding entry in the sized cols list.

Size the rows so that each row in the grid is as many CSS pixels high as the corresponding entry in the sized rows list.

- 6. Let *children* be the list of <u>frame<sup>p1413</sup></u> and <u>frameset<sup>p1413</sup></u> elements that are <u>children</u> of the <u>frameset<sup>p1413</sup></u> element for which the algorithm was invoked.
- 7. For each row of the grid of rectangles created in the previous step, from top to bottom, run these substeps:
  - 1. For each rectangle in the row, from left to right, run these substeps:

1. If there are any elements left in *children*, take the first element in the list, and assign it to the rectangle.

If this is a <u>frameset<sup>p1413</sup></u> element, then recurse the entire <u>frameset<sup>p1413</sup></u> layout algorithm for that <u>frameset<sup>p1413</sup></u> element, with the rectangle as the surface.

Otherwise, it is a <u>frame<sup>p1413</sup></u> element; render its <u>content navigable<sup>p981</sup></u>, positioned and sized to fit the rectangle.

- 2. If there are any elements left in *children*, remove the first element from *children*.
- If the <u>frameset<sup>p1413</sup></u> element <u>has a border<sup>p1400</sup></u>, draw an outer set of borders around the rectangles, using the element's <u>frame</u> border color<sup>p1400</sup>.

For each rectangle, if there is an element assigned to that rectangle, and that element has a border<sup>p1400</sup>, draw an inner set of borders around that rectangle, using the element's frame border color<sup>p1400</sup>.

For each (visible) border that does not abut a rectangle that is assigned a <u>frame<sup>p1413</sup></u> element with a noresize attribute (including rectangles in further nested <u>frameset<sup>p1413</sup></u> elements), the user agent is expected to allow the user to move the border, resizing the rectangles within, keeping the proportions of any nested <u>frameset<sup>p1413</sup></u> grids.

A <u>frameset p1413</u> or <u>frame p1413</u> element has a border if the following algorithm returns true:

- If the element has a frameborder attribute whose value is not the empty string and whose first character is either a U+0031 DIGIT ONE (1) character, a U+0079 LATIN SMALL LETTER Y character (y), or a U+0059 LATIN CAPITAL LETTER Y character (Y), then return true.
- 2. Otherwise, if the element has a frameborder attribute, return false.
- Otherwise, if the element has a parent element that is a <u>frameset <sup>p1413</sup></u> element, then return true if *that* element has a border <sup>p1400</sup>, and false if it does not.
- 4. Otherwise, return true.

The **frame border color** of a **frameset**<sup>p1413</sup> or **frame**<sup>p1413</sup> element is the color obtained from the following algorithm:

- 1. If the element has a bordercolor attribute, and applying the <u>rules for parsing a legacy color value<sup>p92</sup></u> to that attribute's value does not result in an error, then return the color so obtained.
- Otherwise, if the element has a parent element that is a <u>frameset<sup>p1413</sup></u> element, then return the <u>frame border</u> <u>color<sup>p1400</sup></u> of that element.
- 3. Otherwise, return gray.

The algorithm to **convert a list of dimensions to a list of pixel values** consists of the following steps:

1. Let input list be the list of numbers and units passed to the algorithm.

Let *output list* be a list of numbers the same length as *input list*, all zero.

Entries in *output list* correspond to the entries in *input list* that have the same position.

- 2. Let *input dimension* be the size passed to the algorithm.
- 3. Let *count percentage* be the number of entries in *input list* whose unit is *percentage*.

Let *total percentage* be the sum of all the numbers in *input list* whose unit is *percentage*.

Let *count relative* be the number of entries in *input list* whose unit is *relative*.

Let total relative be the sum of all the numbers in input list whose unit is relative.

Let count absolute be the number of entries in input list whose unit is absolute.

Let *total absolute* be the sum of all the numbers in *input list* whose unit is *absolute*.

Let *remaining space* be the value of *input dimension*.

4. If *total absolute* is greater than *remaining space*, then for each entry in *input list* whose unit is *absolute*, set the corresponding value in *output list* to the number of the entry in *input list* multiplied by *remaining space* and divided by *total absolute*. Then, set *remaining space* to zero.

Otherwise, for each entry in *input list* whose unit is *absolute*, set the corresponding value in *output list* to the number of the entry in *input list*. Then, decrement *remaining space* by *total absolute*.

5. If *total percentage* multiplied by the *input dimension* and divided by 100 is greater than *remaining space*, then for each entry in *input list* whose unit is *percentage*, set the corresponding value in *output list* to the number of the entry in *input list* multiplied by *remaining space* and divided by *total percentage*. Then, set *remaining space* to zero.

Otherwise, for each entry in *input list* whose unit is *percentage*, set the corresponding value in *output list* to the number of the entry in *input list* multiplied by the *input dimension* and divided by 100. Then, decrement *remaining space* by *total percentage* multiplied by the *input dimension* and divided by 100.

- 6. For each entry in *input list* whose unit is *relative*, set the corresponding value in *output list* to the number of the entry in *input list* multiplied by *remaining space* and divided by *total relative*.
- 7. Return output list.

User agents working with integer values for frame widths (as opposed to user agents that can lay frames out with subpixel accuracy) are expected to distribute the remainder first to the last entry whose unit is *relative*, then equally (not proportionally) to each entry whose unit is *percentage*, then equally (not proportionally) to each entry whose unit is *absolute*, and finally, failing all else, to the last entry.

The contents of a <u>frame<sup>p1413</sup></u> element that does not have a <u>frameset<sup>p1413</sup></u> parent are expected to be rendered as <u>transparent black</u>; the user agent is expected to not render its <u>content navigable<sup>p981</sup></u> in this case, and its <u>content navigable<sup>p981</sup></u> is expected to have a <u>viewport</u> with zero width and zero height.

# 15.7 Interactive media §p14

### 15.7.1 Links, forms, and navigation Sp14

User agents are expected to allow the user to control aspects of <u>hyperlink<sup>p299</sup></u> activation and <u>form submission<sup>p623</sup></u>, such as which <u>navigable<sup>p978</sup></u> is to be used for the subsequent <u>navigation<sup>p1003</sup></u>.

User agents are expected to allow users to discover the destination of <u>hyperlinks<sup>p299</sup></u> and of <u>forms<sup>p510</sup></u> before triggering their navigation<sup>p1003</sup>.

User agents are expected to inform the user of whether a <u>hyperlink<sup>p299</sup></u> includes <u>hyperlink auditing<sup>p309</sup></u>, and to let them know at a minimum which domains will be contacted as part of such auditing.

User agents may allow users to  $navigate^{p1003}$   $navigables^{p978}$  to the URLs indicated <sup>p96</sup> by the cite attributes on  $q^{p263}$ , blockquote<sup>p232</sup>, ins<sup>p334</sup>, and del<sup>p335</sup> elements.

User agents may surface hyperlinks<sup>p299</sup> created by link<sup>p174</sup> elements in their user interface, as discussed previously<sup>p186</sup>.

# 15.7.2 The title<sup>p155</sup> attribute §<sup>p14</sup>

User agents are expected to expose the <u>advisory information<sup>p155</sup></u> of elements upon user request, and to make the user aware of the presence of such information.

On interactive graphical systems where the user can use a pointing device, this could take the form of a tooltip. When the user is unable to use a pointing device, then the user agent is expected to make the content available in some other fashion, e.g. by making the element a <u>focusable area<sup>p829</sup></u> and always displaying the <u>advisory information<sup>p155</sup></u> of the currently <u>focused<sup>p830</sup></u> element, or by showing the <u>advisory information<sup>p155</sup></u> of the elements under the user's finger on a touch device as the user pans around the screen.

U+000A LINE FEED (LF) characters are expected to cause line breaks in the tooltip; U+0009 CHARACTER TABULATION (tab) characters are expected to render as a nonzero horizontal shift that lines up the next glyph with the next tab stop, with tab stops occurring at points that are multiples of 8 times the width of a U+0020 SPACE character.

For example, a visual user agent could make elements with a <u>title<sup>p155</sup></u> attribute <u>focusable<sup>p831</sup></u>, and could make any <u>focused<sup>p830</sup></u> element with a <u>title<sup>p155</sup></u> attribute show its tooltip under the element while the element has focus. This would allow a user to tab around the document to find all the advisory text.

#### Example

As another example, a screen reader could provide an audio cue when reading an element with a tooltip, with an associated key to read the last tooltip for which a cue was played.

### 15.7.3 Editing hosts §p14

The current text editing caret (i.e. the <u>active range</u>, if it is empty and in an <u>editing host<sup>p849</sup></u>), if any, is expected to act like an inline <u>replaced element</u> with the vertical dimensions of the caret and with zero width for the purposes of the CSS rendering model.

#### Note

This means that even an empty block can have the caret inside it, and that when the caret is in such an element, it prevents margins from collapsing through the element.

# 15.7.4 Text rendered in native user interfaces §P14

User agents are expected to honor the Unicode semantics of text that is exposed in user interfaces, for example supporting the bidirectional algorithm in text shown in dialogs, title bars, popup menus, and tooltips. Text from the contents of elements is expected to be rendered in a manner that honors the directionality<sup>p158</sup> of the element from which the text was obtained. Text from attributes is expected to be rendered in a manner that honours the directionality of the attribute<sup>p160</sup>.

#### Example

Consider the following markup, which has Hebrew text asking for a programming language, the languages being text for which a left-to-right direction is important given the punctuation in some of their names:

```
<label>
    :nuous select>
    <option dir="ltr">C++</option>
    <option dir="ltr">C++</option>
    <option dir="ltr">FreePascal</option>
    <option dir="ltr">FreePascal</option>
    <option dir="ltr">F#</option>
    </select>
    </label>
```

If the <u>select<sup>p564</sup></u> element was rendered as a drop down box, a correct rendering would ensure that the punctuation was the same both in the drop down, and in the box showing the current selection.



#### Example

The directionality of attributes depends on the attribute and on the element's dir<sup>p158</sup> attribute, as the following example

demonstrates. Consider this markup:

```
A
A
A
```

If the <u>abbr.<sup>p492</sup></u> attributes are rendered, e.g. in a tooltip or other user interface, the first will have a left parenthesis (because the direction is 'ltr'), the second will have a right parenthesis (because the direction is 'rtl'), and the third will have a right parenthesis (because the direction is 'rtl').

However, if instead the attribute was not a directionality-capable attribute p160, the results would be different:

```
A
A
A
```

In this case, if the user agent were to expose the data-abbr attribute in the user interface (e.g. in a debugging environment), the last case would be rendered with a *left* parenthesis, because the direction would be determined from the element's contents.

A string provided by a script (e.g. the argument to window.alert()<sup>p1148</sup>) is expected to be treated as an independent set of one or more bidirectional algorithm paragraphs when displayed, as defined by the bidirectional algorithm, including, for instance, supporting the paragraph-breaking behavior of U+000A LINE FEED (LF) characters. For the purposes of determining the paragraph level of such text in the bidirectional algorithm, this specification does *not* provide a higher-level override of rules P2 and P3. [BIDI]<sup>p1455</sup>

When necessary, authors can enforce a particular direction for a given paragraph by starting it with the Unicode U+200E LEFT-TO-RIGHT MARK or U+200F RIGHT-TO-LEFT MARK characters.

#### Example

Thus, the following script:

```
alert('\u05DC\u05DE\u05D3 HTML \u05D4\u05D9\u05D5\u05DD!')
```

...would always result in a message reading "למד HTML למד" (not "איום!"), regardless of the language of the user agent interface or the direction of the page or any of its elements.

#### Example

For a more complex example, consider the following script:

```
/* Warning: this script does not handle right-to-left scripts correctly */
var s;
if (s = prompt('What is your name?')) {
    alert(s + '! Ok, Fred, ' + s + ', and Wilma will get the car.');
}
```

When the user enters "Kitty", the user agent would alert "Kitty! Ok, Fred, Kitty, and Wilma will get the car.". However, if the user enters "لا أفهم", then the bidirectional algorithm will determine that the direction of the paragraph is right-toleft, and so the output will be the following unintended mess: ".and Wilma will get the car, لا أفهم, Ok, Fred

To force an alert that starts with user-provided text (or other text of unknown directionality) to render left-to-right, the string can be prefixed with a U+200E LEFT-TO-RIGHT MARK character:

```
if (s = prompt('What is your name?')) {
    alert('\u200E' + s + '! 0k, Fred, ' + s + ', and Wilma will get the car.');
}
```

# 15.8 Print media §<sup>p14</sup>

User agents are expected to allow the user to request the opportunity to **obtain a physical form** (or a representation of a physical form) of a <u>Document<sup>p128</sup></u>. For example, selecting the option to print a page or convert it to PDF format. [PDF]<sup>p1460</sup>

When the user actually <u>obtains a physical form<sup>p1404</sup></u> (or a representation of a physical form) of a <u>Document<sup>p128</sup></u>, the user agent is expected to create a new rendering of the <u>Document<sup>p128</sup></u> for the print media.

# 15.9 Unstyled XML documents § p14

HTML user agents may, in certain circumstances, find themselves rendering non-HTML documents that use vocabularies for which they lack any built-in knowledge. This section provides for a way for user agents to handle such documents in a somewhat useful manner.

While a Document<sup>p128</sup> is an unstyled document<sup>p1404</sup>, the user agent is expected to render an unstyled document view<sup>p1404</sup>.

A <u>Document <sup>p128</sup></u> is an **unstyled document** while it matches the following conditions:

- The <u>Document<sup>p128</sup></u> has no author style sheets (whether referenced by HTTP headers, processing instructions, elements like <u>link<sup>p174</sup></u>, inline elements like <u>style<sup>p197</sup></u>, or any other mechanism).
- None of the elements in the <u>Document<sup>p128</sup></u> have any <u>presentational hints<sup>p1370</sup></u>.
- None of the elements in the <u>Document<sup>p128</sup></u> have any <u>style attributes</u>.
- None of the elements in the <u>Document<sup>p128</sup></u> are in any of the following namespaces: <u>HTML namespace</u>, <u>SVG namespace</u>, <u>MathML namespace</u>
- The <u>Document <sup>p128</sup></u> has no <u>focusable area <sup>p829</sup></u> (e.g. from XLink) other than the <u>viewport</u>.
- The <u>Document<sup>p128</sup></u> has no <u>hyperlinks<sup>p299</sup></u> (e.g. from XLink).
- There exists no script<sup>p1072</sup> whose settings object<sup>p1072</sup>'s global object<sup>p1065</sup> is a Window<sup>p913</sup> object with this Document<sup>p128</sup> as its associated Document<sup>p915</sup>.
- None of the elements in the <u>Document plan</u> have any registered event listeners.

**An unstyled document view** is one where the DOM is not rendered according to CSS (which would, since there are no applicable styles in this context, just result in a wall of text), but is instead rendered in a manner that is useful for a developer. This could consist of just showing the <u>Document<sup>p128</sup></u> object's source, maybe with syntax highlighting, or it could consist of displaying just the DOM tree, or simply a message saying that the page is not a styled document.

#### Note

If a **Document**<sup>p128</sup> stops being an <u>unstyled document<sup>p1404</sup></u>, then the conditions above stop applying, and thus a user agent following these requirements will switch to using the regular CSS rendering.

# **16 Obsolete features** §<sup>p14</sup>

# **16.1** Obsolete but conforming features §<sup>p14</sup>

Features listed in this section will trigger warnings in conformance checkers.

Authors should not specify a <u>border<sup>p1410</sup></u> attribute on an  $\underline{img^{p343}}$  element. If the attribute is present, its value must be the string "0". CSS should be used instead.

Authors should not specify a <u>charset<sup>p1407</sup></u> attribute on a <u>script<sup>p648</sup></u> element. If the attribute is present, its value must be an <u>ASCII case-insensitive</u> match for "utf-8". (This has no effect in a document that conforms to the requirements elsewhere in this standard of being encoded as <u>UTF-8</u>.)

Authors should not specify a language<sup>p1409</sup> attribute on a script<sup>p648</sup> element. If the attribute is present, its value must be an ASCII case-insensitive match for the string "JavaScript" and either the type<sup>p649</sup> attribute must be omitted or its value must be an ASCII case-insensitive match for the string "text/javaScript". The attribute should be entirely omitted instead (with the value "JavaScript", it has no effect), or replaced with use of the type<sup>p649</sup> attribute.

Authors should not specify a value for the <u>type<sup>p649</sup></u> attribute on <u>script<sup>p648</sup></u> elements that is the empty string or a <u>JavaScript MIME type</u> essence match. Instead, they should omit the attribute, which has the same effect.

Authors should not specify a <u>type</u><sup>p1409</sup> attribute on a <u>style</u><sup>p197</sup> element. If the attribute is present, its value must be an <u>ASCII case-insensitive</u> match for "<u>text/css</u><sup>p1454</sup>".

Authors should not specify the <u>name<sup>p1407</sup></u> attribute on <u>a<sup>p254</sup></u> elements. If the attribute is present, its value must not be the empty string and must neither be equal to the value of any of the IDs in the element's <u>tree</u> other than the element's own ID, if any, nor be equal to the value of any of the other <u>name<sup>p1407</sup></u> attributes on <u>a<sup>p254</sup></u> elements in the element's <u>tree</u>. If this attribute is present and the element has an ID, then the attribute's value must be equal to the element's ID. In earlier versions of the language, this attribute was intended as a way to specify possible targets for <u>fragments</u> in URLs. The <u>id<sup>p152</sup></u> attribute should be used instead.

Authors should not, but may despite requirements to the contrary elsewhere in this specification, specify the maxlength<sup>p546</sup> and size<sup>p547</sup> attributes on input<sup>p517</sup> elements whose type<sup>p519</sup> attributes are in the Number<sup>p533</sup> state. One valid reason for using these attributes regardless is to help legacy user agents that do not support input<sup>p517</sup> elements with type="number" to still render the text control with a useful width.

# 16.1.1 Warnings for obsolete but conforming features §P14

To ease the transition from HTML4 Transitional documents to the language defined in *this* specification, and to discourage certain features that are only allowed in very few circumstances, conformance checkers must warn the user when the following features are used in a document. These are generally old obsolete features that have no effect, and are allowed only to distinguish between likely mistakes (regular conformance errors) and mere vestigial markup or unusual and discouraged practices (these warnings).

The following features must be categorized as described above:

- The presence of a <u>border<sup>p1410</sup></u> attribute on an <u>img<sup>p343</sup></u> element if its value is the string "0".
- The presence of a charset<sup>p1407</sup> attribute on a script<sup>p648</sup> element if its value is an ASCII case-insensitive match for "utf-8".
- The presence of a language<sup>p1409</sup> attribute on a script<sup>p648</sup> element if its value is an ASCII case-insensitive match for the string
  "JavaScript" and if there is no type<sup>p649</sup> attribute or there is and its value is an ASCII case-insensitive match for the string
  "text/javascript".
- The presence of a type<sup>p1409</sup> attribute on a script<sup>p648</sup> element if its value is a JavaScript MIME type essence match.
- The presence of a <u>type<sup>p1409</sup></u> attribute on a <u>style<sup>p197</sup></u> element if its value is an <u>ASCII case-insensitive</u> match for "<u>text/</u> <u>css<sup>p1454</sup></u>".
- The presence of a <u>name<sup>p1407</sup></u> attribute on an <u>a<sup>p254</sup></u> element, if its value is not the empty string.
- The presence of a maxlength<sup>p546</sup> attribute on an input<sup>p517</sup> element whose type<sup>p519</sup> attribute is in the Number<sup>p533</sup> state.

The presence of a <u>size<sup>p547</sup></u> attribute on an <u>input<sup>p517</sup></u> element whose <u>type<sup>p519</sup></u> attribute is in the <u>Number<sup>p533</sup></u> state.

Conformance checkers must distinguish between pages that have no conformance errors and have none of these obsolete features, and pages that have no conformance errors but do have some of these obsolete features.

# Example

For example, a validator could report some pages as "Valid HTML" and others as "Valid HTML with warnings".

# **16.2 Non-conforming features** §<sup>p14</sup>

Elements in the following list are entirely obsolete, and must not be used by authors:

#### applet

Use <u>embed</u><sup>p396</sup> or <u>object</u><sup>p398</sup> instead.

# acronym

Use <u>abbr<sup>p266</sup></u> instead.

#### bgsound

Use audio<sup>p407</sup> instead.

### dir

Use <u>ul<sup>p236</sup></u> instead.

# frame<sup>p1413</sup>

### frameset<sup>p1413</sup>

#### noframes

Either use <u>iframe<sup>p387</sup></u> and CSS instead, or use server-side includes to generate complete pages with the various invariant parts merged in.

### isindex

Use an explicit <u>form<sup>p510</sup></u> and <u>text control<sup>p524</sup></u> combination instead.

#### keygen

For enterprise device management use cases, use native on-device management capabilities.

For certificate enrollment use cases, use the Web Cryptography API to generate a keypair for the certificate, and then export the certificate and key to allow the user to install them manually. [WEBCRYPTO]<sup>p1463</sup>

#### listing

Use  $pre^{p230}$  and  $code^{p283}$  instead.

#### menuitem

To implement a custom context menu, use script to handle the contextmenu event.

#### nextid

Use GUIDs instead.

#### noembed

Use object<sup>p398</sup> instead of embed<sup>p396</sup> when fallback is necessary.

#### param

Use the data<sup>p399</sup> attribute of the object<sup>p398</sup> element to set the URL of the external resource.

#### plaintext

Use the "text/plain" MIME type instead.

# rb

### rtc

Providing the ruby base directly inside the <u>ruby<sup>p267</sup></u> element or using nested <u>ruby<sup>p267</sup></u> elements is sufficient.

### strike

Use  $del^{p335}$  instead if the element is marking an edit, otherwise use  $s^{p261}$  instead.

#### xmp

Use pre<sup>p230</sup> and code<sup>p283</sup> instead, and escape "<" and "&" characters as "&lt;" and "&amp;" respectively.

basefont big blink center font marquee<sup>p1411</sup> multicol nobr

# spacer

tt

Use appropriate elements or CSS instead.

Where the  $tt^{p1407}$  element would have been used for marking up keyboard input, consider the <u>kbd<sup>p286</sup></u> element; for variables, consider the <u>var<sup>p284</sup></u> element; for computer code, consider the <u>code<sup>p283</sup></u> element; and for computer output, consider the <u>samp<sup>p285</sup></u> element.

Similarly, if the  $big^{p1407}$  element is being used to denote a heading, consider using the  $h1^{p213}$  element; if it is being used for marking up important passages, consider the strong<sup>p258</sup> element; and if it is being used for highlighting text for reference purposes, consider the mark<sup>p291</sup> element.

See also the <u>text-level semantics usage summary <sup>p298</sup></u> for more suggestions with examples.

The following attributes are obsolete (though the elements are still part of the language), and must not be used by authors:

# charset on <u>a<sup>p254</sup></u> elements

# charset on <u>link<sup>p174</sup></u> elements

Use an HTTP `<u>Content-Type<sup>p97</sup></u>` header on the linked resource instead.

# charset on script<sup>p648</sup> elements (except as noted in the previous section)

Omit the attribute. Both documents and scripts are required to use <u>UTF-8</u>, so it is redundant to specify it on the <u>script<sup>p648</sup></u> element since it inherits from the document.

# coords on <u>a<sup>p254</sup></u> elements

# shape on <u>a<sup>p254</sup></u> elements

Use  $area^{p468}$  instead of  $a^{p254}$  for image maps.

# methods on a<sup>p254</sup> elements

methods on link<sup>p174</sup> elements

Use the HTTP OPTIONS feature instead.

# name on a<sup>p254</sup> elements (except as noted in the previous section)

# name on embed<sup>p396</sup> elements

name on img<sup>p343</sup> elements

# name on option<sup>p572</sup> elements

Use the  $id^{p152}$  attribute instead.

# rev on <u>a<sup>p254</sup></u> elements

# rev on link<sup>p174</sup> elements

Use the <u>rel<sup>p300</sup></u> attribute instead, with an opposite term. (For example, instead of rev="made", use rel="author".)

### urn on a<sup>p254</sup> elements

### urn on link<sup>p174</sup> elements

Specify the preferred persistent identifier using the href<sup>p299</sup> attribute instead.

# accept on form<sup>p510</sup> elements

Use the  $accept^{p540}$  attribute directly on the <u>input^{p517}</u> elements instead.

### hreflang on area<sup>p468</sup> elements

# type on area<sup>p468</sup> elements

These attributes do not do anything useful, and for historical reasons there are no corresponding IDL attributes on <u>area<sup>p468</sup></u> elements. Omit them altogether.

# nohref on area<sup>p468</sup> elements

Omitting the href<sup>p299</sup> attribute is sufficient; the nohref<sup>p1408</sup> attribute is unnecessary. Omit it altogether.

# profile on head<sup>p170</sup> elements

Unnecessary. Omit it altogether.

### manifest on html<sup>p169</sup> elements

Use service workers instead. [SW]<sup>p1462</sup>

# version on <u>html<sup>p169</sup></u> elements

Unnecessary. Omit it altogether.

# ismap on input<sup>p517</sup> elements

Unnecessary. Omit it altogether. All <u>input<sup>p517</sup></u> elements with a <u>type<sup>p519</sup></u> attribute in the <u>Image Button<sup>p543</sup></u> state are processed as server-side image maps.

### usemap on <u>input<sup>p517</sup></u> elements

# usemap on <u>object<sup>p398</sup></u> elements

Use the  $\underline{img}^{p343}$  element for image maps.

# longdesc on iframe<sup>p387</sup> elements

# longdesc on img<sup>p343</sup> elements

Use a regular  $a^{p254}$  element to link to the description, or (in the case of images) use an image map<sup>p470</sup> to provide a link from the image to the image's description.

### lowsrc on img<sup>p343</sup> elements

Use a progressive JPEG image (given in the  $src^{p344}$  attribute), instead of using two separate images.

# target on <u>link<sup>p174</sup></u> elements

Unnecessary. Omit it altogether.

# type on menu<sup>p237</sup> elements

To implement a custom context menu, use script to handle the <u>contextmenu</u> event. For toolbar menus, omit the attribute.

# label on menu<sup>p237</sup> elements

# contextmenu on all elements

# onshow on all elements

To implement a custom context menu, use script to handle the contextmenu event.

# scheme on meta<sup>p186</sup> elements

Use only one scheme per field, or make the scheme declaration part of the value.

# archive on object p398 elements

# classid on <u>object<sup>p398</sup></u> elements

# code on <u>object<sup>p398</sup></u> elements

# codebase on object p398 elements

# codetype on object p398 elements

Use the  $data^{p399}$  and  $type^{p399}$  attributes to invoke plugins<sup>p46</sup>.

# declare on object<sup>p398</sup> elements

Repeat the  $object^{p398}$  element completely each time the resource is to be reused.

# standby on <u>object<sup>p398</sup></u> elements

Optimize the linked resource so that it loads quickly or, at least, incrementally.

# typemustmatch on object<sup>p398</sup> elements

Avoid using  $object^{p398}$  elements with untrusted resources.

# language on script<sup>p648</sup> elements (except as noted in the previous section)

Omit the attribute for JavaScript; for data blocks<sup>p649</sup>, use the type<sup>p649</sup> attribute instead.

### event on script<sup>p648</sup> elements

# for on script<sup>p648</sup> elements

Use DOM events mechanisms to register event listeners. [DOM]<sup>p1458</sup>

# type on style<sup>p197</sup> elements (except as noted in the previous section)

Omit the attribute for CSS; for data blocks<sup>p649</sup>, use script<sup>p649</sup> as the container instead of style<sup>p197</sup>.

# datapagesize on <u>table<sup>p474</sup></u> elements

Unnecessary. Omit it altogether.

# summary on <u>table<sup>p474</sup></u> elements

Use one of the <u>techniques for describing tables  $p^{479}$ </u> given in the <u>table  $p^{474}$ </u> section instead.

# abbr on tdp490 elements

Use text that begins in an unambiguous and terse manner, and include any more elaborate text after that. The <u>title<sup>p155</sup></u> attribute can also be useful in including more detailed text, so that the cell's contents can be made terse. If it's a heading, use  $th^{p491}$  (which has an <u>abbr<sup>p492</sup></u> attribute).

# axis on $td^{p490}$ and $th^{p491}$ elements

Use the <u>scope<sup>p491</sup></u> attribute on the relevant  $\underline{th}^{p491}$ .

# scope on td<sup>p490</sup> elements

Use  $\underline{th}^{\underline{p491}}$  elements for heading cells.

datasrc on  $a^{p254}$ ,  $button^{p561}$ ,  $div^{p253}$ , frame<sup>p1413</sup>, iframe<sup>p387</sup>,  $img^{p343}$ ,  $input^{p517}$ ,  $label^{p514}$ ,  $legend^{p592}$ , marquee<sup>p1411</sup>,  $object^{p398}$ , option<sup>p572</sup>, select<sup>p564</sup>, span<sup>p295</sup>, table<sup>p474</sup>, and textarea<sup>p575</sup> elements

datafld on a<sup>p254</sup>, button<sup>p561</sup>, div<sup>p253</sup>, fieldset<sup>p589</sup>, frame<sup>p1413</sup>, iframe<sup>p387</sup>, img<sup>p343</sup>, input<sup>p517</sup>, label<sup>p514</sup>, legend<sup>p592</sup>, marquee<sup>p1411</sup>, object<sup>p398</sup>, select<sup>p564</sup>, span<sup>p295</sup>, and textarea<sup>p575</sup> elements

dataformatas on button<sup>p561</sup>, div<sup>p253</sup>, input<sup>p517</sup>, label<sup>p514</sup>, legend<sup>p592</sup>, marquee<sup>p1411</sup>, object<sup>p398</sup>, option<sup>p572</sup>, select<sup>p564</sup>, span<sup>p295</sup>, and table<sup>p474</sup> elements

Use script and a mechanism such as <u>XMLHttpRequest</u> to populate the page dynamically. [XHR]<sup>p1464</sup>

# dropzone on all elements

Use script to handle the dragenter  $p^{877}$  and dragover  $p^{877}$  events instead.

alink on body<sup>p202</sup> elements bgcolor on body<sup>p202</sup> elements **bottommargin on <b>body**<sup>p202</sup> elements leftmargin on body p202 elements link on body<sup>p202</sup> elements marginheight on body<sup>p202</sup> elements marginwidth on <u>body</u><sup>p202</sup> elements rightmargin on **body**<sup>p202</sup> elements text on body<sup>p202</sup> elements topmargin on <u>body</u><sup>p202</sup> elements vlink on <u>body</u><sup>p202</sup> elements clear on <u>br<sup>p296</sup></u> elements align on <u>caption<sup>p482</sup></u> elements align on col<sup>p484</sup> elements char on <u>col<sup>p484</sup></u> elements charoff on <u>col<sup>p484</sup></u> elements valign on <u>col<sup>p484</sup></u> elements width on <u>col<sup>p484</sup></u> elements align on div<sup>p253</sup> elements compact on <u>dl<sup>p241</sup></u> elements align on <u>embed</u><sup>p396</sup> elements hspace on embed<sup>p396</sup> elements vspace on embed<sup>p396</sup> elements align on hr<sup>p228</sup> elements color on hr<sup>p228</sup> elements noshade on <u>hr</u><sup>p228</sup> elements **size on hr**<sup>p228</sup> elements width on hr<sup>p228</sup> elements align on h1<sup>p213</sup>—h6<sup>p213</sup> elements align on iframe<sup>p387</sup> elements allowtransparency on <u>iframe<sup>p387</sup></u> elements frameborder on iframe<sup>p387</sup> elements framespacing on iframe<sup>p387</sup> elements hspace on iframe<sup>p387</sup> elements marginheight on iframe<sup>p387</sup> elements marginwidth on iframe<sup>p387</sup> elements scrolling on iframe<sup>p387</sup> elements vspace on iframe<sup>p387</sup> elements align on input<sup>p517</sup> elements border on input<sup>p517</sup> elements hspace on input<sup>p517</sup> elements vspace on input<sup>p517</sup> elements align on img<sup>p343</sup> elements border on img<sup>p343</sup> elements (except as noted in the previous section) hspace on img<sup>p343</sup> elements vspace on img<sup>p343</sup> elements align on <u>legend<sup>p592</sup></u> elements type on <u>li<sup>p238</sup></u> elements compact on menu<sup>p237</sup> elements align on object<sup>p398</sup> elements border on object p398 elements hspace on object<sup>p398</sup> elements vspace on <u>object<sup>p398</sup></u> elements 1410

compact on ol<sup>p235</sup> elements align on  $p^{p226}$  elements width on pre<sup>p230</sup> elements align on table<sup>p474</sup> elements bgcolor on table<sup>p474</sup> elements border on table<sup>p474</sup> elements bordercolor on table<sup>p474</sup> elements cellpadding on table<sup>p474</sup> elements cellspacing on table<sup>p474</sup> elements frame on table p474 elements height on table p474 elements rules on table<sup>p474</sup> elements width on table<sup>p474</sup> elements align on tbody<sup>p485</sup>, thead<sup>p486</sup>, and tfoot<sup>p487</sup> elements char on tbody<sup>p485</sup>, thead<sup>p486</sup>, and tfoot<sup>p487</sup> elements charoff on the theory  $\frac{p^{485}}{1000}$ , the  $\frac{p^{486}}{1000}$ , and the fourth of the second seco height on thead<sup>p486</sup>, tbody<sup>p485</sup>, and tfoot<sup>p487</sup> elements valign on tbody<sup>p485</sup>, thead<sup>p486</sup>, and tfoot<sup>p487</sup> elements align on td<sup>p490</sup> and th<sup>p491</sup> elements bgcolor on  $td^{p490}$  and  $th^{p491}$  elements char on  $td^{p490}$  and  $th^{p491}$  elements charoff on  $td^{p490}$  and  $th^{p491}$  elements height on  $td^{p490}$  and  $th^{p491}$  elements nowrap on  $td^{p490}$  and  $th^{p491}$  elements valign on  $td^{p490}$  and  $th^{p491}$  elements width on td<sup>p490</sup> and th<sup>p491</sup> elements align on tr<sup>p488</sup> elements bgcolor on  $tr^{p488}$  elements char on tr<sup>p488</sup> elements charoff on tr<sup>p488</sup> elements height on tr<sup>p488</sup> elements valign on tr<sup>p488</sup> elements compact on <u>ul<sup>p236</sup></u> elements type on <u>ul<sup>p236</sup></u> elements background on body  $p^{202}$ , table  $p^{474}$ , thead  $p^{486}$ , tbody  $p^{485}$ , tfoot  $p^{487}$ , tr  $p^{488}$ , td  $p^{490}$ , and th  $p^{491}$  elements Use CSS instead.

# 16.3 Requirements for implementations §p14

# 16.3.1 The marquee element Sp14

The <u>marquee<sup>p1411</sup></u> element is a presentational element that animates content. CSS transitions and animations are a more appropriate mechanism. [CSSANIMATIONS]<sup>p1456</sup> [CSSTRANSITIONS]<sup>p1457</sup>

The marquee  $p^{1411}$  element must implement the HTMLMarqueeElement  $p^{1411}$  interface.

```
IDL [Exposed=Window]
interface HTMLMarqueeElement : HTMLElement {
   [HTMLConstructor] constructor();
   [CEReactions] attribute DOMString behavior;
   [CEReactions] attribute DOMString bgColor;
   [CEReactions] attribute DOMString direction;
```

```
[CEReactions] attribute DOMString height;
[CEReactions] attribute unsigned long hspace;
[CEReactions] attribute long loop;
[CEReactions] attribute unsigned long scrollAmount;
[CEReactions] attribute unsigned long scrollDelay;
[CEReactions] attribute boolean trueSpeed;
[CEReactions] attribute unsigned long vspace;
[CEReactions] attribute DOMString width;
undefined start();
undefined stop();
};
```

A marquee<sup>p1411</sup> element can be turned on or turned off. When it is created, it is turned on<sup>p1412</sup>.

When the **start()** method is called, the marquee<sup>p1411</sup> element must be <u>turned on<sup>p1412</sup></u>.

When the **stop()** method is called, the marguee  $p^{1411}$  element must be turned off  $p^{1412}$ .

The **behavior** content attribute on marquee<sup>p1411</sup> elements is an <u>enumerated attribute<sup>p74</sup></u> with the following keywords and states (all non-conforming):

Keyword	State
scroll	scroll
slide	slide
alternate	alternate

The attribute's missing value default<sup>p74</sup> and invalid value default<sup>p74</sup> are both the scroll<sup>p1412</sup> state.

The **direction** content attribute on  $marquee^{p1411}$  elements is an <u>enumerated attribute<sup>p74</sup></u> with the following keywords and states (all non-conforming):

Keyword	State
left	left
right	riaht

up

×.

up

down down The attribute's missing value default<sup>p74</sup> and invalid value default<sup>p74</sup> are both the left<sup>p1412</sup> state.

The **truespeed** content attribute on marguee<sup>p1411</sup> elements is a <u>boolean attribute<sup>p73</sup></u>.

A marquee <sup>p1411</sup> element has a marquee scroll interval, which is obtained as follows:

- 1. If the element has a scrolldelay attribute, and parsing its value using the <u>rules for parsing non-negative integers<sup>p75</sup></u> does not return an error, then let *delay* be the parsed value. Otherwise, let *delay* be 85.
- 2. If the element does not have a <u>truespeed<sup>p1412</sup></u> attribute, and the *delay* value is less than 60, then let *delay* be 60 instead.
- 3. The marquee scroll interval<sup>p1412</sup> is *delay*, interpreted in milliseconds.

A <u>marquee<sup>p1411</sup></u> element has a **marquee scroll distance**, which, if the element has a scrollamount attribute, and parsing its value using the <u>rules for parsing non-negative integers<sup>p75</sup></u> does not return an error, is the parsed value interpreted in <u>CSS pixels</u>, and otherwise is 6 <u>CSS pixels</u>.

A marquee  $p^{1411}$  element has a marquee loop count, which, if the element has a loop attribute, and parsing its value using the rules for parsing integers  $p^{74}$  does not return an error or a number less than 1, is the parsed value, and otherwise is -1.

The **loop** IDL attribute, on getting, must return the element's marquee loop count<sup>p1413</sup>; and on setting, if the new value is different than the element's marquee loop count<sup>p1413</sup> and either greater than zero or equal to -1, must set the element's <u>loop</u><sup>p1413</sup> content attribute (adding it if necessary) to the <u>valid integer</u><sup>p74</sup> that represents the new value. (Other values are ignored.)

A marquee plan element also has a marquee current loop index, which is zero when the element is created.

The rendering layer will occasionally increment the marquee current loop index, which must cause the following steps to be run:

- 1. If the marquee loop count  $p^{1413}$  is -1, then return.
- 2. Increment the marquee current loop index<sup>p1413</sup> by one.
- If the marquee current loop index<sup>p1413</sup> is now greater than or equal to the element's marquee loop count<sup>p1413</sup>, turn off<sup>p1412</sup> the marquee<sup>p1411</sup> element.

The **behavior**, **direction**, **height**, **hspace**, **vspace**, and **width** IDL attributes must <u>reflect<sup>p102</sup></u> the respective content attributes of the same name.

The **bgColor** IDL attribute must reflect<sup>p102</sup> the bgcolor content attribute.

The scrollAmount IDL attribute must reflect<sup>p102</sup> the scrollamount content attribute. The default value<sup>p105</sup> is 6.

The scrollDelay IDL attribute must reflect<sup>p102</sup> the scrolldelay content attribute. The default value<sup>p105</sup> is 85.

The **trueSpeed** IDL attribute must  $reflect^{p102}$  the **truespeed**<sup>p1412</sup> content attribute.

### **16.3.2 Frames** §<sup>p14</sup>

The **frameset** element acts as <u>the body element plat</u> in documents that use frames.

The <u>frameset<sup>p1413</sup></u> element must implement the <u>HTMLFrameSetElement<sup>p1413</sup></u> interface.

```
(IDL [Exposed=Window]
interface HTMLFrameSetElement : HTMLElement {
   [HTMLConstructor] constructor();
   [CEReactions] attribute DOMString cols;
   [CEReactions] attribute DOMString rows;
  };
HTMLFrameSetElement includes WindowEventHandlers;
```

The **cols** and **rows** IDL attributes of the <u>frameset</u><sup>p1413</sup> element must <u>reflect<sup>p102</sup></u> the respective content attributes of the same name.

The <u>frameset <sup>p1413</sup></u> element exposes as <u>event handler content attributes <sup>p1119</sup></u> a number of the <u>event handlers <sup>p1117</sup></u> of the <u>Window <sup>p913</sup></u> object. It also mirrors their <u>event handler IDL attributes <sup>p1118</sup></u>.

The <u>event handlers  $p^{1117}$ </u> of the <u>Window  $p^{913}$ </u> object named by the <u>Window-reflecting body element event handler set  $p^{1126}$ , exposed on the <u>frameset  $p^{1413}$ </u> element, replace the generic <u>event handlers  $p^{1117}$ </u> with the same names normally supported by <u>HTML elements  $p^{45}$ </u>.</u>

The **frame** element has a <u>content navigable<sup>p981</sup></u> similar to the <u>iframe<sup>p387</sup></u> element, but rendered within a <u>frameset<sup>p1413</sup></u> element.

The <u>frame<sup>p1413</sup> HTML element insertion steps<sup>p45</sup></u>, given *insertedNode*, are:

- 1. If *insertedNode*'s is not <u>in a document tree</u>, then return.
- 2. If *insertedNode*'s <u>root</u>'s <u>browsing context</u><sup>p988</sup> is null, then return.

- 3. <u>Create a new child navigable<sup>p981</sup></u> for *insertedNode*.
- 4. <u>Process the frame attributes<sup>p1414</sup></u> for *insertedNode*, with *initialInsertion<sup>p1414</sup>* set to true.

The <u>frame<sup>p1413</sup> HTML element removing steps<sup>p45</sup></u>, given *removedNode*, are to <u>destroy a child navigable<sup>p984</sup></u> given *removedNode*.

Whenever a <u>frame</u><sup>p1413</sup></sup> element with a non-null <u>content navigable</u><sup><math>p981</sup> has its src attribute set, changed, or removed, the user agent must process the <u>frame attributes</u><sup>p1414</sup>.</sup></sup></sup>

To process the frame attributes for an element element, with an optional boolean initialInsertion:

- Let *url* be the result of running the <u>shared attribute processing steps for iframe and frame elements<sup>p390</sup></u> given *element* and *initialInsertion*.
- 2. If *url* is null, then return.
- 3. If *url* matches about:blank<sup>p95</sup> and *initialInsertion* is true, then:
  - 1. <u>Fire an event named load<sup>p1451</sup> at element</u>.
  - 2. Return.
- 4. <u>Navigate an iframe or frame p391</u> given *element*, *url*, and the empty string.

The <u>frame plana</u> element potentially delays the load event p391.

The <u>frame p1413</u> element must implement the <u>HTMLFrameElement p1414</u> interface.

```
(DL [Exposed=Window]
interface HTMLFrameElement : HTMLElement {
    [HTMLConstructor] constructor();
    [CEReactions] attribute DOMString name;
    [CEReactions] attribute DOMString scrolling;
    [CEReactions] attribute USVString src;
    [CEReactions] attribute USVString frameBorder;
    [CEReactions] attribute USVString longDesc;
    [CEReactions] attribute boolean noResize;
    readonly attribute Document? contentDocument;
    readonly attribute WindowProxy? contentWindow;
    [CEReactions] attribute [LegacyNullToEmptyString] DOMString marginHeight;
    [CEReactions] attribute [LegacyNullToEmptyString] DOMString marginHeight;
    [CEReactions] attribute [LegacyNullToEmptyString] DOMString marginWidth;
  };
```

The name, scrolling, and src IDL attributes of the  $\underline{frame^{p1413}}$  element must  $\underline{reflect^{p102}}$  the respective content attributes of the same name. For the purposes of reflection, the  $\underline{frame^{p1413}}$  element's src content attribute is defined as containing a URL.

The **frameBorder** IDL attribute of the **frame**<sup>p1413</sup> element must **reflect**<sup>p102</sup> the element's frameborder content attribute.

The **longDesc** IDL attribute of the <u>frame<sup>p1413</sup></u> element must <u>reflect<sup>p102</sup></u> the element's longdesc content attribute, which for the purposes of reflection is defined as containing a <u>URL</u>.

The **noResize** IDL attribute of the **frame**<sup>p1413</sup> element must **reflect**<sup>p102</sup> the element's noresize content attribute.

The marginHeight IDL attribute of the frame<sup>p1413</sup> element must reflect<sup>p102</sup> the element's marginheight content attribute.

The marginWidth IDL attribute of the <u>frame<sup>p1413</sup></u> element must <u>reflect<sup>p102</sup></u> the element's marginwidth content attribute.

The contentDocument getter steps are to return this's content document<sup>p981</sup>.

The **contentWindow** getter steps are to return <u>this</u>'s <u>content window</u><sup>p981</sup>.

# 16.3.3 Other elements, attributes and APIs §p14

User agents must treat  $acronym^{p1406}$  elements in a manner equivalent to  $abbr^{p266}$  elements in terms of semantics and for purposes of rendering.

```
IDL partial interface HTMLAnchorElement {
    [CEReactions] attribute DOMString coords;
    [CEReactions] attribute DOMString name;
    [CEReactions] attribute DOMString rev;
    [CEReactions] attribute DOMString shape;
  };
```

The coords, charset, name, rev, and shape IDL attributes of the  $a^{p254}$  element must reflect plot the respective content attributes of the same name.

(IDL partial interface HTMLAreaElement {
 [CEReactions] attribute boolean noHref;
 };

The **noHref** IDL attribute of the area  $p^{1468}$  element must reflect  $p^{102}$  the element's nohref  $p^{1468}$  content attribute.

<pre>partial interface HTMLBodyElement {</pre>									
[CEReactions]	attribute	[LegacyNullToEmptyString]	DOMString	text;					
[CEReactions]	attribute	[LegacyNullToEmptyString]	DOMString	link;					
[CEReactions]	attribute	[LegacyNullToEmptyString]	DOMString	vLink;					
[CEReactions]	attribute	[LegacyNullToEmptyString]	DOMString	aLink;					
[CEReactions]	attribute	[LegacyNullToEmptyString]	DOMString	<u>bgColor;</u>					
[CEReactions]	attribute	DOMString <u>background;</u>							
};									

The **text** IDL attribute of the body<sup>p202</sup> element must reflect<sup>p102</sup> the element's text<sup>p1410</sup> content attribute.

The **link** IDL attribute of the body<sup>p202</sup> element must reflect<sup>p102</sup> the element's link<sup>p1410</sup> content attribute.

The **aLink** IDL attribute of the body<sup>p202</sup> element must reflect<sup>p102</sup> the element's alink<sup>p1410</sup> content attribute.

The **vLink** IDL attribute of the **body**<sup>p202</sup> element must reflect<sup>p102</sup> the element's **vlink**<sup>p1419</sup> content attribute.

The **bgColor** IDL attribute of the body pressure element must reflect prive the element's bgcolor prive content attribute.

The **background** IDL attribute of the <u>body<sup>p202</sup></u> element must <u>reflect<sup>p102</sup></u> the element's <u>background<sup>p1411</sup></u> content attribute. (The <u>background<sup>p1411</sup></u> content is *not* defined to contain a <u>URL</u>, despite rules regarding its handling in the Rendering section above.)

```
partial interface HTMLBRElement {
    [CEReactions] attribute DOMString clear;
};
```

The **clear** IDL attribute of the  $br^{p296}$  element must <u>reflect^{p102}</u> the content attribute of the same name.

```
(IDL partial interface HTMLTableCaptionElement {
    [CEReactions] attribute DOMString align;
    };
```

The **align** IDL attribute of the <u>caption<sup>p482</sup></u> element must <u>reflect<sup>p102</sup></u> the content attribute of the same name.

```
(DL partial interface HTMLTableColElement {
    [CEReactions] attribute DOMString align;
    [CEReactions] attribute DOMString ch;
    [CEReactions] attribute DOMString chOff;
    [CEReactions] attribute DOMString vAlign;
    [CEReactions] attribute DOMString width;
  };
```

The **align** and **width** IDL attributes of the <u>col<sup>p484</sup></u> element must <u>reflect<sup>p102</sup></u> the respective content attributes of the same name.

The **ch** IDL attribute of the col<sup>p484</sup> element must reflect<sup>p102</sup> the element's char<sup>p1410</sup> content attribute.

The **ch0ff** IDL attribute of the  $col^{p484}$  element must <u>reflect<sup>p102</sup></u> the element's <u>charoff<sup>p1410</sup></u> content attribute.

The valign IDL attribute of the  $col^{p484}$  element must reflect<sup>p102</sup> the element's valign<sup>p1410</sup> content attribute.

User agents must treat  $\underline{dir}^{p1406}$  elements in a manner equivalent to  $\underline{ul}^{p236}$  elements in terms of semantics and for purposes of rendering.

The  $dir^{p1406}$  element must implement the <u>HTMLDirectoryElement^{p1416}</u> interface.

```
(IDL [Exposed=Window]
interface HTMLDirectoryElement : HTMLElement {
  [HTMLConstructor] constructor();
  [CEReactions] attribute boolean compact;
};
```

The **compact** IDL attribute of the dir<sup>p1406</sup> element must reflect<sup>p102</sup> the content attribute of the same name.

```
partial interface HTMLDivElement {
    [CEReactions] attribute DOMString align;
};
```

The **align** IDL attribute of the  $div^{p253}$  element must reflect<sup>p102</sup> the content attribute of the same name.

```
(IDL partial interface HTMLDListElement {
    [CEReactions] attribute boolean compact;
    };
```

The **compact** IDL attribute of the  $dl^{p241}$  element must <u>reflect^{p102}</u> the content attribute of the same name.

```
(IDL partial interface HTMLEmbedElement {
    [CEReactions] attribute DOMString align;
    [CEReactions] attribute DOMString name;
};
```

The name and align IDL attributes of the embed<sup>p396</sup> element must reflect<sup>p102</sup> the respective content attributes of the same name.

The  $font^{p1407}$  element must implement the <u>HTMLFontElement^{p1416}</u> interface.

```
(IDL [Exposed=Window]
interface HTMLFontElement : HTMLElement {
   [HTMLConstructor] constructor();
```

```
[CEReactions] attribute [LegacyNullToEmptyString] DOMString color;
[CEReactions] attribute DOMString face;
[CEReactions] attribute DOMString size;
};
```

The **color**, **face**, and **size** IDL attributes of the <u>font<sup>p1407</sup></u> element must <u>reflect<sup>p102</sup></u> the respective content attributes of the same name.

(IDL partial interface HTMLHeadingElement {
 [CEReactions] attribute DOMString align;
 };

The **align** IDL attribute of the  $h1^{p213}$ - $h6^{p213}$  elements must reflect<sup>p102</sup> the content attribute of the same name.

# Note

The **profile** IDL attribute on head<sup>p170</sup> elements (with the HTMLHeadElement<sup>p170</sup> interface) is intentionally omitted. Unless so required by another applicable specification<sup>p71</sup>, implementations would therefore not support this attribute. (It is mentioned here as it was defined in a previous version of DOM.)

```
(IDL partial interface HTMLHRElement {
    [CEReactions] attribute DOMString align;
    [CEReactions] attribute DOMString color;
    [CEReactions] attribute boolean noShade;
    [CEReactions] attribute DOMString size;
    [CEReactions] attribute DOMString width;
  };
```

The **align**, **color**, **size**, and **width** IDL attributes of the <u>hr<sup>p228</sup></u> element must <u>reflect<sup>p102</sup></u> the respective content attributes of the same name.

The **noShade** IDL attribute of the  $hr_{p228}^{p228}$  element must reflect<sup>p102</sup> the element's noshade<sup>p1410</sup> content attribute.

```
partial interface HTMLHtmlElement {
    [CEReactions] attribute DOMString version;
};
```

The **version** IDL attribute of the <u>html<sup>p169</sup></u> element must <u>reflect<sup>p102</sup></u> the content attribute of the same name.

```
(DL partial interface HTMLIFrameElement {
    [CEReactions] attribute DOMString align;
    [CEReactions] attribute DOMString scrolling;
    [CEReactions] attribute DOMString frameBorder;
    [CEReactions] attribute USVString longDesc;
    [CEReactions] attribute [LegacyNullToEmptyString] DOMString marginHeight;
    [CEReactions] attribute [LegacyNullToEmptyString] DOMString marginWidth;
};
```

The align and scrolling IDL attributes of the iframe<sup>p387</sup> element must reflect<sup>p102</sup> the respective content attributes of the same name.

The **frameBorder** IDL attribute of the <u>iframe<sup>p387</sup></u> element must <u>reflect<sup>p102</sup></u> the element's <u>frameborder<sup>p1410</sup></u> content attribute.

The **longDesc** IDL attribute of the <u>iframe<sup>p387</sup></u> element must <u>reflect<sup>p102</sup></u> the element's <u>longdesc<sup>p1408</sup></u> content attribute, which for the purposes of reflection is defined as containing a <u>URL</u>.

The marginHeight IDL attribute of the iframe<sup>p387</sup> element must reflect<sup>p102</sup> the element's marginheight<sup>p1410</sup> content attribute.

The marginWidth IDL attribute of the iframe<sup>p387</sup> element must reflect<sup>p102</sup> the element's marginwidth<sup>p1410</sup> content attribute.

```
partial interface HTMLImageElement {
    [CEReactions] attribute DOMString name;
    [CEReactions] attribute USVString lowsrc;
    [CEReactions] attribute DOMString align;
    [CEReactions] attribute unsigned long hspace;
    [CEReactions] attribute USVString longDesc;
    [CEReactions] attribute [LegacyNullToEmptyString] DOMString border;
    };
```

The name, align, border, hspace, and vspace IDL attributes of the  $img^{p343}$  element must reflect <sup>p102</sup> the respective content attributes of the same name.

The **longDesc** IDL attribute of the  $img^{p343}$  element must reflect<sup>p102</sup> the element's longdesc<sup>p1408</sup> content attribute, which for the purposes of reflection is defined as containing a URL.

The **lowsrc** IDL attribute of the  $img^{p343}$  element must reflect<sup>p102</sup> the element's <u>lowsrc<sup>p1408</sup></u> content attribute, which for the purposes of reflection is defined as containing a <u>URL</u>.

```
(IDL partial interface HIMLInputElement {
    [CEReactions] attribute DOMString align;
    [CEReactions] attribute DOMString useMap;
};
```

The **align** IDL attribute of the <u>input<sup>p517</sup></u> element must <u>reflect<sup>p102</sup></u> the content attribute of the same name.

The **useMap** IDL attribute of the <u>input<sup>p517</sup></u> element must <u>reflect<sup>p102</sup></u> the element's <u>usemap<sup>p1408</sup></u> content attribute.

```
(IDL partial interface HTMLLegendElement {
    [CEReactions] attribute DOMString align;
    };
```

The **align** IDL attribute of the <u>legend<sup>p592</sup></u> element must <u>reflect<sup>p102</sup></u> the content attribute of the same name.

```
partial interface HTMLLIElement {
    [CEReactions] attribute DOMString type;
};
```

The type IDL attribute of the  $li^{p238}$  element must reflect<sup>p102</sup> the content attribute of the same name.

```
IDL partial interface HTMLLinkElement {
    [CEReactions] attribute DOMString charset;
    [CEReactions] attribute DOMString rev;
    [CEReactions] attribute DOMString target;
  };
```

The **charset**, **rev**, and **target** IDL attributes of the <u>link<sup>p174</sup></u> element must <u>reflect<sup>p102</sup></u> the respective content attributes of the same name.

User agents must treat <u>listing</u><sup>p1406</sup> elements in a manner equivalent to  $pre^{p230}$  elements in terms of semantics and for purposes of rendering.

```
(IDL partial interface HTMLMenuElement {
    [CEReactions] attribute boolean compact;
    };
```

The compact IDL attribute of the menu<sup>p237</sup> element must reflect<sup>p102</sup> the content attribute of the same name.

(IDL partial interface HTMLMetaElement {
 [CEReactions] attribute DOMString scheme;
 };

User agents may treat the <u>scheme<sup>p1408</sup></u> content attribute on the <u>meta<sup>p186</sup></u> element as an extension of the element's <u>name<sup>p187</sup></u> content attribute when processing a <u>meta<sup>p186</sup></u> element with a <u>name<sup>p187</sup></u> attribute whose value is one that the user agent recognizes as supporting the <u>scheme<sup>p1408</sup></u> attribute.

User agents are encouraged to ignore the <u>scheme<sup>p1408</sup></u> attribute and instead process the value given to the metadata name as if it had been specified for each expected value of the <u>scheme<sup>p1408</sup></u> attribute.

#### Example

For example, if the user agent acts on meta<sup>p186</sup> elements with name<sup>p187</sup> attributes having the value "eGMS.subject.keyword", and knows that the <u>scheme<sup>p1408</sup></u> attribute is used with this metadata name, then it could take the <u>scheme<sup>p1408</sup></u> attribute into account, acting as if it was an extension of the <u>name<sup>p187</sup></u> attribute. Thus the following two <u>meta<sup>p186</sup></u> elements could be treated as two elements giving values for two different metadata names, one consisting of a combination of "eGMS.subject.keyword" and "LGCL", and the other consisting of a combination of "eGMS.subject.keyword" and "CRLY":

```
<!-- this markup is invalid -->
<meta name="eGMS.subject.keyword" scheme="LGCL" content="Abandoned vehicles">
<meta name="eGMS.subject.keyword" scheme="ORLY" content="Mah car: kthxbye">
```

The suggested processing of this markup, however, would be equivalent to the following:

```
<meta name="eGMS.subject.keyword" content="Abandoned vehicles">
<meta name="eGMS.subject.keyword" content="Mah car: kthxbye">
```

The scheme IDL attribute of the meta<sup>p186</sup></sup> element must reflect<sup>p102</sup> the content attribute of the same name.

```
(IDL partial interface HTMLObjectElement {
```

```
[CEReactions] attribute DOMString align;
[CEReactions] attribute DOMString archive;
[CEReactions] attribute DOMString code;
[CEReactions] attribute boolean declare;
[CEReactions] attribute unsigned long hspace;
[CEReactions] attribute DOMString standby;
[CEReactions] attribute unsigned long vspace;
[CEReactions] attribute DOMString codeBase;
[CEReactions] attribute DOMString codeType;
[CEReactions] attribute DOMString useMap;
[CEReactions] attribute [LegacyNullToEmptyString] DOMString border;
};
```

The **align**, **archive**, **border**, **code**, **declare**, **hspace**, **standby**, and **vspace** IDL attributes of the <u>object<sup>p398</sup></u> element must <u>reflect<sup>p102</sup></u> the respective content attributes of the same name.

The **codeBase** IDL attribute of the <u>object<sup>p398</sup></u> element must <u>reflect<sup>p102</sup></u> the element's <u>codebase<sup>p1499</sup></u> content attribute, which for the purposes of reflection is defined as containing a <u>URL</u>.

The **codeType** IDL attribute of the <u>object<sup>p398</sup></u> element must <u>reflect<sup>p102</sup></u> the element's <u>codetype<sup>p1409</sup></u> content attribute.

The **useMap** IDL attribute must reflect <sup>p102</sup> the usemap  $p^{470}$  content attribute.

IDL partial interface HTMLOListElement {
 [CEReactions] attribute boolean compact;
};

The **compact** IDL attribute of the ol<sup>p235</sup> element must reflect<sup>p102</sup> the content attribute of the same name.

(IDL partial interface HTMLParagraphElement {
 [CEReactions] attribute DOMString align;
 };

The **align** IDL attribute of the  $p^{p226}$  element must reflect <sup>p102</sup> the content attribute of the same name.

The param<sup>p1406</sup> element must implement the <u>HTMLParamElement p1420</u> interface.

```
IDL [Exposed=Window]
interface HTMLParamElement : HTMLElement {
   [HTMLConstructor] constructor();

   [CEReactions] attribute DOMString name;
   [CEReactions] attribute DOMString value;
   [CEReactions] attribute DOMString type;
   [CEReactions] attribute DOMString valueType;
};
```

The **name**, **value**, and **type** IDL attributes of the <u>param<sup>p1406</sup></u> element must <u>reflect<sup>p102</sup></u> the respective content attributes of the same name.

The **valueType** IDL attribute of the param<sup>p1406</sup> element must reflect<sup>p102</sup> the element's valuetype content attribute.

User agents must treat <u>plaintext<sup>p1406</sup></u> elements in a manner equivalent to <u>pre<sup>p230</sup></u> elements in terms of semantics and for purposes of rendering. (The parser has special behavior for this element, though.)

IDL partial interface HTMLPreElement {
 [CEReactions] attribute long width;
};

The width IDL attribute of the pre<sup>p230</sup></sup> element must reflect<sup>p102</sup> the content attribute of the same name.

```
(IDL partial interface HTMLStyleElement {
    [CEReactions] attribute DOMString type;
};
```

The **type** IDL attribute of the style<sup>p197</sup> element must reflect<sup>p102</sup> the element's type<sup>p1409</sup> content attribute.

```
IDL partial interface HIMLScriptElement {
    [CEReactions] attribute DOMString charset;
    [CEReactions] attribute DOMString event;
    [CEReactions] attribute DOMString htmlFor;
  };
```

The charset and event IDL attributes of the script p648 element must reflect p102 the respective content attributes of the same name.

The **htmlFor** IDL attribute of the script<sup>p648</sup> element must reflect<sup>p102</sup> the element's for<sup>p1409</sup> content attribute.

```
partial interface HTMLTableElement {
   [CEReactions] attribute DOMString align;
   [CEReactions] attribute DOMString border;
   [CEReactions] attribute DOMString frame;
   [CEReactions] attribute DOMString rules;
   [CEReactions] attribute DOMString summary;
   [CEReactions] attribute DOMString width;
   [CEReactions] attribute [LegacyNullToEmptyString] DOMString cellPadding;
   [CEReactions] attribute [LegacyNullToEmptyString] DOMString cellSpacing;
   };
```

The **align**, **border**, **frame**, **summary**, **rules**, and **width**, IDL attributes of the <u>table<sup>p474</sup></u> element must <u>reflect<sup>p102</sup></u> the respective content attributes of the same name.

The **bgColor** IDL attribute of the <u>table<sup>p474</sup></u> element must <u>reflect<sup><math>p102</sup></u> the element's <u>bgcolor<sup><math>p1411</sup></u> content attribute.</u></sup></u></sup></u></sup>

The **cellPadding** IDL attribute of the <u>table<sup>p474</sup></u> element must <u>reflect<sup>p102</sup></u> the element's <u>cellpadding<sup>p1411</sup></u> content attribute.

The **cellSpacing** IDL attribute of the <u>table<sup>p474</sup></u> element must <u>reflect<sup>p102</sup></u> the element's <u>cellspacing<sup>p1411</sup></u> content attribute.

```
(IDL partial interface HTMLTableSectionElement {
    [CEReactions] attribute DOMString align;
    [CEReactions] attribute DOMString ch;
    [CEReactions] attribute DOMString chOff;
    [CEReactions] attribute DOMString vAlign;
  };
```

The **align** IDL attribute of the <u>tbody</u><sup>p485</sup>, <u>thead</u><sup>p486</sup>, and <u>tfoot</u><sup>p487</sup> elements must <u>reflect<sup>p102</sup></u> the content attribute of the same name.

The **ch** IDL attribute of the <u>tbody</u><sup>p485</sup>, <u>thead</u><sup>p486</sup>, and <u>tfoot</u><sup>p487</sup> elements must <u>reflect</u><sup>p102</sup> the elements' <u>char</u><sup>p1411</sup> content attributes.

The **ch0ff** IDL attribute of the <u>tbody <sup>p485</sup></u>, <u>thead <sup>p486</sup></u>, and <u>tfoot <sup>p487</sup></u> elements must <u>reflect <sup>p102</sup></u> the elements' <u>charoff <sup>p1411</sup></u> content attributes.

The valign IDL attribute of the <u>tbody</u>  $p^{485}$ , <u>thead</u>  $p^{486}$ , and <u>tfoot</u>  $p^{487}$  element must <u>reflect</u>  $p^{102}$  the elements' <u>valign</u>  $p^{1411}$  content attributes.

```
(IDL partial interface HIMLTableCellElement {
    [CEReactions] attribute DOMString align;
    [CEReactions] attribute DOMString axis;
    [CEReactions] attribute DOMString height;
    [CEReactions] attribute DOMString width;
    [CEReactions] attribute DOMString ch;
    [CEReactions] attribute DOMString ch;
    [CEReactions] attribute DOMString ch0ff;
```

```
[CEReactions] attribute boolean noWrap;
[CEReactions] attribute DOMString vAlign;
[CEReactions] attribute [LegacyNullToEmptyString] DOMString bgColor;
};
```

The align, axis, height, and width IDL attributes of the  $td^{p490}$  and  $th^{p491}$  elements must reflect<sup>p102</sup> the respective content attributes of the same name.

The **ch** IDL attribute of the  $td^{p490}$  and  $th^{p491}$  elements must <u>reflect<sup>p102</sup></u> the elements' <u>char</u><sup>p1411</sup> content attributes.

The **ch0ff** IDL attribute of the  $td^{p490}$  and  $th^{p491}$  elements must <u>reflect<sup>p102</sup></u> the elements' <u>charoff<sup>p1411</sup></u> content attributes.

The **noWrap** IDL attribute of the  $td^{p490}$  and  $th^{p491}$  elements must reflect<sup>p102</sup> the elements' nowrap<sup>p1411</sup> content attributes.

The vAlign IDL attribute of the  $td^{p490}$  and  $th^{p491}$  elements must reflect<sup>p102</sup> the elements' valign<sup>p1411</sup> content attributes.

The **bgColor** IDL attribute of the  $td^{p490}$  and  $th^{p491}$  elements must reflect<sup>p102</sup> the elements' bgcolor<sup>p1411</sup> content attributes.

```
(DL partial interface HTMLTableRowElement {
    [CEReactions] attribute DOMString align;
    [CEReactions] attribute DOMString ch;
    [CEReactions] attribute DOMString chOff;
    [CEReactions] attribute DOMString vAlign;
    [CEReactions] attribute [LegacyNullToEmptyString] DOMString bgColor;
};
```

The **align** IDL attribute of the  $tr^{p488}$  element must reflect <sup>p102</sup> the content attribute of the same name.

The **ch** IDL attribute of the  $tr^{p488}$  element must <u>reflect<sup>p102</sup></u> the element's <u>char</u><sup>p1411</sup> content attribute.

The **ch0ff** IDL attribute of the  $tr^{p488}$  element must <u>reflect</u><sup>p102</sup> the element's <u>charoff</u><sup>p1411</sup> content attribute.

The valign IDL attribute of the  $tr^{p488}$  element must reflect <sup>p102</sup> the element's valign <sup>p1411</sup> content attribute.

The **bgColor** IDL attribute of the  $tr^{p488}$  element must <u>reflect^{p102}</u> the element's <u>bgcolor</u><sup>p1411</sup> content attribute.

```
IDL partial interface HTMLUListElement {
    [CEReactions] attribute boolean compact;
    [CEReactions] attribute DOMString type;
};
```

The **compact** and **type** IDL attributes of the <u>ul<sup>p236</sup></u> element must <u>reflect<sup>p102</sup></u> the respective content attributes of the same name.

User agents must treat  $xmp^{p1407}$  elements in a manner equivalent to  $pre^{p230}$  elements in terms of semantics and for purposes of rendering. (The parser has special behavior for this element though.)

```
(IDL partial interface Document {
    [CEReactions] attribute [LegacyNullToEmptyString] DOMString fgColor;
    [CEReactions] attribute [LegacyNullToEmptyString] DOMString linkColor;
    [CEReactions] attribute [LegacyNullToEmptyString] DOMString alinkColor;
    [CEReactions] attribute [LegacyNullToEmptyString] DOMString alinkColor;
    [CEReactions] attribute [LegacyNullToEmptyString] DOMString bgColor;
    [SameObject] readonly attribute HTMLCollection anchors;
```

```
[SameObject] readonly attribute HTMLCollection applets;
undefined clear();
undefined captureEvents();
undefined releaseEvents();
[SameObject] readonly attribute HTMLAllCollection all;
};
```

The attributes of the <u>Document<sup>p128</sup></u> object listed in the first column of the following table must <u>reflect<sup>p102</sup></u> the content attribute on the body element<sup>p134</sup> with the name given in the corresponding cell in the second column on the same row, if <u>the body element<sup>p134</sup></u> is a <u>body<sup>p202</sup></u> element (as opposed to a <u>frameset<sup>p1413</sup></u> element). When there is no <u>body element<sup>p134</sup></u> or if it is a <u>frameset<sup>p1413</sup></u> element, the attributes must instead return the empty string on getting and do nothing on setting.

IDL attribute	Content attribute
fgColor	text <sup>p1410</sup>
linkColor	link <sup>p1410</sup>
vlinkColor	vlink <sup>p1410</sup>
alinkColor	alink <sup>p1410</sup>
bgColor	bgcolor <sup>p1410</sup>

The **anchors** attribute must return an <u>HTMLCollection</u> rooted at the <u>Document<sup>p128</sup></u> node, whose filter matches only  $a^{p254}$  elements with <u>name<sup>p1407</sup></u> attributes.

The **applets** attribute must return an <u>HTMLCollection</u> rooted at the <u>Document<sup>p128</sup></u> node, whose filter matches nothing. (It exists for historical reasons.)

The clear(), captureEvents(), and releaseEvents() methods must do nothing.

The **all** attribute must return an <u>HTMLAllCollection<sup>p110</sup></u> rooted at the <u>Document<sup>p128</sup></u> node, whose filter matches all elements.

```
(IDL partial interface Window {
    undefined captureEvents();
    undefined releaseEvents();
    [Replaceable, SameObject] readonly attribute External external;
};
```

The captureEvents() and releaseEvents() methods must do nothing.

The **external** attribute of the <u>Window<sup>p913</sup></u> interface must return an instance of the <u>External<sup>p1423</sup></u> interface:

```
(IDL [Exposed=Window]
interface External {
    undefined AddSearchProvider();
    undefined IsSearchProviderInstalled();
};
```

The AddSearchProvider() and IsSearchProviderInstalled() methods must do nothing.

# **17 IANA considerations** §<sup>p14</sup>

# **17.1 text/html** §<sup>p14</sup>

This registration is for community review and will be submitted to the IESG for review, approval, and registration with IANA.

#### Type name:

text

#### Subtype name:

html

#### **Required parameters:**

No required parameters

#### **Optional parameters:**

charset

The charset parameter may be provided to specify the <u>document's character encoding</u>, overriding any <u>character encoding</u> <u>declarations<sup>p196</sup></u> in the document other than a Byte Order Mark (BOM). The parameter's value must be an <u>ASCII case-insensitive</u> match for the string "utf-8". [ENCODING]<sup>p1458</sup>

### **Encoding considerations:**

8bit (see the section on character encoding declarations<sup>p196</sup>)

# Security considerations:

Entire novels have been written about the security considerations that apply to HTML documents. Many are listed in this document, to which the reader is referred for more details. Some general concerns bear mentioning here, however:

HTML is scripted language, and has a large number of APIs (some of which are described in this document). Script can expose the user to potential risks of information leakage, credential leakage, cross-site scripting attacks, cross-site request forgeries, and a host of other problems. While the designs in this specification are intended to be safe if implemented correctly, a full implementation is a massive undertaking and, as with any software, user agents are likely to have security bugs.

Even without scripting, there are specific features in HTML which, for historical reasons, are required for broad compatibility with legacy content but that expose the user to unfortunate security problems. In particular, the  $img^{p343}$  element can be used in conjunction with some other features as a way to effect a port scan from the user's location on the Internet. This can expose local network topologies that the attacker would otherwise not be able to determine.

HTML relies on a compartmentalization scheme sometimes known as the *same-origin policy*. An <u>origin<sup>p890</sup></u> in most cases consists of all the pages served from the same host, on the same port, using the same protocol.

It is critical, therefore, to ensure that any untrusted content that forms part of a site be hosted on a different origin p<sup>890</sup> than any sensitive content on that site. Untrusted content can easily spoof any other page on the same origin, read data from that origin, cause scripts in that origin to execute, submit forms to and from that origin even if they are protected from cross-site request forgery attacks by unique tokens, and make use of any third-party resources exposed to or rights granted to that origin.

#### Interoperability considerations:

Rules for processing both conforming and non-conforming content are defined in this specification.

#### **Published specification:**

This document is the relevant specification. Labeling a resource with the  $text/html^{p1424}$  type asserts that the resource is an HTML document using the HTML syntax<sup>p1240</sup>.

# Applications that use this media type:

Web browsers, tools for processing web content, HTML authoring tools, search engines, validators.

#### Additional information:

#### Magic number(s):

No sequence of bytes can uniquely identify an HTML document. More information on detecting HTML documents is available in *MIME Sniffing*. [MIMESNIFE]<sup>p1460</sup>

### File extension(s):

"html" and "htm" are commonly, but certainly not exclusively, used as the extension for HTML documents.

#### Macintosh file type code(s):

TEXT

### Person & email address to contact for further information:

Ian Hickson <ian@hixie.ch>

#### Intended usage:

Common

#### **Restrictions on usage:**

No restrictions apply.

### Author:

Ian Hickson <ian@hixie.ch>

#### **Change controller:**

W3C

<u>Fragments</u> used with <u>text/html</u><sup>p1424</sup> resources either refer to the <u>indicated part</u><sup>p1043</sup> of the corresponding <u>Document</u><sup>p128</sup>, or provide state information for in-page scripts.

# 17.2 multipart/x-mixed-replace Sp14

This registration is for community review and will be submitted to the IESG for review, approval, and registration with IANA.

#### Type name:

multipart

#### Subtype name:

x-mixed-replace

#### **Required parameters:**

boundary (defined in RFC2046) [RFC2046]<sup>p1461</sup>

#### **Optional parameters:**

No optional parameters.

#### **Encoding considerations:**

binary

#### Security considerations:

Subresources of a <u>multipart/x-mixed-replace<sup>p1425</sup></u> resource can be of any type, including types with non-trivial security implications such as <u>text/html<sup>p1424</sup></u>.

#### Interoperability considerations:

None.

# **Published specification:**

This specification describes processing rules for web browsers. Conformance requirements for generating resources with this type are the same as for multipart/mixed<sup>p1453</sup>. [RFC2046]<sup>p1461</sup>

### Applications that use this media type:

This type is intended to be used in resources generated by web servers, for consumption by web browsers.

#### Additional information:

# Magic number(s):

No sequence of bytes can uniquely identify a <u>multipart/x-mixed-replace<sup>p1425</sup></u> resource.

#### File extension(s):

No specific file extensions are recommended for this type.

#### Macintosh file type code(s):

No specific Macintosh file type codes are recommended for this type.

#### Person & email address to contact for further information:

Ian Hickson <ian@hixie.ch>

#### Intended usage:

Common

# Restrictions on usage:

No restrictions apply.

# Author:

Ian Hickson <ian@hixie.ch>

#### Change controller:

W3C

Fragments used with multipart/x-mixed-replace<sup>p1425</sup> resources apply to each body part as defined by the type used by that body part.

# 17.3 application/xhtml+xml §p14

This registration is for community review and will be submitted to the IESG for review, approval, and registration with IANA.

#### Type name:

application

#### Subtype name:

xhtml+xml

# **Required parameters:**

Same as for application/xml<sup>p1453</sup> [RFC7303]<sup>p1461</sup>

#### **Optional parameters:**

Same as for application/xml<sup>p1453</sup> [RFC7303]<sup>p1461</sup>

### **Encoding considerations:**

Same as for application/xml<sup>p1453</sup> [RFC7303]<sup>p1461</sup>

#### Security considerations:

Same as for application/xml<sup>p1453</sup> [RFC7303]<sup>p1461</sup>

# Interoperability considerations:

Same as for application/xml<sup>p1453</sup> [RFC7303]<sup>p1461</sup>

### **Published specification:**

Labeling a resource with the application/xhtml+xml<sup>p1426</sup> type asserts that the resource is an XML document that likely has a document element from the HTML namespace. Thus, the relevant specifications are *XML*, *Namespaces in XML*, and this specification. [XML]<sup>p1464</sup> [XMLNS]<sup>p1464</sup>

# Applications that use this media type:

Same as for application/xml<sup>p1453</sup> [RFC7303]<sup>p1461</sup>

#### Additional information:

# Magic number(s):

Same as for application/xml<sup>p1453</sup> [RFC7303]<sup>p1461</sup>

#### File extension(s):

"xhtml" and "xht" are sometimes used as extensions for XML resources that have a <u>document element</u> from the <u>HTML</u> <u>namespace</u>.

#### Macintosh file type code(s):

TEXT

#### Person & email address to contact for further information:

lan Hickson <ian@hixie.ch>

#### Intended usage:

Common

#### **Restrictions on usage:**

No restrictions apply.

# Author:

lan Hickson <ian@hixie.ch>

# **Change controller:**

W3C

Fragments used with application/xhtml+xml<sup>p1426</sup> resources have the same semantics as with any XML MIME type. [RFC7303]<sup>p1461</sup>

# **17.4 text/ping** §<sup>p14</sup>

This registration is for community review and will be submitted to the IESG for review, approval, and registration with IANA.

#### Type name:

text

#### Subtype name:

ping

# **Required parameters:**

No parameters

#### **Optional parameters:**

charset

The charset parameter may be provided. The parameter's value must be "utf-8". This parameter serves no purpose; it is only allowed for compatibility with legacy servers.

#### **Encoding considerations:**

Not applicable.

#### Security considerations:

If used exclusively in the fashion described in the context of hyperlink auditing<sup>p309</sup>, this type introduces no new security concerns.

#### Interoperability considerations:

Rules applicable to this type are defined in this specification.

#### **Published specification:**

This document is the relevant specification.

### Applications that use this media type:

Web browsers.

#### **Additional information:**

Magic number(s):

text/ping<sup>p1427</sup> resources always consist of the four bytes 0x50 0x49 0x4E 0x47 (`PING`).

# File extension(s):

No specific file extension is recommended for this type.

# Macintosh file type code(s):

No specific Macintosh file type codes are recommended for this type.

# Person & email address to contact for further information:

lan Hickson <ian@hixie.ch>

# Intended usage:

Common

# **Restrictions on usage:**

Only intended for use with HTTP POST requests generated as part of a web browser's processing of the ping<sup>p300</sup> attribute.

# Author:

lan Hickson <ian@hixie.ch>

#### **Change controller:**

W3C

<u>Fragments</u> have no meaning with  $\frac{\text{text}/\text{ping}^{\text{p1427}}}{\text{resources}}$ .

# **17.5** application/microdata+json §<sup>p14</sup>

This registration is for community review and will be submitted to the IESG for review, approval, and registration with IANA.

#### Type name:

application

#### Subtype name:

microdata+json

#### **Required parameters:**

Same as for application/json<sup>p1453</sup> [JSON]<sup>p1459</sup>

#### **Optional parameters:**

Same as for application/ison<sup>p1453</sup> [ISON]<sup>p1459</sup>

### **Encoding considerations:**

8bit (always UTF-8)

#### Security considerations:

Same as for application/json<sup>p1453</sup> [JSON]<sup>p1459</sup>

### Interoperability considerations:

Same as for application/json<sup>p1453</sup> [JSON]<sup>p1459</sup>

#### **Published specification:**

Labeling a resource with the application/microdata+json<sup>p1428</sup> type asserts that the resource is a JSON text that consists of an object with a single entry called "items" consisting of an array of entries, each of which consists of an object with an entry called "id" whose value is a string, an entry called "type" whose value is another string, and an entry called "properties" whose value is an object whose entries each have a value consisting of an array of either objects or strings, the objects being of the same form as the objects in the aforementioned "items" entry. Thus, the relevant specifications are *JSON* and this specification. [JSON]<sup>p1459</sup>

### Applications that use this media type:

Applications that transfer data intended for use with HTML's microdata feature, especially in the context of drag-and-drop, are the primary application class for this type.

# Additional information:

Magic number(s):

Same as for application/json<sup>p1453</sup> [JSON]<sup>p1459</sup>

#### File extension(s):

Same as for application/json<sup>p1453</sup> [JSON]<sup>p1459</sup>

# Macintosh file type code(s):

Same as for application/json<sup>p1453</sup> [JSON]<sup>p1459</sup>

# Person & email address to contact for further information:

Ian Hickson <ian@hixie.ch>

# Intended usage:

Common

# **Restrictions on usage:**

No restrictions apply.

#### Author:

Ian Hickson <ian@hixie.ch>

#### **Change controller:**

W3C

<u>Fragments</u> used with <u>application/microdata+json<sup>p1428</sup></u> resources have the same semantics as when used with <u>application/ json<sup>p1453</sup></u> (namely, at the time of writing, no semantics at all). [JSON]<sup>p1459</sup>

# 17.6 text/event-stream §p14

This registration is for community review and will be submitted to the IESG for review, approval, and registration with IANA.

#### Type name:

text

#### Subtype name:

event-stream

#### **Required parameters:**

No parameters

#### **Optional parameters:**

#### charset

The charset parameter may be provided. The parameter's value must be "utf-8". This parameter serves no purpose; it is only allowed for compatibility with legacy servers.

#### **Encoding considerations:**

8bit (always UTF-8)

#### Security considerations:

An event stream from an origin distinct from the origin of the content consuming the event stream can result in information leakage. To avoid this, user agents are required to apply CORS semantics. [FETCH]<sup>p1458</sup>

Event streams can overwhelm a user agent; a user agent is expected to apply suitable restrictions to avoid depleting local resources because of an overabundance of information from an event stream.

Servers can be overwhelmed if a situation develops in which the server is causing clients to reconnect rapidly. Servers should use a 5xx status code to indicate capacity problems, as this will prevent conforming clients from reconnecting automatically.

#### Interoperability considerations:

Rules for processing both conforming and non-conforming content are defined in this specification.

### **Published specification:**

This document is the relevant specification.

#### Applications that use this media type:

Web browsers and tools using web services.

# Additional information:

# Magic number(s):

No sequence of bytes can uniquely identify an event stream.

#### File extension(s):

No specific file extensions are recommended for this type.

#### Macintosh file type code(s):

No specific Macintosh file type codes are recommended for this type.

#### Person & email address to contact for further information:

Ian Hickson <ian@hixie.ch>

#### Intended usage:

Common

#### **Restrictions on usage:**

This format is only expected to be used by dynamic open-ended streams served using HTTP or a similar protocol. Finite resources are not expected to be labeled with this type.

#### Author:

Ian Hickson <ian@hixie.ch>

# **Change controller:**

W3C

Fragments have no meaning with <u>text/event-stream<sup>p1429</sup></u> resources.

# **17.7 web+ scheme prefix** $S^{p14}$

This section describes a convention for use with the IANA URI scheme registry. It does not itself register a specific scheme. [RFC7595]<sup>p1461</sup>

#### Scheme name:

Schemes starting with the four characters "web+" followed by one or more letters in the range a-z.

#### Status:

Permanent

### Scheme syntax:

Scheme-specific.

#### Scheme semantics:

Scheme-specific.

#### **Encoding considerations:**

All "web+" schemes should use UTF-8 encodings where relevant.

#### Applications/protocols that use this scheme name:

Scheme-specific.

# Interoperability considerations:

The scheme is expected to be used in the context of web applications.

### Security considerations:

Any web page is able to register a handler for all "web+" schemes. As such, these schemes must not be used for features intended to be core platform features (e.g., HTTP). Similarly, such schemes must not store confidential information in their URLs, such as usernames, passwords, personal information, or confidential project names.

#### Contact:

Ian Hickson <ian@hixie.ch>

#### **Change controller:**

Ian Hickson <ian@hixie.ch>

#### **References:**

Custom scheme handlers, HTML Living Standard: https://html.spec.whatwg.org/#custom-handlers



The following sections only cover conforming elements and features.

# Elements Sp14

This section is non-normative.

Element	Description	Categories	Parents†	Children	Attributes	Interface
a <u>p254</u>	Hyperlink	flow <sup>p147</sup> ; phrasing <sup>p148</sup> *; interactive <sup>p148</sup> ; palpable <sup>p148</sup>	phrasing <sup>p148</sup>	transparent <sup>p149</sup> *	<pre>globals<sup>p152</sup>; href<sup>p299</sup>; target<sup>p299</sup>; download<sup>p299</sup>; ping<sup>p300</sup>; rel<sup>p300</sup>; hreflang<sup>p300</sup>; type<sup>p300</sup>; referrerpolicy<sup>p300</sup></pre>	HTMLAnchorElement <sup>p255</sup>
abbr <sup>p266</sup>	Abbreviation	flow <sup>p147</sup> ; phrasing <sup>p148</sup> ; palpable <sup>p148</sup>	phrasing <sup>p148</sup>	phrasing <sup>p148</sup>	globals <sup>p152</sup>	HTMLElement <sup>p140</sup>
address <sup>p219</sup>	Contact information for a page or <u>article<sup>p203</sup></u> element	flow <sup>p147</sup> ; palpable <sup>p148</sup>	flow <sup>p147</sup>	flow <sup>p147</sup> *	globals <sup>p152</sup>	HTMLElement <sup>p140</sup>
area <sup>p468</sup>	Hyperlink or dead area on an image map	flow <sup>p147</sup> ; phrasing <sup>p148</sup>	phrasing <sup>p148</sup> *	empty	<pre>globals<sup>p152</sup>; alt<sup>p469</sup>; coords<sup>p469</sup>; shape<sup>p469</sup>; href<sup>p299</sup>; target<sup>p299</sup>; download<sup>p299</sup>; ping<sup>p300</sup>; rel<sup>p300</sup>; referrerpolicy<sup>p300</sup></pre>	HTMLAreaElement <sup>9468</sup>
article <sup>p203</sup>	Self- contained syndicatable or reusable composition	flow <sup>p147</sup> ; sectioning <sup>p147</sup> ; palpable <sup>p148</sup>	flow <sup>p147</sup>	flow <sup>p147</sup>	globals <sup>p152</sup>	HTMLElement <sup>,140</sup>
aside <sup>p211</sup>	Sidebar for tangentially related content	flow <sup>p147</sup> ; sectioning <sup>p147</sup> ; palpable <sup>p148</sup>	flow <sup>p147</sup>	flow <sup>p147</sup>	globals <sup>p152</sup>	HTMLElement <sup>p140</sup>
audio <sup>p407</sup>	Audio player	flow <sup>p147</sup> ; phrasing <sup>p148</sup> ; embedded <sup>p148</sup> ; interactive <sup>p148</sup> ; palpable <sup>p148</sup> *	phrasing <sup>p148</sup>	source <sup>p339</sup> *; track <sup>p408</sup> *; transparent <sup>p149</sup> *	<pre>globals<sup>p152</sup>; src<sup>p413</sup>; crossorigin<sup>p413</sup>; preload<sup>p426</sup>; autoplay<sup>p432</sup>; loop<sup>p429</sup>; muted<sup>p462</sup>; controls<sup>p460</sup></pre>	HTMLAudioElement <sup>p407</sup>
<u>b</u> <sup>p289</sup>	Keywords	flow <sup>p147</sup> ; phrasing <sup>p148</sup> ; palpable <sup>p148</sup>	phrasing <sup>p148</sup>	phrasing <sup>p148</sup>	globals <sup>p152</sup>	HTMLElement <sup>p140</sup>
base <sup>p172</sup>	Base URL and default target navigable <sup>p978</sup> for hyperlinks <sup>p299</sup> and forms <sup>p599</sup>	metadata <sup>p147</sup>	head <sup>p170</sup>	empty	globals <sup>p152</sup> ; href <sup>p173</sup> ; target <sup>p173</sup>	HTMLBaseElement <sup>p172</sup>
<u>bdi<sup>p293</sup></u>	Text directionality isolation	flow <sup>p147</sup> ; phrasing <sup>p148</sup> ; palpable <sup>p148</sup>	phrasing <sup>p148</sup>	phrasing <sup>p148</sup>	globals <sup>p152</sup>	HTMLElement <sup>p140</sup>
bdo <sup>p294</sup>	Text directionality formatting	flow <sup>p147</sup> ; phrasing <sup>p148</sup> ; palpable <sup>p148</sup>	phrasing <sup>p148</sup>	phrasing <sup>p148</sup>	globals <sup>p152</sup>	HTMLElement <sup>p140</sup>
<u>blockquote<sup>p232</sup></u>	A section quoted from another source	flow <sup>p147</sup> ; palpable <sup>p148</sup>	flow <sup>p147</sup>	flow <sup>p147</sup>	<pre>globals<sup>p152</sup>; cite<sup>p232</sup></pre>	HTMLQuoteElement <sup>p232</sup>
body <sup>p202</sup>	Document body	none	<u>html<sup>p169</sup></u>	flow <sup>p147</sup>	<pre>globals<sup>p152</sup>; onafterprint<sup>p1126</sup>; onbeforeprint<sup>p1126</sup>; onbeforeunload<sup>p1126</sup>;</pre>	HTMLBodyElement <sup>p202</sup>

Element	Description	Categories	Parents†	Children	Attributes	Interface
					<pre>onhashchange<sup>p1126</sup>; onlanguagechange<sup>p1126</sup>; onmessage<sup>p1126</sup>; onmessageerror<sup>p1126</sup>; onoffline<sup>p1126</sup>; ononline<sup>p1126</sup>; onpageswap<sup>p1126</sup>; onpagehide<sup>p1127</sup>; onpagereveal<sup>p1127</sup>; onpageshow<sup>p1127</sup>; onpopstate<sup>p1127</sup>; onrejectionhandled<sup>p1127</sup>; onstorage<sup>p1127</sup>; onunhandledrejection<sup>p1127</sup>; onunload<sup>p1127</sup></pre>	
br <sup>p296</sup>	Line break, e.g. in poem or postal address	flow <sup>p147</sup> ; phrasing <sup>p148</sup>	phrasing <sup>p148</sup>	empty	globals <sup>p152</sup>	HTMLBRElement <sup>p296</sup>
button <sup>p561</sup>	Button control	$      flow ^{p147}; \\ phrasing ^{p148}; \\ interactive ^{p148}; \\ listed ^{p510}; \\ labelable ^{p510}; \\ submittable ^{p510}; \\ form_{-} \\ associated ^{p510}; \\ palpable ^{p148} $	phrasing <sup>p148</sup>	phrasing <sup>p148</sup> *	<pre>globals<sup>p152</sup>; disabled<sup>p597</sup>; form<sup>p593</sup>; formaction<sup>p598</sup>; formenctype<sup>p599</sup>; formmethod<sup>p598</sup>; formnovalidate<sup>p599</sup>; formtarget<sup>p599</sup>; name<sup>p595</sup>; popovertarget<sup>p886</sup>; popovertargetaction<sup>p887</sup>; type<sup>p562</sup>; value<sup>p563</sup></pre>	HTMLButtonElement <sup>p562</sup>
<u>canvas</u> <sup>p671</sup>	Scriptable bitmap canvas	flow <sup>p147</sup> ; phrasing <sup>p148</sup> ; embedded <sup>p148</sup> ; palpable <sup>p148</sup>	phrasing <sup>p148</sup>	transparent <sup>p149</sup>	<pre>globals<sup>p152</sup>; width<sup>p672</sup>; height<sup>p672</sup></pre>	<u>HTMLCanvasElement<sup>p672</sup></u>
caption <sup>p482</sup>	Table caption	none	table <sup>p474</sup>	flow <sup>p147</sup> *	globals <sup>p152</sup>	HTMLTableCaptionElement <sup>p483</sup>
cite <sup>p262</sup>	Title of a work	flow <sup>p147</sup> ; phrasing <sup>p148</sup> ; palpable <sup>p148</sup>	phrasing <sup>p148</sup>	phrasing <sup>p148</sup>	globals <sup>p152</sup>	HTMLElement <sup>p140</sup>
<u>code<sup>p283</sup></u>	Computer code	flow <sup>p147</sup> ; phrasing <sup>p148</sup> ; palpable <sup>p148</sup>	phrasing <sup>p148</sup>	phrasing <sup>p148</sup>	globals <sup>p152</sup>	HTMLElement <sup>p140</sup>
<u>col<sup>p484</sup></u>	Table column	none	<u>colgroup<sup>p483</sup></u>	empty	globals <sup>p152</sup> ; span <sup>p485</sup>	HTMLTableColElement <sup>p484</sup>
<u>colgroup<sup>p483</sup></u>	Group of columns in a table	none	table <sup>p474</sup>	<u>col<sup>p484</sup>*;</u> <u>template<sup>p666</sup>*</u>	globals <sup>p152</sup> ; span <sup>p484</sup>	HTMLTableColElement <sup>p484</sup>
data <sup>p275</sup>	Machine- readable equivalent	flow <sup>p147</sup> ; phrasing <sup>p148</sup> ; palpable <sup>p148</sup>	phrasing <sup>p148</sup>	phrasing <sup>p148</sup>	globals <sup>p152</sup> ; value <sup>p275</sup>	HTMLDataElement <sup>p275</sup>
datalist <sup>p570</sup>	Container for options for <u>combo_box</u> <u>control<sup>p553</sup></u>	flow <sup>p147</sup> ; phrasing <sup>p148</sup>	phrasing <sup>p148</sup>	<pre>phrasing<sup>p148</sup>*; option<sup>p572</sup>*; script- supporting elements<sup>p149</sup>*</pre>	globals <sup>p152</sup>	HTMLDataListElement <sup>p570</sup>
dd <sup>p245</sup>	Content for corresponding dt <sup>p244</sup> element(s)	none	<u>dl<sup>p241</sup>; div<sup>p253</sup>*</u>	flow <sup>p147</sup>	<u>globals<sup>p152</sup></u>	HTMLElement <sup>p140</sup>
del <sup>p335</sup>	A removal from the document	flow <sup>p147</sup> ; phrasing <sup>p148</sup> *; palpable <sup>p148</sup>	phrasing <sup>p148</sup>	transparent <sup>p149</sup>	<pre>globals<sup>p152</sup>; cite<sup>p336</sup>; datetime<sup>p336</sup></pre>	HTMLModElement <sup>p336</sup>
details <sup>p632</sup>	Disclosure control for hiding details	flow <sup>p147</sup> ; interactive <sup>p148</sup> ; palpable <sup>p148</sup>	flow <sup>p147</sup>	<u>summary</u> <sup>p639</sup> *; flow <sup>p147</sup>	globals <sup>p152</sup> ; name <sup>p633</sup> ; open <sup>p633</sup>	HTMLDetailsElement <sup>p632</sup>
dfn <sup>p265</sup>	Defining instance	flow <sup>p147</sup> ; phrasing <sup>p148</sup> ; palpable <sup>p148</sup>	phrasing <sup>p148</sup>	phrasing <sup>p148</sup> *	globals <sup>p152</sup>	HTMLElement <sup>p140</sup>
dialog <sup>p642</sup>	Dialog box or window	flow <sup>p147</sup>	flow <sup>p147</sup>	flow <sup>p147</sup>	globals <sup>p152</sup> ; open <sup>p644</sup>	HTMLDialogElement <sup>p643</sup>
div <sup>p253</sup>	Generic flow container, or container for name-value groups in dl <sup>p241</sup> elements	flow <sup>p147</sup> ; palpable <sup>p148</sup>	flow <sup>p147</sup> ; dL <sup>p241</sup>	flow <sup>p147</sup>	<u>globals<sup>6152</sup></u>	HTMLDivElement <sup>p253</sup>
<b>dl</b> <sup>p241</sup>	Association	flow <sup>p147</sup> ;	flow <sup>p147</sup>	<u>dt<sup>p244</sup>*; dd<sup>p245</sup>*;</u>	globals <sup>p152</sup>	HTMLDListElement <sup>p241</sup>
		,			· ·	

Element	Description	Categories	Parents†	Children	Attributes	Interface
	list consisting of zero or more name- value groups	palpable <sup>p148</sup>		div <sup>p253</sup> *; script- supporting elements <sup>p149</sup>		
<u> t<sup>p244</sup></u>	Legend for corresponding dd <sup>p245</sup> element(s)	none	<u>dl<sup>p241</sup>; div<sup>p253</sup>*</u>	flow <sup>p147</sup> *	globals <sup>p152</sup>	HTMLElement <sup>p140</sup>
em <sup>p257</sup>	Stress emphasis	flow <sup>p147</sup> ; phrasing <sup>p148</sup> ; palpable <sup>p148</sup>	phrasing <sup>p148</sup>	phrasing <sup>p148</sup>	globals <sup>p152</sup>	HTMLElement <sup>p140</sup>
embed <sup>p396</sup>	Plugin <sup>p46</sup>	flow <sup>p147</sup> ; phrasing <sup>p148</sup> ; embedded <sup>p148</sup> ; interactive <sup>p148</sup> ; palpable <sup>p148</sup>	phrasing <sup>p148</sup>	empty	<pre>globals<sup>p152</sup>; src<sup>p396</sup>; type<sup>p396</sup>; width<sup>p474</sup>; height<sup>p474</sup>; any*</pre>	HTMLEmbedElement <sup>p396</sup>
ieldset <sup>p589</sup>	Group of form controls	$\frac{\text{flow}^{\text{p147}};}{\text{listed}^{\text{p510}};\text{ form-}}$ $\frac{\text{associated}^{\text{p510}};}{\text{palpable}^{\text{p148}}}$	flow <sup>p147</sup>	<u>legend<sup>p592</sup>*;</u> flow <sup>p147</sup>	<pre>globals<sup>p152</sup>; disabled<sup>p590</sup>; form<sup>p593</sup>; name<sup>p595</sup></pre>	HTMLFieldSetElement <sup>p590</sup>
figcaption <sup>p249</sup>	Caption for figure <sup>p246</sup>	none	figure <sup>p246</sup>	flow <sup>p147</sup>	globals <sup>p152</sup>	HTMLElement <sup>p140</sup>
igure <sup>p246</sup>	Figure with optional caption	flow <sup>p147</sup> ; palpable <sup>p148</sup>	flow <sup>p147</sup>	<pre>figcaption<sup>p249</sup>*; flow<sup>p147</sup></pre>	globals <sup>p152</sup>	HTMLElement <sup>p140</sup>
footer <sup>p217</sup>	Footer for a page or section	flow <sup>p147</sup> ; palpable <sup>p148</sup>	flow <sup>p147</sup>	flow <sup>p147</sup> *	globals <sup>p152</sup>	HTMLElement <sup>p140</sup>
form <sup>p510</sup>	User- submittable form	flow <sup>p147</sup> ; palpable <sup>p148</sup>	flow <sup>p147</sup>	flow <sup>p147</sup> *	<pre>globals<sup>p152</sup>; accept-charset<sup>p511</sup>; action<sup>p598</sup>; autocomplete<sup>p512</sup>; enctype<sup>p599</sup>; method<sup>p598</sup>; name<sup>p511</sup>; novalidate<sup>p599</sup>; rel<sup>p512</sup>; target<sup>p599</sup></pre>	HTMLFormElement <sup>p511</sup>
$h1^{p213}$ , $h2^{p213}$ , $h3^{p213}$ , $h4^{p213}$ , $h5^{p213}$ , $h6^{p213}$	Heading	flow <sup>p147</sup> ; heading <sup>p147</sup> ; palpable <sup>p148</sup>	<u>legend<sup>p592</sup>;</u> <u>summary<sup>p639</sup>;</u> flow <sup>p147</sup>	phrasing <sup>p148</sup>	globals <sup>p152</sup>	HTMLHeadingElement <sup>p214</sup>
1ead <sup>p170</sup>	Container for document metadata	none	<u>html<sup>p169</sup></u>	metadata content <sup>p147</sup> *	globals <sup>p152</sup>	HTMLHeadElement <sup>p170</sup>
ieader <sup>p215</sup>	Introductory or navigational aids for a page or section	flow <sup>p147</sup> ; palpable <sup>p148</sup>	flow <sup>p147</sup>	flow <sup>p147</sup> *	globals <sup>p152</sup>	HTMLElement <sup>p140</sup>
hgroup <sup>p215</sup>	Heading container	flow <sup>p147</sup> ; palpable <sup>p148</sup>	<pre>legend<sup>p592</sup>; summary<sup>p639</sup>; flow<sup>p147</sup></pre>	h1 <sup>p213</sup> ; h2 <sup>p213</sup> ; h3 <sup>p213</sup> ; h4 <sup>p213</sup> ; h5 <sup>p213</sup> ; h6 <sup>p213</sup> ; script- supporting elements <sup>p149</sup>	globals <sup>p152</sup>	HTMLElement <sup>p140</sup>
1r <sup>p228</sup>	Thematic break	flow <sup>p147</sup>	flow <sup>p147</sup>	empty	globals <sup>p152</sup>	HTMLHRElement <sup>p229</sup>
<b>1tml</b> <sup>p169</sup>	Root element	none	none*	<u>head</u> <sup>p170</sup> *; body <sup>p202</sup> *	<pre>globals<sup>p152</sup>; manifest<sup>p1408</sup></pre>	HTMLHtmlElement <sup>p169</sup>
p288	Alternate voice	flow <sup>p147</sup> ; phrasing <sup>p148</sup> ; palpable <sup>p148</sup>	phrasing <sup>p148</sup>	phrasing <sup>p148</sup>	globals <sup>p152</sup>	HTMLElement <sup>p140</sup>
iframe <sup>p387</sup>	<u>Child</u> navigable <sup>p981</sup>	flow <sup>p147</sup> ; phrasing <sup>p148</sup> ; embedded <sup>p148</sup> ; interactive <sup>p148</sup> ; palpable <sup>p148</sup>	phrasing <sup>p148</sup>	empty	<pre>globals<sup>p152</sup>; src<sup>p388</sup>; srcdoc<sup>p388</sup>; name<sup>p392</sup>; sandbox<sup>p392</sup>; allow<sup>p394</sup>; allowfullscreen<sup>p394</sup>; width<sup>p474</sup>; height<sup>p474</sup>; referrerpolicy<sup>p395</sup>; loading<sup>p395</sup></pre>	HTMLIFrameElement <sup>p388</sup>
img <sup>p343</sup>	Image	flow <sup>p147</sup> ; phrasing <sup>p148</sup> ; embedded <sup>p148</sup> ; interactive <sup>p148</sup> *; form- associated <sup>p510</sup> ;	phrasing <sup>p148</sup> ; picture <sup>p339</sup>	empty	<pre>globals<sup>p152</sup>; alt<sup>p344</sup>; srcset<sup>p344</sup>; sizes<sup>p344</sup>; crossorigin<sup>p344</sup>; usemap<sup>p470</sup>; ismap<sup>p347</sup>; width<sup>p474</sup>; height<sup>p474</sup>; referrerpolicy<sup>p344</sup>; decoding<sup>p345</sup>; loading<sup>p345</sup>; fetchpriority<sup>p345</sup></pre>	HTMLImageElement <sup>p343</sup>

Element	Description	Categories	Parents†	Children	Attributes	Interface
		palpable <sup>p148</sup>				
input <sup>p517</sup>	Form control	flow <sup>p147</sup> ; phrasing <sup>p148</sup> ; interactive <sup>p148</sup> ; listed <sup>p510</sup> ; labelable <sup>p510</sup> ; resettable <sup>p510</sup> ; form- associated <sup>p510</sup> ; palpable <sup>p148</sup> *	phrasing <sup>p148</sup>	$ \begin{array}{c} \mbox{448} \\ \mbox{empty} \\ \mbox{globals}^{p152}; \mbox{accept}^{p540}; \mbox{alt}^{p543}; \\ \mbox{autocomplete}^{p600}; \mbox{checked}^{p521}; \mbox{dirname}^{p596}; \\ \mbox{disabled}^{p597}; \mbox{formaction}^{p598}; \\ \mbox{formenctype}^{p599}; \mbox{formathod}^{p598}; \\ \mbox{formnovalidate}^{p599}; \mbox{formattge}^{p599}; \\ \mbox{height}^{p474}; \mbox{list}^{p553}; \mbox{maltge}^{p599}; \\ \mbox{nilled}^{p555}; \mbox{milled}^{p596}; \mbox{maltge}^{p599}; \\ \mbox{height}^{p474}; \mbox{list}^{p553}; \mbox{maltge}^{p555}; \\ \mbox{popovertarget}^{p886}; \\ \mbox{popovertarget}^{p886}; \\ \mbox{popovertarget}^{p886}; \mbox{size}^{p547}; \mbox{scalled}^{p552}; \\ \mbox{type}^{p519}; \mbox{value}^{p522}; \mbox{widh}^{p474} \end{array} $		HTMLInputElement <sup>p518</sup>
<u>ins<sup>p334</sup></u>	An addition to the document	phrasing <sup>p148</sup> *;	phrasing <sup>p148</sup>	transparent <sup>p149</sup>	<pre>globals<sup>p152</sup>; cite<sup>p336</sup>; datetime<sup>p336</sup></pre>	HTMLModElement <sup>p336</sup>
		palpable <sup>p148</sup>				
<b>kbd</b> <sup>p286</sup>	User input	flow <sup>p147</sup> ; phrasing <sup>p148</sup> ; palpable <sup>p148</sup>	phrasing <sup>p148</sup>	phrasing <sup>p148</sup>	globals <sup>p152</sup>	HTMLElement <sup>p140</sup>
label <sup>p514</sup>	Caption for a form control	flow <sup>p147</sup> ; phrasing <sup>p148</sup> ; interactive <sup>p148</sup> ; palpable <sup>p148</sup>	phrasing <sup>p148</sup>	phrasing <sup>p148</sup> *	globals <sup>p152</sup> ; for <sup>p515</sup>	HTMLLabelElement <sup>p515</sup>
legend <sup>p592</sup>	Caption for fieldset <sup>p589</sup>	none	<u>fieldset<sup>p589</sup></u>	phrasing <sup>p148</sup> ; heading content <sup>p147</sup>	<u>globals<sup>p152</sup></u>	HTMLLegendElement <sup>p592</sup>
<b>li</b> <sup>p238</sup>	List item	none	ol <sup>p235</sup> ; ul <sup>p236</sup> ; menu <sup>p237</sup> *	flow <sup>p147</sup>	globals <sup>p152</sup> ; value <sup>p239</sup> *	HTMLLIElement <sup>p239</sup>
link <sup>p174</sup>	Link metadata	metadata <sup>p147</sup> ; flow <sup>p147</sup> *; phrasing <sup>p148</sup> *	head <sup>p170</sup> ; noscript <sup>p664</sup> *; phrasing <sup>p148</sup> *	empty	<pre>globals<sup>p152</sup>; href<sup>p175</sup>; crossorigin<sup>p176</sup>; rel<sup>p175</sup>; HTMLLinkElg as<sup>p178</sup>; media<sup>p176</sup>; hreflang<sup>p176</sup>; type<sup>p176</sup>; sizes<sup>p177</sup>; imagesrcset<sup>p177</sup>; imagesizes<sup>p177</sup>; referrerpolicy<sup>p176</sup>; integrity<sup>p176</sup>; blocking<sup>p178</sup>; color<sup>p178</sup>; disabled<sup>p178</sup>; fetchpriority<sup>p178</sup></pre>	
main <sup>p250</sup>	Container for the dominant contents of the document	flow <sup>p147</sup> ; palpable <sup>p148</sup>	flow <sup>p147</sup> *	flow <sup>p147</sup>	globals <sup>p152</sup>	HTMLElement <sup>p140</sup>
map <sup>_p466</sup>	Image map <sup>p470</sup>	flow <sup>p147</sup> ; phrasing <sup>p148</sup> *; palpable <sup>p148</sup>	phrasing <sup>p148</sup>	transparent <sup>p149</sup> ; area <sup>p468</sup> *	globals <sup>p152</sup> ; name <sup>p467</sup>	HTMLMapElement <sup>p467</sup>
mark <sup>p291</sup>	Highlight	flow <sup>p147</sup> ; phrasing <sup>p148</sup> ; palpable <sup>p148</sup>	phrasing <sup>p148</sup>	phrasing <sup>_148</sup>	globals <sup>p152</sup>	HTMLElement <sup>p140</sup>
MathML math	MathML root	flow <sup>p147</sup> ; phrasing <sup>p148</sup> ; embedded <sup>p148</sup> ; palpable <sup>p148</sup>	phrasing <sup>p148</sup>	per [ <u>MATHML]<sup>p1459</sup></u>	per [MATHML] <sup>p1459</sup>	Element
<b>menu</b> <sup>p237</sup>	Menu of commands	flow <sup>p147</sup> ; palpable <sup>p148</sup> *	flow <sup>p147</sup>	li <sup>p238</sup> ; script- supporting elements <sup>p149</sup>	globals <sup>p152</sup>	HTMLMenuElement <sup>p238</sup>
meta <sup>p186</sup>	Text metadata	metadata <sup>p147</sup> ; flow <sup>p147</sup> *; phrasing <sup>p148</sup> *	head <sup>p170</sup> ; noscript <sup>p664</sup> *; phrasing <sup>p148</sup> *	empty	<pre>globals<sup>p152</sup>; name<sup>p187</sup>; http-equiv<sup>p192</sup>; content<sup>p187</sup>; charset<sup>p187</sup>; media<sup>p187</sup></pre>	HTMLMetaElement <sup>p187</sup>
meter <sup>p584</sup>	Gauge	flow <sup>p147</sup> ; phrasing <sup>p148</sup> ; labelable <sup>p510</sup> ; palpable <sup>p148</sup>	phrasing <sup>p148</sup>	phrasing <sup>p148</sup> *	<pre>48* globals<sup>p152</sup>; value<sup>p585</sup>; min<sup>p585</sup>; max<sup>p585</sup>; low<sup>p585</sup>; HTMLMeterElemen high<sup>p585</sup>; optimum<sup>p585</sup></pre>	
nav <sup>p208</sup>	Section with navigational links	flow <sup>p147</sup> ; sectioning <sup>p147</sup> ; palpable <sup>p148</sup>	flow <sup>p147</sup>	flow <sup>p147</sup>	globals <sup>p152</sup>	HTMLElement <sup>p140</sup>
noscript <sup>p664</sup>	Fallback content for script	metadata <sup>p147</sup> ; flow <sup>p147</sup> ; phrasing <sup>p148</sup>	head <sup>p170</sup> *; phrasing <sup>p148</sup> *	varies*	globals <sup>p152</sup>	HTMLElement <sup>p140</sup>
object <sup>p398</sup>	Image, <u>child</u> navigable <sup>p981</sup> , or <u>plugin<sup>p46</sup></u>	$\frac{\text{flow}^{p147}}{\text{phrasing}^{p148}};$ embedded $\frac{p148}{p148};$	phrasing <sup>p148</sup>	transparent <sup>p149</sup>	<pre>globals<sup>p152</sup>; data<sup>p399</sup>; type<sup>p399</sup>; name<sup>p399</sup>; form<sup>p593</sup>; width<sup>p474</sup>; height<sup>p474</sup></pre>	HTMLObjectElement <sup>p399</sup>

Element	Description	-	Parents†	Children	Attributes	Interface
		$\frac{\text{interactive}^{p148}*;}{\text{listed}^{p510}; \text{ form-}}\\ \text{associated}^{p510};\\ \text{palpable}^{p148}$				
ol <sup>p235</sup>	Ordered list	flow <sup>p147</sup> ; palpable <sup>p148</sup> *	flow <sup>p147</sup>	li <sup>p238</sup> ; script- supporting elements <sup>p149</sup>	<pre>globals<sup>p152</sup>; reversed<sup>p235</sup>; start<sup>p235</sup>; type<sup>p235</sup></pre>	HTMLOListElement <sup>p235</sup>
optgroup <sup>p571</sup>	Group of options in a list box	none	select <sup>p564</sup>	option <sup>p572</sup> ; script- supporting elements <sup>p149</sup>	globals <sup>p152</sup> ; disabled <sup>p572</sup> ; label <sup>p572</sup>	HTMLOptGroupElement <sup>p571</sup>
option <sup>p572</sup>	Option in a list box or combo box control	none	<u>select<sup>p564</sup>;</u> datalist <sup>p570</sup> ; optgroup <sup>p571</sup>	text <sup>p148</sup> *	<pre>globals<sup>p152</sup>; disabled<sup>p573</sup>; label<sup>p573</sup>; selected<sup>p573</sup>; value<sup>p573</sup></pre>	HTMLOptionElement <sup>p573</sup>
output <sup>p580</sup>	Calculated output value	flow <sup>p147</sup> ; phrasing <sup>p148</sup> ; listed <sup>p510</sup> ; labelable <sup>p510</sup> ; resettable <sup>p510</sup> ; form- associated <sup>p510</sup> ; palpable <sup>p148</sup>	phrasing <sup>p148</sup>	phrasing <sup>p148</sup>	globals <sup>p152</sup> ; for <sup>p581</sup> ; form <sup>p593</sup> ; name <sup>p595</sup>	HTMLOutputElement <sup>p580</sup>
<b>p</b> <sup>p226</sup>	Paragraph	flow <sup>p147</sup> ; palpable <sup>p148</sup>	flow <sup>p147</sup>	phrasing <sup>p148</sup>	globals <sup>p152</sup>	HTMLParagraphElement <sup>p226</sup>
picture <sup>p339</sup>	Image	flow <sup>p147</sup> ; phrasing <sup>p148</sup> ; embedded <sup>p148</sup> ; palpable <sup>p148</sup>	phrasing <sup>p148</sup>	source <sup>p339</sup> *; one img <sup>p343</sup> ; script- supporting elements <sup>p149</sup>	globals <sup>p152</sup>	HTMLPictureElement <sup>p339</sup>
pre <sup>p230</sup>	Block of preformatted text	flow <sup>p147</sup> ; palpable <sup>p148</sup>	flow <sup>p147</sup>	phrasing <sup>_p148</sup>	globals <sup>p152</sup>	HTMLPreElement <sup>p230</sup>
progress <sup>p582</sup>	Progress bar	flow <sup>p147</sup> ; phrasing <sup>p148</sup> ; labelable <sup>p510</sup> ; palpable <sup>p148</sup>	phrasing <sup>p148</sup>	phrasing <sup>p148</sup> *	globals <sup>p152</sup> ; value <sup>p583</sup> ; max <sup>p583</sup>	HTMLProgressElement <sup>p583</sup>
<b>q</b> <sup>p263</sup>	Quotation	flow <sup>p147</sup> ; phrasing <sup>p148</sup> ; palpable <sup>p148</sup>	phrasing <sup>p148</sup>	phrasing <sup>p148</sup>	<pre>globals<sup>p152</sup>; cite<sup>p264</sup></pre>	HTMLQuoteElement <sup>p232</sup>
rp <sup>p274</sup>	Parenthesis for ruby annotation text	none	<u>ruby</u> <sup>p267</sup>	text <sup>p148</sup>	globals <sup>p152</sup>	HTMLElement <sup>p140</sup>
<u>rt<sup>p273</sup></u>	Ruby annotation text	none	<u>ruby</u> <sup>p267</sup>	phrasing <sup>148</sup>	globals <sup>p152</sup>	HTMLElement <sup>p140</sup>
ruby <sup>p267</sup>	Ruby annotation(s)	flow <sup>p147</sup> ; phrasing <sup>p148</sup> ; palpable <sup>p148</sup>	phrasing <sup>p148</sup>	phrasing <sup>p148</sup> ; rt <sup>p273</sup> ; rp <sup>p274</sup> *	globals <sup>p152</sup>	HTMLElement <sup>p140</sup>
<b>S</b> <sup>p261</sup>	Inaccurate text	flow <sup>p147</sup> ; phrasing <sup>p148</sup> ; palpable <sup>p148</sup>	phrasing <sup>p148</sup>	phrasing <sup>p148</sup>	globals <sup>p152</sup>	HTMLElement <sup>p140</sup>
samp <sup>p285</sup>	Computer output	flow <sup>p147</sup> ; phrasing <sup>p148</sup> ; palpable <sup>p148</sup>	phrasing <sup>p148</sup>	phrasing <sup>p148</sup>	globals <sup>p152</sup>	HTMLElement <sup>p140</sup>
script <sup>p648</sup>	Embedded script	metadata <sup>p147</sup> ; flow <sup>p147</sup> ; phrasing <sup>p148</sup> ; script- supporting <sup>p149</sup>	head <sup>p170</sup> ; phrasing <sup>p148</sup> ; script- supporting <sup>p149</sup>	script, data, or script documentation*	<pre>globals<sup>p152</sup>; src<sup>p649</sup>; type<sup>p649</sup>; nomodule<sup>p649</sup>; async<sup>p649</sup>; defer<sup>p649</sup>; crossorigin<sup>p650</sup>; integrity<sup>p650</sup>; referrerpolicy<sup>p650</sup>; blocking<sup>p651</sup>; fetchpriority<sup>p651</sup></pre>	HTMLScriptElement <sup>p648</sup>
search <sup>p251</sup>	Container for search controls	flow <sup>p147</sup> ; palpable <sup>p148</sup>	flow <sup>p147</sup>	flow <sup>p147</sup>	globals <sup>p152</sup>	HTMLElement <sup>p140</sup>
section <sup>p206</sup>	Generic document or application section	flow <sup>p147</sup> ; sectioning <sup>p147</sup> ; palpable <sup>p148</sup>	flow <sup>p147</sup>	flow <sup>p147</sup>	globals <sup>p152</sup>	HTMLElement <sup>p140</sup>

Element	Description	Categories	Parents†	Children	Attributes	Interface
select <sup>p564</sup>	List box control	flow <sup>p147</sup> ; phrasing <sup>p148</sup> ; interactive <sup>p148</sup> ; listed <sup>p510</sup> ; labelable <sup>p510</sup> ; submittable <sup>p510</sup> ; resettable <sup>p510</sup> ; form- associated <sup>p510</sup> ; palpable <sup>p148</sup>	phrasing <sup>p148</sup>	option <sup>p572</sup> ; optgroup <sup>p571</sup> ; script- supporting elements <sup>p149</sup>	<pre>globals<sup>p152</sup>; autocomplete<sup>p600</sup>; disabled<sup>p597</sup>; form<sup>p593</sup>; multiple<sup>p565</sup>; name<sup>p595</sup>; required<sup>p565</sup>; size<sup>p565</sup></pre>	HTMLSelectElement <sup>p564</sup>
slot <sup>p669</sup>	Shadow tree slot	flow <sup>p147</sup> ; phrasing <sup>p148</sup>	phrasing <sup>p148</sup>	transparent <sup>p149</sup>	globals <sup>p152</sup> ; name <sup>p670</sup>	HTMLSlotElement <sup>p670</sup>
small <sup>p259</sup>	Side comment	flow <sup>p147</sup> ; phrasing <sup>p148</sup> ; palpable <sup>p148</sup>	phrasing <sup>p148</sup>	phrasing <sup>p148</sup>	globals <sup>p152</sup>	HTMLElement <sup>p140</sup>
Source <sup>p339</sup>	Image source for img <sup>p343</sup> or media source for video <sup>p403</sup> or audio <sup>p407</sup>	none	picture <sup>p339</sup> ; video <sup>p403</sup> ; audio <sup>p407</sup>	empty	<pre>globals<sup>p152</sup>; type<sup>p340</sup>; media<sup>p340</sup>; src<sup>p341</sup>; srcset<sup>p340</sup>; sizes<sup>p340</sup>; width<sup>p474</sup>; height<sup>p474</sup></pre>	HTMLSourceElement <sup>p340</sup>
span <sup>p295</sup>	Generic phrasing container	flow <sup>p147</sup> ; phrasing <sup>p148</sup> ; palpable <sup>p148</sup>	phrasing <sup>p148</sup>	phrasing <sup>p148</sup>	globals <sup>p152</sup>	HTMLSpanElement <sup>p295</sup>
strong <sup>p258</sup>	Importance	flow <sup>p147</sup> ; phrasing <sup>p148</sup> ; palpable <sup>p148</sup>	phrasing <sup>p148</sup>	phrasing <sup>p148</sup>	globals <sup>p152</sup>	HTMLElement <sup>p140</sup>
style <sup>p197</sup>	Embedded styling information	<u>metadata<sup>p147</sup></u>	<u>head<sup>p170</sup>;</u> noscript <sup>p664</sup> *	text*	globals <sup>p152</sup> ; media <sup>p198</sup> ; blocking <sup>p198</sup>	HTMLStyleElement <sup>p197</sup>
<u>sub<sup>p287</sup></u>	Subscript	flow <sup>p147</sup> ; phrasing <sup>p148</sup> ; palpable <sup>p148</sup>	phrasing <sup>p148</sup>	phrasing <sup>p148</sup>	globals <sup>p152</sup>	HTMLElement <sup>p140</sup>
summary <sup>p639</sup>	Caption for details <sup>p632</sup>	none	details <sup>p632</sup>	phrasing <sup>p148</sup> ; heading content <sup>p147</sup>	globals <sup>p152</sup>	HTMLElement <sup>p140</sup>
<u>sup<sup>p287</sup></u>	Superscript	flow <sup>p147</sup> ; phrasing <sup>p148</sup> ; palpable <sup>p148</sup>	phrasing <sup>p148</sup>	phrasing <sup>p148</sup>	globals <sup>p152</sup>	HTMLElement <sup>p140</sup>
<u>SVG svg</u>	SVG root	flow <sup>p147</sup> ; phrasing <sup>p148</sup> ; embedded <sup>p148</sup> ; palpable <sup>p148</sup>	phrasing <sup>p148</sup>	per [ <u>SVG]<sup>p1462</sup></u>	per [SVG] <sup>p1462</sup>	SVGSVGElement
table <sup>p474</sup>	Table	flow <sup>p147</sup> ; palpable <sup>p148</sup>	flow <sup>p147</sup>	<pre>caption P482*; colgroup P483*; thead P486*; tbody P485*; tfoot P487*; tr P488*; script- supporting elements P149</pre>	<sup>33</sup> *; pt-	
tbody <sup>p485</sup>	Group of rows in a table	none	table <sup>p474</sup>	tr <sup>p488</sup> ; script- supporting elements <sup>p149</sup>	globals <sup>p152</sup>	HTMLTableSectionElement <sup>p485</sup>
<b>td</b> <sup>p490</sup>	Table cell	none	<u>tr<sup>p488</sup></u>	flow <sup>p147</sup>	<pre>globals<sup>p152</sup>; colspan<sup>p493</sup>; rowspan<sup>p493</sup>; headers<sup>p493</sup></pre>	HTMLTableCellElement <sup>p490</sup>
template <sup>p666</sup>	Template	metadata <sup>p147</sup> ; flow <sup>p147</sup> ; phrasing <sup>p148</sup> ; script- supporting <sup>p149</sup>	metadata <sup>p147</sup> ; phrasing <sup>p148</sup> ; script- supporting <sup>p149</sup> ; colgroup <sup>p483</sup> *	empty	<pre>globals<sup>p152</sup>; shadowrootmode<sup>p666</sup>; shadowrootdelegatesfocus<sup>p667</sup>; shadowrootclonable<sup>p667</sup>; shadowrootserializable<sup>p667</sup></pre>	HTMLTemplateElement <sup>p666</sup>
textarea <sup>p575</sup>	Multiline text controls	$flow^{p147};$ $phrasing^{p148};$ $interactive^{p148};$ $listed^{p510};$ $labelable^{p510};$ $submittable^{p510};$ $resettable^{p510};$	phrasing <sup>p148</sup>	text <sup>p148</sup>	<pre>globals<sup>p152</sup>; autocomplete<sup>p600</sup>; cols<sup>p577</sup>; dirname<sup>p596</sup>; disabled<sup>p597</sup>; form<sup>p593</sup>; maxlength<sup>p578</sup>; milength<sup>p578</sup>; name<sup>p595</sup>; placeholder<sup>p578</sup>; readonly<sup>p576</sup>; required<sup>p578</sup>; rows<sup>p577</sup>; wrap<sup>p577</sup></pre>	

Element	Description	Categories	Parents†	Children	Attributes	Interface
		form- associated <sup>p510</sup> ; palpable <sup>p148</sup>				
tfoot <sup>p487</sup>	Group of footer rows in a table	none	table <sup>p474</sup>	tr <sup>p488</sup> ; script- supporting elements <sup>p149</sup>	globals <sup>p152</sup>	HTMLTableSectionElement <sup>P485</sup>
<b>th</b> <sup>p491</sup>	Table header cell	interactive <sup>p148</sup> *	<u>tr<sup>p488</sup></u>	flow <sup>p147</sup> *	<pre>globals<sup>p152</sup>; colspan<sup>p493</sup>; rowspan<sup>p493</sup>; headers<sup>p493</sup>; scope<sup>p491</sup>; abbr<sup>p492</sup></pre>	HTMLTableCellElement <sup>p490</sup>
thead <sup>p486</sup>	Group of heading rows in a table	none	table <sup>p474</sup>	tr <sup>p488</sup> ; script- supporting elements <sup>p149</sup>	globals <sup>p152</sup>	HTMLTableSectionElement <sup>p485</sup>
<b>time</b> <sup>p276</sup>	Machine- readable equivalent of date- or time- related data	flow <sup>p147</sup> ; phrasing <sup>p148</sup> ; palpable <sup>p148</sup>	phrasing <sup>p148</sup>	phrasing <sup>p148</sup>	globals <sup>p152</sup> ; datetime <sup>p277</sup>	HTMLTimeElement <sup>p276</sup>
title <sup>p171</sup>	Document title	metadata <sup>p147</sup>	head <sup>p170</sup>	text <sup>p148</sup> *	globals <sup>p152</sup>	HTMLTitleElement <sup>p171</sup>
±r <sup>p488</sup>	Table row	none	<pre>table<sup>p474</sup>; thead<sup>p486</sup>; tbody<sup>p485</sup>; tfoot<sup>p487</sup></pre>	th <sup>p491</sup> *; td <sup>p490</sup> ; script- supporting elements <sup>p149</sup>	globals <sup>p152</sup>	HTMLTableRowElement <sup>p488</sup>
track <sup>p408</sup>	Timed text track	none	audio <sup>p407</sup> ; video <sup>p403</sup>	empty	<pre>globals<sup>p152</sup>; default<sup>p410</sup>; kind<sup>p409</sup>; label<sup>p409</sup>; src<sup>p409</sup>; srclang<sup>p409</sup></pre>	HTMLTrackElement <sup>p408</sup>
Ц <sup>р290</sup>	Unarticulated annotation	flow <sup>p147</sup> ; phrasing <sup>p148</sup> ; palpable <sup>p148</sup>	phrasing <sup>p148</sup>	phrasing <sup>p148</sup>	globals <sup>p152</sup>	HTMLElement <sup>p140</sup>
ul <sup>p236</sup>	List	flow <sup>p147</sup> ; palpable <sup>p148</sup> *	flow <sup>p147</sup>	li <sup>p238</sup> ; script- supporting elements <sup>p149</sup>	globals <sup>p152</sup>	HTMLUListElement <sup>p237</sup>
var <sup>p284</sup>	Variable	flow <sup>p147</sup> ; phrasing <sup>p148</sup> ; palpable <sup>p148</sup>	phrasing <sup>p148</sup>	phrasing <sup>p148</sup>	globals <sup>p152</sup>	HTMLElement <sup>D140</sup>
video <sup>p403</sup>	Video player	flow <sup>p147</sup> ; phrasing <sup>p148</sup> ; embedded <sup>p148</sup> ; interactive <sup>p148</sup> ; palpable <sup>p148</sup>	phrasing <sup>p148</sup>	<pre>source<sup>p339</sup>*; track<sup>p400</sup>*; transparent<sup>p149</sup>*</pre>	<pre>globals<sup>p152</sup>; src<sup>p413</sup>; crossorigin<sup>p413</sup>; poster<sup>p404</sup>; preload<sup>p426</sup>; autoplay<sup>p432</sup>; playsinline<sup>p404</sup>; loop<sup>p429</sup>; muted<sup>p462</sup>; controls<sup>p460</sup>; width<sup>p474</sup>; height<sup>p474</sup></pre>	HTMLVideoElement <sup>p403</sup>
wbr <sup>p297</sup>	Line breaking opportunity	flow <sup>p147</sup> ; phrasing <sup>p148</sup>	phrasing <sup>p148</sup>	empty	globals <sup>p152</sup>	HTMLElement <sup>p140</sup>
autonomous custom elements <sup>p754</sup>	Author- defined elements	flow <sup>p147</sup> ; phrasing <sup>p148</sup> ; palpable <sup>p148</sup>	flow <sup>p147</sup> ; phrasing <sup>p148</sup>	transparent <sup>p149</sup>	globals <sup>p152</sup> ; any, as decided by the element's author	Supplied by the element's author (inherits from HTMLElement <sup>p140</sup> )

An asterisk (\*) in a cell indicates that the actual rules are more complicated than indicated in the table above.

† Categories in the "Parents" column refer to parents that list the given categories in their content model, not to elements that themselves are in those categories. For example, the  $a^{p254}$  element's "Parents" column says "phrasing", so any element whose content model contains the "phrasing" category could be a parent of an  $a^{p254}$  element. Since the "flow" category includes all the "phrasing" elements, that means the  $th^{p491}$  element could be a parent to an  $a^{p254}$  element.

# Element content categories §<sup>p14</sup> 37

This section is non-normative.

List of element content categories					
Category	Elements	Elements with exceptions			
Metadata content <sup>p147</sup>	base <sup>p172</sup> ; link <sup>p174</sup> ; meta <sup>p186</sup> ; noscript <sup>p664</sup> ; script <sup>p648</sup> ; style <sup>p197</sup> ; template <sup>p666</sup> ; title <sup>p171</sup>	-			
Elow content <sup>p147</sup>	$\frac{a^{p254}}{blockquote^{p232}}; address^{p219}; article^{p203}; aside^{p211}; audio^{p407}; b^{p289}; bdi^{p293}; bdo^{p294}; blockquote^{p232}; br^{p296}; button^{p561}; canvas^{p671}; cite^{p262}; code^{p283}; data^{p275}; datalist^{p570}; del^{p335}; details^{p523}; din^{p265}; dialog^{p642}; div^{p253}; dl^{p241}; em^{p257}; embed^{p396}; fieldset^{p589}; figure^{p246}; footer^{p217}; form^{p510}; hl^{p213}; h2^{p213}; h3^{p213}; h4^{p213}; h5^{p213}; h6^{p213}; header^{p215};$	area <sup>p466</sup> (if it is a descendant of a map <sup>p466</sup> element); <u>link<sup>p174</sup></u> (if it is allowed in the body <sup>p176</sup> ); main <sup>p250</sup> (if it is a hierarchically correct main element <sup>p250</sup> ); meta <sup>p186</sup> (if the itemprop <sup>p789</sup>			

Category	Elements	Elements with exceptions	
	<pre>hgroup<sup>p215</sup>; hr<sup>p228</sup>; i<sup>p288</sup>; iframe<sup>p387</sup>; img<sup>p343</sup>; input<sup>p517</sup>; ins<sup>p334</sup>; kbd<sup>p286</sup>; label<sup>p514</sup>; map<sup>P466</sup>; mark<sup>p291</sup>; MathML math; menu<sup>p237</sup>; meter<sup>p584</sup>; nav<sup>p208</sup>; noscript<sup>p664</sup>; object<sup>p398</sup>; ol<sup>p235</sup>; output<sup>p580</sup>; p<sup>226</sup>; picture<sup>p339</sup>; pre<sup>p230</sup>; progress<sup>p582</sup>; q<sup>p263</sup>; ruby<sup>p267</sup>; s<sup>p261</sup>; samp<sup>228</sup>; script<sup>p648</sup>; search<sup>p251</sup>; section<sup>p206</sup>; select<sup>p564</sup>; slot<sup>p669</sup>; small<sup>p259</sup>; span<sup>p295</sup>; strong<sup>p258</sup>; sub<sup>p287</sup>; sup<sup>2287</sup>; SVG svg; table<sup>p474</sup>; template<sup>p666</sup>; textarea<sup>p575</sup>; time<sup>p276</sup>; u<sup>p290</sup>; ul<sup>p236</sup>; var<sup>p284</sup>; video<sup>p403</sup>; wbr<sup>p297</sup>; autonomous custom elements<sup>p754</sup>; Text<sup>p148</sup></pre>	attribute is present)	
Sectioning content <sup>p147</sup>	article <sup>p203</sup> ; aside <sup>p211</sup> ; nav <sup>p208</sup> ; section <sup>p206</sup>	-	
Heading content <sup>p147</sup>	h1 <sup>p213</sup> ; h2 <sup>p213</sup> ; h3 <sup>p213</sup> ; h4 <sup>p213</sup> ; h5 <sup>p213</sup> ; h6 <sup>p213</sup> ; hgroup <sup>p215</sup>	-	
Phrasing content <sup>p148</sup>	<pre>a<sup>p254</sup>; abbr<sup>p266</sup>; audio<sup>p407</sup>; b<sup>p289</sup>; bdi<sup>p293</sup>; bdo<sup>p294</sup>; br<sup>p296</sup>; button<sup>p561</sup>; canvas<sup>p671</sup>; cite<sup>p262</sup>; code<sup>p283</sup>; data<sup>p275</sup>; datalist<sup>p570</sup>; del<sup>p335</sup>; dfn<sup>p265</sup>; em<sup>p257</sup>; embed<sup>p396</sup>; i<sup>p288</sup>; iframe<sup>p387</sup>; img<sup>p343</sup>; input<sup>p517</sup>; ins<sup>p334</sup>; kbd<sup>p286</sup>; label<sup>p514</sup>; map<sup>466</sup>; mark<sup>p291</sup>; MathML math; meter<sup>p584</sup>; noscript<sup>p664</sup>; object<sup>p398</sup>; output<sup>p589</sup>; picture<sup>p339</sup>; progress<sup>p582</sup>; q<sup>p263</sup>; ruby<sup>p267</sup>; s<sup>p261</sup>; samp<sup>0285</sup>; script<sup>p648</sup>; select<sup>p564</sup>; slot<sup>p669</sup>; small<sup>p259</sup>; span<sup>p295</sup>; strong<sup>p258</sup>; sub<sup>p287</sup>; sup<sup>p287</sup>; SVG svg; template<sup>p666</sup>; textarea<sup>p575</sup>; time<sup>p276</sup>; u<sup>p290</sup>; var<sup>p284</sup>; video<sup>p403</sup>; wbr<sup>p297</sup>; autonomous custom elements<sup>p754</sup>; Text<sup>p148</sup></pre>	area <sup>p468</sup> (if it is a descendant of a map <sup>p466</sup> element); link <sup>p174</sup> (if it is allowed in the body <sup>p176</sup> ); meta <sup>p186</sup> (if the <u>itemprop<sup>p789</sup></u> attribute is present)	
Embedded content <sup>p148</sup>	audio <sup>p407</sup> ; canvas <sup>p671</sup> ; embed <sup>p396</sup> ; iframe <sup>p387</sup> ; img <sup>p343</sup> ; MathML math; object <sup>p398</sup> ; picture <sup>p339</sup> ; SVG svg; video <sup>p403</sup>	_	
Interactive content <sup>p148</sup>	button <sup>p561</sup> ; details <sup>p632</sup> ; embed <sup>p396</sup> ; iframe <sup>p387</sup> ; label <sup>p514</sup> ; select <sup>p564</sup> ; textarea <sup>p575</sup>	a <sup>p254</sup> (if the <u>href<sup>p299</sup></u> attribute is present); audio <sup>p407</sup> (if the <u>controls<sup>p460</sup></u> attribute is present); <u>img<sup>p343</sup></u> (if the <u>usemap<sup>p470</sup></u> attribute is present); <u>input<sup>p517</sup></u> (if the <u>type<sup>p519</sup></u> attribute is <i>not</i> in the <u>Hidden<sup>p523</sup></u> state); <u>video<sup>p403</sup></u> (if the <u>controls<sup>p460</sup></u> attribute is present)	
Form- associated elements <sup>p510</sup>	<pre>button<sup>p561</sup>; fieldset<sup>p589</sup>; input<sup>p517</sup>; label<sup>p514</sup>; object<sup>p398</sup>; output<sup>p580</sup>; select<sup>p564</sup>; textarea<sup>p575</sup>; img<sup>p343</sup>; form-associated custom elements<sup>p755</sup></pre>	_	
Listed elements <sup>p510</sup>	<pre>button<sup>p561</sup>; fieldset<sup>p589</sup>; input<sup>p517</sup>; object<sup>p398</sup>; output<sup>p580</sup>; select<sup>p564</sup>; textarea<sup>p575</sup>; form- associated custom elements<sup>p755</sup></pre>	_	
Submittable elements <sup>p510</sup>	button <sup>p561</sup> ; input <sup>p517</sup> ; select <sup>p564</sup> ; textarea <sup>p575</sup> ; form-associated custom elements <sup>p755</sup>		
Resettable elements <sup>p510</sup>	<pre>input<sup>p517</sup>; output<sup>p580</sup>; select<sup>p564</sup>; textarea<sup>p575</sup>; form-associated custom elements<sup>p755</sup></pre>		
Autocapitalize- inheriting elements <sup>p510</sup>	<pre>button<sup>p561</sup>; fieldset<sup>p589</sup>; input<sup>p517</sup>; output<sup>p580</sup>; select<sup>p564</sup>; textarea<sup>p575</sup></pre>	_	
Labelable elements <sup>p510</sup>	button <sup>p561</sup> ; input <sup>p517</sup> ; meter <sup>p584</sup> ; output <sup>p580</sup> ; progress <sup>p582</sup> ; select <sup>p564</sup> ; textarea <sup>p575</sup> ; form- associated custom elements <sup>p755</sup>	_	
Palpable content <sup>p148</sup>	<pre>a<sup>p254</sup>; abbr<sup>p266</sup>; address<sup>p219</sup>; article<sup>p203</sup>; aside<sup>p211</sup>; b<sup>p209</sup>; bdo<sup>p294</sup>; blockquote<sup>p232</sup>; button<sup>p561</sup>; canvas<sup>p671</sup>; cite<sup>p262</sup>; code<sup>p283</sup>; data<sup>p275</sup>; del<sup>p335</sup>; details<sup>p632</sup>; dfn<sup>p265</sup>; div<sup>p253</sup>; em<sup>p257</sup>; embed<sup>p396</sup>; fieldset<sup>p589</sup>; figure<sup>p246</sup>; footer<sup>p217</sup>; form<sup>510</sup>; h1<sup>p213</sup>; h2<sup>p213</sup>; h3<sup>p213</sup>; h4<sup>p213</sup>; h5<sup>p213</sup>; h6<sup>p211</sup>; header<sup>p215</sup>; hgroup<sup>p215</sup>; i<sup>p268</sup>; iframe<sup>p367</sup>; img<sup>p343</sup>; ins<sup>p344</sup>; kbd<sup>p286</sup>; label<sup>p514</sup>; main<sup>p256</sup>; map<sup>6466</sup>; mark<sup>p291</sup>; MathML math; meter<sup>p584</sup>; nav<sup>p208</sup>; object<sup>p396</sup>; output<sup>p580</sup>; p<sup>226</sup>; picture<sup>p339</sup>; pre<sup>p239</sup>; progress<sup>p582</sup>; q<sup>p263</sup>; ruby<sup>p267</sup>; S<sup>p261</sup>; samp<sup>p285</sup>; search<sup>p251</sup>; section<sup>p206</sup>; select<sup>p564</sup>; small<sup>p259</sup>; span<sup>p295</sup>; strong<sup>p258</sup>; sub<sup>p287</sup>; SVG svg; table<sup>p474</sup>; textarea<sup>p575</sup>; time<sup>p276</sup>; u<sup>p299</sup>; var<sup>p284</sup>; video<sup>p403</sup>; autonomous custom elements<sup>p754</sup></pre>	audio <sup>p407</sup> (if the controls <sup>p460</sup> attribute is present); dl <sup>p241</sup> (if the element's children include at least one name-value group); input <sup>p517</sup> (if the type <sup>p519</sup> attribute is <i>not</i> in the Hidden <sup>6523</sup> state); menu <sup>p237</sup> (if the element's children include at least one li <sup>p238</sup> element); ol <sup>p235</sup> (if the element's children include at least one li <sup>p238</sup> element); ul <sup>p236</sup> (if the element's children include at least one li <sup>p238</sup> element); Text <sup>p148</sup> that is not inter- element whitespace <sup>p145</sup>	
Script- supporting elements <sup>p149</sup>	<pre>script<sup>p648</sup>; template<sup>p666</sup></pre>	_	

# Attributes §<sup>p14</sup> 38

This section is non-normative.

# List of attributes (excluding event handler content attributes)

Attribute	Element(s)	Description	Value
abbr		Alternative label to use for the header cell when referencing the cell in other contexts	Text <sup>p145</sup> *
accept	input <sup>p540</sup>	Hint for expected file type in file	Set of comma-separated tokens <sup>p94</sup> * consisting of valid MIME

Attribute	Element(s)	Description	Value
		upload controls <sup>p540</sup>	<pre>type strings with no parameters or audio/*, video/*, or image/*</pre>
accept-charset	form <sup>p511</sup>	Character encodings to use for <u>form</u> submission <sup>p623</sup>	ASCII case-insensitive match for "UTF-8"
accesskey	HTML elements <sup>p844</sup>	Keyboard shortcut to activate or focus element	Ordered set of unique space-separated tokens <sup>p93</sup> , none of which are identical to another, each consisting of one code point in length
action	form <sup>p598</sup>	URL to use for form submission <sup>p623</sup>	Valid non-empty URL potentially surrounded by spaces <sup>p95</sup>
allow	iframe <sup>p394</sup>	Permissions policy to be applied to the <u>iframe<sup>p387</sup></u> 's contents	Serialized permissions policy
allowfullscreen	iframe <sup>p394</sup>	Whether to allow the <u>iframe<sup>p387</sup>'s</u> contents to use <u>requestFullscreen()</u>	Boolean attribute <sup>p73</sup>
alt	area <sup>p469</sup> ; img <sup>p344</sup> ; input <sup>p543</sup>	Replacement text for use when images are not available	Text <sup>p145</sup> *
as	link <sup>p178</sup>	Potential destination for a preload request (for rel <sup>p175</sup> ="preload <sup>p324</sup> " and rel <sup>p175</sup> ="modulepreload <sup>p319</sup> ")	Potential destination, for rel <sup>p175</sup> ="preload <sup>p324</sup> "; script-like destination, for rel <sup>p175</sup> ="modulepreload <sup>p319</sup> "
async	script <sup>p649</sup>	Execute script when available, without blocking while fetching	Boolean attribute <sup>p73</sup>
autocapitalize	HTML elements <sup>p852</sup>	Recommended autocapitalization behavior (for supported input methods)	"on <sup>p853</sup> "; "off <sup>p853</sup> "; "none <sup>p853</sup> "; "sentences <sup>p853</sup> "; "words <sup>p853</sup> "; "characters <sup>p853</sup> "
autocomplete	form <sup>p512</sup>	Default setting for autofill feature for controls in the form	"on";"off"
autocomplete	<pre>input<sup>p600</sup>; select<sup>p600</sup>; textarea<sup>p600</sup></pre>	Hint for form autofill feature	Autofill field p602 name and related tokens*
autofocus	HTML elements <sup>p842</sup>	Automatically focus the element when the page is loaded	Boolean attribute <sup>p73</sup>
autoplay	audio <sup>p432</sup> ; video <sup>p432</sup>	Hint that the <u>media resource<sup>p412</sup></u> can be started automatically when the page is loaded	Boolean attribute <sup>p73</sup>
blocking	<pre>link<sup>p178</sup>; script<sup>p651</sup>; style<sup>p198</sup></pre>	Whether the element is <u>potentially</u> render-blocking <sup>p102</sup>	Unordered set of unique space-separated tokens <sup>p93</sup> *
charset	meta <sup>p187</sup>	Character encoding declaration <sup>p196</sup>	"utf-8"
checked	input <sup>p521</sup>	Whether the control is checked	Boolean attribute <sup>p73</sup>
cite	<pre>blockquote<sup>p232</sup>; del<sup>p336</sup>; ins<sup>p336</sup>; q<sup>p264</sup></pre>	Link to the source of the quotation or more information about the edit	Valid URL potentially surrounded by spaces <sup>p95</sup>
class	HTML elements <sup>p152</sup>	Classes to which the element belongs	Set of space-separated tokens <sup>p93</sup>
color	link <sup>p178</sup>	Color to use when customizing a site's icon (for rel <sup>p175</sup> ="mask-icon")	CSS <u><color< u="">≥</color<></u>
cols	textarea <sup>p577</sup>	Maximum number of characters per line	<u>Valid non-negative integer<sup>p75</sup></u> greater than zero
colspan	td <sup>p493</sup> ; th <sup>p493</sup>	Number of columns that the cell is to span	Valid non-negative integer <sup>p75</sup> greater than zero
content	meta <sup>p187</sup>	Value of the element	Text <sup>p145</sup> *
contenteditable	HTML elements	Whether the element is editable	"true"; "plaintext-only"; "false"
controls	audio <sup>p460</sup> ; video <sup>p460</sup>	Show user agent controls	Boolean attribute <sup>p73</sup>
coords	area <sup>p469</sup>	Coordinates for the shape to be created in an image map $P^{470}$	Valid list of floating-point numbers <sup>p78</sup> *
crossorigin	audio <sup>p413</sup> ; img <sup>p344</sup> ; link <sup>p176</sup> ; script <sup>p650</sup> ; video <sup>p413</sup>	How the element handles crossorigin requests	"anonymous <sup>p98</sup> "; "use-credentials <sup>p98</sup> "
data	object <sup>p399</sup>	Address of the resource	Valid non-empty URL potentially surrounded by spaces <sup>p95</sup>
datetime	<u>del<sup>p336</sup>; ins<sup>p336</sup></u>	Date and (optionally) time of the change	Valid date string with optional time <sup>p91</sup>
datetime	<b>time</b> <sup>p277</sup>	Machine-readable value	Valid month string <sup>p80</sup> , valid date string <sup>p81</sup> , valid yearless date string <sup>p81</sup> , valid time string <sup>p82</sup> , valid local date and time string <sup>p83</sup> , valid time-zone offset string <sup>p84</sup> , valid global date and time string <sup>p85</sup> , valid week string <sup>p87</sup> , valid non-negative integer <sup>p75</sup> , or valid duration string <sup>p88</sup>
decoding	img <sup>p345</sup>	Decoding hint to use when processing this image for	" <u>sync<sup>p363</sup>";</u> " <u>async<sup>p363</sup></u> "; "auto <sup>p363</sup> "

Attribute	Element(s)	Description	Value
		presentation	
default	track <sup>p410</sup>	Enable the track if no other <u>text</u> <u>track<sup>p446</sup></u> is more suitable	Boolean attribute <sup>p73</sup>
defer	script <sup>p649</sup>	Defer script execution	Boolean attribute <sup>p73</sup>
dir	HTML elements <sup>p158</sup>	The text directionality <sup>p158</sup> of the element	" <u>ltr<sup>p158</sup>"; "rtl<sup>p158</sup>"; "auto<sup>p158</sup>"</u>
dir	bdo <sup>p294</sup>	The text directionality <sup>p158</sup> of the element	" <u>ltr<sup>p158</sup></u> "; " <u>rtl<sup>p158</sup></u> "
dirname	input <sup>p596</sup> ; textarea <sup>p596</sup>	Name of form control to use for sending the element's <u>directionality<sup>p158</sup></u> in form submission <sup>p623</sup>	Text <sup>p145</sup> *
disabled	<pre>button<sup>p597</sup>; input<sup>p597</sup>; optgroup<sup>p572</sup>; option<sup>p573</sup>; select<sup>p597</sup>; textarea<sup>p597</sup>; form-associated custom elements<sup>p597</sup></pre>	Whether the form control is disabled	Boolean attribute <sup>p73</sup>
disabled	fieldset <sup>p590</sup>	Whether the descendant form controls, except any inside <u>legend<sup>p592</sup></u> , are disabled	Boolean attribute <sup>p73</sup>
disabled	link <sup>p178</sup>	Whether the link is disabled	Boolean attribute <sup>p73</sup>
download	a <sup>p299</sup> ; area <sup>p299</sup>	Whether to download the resource instead of navigating to it, and its filename if so	Text
draggable	HTML elements <sup>p877</sup>	Whether the element is draggable	"true";"false"
enctype	form <sup>p599</sup>	Entry list <sup>p627</sup> encoding type to use for form submission <sup>p623</sup>	<pre>"application/x-www-form-urlencoded<sup>p599</sup>"; "multipart/ form-data<sup>p599</sup>"; "text/plain<sup>p599</sup>"</pre>
enterkeyhint	HTML elements <sup>p854</sup>	Hint for selecting an enter key action	"enter <sup>p854</sup> "; "done <sup>p854</sup> "; "go <sup>p854</sup> "; "next <sup>p854</sup> "; "previous <sup>p854</sup> "; "search <sup>p854</sup> "; "send <sup>p854</sup> "
fetchpriority	img <sup>p345</sup> ; link <sup>p178</sup> ; script <sup>p651</sup>	Sets the <u>priority</u> for <u>fetches</u> initiated by the element	"auto <sup>p102</sup> "; "high <sup>p102</sup> "; "low <sup>p102</sup> "
for	label <sup>p515</sup>	Associate the label with form control	ID*
for	output <sup>p581</sup>	Specifies controls from which the output was calculated	Unordered set of unique space-separated tokens <sup>p93</sup> consisting of IDs*
form	<pre>button<sup>p593</sup>; fieldset<sup>p593</sup>; input<sup>p593</sup>; object<sup>p593</sup>; output<sup>p593</sup>; select<sup>p593</sup>; textarea<sup>p593</sup>; form- associated custom elements<sup>p593</sup></pre>	Associates the element with a form <sup>p510</sup> element	<u>ID</u> ∗
formaction	<pre>button<sup>p598</sup>; input<sup>p598</sup></pre>	URL to use for form submission <sup>p623</sup>	Valid non-empty URL potentially surrounded by spaces <sup>p95</sup>
formenctype	<pre>button<sup>p599</sup>; input<sup>p599</sup></pre>	Entry list <sup>p627</sup> encoding type to use for <u>form submission<sup>p623</sup></u>	<pre>"application/x-www-form-urlencoded<sup>p599</sup>"; "multipart/ form-data<sup>p599</sup>"; "text/plain<sup>p599</sup>"</pre>
formmethod	<pre>button<sup>p598</sup>; input<sup>p598</sup></pre>	Variant to use for <u>form</u> submission <sup>p623</sup>	"GET"; "POST"; "dialog"
formnovalidate	<pre>button<sup>p599</sup>; input<sup>p599</sup></pre>	Bypass form control validation for form submission <sup>p623</sup>	Boolean attribute <sup>p73</sup>
formtarget	<pre>button<sup>p599</sup>; input<sup>p599</sup></pre>	Navigable <sup>p978</sup> for form submission <sup>p623</sup>	Valid navigable target name or keyword <sup>p985</sup>
headers	td <sup>p493</sup> ; th <sup>p493</sup>	The header cells for this cell	Unordered set of unique space-separated tokens <sup>p93</sup> consisting of IDs*
height	<pre>canvas<sup>p672</sup>; embed<sup>p474</sup>; iframe<sup>p474</sup>; img<sup>p474</sup>; input<sup>p474</sup>; object<sup>p474</sup>; source<sup>p474</sup> (in picture<sup>p339</sup>); video<sup>p474</sup></pre>	Vertical dimension	Valid non-negative integer <sup>p75</sup>
hidden	HTML elements <sup>p818</sup>	Whether the element is relevant	"until-found <sup>p818</sup> "; "hidden <sup>p818</sup> "; the empty string
high	meter <sup>p585</sup>	Low limit of high range	Valid floating-point number <sup>p75</sup> *
href	a <sup>p299</sup> ; area <sup>p299</sup>	Address of the hyperlink <sup>p299</sup>	Valid URL potentially surrounded by spaces <sup>p95</sup>
href	link <sup>p175</sup>	Address of the hyperlink <sup>p299</sup>	Valid non-empty URL potentially surrounded by spaces <sup>p95</sup>
href	base <sup>p173</sup>	Document base URL <sup>p95</sup>	Valid URL potentially surrounded by spaces <sup>p95</sup>
hreflang	a <sup>p300</sup> ; <u>link<sup>p176</sup></u>	Language of the linked resource	Valid BCP 47 language tag
http-equiv	meta <sup>p192</sup>	Pragma directive	<pre>"content-type<sup>p192</sup>"; "default-style<sup>p192</sup>"; "refresh<sup>p192</sup>"; "x-</pre>

Attribute	Element(s)	Description	Value	
			ua-compatible <sup>p192</sup> "; "content-security-policy <sup>p192</sup> "	
id	HTML elements <sup>p152</sup>	The element's ID	Text <sup>p145</sup> *	
imagesizes	link <sup>p177</sup>	Image sizes for different page layouts (for rel <sup>p175</sup> ="preload <sup>p324</sup> ")	Valid source size list <sup>p359</sup>	
imagesrcset	link <sup>p177</sup>	Images to use in different situations, e.g., high-resolution displays, small monitors, etc. (for rel <sup>p175</sup> ="preload <sup>p324</sup> ")	Comma-separated list of image candidate strings <sup>p359</sup>	
inert	HTML elements <sup>p822</sup>	Whether the element is inert <sup>p821</sup> .	Boolean attribute <sup>p73</sup>	
inputmode	HTML elements <sup>p854</sup>	Hint for selecting an input modality	" <u>none<sup>p854</sup>"; "text<sup>p854</sup>"; "tel<sup>p854</sup>"; "email<sup>p854</sup>"; "url<sup>p854</sup>"; "<u>numeric<sup>p854</sup>"; "decimal<sup>p854</sup>"; "search<sup>p854</sup>"</u></u>	
integrity	link <sup>p176</sup> ; script <sup>p650</sup>	Integrity metadata used in Subresource Integrity checks [SRI] <sup>p1462</sup>	Text <sup>p145</sup>	
is	HTML elements <sup>p754</sup>	Creates a <u>customized built-in</u> element <sup>p754</sup>	Valid custom element name <sup>p755</sup> of a defined customized built-in element <sup>p754</sup>	
ismap	img <sup>p347</sup>	Whether the image is a server-side image map	Boolean attribute <sup>p73</sup>	
itemid	HTML elements <sup>D788</sup>	Global identifier <sup>p788</sup> for a microdata item	Valid URL potentially surrounded by spaces <sup>p95</sup>	
itemprop	HTML elements <sup>p789</sup>	Property names <sup>p790</sup> of a microdata item	Unordered set of unique space-separated tokens <sup>p93</sup> consisting of valid absolute URLs, defined property names <sup>p790</sup> , or text*	
itemref	HTML elements <sup>p788</sup>	Referenced <sup>p139</sup> elements	Unordered set of unique space-separated tokens <sup>p93</sup> consisting of IDs*	
itemscope	HTML elements <sup>p787</sup>	Introduces a microdata item	Boolean attribute <sup>p73</sup>	
itemtype	HTML elements <sup>p787</sup>	Item types <sup>p787</sup> of a microdata item	Unordered set of unique space-separated tokens <sup>p93</sup> consisting of valid absolute URLs*	
kind	track <sup>p409</sup>	The type of text track	" <u>subtitles<sup>p409</sup>";</u> "captions <sup>p409</sup> ";" <u>descriptions<sup>p409</sup>";</u> " <u>chapters<sup>p409</sup>";"metadata<sup>9409</sup>"</u>	
label	<pre>optgroup<sup>p572</sup>; option<sup>p573</sup>; track<sup>p409</sup></pre>	User-visible label	Text <sup>p145</sup>	
lang	HTML elements <sup>p155</sup>	Language <sup>p156</sup> of the element	Valid BCP 47 language tag or the empty string	
list	input <sup>p553</sup>	List of autocomplete options	ш*	
loading	<pre>iframe<sup>p395</sup>; img<sup>p345</sup></pre>	Used when determining loading deferral	" <u>lazy<sup>p100</sup>";</u> "eager <sup>p100</sup> "	
loop	audio <sup>p429</sup> ; video <sup>p429</sup>	Whether to loop the <u>media</u> resource <sup>p412</sup>	Boolean attribute <sup>p73</sup>	
low	meter <sup>p585</sup>	High limit of low range	Valid floating-point number <sup>p75</sup> *	
max	input <sup>p551</sup>	Maximum value	Varies*	
max	<pre>meter<sup>p585</sup>; progress<sup>p583</sup></pre>	Upper bound of range	Valid floating-point number <sup>p75</sup> *	
maxlength	<pre>input<sup>p546</sup>; textarea<sup>p578</sup></pre>	Maximum <u>length</u> of value	Valid non-negative integer <sup>p75</sup>	
media	<pre>link<sup>p176</sup>; meta<sup>p187</sup>; source<sup>p340</sup>; style<sup>p198</sup></pre>	Applicable media	<u>Valid media query list<sup>p94</sup></u>	
method	form <sup>p598</sup>	Variant to use for <u>form</u> submission <sup>p623</sup>	" <u>GET<sup>p598</sup>";</u> " <u>POST<sup>p598</sup></u> "; "dialog <sup>p598</sup> "	
min	input <sup>p551</sup>	Minimum value	Varies*	
min	meter <sup>p585</sup>	Lower bound of range	Valid floating-point number <sup>p75</sup> *	
minlength	<pre>input<sup>p546</sup>; textarea<sup>p578</sup></pre>	Minimum <u>length</u> of value	Valid non-negative integer <sup>p75</sup>	
multiple	<pre>input<sup>p549</sup>; select<sup>p565</sup></pre>	Whether to allow multiple values	Boolean attribute <sup>p73</sup>	
muted	audio <sup>p462</sup> ; video <sup>p462</sup>	Whether to mute the <u>media</u> resource <sup>p412</sup> by default	Boolean attribute <sup>p73</sup>	
name	<pre>button<sup>p595</sup>; fieldset<sup>p595</sup>; input<sup>p595</sup>; output<sup>p595</sup>; select<sup>p595</sup>; textarea<sup>p595</sup>; form-associated custom elements<sup>p595</sup></pre>	Name of the element to use for <u>form</u> <u>submission<sup>623</sup></u> and in the <u>form.elements<sup>613</sup></u> API		
name	details <sup>p633</sup>	Name of group of mutually- exclusive <u>details<sup>p632</sup></u> elements	Text <sup>p145</sup> *	
name	form <sup>p511</sup>	Name of form to use in the document.forms <sup>p135</sup> API	Text <sup>p145</sup> *	
name	<pre>iframe<sup>p392</sup>; object<sup>p399</sup></pre>	Name of <u>content navigable<sup>p981</sup></u>	Valid navigable target name or keyword <sup>p985</sup>	

Attribute	Element(s)	Description	Value
name	map. <sup>p467</sup>	Name of <u>image map<sup>p470</sup></u> to <u>reference<sup>p139</sup></u> from the <u>usemap<sup>p470</sup></u> attribute	Text <sup>p145</sup> *
name	meta <sup>p187</sup>	Metadata name	Text <sup>p145</sup> *
name	slot <sup>p670</sup>	Name of shadow tree slot	Text <sup>p145</sup>
nomodule	script <sup>p649</sup>	Prevents execution in user agents that support module scripts <sup>p1072</sup>	Boolean attribute <sup>p73</sup>
nonce	HTML elements <sup>p99</sup>	Cryptographic nonce used in Content Security Policy checks [CSP] <sup>p1456</sup>	Text <sup>p145</sup>
novalidate	<u>form<sup>p599</sup></u>	Bypass form control validation for form submission <sup>p623</sup>	Boolean attribute <sup>p73</sup>
open	details <sup>p633</sup>	Whether the details are visible	Boolean attribute <sup>p73</sup>
open	dialog <sup>p644</sup>	Whether the dialog box is showing	Boolean attribute <sup>p73</sup>
optimum	meter <sup>p585</sup>	Optimum value in gauge	Valid floating-point number <sup>p75</sup> *
pattern	input <sup>p549</sup>	Pattern to be matched by the form control's value	Regular expression matching the JavaScript <u>Pattern</u> production
ping	a <sup>p300</sup> ; area <sup>p300</sup>	URLs to ping	Set of space-separated tokens <sup>p93</sup> consisting of valid non-empty URLs <sup>p94</sup>
placeholder	<pre>input<sup>p555</sup>; textarea<sup>p578</sup></pre>	User-visible label to be placed within the form control	Text <sup>p145</sup> *
playsinline	video <sup>p404</sup>	Encourage the user agent to display video content within the element's playback area	Boolean attribute <sup>p73</sup>
popover	HTML elements <sup>p878</sup>	Makes the element a popover <sup>p878</sup> element	"auto <sup>p880</sup> "; "manual <sup>p880</sup> ";
popovertarget	<pre>input<sup>p886</sup>; button<sup>p886</sup></pre>	Targets a popover element to toggle, show, or hide	ID*
popovertargetaction	<pre>input<sup>p887</sup>; button<sup>p887</sup></pre>	Indicates whether a targeted popover element is to be toggled, shown, or hidden	" <u>toggle<sup>p887</sup></u> "; "show <sup>p887</sup> "; "hide <sup>p887</sup> "
poster	video <sup>p404</sup>	Poster frame to show prior to video playback	Valid non-empty URL potentially surrounded by spaces <sup>p95</sup>
preload	audio <sup>p426</sup> ; video <sup>p426</sup>	Hints how much buffering the <u>media</u> resource <sup>p412</sup> will likely need	"none <sup>p426</sup> "; "metadata <sup>p426</sup> "; "auto <sup>p426</sup> "
readonly	<pre>input<sup>p547</sup>; textarea<sup>p576</sup></pre>	Whether to allow the value to be edited by the user	Boolean attribute <sup>p73</sup>
readonly	form-associated custom elements <sup>p755</sup>	Affects <u>willValidate<sup>620</sup></u> , plus any behavior added by the custom element author	Boolean attribute <sup>p73</sup>
referrerpolicy	<pre>a<sup>p300</sup>; area<sup>p300</sup>; iframe<sup>p395</sup>; img<sup>p344</sup>; link<sup>p176</sup>; script<sup>p650</sup></pre>	<u>Referrer policy</u> for <u>fetches</u> initiated by the element	Referrer policy
rel	a <sup>p300</sup> ; area <sup>p300</sup>	Relationship between the location in the document containing the hyperlink <sup>p299</sup> and the destination resource	Unordered set of unique space-separated tokens <sup>p93</sup> *
rel	link <sup>p175</sup>	Relationship between the document containing the <u>hyperlink<sup>p299</sup></u> and the destination resource	Unordered set of unique space-separated tokens <sup>p93</sup> *
required	<pre>input<sup>p548</sup>; select<sup>p565</sup>; textarea<sup>p578</sup></pre>	Whether the control is required for form submission <sup>p623</sup>	Boolean attribute <sup>p73</sup>
reversed	<u>ol<sup>p235</sup></u>	Number the list backwards	Boolean attribute <sup>p73</sup>
rows	textarea <sup>p577</sup>	Number of lines to show	Valid non-negative integer <sup>p75</sup> greater than zero
rowspan	td <sup>p493</sup> ; th <sup>p493</sup>	Number of rows that the cell is to span	Valid non-negative integer <sup>p75</sup>
sandbox	iframe <sup>p392</sup>	Security rules for nested content	<pre>Unordered set of unique space-separated tokens<sup>p93</sup>, ASCII case- insensitive, consisting of</pre>

Attribute	Element(s)	Description	Value
			<pre>"allow-presentation<sup>p908</sup>" "allow-same-origin<sup>p907</sup>" "allow-scripts<sup>p907</sup>" "allow-top-navigation<sup>p907</sup>" "allow-top-navigation-by-user-activation<sup>p907</sup>" "allow-top-navigation-to-custom- protocols<sup>p908</sup>"</pre>
scope	th <sup>p491</sup>	Specifies which cells the header cell applies to	" <u>row<sup>p492</sup></u> "; " <u>col<sup>p492</sup></u> "; " <u>rowgroup<sup>p492</sup></u> "; " <u>colgroup<sup>p492</sup></u> "
selected	option <sup>p573</sup>	Whether the option is selected by default	Boolean attribute <sup>p73</sup>
shadowrootmode	template <sup>p666</sup>	Enables streaming declarative shadow roots	"open"; "closed"
shadowrootdelegatesfocus	template <sup>p667</sup>	Sets <u>delegates focus</u> on a declarative shadow root	Boolean attribute <sup>p73</sup>
shadowrootclonable	template <sup>p667</sup>	Sets <u>clonable</u> on a declarative shadow root	Boolean attribute <sup>p73</sup>
shadowrootserializable	template <sup>p667</sup>	Sets <u>serializable<sup>p115</sup></u> on a declarative shadow root	Boolean attribute <sup>p73</sup>
shape	area <sup>p469</sup>	The kind of shape to be created in an image map <sup>p470</sup>	"circle <sup>p469</sup> "; "default <sup>p469</sup> "; "poly <sup>p469</sup> "; "rect <sup>p469</sup> "
size	<pre>input<sup>p547</sup>; select<sup>p565</sup></pre>	Size of the control	Valid non-negative integer <sup>p75</sup> greater than zero
sizes	link <sup>p177</sup>	Sizes of the icons (for rel <sup>p175</sup> ="icon <sup>p316</sup> ")	Unordered set of unique space-separated tokens <sup>p93</sup> , ASCII case- insensitive, consisting of sizes*
sizes	img <sup>p344</sup> ; source <sup>p340</sup>	Image sizes for different page layouts	Valid source size list <sup>p359</sup>
slot	HTML elements <sup>p152</sup>	The element's desired slot	Text <sup>p145</sup>
span	<u>col<sup>p485</sup>; colgroup<sup>p484</sup></u>	Number of columns spanned by the element	<u>Valid non-negative integer<sup>p75</sup></u> greater than zero
spellcheck	HTML elements <sup>p849</sup>	Whether the element is to have its spelling and grammar checked	" <u>true<sup>p849</sup></u> "; " <u>false<sup>p849</sup></u> "; the empty string
src	audio <sup>p413</sup> ; embed <sup>p396</sup> ; iframe <sup>p388</sup> ; img <sup>p344</sup> ; input <sup>p543</sup> ; script <sup>p649</sup> ; source <sup>p341</sup> (in video <sup>p403</sup> or audio <sup>p407</sup> ); track <sup>p409</sup> ; video <sup>p413</sup>	Address of the resource	Valid non-empty URL potentially surrounded by spaces <sup>p95</sup>
srcdoc	iframe <sup>p388</sup>	A document to render in the <u>iframe<sup>p387</sup></u>	The source of <u>an iframe srcdoc document<sup>p388</sup>*</u>
srclang	track <sup>p409</sup>	Language of the text track	Valid BCP 47 language tag
srcset	img <sup>p344</sup> ; source <sup>p340</sup>	Images to use in different situations, e.g., high-resolution displays, small monitors, etc.	Comma-separated list of image candidate strings <sup>p359</sup>
start	ol <sup>p235</sup>	Starting value <sup>p235</sup> of the list	Valid integer <sup>p74</sup>
step	input <sup>p552</sup>	Granularity to be matched by the form control's value	Valid floating-point number <sup>p75</sup> greater than zero, or "any"
style	HTML elements <sup>p161</sup>	Presentational and formatting instructions	CSS declarations*
tabindex	HTML elements <sup>p832</sup>	Whether the element is focusable <sup>p831</sup> and sequentially focusable <sup>p831</sup> , and the relative order of the element for the purposes of sequential focus navigation <sup>p838</sup>	Valid integer. <sup></sup>
target	a <sup>p299</sup> ; area <sup>p299</sup>	Navigable <sup>p978</sup> for hyperlink <sup>p299</sup> navigation <sup>p1003</sup>	Valid navigable target name or keyword <sup>p985</sup>
target	base <sup>p173</sup>	Default <u>navigable<sup>p978</sup></u> for hyperlink <sup>p299</sup> navigation <sup>p1003</sup> and form submission <sup>p623</sup>	Valid navigable target name or keyword <sup>p985</sup>
target	form <sup>p599</sup>	Navigable <sup>p978</sup> for form submission <sup>p623</sup>	Valid navigable target name or keyword <sup>p985</sup>
title	HTML elements <sup>p155</sup>	Advisory information for the element	Text <sup>p145</sup>
title	<u>abbr<sup>p266</sup>; dfn<sup>p265</sup></u>	Full term or expansion of abbreviation	Text <sup>p145</sup>

Attribute	Element(s)	Description	Value
title	input <sup>p550</sup>	Description of pattern (when used with pattern <sup>p549</sup> attribute)	Text <sup>p145</sup>
title	link <sup>p176</sup>	Title of the link	Text <sup>p145</sup>
title	<pre>link<sup>p176</sup>; style<sup>p198</sup></pre>	CSS style sheet set name	Text <sup>p145</sup>
translate	HTML elements <sup>p157</sup>	Whether the element is to be translated when the page is localized	"yes"; "no"
type	a <sup>p300</sup> ; link <sup>p176</sup>	Hint for the type of the referenced resource	Valid MIME type string
type	button <sup>p562</sup>	Type of button	"submit <sup>p562</sup> "; "reset <sup>p562</sup> "; "button <sup>p562</sup> "
type	embed $\frac{p396}{p396}$ ; object $\frac{p399}{p399}$ ; source $\frac{p340}{p340}$	Type of embedded resource	Valid MIME type string
type	input <sup>p519</sup>	Type of form control	input type keyword <sup>p519</sup>
type	<u>ol<sup>p235</sup></u>	Kind of list marker	"1 <sup>p236</sup> "; "a <sup>p236</sup> "; "A <sup>p236</sup> "; "1 <sup>p236</sup> "; "I <sup>p236</sup> "
type	script <sup>p649</sup>	Type of script	"module"; a <u>valid MIME type string</u> that is not a <u>JavaScript MIME</u> type essence match
usemap	img <sup>p470</sup>	Name of image map <sup>p470</sup> to use	Valid hash-name reference <sup>p94</sup> *
value	<pre>button<sup>p563</sup>; option<sup>p573</sup></pre>	Value to be used for <u>form</u> <u>submission<sup>p623</sup></u>	Text <sup>p145</sup>
value	data <sup>p275</sup>	Machine-readable value	Text <sup>p145</sup> *
value	input <sup>p521</sup>	Value of the form control	Varies*
value	<u>li<sup>p239</sup></u>	Ordinal value <sup>p239</sup> of the list item	Valid integer <sup>p74</sup>
value	<pre>meter<sup>p585</sup>; progress<sup>p583</sup></pre>	Current value of the element	Valid floating-point number <sup>p75</sup>
width	<pre>canvas p672; embed p474; iframe p474; img p474; input p474; object p474; source p474 (in picture p339); video p474</pre>	Horizontal dimension	Valid non-negative integer <sup>p75</sup>
wrap	textarea <sup>p577</sup>	How the value of the form control is to be wrapped for <u>form</u> <u>submission<sup>p623</sup></u>	" <u>soft<sup>p577</sup>";</u> "hard <sup>p578</sup> "
writingsuggestions	HTML elements <sup>p851</sup>	Whether the element can offer writing suggestions or not.	" <u>true<sup>p851</sup>";</u> " <u>false<sup>p851</sup></u> "; the empty string

An asterisk (\*) in a cell indicates that the actual rules are more complicated than indicated in the table above.

Attribute	Element(s)	Description	Value	
onauxclick	HTML elements <sup>p1125</sup>	auxclick event handler	Event handler content attribute <sup>p1119</sup>	
onafterprint	body <sup>p1126</sup>	afterprint <sup>p1450</sup> event handler for <u>Window<sup>p913</sup></u> object	Event handler content attribute <sup>p1119</sup>	
onbeforematch	HTML elements <sup>p1125</sup>	beforematch <sup>p1450</sup> event handler	Event handler content attribute <sup>p1119</sup>	
onbeforeprint	body <sup>p1126</sup>	beforeprint <sup>p1450</sup> event handler for <u>Window<sup>p913</sup></u> object	Event handler content attribute <sup>p1119</sup>	
onbeforeunload	body <sup>p1126</sup>	beforeunload <sup>p1451</sup> event handler for <u>Window<sup>p913</sup></u> object	Event handler content attribute <sup>p1119</sup>	
onbeforetoggle	HTML elements <sup>p1125</sup>	beforetoggle <sup>p1451</sup> event handler	Event handler content attribute <sup>p1119</sup>	
onblur	HTML elements <sup>p1126</sup>	blur <sup>p1451</sup> event handler	Event handler content attribute <sup>p1119</sup>	
oncancel	HTML elements <sup>p1125</sup>	cancel <sup>p1451</sup> event handler	Event handler content attribute <sup>p1119</sup>	
oncanplay	HTML elements <sup>p1125</sup>	<u>canplay<sup>p464</sup></u> event handler	Event handler content attribute <sup>p1119</sup>	
oncanplaythrough	HTML elements <sup>p1125</sup>	<u>canplaythrough<sup>p464</sup></u> event handler	Event handler content attribute <sup>p1119</sup>	
onchange	HTML elements <sup>p1125</sup>	<u>change<sup>p1451</sup></u> event handler	Event handler content attribute <sup>p1119</sup>	
onclick	HTML elements <sup>p1125</sup>	click event handler	Event handler content attribute <sup>p1119</sup>	
onclose	HTML elements <sup>p1125</sup>	<u>close<sup>p1451</sup></u> event handler	Event handler content attribute <sup>p1119</sup>	
oncontextlost	HTML elements <sup>p1125</sup>	contextlost <sup>p1451</sup> event handler	Event handler content attribute <sup>p1119</sup>	
oncontextmenu	HTML elements <sup>p1125</sup>	<u>contextmenu</u> event handler	Event handler content attribute <sup>p1119</sup>	
oncontextrestored	HTML elements <sup>p1125</sup>	contextrestored <sup>p1451</sup> event handler	Event handler content attribute <sup>p1119</sup>	
oncopy	HTML elements <sup>p1125</sup>	<u>сору</u> event handler	Event handler content attribute <sup>p1119</sup>	
oncuechange	HTML elements <sup>p1125</sup>	<u>cuechange<sup>p465</sup></u> event handler	Event handler content attribute <sup>p1119</sup>	
oncut	HTML elements <sup>p1125</sup>	cut event handler	Event handler content attribute <sup>p1119</sup>	
ondblclick	HTML elements <sup>p1125</sup>	dblclick event handler	Event handler content attribute <sup>p1119</sup>	

Attribute	Element(s)	Description	Value
ondrag	HTML elements p1125	drag <sup>p877</sup> event handler	Event handler content attribute <sup>p1119</sup>
ondragend	HTML elements <sup>p1125</sup>	dragend <sup>p877</sup> event handler	Event handler content attribute <sup>p1119</sup>
ondragenter	HTML elements <sup>p1125</sup>	dragenter <sup>p877</sup> event handler	Event handler content attribute <sup>p1119</sup>
ondragleave	HTML elements <sup>p1125</sup>	dragleave <sup>p877</sup> event handler	Event handler content attribute <sup>p1119</sup>
ondragover	HTML elements <sup>p1125</sup>	dragover <sup>p877</sup> event handler	Event handler content attribute <sup>p1119</sup>
ondragstart	HTML elements <sup>p1125</sup>		Event handler content attribute <sup>p1119</sup>
ondrop	HTML elements <sup>p1125</sup>	drop <sup>p877</sup> event handler	Event handler content attribute <sup>p1119</sup>
ondurationchange	HTML elements <sup>p1125</sup>	durationchange <sup>p464</sup> event handler	Event handler content attribute <sup>p1119</sup>
onemptied	HTML elements <sup>p1125</sup>	emptied <sup>p464</sup> event handler	Event handler content attribute <sup>p1119</sup>
onended	HTML elements <sup>p1125</sup>	ended <sup>p464</sup> event handler	Event handler content attribute <sup>p1119</sup>
onerror	HTML elements <sup>p1126</sup>	error <sup>p1451</sup> event handler	Event handler content attribute <sup>p1119</sup>
onfocus	HTML elements <sup>p1126</sup>	focus <sup>p1451</sup> event handler	Event handler content attribute <sup>p1119</sup>
onformdata	HTML elements <sup>p1125</sup>	formdata <sup>p1451</sup> event handler	Event handler content attribute <sup>p1119</sup>
onhashchange	body <sup>p1126</sup>	hashchange <sup>p1451</sup> event handler for <u>Window<sup>p913</sup></u> object	Event handler content attribute
oninput	HTML elements <sup>p1125</sup>	input event handler	Event handler content attribute
oninvalid	HTML elements <sup>p1125</sup>	invalid <sup>p1451</sup> event handler	Event handler content attribute
onkeydown	HTML elements <sup>p1125</sup>	keydown event handler	Event handler content attribute
onkeypress	HTML elements <sup>p1125</sup>	keypress event handler	Event handler content attribute
onkeypress	HTML elements <sup>p1125</sup>	keyup event handler	Event handler content attribute
	body <sup>p1126</sup>	languagechange <sup>p1451</sup> event handler for <u>Window<sup>p913</sup></u> object	Event handler content attribute
onlanguagechange	HTML elements <sup>p1126</sup>		
onload		load <sup>p1451</sup> event handler	Event handler content attribute <sup>p1119</sup>
onloadeddata	HTML elements <sup>p1125</sup>	<u>loadeddata<sup>p464</sup></u> event handler <u>loadedmetadata<sup>p464</sup></u> event handler	Event handler content attribute p1119
onloadedmetadata	HTML elements <sup>p1125</sup>		Event handler content attribute <sup>p1119</sup>
onloadstart		loadstart <sup>p463</sup> event handler	Event handler content attribute
onmessage	body <sup>p1126</sup>	message <sup>p1451</sup> event handler for <u>Window<sup>p913</sup></u> object	Event handler content attribute p1119
onmessageerror	body <sup>p1126</sup>	messageerror <sup>p1451</sup> event handler for <u>Window<sup>p913</sup></u> object	Event handler content attribute
onmousedown	HTML elements <sup>p1125</sup>	mousedown event handler	Event handler content attribute
onmouseenter	HTML elements <sup>p1125</sup>	mouseenter event handler	Event handler content attribute
onmouseleave	HTML elements <sup>p1125</sup>	mouseleave event handler	Event handler content attribute <sup>p1119</sup>
onmousemove	HTML elements <sup>p1125</sup>	mousemove event handler	Event handler content attribute <sup>p1119</sup>
onmouseout	HTML elements <sup>p1125</sup>	mouseout event handler	Event handler content attribute <sup>p1119</sup>
onmouseover	HTML elements <sup>p1125</sup>	mouseover event handler	Event handler content attribute <sup>p1119</sup>
onmouseup	HTML elements <sup>p1125</sup>		Event handler content attribute <sup>p1119</sup>
onoffline	body <sup>p1126</sup>	offline <sup>p1452</sup> event handler for <u>Window<sup>p913</sup></u> object	Event handler content attribute
ononline	body <sup>p1126</sup>	online <sup>p1452</sup> event handler for <u>Window<sup>p913</sup></u> object	Event handler content attribute <sup>p1119</sup>
onpageswap	body <sup>p1126</sup>	pageswap <sup>p1452</sup> event handler for <u>Window<sup>p913</sup></u> object	Event handler content attribute <sup>p1119</sup>
onpagehide	body <sup>p1127</sup>	pagehide <sup>p1452</sup> event handler for <u>Window<sup>p913</sup></u> object	Event handler content attribute <sup>p1119</sup>
onpagereveal	body <sup>p1127</sup>	pagereveal <sup>p1452</sup> event handler for Window <sup>p913</sup> object	Event handler content attribute <sup>p1119</sup>
onpageshow	body <sup>p1127</sup>	pageshow <sup>p1452</sup> event handler for Window <sup>p913</sup> object	Event handler content attribute <sup>p1119</sup>
onpaste	HTML elements <sup>p1125</sup>	<mark>paste</mark> event handler	Event handler content attribute <sup>p1119</sup>
onpause	HTML elements <sup>p1125</sup>	pause <sup>p464</sup> event handler	Event handler content attribute <sup>p1119</sup>
onplay	HTML elements <sup>p1125</sup>	<u>play<sup>p464</sup></u> event handler	Event handler content attribute <sup>p1119</sup>
onplaying	HTML elements <sup>p1125</sup>	playing <sup>p464</sup> event handler	Event handler content attribute <sup>p1119</sup>
onpopstate	body <sup>p1127</sup>	popstate <sup>p1452</sup> event handler for Window <sup>p913</sup> object	Event handler content attribute <sup>p1119</sup>
onprogress	HTML elements <sup>p1125</sup>	progress <sup>p463</sup> event handler	Event handler content attribute <sup>p1119</sup>
onratechange	HTML elements <sup>p1125</sup>	ratechange <sup>p464</sup> event handler	Event handler content attribute <sup>p1119</sup>
onreset	HTML elements <sup>p1126</sup>	reset <sup>p1452</sup> event handler	Event handler content attribute <sup>p1119</sup>
onresize	HTML elements <sup>p1126</sup>	resize event handler	Event handler content attribute <sup>p1119</sup>
onrejectionhandled	body <sup>p1127</sup>	rejectionhandled <sup>p1452</sup> event handler for <u>Window<sup>p913</sup></u> object	Event handler content attribute <sup>p1119</sup>
onscroll	HTML elements <sup>p1126</sup>	scroll event handler	Event handler content attribute <sup>p1119</sup>
onscrollend	HTML elements <sup>p1126</sup>	scrollend event handler	Event handler content attribute <sup>p1119</sup>
onsecuritypolicyviolation	HTML elements <sup>p1126</sup>	securitypolicyviolation event handler	Event handler content attribute
onseeked	HTML elements <sup>p1126</sup>	seeked <sup>p464</sup> event handler	Event handler content attribute p1119
		-	

Attribute	Element(s)	Description	Value
onselect	HTML elements <sup>p1126</sup>	select <sup>p1452</sup> event handler	Event handler content attribute <sup>p1119</sup>
onslotchange	HTML elements <sup>p1126</sup>	slotchange event handler	Event handler content attribute <sup>p1119</sup>
onstalled	HTML elements <sup>p1126</sup>	stalled <sup>p464</sup> event handler	Event handler content attribute <sup>p1119</sup>
onstorage	<u>body</u> <sup>p1127</sup>	storage <sup>p1452</sup> event handler for <u>Window<sup>p913</sup></u> object	Event handler content attribute <sup>p1119</sup>
onsubmit	HTML elements <sup>p1126</sup>	submit <sup>p1452</sup> event handler	Event handler content attribute <sup>p1119</sup>
onsuspend	HTML elements <sup>p1126</sup>	suspend <sup>p463</sup> event handler	Event handler content attribute <sup>p1119</sup>
ontimeupdate	HTML elements <sup>p1126</sup>	timeupdate <sup>p464</sup> event handler	Event handler content attribute <sup>p1119</sup>
ontoggle	HTML elements <sup>p1126</sup>	toggle <sup>p1452</sup> event handler	Event handler content attribute <sup>p1119</sup>
onunhandledrejection	<u>body</u> <sup>p1127</sup>	unhandledrejection <sup>p1452</sup> event handler for <u>Window<sup>p913</sup></u> object	Event handler content attribute p1119
onunload	<u>body</u> <sup>p1127</sup>	unload <sup>p1452</sup> event handler for <u>Window<sup>p913</sup></u> object	Event handler content attribute <sup>p1119</sup>
onvolumechange	HTML elements <sup>p1126</sup>	volumechange <sup>p465</sup> event handler	Event handler content attribute <sup>p1119</sup>
onwaiting	HTML elements <sup>p1126</sup>	waiting <sup>p464</sup> event handler	Event handler content attribute <sup>p1119</sup>
onwheel	HTML elements p1126	wheel event handler	Event handler content attribute <sup>p1119</sup>

# Element interfaces $\S_{46}^{p14}$

This section is non-normative.

List of interfaces for elements		
Element(s)	Interface(s)	
a <sup>p254</sup>	HTMLAnchorElement <sup>p255</sup> : HTMLElement <sup>p140</sup>	
abbr <sup>p266</sup>	HTMLElement <sup>p140</sup>	
address <sup>p219</sup>	HTMLElement <sup>p140</sup>	
area <sup>p468</sup>	HTMLAreaElement <sup>p468</sup> : HTMLElement <sup>p140</sup>	
article <sup>p203</sup>	HTMLElement <sup>p140</sup>	
aside <sup>p211</sup>	HTMLElement <sup>p140</sup>	
audio <sup>p407</sup>	${\tt HTMLAudioElement}^{{\tt p407}}: {\tt HTMLMediaElement}^{{\tt p411}}: {\tt HTMLElement}^{{\tt p140}}$	
b <sup>p289</sup>	HTMLElement <sup>p140</sup>	
base <sup>p172</sup>	HTMLBaseElement <sup>p172</sup> : HTMLElement <sup>p140</sup>	
bdi <sup>p293</sup>	HTMLElement <sup>p140</sup>	
bdo <sup>p294</sup>	HTMLElement <sup>p140</sup>	
<pre>blockquote<sup>p232</sup></pre>	HTMLQuoteElement <sup>p232</sup> : HTMLElement <sup>p140</sup>	
body <sup>p202</sup>	HTMLBodyElement <sup>p202</sup> : HTMLElement <sup>p140</sup>	
br <sup>p296</sup>	HTMLBRElement <sup>p296</sup> : HTMLElement <sup>p140</sup>	
button <sup>p561</sup>	HTMLButtonElement <sup>p562</sup> : HTMLElement <sup>p140</sup>	
canvas <sup>p671</sup>	HTMLCanvasElement <sup>p672</sup> : HTMLElement <sup>p140</sup>	
caption <sup>p482</sup>	<pre>HTMLTableCaptionElement<sup>p483</sup> : HTMLElement<sup>p140</sup></pre>	
<pre>cite<sup>p262</sup></pre>	HTMLElement <sup>p140</sup>	
code <sup>p283</sup>	HTMLElement <sup>p140</sup>	
<u>col<sup>p484</sup></u>	HTMLTableColElement <sup>p484</sup> : HTMLElement <sup>p140</sup>	
<u>colgroup<sup>p483</sup></u>	HTMLTableColElement <sup>p484</sup> : HTMLElement <sup>p140</sup>	
data <sup>p275</sup>	HTMLDataElement <sup>p275</sup> : HTMLElement <sup>p140</sup>	
datalist <sup>p570</sup>	HTMLDataListElement <sup>p570</sup> : HTMLElement <sup>p140</sup>	
<u>dd</u> <sup>p245</sup>	HTMLElement <sup>p140</sup>	
<u>del<sup>p335</sup></u>	HTMLModElement <sup>p336</sup> : HTMLElement <sup>p140</sup>	
details <sup>p632</sup>	HTMLDetailsElement <sup>p632</sup> : HTMLElement <sup>p140</sup>	
<u>dfn<sup>p265</sup></u>	HTMLElement <sup>p140</sup>	
dialog <sup>p642</sup>	HTMLDialogElement <sup>p643</sup> : HTMLElement <sup>p140</sup>	
<u>div<sup>p253</sup></u>	HTMLDivElement <sup>p253</sup> : HTMLElement <sup>p140</sup>	
<u>dl<sup>p241</sup></u>	HTMLDListElement <sup>p241</sup> : HTMLElement <sup>p140</sup>	
<u>dt<sup>p244</sup></u>	HTMLElement <sup>p140</sup>	
<u>em</u> <sup>p257</sup>	HTMLElement <sup>p140</sup>	
embed <sup>p396</sup>	HTMLEmbedElement <sup>p396</sup> : HTMLElement <sup>p140</sup>	

Element(s)	Interface(s)	
fieldset <sup>p589</sup>	HTMLFieldSetElement <sup>p590</sup> : HTMLElement <sup>p140</sup>	
figcaption <sup>p249</sup>	HTMLElement <sup>p140</sup>	
figure <sup>p246</sup>	HTMLElement <sup>p140</sup>	
footer <sup>p217</sup>	HTMLElement <sup>p140</sup>	
form <sup>p510</sup>	HTMLFormElement <sup>p511</sup> : HTMLElement <sup>p140</sup>	
h1 <sup>p213</sup>	HTMLHeadingElement <sup>p214</sup> : HTMLElement <sup>p140</sup>	
h2 <sup>p213</sup>	HTMLHeadingElement <sup>p214</sup> : HTMLElement <sup>p140</sup>	
h3 <sup>p213</sup>	HTMLHeadingElement <sup>p214</sup> : HTMLElement <sup>p140</sup>	
h4 <sup>p213</sup>	HTMLHeadingElement <sup>p214</sup> : HTMLElement <sup>p140</sup>	
h5 <sup>p213</sup>	HTMLHeadingElement <sup>p214</sup> : HTMLElement <sup>p140</sup>	
h6 <sup>p213</sup>	HTMLHeadingElement <sup>p214</sup> : HTMLElement <sup>p140</sup>	
head <sup>p170</sup>	HTMLHeadElement <sup>p170</sup> : HTMLElement <sup>p140</sup>	
header <sup>p215</sup>	HTMLElement <sup>p140</sup>	
hgroup <sup>p215</sup>	HTMLElement <sup>p140</sup>	
hr <sup>p228</sup>	HTMLHRElement <sup>p229</sup> : HTMLElement <sup>p140</sup>	
<u>html<sup>p169</sup></u>	HTMLHtmlElement <sup>p169</sup> : HTMLElement <sup>p140</sup>	
1 <sup>p288</sup>	HTMLElement <sup>p140</sup>	
iframe <sup>p387</sup>	HTMLIFrameElement <sup>p388</sup> : HTMLElement <sup>p140</sup>	
img <sup>p343</sup>	HTMLImageElement <sup>p343</sup> : HTMLElement <sup>p140</sup>	
input <sup>p517</sup>	HTMLInputElement <sup>p518</sup> : HTMLElement <sup>p140</sup>	
ins <sup>p334</sup>	HTMLModElement <sup>p336</sup> : HTMLElement <sup>p140</sup>	
kbd <sup>p286</sup>	HTMLElement <sup>p140</sup>	
label <sup>p514</sup>	HTMLLabelElement <sup>p515</sup> : HTMLElement <sup>p140</sup>	
legend <sup>p592</sup>	HTMLLegendElement <sup>p592</sup> : HTMLELement <sup>p140</sup>	
li <sup>p238</sup>	HTMLLTELement <sup>p239</sup> : HTMLETement <sup>p140</sup>	
<u>link<sup>p174</sup></u>	HTMLLILEment <sup>p175</sup> : HTMLLement <sup>p140</sup>	
main <sup>p250</sup>	HTMLELement <sup>p140</sup>	
	HTMLEtement <sup>p467</sup> : HTMLElement <sup>p149</sup>	
mark <sup>p291</sup>	HTMLElement <sup>p140</sup>	
menu <sup>p237</sup>	HTMLMenuElement <sup>0238</sup> : HTMLElement <sup>0140</sup>	
meta <sup>p186</sup>	HTMLMetaElement <sup>p187</sup> : HTMLElement <sup>p149</sup>	
meter <sup>p584</sup>	HTMLMeterElement <sup>p585</sup> : HTMLElement <sup>p149</sup>	
<u>nav</u> <sup>p208</sup>	HTMLElement <sup>p140</sup>	
noscript <sup>p664</sup>	HTMLElement <sup>p140</sup>	
object <sup>p398</sup>	HTMLObjectElement <sup>p399</sup> : HTMLElement <sup>p140</sup>	
<u>ol<sup>p235</sup></u>	HTMLOListElement <sup>p123</sup> : HTMLElement <sup>p140</sup>	
optgroup <sup>p571</sup>	HTML0ptGroupElement <sup>p571</sup> : HTMLElement <sup>p140</sup>	
option <sup>p572</sup>	HTMLOptionElement <sup>p573</sup> : HTMLElement <sup>p140</sup>	
output <sup>p580</sup>	HTMLOutputElement <sup>p580</sup> : HTMLElement <sup>p140</sup>	
p <sup>p226</sup>	HTMLParagraphElement <sup>p226</sup> : HTMLElement <sup>p140</sup>	
picture <sup>p339</sup>	HTMLPictureElement <sup>p339</sup> : HTMLElement <sup>p140</sup>	
pre <sup>p230</sup>	HTMLPreElement <sup>p230</sup> : HTMLElement <sup>p140</sup>	
progress <sup>p582</sup>	HTMLProgressElement <sup>p583</sup> : HTMLElement <sup>p140</sup>	
q <sup>p263</sup>	HTMLQuoteElement <sup>p232</sup> : HTMLElement <sup>p140</sup>	
<u>rp<sup>p274</sup></u>	HTMLElement <sup>p140</sup>	
<u>rt</u> <sup>p273</sup>	HTMLElement <sup>p140</sup>	
ruby <sup>p267</sup>	HTMLElement <sup>p140</sup>	
<u>S</u> <sup>p261</sup>	HTMLElement <sup>p140</sup>	
samp <sup>p285</sup>	HTMLElement <sup>p140</sup>	
search <sup>p251</sup>	HTMLElement <sup>p140</sup>	
<u>script<sup>p648</sup></u>	HTMLScriptElement <sup>p648</sup> : HTMLElement <sup>p140</sup>	
section <sup>p206</sup>	HTMLElement <sup>p140</sup>	
select <sup>p564</sup>	HTMLSelectElement <sup>p564</sup> : HTMLElement <sup>p140</sup>	
<u>slot</u> <sup>p669</sup>	HTMLSlotElement <sup>p670</sup> : HTMLElement <sup>p140</sup>	

Element(s)	Interface(s)
small <sup>p259</sup>	HTMLElement <sup>p140</sup>
source <sup>p339</sup>	HTMLSourceElement <sup>p340</sup> : HTMLElement <sup>p140</sup>
span <sup>p295</sup>	HTMLSpanElement <sup>p295</sup> : HTMLElement <sup>p140</sup>
strong <sup>p258</sup>	HTMLElement <sup>p140</sup>
style <sup>p197</sup>	HTMLStyleElement <sup>p197</sup> :HTMLElement <sup>p140</sup>
<u>sub<sup>p287</sup></u>	HTMLElement <sup>p140</sup>
summary <sup>p639</sup>	HTMLElement <sup>p140</sup>
sup <sup>p287</sup>	HTMLElement <sup>p140</sup>
table <sup>p474</sup>	HTMLTableElement <sup>p475</sup> : HTMLElement <sup>p140</sup>
tbody <sup>p485</sup>	HTMLTableSectionElement <sup>p485</sup> : HTMLElement <sup>p140</sup>
td <sup>p490</sup>	HTMLTableCellElement <sup>p490</sup> : HTMLElement <sup>p140</sup>
template <sup>p666</sup>	HTMLTemplateElement <sup>p666</sup> : HTMLElement <sup>p140</sup>
textarea <sup>p575</sup>	HTMLTextAreaElement <sup>p575</sup> : HTMLElement <sup>p140</sup>
tfoot <sup>p487</sup>	HTMLTableSectionElement <sup>p485</sup> : HTMLElement <sup>p140</sup>
<u>th</u> <sup>p491</sup>	HTMLTableCellElement <sup>p490</sup> : HTMLElement <sup>p140</sup>
thead <sup>p486</sup>	HTMLTableSectionElement <sup>p485</sup> : HTMLElement <sup>p140</sup>
time <sup>p276</sup>	HTMLTimeElement <sup>p276</sup> :HTMLElement <sup>p140</sup>
title <sup>p171</sup>	HTMLTitleElement <sup>p171</sup> : HTMLElement <sup>p140</sup>
tr <sup>p488</sup>	HTMLTableRowElement <sup>p488</sup> : HTMLElement <sup>p140</sup>
track <sup>p408</sup>	HTMLTrackElement <sup>P408</sup> : HTMLElement <sup>P140</sup>
u <sup>p290</sup>	HTMLElement <sup>p140</sup>
ul <sup>p236</sup>	HTMLUListElement <sup>p237</sup> : HTMLElement <sup>p140</sup>
var <sup>p284</sup>	HTMLElement <sup>p140</sup>
video <sup>p403</sup>	${\tt HTMLVideoElement}^{{\tt p403}}: {\tt HTMLMediaElement}^{{\tt p411}}: {\tt HTMLElement}^{{\tt p140}}$
wbr <sup>p297</sup>	HTMLElement <sup>p140</sup>
custom elements <sup>p754</sup>	supplied by the element's author (inherits from $HTMLElement^{p140}$ )

#### All interfaces §<sup>p14</sup> 48

#### This section is non-normative.

- AudioTrack<sup>p442</sup>
- AudioTrackList<sup>p442</sup>
- BarProp<sup>p923</sup>
- <u>BeforeUnloadEvent</u><sup>p974</sup>
- BroadcastChannel<sup>p1189</sup>
- <u>CanvasGradient<sup>p680</sup></u>
- <u>CanvasPattern<sup>p680</sup></u>
- CanvasRenderingContext2D<sup>p676</sup>
   CloseWatcher<sup>p859</sup>
- CustomElementRegistry<sup>p757</sup>
   CustomStateSet<sup>p770</sup>
   DOMParser<sup>p1136</sup>

- DOMStringList<sup>p115</sup>
- DOMStringMap<sup>p163</sup>
   DataTransfer<sup>p865</sup>
- DataTransferItem<sup>p869</sup> •
- DataTransferItemList<sup>p868</sup>
- DedicatedWorkerGlobalScope<sup>p1210</sup> Document<sup>p128</sup>, partial 1<sup>p128</sup> 2<sup>p1422</sup>
   DragEvent<sup>p870</sup>

- Element, partial<sup>p1135</sup>
- <u>ElementInternals</u><sup>p766</sup>
- ErrorEvent<sup>p1086</sup>
- EventSource<sup>p1171</sup>
- External<sup>p1423</sup>
- FormDataEvent<sup>p631</sup>
- HTMLAllCollection<sup>p110</sup>
   HTMLAnchorElement<sup>p255</sup>, partial<sup>p1415</sup>
   HTMLAreaElement<sup>p468</sup>, partial<sup>p1415</sup>
   HTMLAudioElement<sup>p407</sup>

- HTMLBRElement<sup>p296</sup>, partial<sup>p1415</sup>
   HTMLBaseElement<sup>p172</sup>
- HTMLBodyElement<sup>p202</sup>, partial<sup>p1415</sup> HTMLButtonElement<sup>p562</sup> ٠
- ٠
- HTMLCanvasElement<sup>p672</sup>
- HTMLDListElement<sup>p241</sup>, partial<sup>p1416</sup> HTMLDataElement<sup>p275</sup> •
- •
- HTMLDataListElement<sup>p570</sup> •
- HTMLDetailsElement<sup>p632</sup> •
- HTMLDialogElement<sup>p643</sup> •
- HTMLDirectoryElement<sup>p1416</sup> •
- HTMLDivElement<sup>p253</sup>, partial<sup>p1416</sup> •
- HTMLElement<sup>p140</sup> •
- HTMLEmbedElement<sup>p396</sup>, partial<sup>p1416</sup> •
- HTMLFieldSetElement<sup>pt</sup> ٠
- HTMLFontElement<sup>p1416</sup> ٠
- HTMLFormControlsCollection<sup>p111</sup>
- HTMLFormElement<sup>p51</sup> •
- •
- HTMLFrameElement<sup>p1414</sup>
- HTMLFrameSetElement<sup>p1413</sup> ٠ HTMLHRElement<sup>p229</sup>, partial<sup>p1417</sup> HTMLHeadElement<sup>p170</sup> •

- HTMLHeadingElement<sup>p214</sup>, partial<sup>p1417</sup> •
- •
- HIMLHeadIngLiement<sup>p169</sup>, partial<sup>p1417</sup> HTMLHtmlElement<sup>p169</sup>, partial<sup>p1417</sup> HTMLIFrameElement<sup>p343</sup>, partial<sup>p1418</sup> HTMLInguElement<sup>p518</sup>, partial<sup>p1418</sup> HTMLIElement<sup>p239</sup>, partial<sup>p1418</sup> HTMLLIElement<sup>p239</sup>, partial<sup>p1418</sup> •
- •
- •
- •
- HTMLLabelElement<sup>p51</sup>
- HTMLLegendElement<sup>p592</sup>, partial<sup>p1418</sup> HTMLLinkElement<sup>p175</sup>, partial<sup>p1418</sup> HTMLMapElement<sup>p467</sup> •
- •
- •
- HTMLMarqueeElement<sup>p1411</sup> •
- HTMLMediaElement<sup>p411</sup>
- •
- HTMLMenuElement<sup>p238</sup>, partial<sup>p1419</sup> HTMLMetaElement<sup>p187</sup>, partial<sup>p1419</sup> HTMLMeterElement<sup>p585</sup> •
- •
- HTMLModElement<sup>p336</sup> •
- •
- HTMLOListElement<sup>p235</sup>, partial<sup>p1420</sup> HTMLObjectElement<sup>p399</sup>, partial<sup>p1419</sup> HTMLOptGroupElement<sup>p571</sup> •
- •
- •
- HTMLOptionElement<sup>p573</sup> •
- HTMLOptionsCollection<sup>p113</sup>
- HTMLOutputElement<sup>p58</sup> •
- HTMLParagraphElement<sup>p226</sup>, partial<sup>p1420</sup> ٠
- HTMLParamElement<sup>p1420</sup> •
- HTMLPictureElement<sup>p339</sup> •
- HTMLPreElement<sup>p230</sup>, partial<sup>p1420</sup> ٠
- HTMLProgressElement<sup>p58</sup> •
- HTMLQuoteElement<sup>p232</sup> •
- HTMLScriptElement<sup>p648</sup>, partial<sup>p1421</sup> HTMLSelectElement<sup>p564</sup> •
- •
- HTMLSlotElement<sup>p670</sup> •
- HTMLSourceElement<sup>p340</sup> •
- HTMLSpanElement<sup>p295</sup> •
- HTMLStyleElement<sup>p197</sup>, partial<sup>p1420</sup> ٠
- HTMLTableCollelement<sup>p483</sup>, partial<sup>p1415</sup> HTMLTableCellElement<sup>p489</sup>, partial<sup>p1421</sup> HTMLTableCollelement<sup>p484</sup>, partial<sup>p1416</sup>
- •
- •
- •
- ٠
- HTMLTableElement<sup>p475</sup>, partial<sup>p1421</sup> HTMLTableRowElement<sup>p488</sup>, partial<sup>p1422</sup> HTMLTableSectionElement<sup>p485</sup>, partial<sup>p1421</sup> ٠
- HTMLTemplateElement<sup>p66</sup>
- HTMLTextAreaElement<sup>p575</sup> •
- HTMLTimeElement<sup>p276</sup> •
- HTMLTitleElement<sup>p171</sup>
- HTMLTrackElement<sup>p408</sup> •
- HTMLUListElement<sup>p237</sup>, partial<sup>p1422</sup>
- HTMLUnknownElement<sup>p14</sup> •
- HTMLVideoElement<sup>p40</sup>
- HashChangeEvent<sup>p972</sup> •
- History<sup>p93</sup> ٠
- ImageBitmap<sup>p1161</sup> ٠
- ImageBitmapRenderingContext<sup>p734</sup>
- ImageData<sup>p68</sup>
- Location<sup>p929</sup> •

- MediaError<sup>p413</sup>
- MessageChannel<sup>p1184</sup>
- MessageEvent<sup>p1169</sup> •
- MessagePort p1185
- MimeType<sup>p1159</sup>
- MimeTypeArray<sup>p1159</sup>
- NavigateEvent<sup>p961</sup>
- Navigation<sup>p943</sup>
- NavigationActivation<sup>p960</sup>
- NavigationCurrentEntryChangeEvent<sup>p971</sup>
- NavigationDestination<sup>p964</sup>
   NavigationHistoryEntry<sup>p947</sup>

- NavigationTransition<sup>p959</sup>
   Navigator<sup>p1150</sup>, partial<sup>p826</sup>
   NotRestoredReasonDetails<sup>p975</sup>
- NotRestoredReasons<sup>p975</sup>
- OffscreenCanvas<sup>p736</sup>
- <u>OffscreenCanvasRenderingContext2D</u><sup>p740</sup>
- PageRevealEvent<sup>p97</sup>
   PageSwapEvent<sup>p973</sup>
- <u>PageTransitionEvent</u><sup>p974</sup>
- Path2D<sup>p681</sup>
- Plugin<sup>p46</sup>
- PluginArray<sup>p1158</sup>
- PopStateEvent<sup>p972</sup>
- PromiseRejectionEvent<sup>p1087</sup>
- RadioNodeList<sup>p111</sup>
- Range, partial<sup>p1142</sup>
- ShadowRoot, partial<sup>p1135</sup>
- SharedWorker<sup>p1218</sup>
- SharedWorkerGlobalScope<sup>p1210</sup> Storage<sup>p1233</sup> •
- •
- StorageEvent<sup>p1236</sup>
- SubmitEvent<sup>p631</sup>
- TextMetrics<sup>p680</sup>
- <u>TextTrack<sup>p454</sup></u>
- TextTrackCue<sup>p458</sup>
- TextTrackCueList<sup>p457</sup>
- <u>TextTrackList</u><sup>p453</sup>
- <u>TimeRanges</u><sup>p462</sup>
- ToggleEvent<sup>p827</sup>
- TrackEvent<sup>p463</sup>
- UserActivation<sup>p826</sup>
- ValidityState<sup>p621</sup>
- VideoTrack<sup>p442</sup>
- VideoTrackList<sup>p442</sup>
- VisibilityStateEntry<sup>p821</sup>
- Window<sup>p913</sup>, partial<sup>p1423</sup>
   Worker<sup>p1216</sup>
- WorkerGlobalScope<sup>p1208</sup>
- WorkerLocation<sup>p1221</sup>
- WorkerNavigator<sup>p1221</sup>
- Worklet p1229
- WorkletGlobalScope<sup>p1226</sup>

#### Events §p14 50

This section is non-normative.

The following table lists events fired by this document, excluding those already defined in media element events patient and drag-and-drop events<sup>p877</sup>.

List of events			
Event	Interface	Interesting targets	Description
DOMContentLoaded	Event		Fired at the <u>Document<sup>p128</sup></u> once the parser has finished
afterprint	Event	Window <sup>p913</sup>	Fired at the Window <sup>p913</sup> after printing
beforeprint	Event	Window <sup>p913</sup>	Fired at the Window <sup>p913</sup> before printing
beforematch	Event	Elements	Fired on elements with the <u>hidden=until-found<sup>p818</sup></u>

Event	Interface	Interesting targets	Description
			attribute before they are revealed.
beforetoggle	ToggleEvent <sup>p827</sup>	Elements	Fired on elements with the popover p878 attribute when they are transitioning between showing and hidden
beforeunload	BeforeUnloadEvent <sup>p974</sup>	Window <sup>₽913</sup>	Fired at the Window <sup>0913</sup> when the page is about to be unloaded, in case the page would like to show a warning prompt
blur	Event	Window <sup>p913</sup> , elements	Fired at nodes when they stop being focused P830
cancel	Event	<u>CloseWatcher<sup>p859</sup></u> , <u>dialog<sup>p642</sup></u> elements, <u>input<sup>p517</sup></u> elements	Fired at <u>CloseWatcher</u> <sup>p859</sup> objects or <u>dialog</u> <sup>p642</sup> elements when they receive a <u>close request</u> <sup>p856</sup> , or at <u>input</u> <sup>p517</sup> elements in the <u>File</u> <sup>p540</sup> state when the user does not change their selection
change	<u>Event</u>	Form controls	Fired at controls when the user commits a value change (see also the input event)
click	PointerEvent	Elements	Normally a mouse event; also synthetically fired at an element before its <u>activation behavior</u> is run, when an element is activated from a non-pointer input device (e.g. a keyboard)
close	Event	<u>CloseWatcher<sup>p859</sup>, dialog<sup>p642</sup> elements,</u> <u>MessagePort<sup>p1185</sup></u>	Fired at <u>CloseWatcher</u> <sup>p859</sup> objects or <u>dialog</u> <sup>p642</sup> elements when they are closed via a <u>close</u> request <sup>p856</sup> or via web developer code, or at <u>MessagePort</u> <sup>p1185</sup> objects when <u>disentangled</u> <sup>p1186</sup>
connect	MessageEvent <sup>p1169</sup>	SharedWorkerGlobalScope <sup>p1210</sup>	Fired at a shared worker's global scope when a new client connects
contextlost	Event	canvas <sup>p671</sup> elements, <u>OffscreenCanvas<sup>p736</sup></u> objects	Fired when the corresponding <u>CanvasRenderingContext2D<sup>p676</sup></u> or <u>OffscreenCanvasRenderingContext2D<sup>p740</sup></u> is lost
contextrestored	Event	canvas <sup>p671</sup> elements, <u>OffscreenCanvas<sup>p736</sup></u> objects	Fired when the corresponding <u>CanvasRenderingContext2D<sup>p676</sup></u> or <u>OffscreenCanvasRenderingContext2D<sup>p740</sup></u> is restored after being lost
currententrychange	NavigationCurrentEntryChangeEvent <sup>p971</sup>	Navigation <sup>p943</sup>	Fired when navigation.currentEntry <sup>p950</sup> changes
dispose	Event	NavigationHistoryEntry <sup>p947</sup>	Fired when the session history entry <sup>p994</sup> corresponding to the <u>NavigationHistoryEntry<sup>p947</sup></u> has been permanently evicted from session history and can no longer be traversed to
error	Event or ErrorEvent <sup>p1086</sup>	Global scope objects, <u>Worker<sup>p1216</sup></u> objects, elements, networking-related objects	Fired when unexpected errors occur (e.g. networking errors, script errors, decoding errors)
focus	Event	Window <sup>p913</sup> , elements	Fired at nodes gaining focus <sup>p830</sup>
formdata	FormDataEvent <sup>p631</sup>	form <sup>p510</sup> elements	Fired at a <u>form<sup>p510</sup></u> element when it is <u>constructing</u> the entry list <sup>p628</sup>
hashchange	HashChangeEvent <sup>p972</sup>	Window <sup>p913</sup>	Fired at the <u>Window<sup>p913</sup></u> when the <u>fragment</u> part of the document's <u>URL</u> changes
input	Event	Elements	Fired when the user changes the <u>contenteditable<sup>p846</sup></u> element's content, or the form control's value. See also the <u>change<sup>p1451</sup></u> event for form controls.
invalid	Event	Form controls	Fired at controls during form validation if they do not satisfy their constraints
languagechange	Event	Global scope objects	Fired at the global scope object when the user's preferred languages change
load	Event	Window <sup>p913</sup> , elements	Fired at the <u>Window<sup>p913</sup></u> when the document has finished loading; fired at an element containing a resource (e.g. <u>img<sup>p343</sup></u> , <u>embed<sup>p396</sup></u> ) when its resource has finished loading
message	MessageEvent <sup>p1169</sup>	Window <sup>p913</sup> , EventSource <sup>p1171</sup> , MessagePort <sup>p1185</sup> , BroadcastChannel <sup>p1189</sup> , DedicatedWorkerGlobalScope <sup>p1210</sup> , Worker <sup>p1216</sup> , ServiceWorkerContainer	Fired at an object when it receives a message
messageerror	MessageEvent <sup>p1169</sup>	Window <sup>p913</sup> , MessagePort <sup>p1185</sup> , BroadcastChannel <sup>p1189</sup> , DedicatedWorkerGlobalScope <sup>p1210</sup> , Worker <sup>p1216</sup> , ServiceWorkerContainer	Fired at an object when it receives a message that cannot be deserialized

Event	Interface	Interesting targets	Description
navigate	NavigateEvent <sup>p961</sup>	Navigation <sup>p943</sup>	Fired before the <u>navigable<sup>p978</sup></u> <u>navigates<sup>p1003</sup></u> , <u>reloads<sup>p1016</sup></u> , <u>traverses<sup>p1016</sup></u> , or <u>otherwise<sup>p938</sup></u> changes its URL
navigateerror	ErrorEvent <sup>p1086</sup>	Navigation <sup>p943</sup>	Fired when a navigation does not complete successfully
navigatesuccess	Event	Navigation <sup>p943</sup>	Fired when a navigation completes successfully
offline	Event	Global scope objects	Fired at the global scope object when the network connections fails
online	Event	Global scope objects	Fired at the global scope object when the network connections returns
open	Event	EventSource <sup>p1171</sup>	Fired at <u>EventSource<sup>p1171</sup></u> objects when a connection is established
pageswap	PageSwapEvent <sup>p973</sup>	Window <sup>p913</sup>	Fired at the <u>Window<sup>p913</sup></u> right before a document is <u>unloaded<sup>p1052</sup></u> as a result of a navigation.
pagehide	PageTransitionEvent <sup>p974</sup>	Window <sup>p913</sup>	Fired at the <u>Window<sup>p913</sup></u> when the page's <u>session</u> <u>history entry<sup>p994</sup></u> stops being the <u>active entry<sup>p978</sup></u>
pagereveal	PageRevealEvent <sup>p973</sup>	Window <sup>p913</sup>	Fired at the Window <sup>p913</sup> when the page begins to render for the first time after it has been initialized or reactivated <sup><math>p1040</math></sup>
pageshow	PageTransitionEvent <sup>p974</sup>	Window <sup>p913</sup>	Fired at the <u>Window<sup>p913</sup></u> when the page's <u>session</u> history entry <sup>p994</sup> becomes the <u>active entry<sup>p978</sup></u>
pointercancel	<u>PointerEvent</u>	Elements and <u>Text</u> nodes	Fired at the <u>source node<sup>p872</sup></u> when the user attempts to initiate a drag-and-drop operation
popstate	PopStateEvent <sup>p972</sup>	Window <sup>p913</sup>	Fired at the Window <sup>p913</sup> when in some cases of session history traversal <sup>p1016</sup>
readystatechange	Event	Document <sup>p128</sup>	Fired at the <u>Document<sup>p128</sup></u> when it finishes parsing and again when all its subresources have finished loading
rejectionhandled	PromiseRejectionEvent <sup>p1087</sup>	Global scope objects	Fired at global scope objects when a previously- unhandled promise rejection becomes handled
reset	Event	form <sup>p510</sup> elements	Fired at a form <sup>p510</sup> element when it is reset <sup>p632</sup>
select	Event	Form controls	Fired at form controls when their text selection is adjusted (whether by an API or by the user)
storage	StorageEvent <sup>p1236</sup>	Window <sup>p913</sup>	Fired at <u>Window<sup>p913</sup></u> event when the corresponding <u>localStorage<sup>p1236</sup></u> or <u>sessionStorage<sup>p1235</sup></u> storage areas change
submit	SubmitEvent <sup>p631</sup>	form <sup>p510</sup> elements	Fired at a <u>form<sup>p510</sup></u> element when it is <u>submitted<sup>p624</sup></u>
toggle	ToggleEvent <sup>p827</sup>	details <sup>p632</sup> and popover <sup>p878</sup> elements	Fired at <u>details<sup>p632</sup></u> elements when they open or close; fired on elements with the <u>popover<sup>p878</sup></u> attribute when they are transitioning between showing and hidden
unhandledrejection	<pre>PromiseRejectionEvent<sup>p1087</sup></pre>	Global scope objects	Fired at global scope objects when a promise rejection goes unhandled
unload	Event	Window <sup>p913</sup>	Fired at the <u>Window<sup>p913</sup></u> object when the page is going away
visibilitychange	Event	Document <sup>p128</sup>	Fired at the <u>Document<sup>p128</sup></u> object when the page becomes visible or hidden to the user

# HTTP headers $\S^{p14}_{52}$

This section is non-normative.

The following HTTP request headers are defined by this specification:

- Last-Event-ID<sup>p1174</sup>
- `Ping-From<sup>p310</sup>`
- `<u>Ping-To<sup>p310</sup>`</u>

The following HTTP response headers are defined by this specification:

- Cross-Origin-Embedder-Policy<sup>p904</sup>`
- <u>Cross-Origin-Embedder-Policy-Report-Only<sup>p904</sup></u>
- Cross-Origin-Opener-Policy<sup>p896</sup>
- <u>Cross-Origin-Opener-Policy-Report-Only<sup>p896</sup></u>
- `<u>Origin-Agent-Cluster<sup>p894</sup>`</u>
- `<u>Refresh<sup>p1058</sup></u>`
- X-Frame-Options<sup>p1056</sup>

## MIME types §p14

#### This section is non-normative.

The following MIME types are mentioned in this specification:

#### application/atom+xml

Atom [ATOM]<sup>p1455</sup>

### application/json |SON [|SON]<sup>p1459</sup>

application/octet-stream

Generic binary data [RFC2046]<sup>p1461</sup>

## application/microdata+json<sup>p1428</sup>

Microdata as JSON

## application/rss+xml

RSS

application/x-www-form-urlencoded

Form submission

## application/xhtml+xml<sup>p1426</sup>

HTML

**application/xml** XML [XML]<sup>p1464</sup> [RFC7303]<sup>p1461</sup>

## image/gif

GIF images [GIF]<sup>p1458</sup>

#### image/jpeg

JPEG images [JPEG]<sup>p1459</sup>

## image/png

PNG images [PNG]<sup>p1460</sup>

## image/svg+xml

SVG images [SVG]<sup>p1462</sup>

## multipart/form-data

Form submission [RFC7578]<sup>p1462</sup>

## multipart/mixed

Generic mixed content [RFC2046]<sup>p1461</sup>

## multipart/x-mixed-replace<sup>p1425</sup>

Streaming server push

#### text/css

CSS [CSS]<sup>p1456</sup>

#### text/event-stream<sup>p1429</sup>

Server-sent event streams

### text/javascript

JavaScript [JAVASCRIPT]<sup>p1459</sup> [RFC9239]<sup>p1461</sup>

## text/json

JSON (legacy type)

## text/plain

Generic plain text [RFC2046]<sup>p1461</sup> [RFC3676]<sup>p1461</sup>

## text/html<sup>p1424</sup>

HTML

### text/ping<sup>p1427</sup>

Hyperlink auditing

## text/uri-list

List of URLs [RFC2483]<sup>p1461</sup>

### text/vcard

vCard [RFC6350]<sup>p1461</sup>

#### text/vtt

WebVTT [WEBVTT]<sup>p1464</sup>

#### text/xml

XML [XML]<sup>p1464</sup> [RFC7303]<sup>p1461</sup>

#### video/mp4

MPEG-4 video [RFC4337]<sup>p1461</sup>

#### video/mpeg

MPEG video [RFC2046]<sup>p1461</sup>

## **References** §<sup>p14</sup>

All references are normative unless marked "Non-normative".

#### [ABNF]

Augmented BNF for Syntax Specifications: ABNF, D. Crocker, P. Overell. IETF.

## [ABOUT]

The 'about' URI scheme, S. Moonesamy. IETF.

#### [APNG]

(Non-normative) APNG Specification. S. Parmenter, V. Vukicevic, A. Smith. Mozilla.

#### [ARIA]

Accessible Rich Internet Applications (WAI-ARIA), J. Diggs, J. Nurthen, M. Cooper. W3C.

#### [ARIAHTML]

ARIA in HTML, S. Faulkner, S. O'Hara. W3C.

#### [ATAG]

(Non-normative) Authoring Tool Accessibility Guidelines (ATAG) 2.0, J. Richards, J. Spellman, J. Treviranus. W3C.

#### [ATOM]

(Non-normative) The Atom Syndication Format, M. Nottingham, R. Sayre. IETF.

#### [BATTERY]

(Non-normative) Battery Status API, A. Kostiainen, M. Lamouri. W3C.

#### [BCP47]

Tags for Identifying Languages; Matching of Language Tags, A. Phillips, M. Davis. IETF.

#### [BEZIER]

Courbes à poles, P. de Casteljau. INPI, 1959.

#### [BIDI]

UAX #9: Unicode Bidirectional Algorithm, M. Davis. Unicode Consortium.

#### [BOCU1]

(Non-normative) UTN #6: BOCU-1: MIME-Compatible Unicode Compression, M. Scherer, M. Davis. Unicode Consortium.

## [CESU8]

(Non-normative) UTR #26: Compatibility Encoding Scheme For UTF-16: 8-BIT (CESU-8), T. Phipps. Unicode Consortium.

#### [CHARMOD]

(Non-normative) Character Model for the World Wide Web 1.0: Fundamentals, M. Dürst, F. Yergeau, R. Ishida, M. Wolf, T. Texin. W3C.

## [CHARMODNORM]

(Non-normative) Character Model for the World Wide Web: String Matching, A. Phillips. W3C.

## [CLIPBOARD-APIS]

Clipboard API and events, G. Kacmarcik, A. Snigdha. W3C.

#### [COMPOSITE]

Compositing and Blending, R. Cabanier, N. Andronikos. W3C.

#### [COMPUTABLE]

(Non-normative) <u>On computable numbers, with an application to the Entscheidungsproblem</u>, A. Turing. In Proceedings of the London Mathematical Society, series 2, volume 42, pages 230-265. London Mathematical Society, 1937.

### [COMPUTEPRESSURE]

(Non-normative) Compute Pressure, K. Christiansen, A. Mandy. W3C.

#### [CONSOLE]

Console, T. Stock, R. Kowalski, D. Farolino. WHATWG.

#### [COOKIES]

HTTP State Management Mechanism, A. Barth. IETF.

## [CREDMAN]

Credential Management, N. Satragno, J. Hodges, M. West. W3C.

#### [CSP]

Content Security Policy, M. West, D. Veditz. W3C.

#### [CSS]

Cascading Style Sheets Level 2 Revision 2, B. Bos, T. Çelik, I. Hickson, H. Lie. W3C.

## [CSSALIGN]

CSS Box Alignment, E. Etemad, T. Atkins. W3C.

#### [CSSANIMATIONS]

CSS Animations, D. Jackson, D. Hyatt, C. Marrin, S. Galineau, L. Baron. W3C.

#### [CSSATTR]

CSS Style Attributes, T. Çelik, E. Etemad. W3C.

#### [CSSBG]

CSS Backgrounds and Borders, B. Bos, E. Etemad, B. Kemper. W3C.

#### [CSSBOX]

CSS Box Model, E. Etemad. W3C.

## [CSSCASCADE]

CSS Cascading and Inheritance, E. Etemad, T. Atkins. W3C.

[CSSCONTAIN]

CSS Containment, T. Atkins, F. Rivoal, V. Levin. W3C.

#### [CSSCOLOR]

CSS Color Module, T. Çelik, C. Lilley, L. Baron. W3C.

#### [CSSCOLORADJUST]

CSS Color Adjustment Module, E. Etemad, R. Atanassov, R. Lillesveen, T. Atkins. W3C.

## [CSSDEVICEADAPT]

CSS Device Adaption, F. Rivoal, M. Rakow. W3C.

#### [CSSDISPLAY]

CSS Display, T. Atkins, E. Etemad. W3C.

#### [CSSFONTLOAD]

CSS Font Loading, T. Atkins, J. Daggett. W3C.

#### [CSSFONTS]

CSS Fonts, J. Daggett. W3C.

#### [CSSFLEXBOX]

CSS Flexible Box Layout, T. Atkins, E. Etemad, R. Atanassov. W3C.

#### [CSSGC]

CSS Generated Content, H. Lie, E. Etemad, I. Hickson. W3C.

### [CSSGRID]

CSS Grid Layout, T. Atkins, E. Etemad, R. Atanassov. W3C.

## [CSSIMAGES]

CSS Images Module, E. Etemad, T. Atkins, L. Verou. W3C.

## [CSSIMAGES4]

CSS Images Module Level 4, E. Etemad, T. Atkins, L. Verou. W3C.

#### [CSSINLINE]

CSS Inline Layout, D. Cramer, E. Etemad. W3C.

#### [CSSLISTS]

CSS Lists and Counters, T. Atkins. W3C.

#### [CSSLOGICAL]

CSS Logical Properties, R. Atanassov, E. Etemad. W3C.

#### [CSSMULTICOL]

CSS Multi-column Layout, H. Lie, F. Rivoal, R. Andrew. W3C.

#### [CSSOM]

Cascading Style Sheets Object Model (CSSOM), S. Pieters, G. Adams. W3C.

## [CSSOMVIEW]

CSSOM View Module, S. Pieters, G. Adams. W3C.

#### [CSSOVERFLOW]

CSS Overflow Module, L. Baron, F. Rivoal. W3C.

#### [CSSPAINT]

(Non-normative) CSS Painting API, I. Kilpatrick, D. Jackson. W3C.

#### [CSSPOSITION]

CSS Positioned Layout, R. Atanassov, A. Eicholz. W3C.

#### [CSSPSEUDO]

CSS Pseudo-Elements, D. Glazman, E. Etemad, A. Stearns. W3C.

#### [CSSRUBY]

CSS3 Ruby Module, R. Ishida. W3C.

#### [CSSSCOPING]

CSS Scoping Module, T. Atkins. W3C.

#### [CSSSIZING]

CSS Box Sizing Module, T. Atkins, E. Etemad. W3C.

#### [CSSSCROLLANCHORING]

(Non-normative) CSS Scroll Anchoring, T. Atkins-Bittner. W3C.

### [CSSSYNTAX]

CSS Syntax, T. Atkins, S. Sapin. W3C.

#### [CSSTRANSITIONS]

(Non-normative) CSS Transitions, L. Baron, D. Jackson, B. Birtles. W3C.

#### [CSSTABLE]

CSS Table, F. Remy, G. Whitworth. W3C.

#### [CSSTEXT]

CSS Text, E. Etemad, K. Ishii. W3C.

#### [CSSVALUES]

CSS3 Values and Units, H. Lie, T. Atkins, E. Etemad. W3C.

#### [CSSVIEWTRANSITIONS]

<u>CSS View Transitions</u>, T. Atkins Jr.; J. Archibald; K Sagar. W3C.

#### [CSSUI]

CSS3 Basic User Interface Module, F. Rivoal. W3C.

#### [CSSWM]

CSS Writing Modes, E. Etemad, K. Ishii. W3C.

## [DASH]

Dynamic adaptive streaming over HTTP (DASH). ISO.

## [DEVICEPOSTURE]

(Non-normative) Device Posture API, D. Gonzalez-Zuniga, K. Christiansen. W3C.

### [DOM]

DOM, A. van Kesteren, A. Gregor, Ms2ger. WHATWG.

#### [DOMPARSING]

DOM Parsing and Serialization, T. Leithead. W3C.

## [DOT]

(Non-normative) The DOT Language. Graphviz.

#### [E163]

*Recommendation E.163 — Numbering Plan for The International Telephone Service*, CCITT Blue Book, Fascicle II.2, pp. 128-134, November 1988.

#### [ENCODING]

Encoding, A. van Kesteren, J. Bell. WHATWG.

#### [EXECCOMMAND]

execCommand, J. Wilm, A. Gregor. W3C Editing APIs CG.

#### [EXIF]

(Non-normative) Exchangeable image file format. JEITA.

#### [FETCH]

*Fetch*, A. van Kesteren. WHATWG.

## [FILEAPI]

File API, A. Ranganathan. W3C.

#### [FILTERS]

Filter Effects, D. Schulze, D. Jackson, C. Harrelson. W3C.

#### [FULLSCREEN]

*Eullscreen*, A. van Kesteren, T. Çelik. WHATWG.

#### [GEOMETRY]

Geometry Interfaces. S. Pieters, D. Schulze, R. Cabanier. W3C.

#### [GIF]

(Non-normative) Graphics Interchange Format. CompuServe.

#### [GRAPHICS]

(Non-normative) Computer Graphics: Principles and Practice in C, Second Edition, J. Foley, A. van Dam, S. Feiner, J. Hughes. Addison-Wesley. ISBN 0-201-84840-6.

#### [GREGORIAN]

(Non-normative) Inter Gravissimas, A. Lilius, C. Clavius. Gregory XIII Papal Bull, February 1582.

## [HRT]

High Resolution Time, I. Grigorik, J. Simonsen, J. Mann. W3C.

#### [HTMLAAM]

HTML Accessibility API Mappings 1.0, S. Faulkner, A. Surkov, S. O'Hara. W3C.

#### [HTTP]

Hypertext Transfer Protocol (HTTP/1.1): Message Syntax and Routing, R. Fielding, J. Reschke. IETF. Hypertext Transfer Protocol (HTTP/1.1): Semantics and Content, R. Fielding, J. Reschke. IETF. Hypertext Transfer Protocol (HTTP/1.1): Conditional Requests, R. Fielding, J. Reschke. IETF. Hypertext Transfer Protocol (HTTP/1.1): Range Requests, R. Fielding, Y. Lafon, J. Reschke. IETF. Hypertext Transfer Protocol (HTTP/1.1): Caching, R. Fielding, M. Nottingham, J. Reschke. IETF. Hypertext Transfer Protocol (HTTP/1.1): Authentication, R. Fielding, J. Reschke. IETF.

## [INDEXEDDB]

Indexed Database API, A. Alabbas, J. Bell. W3C.

## [INBAND]

Sourcing In-band Media Resource Tracks from Media Containers into HTML, S. Pfeiffer, B. Lund. W3C.

#### [INFRA]

Infra, A. van Kesteren, D. Denicola. WHATWG.

#### [INTERSECTIONOBSERVER]

Intersection Observer, S. Zager. W3C.

#### [RESIZEOBSERVER]

Resize Observer, O. Brufau, E. Álvarez. W3C.

#### [ISO3166]

ISO 3166: Codes for the representation of names of countries and their subdivisions. ISO.

#### [ISO4217]

ISO 4217: Codes for the representation of currencies and funds. ISO.

#### [ISO8601]

(Non-normative) *ISO8601: Data elements and interchange formats — Information interchange — Representation of dates and times.* ISO.

#### [JAVASCRIPT]

ECMAScript Language Specification. Ecma International.

#### [JLREQ]

Requirements for Japanese Text Layout. W3C.

#### [JPEG]

JPEG File Interchange Format, E. Hamilton.

#### [JSERRORSTACKS]

(Non-normative) Error Stacks. Ecma International.

#### [JSIMPORTATTRIBUTES]

Import attributes. Ecma International.

#### [JSJSONMODULES]

JSON Modules. Ecma International.

#### [JSRESIZABLEBUFFERS]

Resizable ArrayBuffer and growable SharedArrayBuffer. Ecma International.

#### [JSINTL]

ECMAScript Internationalization API Specification. Ecma International.

#### [JSON]

The JavaScript Object Notation (JSON) Data Interchange Format, T. Bray. IETF.

#### [LONGTASKS]

Long Tasks, D. Denicola, I. Grigorik, S. Panicker. W3C.

#### [LONGANIMATIONFRAMES]

Long Animation Frames, N. Rosenthal. W3C.

#### [MAILTO]

(Non-normative) The 'mailto' URI scheme, M. Duerst, L. Masinter, J. Zawinski. IETF.

#### [MANIFEST]

Web App Manifest, M. Caceres, K. Rohde Christiansen, M. Lamouri, A. Kostiainen, M. Giuca, A. Gustafson. W3C.

#### [MATHMLCORE]

Mathematical Markup Language (MathML), D. Carlisle, Frédéric Wang. W3C.

#### [MEDIAFRAG]

Media Fragments URI, R. Troncy, E. Mannens, S. Pfeiffer, D. Van Deursen. W3C.

#### [MEDIASOURCE]

Media Source Extensions, A. Colwell, A. Bateman, M. Watson. W3C.

#### [MEDIASTREAM]

Media Capture and Streams, D. Burnett, A. Bergkvist, C. Jennings, A. Narayanan. W3C.

#### [REPORTING]

Reporting, D. Creager, I. Clelland, M. West. W3C.

#### [MFREL]

Microformats Wiki: existing rel values. Microformats.

#### [MIMESNIFF]

MIME Sniffing, G. Hemsley. WHATWG.

## [MIX]

Mixed Content, M. West. W3C.

#### [MNG]

MNG (Multiple-image Network Graphics) Format. G. Randers-Pehrson.

## [MPEG2]

ISO/IEC 13818-1: Information technology — Generic coding of moving pictures and associated audio information: Systems. ISO/IEC.

#### [MPEG4]

ISO/IEC 14496-12: ISO base media file format. ISO/IEC.

#### [MQ]

Media Queries, H. Lie, T. Çelik, D. Glazman, A. van Kesteren. W3C.

#### [MULTIPLEBUFFERING]

(Non-normative) Multiple buffering. Wikipedia.

#### [NAVIGATIONTIMING]

Navigation Timing, Y. Weiss. W3C.

#### [NPAPI]

(Non-normative) Gecko Plugin API Reference. Mozilla.

#### [OGGSKELETONHEADERS]

SkeletonHeaders. Xiph.Org.

#### [OPENSEARCH]

Autodiscovery in HTML/XHTML. In OpenSearch 1.1 Draft 6. GitHub.

#### [ORIGIN]

(Non-normative) The Web Origin Concept, A. Barth. IETF.

#### [PAINTTIMING]

Paint Timing, S. Panicker. W3C.

#### [PAYMENTREQUEST]

Payment Request API, M. Cáceres, D. Wang, R. Solomakhin, I. Jacobs. W3C.

### [PDF]

(Non-normative) Document management — Portable document format — Part 1: PDF. ISO.

#### [PERFORMANCETIMELINE]

Performance Timeline, N. Peña Moreno, W3C.

#### [PERMISSIONSPOLICY]

Permissions Policy, I. Clelland, W3C.

#### [PICTUREINPICTURE]

(Non-normative) Picture-in-Picture, F. Beaufort, M. Lamouri, W3C

## [PINGBACK]

Pingback 1.0, S. Langridge, I. Hickson.

#### [PNG]

Portable Network Graphics (PNG) Specification, D. Duce. W3C.

## [POINTEREVENTS]

Pointer Events, J. Rossi, M. Brubeck, R. Byers, P. H. Lauke. W3C.

## [POINTERLOCK]

Pointer Lock, V. Scheib. W3C.

#### [PPUTF8]

(Non-normative) <u>The Properties and Promises of UTF-8</u>, M. Dürst. University of Zürich. In Proceedings of the 11th International Unicode Conference.

### [PRESENTATION]

Presentation API, M. Foltz, D. Röttsches. W3C.

#### [REFERRERPOLICY]

Referrer Policy, J. Eisinger, E. Stark. W3C.

#### [REQUESTIDLECALLBACK]

Cooperative Scheduling of Background Tasks, R. McIlroy, I. Grigorik. W3C.

#### [RESOURCETIMING]

Resource Timing, Yoav Weiss; Noam Rosenthal. W3C.

#### [RFC1034]

Domain Names - Concepts and Facilities, P. Mockapetris. IETF, November 1987.

#### [RFC1123]

Requirements for Internet Hosts -- Application and Support, R. Braden. IETF, October 1989.

#### [RFC2046]

Multipurpose Internet Mail Extensions (MIME) Part Two: Media Types, N. Freed, N. Borenstein. IETF.

#### [RFC2397]

The "data" URL scheme, L. Masinter. IETF.

#### [RFC5545]

Internet Calendaring and Scheduling Core Object Specification (iCalendar), B. Desruisseaux. IETF.

#### [RFC2483]

URI Resolution Services Necessary for URN Resolution, M. Mealling, R. Daniel. IETF.

#### [RFC3676]

The Text/Plain Format and DelSp Parameters, R. Gellens. IETF.

#### [RFC9239]

Updates to ECMAScript Media Types, M. Miller, M. Borins, M. Bynens, B. Farias. IETF.

#### [RFC4337]

(Non-normative) MIME Type Registration for MPEG-4, Y. Lim, D. Singer. IETF.

#### [RFC7595]

Guidelines and Registration Procedures for URI Schemes, D. Thaler, T. Hansen, T. Hardie. IETF.

#### [RFC5322]

Internet Message Format, P. Resnick. IETF.

## [RFC6381]

The 'Codecs' and 'Profiles' Parameters for "Bucket" Media Types, R. Gellens, D. Singer, P. Frojdh. IETF.

#### [RFC6266]

Use of the Content-Disposition Header Field in the Hypertext Transfer Protocol (HTTP), J. Reschke. IETF.

#### [RFC6350]

vCard Format Specification, S. Perreault. IETF.

#### [RFC6596]

The Canonical Link Relation, M. Ohye, J. Kupke. IETF.

#### [RFC6903]

Additional Link Relation Types, J. Snell. IETF.

#### [RFC7034]

(Non-normative) HTTP Header Field X-Frame-Options, D. Ross, T. Gondrom. IETF.

#### [RFC7303]

XML Media Types, H. Thompson, C. Lilley. IETF.

#### [RFC7578]

Returning Values from Forms: multipart/form-data, L. Masinter. IETF.

#### [RFC8297]

An HTTP Status Code for Indicating Hints, K. Oku. IETF.

#### [SCREENORIENTATION]

Screen Orientation, M. Cáceres. W3C.

#### [SCSU]

(Non-normative) UTR #6: A Standard Compression Scheme For Unicode, M. Wolf, K. Whistler, C. Wicksteed, M. Davis, A. Freytag, M. Scherer. Unicode Consortium.

#### [SECURE-CONTEXTS]

Secure Contexts, M. West. W3C.

#### [SELECTION]

Selection API, R. Niwa. W3C.

#### [SELECTORS]

Selectors, E. Etemad, T. Çelik, D. Glazman, I. Hickson, P. Linss, J. Williams. W3C.

#### [SMS]

(Non-normative) URI Scheme for Global System for Mobile Communications (GSM) Short Message Service (SMS), E. Wilde, A. Vaha-Sipila. IETF.

#### [STRUCTURED-FIELDS]

Structured Field Values for HTTP, M. Nottingham, P-H. Kamp. IETF.

#### [SRI]

Subresource Integrity, D. Akhawe, F. Braun, F. Marier, J. Weinberger. W3C.

#### [STORAGE]

Storage, A. van Kesteren. WHATWG.

#### [SVG]

Scalable Vector Graphics (SVG) 2, N Andronikos, R. Atanassov, T. Bah, B. Birtles, B. Brinza, C. Concolato, E. Dahlström, C. Lilley, C. McCormack, D. Schepers, R. Schwerdtfeger, D. Storey, S. Takagi, J. Watt. W3C.

#### [SW]

Service Workers, A. Russell, J. Song, J. Archibald. W3C.

#### [TOR]

(Non-normative) Tor.

#### [TOUCH]

Touch Events, D. Schepers, S. Moon, M. Brubeck, A. Barstow, R. Byers. W3C.

#### [TRUSTED-TYPES]

Trusted Types, K. Kotowicz, M. West. W3C.

#### [TZDATABASE]

(Non-normative) Time Zone Database. IANA.

#### [UAAG]

(Non-normative) User Agent Accessibility Guidelines (UAAG) 2.0, J. Allan, K. Ford, J. Richards, J. Spellman. W3C.

#### [UIEVENTS]

UI Events Specification, G. Kacmarcik, T. Leithead. W3C.

#### [UNICODE]

The Unicode Standard. Unicode Consortium.

#### [UNIVCHARDET]

(Non-normative) <u>A composite approach to language/encoding detection</u>, S. Li, K. Momoi. Netscape. In Proceedings of the 19th International Unicode Conference.

#### [URL]

URL, A. van Kesteren. WHATWG.

### [URN]

URN Syntax, R. Moats. IETF.

#### [UTF7]

(Non-normative) UTF-7: A Mail-Safe Transformation Format of Unicode, D. Goldsmith, M. Davis. IETF.

## [UTF8DET]

(Non-normative) Multilingual form encoding, M. Dürst. W3C.

## [UTR36]

(Non-normative) UTR #36: Unicode Security Considerations, M. Davis, M. Suignard. Unicode Consortium.

#### [WASMJS]

(Non-normative) WebAssembly JavaScript Interface, D. Ehrenberg. W3C.

#### [WCAG]

(Non-normative) Web Content Accessibility Guidelines (WCAG), A. Kirkpatrick, J. O Connor, A. Campbell, M. Cooper. W3C.

#### [WEBANIMATIONS]

Web Animations, B. Birtles, S. Stephens, D. Stockwell. W3C.

#### [WEBAUDIO]

(Non-normative) Web Audio API, P. Adenot, H. Choi. W3C.

#### [WEBAUTHN]

Web Authentication: An API for accessing Public Key Credentials, M. Jones, A. Kumar, E. Lundberg, D. Balfanz, V. Bharadwaj, A. Birgisson, A. Czeskis, J. Hodges, J.C. Jones, H. Le Van Gong, A. Liao, R. Lindemann, J. Bradley, C. Brand, T. Cappalli, A. Langley, G. Mandyam, M. Miller, N. Satragno, N. Steele, J. Tan, S. Weeden, M. West, J. Yasskin. W3C.

#### [WEBCODECS]

WebCodecs API, C. Cunningham, P. Adenot, B. Aboba. W3C.

#### [WEBCRYPTO]

Web Cryptography API, D. Huigens. W3C.

#### [WEBDRIVER]

WebDriver, S. Stewart, D. Burns. W3C.

#### [WEBDRIVERBIDI]

WebDriver BiDi. W3C

#### [WEBGL]

WebGL Specifications, D. Jackson, J. Gilbert. Khronos Group.

[WEBGPU]

WebGPU, D. Malyshau, K. Ninomiya. W3C.

#### [WEBIDL]

Web IDL, E. Chen, T. Gu. WHATWG.

#### [WEBLINK]

Web Linking, M. Nottingham. IETF.

### [WEBLOCKS]

(Non-normative) Web Locks API, J. Bell, K. Rosylight. W3C.

#### [WEBMCG]

WebM Container Guidelines. The WebM Project.

#### [WEBNFC]

(Non-normative) Web NFC, F. Beaufort, K. Christiansen, Z. Kis. W3C.

#### [WEBRTC]

(Non-normative) Web RTC, C. Jennings, F. Castelli, H. Boström, J. Bruaroey. W3C.

#### [WEBSOCKETS]

WebSockets, A. Rice. WHATWG.

## [WEBTRANSPORT]

WebTransport, B. Aboba, N. Jaju, V. Vasiliev. W3C.

## [WEBVTT]

WebVTT, S. Pieters. W3C.

## [WHATWGWIKI]

The WHATWG Wiki. WHATWG.

## [X121]

Recommendation X.121 — International Numbering Plan for Public Data Networks, CCITT Blue Book, Fascicle VIII.3, pp. 317-332.

## [XFN]

XFN 1.1 profile, T. Çelik, M. Mullenweg, E. Meyer. GMPG.

## [XHR]

XMLHttpRequest, A. van Kesteren. WHATWG.

## [XKCD1288]

(Non-normative) *Substitutions*, Randall Munroe. xkcd.

#### [XML]

Extensible Markup Language, T. Bray, J. Paoli, C. Sperberg-McQueen, E. Maler, F. Yergeau. W3C.

## [XMLENTITY]

(Non-normative) XML Entity Definitions for Characters, D. Carlisle, P. Ion. W3C.

## [XMLNS]

Namespaces in XML, T. Bray, D. Hollander, A. Layman, R. Tobin. W3C.

## [XMLSSPI]

Associating Style Sheets with XML documents, J. Clark, S. Pieters, H. Thompson. W3C.

## [XPATH10]

XML Path Language (XPath) Version 1.0, J. Clark, S. DeRose. W3C.

## [XSLT10]

(Non-normative) <u>XSL Transformations (XSLT) Version 1.0</u>, J. Clark. W3C.

## [XSLTP]

(Non-normative) DOM XSLTProcessor, WHATWG Wiki. WHATWG.

## Acknowledgments §p14

Thanks to Tim Berners-Lee for inventing HTML, without which none of this would exist.

Thanks to Aankhen, Aaga Ishtyag, Aaron Boodman, Aaron Leventhal, Aaron Krajeski, Abhishek Ghaskata, Abhishek Gupta, Adam Barth, Adam de Boor, Adam Hepton, Adam Klein, Adam Rice, Adam Roben, Addison Phillips, Adele Peterson, Adrian Bateman, Adrian Roselli, Adrian Sutton, Agustín Fernández, Aharon (Vladimir) Lanin, Ajai Tirumali, Ajay Poshak, Akatsuki Kitamura, Alan Plum, Alastair Campbell, Alejandro G. Castro, Alex Bishop, Alex Nicolaou, Alex Nozdriukhin, Alex Rousskov, Alex Soncodi, Alexander Farkas, Alexander J. Vincent, Alexander Kalenik, Alexandre Dieulot, Alexandre Morgaut, Alexey Feldgendler, Алексей Проскуряков (Alexey Proskuryakov), Alexey Shvayka, Alexis Deveria, Alfred Agrell, Ali Juma, Alice Boxhall, Alice Wonder, Allan Clements, Allen Wirfs-Brock, Alex Komoroske, Alex Russell, Alphan Chen, Aman Ansari, Ami Fischman, Amos Jeffries, Amos Lim, Anders Carlsson, André Bargull, André E. Veltstra, Andrea Rendine, Andreas, Andreas Deuschlinger, Andreas Kling, Andrei Popescu, Andres Gomez, Andres Rios, Andreu Botella, Andrew Barfield, Andrew Clover, Andrew Gove, Andrew Grieve, Andrew Kaster, Andrew Macpherson, Andrew Oakley, Andrew Paseltiner, Andrew Simons, Andrew Smith, Andrew W. Hagen, Andrew Williams, Andrey V. Lukyanov, Andry Rendy, Andy Davies, Andy Earnshaw, Andy Heydon, Andy Paicu, Andy Palay, Anjana Vakil, Ankur Kaushal, Anna Belle Leiserson, Anna Sidwell, Anthony Boyd, Anthony Bryan, Anthony Hickson, Anthony Ramine, Anthony Ricaud, Anton Vayvod, Antonio Sartori, Antti Koivisto, Arfat Salman, Arkadiusz Michalski, Arne Thomassen, Aron Spohr, Arphen Lin, Arthur Hemery, Arthur Sonzogni, Arthur Stolyar, Arun Patole, Aryeh Gregor, Asanka Herath, Asbjørn Ulsberg, Ashley Gullen, Ashley Sheridan, Asumu Takikawa, Atsushi Takayama, Attila Haraszti, Aurelien Levy, Ave Wrigley, Avi Drissman, Axel Dahmen, 방성범 (Bang Seongbeom), Barry Pollard, Ben Boyle, Ben Godfrey, Ben Golightly, Ben Kelly, Ben Lerner, Ben Leslie, Ben Meadowcroft, Ben Millard, Benjamin Carl Wiley Sittler, Benjamin Hawkes-Lewis, Benji Bilheimer, Benoit Ren, Bert Bos, Bijan Parsia, Bil Corry, Bill Mason, Bill McCoy, Billy Wong, Billy Woods, Bjartur Thorlacius, Björn Höhrmann, Blake Frantz, Bob Lund, Bob Owen, Bobby Holley, Boris Zbarsky, Brad Fults, Brad Neuberg, Brad Spencer, Bradley Meck, Brady Eidson, Brandon Jones, Brendan Eich, Brenton Simpson, Brett Wilson, Brett Zamir, Brian Birtles, Brian Blakely, Brian Campbell, Brian Korver, Brian Kuhn, Brian M. Dube, Brian Ryner, Brian Smith, Brian Wilson, Bryan Sullivan, Bruce Bailey, Bruce D'Arcus, Bruce Lawson, Bruce Miller, Bugs Nash, C. Scott Ananian, C. Williams, Cameron McCormack, Cameron Zemek, Cao Yipeng, Carlos Amengual, Carlos Gabriel Cardona, Carlos Ibarra López, Carlos Perelló Marín, Carolyn MacLeod, Casey Leask, Cătălin Badea, Cătălin Maris, Cem Turesoy, ceving, Chao Cai, 윤석찬 (Channy Yun), Charl van Niekerk, Charlene Wright, Charles Iliya Krempeaux, Charles McCathie Nevile, Charlie Reis, 白丞祜 (Cheng-You Bai), Chris Apers, Chris Cressman, Chris Dumez, Chris Evans, Chris Harrelson, Chris Markiewicz, Chris Morris, Chris Nardi, Chris Needham, Chris Pearce, Chris Peterson, Chris Rebert, Chris Weber, Chris Wilson, Christian Biesinger, Christian Johansen, Christian Schmidt, Christoph Päper, Christophe Dumez, Christopher Aillon, Christopher Cameron, Christopher Ferris, Chriswa, Clark Buehler, Cole Robison, Colin Fine, Collin Jackson, Corey Farwell, Corprew Reed, Craig Cockburn, Csaba Gabor, Csaba Marton, Cynthia Shelly, Cyrille Tuzi, Daksh Shah, Dan Callahan, Dan Yoder, Dane Foster, Daniel Barclay, Daniel Bratell, Daniel Brooks, Daniel Brumbaugh Keeney, Daniel Buchner, Daniel Cheng, Daniel Clark, Daniel Davis, Daniel Ehrenberg, Daniel Glazman, Daniel Holbert, Daniel Peng, Daniel Schattenkirchner, Daniel Spång, Daniel Steinberg, Daniel Tan, Daniel Trebbien, Daniel Vogelheim, Danny Sullivan, Daphne Preston-Kendal, Darien Maillet Valentine, Darin Adler, Darin Fisher, Darxus, Dave Camp, Dave Cramer, Dave Hodder, Dave Lampton, Dave Singer, Dave Tapuska, Dave Townsend, David Baron, David Bloom, David Bokan, David Bruant, David Carlisle, David E. Cleary, David Egan Evans, David Fink, David Flanagan, David Gerard, David Grogan, David Hale, David Håsäther, David Hyatt, David I. Lehn, David John Burrowes, David Matja, David Remahl, David Resseguie, David Smith, David Storey, David Vest, David Woolley, David Zbarsky, Dave Methvin, DeWitt Clinton, Dean Edridge, Dean Edwards, Dean Jackson, Debanjana Sarkar, Debi Orton, Delan Azabani, Derek Featherstone, Derek Guenther, Devarshi Pant, Devdatta, Devin Rousso, Di Zhang, Diego Ferreiro Val, Diego González Zúñiga, Diego Ponce de León, Dimitri Glazkov, Dimitry Golubovsky, Dirk Pranke, Dirk Schulze, Dirkjan Ochtman, Divya Manian, Dmitry Lazutkin, Dmitry Titov, dolphinling, Dominic Cooney, Dominic Farolino, Dominique Hazaël-Massieux, Don Brutzman, Donovan Glover, Doron Rosenberg, Doug Kramer, Doug Simpkinson, Drew Wilson, Edgar Chen, Edmund Lai, Eduard Pascual, Eduardo Vela, Edward Welbourne, Edward Z. Yang, Ehsan Akhgari, Eira Monstad, Eitan Adler, Eli Friedman, Eli Grey, Eliot Graff, Elisabeth Robson, Elizabeth Castro, Elliott Sprehn, Elliotte Harold, Emilio Cobos Álvarez, Emily Stark, Eric Carlson, Eric Casler, Eric Lawrence, Eric Portis, Eric Rescorla, Eric Semling, Eric Shepherd, Eric Willigers, Erik Arvidsson, Erik Charlebois, Erik Rose, 栗本 英理子 (Eriko Kurimoto), espretto, Evan Jacobs, Evan Martin, Evan Prodromou, Evan Stade, Evert, Evgeny Kapun, ExE-Boss, Ezequiel Garzón, fantasai, Félix Sanz, Felix Sasaki, Fernando Altomare Serboncini, Forbes Lindesay, Francesco Schwarz, Francis Brosnan Blazquez, Franck 'Shift' Quélain, François Marier, Frank Barchard, Frank Liberato, Franklin Shirley, Frederik Braun, Fredrik Söderquist, 鵜飼文敏 (Fumitoshi Ukai), Futomi Hatano, Gavin Carothers, Gavin Kistner, Gareth Rees, Garrett Smith, Gary Blackwood, Gary Kacmarcik, Gary Katsevman, Geoff Richards, Geoffrey Garen, Georg Neis, George Lund, Gianmarco Armellin, Giovanni Campagna, Giuseppe Pascale, Glenn Adams, Glenn Maynard, Graham Klyne, Greg Botten, Greg Houston, Greg Wilkins, Gregg Tavares, Gregory J. Rosmaita, Gregory Terzian, Grey, Guilherme Johansson Tramontina, guest271314, Gytis Jakutonis, Håkon Wium Lie, Habib Virji, Hajime Morrita, Hallvord Reiar Michaelsen Steen, Hanna Laakso, Hans S. Tømmerhalt, Hans Stimer, Harald Alvestrand, Hayato Ito, 何志翔 (HE Zhixiang), Henri Sivonen, Henrik Lied, Henrik Lievonen, Henry Lewis, Henry Mason, Henry Story, Hermann Donfack Zeufack, 中川博貴 (Hiroki Nakagawa), Hiroshige Hayashizaki, Hiroyuki USHITO, Hitoshi Yoshida, Hongchan Choi, 王华 (Hua Wang), Hugh Bellamy, Hugh Guiney, Hugh Winkler, Ian Bicking, Ian Clelland, Ian Davis, Ian Fette, Ian Henderson, Ian Kilpatrick, Ibrahim Ahmed, Ido Green, Ignacio Javier, Igor Oliveira, 安次嶺 一功 (Ikko Ashimine), Ilya Grigorik, Ingvar Stepanyan, isonmad, Iurii Kucherov, Ivan Enderlin, Ivan Nikulin, Ivan Panchenko, Ivo Emanuel Gonçalves, J. King, J.C. Jones, Jackson Ray Hamilton, Jacob Davies, Jacques Distler, Jake Archibald, Jake Verbaten, Jakub Vrána, Jakub Łopuszański, Jakub Wilk, James Craig, James Graham, James Greene, James Justin Harrell, James Kozianski, James M Snell, James Perrett, James Robinson, Jamie Liu, Jamie Lokier,

Jamie Mansfield, Jan Kühle, Jan Miksovsky, Janice Shiu, Janusz Majnert, Jan-Ivar Bruaroey, Jan-Klaas Kollhof, Jared Jacobs, Jason Duell, Jason Kersey, Jason Lustig, Jason Orendorff, Jason White, Jasper Bryant-Greene, Jasper St. Pierre, Jatinder Mann, Jean-Yves Avenard, Jed Hartman, Jeff Balogh, Jeff Cutsinger, Jeff Gilbert, Jeff "=JeffH" Hodges, Jeff Schiller, Jeff Walden, Jeffrey Yasskin, Jeffrey Zeldman, 胡慧鋒 (Jennifer Braithwaite), Jellybean Stonerfish, Jennifer Apacible, Jens Bannmann, Jens Fendler, Jens Oliver Meiert, Jens Widell, Jer Noble, Jeremey Hustman, Jeremy Keith, Jeremy Orlow, Jeremy Roman, Jeroen van der Meer, Jerry Smith, Jesse Renée Beach, Jessica Jong, jfkthame, Jian Li, Jihye Hong, Jim Jewett, Jim Ley, Jim Meehan, Jim Michaels, Jinho Bang, Jinjiang (勾三股四), Jirka Kosek, Jjgod Jiang, Joaquim Medeiros, João Eiras, Jochen Eisinger, Joe Clark, Joe Gregorio, Joel Spolsky, Joel Verhagen, Joey Arhar, Johan Herland, Johanna Herman, John Boyer, John Bussjaeger, John Carpenter, John Daggett, John Fallows, John Foliot, John Harding, John Keiser, John Law, John Musgrave, John Snyders, John Stockton, John-Mark Bell, Johnny Stenback, Jon Coppeard, Jon Ferraiolo, Jon Gibbins, Jon Jensen, Jon Perlow, Jonas Sicking, Jonathan Cook, Jonathan Kew, Jonathan Neal, Jonathan Oddy, Jonathan Rees, Jonathan Watt, Jonathan Worent, Jonny Axelsson, Joram Schrijver, Jordan Tucker, Jorgen Horstink, Joris van der Wel, Jorunn Danielsen Newth, Joseph Kesselman, Joseph Mansfield, Joseph Pecoraro, Josh Aas, Josh Hart, Josh Juran, Josh Levenberg, Josh Matthews, Joshua Bell, Joshua Randall, Juan Olvera, Juanmi Huertas, Jukka K. Korpela, Jules Clément-Ripoche, Julian Reschke, Julio Lopez, 小勝 純 (Jun Kokatsu), Jun Yang (harttle), Jungkee Song, Jürgen Jeka, Justin Lebar, Justin Novosad, Justin Rogers, Justin Schuh, Justin Sinclair, Juuso Lapinlampi, Ka-Sing Chou, Kagami Sascha Rosylight, Kai Hendry, Kamishetty Sreeja, 呂康豪 (KangHao Lu), Karl Dubost, Karl Tomlinson, Kartik Arora, Kartikaya Gupta, 葛依 寧 (Kat Hackett), Kathy Walton, 河童エクマ(Kawarabe Ecma) Keith Cirkel, Keith Rollin, Keith Yeung, Kelly Ford, Kelly Norton, Ken Russell, Kenji Baheux, Kevin Benson, Kevin Cole, Kevin Gadd, Kevin Venkiteswaran, Khushal Sagar, Kinuko Yasuda, Koji Ishii, Kornél Pál, Kornel Lesinski, 上野 康平 (UENO, Kouhei), Kris Northfield, Kristof Zelechovski, Krzysztof Maczyński, 黒澤剛志 (Kurosawa Takeshi), Kyle Barnhart, Kyle Hofmann, Kyle Huey, Léonard Bouchet, Léonie Watson, Lachlan Hunt, Larry Masinter, Larry Page, Lars Gunther, Lars Solberg, Laura Carlson, Laura Granka, Laura L. Carlson, Laura Wisewell, Laurens Holst, Lawrence Forooghian, Lee Kowalkowski, Leif Halvard Silli, Leif Kornstaedt, Lenny Domnitser, Leonard Rosenthol, Leons Petrazickis, Liviu Tinta, Lobotom Dysmon, Logan, Logan Moore, Loune, Lucas Gadani, Łukasz Pilorz, Luke Kenneth Casson Leighton, Luke Warlow, Luke Wilde, Maciej Stachowiak, Magne Andersson, Magnus Kristiansen, Maik Merten, Majid Valipour, Malcolm Rowe, Manish Goregaokar, Manish Tripathi, Manuel Martinez-Almeida, Manuel Rego Casasnovas, Marc Hoyois, Marc-André Choquette, Marc-André Lafortune, Marco Zehe, Marcus Bointon, Marcus Otterström, Marijn Kruisselbrink, Mark Amery, Mark Birbeck, Mark Davis, Mark Green, Mark Miller, Mark Nottingham, Mark Pilgrim, Mark Rogers, Mark Rowe, Mark Schenk, Mark Vickers, Mark Wilton-Jones, Markus Cadonau, Markus Stange, Martijn van der Ven, Martijn Wargers, Martin Atkins, Martin Chaov, Martin Dürst, Martin Honnen, Martin Janecke, Martin Kutschker, Martin Nilsson, Martin Thomson, Masataka Yakura, Masatoshi Kimura, Mason Freed, Mason Mize, Mathias Bynens, Mathieu Henri, Matias Larsson, Matt Brubeck, Matt Di Pasquale, Matt Falkenhagen, Matt Giuca, Matt Schmidt, Matt Wright, Matthew Gaudet, Matthew Gregan, Matthew Mastracci, Matthew Noorenberghe, Matthew Raymond, Matthew Thomas, Matthew Tylee Atkinson, Mattias Waldau, Max Romantschuk, Maxim Tsoy, Mayeul Cantan, Menachem Salomon, Menno van Slooten, Micah Dubinko, Micah Nerren, Michael 'Ratt' Iannarelli, Michael A. Nachbaur, Michael A. Puls II, Michael Carter, Michael Daskalov, Michael Day, Michael Dyck, Michael Enright, Michael Gratton, Michael Kohler, Michael McKelvey, Michael Nordman, Michael Powers, Michael Rakowski, Michael(tm) Smith, Michael Walmsley, Michal Zalewski, Michael Buffa, Michel Fortin, Michelangelo De Simone, Michiel van der Blonk, Miguel Casas-Sanchez, Mihai Şucan, Mihai Parparita, Mike Brown, Mike Dierken, Mike Dixon, Mike Hearn, Mike Pennisi, Mike Schinkel, Mike Shaver, Mikko Rantalainen, Mingye Wang, Mirko Brodesser, Mohamed Zergaoui, Mohammad Al Houssami, Mohammad Reza Zakerinasab, Momdo Nakamura, Morten Stenshorne, Mounir Lamouri, Ms2ger, mtrootyy, 邱慕安 (Mu-An Chiou), Mukilan Thiyagarajan, Mustaq Ahmed, Myles Borins, Nadia Heninger, Nate Chapin, NARUSE Yui, Navid Zolghadr, Neil Deakin, Neil Rashbrook, Neil Soiffer, Nereida Rondon, networkException, Nicholas Shanks, Nicholas Stimpson, Nicholas Zakas, Nickolay Ponomarev, Nicolas Gallagher, Nicolas Pena Moreno, Nicolò Ribaudo, Nidhi Jaju, Nikki Bee, Niklas Gögge, Nina Satragno, Noah Mendelsohn, Noah Slater, Noam Rosenthal, Noel Gordon, Nolan Waite, NoozNooz42, Norbert Lindenberg, Oisín Nolan, Ojan Vafai, Olaf Hoffmann, Olav Junker Kjær, Oldřich Vetešník, Oli Studholme, Oliver Hunt, Oliver Rigby, Olivia (Xiaoni) Lai, Olivier Gendrin, Olli Pettay, Ondřej Žára, Ori Avtalion, Oriol Brufau, oSand, Pablo Flouret, Patrick Dark, Patrick Garies, Patrick H. Lauke, Patrik Persson, Paul Adenot, Paul Lewis, Paul Norman, Per-Erik Brodin, 一丝 (percyley), Perry Smith, Peter Beverloo, Peter Karlsson, Peter Kasting, Peter Moulder, Peter Occil, Peter Stark, Peter Van der Beken, Peter van der Zee, Peter-Paul Koch, Phil Pickering, Philip Ahlberg, Philip Brembeck, Philip Taylor, Philip TAYLOR, Philippe De Ryck, Pierre-Arnaud Allumé, Pierre-Marie Dartus, Pierre-Yves Gérardy, Piers Wombwell, Pooja Sanklecha, Prashant Hiremath, Prashanth Chandra, Prateek Rungta, Pravir Gupta, Prayag Verma, 李普君 (Pujun Li), Rachid Finge, Rafael Weinstein, Rafał Miłecki, Rahul Purohit, Raj Doshi, Rajas Moonka, Rakina Zata Amni, Ralf Stoltze, Ralph Giles, Raphael Champeimont, Rebecca Star, Remci Mizkur, Remco, Remy Sharp, Rene Saarsoo, Rene Stach, Ric Hardacre, Rich Clark, Rich Doughty, Richa Rupela, Richard Gibson, Richard Ishida, Ricky Mondello, Rigo Wenning, Rikkert Koppes, Rimantas Liubertas, Riona Macnamara, Rob Buis, Rob Ennals, Rob Jellinghaus, Rob S, Rob Smith, Robert Blaut, Robert Collins, Robert Hogan, Robert Kieffer, Robert Linder, Robert Millan, Robert O'Callahan, Robert Sayre, Robin Berjon, Robin Schaufler, Rodger Combs, Roland Steiner, Roma Matusevich, Romain Deltour, Roman Ivanov, Roy Fielding, Rune Lillesveen, Russell Bicknell, Ruud Steltenpool, Ryan King, Ryan Landay, Ryan Sleevi, Ryo Kajiwara, Ryo Kato, Ryosuke Niwa, S. Mike Dierken, Salvatore Loreto, Sam Dutton, Sam Kuper, Sam Ruby, Sam Sneddon, Sam Weinig, Samikshya Chand, Samuel Bronson, Samy Kamkar, Sander van Lambalgen, Sanjoy Pal, Sanket Joshi, Sarah Gebauer, Sarven Capadisli, Satrujit Behera, Sayan Sivakumaran, Schalk Neethling, Scott Beardsley, Scott González, Scott Hess, Scott Miles, Scott O'Hara, Sean B. Palmer, Sean Feng, Sean Fraser, Sean Hayes, Sean Hogan, Sean Knapp, Sebastian Markbåge, Sebastian Schnitzenbaumer, Sendil Kumar N, Seth Call, Seth Dillingham, Shannon Moeller, Shanti Rao, Shaun Inman, Shiino Yuki, 贺师俊 (HE Shi-Jun), Shiki Okasaka, Shivani Sharma, shreyateeza, Shubheksha Jalan, Sidak Singh Aulakh, Sierk Bornemann, Sigbjørn Finne, Sigbjørn Vik, Silver Ghost, Silvia Pfeiffer, Šime Vidas, Simon Fraser, Simon Montagu, Simon Sapin, Yu Han, Simon Spiegel, Simon Wülker, skeww, Smylers, Srirama Chandra Sekhar Mogali, Stanton McCandlish, stasoid, Stefan Håkansson, Stefan Haustein, Stefan Santesson, Stefan Schumacher, Ştefan Vargyas, Stefan Weiss, Steffen Meschkat, Stephen Ma, Stephen Stewart, Stephen White, Steve Comstock, Steve Faulkner, Steve Orvell, Steve Runyon, Steven Bennett, Steven Bingler, Steven Garrity, Steven Tate, Stewart Brodie, Stuart Ballard, Stuart Langridge, Stuart Parmenter, Subramanian Peruvemba, Sudhanshu Jaiswal, sudokus999, Sunava Dutta, Surma, Susan Borgrink,

Susan Lesch, Sylvain Pasche, T.J. Crowder, Tab Atkins-Bittner, Taiju Tsuiki, Takashi Toyoshima, Takayoshi Kochi, Takeshi Yoshino, Tantek Çelik, 田村健人 (Kent TAMURA), Tawanda Moyo, Taylor Hunt, Ted Mielczarek, Terence Eden, Terrence Wood, Tetsuharu OHZEKI, Theresa O'Connor, Thijs van der Vossen, Thomas Broyer, Thomas Koetter, Thomas O'Connor, Tim Altman, Tim Dresser, Tim Johansson, Tim Nguyen, Tim Perry, Tim van der Lippe, TJ VanToll, Tobias Schneider, Tobie Langel, Toby Inkster, Todd Moody, Tom Baker, Tom Pike, Tom Schuster, Tom ten Thij, Tomasz Jakut, Tomek Wytrębowicz, Tommy Thorsen, Tony Ross, Tooru Fujisawa, Toru Kobayashi, Traian Captan, Travis Leithead, Trevor Rowbotham, Trevor Saunders, Trey Eckels, triple-underscore, Tristan Fraipont, 保呂 毅 (Tsuyoshi Horo), Tyler Close, Valentin Gosu, Vardhan Gupta, Vas Sudanagunta, Veli Şenol, Victor Carbune, Victor Costan, Vipul Snehadeep Chawathe, Vitya Muhachev, Vlad Levin, Vladimir Katardjiev, Vladimir Vukićević, Vyacheslav Aristov, voracity, Walter Steiner, Wakaba, Wayne Carr, Wayne Pollock, Wellington Fernando de Macedo, Weston Ruter, Wilhelm Joys Andersen, Will Levine, Will Ray, William Chen, William Swanson, Willy Martin Aguirre Rodriguez, Wladimir Palant, Wojciech Mach, Wolfram Kriesing, Xan Gregg, xenotheme, XhmikosR, Xida Chen, Xidorn Quan, Xue Fuqiao, Yang Chen, Yao Xiao, Yash Handa, Yay295, Ye-Kui Wang, Yehuda Katz, Yi Xu, Yi-An Huang, Yngve Nysaeter Pettersen, Yoav Weiss, Yonathan Randolph, Yu Huojiang, Yuki Okushi, Yury Delendik, 平野裕 (Yutaka Hirano), Yuzo Fujishima, 西 (陈柚 (Yuzu Saijo), Zhenbin Xu, 张智強 (Zhiqiang Zhang), Zoltan Herczeg, Zyachel, and Øistein E. Andersen, for their useful comments, both large and small, that have led to changes to this specification over the years.

Thanks also to everyone who has ever posted about HTML to their blogs, public mailing lists, or forums, including all the contributors to the <u>various W3C HTML WG lists</u> and the <u>various WHATWG lists</u>.

Special thanks to Richard Williamson for creating the first implementation of <u>canvas<sup>p671</sup></u> in Safari, from which the canvas feature was designed.

Special thanks also to the Microsoft employees who first implemented the event-based drag-and-drop mechanism, <u>contenteditable<sup>p846</sup></u>, and other features first widely deployed by the Windows Internet Explorer browser.

Special thanks and \$10,000 to David Hyatt who came up with a broken implementation of the <u>adoption agency algorithm<sup>p1322</sup></u> that the editor had to reverse engineer and fix before using it in the parsing section.

Thanks to the participants of the microdata usability study for allowing us to use their mistakes as a guide for designing the microdata feature.

Thanks to the many sources that provided inspiration for the examples used in the specification.

Thanks also to the Microsoft blogging community for some ideas, to the attendees of the W3C Workshop on Web Applications and Compound Documents for inspiration, to the #mrt crew, the #mrt.no crew, and the #whatwg crew, and to Pillar and Hedral for their ideas and support.

Thanks to Igor Zhbanov for generating PDF versions of the specification.

Special thanks to the <u>RICG</u> for developing the <u>picture<sup>p339</sup></u> element and related features; in particular thanks to Adrian Bateman, Bruce Lawson, David Newton, Ilya Grigorik, John Schoenick, Leon de Rijke, Mat Marquis, Marcos Cáceres, Tab Atkins, Theresa O'Connor, and Yoav Weiss for their contributions.

Special thanks to the <u>WPWG</u> for incubating the <u>custom elements<sup>p744</sup></u> feature. In particular, thanks to David Hyatt and Ian Hickson for their influence through the XBL specifications, Dimitri Glazkov for the first draft of the custom elements specification, and to Alex Komoroske, Alex Russell, Andres Rios, Boris Zbarsky, Brian Kardell, Daniel Buchner, Dominic Cooney, Erik Arvidsson, Elliott Sprehn, Hajime Morrita, Hayato Ito, Jan Miksovsky, Jonas Sicking, Olli Pettay, Rafael Weinstein, Roland Steiner, Ryosuke Niwa, Scott Miles, Steve Faulkner, Steve Orvell, Tab Atkins, Theresa O'Connor, Tim Perry, and William Chen for their contributions.

Special thanks to the <u>CSSWG</u> for developing the <u>worklets</u><sup>p1223</sup>. In particular, thanks to Ian Kilpatrick for his work as editor of the original worklets specification.

For about ten years starting in 2003, this standard was almost entirely written by Ian Hickson (Google, ian@hixie.ch).

As of 2015, Simon Pieters (Mozilla, zcorpan@gmail.com), Anne van Kesteren (Apple, annevk@annevk.nl), Philip Jägenstedt (Google, philip@foolip.org), and Domenic Denicola (Google, d@domenic.me), all previously long-time contributors, have joined Ian in editing the text directly.

## Intellectual property rights §<sup>p14</sup>

The image in the introduction is based on <u>a photo</u> by <u>Wonderlane</u>. (CC BY 2.0)

The image of the wolf in the embedded content introduction is based on a photo by Barry O'Neill. (Public domain)

The image of the kettlebell swing in the embedded content introduction is based on a photo by kokkarina. (CC0 1.0)

The Blue Robot Player sprite used in the canvas demo is based on <u>a work</u> by JohnColburn. (CC BY-SA 3.0)

The photograph of robot 148 climbing the tower at the FIRST Robotics Competition 2013 Silicon Valley Regional is based on <u>a work</u> by Lenore Edman. (CC BY 2.0)

The diagram showing how  $\underline{async}^{p649}$  and  $\underline{defer}^{p649}$  impact  $\underline{script}^{p648}$  loading is based on a similar diagram from <u>a blog post</u> by <u>Peter</u> <u>Beverloo</u>. (<u>CC0 1.0</u>)

The image decoding demo used to demonstrate module-based workers draws on some example code from <u>a tutorial</u> by <u>Ilmari</u> <u>Heikkinen</u>. (<u>CC BY 3.0</u>)

The <flag-icon> example was inspired by a custom element by Steven Skelton. (MIT)

Part of the revision history of the <u>picture<sup>p339</sup></u> element and related features can be found in the <u>ResponsiveImagesCG/picture-</u><u>element repository</u>, which is available under the <u>W3C Software and Document License</u>.

Part of the revision history of the <u>theme-color</u><sup>p190</sup> metadata name can be found in the <u>whatwg/meta-theme-color</u> repository, which is available under <u>CCO</u>.

Part of the revision history of the <u>custom elements</u>  $p^{744}$  feature can be found in the <u>w3c/webcomponents</u> repository, which is available under the <u>W3C Software and Document License</u>.

Part of the revision history of the <u>innerText<sup>p165</sup></u> getter and setter can be found in the <u>rocallahan/innerText-spec repository</u>, which is available under <u>CCO</u>.

Part of the revision history of the worklets<sup>p1223</sup> feature can be found in the w3c/css-houdini-drafts repository, which is available under the W3C Software and Document License.

Part of the revision history of the import maps<sup>p1091</sup> feature can be found in the <u>WICG/import-maps repository</u>, which is available under the <u>W3C Software and Document License</u>.

Part of the revision history of the <u>navigation API<sup>p940</sup></u> feature can be found in the <u>WICG/navigation-api</u> repository, which is available under the <u>W3C Software and Document License</u>.

Part of the revision history of the <u>Close requests and close watchers</u><sup>p856</sup> section can be found in the <u>WICG/close-watcher repository</u>, which is available under the <u>W3C Software and Document License</u>.

Copyright © WHATWG (Apple, Google, Mozilla, Microsoft). This work is licensed under a <u>Creative Commons Attribution 4.0 International</u> License. To the extent portions of it are incorporated into source code, such portions in the source code are licensed under the <u>BSD</u> <u>3-Clause License</u> instead.

This is the Living Standard. Those interested in the patent-review version should view the Living Standard Review Draft.